Scarce Resource Allocations That Rely On Machine Learning Should Be Randomized

Shomik Jain ¹ Kathleen Creel ² Ashia Wilson ¹³

Abstract

Contrary to traditional deterministic notions of algorithmic fairness, this paper argues that fairly allocating scarce resources using machine learning often requires randomness. We address why, when, and how to randomize by proposing stochastic procedures that more adequately account for all of the claims that individuals have to allocations of social goods or opportunities.

1. Introduction

Sometimes resources or opportunities are scarce: jobs, welfare benefits, or life-saving medicines cannot be divided among all those who deserve them. Worse yet, it is often unclear which individuals are most deserving. Perhaps they all are. Decision-makers hope to use algorithmic systems to allocate scarce resources and goods fairly. But without careful attention, it is easy for algorithms to replicate or amplify the biases and inequalities in their training data.

The fair machine learning community has developed sophisticated theoretical and formal tools to reduce algorithmic bias, increase fairness, and promote justice. However, these tools are almost exclusively deterministic. For example, employers with more qualified applicants than job openings often rely on hiring algorithms to screen applicants for interviews (Raghavan et al., 2020). These algorithms assign a score or ranking to candidates. Employers then threshold these scores or rankings to deterministically pick candidates to interview. Similarly, health-care providers often have a limited supply of life-saving medical resources such as ventilators, therapeutics, or organs. Patients are often triaged based on algorithms that predict their survival rate or life expectancy post-

Preliminary work. Under review by the International Conference on Machine Learning (ICML). Do not distribute.

treatment (Chin et al., 2023). Most existing work on algorithmic fairness relies on deterministic algorithms to incorporate fairness. Once algorithmic bias has been reduced to the extent possible, the algorithm allocates resources to the top candidate(s). If Alice is the top-ranked candidate for every job or has the most expected quality-adjusted life-years, she should deterministically receive the job offer or organ every time.

Recent works on arbitrariness and fairness suggest that even counterfactual non-determinism can be un-If there exist many possible models with similar predictive performance but slightly different decisions on individuals, a state of affairs called "predictive multiplicity" (Marx et al., 2020) or "model multiplicity" (Black et al., 2022), it is unfair to naively pick one of the models for our decision-making algorithm (Hsu & Calmon, 2022). Instead, we should reduce multiplicity by altering the training process to reduce the variance that leads to diverging predictions (Cooper et al., 2023), especially on under-represented individuals (Ganesh et al., 2023), iterate until predictions agree about individuals (Roth et al., 2023) or even abstain from making predictions on some people altogether (Cooper et al., 2023).

While sharing the goal of reducing bias and increasing fairness, this work argues that the fair machine learning community has underutilized non-determinism and randomization as tools to achieve fairness. In some settings that involve algorithmic decision-making, we contend that non-determinism is *required* for fair outcomes. In what follows, we first motivate *why* and *when* fairness requires randomization. We adopt philosopher John Broome's concept of the value of lotteries in fairness to argue that randomization is needed in scarce resource settings to respect the *claims* that individuals have to resources, even if they do not receive them, by giving each person with a claim a chance.

Second, we argue that because algorithmic predictions involve uncertainty, it is unfair to those on whom we make mistakes to deterministically commit to those mistakes. This is especially true in multi-shot contexts in which each individual is affected by multiple decision-makers or a series of decisions over time. Across an

¹Institute for Data, Systems, and Society, MIT, Cambridge, MA, USA ²Department of Philosophy and Religion and Khoury College of Computer Sciences, Northeastern University, Boston, MA, USA ³Department of Electrical Engineering and Computer Science, MIT, Cambridge, MA, USA. Correspondence to: <shomikj@mit.edu>.

ecosystem of multiple decision-makers, consistently allocating scarce resources and goods to the *same* candidate(s) can be sub-optimal, as it prevents the decision-makers from learning (Kleinberg & Raghavan, 2021; Peng & Garg, 2023), or unfair, as it means that many decision-makers reject or make mistakes on the same individuals (Ajunwa, 2021; Creel & Hellman, 2022; Bommasani et al., 2022; Toups et al., 2023; Jain et al., 2023). And when individuals receive a series of decisions over time, biased early allocations often affect the data available for the next decisionmaker. An initial negative judgement leads to a series of further negative judgements, forming a "patterned inequality" or compounding injustice (Eidelson, 2021; Hellman, 2018). For these reasons, deterministic judgements under uncertainty can reinforce structural injustices. Therefore, we take the position that many scarce resource allocations that rely on machine learning should be randomized.

Having motivated randomizing allocations (section 3), we then formalize *how* to randomize to bring about more fair outcomes. We consider two settings: when claims are known (subsection 4.1), and when claims are uncertain (subsection 4.2). Finally, we discuss why existing deterministic methods may not be enough to achieve both fair and efficient allocations (section 5).

2. Related Work

The idea that randomizing decisions might promote fairness when resources are scarce is not new. Lotteries are used to admit students to public schools (Hastings et al., 2006) and medical schools (Cohen-Schotanus et al., 2006). In healthcare, lotteries have also been used to allocate COVID-19 treatments (McCreary et al., 2023).

We build on work that extends this concept to machine learning and advocates for using randomness to increase fairness in algorithmic decision-making. Kleinberg & Raghavan (2021) find that in "algorithmic monocultures" in which all decision-makers deterministically choose the same candidates, decision quality suf-And Peng & Garg (2023) offer a careful analysis of monoculture in matching markets, showing that its benefit or harm varies depending on the strength of the candidate. We similarly aim to address algorithmic monoculture and the reduced quality (and unfair) decisions it engenders by adding randomness. For example, concerned with decision quality and the loss of diversity in the decision-making process that comes from relying on machine learning, Grgić-Hlača et al. (2017) propose randomizing among models in classifier ensembles obtained by retraining multiple times. We second their concern, connecting it to the growing literature on the homogenization of outcomes that results from automated decision-making (Kleinberg & Raghavan, 2021; Ajunwa, 2021; Creel & Hellman, 2022; Bommasani et al., 2022; Toups et al., 2023; Jain et al., 2023) and from the use of foundation models (Bommasani et al., 2021). We extend the idea of randomizing among models with similar performance to the setting of fair allocations based on claims.

Agarwal & Deshpande (2022) are concerned with the loss of accuracy that results when we impose fairness constraints and introduce a randomized framework for *classification* to address this concern. We follow them in demonstrating that many randomization procedures have minimal impact on accuracy while improving fairness. Finally, Singh et al. (2021) argue that evaluating candidate merit without accounting for uncertainty is unfair in rankings. To address this unfairness, they introduce the notion of a "posterior merit distribution," suggesting that goods should be allocated based on the probability that an individual is among the top k candidates. We agree that fairness sometimes requires quantifying uncertainty and extend the argument to specify *when* and how to incorporate randomness based on uncertainty.

3. Why and When To Randomize Allocations

In this section, we motivate randomization by arguing that (weighted) lotteries better achieve fairness than deterministic allocation algorithms in certain settings. We give two reasons. First, relying on John Broome's characterization of fairness (Broome, 1990), we show that when more individuals deserve a good than can receive it, the best way to respect each person's *claim* to that good is to give them a chance to receive it by holding a lottery.

Second, deterministic decision-making over-represents the certainty of our predictions. Many ML-based social allocation problems have uncertain parameters. We cannot be sure that we have formulated the problem-to-be-solved well, that we have chosen appropriate variables or parameters, or that our data is accurate (Passi & Barocas, 2019). Indeed, in many cases we suspect that our problem formulation, variable choice, and data gathering all may have been systematically skewed by social conditions. Our uncertainty leads us to underestimate the claims of some to the good and overestimate the claims of others, which has moral implications in situations when not all claims can be satisfied.

3.1. Fairness and Individual Claims

To motivate *why* lotteries are sometimes needed to ensure fairness, we turn to John Broome's influential theory of fairness (Broome, 1990). Broome's theory is based on the

¹We consider any data-driven algorithmic decision-making process to be under the umbrella of the term "machine learning".

moral concept of a "claim." An individual has a claim to a good, resource, or opportunity when she is owed it for reasons of fairness (Broome, 1990, p.96). For example, if a kidney is being allocated and there are two individuals who have been on the waiting list for an equal amount of time and are in all other respects equivalent, both individuals have a *claim* on the kidney.

Some claims stem from *desert*: the person deserves the good (Broome, 1990, p.93). All claimants on kidneys deserve the chance at life, so all have a claim, even if there is disagreement about what factors attenuate the strength of their claims. While claims based on a right to life always exist, other claims only arise when a good is being allocated (Broome, 1990, p.97). The best candidate for a job does not have a claim to work at a company with no openings, but once there is an opening she may have stronger claims than others based on her *merit*. Desert, need, and merit can all ground claims.

Claims are different from both the more familiar utility calculations and side-constraints such as rights. Utilities can be weighed against each other: a kidney is allocated according to utilitarian principles such that its allocation produces the greatest overall benefit. Once the allocation is calculated, nothing remains to be said about the individual who did not receive a kidney. Unlike utilities, however, claims linger. The otherwise-identical individual who did not receive a kidney still had a claim to that kidney, and she was not fairly treated if her claims was simply "overridden" by a deterministic allocation (Broome, 1990, p.98). Claims are also unlike side-constraints such as rights. If someone has a right to a good, that right cannot be discharged or outweighed: it "directly ... determines what ought to be done" (Broome, 1990, p.91). Rights are not comparative between individuals: they simply mandate what must be done to respect the right.

Claims, by contrast, are essentially comparative, as they are a matter of fairness. If both people in need of a kidney are equal in all morally relevant senses, then they have equally strong claims on the kidney. It would be unfair to deterministically allocate the kidney to one person because doing so would override or ignore the equivalent claim that the other patient has on the same kidney (Broome, 1990, p.95). But what if Person a has a slightly stronger claim than Person b? Broome argues that if "fairness requires everyone to have an equal chance when their claims are exactly equal, then it is implausible it should require some people to have no chance at all when their claims fall only a little below equality" (Broome, 1990, p.99). In other words, b's claim does not go away just because a's claim is marginally stronger. This motivates Broome's proposal to allocate scarce and indivisible goods using a lottery weighted by the strength of claims. A weighted lottery allows stronger claims to have a

proportionately stronger chance while not overriding weak claims. By giving everyone with a claim a chance, lotteries and other randomization techniques give a "surrogate satisfaction" to the claimants – the next best thing to actually receiving the good (Broome, 1990, p.99). In summary, according to Broome, the following two conditions should be met in order for an allocation to be considered *fair*:

BF.1 The chance of a positive outcome should be greater for those with stronger claims.

BF.2 Stronger claims should not completely override weaker claims.

3.2. Multi-Shot Contexts: Systemic Denial of Claims

The perspective of individual fairness concerns whether each allocation respects individual claims, but we should also consider whether the structure of allocations as a whole is fair. Concerns of structural injustice arise when certain individuals find their claims repeatedly denied, whether by multiple decision-makers at the same time (systemic exclusion) or by multiple decision-makers across time (patterned inequality). In conditions of systemic exclusion, decision-makers across an ecosystem are correlated in their decisions such that they make mistakes on the same people (Creel & Hellman, 2022; Bommasani et al., 2022; Toups et al., 2023). For example, different companies attempting to hire candidates in the same sector often rely on the same third-party vendors for their automated hiring tools. In fact, over 60% of Fortune 100 companies use the same vendor (HireVue) (Nawrat, 2023). Relying on the same vendor can lead to identical outcomes if different companies use the same underlying model to rank candidates, or correlated outcomes if each company personalizes their model. In either case, correlation between decision-makers can lead to the same individuals being "algorithmically blackballed" and excluded from opportunities (Ajunwa, 2021, 681).

Patterned inequality (Eidelson, 2021) is another form of systemic injustice. It occurs when receiving one allocation increases your likelihood of receiving future allocations (and likely also your claims to those allocations) such that clear patterns in social inequality emerge as a result of initial conditions. This situation is also referred to as the "Matthew effect," in which the rich (or otherwise advantaged) get richer over time due to their starting condition of advantage. Patterned inequality is visible in domains such as healthcare, where allocations of life-saving medical services are often conditioned on projections of life expectancy or evaluations of current health. Both of these, however, are influenced by past access to treatment and health insurance, for which there are well-documented inequalities between socioeconomic groups (Schmidt et al., 2021). Algorithmic decision-making can exacerbate these

inequalities by recognizing the current gap in health without recognizing the unequal starting conditions of health, wealth, and stability that gave rise to them (Eidelson, 2021; Hellman, 2018; Jain et al., 2023). Though both these forms of structural injustice involve a myriad of dynamics, we argue that randomization can help to address both concerns.

3.3. Inherent Uncertainties in Predicting Claims

While Broome argues that a lottery weighted on the strength of claims is fair, he acknowledges that it is not always clear which particular reasons are claims and which are not (Broome, 1990, p.93). This makes it difficult to compare the strength of claims, leading some to reject the claims framework altogether (Kirkpatrick & Eastwood, 2015). However, this so-called "calculation objection" applies to any problem formulation for allocating resources, including utilitarian and rights-based frameworks (Passi & Barocas, 2019; Mitchell et al., 2021). Given the inherent uncertainty in any problem formulation, deterministic allocations on any basis will be unfair to some individuals, especially if we acknowledge that claims exist and some will not have been fairly calculated.

Let us assume there exists some problem formulation for the strength of claims (e.g. worker productivity in hiring, life-expectancy in healthcare). Many formulations require certainty about what an individual will do (e.g. individual risk). However, individual future outcomes are fundamentally unknowable, especially since the events in question are typically realized only once (Dawid, 2017; Dwork et al., 2021; Roth et al., 2023). Instead, decision-makers often must estimate what an individual is likely to do based on their features and data about what other people with similar features have done in the past. For instance, in the kidney allocation, we might determine that a patient's claim should be based on how much longer they are expected to live. If we have data on prior patients, we could develop an algorithm to gauge the strength of a patient's claim based on features such as their age, medical history, and lifestyle.

When posed as a supervised learning problem, the choice of features, training data, and model class each contribute additional uncertainty to our estimates of the strength of claims. First, a person's features may or may not be predictive of their claim or even measurable. In many social settings, the vast majority of people remain inseparable on the basis of the features that can be measured (also referred to as there being no "margin"). For example, in the canonical New Adult Census dataset, 95% of individuals have feature representations for which there exist examples in both prediction classes of high and low income. An individual could have a strong claim that is predicted to be weak because there were only a few examples of similar individuals in the dataset and they all happened to have

weak claims. Deterministically picking the strongest predicted claims may constitute a kind of stereotyping in this situation. Likewise, people may "look risky" because the features measured in the data are not adequate to evaluate their claims. In both cases, people are systemically denied opportunities they deserve. We argue that in these situations randomizing can increase the fairness of allocations.

Moreover, the uncertainty in predictions of claims may be higher for some individuals than for others. Consider the phenomenon of predictive multiplicity, wherein there exist multiple models with similar accuracy that yield different predictions for certain individuals (Marx et al., 2020; Black et al., 2022). For individuals with high variance in their predictions, it seems unfair to weight their chances based on the prediction of a naively chosen model. The related concept of leave-one-out unfairness highlights how some individuals can receive radically different predictions due to the inclusion or removal of a single other person in the training data (Black & Fredrikson, 2021; Broderick et al., 2020). This may be due to the fact that some individuals are outliers based on the selected features or under-represented in the training data. Uncertainty quantification methods such as conformal prediction can help to identify these individuals (Angelopoulos & Bates, 2021). As we describe further in subsection 4.2, these methods offer a way to account for varying levels of uncertainty in a weighted lottery using predicted claims.

4. How To Randomize Allocations

We now formalize *how* randomization can help to address the ethical demand of satisfying individual claims in algorithmic decision-making. Specifically, we propose different methods for randomization when claims are known or uncertain and also show how these methods can help alleviate the structural concerns of systemic exclusion and patterned inequality. We also discuss the potential trade-off between randomization and accuracy and how to interpolate between them when the trade-off exists.

4.1. When Claims Are Known

Consider a setting in which there are n individuals and each individual i is assigned a score $c_i \in [0,1]$ in perfect accordance with their claim. We say that individual i has a stronger claim than individual j if $c_i > c_j$. A decision-maker is tasked with allocating outcomes $o_i \in \{0,1\}$ to each individual i. Importantly, there is scarcity in that not all claims can be satisfied: only k out of n individuals can receive positive outcomes with $k \ll n$, for a selection rate of k/n.

Definition 4.1. An **iterative weighted selection** chooses one individual in each round t without replacement until k individuals are selected. Specifically, an individual i

in round t has probability $w_{i,t}$ of being selected. For all rounds $t \in \{1, \ldots, k\}$, we require $\sum_{j=1}^{n-t+1} w_{j,t} = 1$ so that exactly one individual is selected per round.

Note that the formulation above encapsulates many kinds of selections. For example, deterministically selecting the top k claims² would take $w_{i,t} = \mathbb{1}[c_i = \max_{j \in \{1...n-t+1)\}} c_j]$. Recall that Broome's notion of fairness calls for weights that are chosen in proportion to a claim's strength.

Definition 4.2. An **allocation** A involves the assignment of outcomes o_i through an iterative weighted selection based on weights $w_{i,t}$ for each claim c_i and each round t. It satisfies **Broome-Fairness** (BF) if for all rounds t and all individuals i, j not yet selected:

1.
$$c_i > c_j \implies w_{i,t} > w_{j,t}$$
 (c.f. BF.1)
2. $c_i > 0 \implies w_{i,t} > 0$ (c.f. BF.2)

Example 4.3 (BF Lottery). An allocation with $w_{i,t} = \frac{c_i}{C_t}$ satisfies BF, where $w_{i,t}$ is calculated among the remaining individuals i in round t and $C_t = \sum_{j=1}^{n-t+1} c_j$ represents the sum over claims not selected in previous rounds.

Importantly, deterministic allocations do not satisfy BF because some weights are zero (violating BF.2) and no distinction is made among rejected claims of varying strengths (violating BF.1). An unweighted lottery also violates BF.1 by assigning the same weight to all individuals: $w_{i,t} = \frac{1}{n-t+1}$.

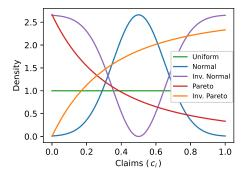
4.1.1. SYSTEMIC HARMS

A lottery weighted by the strength of claims can help to alleviate the structural concerns of systemic exclusion and patterned inequality. Suppose there are m>1 decision-makers conducting allocations either concurrently or across time. Let $o_i^{(j)}$ denote the outcome for individual i by decision-maker j. Our concern is with the proportion of individuals (or groups) who exclusively receive negative outcomes from all m decision-makers.

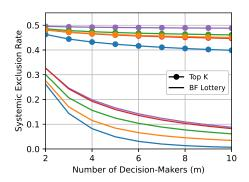
Definition 4.4. The **systemic exclusion rate** (SER) (Bommasani et al., 2022) across m > 1 decision-makers is:

$$\mathbb{E}_i \left[\prod_{j=1}^m \mathbb{1}[o_i^{(j)} = 0] \right]$$

To illustrate why randomization can help reduce SER, we begin by introducing and analyzing two stylized models of allocations. As our stylized models will suggest, if the existing SER is sufficiently high across the m decision-makers or m is sufficiently large, then randomization will help both systemic exclusion (Example 4.5) and patterned inequality (Example 4.6) in expectation.



(a) Distributions of Claims



(b) Reduction in SER using BF Lottery in Ex. 4.3

Example 4.5 (Systemic Exclusion). Suppose there are m allocations at the same time and that there are many more individuals with equally strong claims than available positive outcomes. If the SER is sufficiently high for the existing set of allocations, than any allocation satisfying BF will decrease the SER in expectation.

Example 4.6 (Patterned Inequality). Suppose there are m sequential allocations across time, and that receiving a positive outcome increases an individual's claim in the next allocation. Assume also that in the first allocation, there are many more individuals with similarly strong claims than available positive outcomes. Then any set of sequential allocations satisfying BF will decrease the SER in expectation when compared to a set of deterministic allocations if the benefit from a positive outcome is sufficiently high.

In general, the ability of allocations satisfying BF to reduce the SER will depend on the distribution of claims, correlation between allocations across decision-makers, and selection rate (k/n). We simulate how much randomization can reduce SER for various distributions of claims, when each decision-maker has a noisy estimation of these claims $(\pm N(0, \sigma^2))$. As Figure (a) illustrates, we consider the following distributions:

- Uniform: all claims equally likely
- Normal: more average claims

²This is equivalent to selecting all claims greater than or equal to the threshold $T = c_{(k)}$ where $c_{(k)}$ is the k-th largest claim.

- · Inverted Normal: more strong and weak claims
- Pareto: more weak claims
- Inverted Pareto: more strong claims

For all these distributions and many different selection rates and noise amounts, we observe a substantial reduction in SER if each decision-maker uses the weighted lottery satisfying BF in Example 4.3 rather than deterministically selecting their top k claims. Figure (b) provides a snapshot of our results in the setting where k/n=0.5 and $\sigma=0.025$ (see Appendix A.2 for other cases).

4.1.2. Utility and Randomization

Why might one want to allocate deterministically? From the viewpoint of risk-averse decision-makers, the objective is to maximize their own utility. In hiring, for instance, a company might predict a candidate's utility by estimating their future job performance. We simplify to the case where each individual has some utility $o_i^* \in \{0,1\}$ (e.g. the job performance of the candidate if hired).

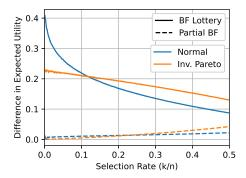
Definition 4.7. The **utility** of an allocation is $\frac{1}{k} \sum_{i=1}^{n} o_i^* \cdot \mathbb{1}\{o_i = 1\}$, which is simply the *precision*: i.e. the proportion of selected individuals k that provide utility.

Note that o_i^* can only be observed if the individual receives the resource being allocated ($o_i = 1$), which motivates the idea of *expected* utility.

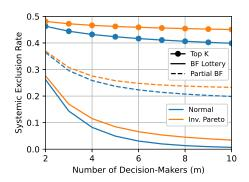
Definition 4.8. Suppose an individual's chance of providing utility is $p_i = \mathbb{P}(o_i^* = 1)$. Accordingly, the **expected utility** of an allocation is $\frac{1}{k} \sum_{i=1}^{n} p_i \cdot \mathbb{1}\{o_i = 1\}$.

Utility aligns with the strength of claims in some meritbased allocations. The individuals with the strongest claims are those with the most "merit" or closest fit between their skills and the needs of the role. These candidates therefore are also the most likely to provide utility to the company. Individuals may have other claims besides merit, such as claims based in desert or entitlement. However, we adopt the decision-maker's perspective because it is *the least favorable* viewpoint to motivate randomization and results in the worst-possible trade-offs between the decision-maker's notion of utility and desirable properties of randomization.

If claims are exactly the chance of providing utility, then deterministically selecting the k strongest claims will maximize the expected utility. But as we discussed above, this overrides the most claims and violates both BF.1 and BF.2. On the other hand, any amount of randomization will lead to some probability of allocating resources to those who do not have the strongest claims, resulting in some sacrifice of expected utility in favor of respecting more claims. Figure (c) illustrates the difference in expected utility between the top k allocation and BF lottery in Example 4.3 for the normal and inverted Pareto distributions (other distributions are similar, see Appendix A.2). Note that this



(c) Utility Difference: Top k v. BF Lotteries



(d) Reduction in SER with a Partial BF Lottery

trade-off increases with scarcity (i.e. low selection rates).

Balancing this trade-off requires a consideration of the fairness arguments on each side. Consider two patients who both have a claim to a single kidney. Patient a's claim is based in their survival probability of 0.51, while patient b has a survival probability of 0.49. If we deterministically chose to give the kidney to patient a, Broome would argue that this is unfair to patient b since they have no chance at all to receive the kidney despite only having a slightly weaker claim (Broome, 1990, p.99). But what if we instead compare patient c, who has a survival rate of 0.99, to patient d, who only has a survival rate of 0.01? Brad Hooker points out in an objection to Broome that "a great unfairness would occur" if we held a weighted lottery and patient d won given the comparative strength of patient c's claim in this case (Hooker, 2005).3 This motivates the idea of not randomizing some very strong or weak claims while still conducting a weighted lottery for the remaining claims.

Definition 4.9. An allocation satisfies **partial Broom-Fairness** when the criteria BF.1 and BF.2 are met for:

- 1. a subset of claims $C' \subset [0, 1]$
- 2. a fewer number of available resources $k' \in (0, k)$

³Hooker's objection considers one patient (here, c) who would die without the medicine and another (d) who would only lose a finger (Hooker, 2005).

Example 4.10 (Partial BF Lottery). The following allocation satisfies partial BF: some u < k individuals directly receive $o_i = 1$, some l < (n-k) individuals directly receive $o_i = 0$, and the iterative weighted selection in Example 4.3 is conducted over the remaining claims C' for the remaining resources k'.

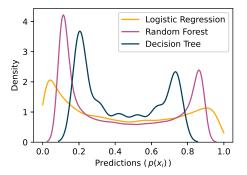
We show how a lottery satisfying partial BF can result in a much smaller trade-off with expected utility, yet still substantially reduces SER. Figure (c) shows that the utility difference is < 0.05 for a partial BF lottery that uses l = n - 2k + u and u = 0.5k. In other words, we first allocate half the available resources to the top u = 0.5k claims, then randomize over the next k strongest claims for the 0.5k remaining resources. Note that this has the effect of randomizing near the so-called "decision-boundary," which represents the k-th largest claim in our framework.

Figure (d) illustrates that this still results in a substantial reduction in SER when compared to deterministically picking the top k claims for the same setting as Figure (b) where k/n=0.5 and $\sigma=0.025$. Just a 2% difference in expected utility, for instance, yields a 50% reduction in SER when there are m>2 decision-makers and claims are normally distributed. See Appendix A.2 for many other examples across different distributions of claims, selection rates, and amounts of noise added for each decision-maker.

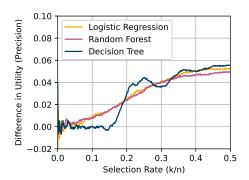
4.2. When Claims Are Uncertain

A fundamental assumption in machine learning is that the targets of interest (in our case, claims) are predictable from a set of measurable features in some domain \mathcal{X} . While $p_i = \mathbb{P}(o_i^*=1)$ might be unknowable, the conditional probability $p(x_i) = \mathbb{P}(o_i^*=1 \mid x_i)$ can be estimated from data. The validity of taking $p(x_i)$ to be an estimate of p_i depends on the choice of features that are measured and predictability of the outcomes from those features. Putting these concerns aside, a machine learning model $\hat{p}: \mathcal{X} \to [0,1]$ maps an individual's features $x_i \in \mathcal{X}$ to a prediction $\hat{p}(x_i)$, which estimates the conditional probability $p(x_i) = \mathbb{P}(o_i^*=1 \mid x_i)$. In a healthcare allocation, $\hat{p}(x_i)$ might represent a model's estimate based on prior patients in a hospital, whereas $p(x_i)$ represents the conditional probability if we could measure all possible patients represented in feature space \mathcal{X} .

Standard practice in machine learning would be to deterministically assign $o_i=1$ to the individuals with the k highest value of $\hat{p}(x_i)$. While this doesn't satisfy BF, it is unclear what implementable allocation does due to the distinction between $\hat{p}(x_i)$ and p_i . For example, we could use the weighted lotteries in Example 4.3 or 4.10 by replacing c_i with $\hat{p}(x_i)$. However, the estimation error in $\hat{p}(x_i)$ could be higher for certain individuals than others, potentially violating BF.1.



(e) Distribution of Predictions



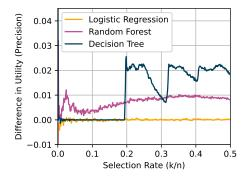
(f) Utility Difference: Top k v. Partial BF Lottery

4.2.1. RANDOMIZATION PROPOSALS

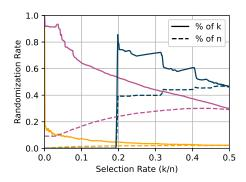
We take our working example to be the *New Adult* Census dataset⁴ (Ding et al., 2021). Suppose an individual's true *claim* to a scarce resource such as a loan is based on their income and that individuals provide utility to the decision-maker if they have high-income (>\$50,000). Assume we can only estimate an individual's probability of being high-income based on features such as their age, education, employment type, place of birth, etc. Figure (e) shows that predictions appear to follow an inverted normal distribution for 3 different model classes: logistic regression, random forests, and decision trees.

We first consider the baseline method of using the partial weighted lottery in Example 4.10 by replacing c_i with $\hat{p}(x_i)$. Recall that this has the effect of randomizing near the decision-boundary or k-th largest prediction. We again use l=n-2k+u and u=0.5k, which randomizes half the available resources across the people with predictions within 0.5k of the decision-boundary on either side. Figure (f) shows that the accuracy losses are smaller than losses from the standard practice of choosing the top k predictions.

 $^{^4}$ We subset to the 2018 California data (n=196,604) and use an 80-20 train-test split (results avg. from 5 repetitions).



(g) Utility Diff: Top k v. Randomizing w/Variance

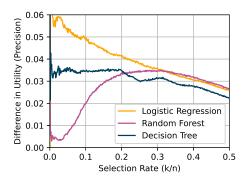


(h) Randomization Rate: Randomizing w/Variance

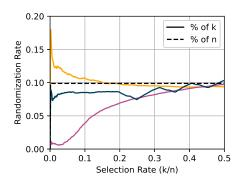
In what follows, we propose using two different uncertainty quantification methods to conduct a partial weighted lottery. We discuss how these methods change how many resources (out of k) and what kinds of people (out of n) are randomized, while maintaining almost negligible loss in utility.

Randomizing Using Variance. A variety methods exist to estimate the variance of predictions (Black & Fredrikson, 2021; Cooper et al., 2023; Ganesh et al., 2023). For example, Cooper et al. (2023) propose re-training on bootstrapped sub-samples of the training data. Consider the set of predictions $(\hat{p}_{(1)},\ldots,\hat{p}_{(m)})$ across m bootstrapped models⁵. contend that if any of these models placed an individual among the top k claims, then they should have a chance to receive $o_i = 1$. Specifically, we propose directly assigning $o_i = 1$ to individuals placed in the top k by all models, and then conducting an iterative weighted lottery among the remaining individuals, where the weights represent the proportion of models that placed them in the top k.

When compared to the baseline of randomizing near the decision-boundary, we observe that randomizing using this estimation of variance results in a smaller utility loss for all



(i) Utility Diff: Top k v. Randomizing Outliers



(j) Randomization Rate: Randomizing Outliers

model classes. Figure (g) shows the trade-off with utility is around 2% or less when randomizing according to 11 bootstrapped models on 50% of the training data. This is less than the up to 5% utility loss we observe when randomizing near the decision-boundary in Figure (f). Depending on the selection rate and model class⁶, this method also sometimes randomizes more resources (out of k) and people (out of n) than the baseline method, which only randomizes half the resources over k people. As Figure (h) shows, we can achieve these higher randomization rates with lower utility loss for decision trees when the selection rate is >0.2, and random forests when the selection rate is <0.25.

Randomizing Outliers. Many out-of-the-box methods exist for outlier detection, which quantify the uncertainty in a prediction that stems from a lack of similar individuals in the training data (Pimentel et al., 2014). For example, in New Adult there exists an individual i (and i') with very high (and very low) predicted value across all bootstrapped models $\min_j \hat{p}_{(j)}(x_i) = .99$ (and $\max_j \hat{p}_{(j)}(x_{i'}) = .01$), but with $o_i = 0$ (and $o_{i'} = 1$). Conformal prediction offers a way to assign a confidence measure to outlier detection methods, and produces low p-values for both individuals (<0.01). This motivates the use of conformal prediction

⁵Ganesh et al. (2023) show how to efficiently estimate the variance in predictions by changing the data order across epochs in a single training run.

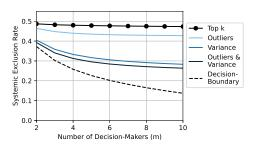
⁶As Cooper et al. (2023) also found, logistic regression does not result in high variance, making it a poor choice for this method.

to flag outliers (Angelopoulos & Bates, 2021) and then deploy a lottery for the resources that would have gone to "outliers individuals" based on a top k allocation.

Specifically, consider the pool of individuals that we believe are outliers with high confidence (p-value $\leq \alpha$) for some small α . If some of these individuals fall in the top k, then we propose to randomize those resources over the entire pool of "outlier" individuals using an unweighted lottery. Note that the pool of individuals that we believe are outliers is model-agnostic, since it is computed based on the features. How many of these "outlier" individuals would have ended up in the top k depends on the model.

Figure (i) shows the trade-off with utility for $\alpha=0.1$, which for selection rates >0.2, is smaller than the baseline method of randomizing near the decision-boundary. However, Figure (j) shows that we are only randomizing around 10% of the available resources over 10% of the total people (note this directly corresponds to our choice of $\alpha=0.1$). As our example above suggests, individuals being randomized based on outlier detection can be different than those near the decision-boundary or with high variance in predictions.

Lastly, we turn to how much our randomization proposals could reduce the systemic exclusion rate (SER). Similar to the experiments in Section 4.1.1, we simulate the predictions from multiple decision-makers by adding noise to the predictions from a single model ($\pm N(0,\sigma^2)$). Figure (k) demonstrates our results for the decision-tree model class in the setting where k/n=0.5 and $\sigma=0.025$ (see Appendix A.3 for other cases). Both methods still result in a substantial reduction in SER despite having a lower utility loss than randomizing near the decision-boundary.



(k) Reduction in SER ea. Randomization Proposal

5. Discussion

We argued in section 3 that sometimes fairness requires randomizing allocations of scarce resources or opportunities, and in section 4 we provide randomization techniques that respect many claims while not losing significant predictive performance. We now extend the argument and explore implications of these findings.

When claims are known, randomization sometimes trades off against expected utility or predictive success. Although some may find this tradeoff hard to endorse, we suggest two things. First, a claims-based moral framework holds that people's claims must be satisfied (or acknowledged by the surrogate satisfaction of a lottery). Some reject claims and take utility to be the only currency of moral concern. However, anyone who agrees that it is more fair for a qualified candidate to have a chance than to never have had a chance can consider claims as an objective within a broader utility-maximization framework, such that overall utility can be improved by satisfying more claims. Second, our exploration of uncertainty suggests that what appears to be a tradeoff is, at times, a movement to a different point within the same bounds of uncertainty. Overoptimizing for apparent utility ignores our true uncertainty about the facts and moral claims of the case. Thus the utility we appear to give up in order to honor applicants' valid claims may be illusory: there may be no tradeoff at all.

Human Randomness. How does the intentional randomness we propose in this work compare to the natural variance of human decision-making? For example, despite being extensively trained in decision-making, judges who evaluate the same case (Ludwig & Mullainathan, 2021) often disagree, and judges disagree with their past selves evaluating similar cases over time (Collins, 2008). This property should make human decision-making less homogeneous than algorithmic decision-making (Creel & Hellman, 2022). However, we do not find human randomness to be a satisfactory substitute for intentional randomization. Although human decision-making is not consistent, its outcomes are not guaranteed to be distributed across people in accordance with their claims, as social biases concentrate bad outcomes on individuals from marginalized groups in many situations. Furthermore, we have showed above that fairness requires selecting the most appropriate form of randomness given the problem description and the underlying distribution of data. Human inconsistency is not subject to these matching constraints.

Scope. We do not think that randomization is fair in all settings. For example, criminal justice is served by respecting the procedural rights of defendants and attempting to determine whether the accusations they face are true. Criminal justice is not a matter of *comparative* claims: each defendant must be evaluated separately, not in comparison to others. To randomize the outcomes would be unfair. However, we affirm the value of randomization in settings in which scarce resources must be fairly allocated on the basis of uncertain information. Since this encompasses many algorithmic decision-making contexts, we encourage the field of fair machine learning to consider randomization as an important element of fairness.

Impact Statement. This paper contributes to the literature on algorithmic fairness in two ways. (1) As a position paper, it encourages others to reconsider whether deterministic algorithms are always the right choice for fairness, arguing that randomization techniques are to be preferred in some settings. (2) In support of these arguments, the paper also presents concrete techniques that can be used to randomize and shows how they reduce systemic exclusion and patterned inequality. As such, we hope that it will have a positive impact in reducing *bias and unfairness*.

However, it is also possible that a decision-maker might use the tools presented here to randomize outcomes in a domain that the authors warn would be unjust or inappropriate, such as the domain of criminal justice, and in doing so wrong decision subjects. Since all of the randomization techniques that form the basis of the paper's experiments are well established and easily implementable, the paper does not make improper use of these tools easier than it would have been before. But it is possible that its existence will suggest the idea to someone who might not have otherwise had it.

The authors have attempted to prevent this outcome by making it clear which uses of randomization they believe are appropriate or inappropriate.

References

- Agarwal, S. and Deshpande, A. On the power of randomization in fair classification and representation. In *Proceedings of the 2022 ACM Conference on Fairness, Accountability, and Transparency*, pp. 1542–1551, 2022.
- Ajunwa, I. An auditing imperative for automated hiring systems. *Harvard Journal of Law & Technology*, 34(2), 2021.
- Angelopoulos, A. N. and Bates, S. A gentle introduction to conformal prediction and distribution-free uncertainty quantification. *arXiv* preprint arXiv:2107.07511, 2021.
- Black, E. and Fredrikson, M. Leave-one-out unfairness. In *Proceedings of the 2021 ACM Conference on Fairness, Accountability, and Transparency*, pp. 285–295, 2021.
- Black, E., Raghavan, M., and Barocas, S. Model multiplicity: Opportunities, concerns, and solutions. In *Proceedings of the 2022 ACM Conference on Fairness, Accountability, and Transparency*, pp. 850–863, 2022.
- Bommasani, R., Hudson, D. A., Adeli, E., Altman, R., Arora, S., von Arx, S., Bernstein, M. S., Bohg, J., Bosselut, A., Brunskill, E., et al. On the opportunities and risks of foundation models. *arXiv preprint arXiv:2108.07258*, 2021.

- Bommasani, R., Creel, K. A., Kumar, A., Jurafsky, D., and Liang, P. S. Picking on the same person: Does algorithmic monoculture lead to outcome homogenization? In *Advances in Neural Information Processing Systems*, volume 35, pp. 3663–3678, 2022.
- Broderick, T., Giordano, R., and Meager, R. An automatic finite-sample robustness metric: when can dropping a little data make a big difference? *arXiv preprint arXiv:2011.14999*, 2020.
- Broome, J. Fairness. In *Proceedings of the Aristotelian Society*, volume 91, pp. 87–101, 1990.
- Chin, M. H., Afsar-Manesh, N., Bierman, A. S., Chang, C., Colón-Rodríguez, C. J., Dullabh, P., Duran, D. G., Fair, M., Hernandez-Boussard, T., Hightower, M., et al. Guiding principles to address the impact of algorithm bias on racial and ethnic disparities in health and health care. *Journal of the American Medical Association*, 6 (12), 2023.
- Cohen-Schotanus, J., Muijtjens, A. M. M., Reinders, J. J., Agsteribbe, J., van Rossum, H. J. M., and van der Vleuten, C. P. M. The predictive validity of grade point average scores in a partial lottery medical school admission system. *Medical Education*, 40(10):1012–1019, October 2006. ISSN 1365-2923.
- Collins, P. M. The consistency of judicial choice. *The Journal of Politics*, 70(3):861–873, July 2008. ISSN 1468-2508.
- Cooper, A. F., Barocas, S., De Sa, C., and Sen, S. Variance, self-consistency, and arbitrariness in fair classification. *arXiv preprint arXiv:2301.11562*, 2023.
- Creel, K. and Hellman, D. The algorithmic leviathan: Arbitrariness, fairness, and opportunity in algorithmic decision-making systems. *Canadian Journal of Philoso-phy*, 52(1):26–43, 2022. doi: 10.1017/can.2022.3.
- Dawid, P. On individual risk. Synthese, 194(9):3445–3474, 2017.
- Ding, F., Hardt, M., Miller, J., and Schmidt, L. Retiring adult: New datasets for fair machine learning. Advances in neural information processing systems, 34: 6478–6490, 2021.
- Dwork, C., Kim, M. P., Reingold, O., Rothblum, G. N., and Yona, G. Outcome indistinguishability. In *Proceedings* of the 53rd Annual ACM SIGACT Symposium on Theory of Computing, pp. 1095–1108, 2021.
- Eidelson, B. Patterned inequality, compounding injustice, and algorithmic prediction. *American Journal of Law and Equality*, 1:252–276, 2021.

- Ganesh, P., Chang, H., Strobel, M., and Shokri, R. On the impact of machine learning randomness on group fairness. In *Proceedings of the 2023 ACM Conference on Fairness, Accountability, and Transparency*, pp. 1789– 1800, 2023.
- Grgić-Hlača, N., Zafar, M. B., Gummadi, K. P., and Weller, A. On fairness, diversity and randomness in algorithmic decision making. arXiv preprint arXiv:1706.10208, 2017.
- Hastings, J., Kane, T., and Staiger, D. Preferences and heterogeneous treatment effects in a public school choice lottery, 2006. URL http://dx.doi.org/10.3386/w12145.
- Hellman, D. Indirect discrimination and the duty to avoid compounding injustice. Foundations of Indirect Discrimination Law, Hart Publishing Company, pp. 2017–53, 2018.
- Hooker, B. Fairness. *Ethical theory and moral practice*, 8: 329–352, 2005.
- Hsu, H. and Calmon, F. Rashomon capacity: A metric for predictive multiplicity in classification. In Koyejo, S., Mohamed, S., Agarwal, A., Belgrave, D., Cho, K., and Oh, A. (eds.), *Advances in Neural Information Pro*cessing Systems, volume 35, pp. 28988–29000. Curran Associates, Inc., 2022.
- Jain, S., Suriyakumar, V., Creel, K., and Wilson, A. Algorithmic pluralism: A structural approach towards equal opportunity. arXiv preprint arXiv:2305.08157, 2023.
- Kirkpatrick, J. R. and Eastwood, N. Broome's theory of fairness and the problem of quantifying the strengths of claims. *Utilitas*, 27(1):82–91, 2015.
- Kleinberg, J. and Raghavan, M. Algorithmic monoculture and social welfare. *Proceedings of the National Academy of Sciences*, 118(22):e2018340118, 2021.
- Ludwig, J. and Mullainathan, S. Fragile algorithms and fallible decision-makers: lessons from the justice system. *Journal of Economic Perspectives*, 35(4):71–96, 2021.
- Marx, C., Calmon, F., and Ustun, B. Predictive multiplicity in classification. In *International Conference on Machine Learning*, pp. 6765–6774. PMLR, 2020.
- McCreary, E. K., Essien, U. R., Chang, C.-C. H., Butler, R. A., Pathak, P., Sönmez, T., Ünver, M. U., Steiner, A., Chrisman, M., Angus, D. C., and White, D. B. Weighted lottery to equitably allocate scarce supply of covid-19 monoclonal antibody. *JAMA Health Forum*, 4(9):e232774, September 2023. ISSN 2689-0186. doi: 10.1001/jamahealthforum.2023.2774. URL

- Mitchell, S., Potash, E., Barocas, S., D'Amour, A., and Lum, K. Algorithmic fairness: Choices, assumptions, and definitions. *Annual Review of Statistics and Its Application*, 8:141–163, 2021.
- Nawrat, A. Inside hirevue's acquisition of modern hire. https://www.unleash.ai/hr-technology/inside-hirev 2023.
- Passi, S. and Barocas, S. Problem formulation and fairness. In *Proceedings of the conference on fairness, accountability, and transparency*, pp. 39–48, 2019.
- Peng, K. and Garg, N. Monoculture in matching markets. *arXiv* preprint arXiv:2312.09841, 2023.
- Pimentel, M. A., Clifton, D. A., Clifton, L., and Tarassenko, L. A review of novelty detection. *Signal processing*, 99: 215–249, 2014.
- Raghavan, M., Barocas, S., Kleinberg, J., and Levy, K. Mitigating bias in algorithmic hiring: Evaluating claims and practices. In *Proceedings of the 2020 Conference* on Fairness, Accountability, and Transparency, pp. 469– 481, 2020.
- Roth, A., Tolbert, A., and Weinstein, S. Reconciling individual probability forecasts. In *Proceedings of the 2023 ACM Conference on Fairness, Accountability, and Transparency*, pp. 101–110, 2023.
- Schmidt, H., Roberts, D. E., and Eneanya, N. D. Rationing, racism and justice: advancing the debate around "colourblind" COVID-19 ventilator allocation. *Journal of Medical Ethics*, 2021.
- Singh, A., Kempe, D., and Joachims, T. Fairness in ranking under uncertainty. In *Advances in Neural Information Processing Systems*, volume 34, pp. 11896–11908, 2021.
- Toups, C., Bommasani, R., Creel, K., Bana, S., Jurafsky, D., and Liang, P. Ecosystem-level analysis of deployed machine learning reveals homogeneous outcomes. In Advances in Neural Information Processing Systems, 2023.

http://dx.doi.org/10.1001/jamahealthforum.2023.2774.

A. Appendix

A.1. Conformal Prediction Methodology

We use conformal prediction to assign a confidence measure to outlier detection methods (Angelopoulos & Bates, 2021). Specifically, we use the following procedure:

- 1. Suppose we have a novelty score $s: \mathcal{X} \to \mathbb{R}$, where larger values indicate more abnormality from the training data. For example, we use average Euclidean distance to the training data.
- 2. We want to find $q: \mathbb{P}(s(x) > q) \le \alpha$ if $x \sim \mathcal{X}_{\text{train}}$, where α represents the bound on the false positive rate
- 3. Reserve a calibration dataset \mathcal{X}_{cal} . For each $x_{\text{cal}}^j \in \mathcal{X}_{\text{cal}}$, compute the novelty score $s(x_{\text{cal}}^j)$ with respect to $\mathcal{X}_{\text{train}}$.
- 4. Compute $\hat{q} = \text{quantile}\left(s_{\text{cal}}^1 \dots s_{\text{cal}}^n; \frac{\lceil (n_{\text{cal}}+1)(1-\alpha) \rceil}{n_{\text{cal}}}\right)$
- 5. If $s(x_i) > \hat{q}$, then we consider individual i to be an outlier.
- 6. Specifically, we take the p-value associated with outlier detection to be: $\frac{1}{n_{\text{cal}+1}} \cdot (1 + \sum_{i=1}^{n_{\text{cal}}} \mathbb{1}\{s(x_i) \leq s_{\text{cal}}^i\})$

A.2. When Claims Are Known Simulations

We simulate 5 different distributions of claims and compare 3 different allocation types: (1) deterministic selection of the top k claims, (2) the BF lottery in Example 4.3, and (3) the partial BF lottery in Example 4.10. Specifically, we analyze the trade-off between utility and reduction in SER under various selection rates and levels of noise. We simulate 1000 individuals and average the results over 1000 iterations for each experiment. We consider the following distributions:

- Normal: more average claims (Figure 1)
- Inverted Normal: more strong and weak claims (Figure 2)
- Pareto: more weak claims (Figure 3)
- Inverted Pareto: more strong claims (Figure 4)
- Uniform: all claims equally likely (Figure 5)

For each distribution, we illustrate the following (letters correspond to sub-figures for each distribution):

- (a) Distribution of Claims: Density under 3 different parameter choices for all distribution types except uniform (i.e. different σ for normal or α for pareto)
- (b) Difference in Expected Utility between the top k selection and BF lottery in Example 4.3. We consider each parameter choice in (a).
- (c) Difference in Expected Utility between the top k selection and partial BF lottery in Example 4.10. We consider 3 different choices of u under l=n-2k+u. We now use a fixed parameter choice ($\sigma=0.15$ for normal and $\alpha=2$ for pareto) in this sub-figure and all subsequent sub-figures.
- (d) Reduction in SER for 3 different selection rates (k/n). We simulate the setting where each decision-maker has a noisy estimation of the true claims $(\pm N(0, \sigma^2))$. In this sub-figure, we used a fixed noise $\sigma = 0.025$. We compare the SER for the top k selection, BF lottery, and partial BF lottery. We now use a fixed choice of u = 0.5 for the partial BF lottery.
- (e) Reduction in SER for 3 different noise levels. Similar to (d), but we now consider a fixed selection rate of k/n = 0.5 and vary the amount of noise added to each decision-maker's estimation of claims.

A.3. SER Census Experiment for All Model Classes

Figure 6 replicates the SER experiment in Section 4.2.1 for all model classes: decision trees, random forest, and logistic regression. We simulate the predictions from multiple decision-makers by adding noise to the predictions from a single model ($\pm N(0,\sigma^2)$). Specifically, we use $\sigma=0.025$ following the experiments in Section A.2. For all model classes, we observe the most reduction in SER from randomizing near the decision-boundary. However, we emphasize that our other randomization proposals have lower utility loss while still achieving a substantial reduction in SER. Note that the reduction in SER from each method varies by model class. In particular, we achieve the highest reduction in SER when using decision trees and random forests, and little reduction in SER for the logistic regression model class unless we randomize near the decision-boundary.

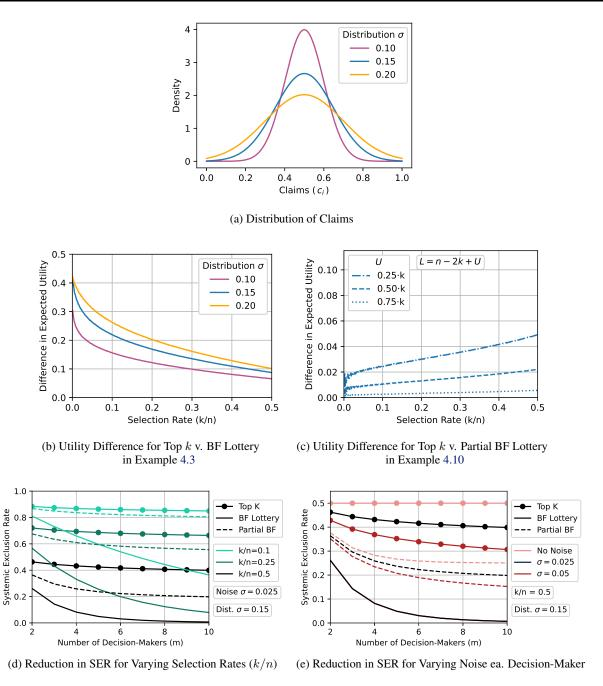


Figure 1: Normal Distribution of Claims

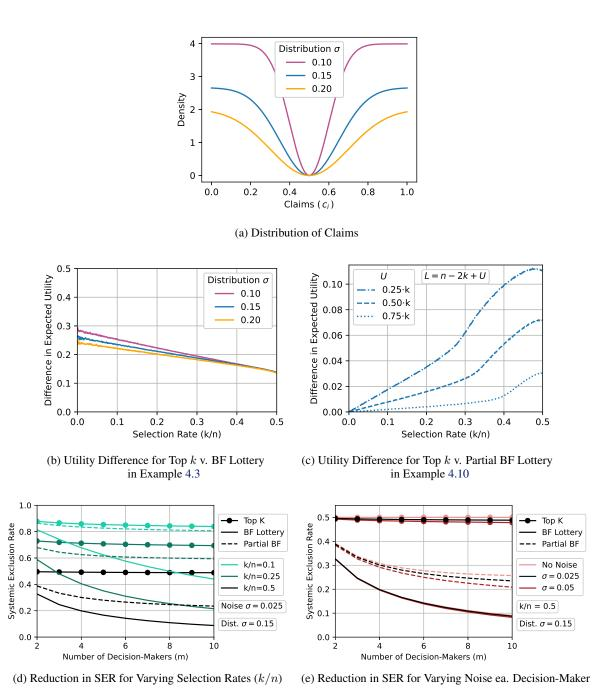


Figure 2: Inverted Normal Distribution of Claims

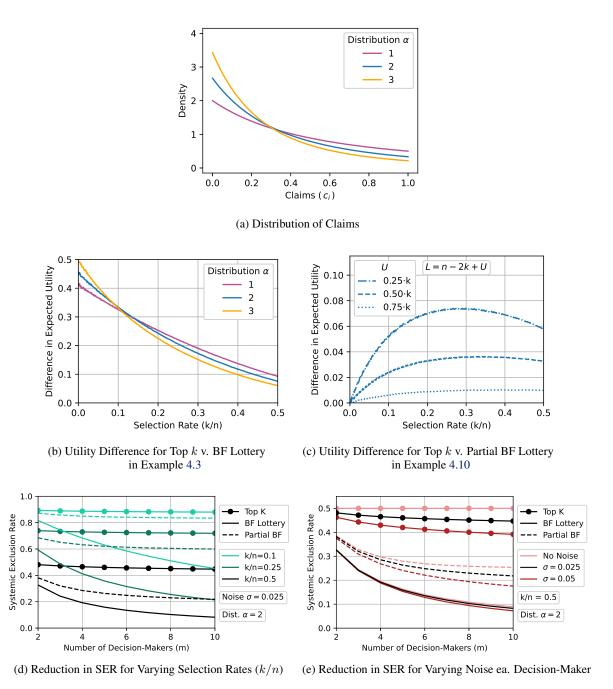


Figure 3: Pareto Distribution of Claims

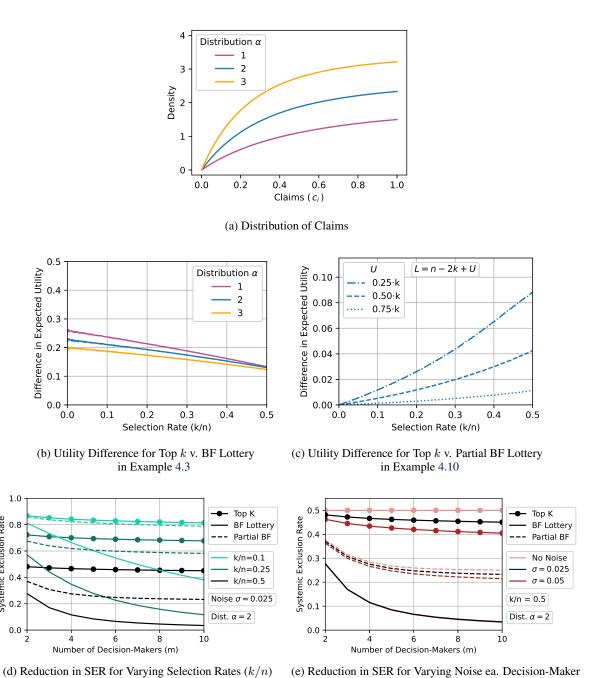


Figure 4: Inverted Pareto Distribution of Claims

1.0

0.8

0.4

0.2

0.0

Systemic Exclusion Rate

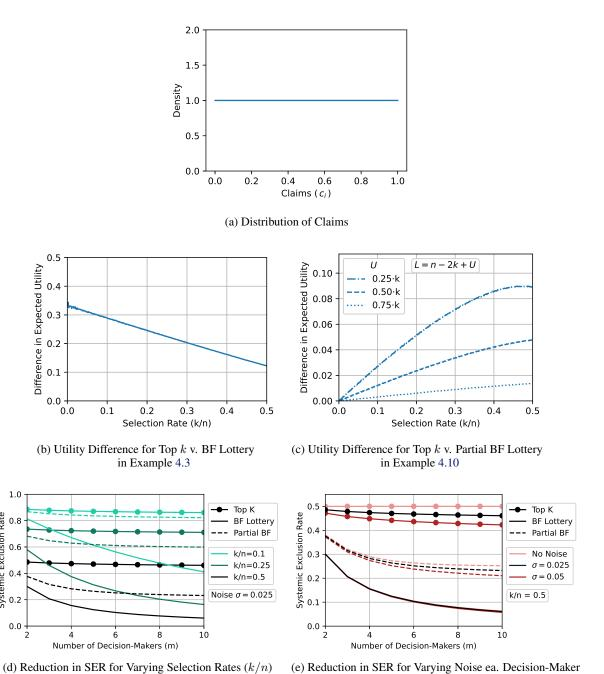


Figure 5: Uniform Distribution of Claims

Systemic Exclusion Rate

0.8

0.2

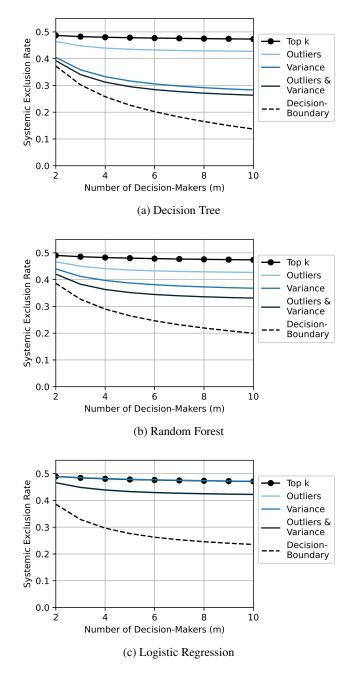


Figure 6: Census Experiment SER for each randomization method and model class (c.f. Figure (k) in main text)