Pay Attention to Your Neighbours: Training-Free Open-Vocabulary Semantic Segmentation

Sina Hajimiri[⊠], Ismail Ben Ayed, and Jose Dolz

ÉTS Montreal

Abstract. Despite the significant progress in deep learning for dense visual recognition problems, such as semantic segmentation, traditional methods are constrained by fixed class sets. Meanwhile, vision-language foundation models, such as CLIP, have showcased remarkable effectiveness in numerous zero-shot image-level tasks, owing to their robust generalizability. Recently, a body of work has investigated utilizing these models in open-vocabulary semantic segmentation (OVSS). However, existing approaches often rely on impractical supervised pre-training or access to additional pre-trained networks. In this work, we propose a strong baseline for training-free OVSS, termed Neighbour-Aware CLIP (NACLIP), representing a straightforward adaptation of CLIP tailored for this scenario. Our method enforces localization of patches in the selfattention of CLIP's vision transformer which, despite being crucial for dense prediction tasks, has been overlooked in the OVSS literature. By incorporating design choices favouring segmentation, our approach significantly improves performance without requiring additional data, auxiliary pre-trained networks, or extensive hyperparameter tuning, making it highly practical for real-world applications. Experiments are performed on 8 popular semantic segmentation benchmarks, yielding state-of-theart performance on most scenarios. Our code is publicly available at https://github.com/sinahmr/NACLIP.

Keywords: Semantic segmentation · Open-vocabulary · Training-free

1 Introduction

In recent years, we have witnessed remarkable progress of deep learning models in dense visual recognition tasks, such as semantic segmentation [24]. Nevertheless, a main limitation of these methods stems from the fixed set of classes available in the traditional training scenario. This hinders the deployment of these models in a myriad of real-world problems, where the number of visual concepts is far from being finite, and likely includes novel categories unseen during training. A straightforward solution would consist in collecting a large set of labeled images of each novel class to adapt the model. However, this solution is impractical in many aspects, from the cumbersome labeling process of additional images to the unrealistic adaptation of the model to each new class.

[™] Corresponding author: seyed-mohammadsina.hajimiri.1@etsmtl.net

Open-vocabulary semantic segmentation (OVSS) has emerged as an appealing alternative to traditional close-set approaches, as it can handle novel categories that may not have been seen during training. Fueled by the zero-shot performance of vision-language models in visual recognition tasks, most recent OVSS approaches [2, 14, 19, 22, 28, 37–39, 39, 40, 46] are inspired by the Contrastive Language-Image Pre-training (CLIP) [27] paradigm. A popular family of approaches integrates a *fully-supervised* training step [2, 14, 19, 26, 37, 39, 40], where pixel-wise masks from a limited set of categories are leveraged to transfer language-visual alignment at image level to pixel granularity. The pixel-level annotation assumption can be relaxed by considering a *weakly-supervised* adaptation dataset, where only image-text pairs are accessible [6-8, 34, 43]. These methods, however, still require a substantially large set of either pixel-wise or image-text annotations, which typically present a large overlap with the open-set categories in the test datasets. Furthermore, the final model performance may be biased towards the training dataset selected for adaptation. It is noteworthy to highlight that COCO-Stuff is typically employed in *fully-supervised* adaptation, which contains 171 unique annotated classes with significantly high overlap with datasets used for evaluation (please see Table 1 in [39]).

To meet the requirements of real-world applications, where access to large labeled datasets is rare and one cannot anticipate novel classes, we focus in this work on *training-free*, a more challenging and realistic scenario without access to additional data for adaptation. Due to their practical relevance, there exists a growing literature on these approaches [3, 4, 16, 28, 32, 35, 46]. Nevertheless, we found that despite their categorization as *training-free* strategies, most methods present important practical limitations, including: use of additional pre-trained networks, such as MoCov2 or DeiT, or unsupervised object localization approaches trained on additional datasets [23, 28, 35]; requiring pre-trained text-conditional generative models, e.g., stable diffusion, to generate multiple additional images for novel concepts [3, 16]; tuning many hyperparameters [3, 23], whose values change across datasets [3]; or integrating a weakly supervised reward function for hyperparameter tuning [23], among others. Thus, devising novel alternatives that can relax these requirements and present simple solutions in a more realistic training-free manner is paramount to deploying these methods in real-world problems.

In dense prediction tasks such as semantic segmentation, the crucial aspect of localization is often overlooked when employing vision transformers (ViTs) [10]. Notably, ViTs emphasize global representations, particularly through their [CLS] token, which leads to suboptimal dense prediction performance. Therefore, we advocate that devising novel and effective methodologies hinges on considering design choices that favour segmentation. The recent concurrent work in [32] shares a similar line of research, and investigates the inherent problems of CLIP in dense prediction, proposing minor adjustments over the baseline model. In particular, the authors identified that the baseline's poor performance is caused by a spatial misalignment of the patch representations, pointing to CLIP's selfattention modules as the source of the problem. More concretely, they argue that CLIP learns spatial-invariant visual features, beneficial only in image-level tasks. To address this limitation, a new self-attention mechanism was introduced in [32], which re-organizes the spatial information. Nevertheless, despite its remarkable performance compared to CLIP, it does not guarantee semantic correlations across local tokens, as it does not have an explicit mechanism to attend to each token's neighbours and therefore ensure spatial consistency. As depicted in Fig. 1, although SCLIP [32] captures semantic context better than the standard attention in CLIP, it yields unstable attention maps on nearby tokens.

Contributions. Motivated by these limitations, in this work we do due diligence in the task of *training-free* OVSS and propose a straightforward baseline with minimal modifications to vanilla CLIP. The implemented changes are motivated by the specificity of dense prediction problems, which have been mostly disregarded in existing methods. Specifically, we identify the potential limitations of CLIP in image segmentation and modify its visual encoder, particularly in the final layer, to enhance its localization capabilities. Furthermore, we analyze the concurrent work in [32], exposing that despite enhancing the context localization of the vanilla CLIP, it suffers from unstable attention maps. We argue that this is due to the lack of a proper mechanism that ensures spatial consistency, and propose a simple solution that encourages each patch to attend to its neighbours, generating consistent attention maps across adjacent patches. As demonstrated empirically through comprehensive experiments on 8 popular OVSS benchmarks. our strong baseline Neighbour-Aware CLIP (NACLIP), achieves state-of-the-art performance without requiring additional data, auxiliary pre-trained networks, or extensive fine-tuning of hyperparameters.

2 Related Work

2.1 Adapting Large-Scale Vision-Language Models

The field of machine learning, and more specifically deep learning, is undergoing a learning paradigm shift with the emergence of vision-language models trained at a large scale. In particular, the Contrastive Language-Image Pre-Training (CLIP) method [27] has shown unprecedented success, mainly due to its remarkable zero-shot and few-shot transfer capabilities on visual recognition tasks, notably in the context of classification. Fueled by its generalization and transfer capabilities, a realm of approaches have arisen to either improve its zero-shot performance by modifying its training on image-text pairs [12, 33, 41], or efficiently adapt to novel tasks with only a few labeled images [13, 15, 29, 30, 42, 44]. Nonetheless, the pre-training is performed at the image level, and therefore typically only the class token is trained to capture the global information, which limits the applicability of these approaches for dense prediction tasks.

2.2 Open-Vocabulary Semantic Segmentation

The outstanding transferability of CLIP in classification has surged to a rapidly growing literature in open-vocabulary semantic segmentation (OVSS) [2, 14, 19,

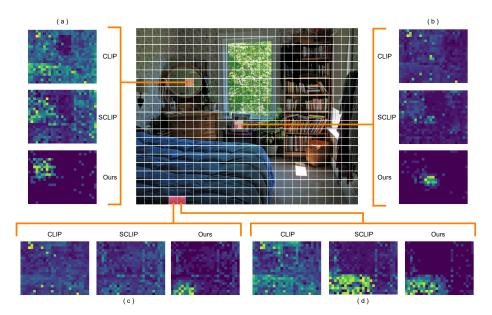


Fig. 1: Attention maps of the final layer. For each of the patches shaded in red (denoted with (a) to (d)), the attention maps of the final visual encoder layer are presented for vanilla CLIP [27], SCLIP [32], and our method. We have identified two problematic phenomena in the attention maps of CLIP and SCLIP, both stemming from a lack of mechanisms to properly attend to patches' neighbourhoods. First, as depicted in (a) and (b), attention intensity is sometimes dispersed among distant patches, neglecting the vicinity of a patch. Additionally, adjacent or closely located patches sharing the same real-world category and even similar visual characteristics can have inconsistent attention maps. For instance, while SCLIP generates a quality attention map for patch (d), its attention map for (c) is notably different and fails to focus on the desired object. By explicitly promoting attention to neighbours, our method produces consistent attention maps across adjacent patches.

22,28,37–39,39,40,46], which attempts to segment novel concepts in a given image without explicit supervision for them. These methods can be categorized into three main groups, depending on the level of auxiliary data required for adaptation: *fully-supervised*, *weakly-supervised*, and *training-free*. *Fully-supervised* OVSS approaches [2, 14, 19, 26, 37, 39, 40] adapt the pre-trained CLIP to semantic segmentation by exploiting a large labeled set containing pixel-wise annotations from a set of classes. The main idea of these approaches is that, by leveraging a large pixel-labeled dataset of an arbitrary limited set of categories, the model can learn to perform semantic segmentation, while maintaining the remarkable transfer capability of CLIP. Nevertheless, the adaptation datasets employed in this family of approaches typically present a high class overlap with the open-set of testing images. Instead of requiring pixel-wise masks, *weaklysupervised* OVSS resorts to additional datasets with image-level tags, typically in the form of image-text pairs [6-8, 21, 34, 36, 43]. A common strategy is to use these large image-text pair sets as supervision during adaptation, where the categories present in each image are included in the text, *e.g.*, "A racer rides a bicycle in the air". The alignment between the visual and textual information is typically performed via a contrastive loss [36], similar to the pre-training of CLIP, which can be further enhanced by integrating additional learning strategies, such as online pixel clustering [21] or multiple contrastive losses between the features from original images and those restored from corrupted versions [6], for example. Nevertheless, a substantially large dataset is still required for adaptation, and classes appearing in each image need to be known in advance, presenting impractical considerations for real-world problems.

Given the points raised above, we focus in this work on training-free OVSS [3, 4, 16, 18, 28, 32, 35, 46] where, ideally, access to additional data for adaptation is not allowed. Nevertheless, as stated earlier, most of these methods rather rely on leveraging auxiliary models pre-trained on large-scale datasets (*e.g.*, ViT [23, 28, 35] or stable diffusion [3, 16]), or containing multiple components [3, 23], whose hyperparameters must be tuned, sometimes in a per-dataset manner [3], or using a validation set [23]. A different line of work attempts to improve the potential of ViTs in extracting dense visual features by modifying ViT's self-attention [4, 18, 46]. This can be done, for instance, by directly using the value vectors [46], or by introducing additional pathways computing self-self attentions in parallel to the encoder blocks to aggregate output of several layers using the residual connections [4, 18]. A main difference with these works, however, is that we introduce explicit local spatial consistency in the self-attention of the ViT, a concept that has been disregarded by the existing *training-free* OVSS literature.

The concurrent approach SCLIP [32] proposes a self-attention mechanism encouraging each token to attend to itself and the positions sharing similar information. In particular, the authors state that an attention map with maximum values on the diagonal leads to proper localization. Nevertheless, since query and key vectors are not normalized in SCLIP, there is no guarantee that the maximum values of the attention map fall on the diagonal. Hence, if an outlier patch has a key vector with a magnitude much larger than the others, patches attend to the outlier more than themselves. Furthermore, even though in a well-localized model each patch should attend to itself with a high intensity, localization is not limited to self, and the vicinity of each patch should be taken into account as well. This is particularly important in segmentation, where adjacent patches often represent the same class. As apparent in our qualitative analysis (Fig. 1), despite SCLIP improving the spatial localization of attention maps over CLIP, it often generates contrasting attention maps for adjacent patches containing the same real-world object. This demonstrates that in this method, spatial localization in the neighbourhood of a patch does not typically go far beyond the patch itself. Please note that although for a given patch, SCLIP attends to the patches that share similar query or key vectors, neighbouring patches do not necessarily do. Besides, we argue that only attending to patches that share similar key or query vectors (and also self) is suboptimal, which is demonstrated empirically in

Fig. 1. The proposed method can handle these limitations by adding an explicit mechanism that enforces patches to attend to their neighbours, imposing the local spatial consistency required for semantic segmentation.

3 Preliminaries

Problem Definition. In this work, we address the task of open-vocabulary semantic segmentation in a *training-free* scenario, *i.e.*, with no supervision and without fine-tuning the parameters. Hence, for a given image $\mathbf{X}_i \in \mathbb{R}^{\Omega_i}$, with Ω_i denoting its spatial domain $(H \times W \times C)$, and a set of arbitrary concepts described by natural language $\mathbf{t}_j \in \mathcal{T}$, our goal is to provide a segmentation mask per concepts present in the image.

3.1 Background on CLIP

CLIP [27] employs a joint training approach, aligning visual and text modalities into the same feature space. Since most CLIP-based OVSS methods utilize the vision transformer [10] version of CLIP, we focus on this architecture in what follows. In this model, the visual encoder comprises L sequential blocks, each processing 1 + hw tokens: the first one representing the [CLS] token, which captures global information, and the subsequent tokens each representing a *patch*. Thus, given an input image, it is initially partitioned into hw non-overlapping patches (h = H/P and w = W/P) each in $\mathbb{R}^{P \times P \times C}$, where (P, P) denotes the resolution of each patch. Then, a linear transformation projects the sequence of 1 + hw tokens from C channels to a D-dimensional space, and positional embeddings are added to create the input for the first encoder block. The components of this model are described below. For the sake of simplicity in our formulation, we avoid flattening the 2D grid of patches.

Encoder Block. Each encoder block *l* receives a sequence of 1+hw tokens from the preceding block, $\mathbf{Z}^{(l-1)} = [\mathbf{z}_{[CLS]}, \mathbf{z}_{11}, \dots, \mathbf{z}_{hw}]$, and performs the following operations:

$$\mathbf{Z}' = \mathrm{LN}(\mathbf{Z}^{(l-1)}),\tag{1}$$

$$\mathbf{Z}' = \mathbf{Z}^{(l-1)} + \mathrm{SA}(\mathbf{Z}'),\tag{2}$$

$$\mathbf{Z}^* = \mathrm{LN}(\mathbf{Z}'),\tag{3}$$

$$\mathbf{Z}^{(l)} = \mathbf{Z}' + \mathrm{MLP}(\mathbf{Z}^*). \tag{4}$$

In the equations above, LN, SA and MLP denote layer normalization, the selfattention module, and the feed-forward neural network, respectively. Please note that skip connections refer to the addition of $\mathbf{Z}^{(l-1)}$ and \mathbf{Z}' in Eqs. (2) and (4). Furthermore, the combination of Eqs. (1) and (2) is commonly referred to as the *self-attention block*, whereas the combination of Eqs. (3) and (4) is called the *feed-forward block*. **Self-Attention Module.** Within the self-attention module, the sequence of token representations undergoes a linear transformation \mathbf{W}^{qkv} , yielding three sequences of *d*-dimensional vectors: query (**q**), key (**k**), and value (**v**). Subsequently, a similarity measure is calculated between all the tokens. More specifically, for a given patch at position (i, j) (and also for the first token corresponding to [CLS]) the dot product of \mathbf{q}_{ij} and \mathbf{k}_{mn} is computed for all $m \in \{1, 2, \ldots, m\}$ and $n \in \{1, 2, \ldots, w\}$. This measure is then scaled by $1/\sqrt{d}$ and passed through a softmax operation to calculate a weighted sum of **v** for the patch. Finally, the output is obtained via a projection using a linear transformation \mathbf{W}^o . Thus, formally, operation SA for the patch at position (i, j) can be described as:

$$[\mathbf{q}, \mathbf{k}, \mathbf{v}] = \mathbf{Z} \mathbf{W}^{qkv},\tag{5}$$

$$\sin_{ij} = \frac{\mathbf{k}\mathbf{q}_{ij}}{\sqrt{d}},\tag{6}$$

$$A_{ij} = \operatorname{softmax}\left(\operatorname{sim}_{ij}\right) \mathbf{v},\tag{7}$$

$$SA(\mathbf{Z})_{ij} = A_{ij}\mathbf{W}^o.$$
(8)

Hereafter, we will refer to softmax (\sin_{ij}) as the *attention map* of point (i, j), and \sin_{ij} as its corresponding logits. Note that this operation is done in parallel for all the tokens, and while in practice a multi-head version of the self-attention is used, for simplicity, we have presented equations considering a single head.

3.2 Limitations of CLIP for Image Segmentation

As previously stated, localization holds a pivotal role in segmentation tasks, yet it is often overlooked in ViTs [10]. As described in [10], unlike CNNs, most of the operations in ViTs are global and the locality of patches is mostly not taken into account. Within ViT, and consequently, in CLIP's visual encoder, positional information is integrated into the network through 1D learnable positional embeddings added to the input. We contend that three issues arise with this approach, particularly in dense prediction tasks. *Firstly*, when dealing with images, we encounter two dimensions, making it suboptimal to rely solely on a 1D positional embedding. Secondly, unlike the original transformer [31], which employs sin and cos functions to compute positional embeddings (enabling it to encapsulate information about relative distances), ViT utilizes randomly initialized learnable parameters. Although these parameters could theoretically learn to prioritize attention between adjacent patches, there is no guarantee that they will indeed do so. While this might not pose a significant issue in classification, where only the representation of the [CLS] token matters, attending to adjacent patches in semantic segmentation becomes crucial, as for the vast majority of patches they contain important contextual information. Lastly, even if positional embeddings encode information about patch locality, their utilization is restricted to the first encoder block, potentially diminishing their relevance in subsequent layers. This oversight could be detrimental in dense prediction tasks where such information remains valuable throughout the network's depth. In

light of the arguments presented above, we assert that explicitly attending to the neighbourhood of each patch is imperative within the context of segmentation. Moreover, recent studies have noted that the final encoder block in CLIP's ViT disrupts spatial information, hindering dense prediction tasks [46]. Indeed, CLIP's visual encoder is trained to emphasize the [CLS] token's embedding (global embedding), while the outputs at other locations (*i.e.*, embeddings of patches) are not optimally structured for tasks such as semantic segmentation.

4 Neighbour-Aware CLIP

The pre-training procedure of CLIP [27] encourages its vision transformer [10] to learn representations tailored to image-level tasks, thereby compromising its efficacy in dense prediction problems. Given the inherent differences between such tasks and segmentation, coupled with the fact that the output of the ViT for patch tokens has not been explicitly trained during CLIP's pre-training, it struggles to generalize effectively to pixel-wise prediction scenarios. This underscores the necessity for targeted adjustments in the original CLIP model to accommodate the nuances of semantic segmentation. Our study delves into these specific components that potentially hinder CLIP's segmentation performance and proposes minimal alterations to its overall framework, without changing any of the network's parameters. The precise modifications are detailed in this section.

Removing the [CLS] token. Before discussing the proposed changes, for the sake of notation simplicity, we consider removing the [CLS] token. Although it plays a primary role in the original CLIP's encoders, our efforts to extract from it information useful for segmentation proved unsuccessful. We contend that this failure can be attributed to the divergent nature of CLIP's pre-training and the specific requirements of dense prediction problems, in which objects of interest have to be recognized with their local positioning. Given that we do not use this token in our approach, eliminating it leads to more straightforward formulations. Without [CLS], the following statements hold about Eqs. (5) to (8):

$$\mathbf{Z} \in \mathbb{R}^{h \times w \times D}, \qquad \mathbf{W}^{qkv} \in \mathbb{R}^{D \times d \times 3}, \qquad \mathbf{q}, \, \mathbf{k}, \, \mathbf{v} \in \mathbb{R}^{h \times w \times d}, \qquad (9)$$

$$sim_{ij} \in \mathbb{R}^{h \times w}, \qquad \mathbf{W}^o \in \mathbb{R}^{d \times D}, \qquad SA(\mathbf{Z}) \in \mathbb{R}^{h \times w \times D}.$$
(10)

4.1 Introducing Spatial Consistency

In Sec. 3.2, we underscored the importance of explicitly attending to the locality of each patch and highlighted the inadequacy of vanilla ViT's positional embedding in achieving this. In this section, we introduce our simple method for enforcing explicit spatial attention to each patch's neighbourhood. In particular, we augment the attention map information with an unnormalized multivariate (in our case, 2-dimensional) Gaussian kernel, which can be defined as:

$$\phi(\mathbf{x};\boldsymbol{\mu},\boldsymbol{\Sigma}) = \exp\left(-\frac{1}{2}(\mathbf{x}-\boldsymbol{\mu})^{\top}\boldsymbol{\Sigma}^{-1}(\mathbf{x}-\boldsymbol{\mu})\right).$$
(11)

If we assume $\boldsymbol{\Sigma} = \sigma^2 I$, we can rewrite the kernel as

$$\phi(\mathbf{x};\boldsymbol{\mu},\sigma) = \exp\left(-\frac{||\mathbf{x}-\boldsymbol{\mu}||^2}{2\sigma^2}\right),\tag{12}$$

which is maximized when $\mathbf{x} = \boldsymbol{\mu}$ and decreases as the Euclidean distance of \mathbf{x} to $\boldsymbol{\mu}$ increases. We now define a function $\omega((i, j))$ that, given a coordinate as input, discretizes ϕ and outputs a matrix of size $h \times w$:

$$\omega((i,j);\sigma)_{mn} = \phi((m,n);(i,j),\sigma),$$

$$\forall m \in \{1,2,\ldots,h\}, \ \forall n \in \{1,2,\ldots,w\}.$$
(13)

As a corner case, let us assume that the attention map's logits for a given patch have been explicitly set to 0 and we set

$$A_{ij} = \operatorname{softmax} \left(\omega((i, j), \sigma) \right) \mathbf{v}, \tag{14}$$

so that the attention will be purely paid to the neighbourhood of patches. As we show in our empirical validation (termed *Neighbourhood Only* in Sec. 5.3), by just doing so we can observe a leap in performance compared to CLIP.

Examining Eq. (14), we observe that the patch information is not utilized as ω replaces \sin_{ij} in Eq. (7), leading to image-independent attention. This prompts us to move beyond the corner case and include the similarity information:

$$\overline{A}_{ij} = \operatorname{softmax}\left(\operatorname{sim}_{ij} + \omega((i,j);\sigma)\right)\mathbf{v},\tag{15}$$

$$\widehat{\mathrm{SA}}(\mathbf{Z})_{ij} = \widehat{A}_{ij} \mathbf{W}^o.$$

$$\tag{16}$$

By adding the Gaussian window to the logits of the attention map for patch (i, j), the attention increases not only to \mathbf{v}_{ij} , which has been proven fruitful in semantic segmentation [32, 46], but also to the value vectors of the patches in the vicinity of (i, j), and therefore locality is introduced to the model.

4.2 Measure of Similarity

Transformers [31] are complex deep neural networks and providing a definitive explanation of their inner workings remains challenging. However, from an intuitive standpoint, we can offer the following interpretations for query, key, and value vectors. The query vector denotes what a patch *looks for*; the key vector signifies what it *represents*; and the value vector displays what it *has to offer*. Guided by these descriptions, we deviate from the standard similarity measure (\mathbf{qk}^{\top}) in our self-attention module. This deviation is motivated by the discrepancy between what we want the model to look for (*i.e.*, accurate patch-level predictions) and what it had been trained to look for during pre-training. In semantic segmentation, we need to focus on the nature of each patch and this naturally leads us to shift our attention toward using the key vectors. Thus, we opted to use \mathbf{kk}^{\top} scores in our similarity measure instead, resulting in

$$\sin_{ij} = \frac{\mathbf{k}\mathbf{k}_{ij}}{\sqrt{d}},\tag{17}$$

in which $1/\sqrt{d}$ is the same scaling factor used in CLIP, as in Eq. (6). By doing so, patches that represent similar information (as portrayed by their key vectors) attend to each other's value vectors with high intensity.

4.3 Eliminating Image-Level Specialized Components

As outlined in Sec. 3.2, the final encoder block of CLIP's vision transformer undermines the network's efficacy for dense prediction tasks [46]. Therefore, we have chosen to eliminate specific modules from the final encoder, rendering CLIP more suitable for semantic segmentation. Specifically, we have removed the feedforward block from this encoder, as its parameters are tailored for image-level tasks rather than dense prediction. Additionally, with the alteration of the selfattention operation to incorporate locality and the removal of the feed-forward block, the inclusion of a skip connection becomes impractical. This is because it puts greater importance on the output of the previous encoder block, thereby diminishing the significance of the output of our self-attention module (\widetilde{SA}). Considering these modifications, the final visual encoder block in our approach simplifies the operations described in Sec. 3.1 to

$$\mathbf{Z}^{(L)} = \widetilde{\mathrm{SA}} \left(\mathrm{LN} \left(\mathbf{Z}^{(L-1)} \right) \right), \tag{18}$$

in which L denotes the index of the last encoder block. We refer to this, as the *Reduced* architecture of the last encoder block.

5 Experiments

5.1 Experimental Setup

Datasets. We evaluate our method on the following segmentation benchmarks, whose names are abbreviated (in parentheses) to conserve table space: PASCAL VOC 2012 (V21) [11], ADE20K-150 (ADE) [45], PASCAL Context (PC60) [25], COCO-Stuff (C-Stf) [5], Cityscapes (City) [9], COCO-Object (C-Obj) [20]. Additionally, alongside the original benchmarks on these datasets, we follow [32] and evaluate on variants of PASCAL VOC 2012 (V20) and PASCAL Context (PC59) in which the background class is removed from the evaluation. Furthermore, input images are resized to have a shorter side of 336 (560 for Cityscapes [9], because of high-resolution images), and a slide inference is carried out with a 224×224 window and a stride of 112, following the procedure outlined in [32].

Baselines. We compare our method to a set of relevant works in OVSS, including: MaskCLIP [46], ReCo [28], CLIP Surgery [18], SCLIP, [32], GEM [4], CLIP-DIY [35], and FOSSIL [3]. We also include a few influential weakly supervised OVSS methods, such as GroupViT [36] and TCL [7] in our comparison. Furthermore, since vanilla CLIP [27] can be adapted for semantic segmentation, we include it as a baseline in our comparison tables as well.

11

Implementation Details. In our experiments, we employ pre-trained CLIP-ViT [27]. Unless mentioned otherwise, we use the ViT-B/16 backbone (16 × 16 patch size) comprising 12 visual encoder blocks. Since our approach operates in a *training-free* manner, we exclusively utilize the frozen CLIP model without any optimization. The standard deviation of the Gaussian kernel, σ in Eq. (12), is set to 5, a choice further elaborated upon in Appendix B. OVSS methods often incorporate a mask refinement step [3,7,28,32], such as DenseCRF [17] or pixel-adaptive mask refinement (PAMR) [1]. For our method, we opt for PAMR as it is lighter and more efficient. We also report results without this refinement step. We resort to mIoU as the evaluation metric across all experiments.

5.2 Main Results

Comparison to *Training-Free* **OVSS Methods.** In Tab. 1, we evaluate our proposed method against OVSS baselines mentioned in Sec. 5.1. Although most methods are presented as *training-free* OVSS, it is important to note that they vary in underlying characteristics. Specifically, within the subset of methods that refrain from fine-tuning, some leverage auxiliary pre-trained models [3, 28, 35]. Given our primary focus on achieving *training-free* OVSS exclusively through a frozen CLIP model, comparing our method to those utilizing additional knowledge or data, while informative, may not be entirely equitable. Hence, we explicitly denote fair comparisons in Tab. 1. Analyzing the results, our approach outperforms state-of-the-art *training-free* OVSS methods in 7 out of 8 benchmarks. This signifies the effectiveness of our proposed architecture and formulation of CLIP's visual encoder. Note that results for newer methods [3,4,18,35] are extracted from their respective manuscripts, hence might not encompass experiments across all benchmarks, whereas other results have been derived from [32].

Robustness to Visual Backbones. Table 2 reports the segmentation results of NACLIP using different CLIP-ViT backbones, namely ViT-B/16 (default), ViT-B/32, and ViT-L/14. Compared to concurrent approaches [4, 32], our method is more robust to the backbone choice. For example, SCLIP [32] experiences a significant performance drop of over 12% on average when using ViT-L/14 instead of the default backbone, whereas the degradation is less than 3% in our case. Moreover, our method outperforms GEM [4] by over 10% across all settings, making NACLIP a more robust solution compared to [4, 32].

Visual Examples. Figure 2 presents several segmentation maps generated by our method on the PASCAL Context (59) dataset [25]. These visualizations demonstrate NACLIP's significant performance enhancement over CLIP. Furthermore, SCLIP seems to find difficulties in identifying the limits of objects properly, sometimes confusing nearby concepts (*e.g.*, the first row). Besides, while SCLIP tends to focus mainly on similar patches without explicitly considering the surrounding context, our method maintains a local contextual understanding. This is evident in the second row (the bus image) where SCLIP

Table 1: Quantitative evaluation on 6 datasets and 2 variants. The first 3 benchmarks (V21, PC60, and C-Obj) contain a background category, while the subsequent ones do not. NACLIP represents our method. The *Fair* column indicates whether a method's comparison to ours is equitable, *i.e.*, conducted without leveraging additional knowledge. For methods employing a post-processing mechanism, such as Dense-CRF [17] or PAMR [1], we have included their enhanced results after mask refinement. For elucidation on abbreviated dataset names, please refer to Sec. 5.1.

Method		Fair	V21	PC60	C-Obj	V20	City	PC59	ADE	C-Stf	Avg
CLIP [27]	ICML'21	1	18.6	7.8	6.5	49.1	6.7	11.2	3.2	7.2	13.8
MaskCLIP [46]	ECCV'22	1	43.4	23.2	20.6	74.9	24.9	26.4	11.9	16.7	30.3
ReCo [28]	NeurIPS'22	X	25.1	19.9	15.7	57.7	21.6	22.3	11.2	14.8	23.5
GroupViT [36]	CVPR'22	X	52.3	18.7	27.5	79.7	18.5	23.4	10.4	15.3	30.7
TCL [7]	CVPR'23	X	55.0	30.4	31.6	83.2	24.3	33.9	17.1	22.4	37.2
CLIP Surgery [18]	Arxiv'23	1	41.2	30.5	-	-	31.4	-	12.9	21.9	-
SCLIP [32]	Arxiv'23	1	61.7	31.5	32.1	83.5	34.1	36.1	17.8	23.9	40.1
GEM [4]	CVPR'24	1	46.2	-	-	-	-	32.6	15.7	-	-
CLIP-DIY [35]	WACV'24	X	59.0	-	30.4	-	-	-	-	-	-
FOSSIL [3]	WACV'24	×	-	-	-	-	23.2	35.8	18.8	24.8	-
NACLIP [PAMR]	Ours	1	58.8	32.2	33.2	77.1	35.5	35.2	17.4	22.9	39.0
NACLIP	Ours	1	62.4	35.0	36.2	80.6	38.3	38.4	19.1	25.2	41.9

Table 2: Evaluation using different CLIP-ViT backbones.

		'iT-B/			′i T-B ∕		ViT-L/14			
Method	V21	PC59	Avg.	V21	PC59	Avg.	V21	PC59	Avg.	
SCLIP [32]	61.7	36.1	48.9	54.8	30.2	42.5	45.4	27.4	36.4	
GEM [4]	46.2	32.6	39.4	40.5	27.0	33.8	44.6	28.6	36.6	
$\mathrm{NACLIP}_{(\mathrm{Ours})}$	62.9	38.5	50.7	57.7	34.9	46.3	59.3	36.4	47.9	

misclassifies trees, likely due to its limited attention to nearby objects such as the road.

5.3 Ablation Study

Effect of Altering the Self-Attention Module. In Sec. 4.1, we discussed the rationale behind introducing spatial consistency to attention maps and described our approach. Besides, we defined the *Neighbourhood Only* (*N-Only*) setting, where patches exclusively attend to their neighbours, disregarding similarities. We introduce an additional setting termed *Gaussian Augmented Vanilla* (*GAV*), wherein the Gaussian window ω is added to the similarity measure of vanilla CLIP, *i.e.*, \mathbf{qk}^{\top} . Results from the comparative analysis (Tab. 3) between *N-Only* and *Vanilla*, as well as between \widetilde{A} (Eq. (15)) and *GAV*, underscore the efficacy of the modifications proposed in Secs. 4.1 and 4.2, respectively.




Fig. 2: Qualitative results on PASCAL Context (59) [25]. Example segmentation maps of vanilla CLIP [27], SCLIP [32], and our method are presented.

Table 3: Ablation on the effect of spatial consistency and similarity measure. *Vanilla* refers to CLIP's self-attention module and the rest of the settings have been defined in Sec. 5.3. Throughout this experiment, we adhere to the default CLIP encoder architecture, retaining all architectural elements of the encoder block. To provide clarity on the effects, we present results both with and without mask refinement.

Attention	PAMR	V21	PC60	C-Obj	V20	City	PC59	ADE	C-Stf	Avg
Vanilla N-Only GAV \widetilde{A}	x	18.6 23.0 38.7 40.2		$6.5 \\ 6.2 \\ 13.1 \\ 13.9$	62.7	19.8 23.7		3.2 8.2 10.8 11.2	7.2 11.5 15.4 16.7	25.9
Vanilla N-Only GAV \widetilde{A}	J	18.5 19.8 39.1 39.0	7.5 9.4 17.2 16.6	5.8 4.5 12.0 11.7	47.6 68.6	26.4	22.1	3.4 9.3 12.2 12.4	7.6 12.6 17.4 18.3	14.5 18.4 27.7 29.0

Impact of Architectural Reduction. Here, we explore the effects of architectural modifications made to the final block of CLIP's visual encoder, as outlined in Sec. 4.3. Specifically, we investigate the efficacy of utilizing the self-attention module's output as the output of the final encoder block. As showcased in Tab. 4, the reduction in architecture and the removal of previously described operations yield substantial benefits in semantic segmentation tasks.

6 Conclusion

Drawing from CLIP's remarkable zero-shot generalizability, the paradigm of open-vocabulary semantic segmentation leveraging this model has gained sig-

Table 4: Investigating architectural reduction's impact. We compare CLIP's default encoder architecture, denoted as *Vanilla*, with a modified setting described in Sec. 4.3, termed *Reduced*, where the self-attention module's output directly serves as the final encoder block's output. Throughout this experiment, we utilize CLIP's default self-attention module. To ensure clarity regarding the effects, we present results both with and without mask refinement.

Architecture	PAMR	V21	PC60	C-Obj	V20	City	PC59	ADE	C-Stf	Avg
Vanilla Reduced	x	$\begin{array}{c} 18.6\\ 37.5\end{array}$	$7.8 \\ 22.3$	$6.5 \\ 23.2$	$\begin{array}{c} 49.1\\ 81.4\end{array}$	$\begin{array}{c} 6.7 \\ 20.2 \end{array}$	$\begin{array}{c} 11.2 \\ 24.9 \end{array}$	$3.2 \\ 11.6$	$7.2 \\ 18.9$	$\begin{array}{c} 13.8\\ 30.0 \end{array}$
Vanilla Reduced	1	$18.5 \\ 37.6$	$7.5 \\ 22.5$	$5.8 \\ 23.3$	54.3 81.7	$7.2 \\ 20.3$	$11.7 \\ 25.1$	$3.4 \\ 11.6$	7.6 19.2	$14.5 \\ 30.2$

nificant traction, emerging as an appealing alternative to circumvent the limitations of traditional close-set supervised training. In this work, we have explored the inherent weaknesses of CLIP for dense prediction and proposed simple and minimal modifications that accommodate this powerful model to the restrictive *training-free* OVSS scenario. In addition to removing components of CLIP's visual encoder that hamper its localization capabilities, we have integrated a simple mechanism that explicitly encourages local consistency in the self-attention maps, which has been unexplored in the existing works. Extensive experiments on popular OVSS benchmarks showcase the superiority of our approach over other existing OVSS methods, some of which resort to impractical or unrealistic choices, such as leveraging auxiliary models trained on additional large datasets or relying on validation sets for hyperparameter tuning. In contrast, NACLIP does not require access to either labeled or unlabeled data, becoming a suitable solution for real-world applications.

Limitations. In CLIP's pre-training, only the output at the [CLS] token's position directly influences optimization [27]. However, given the fundamental disparity between CLIP's pre-training objective and the task of semantic segmentation, we deemed the [CLS] token potentially irrelevant for dense prediction and consequently excluded it from our process. Acknowledging the proven efficacy of the [CLS] token's output representation in various image-level tasks, we recognize the possibility of its applicability to dense prediction tasks as well. Hence, our inability to leverage the [CLS] token represents a limitation necessitating further investigation and assessment.

Acknowledgments

This work was funded by the Natural Sciences and Engineering Research Council of Canada (NSERC). We also thank Calcul Quebec and Compute Canada.

References

- 1. Araslanov, N., Roth, S.: Single-stage semantic segmentation from image labels. In: CVPR (2020)
- Barsellotti, L., Amoroso, R., Baraldi, L., Cucchiara, R.: Enhancing openvocabulary semantic segmentation with prototype retrieval. In: International Conference on Image Analysis and Processing. pp. 196–208 (2023)
- Barsellotti, L., Amoroso, R., Baraldi, L., Cucchiara, R.: FOSSIL: Free openvocabulary semantic segmentation through synthetic references retrieval. In: Proceedings of the IEEE/CVF Winter Conference on Applications of Computer Vision. pp. 1464–1473 (2024)
- Bousselham, W., Petersen, F., Ferrari, V., Kuehne, H.: Grounding everything: Emerging localization properties in vision-language transformers. In: Proceedings of the IEEE/CVF Computer Vision and Pattern Recognition (2024)
- Caesar, H., Uijlings, J., Ferrari, V.: Coco-stuff: Thing and stuff classes in context. In: CVPR (2018)
- Cai, K., Ren, P., Zhu, Y., Xu, H., Liu, J., Li, C., Wang, G., Liang, X.: Mixreorg: Cross-modal mixed patch reorganization is a good mask learner for open-world semantic segmentation. In: Proceedings of the IEEE/CVF International Conference on Computer Vision. pp. 1196–1205 (2023)
- 7. Cha, J., Mun, J., Roh, B.: Learning to generate text-grounded mask for open-world semantic segmentation from only image-text pairs. In: CVPR (2023)
- Chen, J., Zhu, D., Qian, G., Ghanem, B., Yan, Z., Zhu, C., Xiao, F., Culatana, S.C., Elhoseiny, M.: Exploring open-vocabulary semantic segmentation from clip vision encoder distillation only. In: Proceedings of the IEEE/CVF International Conference on Computer Vision. pp. 699–710 (2023)
- Cordts, M., Omran, M., Ramos, S., Rehfeld, T., Enzweiler, M., Benenson, R., Franke, U., Roth, S., Schiele, B.: The cityscapes dataset for semantic urban scene understanding. In: CVPR (2016)
- Dosovitskiy, A., Beyer, L., Kolesnikov, A., Weissenborn, D., Zhai, X., Unterthiner, T., Dehghani, M., Minderer, M., Heigold, G., Gelly, S., Uszkoreit, J., Houlsby, N.: An image is worth 16x16 words: Transformers for image recognition at scale. In: ICLR (2021)
- Everingham, M., Eslami, S.A., Van Gool, L., Williams, C.K., Winn, J., Zisserman, A.: The pascal visual object classes challenge: A retrospective. IJCV (2015)
- Fini, E., Astolfi, P., Romero-Soriano, A., Verbeek, J., Drozdzal, M.: Improved baselines for vision-language pre-training. Transactions on Machine Learning Research (2023)
- Gao, P., Geng, S., Zhang, R., Ma, T., Fang, R., Zhang, Y., Li, H., Qiao, Y.: Clip-adapter: Better vision-language models with feature adapters. International Journal of Computer Vision (IJCV) (2023)
- Ghiasi, G., Gu, X., Cui, Y., Lin, T.Y.: Scaling open-vocabulary image segmentation with image-level labels. In: European Conference on Computer Vision. pp. 540–557 (2022)
- Hu, E.J., Shen, Y., Wallis, P., Allen-Zhu, Z., Li, Y., Wang, S., Wang, L., Chen, W.: LoRA: Low-rank adaptation of large language models. arXiv preprint arXiv:2106.09685 (2021)
- Karazija, L., Laina, I., Vedaldi, A., Rupprecht, C.: Diffusion models for zero-shot open-vocabulary segmentation. arXiv preprint arXiv:2306.09316 (2023)

- 16 S. Hajimiri et al.
- 17. Krähenbühl, P., Koltun, V.: Efficient inference in fully connected crfs with gaussian edge potentials. NeurIPS (2011)
- Li, Y., Wang, H., Duan, Y., Li, X.: Clip surgery for better explainability with enhancement in open-vocabulary tasks. arXiv preprint arXiv:2304.05653 (2023)
- Liang, F., Wu, B., Dai, X., Li, K., Zhao, Y., Zhang, H., Zhang, P., Vajda, P., Marculescu, D.: Open-vocabulary semantic segmentation with mask-adapted clip. In: Proceedings of the IEEE/CVF Conference on Computer Vision and Pattern Recognition. pp. 7061–7070 (2023)
- Lin, T.Y., Maire, M., Belongie, S., Hays, J., Perona, P., Ramanan, D., Dollár, P., Zitnick, C.L.: Microsoft coco: Common objects in context. In: European conference on computer vision. pp. 740–755. Springer (2014)
- Liu, Q., Wen, Y., Han, J., Xu, C., Xu, H., Liang, X.: Open-world semantic segmentation via contrasting and clustering vision-language embedding. In: European Conference on Computer Vision. pp. 275–292 (2022)
- 22. Luo, H., Bao, J., Wu, Y., He, X., Li, T.: Segclip: Patch aggregation with learnable centers for open-vocabulary semantic segmentation. In: ICML (2023)
- Luo, J., Khandelwal, S., Sigal, L., Li, B.: Emergent open-vocabulary semantic segmentation from off-the-shelf vision-language models. arXiv preprint arXiv:2311.17095 (2023)
- Minaee, S., Boykov, Y., Porikli, F., Plaza, A., Kehtarnavaz, N., Terzopoulos, D.: Image segmentation using deep learning: A survey. IEEE transactions on pattern analysis and machine intelligence 44(7), 3523–3542 (2021)
- Mottaghi, R., Chen, X., Liu, X., Cho, N.G., Lee, S.W., Fidler, S., Urtasun, R., Yuille, A.: The role of context for object detection and semantic segmentation in the wild. In: CVPR (2014)
- Qin, J., Wu, J., Yan, P., Li, M., Yuxi, R., Xiao, X., Wang, Y., Wang, R., Wen, S., Pan, X., et al.: Freeseg: Unified, universal and open-vocabulary image segmentation. In: Proceedings of the IEEE/CVF Conference on Computer Vision and Pattern Recognition. pp. 19446–19455 (2023)
- Radford, A., Kim, J.W., Hallacy, C., Ramesh, A., Goh, G., Agarwal, S., Sastry, G., Askell, A., Mishkin, P., Clark, J., et al.: Learning transferable visual models from natural language supervision. In: International Conference on Machine Learning (ICML). pp. 8748–8763 (2021)
- 28. Shin, G., Xie, W., Albanie, S.: Reco: Retrieve and co-segment for zero-shot transfer. NeurIPS (2022)
- 29. Silva-Rodriguez, J., Hajimiri, S., Ben Ayed, I., Dolz, J.: A closer look at the fewshot adaptation of large vision-language models (2024)
- Sung, Y.L., Cho, J., Bansal, M.: Vl-adapter: Parameter-efficient transfer learning for vision-and-language tasks. In: Proceedings of the IEEE/CVF Conference on Computer Vision and Pattern Recognition. pp. 5227–5237 (2022)
- Vaswani, A., Shazeer, N., Parmar, N., Uszkoreit, J., Jones, L., Gomez, A.N., Kaiser, L., Polosukhin, I.: Attention is all you need. NeurIPS (2017)
- Wang, F., Mei, J., Yuille, A.: Sclip: Rethinking self-attention for dense visionlanguage inference. arXiv preprint arXiv:2312.01597 (2023)
- 33. Wu, C., Zhang, X., Zhang, Y., Wang, Y., Xie, W.: Medklip: Medical knowledge enhanced language-image pre-training for x-ray diagnosis. In: Proceedings of the IEEE/CVF International Conference on Computer Vision. pp. 21372–21383 (2023)
- 34. Wu, S., Zhang, W., Xu, L., Jin, S., Li, X., Liu, W., Loy, C.C.: Clipself: Vision transformer distills itself for open-vocabulary dense prediction. In: ICLR (2024)

- Wysoczańska, M., Ramamonjisoa, M., Trzciński, T., Siméoni, O.: Clip-DIY: Clip dense inference yields open-vocabulary semantic segmentation for-free. In: Proceedings of the IEEE/CVF Winter Conference on Applications of Computer Vision. pp. 1403–1413 (2024)
- 36. Xu, J., De Mello, S., Liu, S., Byeon, W., Breuel, T., Kautz, J., Wang, X.: Groupvit: Semantic segmentation emerges from text supervision. In: CVPR (2022)
- Xu, J., Liu, S., Vahdat, A., Byeon, W., Wang, X., De Mello, S.: Open-vocabulary panoptic segmentation with text-to-image diffusion models. In: Proceedings of the IEEE/CVF Conference on Computer Vision and Pattern Recognition. pp. 2955– 2966 (2023)
- Xu, J., Hou, J., Zhang, Y., Feng, R., Wang, Y., Qiao, Y., Xie, W.: Learning openvocabulary semantic segmentation models from natural language supervision. In: CVPR (2023)
- Xu, M., Zhang, Z., Wei, F., Hu, H., Bai, X.: Side adapter network for openvocabulary semantic segmentation. In: Proceedings of the IEEE/CVF Conference on Computer Vision and Pattern Recognition. pp. 2945–2954 (2023)
- Xu, M., Zhang, Z., Wei, F., Lin, Y., Cao, Y., Hu, H., Bai, X.: A simple baseline for open-vocabulary semantic segmentation with pre-trained vision-language model. In: European Conference on Computer Vision. pp. 736–753 (2022)
- Yang, J., Li, C., Zhang, P., Xiao, B., Liu, C., Yuan, L., Gao, J.: Unified contrastive learning in image-text-label space. In: Proceedings of the IEEE/CVF Conference on Computer Vision and Pattern Recognition. pp. 19163–19173 (2022)
- Yu, T., Lu, Z., Jin, X., Chen, Z., Wang, X.: Task residual for tuning vision-language models. In: Proceedings of the IEEE/CVF Conference on Computer Vision and Pattern Recognition (CVPR). pp. 10899–10909 (2023)
- Zhang, F., Zhou, T., Li, B., He, H., Ma, C., Zhang, T., Yao, J., Zhang, Y., Wang, Y.: Uncovering prototypical knowledge for weakly open-vocabulary semantic segmentation. Advances in Neural Information Processing Systems 36 (2024)
- 44. Zhang, R., Fang, R., Zhang, W., Gao, P., Li, K., Dai, J., Qiao, Y., Li, H.: Tipadapter: Training-free clip-adapter for better vision-language modeling. In: European Conference on Computer Vision (ECCV). pp. 1–19 (11 2022)
- 45. Zhou, B., Zhao, H., Puig, X., Xiao, T., Fidler, S., Barriuso, A., Torralba, A.: Semantic understanding of scenes through the ade20k dataset. IJCV (2019)
- 46. Zhou, C., Loy, C.C., Dai, B.: Extract free dense labels from clip. In: ECCV (2022)

A Additional Comparison with SCLIP

In Tab. 1, we included the performance of NACLIP with and without PAMR [1]. Additionally, we clarified that for methods that opt to use post-processing steps, such as SCLIP [32], reported results are based on their enhanced performance after the post-processing step. Given SCLIP's significance as a primary competitor, we conduct a comparative analysis in this section, examining the performance of both methods with and without PAMR (refer to Tab. 5) to isolate the actual performance of each approach. These results demonstrate our method's superiority over SCLIP in both scenarios.

Table 5: Comparison of NACLIP with SCLIP [32] across various benchmarks. We present results for both methods with and without the post-processing mechanism, *i.e.*, PAMR [1]. The abbreviations for dataset names are explained in Sec. 5.1.

Method	PAMF	R V21	PC60	C-Obj	V20	City	PC59	ADE	C-Stf	Avg
SCLIP [32]	×	59.1	30.4	30.5	80.4	32.2	34.2	16.1	22.4	38.2
NACLIP		58.8	32.2	33.2	77.1	35.5	35.2	17.4	22.9	39.0
SCLIP [32]	1	61.7	31.5	32.1	83.5	34.1	36.1	17.8	23.9	40.1
NACLIP		62.4	35.0	36.2	80.6	38.3	38.4	19.1	25.2	41.9

B Gaussian Kernel's Standard Deviation

In a realistic training-free open-vocabulary scenario, where additional data access is restricted, there should be no validation set available for hyperparameter tuning. Consequently, it is crucial for training-free methods to operate effectively without such procedures. In our approach, we introduce a hyperparameter denoted as σ , representing the standard deviation of the Gaussian kernel used in Eq. (12), which we set to 5 in our experiments. In this section, we detail the heuristics guiding this choice, enabling us to determine this value without the need for fine-tuning.

For a patch located at μ , the Gaussian kernel increases its attention logits by 1 at μ and by lesser values at neighbouring patch locations. Our choice of σ is based on the count of neighbouring patches whose attention logits are modified by more than a threshold τ . To achieve this, we express:

$$\phi(\mathbf{x};\boldsymbol{\mu},\sigma) = \exp\left(-\frac{||\mathbf{x}-\boldsymbol{\mu}||^2}{2\sigma^2}\right) > \tau$$
(19)

$$\Rightarrow \frac{||\mathbf{x} - \boldsymbol{\mu}||^2}{2\sigma^2} < -\ln\tau \tag{20}$$

$$\Rightarrow ||\mathbf{x} - \boldsymbol{\mu}||^2 < -2\sigma^2 \ln \tau \tag{21}$$

$$\Rightarrow ||\mathbf{x} - \boldsymbol{\mu}||^2 < \left(\sigma\sqrt{-2\ln\tau}\right)^2.$$
 (22)

Considering Eq. (22), neighbouring patches for which μ 's attention logits are increased by at least τ are positioned within of a circle centered on μ with a radius of $\sigma \sqrt{-2 \ln \tau}$. For instance, with $\sigma = 5$, patch μ 's attention to 37 patches gets a logit increase of at least 0.8 as illustrated in Fig. 3.

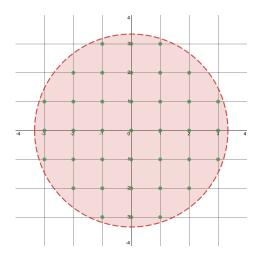


Fig. 3: Illustrative example of Eq. (22). The attention logits of the center point to the points within the depicted circle are increased by at least τ . Example generated for $\sigma = 5$ and $\tau = 0.8$.

Table 6 displays the value of this heuristic measure for $\sigma \in \{1, 2, ..., 10\}$ and $\tau \in \{0.7, 0.8, 0.9\}$. Besides, CLIP [27] has been trained on 224×224 pixel images, meaning the ViT-B/16 backbone operates on 14×14 patches for each image. Based on this fact and considering the values provided in Tab. 6, we opted for $\sigma = 5$ in our experiments to maintain a balance, *i.e.*, to have neither too small nor too large field of attention. It is worth noting that τ is defined solely for the purpose of the described heuristic and does not play a role in our approach. In other words, there is no τ value to fine-tune in our approach.

Although we employed a heuristic measure to determine σ , we provide in Fig. 4 the impact of varying σ values on test set performance. Please note that

Table 6: Proposed heuristic measure for determining σ value. For 3 values of τ and 10 values of σ , the table provides the number of patches that patch μ 's attention logits to them is increased by more than τ . It is important to note that these values are derived based on an infinite grid of patches, while in practice, these numbers could be less depending on the window size and the position of μ .

σ	$\tau = 0.7$	$\tau = 0.8$	$\tau = 0.9$
1	1	1	1
2	9	5	1
3	21	13	5
4	37	21	9
5	57	37	21
6	81	49	21
7	109	69	37
8	145	89	45
9	177	113	57
10	221	137	69

these experiments were conducted after deciding to use $\sigma = 5$, and whose goal is to demonstrate: *i*) that our heuristic approach to find σ provides indeed a good value; and *ii*) that the performance across different datasets is not strongly sensitive to the hyperparameter σ .

C Visual Examples

Additional visual examples can be found in Fig. 5 for PASCAL Context (59) [25], and in Fig. 6 for COCO-Object [5,20]. Upon reviewing the images in Fig. 5, we can observe that SCLIP [32] often encounters difficulties in segmenting objects wholly and finding their boundaries (*e.g.*, rows 1, 2, 4, and 8). We attribute this problem to SCLIP's failure to consistently incorporate information from surrounding patches. Similar observations can be made for the first four rows of Fig. 6. However, an interesting minute distinction between the methods emerges in the final row of the figure. Notably, the pixels representing the cat's eyes differ significantly from those of its skin, resulting in SCLIP failing to segment them as the same class. In contrast, NACLIP attentively considers the surrounding context of the eyes, resulting in accurate segmentation.

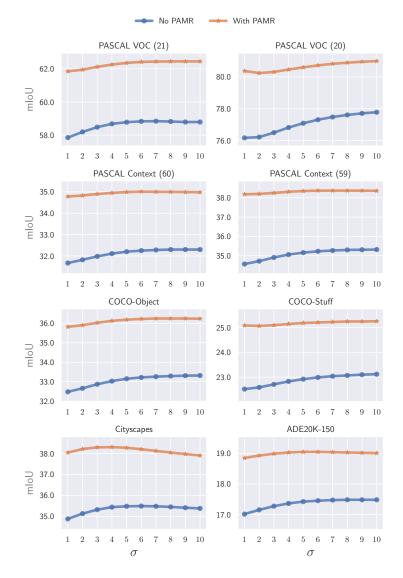


Fig. 4: Ablation study on the impact of σ . We have provided results for both cases of using and not using post-processing, revealing consistent trends across both cases.




Fig. 5: Visual examples from PASCAL Context (59) [25]. Segmentation maps of vanilla CLIP [27], SCLIP [32], and our method are presented.




Fig. 6: Additional visual examples from COCO-Object [5, 20]. Segmentation maps of vanilla CLIP [27], SCLIP [32], and our method are presented.