Short, Disclose, and Distort^{*}

Pingyang Gao[†] Jinzhi Lu[‡]

April 12, 2024

Abstract

We investigate the voluntary disclosure decision of activist speculators under uncertainty about information endowment (Dye 1985). In our model, a speculator first uncovers initial evidence about the target firm and then seeks additional information to help interpret the initial evidence. The speculator takes a position in the firm's stock, then voluntarily discloses some or all of their findings, and finally closes their position after the disclosure. We present three main findings. First, the speculator will always disclose the initial evidence, even though the market is uncertain about whether the speculator possesses such evidence. Second, the speculator's disclosure strategy of the additional information increases stock price volatility: they disclose extreme news and withhold moderate news. Third, this distortion in disclosure enables the speculator to engage in market manipulation, whereby they take a short (long) position despite having good (bad) news.

Keywords: activist speculators, short and distort, voluntary disclosure, complex

information, market manipulation

JEL Classifications: D82, D83, G14, M41

^{*}We appreciate helpful comments from Janja Brendel, Eti Einhorn, Ilan Guttman, Peicong (Keri) Hu, Xue Jia, Jing Li, Suil Pae, Evgeny Petrov, Chao Tang, Tsahi Versano, Wenfeng Wang, Zheng Wang, Forester Wong, Joanna Wu, Wuyang Zhao, and workshop participants at the AES Asia-Pacific Webinar, Chinese University of Hong Kong, and Tel Aviv University. The work described in this paper was partially supported by a grant from the Research Grants Council of the Hong Kong Special Administrative Region, China [Project No. CityU 21600421].

[†]University of Hong Kong. Email: pgao@hku.hk

[‡]City University of Hong Kong. Email: jinzhilu@cityu.edu.hk

1 Introduction

Many investors, both short sellers and long investors, share their research and analysis on crowdsourced financial information platforms like Yahoo! Finance and Seeking Alpha or social media like Twitter and Reddit. In particular, activist short sellers disseminating their research results publicly have received more attention. On the one hand, such disclosure could contribute valuable information to the market (e.g., Ljungqvist and Qian 2016, Dyer and Kim 2021, and Farrell et al. 2022). On the other hand, investors can disclose their information to the market opportunistically. For example, both SEC and DOJ are reportedly investigating activist speculators and promulgating new regulations (Michelle 2022 and Porzecanski and Schoenberg 2022) on the grounds that activist speculators can engage in "short and distort" tactics where they spread misleading or false information to drive down the stock prices and destroy successful companies (Mitts 2020 and Durston 2021).

We examine the disclosure and trading decisions of investors with a focus on activist short-sellers and their potential market manipulation via disclosure. We augment Dye (1985) with two new features: (i) investors can select their position before disclosure; and (ii) investors possess multiple pieces of information about target firms. In our model, a speculator receives two pieces of information stochastically, the initial evidence and the additional evidence about the value relevance of the initial evidence. To fix the idea, suppose that a speculator has identified a red flag in a target firm: an unusually high level of inventory. This could be negative news if the excess inventory results from accounting frauds such as channel stuffing, but it would be positive if the overstocking is part of the firm anticipating higher demand in the near future. The speculator may uncover additional evidence that helps better interpret the value implications of the initial information. Hence, the speculators' two signals are complements, as in Cheynel and Levine (2020).¹ The speculator first takes a position in the firm's stock,

¹While we use a high level inventory as a motivating example, many accounting numbers share the

then voluntarily discloses some or all of their findings, and finally closes their position after the disclosure.

Our first finding establishes that the speculator informed about the initial evidence always discloses it despite the market's uncertainty about whether he possesses such evidence. This result contrasts with prior work such as Dye (1985). In Dye (1985), the manager with long exposure to the stock price withholds his news if its revelation lowers the stock price. In our model, the speculator can trade in both directions before disclosing and thus profit from price movements in either direction. In other words, the speculator's objective is to maximize *price volatility* through his disclosure. In contrast, if the speculator withholds the initial evidence, the price will remain unchanged, and his profit will be zero. Therefore, the speculator will never remain silent.

Our second result shows that the speculator discloses the additional evidence if and only if it induces a sufficiently large price volatility: he discloses extreme news and withhold moderate news. In the previous example, suppose the high inventory without additional information is bad news on average. Thus the disclosure of the initial signal alone generates negative price impact. If the additional evidence strongly indicates that the high inventory results from an accounting fraud (very bad news), its disclosure reinforces the initial negative price impact. But if the additional evidence shows convincingly that the high inventory is driven by the expected future demand (very good news), then its disclosure reverses the initial negative price impact and leads to sufficiently positive price impact. In both cases, the disclosure of the additional evidence increases price volatility compared with the disclosure of the initial signal alone. However, when the additional evidence is moderate, its disclosure only offsets the initial negative price impact, resulting in marginal change in price volatility. Therefore,

similar property that their implication is clarified by additional information. For example, the red flag could be accounting numbers that indicate a high level of accruals, and the additional evidence could be further information about whether the high accruals is due to non-discretionary accruals, or managers communicating good news via discretionary accruals, or managers engaging in earnings management (Jones 1991). As another example, investing in R&D can be interpreted as either good or bad, depending on subsequent news.

the speculator will withhold the additional evidence.

Our third result shows that the withholding of the additional evidence gives rise to manipulative short-selling, which is defined as the speculator taking a short position even though his information would have increased the stock price had it been publicly disclosed (i.e., the speculator trades against his own information). Specifically, when the disclosure of additional evidence results in positive price impact but small in magnitude, the speculator withholds it, issues a report with only the initial evidence, and takes a short position to profit from a higher price volatility. Such manipulative short-selling is consistent with the notion of "short and distort".

We then conduct comparative statics to explore the model's empirical predictions and show how the endogenous nature of the speculator's disclosure interacts with those predictions. We focus on two parameters, the speculator's competence modeled as the probability the speculator receives the additional information, and the firm's information environment modeled as the probability that the firm's fundamental is revealed by sources other than the speculator. We show that a more competent speculator is less likely to withhold information and engage in manipulative short selling, but the price reaction to his publication of a simple report (the initial signal alone without the additional evidence) is weaker after controlling for the report's content. The last prediction, which may disagree with one's intuition that market response to a report increases in the speculator's competence, is driven by the speculator's endogenous disclosure. Since a more competent speculator is more likely to discover additional evidence, the market, upon observing a simple report from such a speculator, ascribes a larger probability that he has withheld the additional evidence and responds with a lower price reaction.

When the firm's information environment improves, the price reaction to the speculator's simple report is larger. Moreover, the speculator discloses more good news but withholds more bad news, and is less likely to engage in manipulative short-selling. Information from other sources defeats the speculator's strategic withholding and results in loss to his short position. Therefore, the firm's information environment plays a disciplinary role on the market manipulation. As the speculator discloses more good news, the average withheld news becomes worse. As a result, the non-disclosure induces a larger negative price reaction, encouraging the speculator to withhold more bad news.

Our paper contributes to the literature in several ways. First, we contribute to the vast literature on voluntary disclosure.² We extend Dye (1985) by incorporating two salient features: speculators' multi-dimensional information and their flexible choice of initial position. These departures from Dye (1985) drive our main results, namely that the speculator always discloses the initial evidence and that the disclosure of additional information is not monotonic in the underlying news. The most relevant paper to ours is Chevnel and Levine (2020), which introduces an information mosaic to model multi-dimensional information where the fundamental is the multiplication of two components. We have borrowed their information structure to study a different problem. In our model, the speculator has information about both components and decides how to disclose them. Also related is the studies where the manager's reporting objective (exposure to the stock price) is uncertain but exogenous (Einhorn 2007 and Fischer and Verrecchia 2000). In contrast, the speculator endogenously chooses his exposure in our model. A similar non-monotonicity result also occurs in Beyer and Guttman (2012), who introduce voluntary disclosure into the model of Myers and Majluf (1984). In their model, the manager's costly signaling via over-investment drives the endogenous cost of disclosure, and this cost is highest for intermediate types. As a result, the types in the middle strategically withhold their information.

There is a sizeable literature on disclosure with multiple private signals (e.g., Dye and Finn (2007), Arya et al. (2010) and Ebert et al. (2017)). Our study is related to

²See, for example, Verrecchia (1983), Dye (1985), Jung and Kwon (1988), and Shin (1994). Readers are referred to a number of excellent reviews of this vast literature, including Verrecchia (2001), Dye (2001), Beyer et al. (2010), Stocken (2013) and Bertomeu and Cheynel (2015).

Pae (2005) and Beyer and Dye (2023). Both studies show that managers may engage in selective and misleading disclosure. In their models, the manager maximizes price, and therefore, withholds signals with low realizations. By contrast, our study considers the speculator's flexible choice of initial position and finds very different results regarding the speculator's disclosure strategy: the unraveling of the initial evidence and the withholding (disclosure) of moderate (extreme) additional evidence.³

Our paper contributes to our understanding of investors' disclosure and how their information is impounded into stock prices. Prior literature has focused on the channel through which investors' information indirectly impacts stock prices via their trading activities (e.g., Kyle 1985, Glosten and Milgrom 1985, Goldstein and Guembel 2008, and Gao et al. 2020). In contrast, our model focuses on the disclosure channel. We show that market manipulation becomes feasible with the help of selective disclosure, even though everyone is rational and no one is systematically fooled. Our results are useful to help guide the growing empirical literature on investors' disclosure (see Ljungqvist and Qian 2016, Zhao 2020, Paugam et al. 2020, Brendel and Ryans 2021, Dyer and Kim 2021, and Farrell et al. 2022). We discuss the empirical implications in detail in Section 4.

Finally, we contribute to the literature on market manipulation through information disclosure (e.g., Benabou and Laroque 1992, Van Bommel 2003, Marinovic et al. 2013, and Schmidt 2020). Most existing models in this literature assume that speculators' disclosures are unverifiable, leading to multiple equilibria, including a babbling equilibrium with no communication. The speculator's credibility is typically modeled by assuming an honest type who always tells the truth (Benabou and Laroque 1992) or by using mechanisms such as varying trading horizons (Schmidt 2020). In contrast,

³The feature of multiple signals also manifests in those dynamic settings when the sender receives multiple signals over time (e.g., Einhorn and Ziv 2008, Bertomeu and Magee 2011, Guttman et al. 2014, Bertomeu et al. 2020, Bertomeu et al. 2022). And yet another variant takes the form that the additional signal is about the precision of the initial signal (e.g., Hughes and Pae 2004, Bagnoli and Watts 2007) or comes from other sources (e.g., Einhorn 2005 and Einhorn 2018).

our model adopts the verifiable disclosure approach, resulting in a unique equilibrium and providing a straightforward way to model activist speculators' credibility.⁴ Future research could examine investors' disclosure from the perspective of costly misreporting.

The rest of the paper is organized as follows. We present the model in Section 2, analyze the equilibrium in Section 3 and develop the empirical implications in Section 4. Section 5 concludes.

2 Model

Our model augments Dye (1985) with trading. A speculator first receives two signals about the target firm. The speculator trades in the firm's stock, makes disclosure decisions, and closes the position afterwards.

Information Structure: A firm's value θ has two components:

$$\theta = rx. \tag{1}$$

r is a continuous variable on \mathbb{R}^+ , with density function f(.) and mean r_0 . x is a continuous variable on \mathbb{R} , with density function g(.) and mean μ_0 . We assume $\mu_0 > 0$ without loss of generality.

A speculator acquires private information about both r and x. He learns r with probability α and, conditional on learning r, he further learns about x with probability β . We interpret r as the initial information and x as additional evidence that helps interpret the initial evidence. For instance, r could represent a high level of inventory, while x could represent information about whether the high inventory is due to ac-

⁴The verifiable disclosure approach captures important features of investors' research reports. First, the reports are often detailed, providing thorough evidence and logical arguments to explain the rationale for their recommendations or positions. Second, investors' reports are often scrutinized in reality, as seen with activist short-sellers' reports, which are challenged by target firms and their important stakeholders (Brendel and Ryans 2021), and with articles on Seeking Alpha, which undergo thorough editorial review before publication (Farrell et al. 2022) and are monitored by regulators (Dyer and Kim 2021). As a result, we believe that it could be costly for speculators to engage in groundless talks.

counting frauds (such as channel stuffing) or results from the anticipated increase in future customer demands.

Trading: The speculator trades twice, establishing a position before the disclosure and closing it after the disclosure. The size of his order ρ is constrained to be $\rho \in [-1, 1]$, where $\rho < 0$ stands for a short position, $\rho > 0$ stands for a long position, and 0 stands for no trade.

The speculator's disclosure: Between the two rounds of trading, the speculator makes his disclosure decision in the manner of Dye (1985) and Jung and Kwon (1988). The uninformed type cannot disclose anything or prove that he is uninformed. The informed type either makes a truthful disclosure or claims ignorance to be pooled with the uninformed. We say the speculator's report is simple if he only discloses r and is elaborate if he discloses both r and x.

Disclosure of θ by other information sources: After the speculator's disclosure, we assume that θ is revealed with probability q. This feature is motivated by the idea that other market participants, including media, analysts, other speculators, and the target firm itself, may also disclose relevant information that confronts any omission or withholding of information in the speculator's disclosure.⁵ Thus, we can view q as a proxy for the firm's information environment.

The time line of the model is as follows:

- At date 1, the speculator receives two private signals and establishes an initial position ρ at price $P_1 = E[\theta] = r_0 \mu_0$.
- At date 2, the speculator makes the disclosure decisions. After the speculator's disclosure, the firm value θ is revealed with probability q.
- At date 3, the speculator closes her initial position at the updated stock price P_2 .

⁵For example, Brendel and Ryans (2021) documents that 31% of the target firms in their sample issue responses to activist short sellers' reports, and 6% of them start a lawsuit.

We define market manipulation as situations where the speculator trades in a direction inconsistent with his information. If both r and x have to be disclosed after initial trading, then the informed speculator takes a short position when he has bad news (i.e., $rx < r_0\mu_0$) and a long position when he has good news (i.e., $rx > r_0\mu_0$). Against this benchmark, we formally define market manipulation.

Definition 1 (Manipulative Short-selling and Buying) The (informed) speculator engages in manipulative short-selling if he takes a short position when $rx > r_0\mu_0$. Similarly, he engages in manipulative buying if he takes a long position when $rx < r_0\mu_0$.

3 Equilibrium

3.1 Preliminary analysis

The (informed) speculator has two private signals, which complicates the analysis and the exposition. Thus, we simplify the analysis by first pinning down the disclosure of the first signal, the initial evidence r.

Proposition 1 The speculator always discloses the initial evidence r, regardless of its realization.

Proposition 1 shows that the speculator always discloses the initial evidence even though the market is uncertain about whether he has received it or not. This unraveling result is different from the partial disclosure result found in Dye (1985) and Jung and Kwon (1988) because the speculator in our setting can trade in both directions before the disclosure. The sender (manager) in Dye (1985) has long exposure to the stock price and benefits only from positive price movement. When the news is negative and its disclosure would move the stock price downward, the manager has incentives to hide such information. In contrast, the trading flexibility of the sender (speculator) in our model enables him to profit from any price movement, regardless of its direction. He can make a profit by taking a short (long) position if his report decreases (increases) the price. Thus, the speculator tries to move price as much as possible, regardless of the direction. Anticipating this incentive, if the speculator does not disclose any report, the market infers that the speculator must be uninformed about r, and as a result, the price does not move. Thus, the speculator always disclosing r is an equilibrium. The proof of the equilibrium's uniqueness requires that we determine the market's belief upon the off-equilibrium disclosure of r. In the appendix, we apply neologism-proofness as in Bertomeu and Cianciaruso (2018) to accomplish the task. Readers can also refer to Lemma 2 in the appendix for the unraveling result in the case of a single signal.

Moreover, when the speculator discloses r and withholds x, the potential revelation of the firm's value by other information sources will dilute his profit. However, this does not prevent the speculator from disclosing r, as withholding it would result in zero profit. If the speculator expects to incur negative profit from withholding x, he can always switch to full disclosure of both r and x and take positions accordingly, thereby guaranteeing positive profit.

3.2 Main results

Having established that the speculator will always disclose r, we turn to the disclosure of the additional signal x and the trading decision ρ . From now on, we refer to the disclosure of x whenever we discuss disclosure. Both the disclosure and trading decisions depend on whether the realization of r exceeds the prior r_0 or not. Given our primary interest in understanding the disclosure by activist short sellers, we focus on the case of $r < r_0$ when the initial signal is negative news average across all realization of x. We call such an initial signal "red flag". The other case of $r \ge r_0$ shares symmetric intuition except that the trade sign flips as the initial signal is now positive news on average.

Recall that due to flexible choice in initial position, the speculator can make a profit as long as his disclosure moves the stock price away from the prior $(r_0\mu_0)$. In other words, the speculator tries to increase *price volatility* through his disclosure. Use μ_{ND} to denote the market's posterior expectation about the additional information x upon observing only the initial signal r. Thus, the price volatility of a simple and an elaborate report, which we denote by $\pi_q(x)$ and $\pi(x)$, are given by:⁶

$$\pi_q(x) = |qrx + (1-q)r\mu_{ND} - r_0\mu_0|, \qquad (2)$$

$$\pi(x) = |rx - r_0\mu_0|. \tag{3}$$

The next lemma characterizes the speculator's objective when making the disclosure decision.

Lemma 1 The speculator withholds x if and only if $\pi_q(x) \ge \pi(x)$.

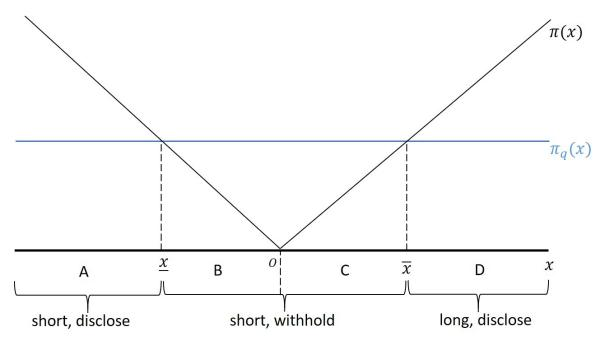
Lemma 1 shows that when determining the speculator's disclosure strategy, we can put aside the speculator's trading decisions and focus on price volatility. Given that μ_{ND} is a constant in equilibrium, it is straightforward that $\pi_q(x) \ge \pi(x)$ if and only if the firm value (i.e., rx) is sufficiently close to its prior. This implies that fixing the initial evidence r, the speculator withholds x if and only if it is in the middle. In the appendix, we show that the equilibrium exists and is uniquely determined by two disclosure thresholds \bar{x} and \underline{x} . Thus, we have our main result below.

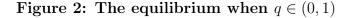
Proposition 2 When $r < r_0$, the speculator's unique equilibrium disclosure and trading decisions are characterized by three regions:

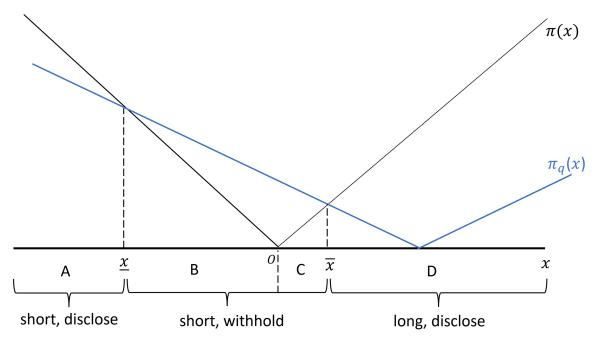
- 1. For $x \in (-\infty, \underline{x})$, the speculator takes a short position and discloses x.
- 2. For $x \in [\underline{x}, \overline{x}]$, the speculator takes a short position and withholds x.
- 3. For $x \in (\bar{x}, +\infty)$, the speculator takes a long position and discloses x.
- 4. Manipulative short-selling arises when $x \in [\frac{r_0\mu_0}{r}, \bar{x}]$ (i.e., region C in Figure 2).

⁶Note that at date 3, the firm value is revealed by other information sources with probability q. Thus, when withholding x (i.e., issuing a simple report), the speculator expects the date 3 price to be $qrx + (1-q)r\mu_{ND}$.









Proposition 2 is illustrated in Figures 1 and 2 for the case q = 0 and $q \in (0, 1)$. The speculator issues an elaborate report in region A and region D when the additional evidence is significant. He takes a short position in region A and a long position in

Region D. In contrast, when the additional evidence is weak (i.e., in regions B and C), the speculator hides it and takes a short position nonetheless. Note that a red flag alone (i.e., $r < r_0$) indicates bad news. Thus, the speculator has incentive to withhold x when the disclosure of it induces little price volatility. In other words, in regions B and C, the speculator pretends to be uninformed about the additional evidence, to profit from the higher price volatility induced by a simple report which contains only the red flag.

When only the initial evidence is disclosed, the market rationally believes that the speculator either failed to uncover any additional evidence or chose not to disclose it. In the former case, the belief about the second component of the firm value x is not changed, but the first component of the firm value has been confirmed to be lower than the prior due to $r < r_0$. Overall, the firm value is revised downward from $r_0\mu_0$ (i.e., the prior) to $r\mu_0$. In the latter case, the nature of the news depends on the equilibrium disclosure strategy about x, but the news cannot be too favorable, as otherwise the speculator would have disclosed it after taking a long position. Therefore, despite the possibility of strategic withholding of x, the market should still react negatively to reports containing only the red flag. This intuition is confirmed in Part 2 of Proposition 2, where we show the speculator takes a short position whenever he withholds x.

Using our running example, Proposition 2 could be illustrated as follows. The speculator discovers that the target firm has an unusually high level of inventory, a red flag. If he further discovers that it results from an accounting fraud, he takes a short position and then issues an elaborate report with both the initial and additional information. If he concludes that the high inventory is prepared for anticipated higher future sales, he takes a long position and issues an elaborate report explaining both the high level inventory and its positive value implications.⁷ In these two cases, disclosing the red

⁷This result is supported by anecdotal evidence. For example, in Muddy Waters Research's report on Bollore, the famous short-seller firstly points out a red flag on Bollore, a "horrifically complex corporate structure". However, in the same report, the short-seller provided detailed evidence and reasons for why the opacity of Bollore is actually the reason to long the company.

flag together with the additional evidence induces a higher price volatility than disclosing a red flag alone. However, if the speculator's additional evidence is inconclusive about the value implication of the high inventory level, its disclosure only offsets the initial negative price impact, resulting in small price volatility. Thus, the speculator still takes a short position but issues a simple report pointing out the unusually high inventory level without disclosing the additional evidence.

Finally, Part 4 of Proposition 2 shows that manipulative short-selling arises in a subregion of the withholding region. At point O in Figure 2, the negative price impact of the red flag is perfectly offset by the disclosure of additional evidence. Moving from point O towards the left, the additional evidence indicates bad news and thus the speculator's trading is consistent with his information in region B. Moving from point O towards the right, the additional evidence indicates good news. However, the speculator reports the red flag, hides the additional evidence, and takes a short position in region C, consistent with the notion of "short and distort".⁸

4 Empirical Implications

Having established the equilibrium in Proposition 1 and Proposition 2, we derive empirical predictions of the model by conducting comparative statics analysis. We again focus on the case $r < r_0$ as it is our primary interest. Thus, empirical studies testing predictions in this section should condition on reports with red flags. Our predictions focus on the following dependent variables.

First, recall that we define the speculator's report to be simple if he only discloses rand to be elaborate if he discloses both r and x. Empirically, speculators' reports are more continuous. The elaborateness of the reports could be proxied by the length or the number of points. It is clear from Figure 2 that the frequency of simple reports is

⁸Proposition 2A in the appendix characterizes the equilibrium for the case where $r > r_0$. In this scenario, the speculator's disclosure strategy is identical to the case where $r < r_0$, except that the speculator takes a long position when withholding x. Consequently, the insights are symmetrical to the case where $r < r_0$.

represented by the joint size of region B and C.

Second, a related variable is the extremity of report. A report is more extreme in our model if the additional evidence x is further away from its prior mean. The speculator discloses the news in two tails and withholds in the middle. As a result, the disclosed news are more extreme than the withheld news. The implication is that as the elaborate reports become more frequent, they become less extreme as well.

Third, note that stock prices endogenously react to the speculator's disclosure in equilibrium. Conditional on observing only r (a simple report), market reaction is captured by the decline in price from date 1 to date 3: $P_1 - P_2 = r_0 \mu_0 - r \mu_{ND}$, where μ_{ND} is the market's posterior expectation of the additional information x in equilibrium. Note that $r_0\mu_0 - r\mu_{ND}$ also captures the price volatility following a simple report. We have demonstrated in Proposition 2 that $\mu_{ND} = \underline{x}$. Therefore, the comparative statics of market reaction and price volatility are exactly the opposite to that of the lower disclosure threshold.

Fourth, our model also generates predictions about manipulative short selling. Manipulative short-selling is not directly observable in general, and we leave it to empirical research to find the proper proxy.⁹ As we have discussed earlier in Proposition 2, manipulative short-selling is captured by region C in Figure 2.

We start with the predictions on report's elaborateness.

Proposition 3 When the initial signal is unfavorable (i.e., $r < r_0$):

- 1. The elaborateness of reports increases in the speculator's competence. That is, $\frac{\partial \bar{x}}{\partial \beta} > 0 \text{ and } \frac{\partial x}{\partial \bar{\beta}} < 0.$
- 2. The frequency of negative (positive) elaborate reports decreases (increases) in the firm's information environment. That is, $\frac{\partial \bar{x}}{\partial q} < 0$ and $\frac{\partial x}{\partial \bar{q}} < 0$.

⁹For an indirect proxy of manipulative short-selling, one may look for cases where the stock price declines upon a short-selling report, followed by a reversal in the long run.

Part 1 of Proposition 3 carries over to our setting the insight from the prior literature that the sender's disclosure is increasing in his information endowment (e.g., Jung and Kwon 1988). As the speculator's competence β increases, the disclosure of news in both tails increases, causing the non-disclosure region (the joint size of B and C) to shrink, which maps into an increase in report's elaborateness. To put it intuitively, the market will be more skeptical about a simple report issued by a more successful hedge fund (e.g., funds with better track records), as it is more likely such a fund has chosen to conceal additional evidence, rather than having failed to discover it. Thus, more successful hedge funds are more likely to provide elaborate reports.

Part 2 of Proposition 3 provides predictions on the frequency of elaborate report. The frequency of elaborate negative reports is captured by the size of region A, which decreases in q. The frequency of elaborate positive reports is captured by the size of region D, which increases in q. To understand these results, first note that when q increases, a speculator's omission of good news is more likely confronted by other sources. This explains why $\frac{\partial \bar{x}}{\partial q} < 0$. The disclosure of θ by other information sources holds the speculator accountable and promotes honesty.

On the other hand, the second part of the result (i.e., $\frac{\partial x}{\partial q} < 0$) may be less intuitive. The increase in q indirectly affects the speculator's behavior through the pricing of nondisclosure firms, compelling the speculator to withhold more bad news. In other words, firms with better information environments (i.e., more public disclosure) tend to have fewer elaborate short-seller reports. The intuition is as follows: as q increases, we know from the first part that the speculator would increase the disclosure of good news. As a result, the average withheld news becomes worse, and non-disclosure induces a larger negative price reaction. Therefore, the profit from shorting plus withholding increases. Recall that for the bad news on the margin (at \underline{x}), the speculator is indifferent between shorting plus withholding and shorting plus disclosure. As the profit from the former increases, the speculator tilts more towards it and thus would strictly prefer to withhold \underline{x} now.

Part 2 of Proposition 3 can also be illustrated by comparing Figure 1 with Figure 2. When q increases from 0 to a positive number, it is clear that both thresholds shift to the left. Since the frequency of negative (positive) elaborate reports decreases (increases) in the firm's information environment, the overall effect of the firm's information environment on the elaborateness of reports is ambiguous.

The next Corollary provides predictions on report's extremity, market reaction, and manipulative short-selling.

Corollary 1 When the initial signal is unfavorable (i.e., $r < r_0$):

- 1. The extremity of elaborate reports decreases in the speculator's competence. The extremity of negative (positive) reports increases (decreases) in the firm's information environment.
- 2. Holding constant the initial evidence, the stock price reaction to a simple report (or equivalently, price volatility following a simple report) decreases in the speculator's competence and increases in the firm's information environment.
- 3. The frequency of manipulative short-selling (as captured by the size of region C in Figure 2) decreases in the speculator's competence and the firm's information environment.

Since elaborate report becomes less extreme when they become more frequent, Part 1 of Corollary 1 follows directly from Proposition 3. For instance, as the size of region A becomes larger, there are more elaborate negative reports. However, as the size of region A increases and more elaborate negative reports are disclosed, the disclosed value of x becomes closer to point O and thus less extreme. If we map these comparative statics to the real world and consider elaborate reports by hedge funds, those that are more successful should, on average, issue less aggressive reports. In addition, firms

with better information environments tend to have more aggressive negative reports and less aggressive positive reports.

Part 2 of Corollary 1 is perhaps surprising since one might expect that market reaction would increase with competence. However, this intuition may not be true after considering the speculator's endogenous disclosure strategy. More successful hedge funds are more able to produce elaborate reports, which makes their simple reports more suspicious, and thus, the market reaction deceases with competence. Part 2 of Corollary 1 also links the market's reaction with the firm's information environment. This relationship would be ambiguous without solving for the speculator's endogenous disclosure strategy.

To understand Part 3 of Corollary 1, first recall from Proposition 3 that as β increases, the non-disclosure region shrinks. As a result, the scope for manipulation is restricted $(\frac{\partial \bar{x}}{\partial \beta} < 0)$. The other endpoint of region C, $O = \frac{r_0 \mu_0}{r}$, remains unaffected by β . Therefore, the probability of manipulative short-selling decreases as β increases.

Second, when q increases, the speculator's omission of x is more likely revealed by other sources. For example, if the speculator takes a short position, reports the red flag, and withholds the additional information that the red flag is actually good news, he faces the risk that the good news will later be revealed by other sources, resulting in negative profits from the short position. As a result, the probability of manipulative short-selling decreases with the likelihood of information revelation by other sources.¹⁰

5 Conclusions

We study the disclosure and trading behavior of a speculator who receives multiple pieces of information. In equilibrium, the speculator always discloses the initial evidence. However, the speculator may withhold the additional evidence to increase price volatility. This strategic concealment of information enables the activist short-sellers

¹⁰Proposition 3A in the appendix derives the empirical predictions for the case $r > r_0$. We skip the discussion as the intuitions are similar to Proposition 3 and Corollary 1.

to engage in market manipulation, consistent with the concerns of "short and distort".

Our model suggests that misleading disclosure can arise when speculators selectively withhold multi-dimensional information. The legality of this practice is more defensible than spreading unfounded rumors or disseminating fabricated reports. Therefore, we believe that this practice is more widespread than the ones involving misinformation and needs more regulatory attention.¹¹ While the model's insights primarily apply to speculators with direct trading incentives, such as hedge funds, they also apply to those with incentives to indirectly generate trading volume. For instance, considering that sell-side analysts are compensated based on the trading volume generated by their reports (e.g., Jackson 2005 and Karmaziene 2023), our results suggest that they too may have incentives to engage in misleading disclosure.

One cost that speculators face when issuing misleading reports is the potential disclosure by other sources, including firms, analysts, media outlets, and other speculators. Proposition 3 show that an increased likelihood of disclosure by other sources may have the side effect of discouraging speculators from publishing reports with richer content. This insight can be helpful to regulators who are considering imposing direct costs on market manipulation, such as conducting investigations on activist short-sellers.

Our study has the following limitations. First, we assume the speculator has a short horizon and closes his position after disclosure. If the speculator has longer horizon and can trade multiple times, he may engage in dynamic disclosure management. For instance, the speculator can first disclose the high inventory alone, buy at depressed prices, and then resell after disclosing the high inventory is actually good news. We examine this possibility in the online appendix.

¹¹However, directly identifying such practices can be challenging. This is because it is difficult to differentiate between a speculator withholding additional evidence and a speculator simply being uninformed about the additional evidence. Our model suggests that any short selling report that contains only red flags could be the result of partial misleading disclosure. One example is Citron's Research's campaign on Qihoo 360. In 2011, short-seller Citron Research published a short selling report on the Chinese internet company Qihoo 360. Citron's report pointed out several red flags for Qihoo 360's user number. However, Qihoo's response clarifies that Citron's analysis on their user number is incomplete and misleading.

Second, our analysis focuses solely on the price impact of the speculator's disclosure and does not model the price impact of the speculator's trading. Incorporating the speculator's multi-dimensional information into a trading game, such as Kyle (1985) and Glosten and Milgrom (1985), would render our model intractable. Therefore, we present our analysis, specifically the unraveling result in Proposition 1, as a benchmark. An interesting avenue for future research is to examine whether and how the speculator's disclosure incentives will be affected by the price impact of trading.

Third, we assume the disclosure by other information sources is exogenous and do not model their strategic incentives. For example, when responding to activist shortsellers, target firms may not voluntarily issue additional information that worsens the market's belief. Due to the multi-dimensional signal structure, the joint strategic disclosure decisions by speculators and target firms are too complex to solve in our model. Future research may examine this question by considering a setting where the speculator's signal has a single dimension.

Finally, we do not investigate how investors' disclosure affects firms' behavior. For example, whereas activist short-selling may deter firms from engaging in earnings management, it may also disrupt firms' normal communication using discretionary accruals, because discretionary accruals can be identified as red flags for earnings management. How does investors' disclosure affect the overall amount of information reflected in stock prices? Can the benefits of activist short-selling be outweighed by the costs? We leave these questions to future research.

Appendix

Proof of Proposition 1

Step 0: Unraveling in the single signal case

Before we prove Proposition 1, we prove a preliminary unraveling result in the case of a single signal. The proof of this result can help readers better understand the logic behind the proof of Proposition 1.

Consider a simplified version of the baseline model where r = 1 is common knowledge, so that $\theta = x$. At date 1, the speculator learns x with probability β and establishes an initial position at price $P_1 = E[x] = \mu_0$. At date 2, the speculator makes the disclosure decision about x. At date 3, the speculator closes her initial position at the updated stock price P_2 .

Lemma 2 The speculator always discloses x, regardless of its realization.

Proof: We prove Lemma 2 by contradiction. Suppose there exists a non-zero measure set W such that the speculator withholds x when $x \in W$. We use U to denote the event in which the speculator is uninformed about x. We use $ND \equiv W \cup U$ to denote the event of non-disclosure. The date 3 price conditional on non-disclosure, which we denote by μ_{ND} , is therefore

$$\mu_{ND} = \Pr(W|ND)E[x|W] + \Pr(U|ND)E[x|U]$$
$$= \Pr(W|ND)E[x|W] + (1 - \Pr(W|ND))\mu_0.$$

Recall that the speculator maximizes price volatility when making the disclosure decision. When the speculator withholds x, the price volatility is $v_{ND} \equiv |\mu_{ND} - \mu_0|$. Since μ_{ND} is a weighted average of E[x|W] and μ_0 , we have $|E[x|W] - \mu_0| > v_{ND}$. Furthermore, because W has non-zero measure, there exists a type $x_l \in W$ such that $|x_l - \mu_0| > |E[x|W] - \mu_0| > v_{ND}$. However, this inequality suggests that the speculator can induce a higher price volatility by disclosing x_l , which contradicts $x_l \in W$.

Step 1: Preparations

We now proceed to the proof of Proposition 1. We first introduce some notations. We use T to denote the set of all possible types: $T = \{(r, x), (r, \emptyset), (\emptyset, \emptyset) | r \in \mathbb{R}^+, x \in \mathbb{R}\},$ where (r, \emptyset) means the speculator is informed about r and uninformed about x, and (\emptyset, \emptyset) means the speculator is uninformed about both r and x. We use d to denote the speculator's disclosure strategy, which maps the speculator's type $t \in T$ to a reported message $m \in T$. The informed types can imitate the uninformed types but not vice-versa. Therefore, the possible strategies are: $d(\emptyset, \emptyset) = (\emptyset, \emptyset), d(r, \emptyset) \in$ $\{(r, \emptyset), (\emptyset, \emptyset)\}, \text{ and } d(r, x) \in \{(r, x), (r, \emptyset), (\emptyset, \emptyset)\}.^{12}$

The equilibrium concept we use is Grossman–Perry–Farrell equilibrium (GPFE) defined in Bertomeu and Cianciaruso (2018), which is a refinement of perfect Bayesian equilibrium (PBE). A strategy profile ζ is a PBE if: (i) The speculator's disclosure and trading strategy maximizes his expected profit, given the market's pricing function $P_2(.)$; (ii) For any message $m \in d(T)$, the market's pricing function satisfies: $P_2(m) = E[\theta|t \in d^{-1}(m)]$.

PBE does not put restrictions on off-equilibrium beliefs. In our game, the message (r, \emptyset) can be off-equilibrium, which requires us to apply equilibrium refinement techniques to pin-down the market's belief. Definition 2 adapts the definition of selfsignaling set from Bertomeu and Cianciaruso (2018) to our context.

Definition 2 A non-empty set χ of types is self-signaling relative to ζ if there exists an off-equilibrium message m^{*} such that: (i) Conditional on receiving m^{*}, the market believes that the speculator's type is in χ (i.e., $P_2(m^*) = E[\theta|t \in \chi]$). (ii) Types in χ strictly benefit from sending m^{*}. (iii) Types not in χ do not benefit from sending m^{*}.

The idea of Definition 2 is that an equilibrium is not sensible if some types can send a "convincing" off-equilibrium message: The types sending the message become strictly better-off if the market holds the correct belief that the message come from these types. We say ζ is a GPFE if it is a PBE and there is no self-signaling set.

We use θ_{ND} to denote the market's posterior expectation of θ conditional on nondisclosure (i.e., when there is no disclosure by the speculator and also θ is not revealed by other sources). We assume $\theta_{ND} < r_0 \mu_0$ without loss of generality.¹³ We use W_r to de-

¹²When the speculator withhold r, he must also withhold x because the disclosure of x reveals that the speculator is informed about r.

¹³The proof for the case $\theta_{ND} \ge r_0 \mu_0$ is completely symmetrical.

note the set of withheld values of r: $W_r = \{r | d(r, x) = (\emptyset, \emptyset) \text{ for some } x, \text{ or } d(r, \emptyset) = (\emptyset, \emptyset) \}$. We further decompose W_r into two mutually exclusive subsets, based on whether $d(r, \emptyset) = (\emptyset, \emptyset)$: $W_a = \{r | d(r, \emptyset) = (r, \emptyset), \text{ and } d(r, x) = (\emptyset, \emptyset) \text{ for some } x\};$ $W_b = \{r | d(r, \emptyset) = (\emptyset, \emptyset) \}.^{14}$

We next establish a lemma that pins down the speculator's disclosure strategy when he is informed about both r and x.

Lemma 3 If the speculator is informed about both r and x and $d(r, x) = (\emptyset, \emptyset)$, the speculator takes a short position.

Proof: We proof Lemma 3 by contradiction. Suppose there exists a type (r, x), who chooses $d(r, x) = (\emptyset, \emptyset)$ and takes a long position. This type expects the date 3 price to be:

$$E[P_2|t = (r, x), m = (\emptyset, \emptyset)] = (1 - q)\theta_{ND} + qrx.$$
(4)

Since the speculator takes a long position, the expected date 3 price should be higher than the prior: $E[P_2|t = (r, x), m = (\emptyset, \emptyset)] = (1 - q)\theta_{ND} + qrx \ge P_1 = r_0\mu_0$. Because $\theta_{ND} < r_0\mu_0$, we have $rx > r_0\mu_0 > \theta_{ND}$. However, if the speculator discloses both r and x, the date 3 price will be rx, which is strictly higher than $E[P_2|t = (r, x), m = (\emptyset, \emptyset)]$. We reach a contradiction because the speculator can induce a higher price volatility (i.e., increase his profit) by disclosing both r and x. Therefore, the speculator must take a short position.

Having finished the preparations, we prove Proposition 1 by contradiction. Suppose a non-zero measure of types withhold r in equilibrium (i.e., W_r has non-zero measure). We will proceed in several steps. In Step 2, we will reach a contradiction and prove Proposition 1 under the assumption that W_b is empty. In Step 3, we establish some facts about the speculator's disclosure strategy when $r \in W_b$. In Step 4, we use Bayes' rule to calculate θ_{ND} and derive conditions for the equilibrium disclosure thresholds.

¹⁴Note that $W_a \cup W_b = W_r$ and $W_a \cap W_b = \emptyset$.

In Step 5, we apply Definition 2 and show that W_b is empty if the equilibrium survives the self-signaling test, thus completing the proof.

Step 2: Reach a contradiction assuming W_b is empty

Step 2 is similar to Step 0: We will show that some withholding types can make a higher profit by disclosing both r and x.

Use A(r) to denote the set of x in which the speculator withholds both r and xwhen $r \in W_a$. If $W_b = \emptyset$, we can calculate θ_{ND} using Bayes' rule:

$$\theta_{ND} = \frac{\alpha\beta \int_{r \in W_a} f(r) (\int_{\{x | x \in A(r)\}} g(x) dx) dr}{P} E[\theta | r \in W_a, x \in A(r)] + \frac{1 - \alpha}{P} \mu_0 r_0,$$

where $P = 1 - \alpha + \alpha\beta \int_{r \in W_a} f(r) (\int_{\{x|x \in A(r)\}} g(x) dx) dr$, which is the total probability that there is no disclosure by the speculator. Because $\theta_{ND} < r_0\mu_0$, we know $E[\theta|r \in W_a, x \in A(r)] < \theta_{ND} < r_0\mu_0$. If W_a has non-zero measure, there exists a type (r_s, x_s) such that $r_s \in W_a$, $x_s \in A(r_s)$, and $r_s x_s < E[\theta|r \in W_a, x \in A(r)]$. However, if this type deviates and disclose both r_s and x_s , the expected date 3 price is $E[P_2|t = (r_s, x_s), m = (r_s, x_s)] = r_s x_s < (1 - q)r_s x_s + q\theta_{ND} = E[P_2|t = (r_s, x_s), m = (\emptyset, \emptyset)]$, which implies price volatility (i.e., the profit from the short position) will become strictly larger. Thus, W_a must have zero-measure, and our initial premise that W_r has non-zero measure must be false, which implies the speculator will always disclose r.

From this point forward, we will complete the proof by showing that W_b is empty.

Step 3: The disclosure strategy when $r \in W_b$

The definition of W_b does not pin-down the disclosure strategy of types who are informed about both r and x when $r \in W_b$. The following lemma rules out the possibility $d(r, x) = (r, \emptyset)$ when $r \in W_b$.

Lemma 4 $d(r, x) \neq (r, \emptyset)$ when $r \in W_b$.

The proof of Lemma 4 is essentially the same as Step 0: Because $d(r, \emptyset) = (\emptyset, \emptyset)$ when $r \in W_b$, the market is *certain* that the speculator is informed about x upon observing $m = (r, \emptyset)$ with $r \in W_b$. This implies that $d(r, x) \neq (r, \emptyset)$ when $r \in W_b$, as otherwise some types can induce a higher price volatility (i.e., make a higher profit) by disclosing both r and x. For details of the proof, please see Section 1 of the online appendix.

Lemma 4 implies that if the speculator is informed about both r and x and if $r \in W_b$, the disclosure strategy only has two possibilities: $d(r,x) \in \{(r,x), (\emptyset, \emptyset)\}$ (i.e., the message (r, \emptyset) is off-equilibrium when $r \in W_b$). We have established in Lemma 3 that when $d(r,x) = (\emptyset, \emptyset)$, the speculator must take a short position. Using $\pi_q(r,x)$ to denote his profit (price volatility) in this case, we have $\pi_q(r,x) = P_1 - E[P_2|t =$ $(r,x), m = (\emptyset, \emptyset)] = r_0\mu_0 - ((1-q)\theta_{ND} + qrx)$. When d(r,x) = (r,x), the speculator takes a short position when $rx < r_0\mu_0$ and a long position when $rx > r_0\mu_0$. Thus, his profit (price volatility) is $\pi(r,x) = |rx - r_0\mu_0|$. The speculator compares $\pi(r,x)$ with $\pi_q(r,x)$ to determine his optimal strategy. It is straightforward that $\pi(r,x) \le \pi_q(r,x)$ if and only if $rx \in [\theta_{ND}, \frac{2r_0\mu_0 - (1-q)\theta_{ND}}{1+q}] \equiv [\underline{\theta}, \overline{\theta}]$, which is an non-empty interval because $\theta_{ND} < r_0\mu_0$. Thus, when the speculator is informed about both r and x and $r \in W_b$, he withholds both when $rx \in [\underline{\theta}, \overline{\theta}]$, and discloses both when $rx \notin [\underline{\theta}, \overline{\theta}]$. The disclosure thresholds are determined by the following two equations:

$$(1+q)\overline{\theta} + (1-q)\underline{\theta} = 2r_0\mu_0, \tag{5}$$

$$\underline{\theta} = \theta_{ND}.\tag{6}$$

Step 4: Calculating θ_{ND}

Define

$$\begin{split} P &\equiv 1 - \alpha + \alpha (1 - \beta) \int_{r \in W_b} f(r) dr + \alpha \beta \int_{r \in W_b} f(r) (\int_{\{x \mid x \in [\underline{\theta}, \overline{\theta}]\}} g(x) dx) dr \\ &+ \alpha \beta \int_{r \in W_a} f(r) (\int_{\{x \mid x \in A(r)\}} g(x) dx) dr, \end{split}$$

which is the total probability that there is no disclosure by the speculator.

We can calculate θ_{ND} using Bayes' rule:

$$\theta_{ND} = \frac{\alpha\beta \int_{r \in W_a} rf(r) (\int_{\{x \mid x \in A(r)\}} xg(x)dx)dr}{P} + \frac{\alpha\beta \int_{r \in W_b} rf(r) (\int_{\{x \mid rx \in [\underline{\theta}, \overline{\theta}]\}} xg(x)dx)dr}{P} + \frac{\alpha(1 - \beta)\mu_0 \int_{r \in W_b} rf(r)dr}{P} + \frac{1 - \alpha}{P} \mu_0 r_0,$$
(7)

We further decompose W_b into two subsets, based on whether r is bigger or smaller than the prior mean: $W_B = \{r | d(r, \emptyset) = (\emptyset, \emptyset), r \ge r_0\}$ and $W_S = \{r | d(r, \emptyset) = (\emptyset, \emptyset), 0 < r < r_0\}$. The subscripts "B" and "S" represent big and small, respectively. Note that when W_b is non-empty, (6) has to hold. Plugging (6) into (7) and using a similar technique as in Jung and Kwon (1988) to simplify (i.e., integration by parts) leads to

$$\int_{r\in W_B} rf(r) \left(\beta \int_{\frac{\theta}{r}}^{\frac{\theta}{r}} (G(x) - G(\frac{\theta}{r})) dx - (1 - \beta)(\mu_0 - \frac{\theta}{r})\right) dr$$

$$+ \int_{r\in W_S} rf(r) \left(\beta \int_{\frac{\theta}{r}}^{\frac{\theta}{r}} (G(x) - G(\frac{\theta}{r})) dx - (1 - \beta)(\mu_0 - \frac{\theta}{r})\right) dr$$

$$+ \beta \left(\frac{\theta}{2} \int_{r\in W_a} f(r) \left(\int_{\{x|x\in A(r)\}} g(x) dx\right) dr - \int_{r\in W_a} rf(r) \left(\int_{\{x|x\in A(r)\}} xg(x) dx\right) dr\right)$$

$$- \frac{1 - \alpha}{\alpha} (r_0\mu_0 - \underline{\theta})$$

$$= 0. \tag{8}$$

We use ζ to denote the strategy profile characterized by the disclosure thresholds $\underline{\theta}$ and $\overline{\theta}$ that satisfy (5), (6), and (8).

Step 5: Equilibrium refinement

Finally, we demonstrate that if ζ passes the self-signaling test in Definition 2, then (8) cannot hold as all 4 terms on the left-hand-side of (8) are negative. This, in turn, implies that $W_b = \emptyset$, since (8) must hold if $W_b \neq \emptyset$. The construction of self-signaling set involves applying the equilibrium properties in Proposition 2 and 2A. The details of this step can be found at Section 1 of the online appendix.

Proof of Proposition 2

As established in Lemma 1, the speculator withholds x if and only if $\pi_q(x) \geq \pi(x)$ $(\pi_q(x) \text{ and } \pi(x) \text{ are defined in equations (2) and (3)})$. The simplification of this inequality requires us to determine the relation between $r\mu_{ND}$ and $r_0\mu_0$. It can be easily shown that when $r\mu_{ND} \geq r_0\mu_0$, the equilibrium conditions have no solution, implying that no equilibrium exists in this case.¹⁵ When $r\mu_{ND} < r_0\mu_0$, it is straightforward that $\pi_q(x) \geq \pi(x)$ if and only if $x \in [\underline{x}, \overline{x}]$, where the thresholds are determined by:

$$\underline{x} = \mu_{ND},\tag{9}$$

$$\bar{x} = \frac{2r_0\mu_0 - (1-q)r\mu_{ND}}{(1+q)r}.$$
(10)

The last piece to pin down the equilibrium is to use Bayes' rule to calculate μ_{ND} in equilibrium:

$$\mu_{ND} = \frac{1-\beta}{1-\beta+\beta\int_{\underline{x}}^{\overline{x}}g(x)dx}\mu_0 + \frac{\beta\int_{\underline{x}}^{x}g(x)dx}{1-\beta+\beta\int_{\underline{x}}^{\overline{x}}g(x)dx}E[x|x\in[\underline{x},\overline{x}]].$$
(11)

We can rewrite (9), (10), and (11) as

$$\beta \int_{\underline{x}}^{\overline{x}} (G(x) - G(\overline{x})) dx - (1 - \beta)(\mu_0 - \underline{x}) = 0, \qquad (12)$$

$$(1+q)\bar{x} + (1-q)\underline{x} = \frac{2r_0\mu_0}{r},$$
(13)

where (12) follows from (9) and (11) by using a similar technique as in Jung and Kwon (1988) (i.e., integration by parts), and (13) follows from (9) and (10).

(12) and (13) can be transformed to a single condition on \underline{x} :

$$Q(\underline{x}) \equiv \beta \int_{\underline{x}}^{\frac{2r_0\mu_0}{(1+q)r} - \frac{1-q}{1+q}\underline{x}} (G(x) - G(\frac{2r_0\mu_0}{(1+q)r} - \frac{1-q}{1+q}\underline{x}))dx - (1-\beta)(\mu_0 - \underline{x}) = 0.$$
(14)

¹⁵The proof of this claim is at Section 2 of the online appendix.

Since $Q'(\underline{x}) = \beta(G(\overline{x}) - G(\underline{x})) + \beta \int_{\underline{x}}^{\overline{x}} \frac{1-q}{1+q} g(\overline{x}) dx + (1-\beta) > 0$, Q(.) is an increasing function of \underline{x} . Furthermore, $Q(\frac{r_0\mu_0}{r}) = -(1-\beta)(\mu_0 - \frac{r_0\mu_0}{r}) > 0$ and $Q(\mu_0) < 0$. Thus, there exists a unique $\underline{x} \in (\mu_0, \frac{r_0\mu_0}{r})$ that solves (14), which confirms that the equilibrium exists and is unique.

Finally, according to equations (2) and (3), $\pi_q(x) = 0$ when $x = \frac{r_0\mu_0 - (1-q)r\mu_{ND}}{qr}$, and $\pi(x) = 0$ when $x = \frac{r_0\mu_0}{r}$. Since $r\mu_{ND} < r_0\mu_0$ in equilibrium, we have $\frac{r_0\mu_0 - (1-q)r\mu_{ND}}{qr} > \frac{r_0\mu_0}{r}$, which implies that the two intersections of $\pi_q(x)$ and $\pi(x)$ are located at the downward sloping part of $\pi_q(x)$, as shown in Figure 2. In other words, when $x \in [\underline{x}, \overline{x}]$, we have $(1-q)r\mu_{ND} + qrx < r_0\mu_0$ so that the expected date 3 price is lower than the date 1 price. Therefore, the speculator must take a short position in regions B and C.

The equilibrium when $r > r_0$

Proposition 2A When $r > r_0$, the speculator's equilibrium disclosure and trading decisions are characterized by three regions:

- 1. For $x \in (-\infty, \underline{x})$, the speculator takes a short position and discloses x.
- 2. For $x \in [\underline{x}, \overline{x}]$, the speculator takes a long position and withholds x.
- 3. For $x \in (\bar{x}, +\infty)$, the speculator takes a long position and discloses x.
- 4. Manipulative buying arises for $x \in [\underline{x}, \frac{r_0\mu_0}{r}]$.

Proof: Following a similar procedure as the proof of Proposition 2, we can show that no equilibrium exists in the case $r\mu_{ND} \leq r_0\mu_0$. When, $r\mu_{ND} > r_0\mu_0$, $\pi_q(x) \geq \pi(x)$ if and only if $x \in [\underline{x}, \overline{x}]$, where the thresholds are determined by:

$$\bar{x} = \mu_{ND},\tag{15}$$

$$\underline{x} = \frac{2r_0\mu_0 - (1-q)r\mu_{ND}}{(1+q)r}.$$
(16)

In addition, by Bayes' rule,

$$\mu_{ND} = \frac{1-\beta}{1-\beta+\beta\int_{\underline{x}}^{\overline{x}}g(x)dx}\mu_0 + \frac{\beta\int_{\underline{x}}^{x}g(x)dx}{1-\beta+\beta\int_{\underline{x}}^{\overline{x}}g(x)dx}E[x|x\in[\underline{x},\overline{x}]].$$
 (17)

(15)-(17) simplify to:

$$\beta \int_{\underline{x}}^{\bar{x}} (G(x) - G(\underline{x})) dx - (1 - \beta)(\mu_0 - \bar{x}) = 0,$$
(18)

$$(1-q)\bar{x} + (1+q)\underline{x} = \frac{2r_0\mu_0}{r},$$
(19)

Combining (18) and (19) leads to

$$R(\bar{x}) \equiv \beta \int_{\frac{2r_0\mu_0}{(1+q)r} - \frac{1-q}{1+q}\bar{x}}^{\bar{x}} (G(x) - G(\frac{2r_0\mu_0}{(1+q)r} - \frac{1-q}{1+q}\bar{x}))dx - (1-\beta)(\mu_0 - \bar{x}) = 0.$$
(20)

R(.) is an increasing function of \bar{x} as $R'(\bar{x}) = \beta(G(\bar{x}) - G(\underline{x})) + \beta \int_{\underline{x}}^{\bar{x}} \frac{1-q}{1+q} g(\underline{x}) dx + (1-\beta) > 0$. Furthermore, $R(\frac{r_0\mu_0}{r}) < 0$ and $R(\mu_0) > 0$. Thus, there exists a unique $\bar{x} \in (\frac{r_0\mu_0}{r}, \mu_0)$ that solves (20), which confirms that the equilibrium exists and is unique. Finally, the proof for speculator taking a long position when withholding x is symmetrical to Proposition 2 and is therefore omitted.

Proof of Proposition 3

Let $K(\underline{x}, \overline{x}, \beta) \equiv \beta \int_{\underline{x}}^{\overline{x}} (G(x) - G(\overline{x})) dx - (1 - \beta)(\mu_0 - \underline{x}) = 0$. Differentiating (12) and (13) with respect to β and applying the Implicit Function Theorem, we have

$$\frac{\partial \bar{x}}{\partial \beta} = \frac{-K_{\beta}}{K_{\bar{x}} - \frac{1+q}{1-q}K_{\underline{x}}},$$
$$\frac{\partial \underline{x}}{\partial \beta} = \frac{-K_{\beta}}{K_{\underline{x}} - \frac{1-q}{1+q}K_{\bar{x}}}.$$

Since $K_{\underline{x}} > 0$, $K_{\overline{x}} < 0$, and $K_{\beta} < 0$, we have $\frac{\partial \overline{x}}{\partial \beta} < 0$ and $\frac{\partial x}{\partial \beta} > 0$.

Differentiating (12) and (13) with respect to q and applying the Implicit Function Theorem, we have

$$\frac{\partial \bar{x}}{\partial q} = \frac{\underline{x} - \bar{x}}{1 + q - (1 - q)\frac{K_{\bar{x}}}{K_{\underline{x}}}},$$
$$\frac{\partial \underline{x}}{\partial q} = \frac{\underline{x} - \bar{x}}{1 - q - (1 + q)\frac{K_{\underline{x}}}{K_{\overline{x}}}}.$$

Since $K_{\underline{x}} > 0$ and $K_{\overline{x}} < 0$, we have $\frac{\partial \overline{x}}{\partial q} < 0$ and $\frac{\partial x}{\partial \overline{q}} < 0$.

Empirical implications for the case $r > r_0$

Proposition 3A When the initial signal is favorable (i.e., $r > r_0$):

- 1. The elaborateness of reports increases in the speculator's competence. That is, $\frac{\partial \bar{x}}{\partial \beta} > 0 \text{ and } \frac{\partial x}{\partial \bar{\beta}} < 0.$
- 2. The frequency of positive (negative) elaborate reports decreases (increases) in the firm's information environment. That is, $\frac{\partial \bar{x}}{\partial q} > 0$ and $\frac{\partial x}{\partial \bar{q}} > 0$.
- 3. The extremity of elaborate reports decreases in the speculator's competence. The extremity of positive (negative) reports increases (decreases) in the firm's information environment.
- 4. Holding constant the initial evidence, the stock price reaction to a simple report decreases in the speculator's competence and increases in the firm's information environment.
- 5. The frequency of manipulative buying decreases in the speculator's competence and the firm's information environment.

Proof: Let $J(\underline{x}, \overline{x}, \beta) \equiv \beta \int_{\underline{x}}^{\overline{x}} (G(x) - G(\underline{x})) dx - (1 - \beta)(\mu_0 - \overline{x})$. Differentiating (18) and (19) with respect to β and applying the Implicit Function Theorem, we have

$$\frac{\partial \bar{x}}{\partial \beta} = \frac{-J_{\beta}}{J_{\bar{x}} - \frac{1-q}{1+q}J_{\underline{x}}},$$
$$\frac{\partial \underline{x}}{\partial \beta} = \frac{-J_{\beta}}{J_{\underline{x}} - \frac{1+q}{1-q}J_{\overline{x}}}.$$

Since $J_{\underline{x}} < 0$, $J_{\overline{x}} > 0$, and $J_{\beta} > 0$, we have $\frac{\partial \overline{x}}{\partial \beta} < 0$ and $\frac{\partial x}{\partial \beta} > 0$.

Differentiating (18) and (19) with respect to q and applying the Implicit Function Theorem, we have

$$\begin{aligned} \frac{\partial \bar{x}}{\partial q} &= \frac{\bar{x} - \underline{x}}{1 - q - (1 + q)\frac{J_{\bar{x}}}{J_{x}}},\\ \frac{\partial \underline{x}}{\partial q} &= \frac{\bar{x} - \underline{x}}{1 + q - (1 - q)\frac{J_{x}}{J_{\bar{x}}}}.\end{aligned}$$

Since $J_{\underline{x}} < 0$, $J_{\overline{x}} > 0$, we have $\frac{\partial \overline{x}}{\partial q} > 0$ and $\frac{\partial \underline{x}}{\partial q} > 0$.

References

- Arya, Anil, Hans Frimor, and Brian Mittendorf (2010), "Discretionary disclosure of proprietary information in a multisegment firm." *Management Science*, 56, 645–658.
- Bagnoli, Mark and Susan G Watts (2007), "Financial reporting and supplemental voluntary disclosures." *Journal of Accounting Research*, 45, 885–913.
- Benabou, Roland and Guy Laroque (1992), "Using privileged information to manipulate markets: Insiders, gurus, and credibility." The Quarterly Journal of Economics, 107, 921–958.
- Bertomeu, Jeremy and Edwidge. Cheynel (2015), "Disclosure and the cost of capital." The Routledge Companion to Financial Accounting Theory, 366–395.
- Bertomeu, Jeremy and Davide Cianciaruso (2018), "Verifiable disclosure." *Economic Theory*, 65, 1011–1044.
- Bertomeu, Jeremy, Paul Ma, and Iván Marinovic (2020), "How often do managers withhold information?" The Accounting Review, 95, 73–102.
- Bertomeu, Jeremy and Robert P Magee (2011), "From low-quality reporting to financial crises: Politics of disclosure regulation along the economic cycle." *Journal of Accounting and Economics*, 52, 209–227.
- Bertomeu, Jeremy, Iván Marinovic, Stephen J Terry, and Felipe Varas (2022), "The dynamics of concealment." *Journal of Financial Economics*, 143, 227–246.
- Beyer, Anne, Daniel A Cohen, Thomas Z Lys, and Beverly R Walther (2010), "The financial reporting environment: Review of the recent literature." Journal of Accounting and Economics, 50, 296–343.
- Beyer, Anne and Ronald A Dye (2023), "On the disclosure of half-truths and the duty to update." *Management Science*, 69, 4283–4311.
- Beyer, Anne and Ilan Guttman (2012), "Voluntary disclosure, manipulation, and real effects." *Journal of Accounting Research*, 50, 1141–1177.

- Brendel, Janja and James Ryans (2021), "Responding to activist short sellers: allegations, firm responses, and outcomes." *Journal of Accounting Research*, 59, 487–528.
- Cheynel, Edwige and Carolyn B Levine (2020), "Public disclosures and information asymmetry: A theory of the mosaic." *The Accounting Review*, 95, 79–99.
- Durston, Gregory (2021), "Muddying the waters: when does short selling become market manipulation?" Journal of Financial Crime.
- Dye, Ronald A (1985), "Disclosure of nonproprietary information." Journal of Accounting Research, 23.
- Dye, Ronald A (2001), "An evaluation of "Essays on disclosure" and the disclosure literature in accounting." Journal of Accounting and Economics, 32, 181–235.
- Dye, Ronald A and Mark Finn (2007), "Equilibrium voluntary disclosures when firms possess random multi-dimensional private information." In *Essays in Accounting Theory in Honour of Joel S. Demski*, 53–72, Springer.
- Dyer, Travis and Eunjee Kim (2021), "Anonymous equity research." Journal of Accounting Research, 59, 575–611.
- Ebert, Michael, Dirk Simons, and Jack D Stecher (2017), "Discretionary aggregation." The accounting review, 92, 73–91.
- Einhorn, E. (2007), "Voluntary disclosure under uncertainty about the reporting objective." Journal of Accounting and Economics, 43, 245–274.
- Einhorn, Eti (2005), "The nature of the interaction between mandatory and voluntary disclosures." *Journal of Accounting Research*, 43, 593–621.
- Einhorn, Eti (2018), "Competing information sources." *The Accounting Review*, 93, 151–176.
- Einhorn, Eti and Amir Ziv (2008), "Intertemporal dynamics of corporate voluntary disclosures." *Journal of Accounting Research*, 46, 567–589.
- Farrell, Michael, T Clifton Green, Russell Jame, and Stanimir Markov (2022), "The democratization of investment research and the informativeness of retail investor trading." Journal of Financial Economics, 145, 616–641.
- Fischer, Paul E and Robert E Verrecchia (2000), "Reporting bias." The Accounting Review, 75, 229–245.
- Gao, Pingyang, Xu Jiang, and Jinzhi Lu (2020), "Manipulation, panic runs, and the short selling ban." Available at SSRN 3540328.
- Glosten, L.R. and P.R. Milgrom (1985), "Bid, ask and transaction prices in a specialist market with heterogeneously informed traders." *Journal of Financial Economics*, 14, 71–100.

- Goldstein, Itay and Alexander Guembel (2008), "Manipulation and the allocational role of prices." *The Review of Economic Studies*, 75, 133–164.
- Guttman, Ilan, Ilan Kremer, and Andrzej Skrzypacz (2014), "Not only what but also when: A theory of dynamic voluntary disclosure." *American Economic Review*, 104, 2400–2420.
- Hughes, John S and Suil Pae (2004), "Voluntary disclosure of precision information." Journal of Accounting and Economics, 37, 261–289.
- Jackson, Andrew R (2005), "Trade generation, reputation, and sell-side analysts." *The journal of finance*, 60, 673–717.
- Jones, Jennifer J (1991), "Earnings management during import relief investigations." Journal of accounting research, 29, 193–228.
- Jung, Woon-Oh and Young K Kwon (1988), "Disclosure when the market is unsure of information endowment of managers." *Journal of Accounting Research*, 146–153.
- Karmaziene, Egle (2023), "The greater the volume, the greater the analyst." *Finance Research Letters*, 51, 103377.
- Kyle, A.S. (1985), "Continuous auctions and insider trading." *Econometrica*, 53, 1315– 1335.
- Ljungqvist, Alexander and Wenlan Qian (2016), "How constraining are limits to arbitrage?" The Review of Financial Studies, 29, 1975–2028.
- Marinovic, Iván, Marco Ottaviani, and Peter Sorensen (2013), "Forecasters' objectives and strategies." In *Handbook of economic forecasting*, volume 2, 690–720, Elsevier.
- Michelle, Celarier (2022), "Are activist short sellers misunderstood?" The New York Times.
- Mitts, Joshua (2020), "Short and distort." The Journal of Legal Studies, 49, 287–334.
- Myers, Stewart C and Nicholas S Majluf (1984), "Corporate financing and investment decisions when firms have information that investors do not have." Journal of Financial Economics, 13, 187–221.
- Pae, Suil (2005), "Selective disclosures in the presence of uncertainty about information endowment." *Journal of Accounting and Economics*, 39, 383–409.
- Paugam, Luc, Hervé Stolowy, and Yves Gendron (2020), "Deploying narrative economics to understand financial market dynamics: An analysis of activist short sellers' rhetoric." Contemporary Accounting Research.
- Porzecanski, Katia and Tom Schoenberg (2022), "Vast doj probe looks at almost 30 short-selling firms and allies." *Bloomberg*.

- Schmidt, Daniel (2020), "Stock market rumors and credibility." The Review of Financial Studies, 33, 3804–3853.
- Shin, Hyun Song (1994), "News management and the value of firms." *The RAND Journal of Economics*, 58–71.
- Stocken, P. (2013), "Strategic accounting disclosure." Foundations and Trends® in Accounting, 7, 197–291, URL http://dx.doi.org/10.1561/140000027.

Van Bommel, Jos (2003), "Rumors." The journal of Finance, 58, 1499–1520.

- Verrecchia, R.E. (2001), "Essays on disclosure." Journal of Accounting and Economics, 32, 97–180.
- Verrecchia, Robert E (1983), "Discretionary disclosure." Journal of accounting and economics, 5, 179–194.
- Zhao, Wuyang (2020), "Activist short-selling and corporate opacity." Available at SSRN 2852041.