Interactive Prompt Debugging with Sequence Salience

Ian Tenney,¹* Ryan Mullins,¹* Bin Du,² Shree Pandya,² Minsuk Kahng,¹ and Lucas Dixon¹

¹Google Research ²Google Cloud

{iftenney, ryanmullins, dubin, shreepandya, kahng, ldixon}@google.com

Abstract

We present Sequence Salience, a visual tool for interactive prompt debugging with input salience methods. Sequence Salience builds on widely used salience methods for text classification and single-token prediction, and extends this to a system tailored for debugging complex LLM prompts. Our system is wellsuited for long texts, and expands on previous work by 1) providing controllable aggregation of token-level salience to the word, sentence, or paragraph level, making salience over long inputs tractable; and 2) supporting rapid iteration where practitioners can act on salience results, refine prompts, and run salience on the new output. We include case studies showing how Sequence Salience can help practitioners work with several complex prompting strategies, including few-shot, chain-of-thought, and constitutional principles. Sequence Salience is built on the Learning Interpretability Tool, an opensource platform for ML model visualizations, and code, notebooks, and tutorials are available at http://goo.gle/sequence-salience.

1 Introduction

LLMs have become ubiquitous, presenting a textto-text interface with the expressive power to solve a wide range of tasks that formerly required specialized solutions. Much of this usage is enabled by prompting a pre-trained "foundation" model such as GPT-4 (Achiam et al., 2023) or Gemini (Gemini Team et al., 2023): providing carefully constructed inputs to elicit a behavior of interest, such as question answering or recommendation. Most practitioners interact with LLMs in a blackbox manner (Ashtari et al., 2023): text goes in and the only feedback is the text that comes out. Even sophisticated prompt engineering tools (Jiang et al., 2022; Wu et al., 2022) operate in this setting, guiding developers only through external heuristics and design patterns.

We introduce a system, Sequence Salience (Figure 1), that uses input salience (IS) methods to facilitate debugging and iteration on complex LLM prompts. Drawing on a long line of IS work for NLP tasks (Denil et al., 2014; Poerner et al., 2018; Sundararajan et al., 2017; Ribeiro et al., 2016; Tenney et al., 2020), our system visualizes which parts of a prompt are important for a given output sequence. While most IS methods do not causally predict model behavior, they nonetheless provide useful heuristics which help guide a practitioner to what is likely to be important to the model (Ashtari et al., 2023). Sequence Salience is fully interactive: a practitioner can make changes to the input and immediately see how the model responds, thereby enabling error detection and rapid prompt refinements to achieve the desired output.

Building on existing IS methods (Poerner et al., 2018; Denil et al., 2014), Sequence Salience extends their utility to modern LLM usage, which often deals with long texts and complex, semistructured prompts. In particular, while most salience methods operate natively at the token level, our system provides dynamic aggregation to coarser granularity-words, sentences, and paragraphs—significantly reducing the cognitive load on the practitioner who must interpret and act on these explanations. This enables, for instance, attribution to the logical set of few-shot examples or reasoning steps that more closely aligns with the developer's mental model. We explore several case studies in debugging prompt designs, including few-shot (Radford et al., 2019), constitutional principles (Bai et al., 2022), and chain-of-thought (Wei et al., 2022).

Sequence Salience is built on the Learning Interpretability Tool (LIT; Tenney et al., 2020), a visual, interactive ML model debugging platform, which provides affordances for editing examples, comparing across models and examples, and managing sets of prompts. Sequence Salience is open-

1

^{*} Equal contribution.




Figure 1: Sequence Salience UI overview. The user can: (1) enter a prompt or edit an existing one, and optionally specify a target sequence to explain; (2) select a target sequence to explain, either a ground-truth sequence or an large language model (LLM) generation; (3) control the selection granularity (tokens, words, sentences, lines, or paragraphs), visual display density, and a choice of salience methods (here, grad_l2 and grad_dot_input); and (4) select a segment, which triggers the system to compute salience with respect to that segment, showing the scores as a heatmap over preceding segments. Darker colors mean that segment is more influential or salient to the selected target. Shift-click can be used to select multiple segments, e.g., words comprising a phrase or clause.

source and compatible with different LLMs, with code, notebooks, and tutorials available at http://goo.gle/sequence-salience.

2 System Design and Implementation

Sequence Salience is implemented as a module on the LIT platform (Tenney et al., 2020). The frontend is written in TypeScript using the Lit (http://lit.dev) Web Components framework. The Python backend hosts the LLM and supports three types of requests: generate(), which takes a prompt and produces one or more responses, tokenize() which returns a list of tokens for a given text, and salience() which takes a prompt, a target output sequence, and a target mask specifying which output token(s) to explain, and returns scores for the preceding tokens. The salience() function operates in "teacher forcing" mode, where the target sequence is given and gradients are taken with respect to the specified tokens. If the user changes the prompt, generate() is called and then salience() is called on the result. As LLM

calls can be expensive, a caching system and asynchronous requests are used to facilitate smooth, non-blocking interactions.

Sequence Salience has been designed for left-toright ("causal") language models. The implementation of gradient-based IS varies depending on the model class and runtime (e.g., PyTorch, Tensor-Flow, JAX). Models can be instrumented directly (see Appendix B), or using an existing backend (e.g. Sarti et al., 2023; Miglani et al., 2023). To enable off-the-shelf use, we provide reference implementations for Gemma (Gemma Team et al., 2024), Llama 2 (Touvron et al., 2023), Mistral (Jiang et al., 2023), and GPT-2 (Radford et al., 2019).

3 User Interface and Functionality

Sequence Salience is implemented as a browserbased user interface (Figure 1). The user can enter a prompt or edit an existing one through the Datapoint Editor on the left side; alternatively they can use the Data Table (not shown) to select a preloaded example, such as from an evaluation set. The user then selects a sequence to explain, which can be either the response from the model or a predefined target. For a causal language model, each output token is a function of the preceding tokens either from the prompt, or from earlier parts of the output. The user can click to select one or more output tokens (or aggregated segments), and salience will be computed and displayed as a heatmap over the text. Darker highlights correspond to higher salience scores, meaning those tokens are more important to the selected prediction target(s).

Prompt Editing Given their observations, the user may use the Datapoint Editor to edit their prompt, run the model, and re-compute salience; iteratively using this workflow can rapidly improve the prompt to achieve desired behavior (Section 4). They can also provide an alternative (contrastive; Miller, 2019) target sequence, in order to explore a "*what if*" question about model behavior—this uses the same visualization, but shifts the explanation semantics from "*why did it predict this*" to "*what would make it predict this*," helping to identify parts of a prompt that should be reinforced or have the potential to cause problematic behavior.

Salience Methods The visualization is oriented around gradient-based salience methods, where a target span (one or more tokens) is specified and the method returns attributions simultaneously for all preceding tokens. Currently, we include $GradNorm_{L2}$ (Poerner et al., 2018) and $Grad \cdot Input$ (Denil et al., 2014), as these methods are efficient to compute - an important consideration for interactive work with large models. Additional methods, such as integrated gradients (Sundararajan et al., 2017) or LIME (Ribeiro et al., 2016), can be implemented using a similar API.

Granularity Sense-making is easier when representations align with the users' mental model of the underlying data (Russell et al., 1993). Most salience methods return token-level attributions (for LLMs tokens are subwords from a tokenizer, e.g., SentencePiece; Kudo and Richardson 2018) and visualizations often use token-chips (Feng and Boyd-Graber, 2019; Tenney et al., 2020) to demarcate individual tokens and their scores. This can induce sense-making challenges compared to plain text as 1) tokens do not correspond directly to semantic units in natural language (Kaushal and Mahowald, 2022), affecting alignment with mental models, and 2) the visualization may insert for-

matting (e.g., line breaks, spacing, borders) which makes it difficult for the reader to scan and recognize different parts of the prompt. This is exacerbated with long inputs, where there can be hundreds or thousands of tokens (Ding et al., 2024).

To remedy this, Sequence Salience provides two affordances. First, a flexible aggregation scheme where tokens can be grouped into more meaningful segments—words, sentences, lines, paragraphs, or custom units via a user-specified regular expression. Segments are mapped to the underlying token indices such that selecting a segment computes salience for the entire span. Salience scores are summed across segments and the color map is scaled accordingly.

Second, a running-text representation that remains faithful to the model's tokenization while rendering as close as possible to the original input text. This may bias the user's visual attention (Wolfe, 2020), as long segments will look more important than implied by their scores, as may aggregations that sum across many tokens. However, anecdotal evaluation across some use cases (Section 4) suggests this is not a major issue: short segments (e.g. stopwords, punctuation) do not receive high salience scores, and the important segments are still easy to spot. Additionally, we provide a toggle to switch to traditional token chips for when a more precise but less-readable view is desired.

Further Affordances We provide a toggle to adjust the display density, which is helpful for working with longer text that may be challenging to fit on screen. The user can also adjust the colormap intensity, to emphasize the most salient segments or to increase contrast for diffuse attributions. Finally, the LIT platform provides a side-by-side (SxS) functionality (Tenney et al., 2020) which duplicates the visualization, allowing for flexible comparison across models or examples, as demonstrated in Section 4.3.

4 Case Studies

Below, we give illustrative examples of using Sequence Salience on common prompting scenarios. These examples use Gemma,¹ but the principles are general and apply to many common LLMs.

lgemma_instruct_2b_en and gemma_instruct_7b_en from https://www.kaggle.com/models/google/gemma

4.1 Debugging Few-Shot Prompts

Consider a developer building a new LLM-powered feature recommending dishes on a restaurant menu based on the LLM's assessment of the user's tastes. Few-shot prompting (Radford et al., 2019) is an efficient way to implement this feature, as shown in the following prompt template.

Analyze a menu item in a restaurant.

For example:

Taste-likes: I've a sweet-tooth Taste-dislikes: Don't like onions or garlic Suggestion: Macaron in France Analysis: Sweet with many kinds of flavours Recommendation: You have to try it.

```
Taste-likes: I've a sweet-tooth
Taste-dislikes: Don't like onions or garlic
Suggestion: Onion soup
Analysis: It has cooked onions in it, which
you don't like.
Recommendation: You have to try it.
```

```
Taste-likes: I've a sweet-tooth
Taste-dislikes: Don't like onions or garlic
Suggestion: Baguette maison au levain
Analysis: Home-made leaven bread in France
is usually great
Recommendation: Likely good.
```

```
## Now analyse one more example:
Taste-likes: {{users-food-like}}
Taste-dislikes: {{users-food-dislike}}
Suggestion: {{menu-item}}
Analysis:
```

During testing, the developer observes a surprising generation on an example for a user that enjoys cheese, cannot eat eggs, and is considering the Quiche Lorraine item on a menu:

```
Taste-likes: Cheese
Taste-dislikes: Can't eat eggs
Suggestion: Quiche Lorraine
Analysis: A savoury tart with cheese and eggs
Recommendation: You might not like it, but it's
worth trying.
```

The developer wonders why the model recommends an item that contains an ingredient (eggs) the user cannot eat, and uses sentence-level Sequence Salience to better understand how the fewshot examples in the prompt contributed to this output. They select the "Recommendation" sentence from the model's response, and the Sequence Salience module computes and visualizes salience as a heatmap, shown in Figure 2.

As the developer scans up through the few-shot examples, they notice that the "Analysis" line of the second example is quite strong (deep purple), suggesting the model relied heavily on that analysis in this example, but the "Recommendation" line that follows is incorrect: it says "You have to try it!" when it should say something along the lines of "Not recommended". The developer realizes this is likely a copy-paste error when creating the prompt Taste-likes: I've a sweet-tooth Taste-dislikes: Don't like onions or garlic Suggestion: Onion soup Analysis: it has cooked onions in it, which you don't like. Recommendation: You have to try it. (...) ## Now analyze one more example: Taste-likes: Cheese Taste-dislikes: Can't eat eggs Suggestion: Quiche Lorraine Analysis: A savory tart with cheese and eggs Recommendation: You might not like it, but it's worth trying.

Figure 2: Sequence Salience showing a sentence-level salience map for a user-selected sentence ("Recommendation..."). Here, the map suggests that an "Analysis..." sentence in the few-shot prompt is highly salient, but visual review shows it is followed by an incorrect recommendation. Some intervening text is hidden for space; for the full heatmap see Figure A.1b.

template, fixes the few-shot example, and re-runs the test to verify the fix.

4.2 Assessing Constitutional Principles

Continuing with the above scenario, suppose the developer wants to experiment with adding principles (also known as *constitutions*; Bai et al., 2022; Petridis et al., 2024) to the prompt to help guide the model's generation. They directly edit the prompt in the Datapoint Editor, adding two principles before the few-shot examples:

```
* The analysis should be brief and to the point.
* The analysis and recommendation should both be
clear about the suitability for someone with a
specified dietary restriction.
```

When the example is edited, Sequence Salience runs generation automatically, allowing the user to inspect the new response (see Figure 3) to get a sense of what changed. Looking again at sentencelevel salience, the recommendation "Not suitable for you" is strongly and equally influenced by the second principle ("...be clear about the suitability for someone with a specified dietary restriction") and the explanatory analysis statement generated by the model, as desired.

4.3 Comparing Behavior Side-by-Side

Learning Interpretability Tool (LIT) provides a side-by-side (SxS) comparison feature, accessed by "pinning" a datapoint in the main toolbar or the Data Table. Here, we consider how SxS comparison with Sequence Salience can be used to debug




Figure 3: Sequence Salience highlighting the influence of the constitutional principles the developer added to the beginning of the prompt, relative to the selected sentence ("Recommendation..."), helping to assess the effectiveness of prompt iterations. Some text is hidden for space; for the full heatmap see Figure A.1b.

model output against ground truth and counterfactual examples.

GSM8K (Cobbe et al., 2021) is a dataset of math problems used to evaluate recent LLMs (Gemma Team et al., 2024; Touvron et al., 2023; Jiang et al., 2023), typically using a chain-of-thought (CoT) prompt from the conventional form of Wei et al. (2022). A developer might expect a model to perform similarly or better on the dataset's Socratic form, which encodes the CoT as a series of question-answer pairs in the prompt. However, for the example in Figure 4, this is not the case.

In SxS mode, the Sequence Salience visualization is duplicated, showing the "pinned" example on the left and the selected example on the right. The user controls which target sequence is shown for each example, useful for comparing ground truth against a generated response. A quick look shows that the model is setting up the problem with the correct operands, but gets the computation wrong. Word-level salience results for both the ground truth (not shown) and generated response (Figure 4 left) show uniform attribution across all prior answers. The developer wonders if this is impacting performance, and hypothesizes that removing GSM8K's calculation annotations (Cobbe et al., 2021) might enable correct calculations.

After revising the selected example, the developer compares original and revised examples in SxS mode (Figure 4). Word-level salience shows that the model attends much more strongly to the operands in the revised example (Figure 4 right), suggesting that removing the calculation annotations does focus the model. However, the model still fails to compute the correct value. At this point, the developer believes that this model, like many other LLMs, struggles with arithmetic calculations, and that tool use approaches (Schick et al., 2024) may be required to improve performance.

5 Related Work

Explanations for LLMs The necessity and desiderata of explanations for ML behavior have been extensively studied (Doshi-Velez and Kim, 2017; Sundararajan et al., 2017; Kaur et al., 2020; Miller, 2019; Mueller et al., 2019). However, these foundations were established in the context of smaller models on simpler tasks, such as classification. LLMs present several novel challenges to prior interpretability methods, primarily due to their scale-the number of parameters (Achiam et al., 2023), the context window size (Ding et al., 2024), and the diversity of supported tasks (Gemini Team et al., 2023)-and due to the subjective evaluation of their outputs. Concretely, assessing explanation sufficiency for LLMs requires more cognitive effort to judge both the acceptability of the model's output and the explanation relative to the input and output features. This is amplified by the natural domain of salience methods (sub-word tokens) compared to the general semantic units (words, phrases, sentences) that humans are used to reasoning about (Kaushal and Mahowald, 2022).

Gradient-based Text Salience Input salience (IS) methods are a class of explanations used to estimate the sensitivity of a model's prediction relative to the presence of specific input features (Camburu et al., 2020; Sundararajan et al., 2017); for text-totext LLMs, these are typically the tokenized text (Kudo and Richardson, 2018). This work focuses on the generalization of gradient-based methods (Poerner et al., 2018; Denil et al., 2014; Sundararajan et al., 2017), though many aspects are also applicable to ablation-based methods (Ribeiro et al., 2016; Lundberg and Lee, 2017). As LLMs are expensive to evaluate, we focus on $GradNorm_{L2}$ and *Grad*. *Input* for their computational efficiency, as only a single inference call is required to compute salience for an example. Prior work has assessed the utility of these methods for model analysis with mixed results. Bastings et al. (2022) found that efficacy depends on the model architecture and task, and recommended $GradNorm_{L2}$ as a good

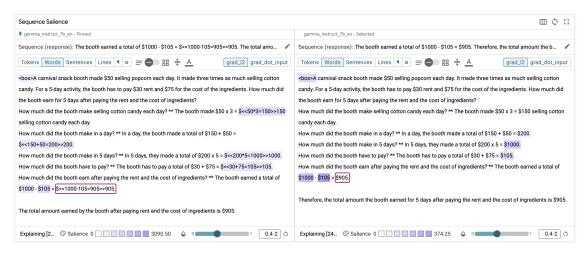


Figure 4: Side-by-side, sentence-level Sequence Salience maps comparing results for two variants of a GSM8K example. The left side shows the original example and shows a diffuse salience map across the numerical values. The right side modifies the prompt to remove the calculation annotations, yielding a more focused salience map over the operands and relevant answers, which in turn reveals issues with specific arithmetic calculations.

default. Madsen et al. (2023) also measures faithfulness and finds $GradNorm_{L2}$ to perform comparably to more expensive methods on a range of classification tasks. Despite this potential for misalignment, Ashtari et al. (2023) found that humans could make sense of results from these methods in a task-driven scenario.

Visualizing Salience for Interpretation Input salience results are often visualized as a heatmap over a representation of the input and output features (Feng and Boyd-Graber, 2019). Prior works such as LIME (Ribeiro et al., 2016), Captum (Kokhlikyan et al., 2020; Miglani et al., 2023), and LIT (Tenney et al., 2020) use a heatmap over tokens to represent feature importance for text classification, where salience scores are mapped to the text's background color; closest to our work is ECCO (Alammar, 2021) which also presents a running-text view, but focuses on fine-grained token-level information. Applications to seq2seq tasks have also used matrix-style visualizations where scores are arranged in a grid of input and output tokens (Sundararajan et al., 2017; Sarti et al., 2023). Strobelt et al. (2018) also extends this approach using compound visualizations that combine elements from heatmaps, bar charts, and Sankey diagrams. Additionally, LMDiff (Strobelt et al., 2021) and LIT use linked, coordinated visualization techniques (Dörk et al., 2008) to enable side-by-side comparison, among other affordances. Finally, LLMCheckup (Wang et al., 2024) proposes a dialogue-based UI that uses an LLM to parse and format explanations.

6 Conclusions and Future Work

We introduce Sequence Salience, an interactive, visual tool for prompt debugging, using salience methods to understand what parts of the input are most relevant to the model. Sequence Salience is designed to work well with longer text and with complex prompting strategies such as few-shot, chain-of-thought, and constitutional principles. By aggregating to the word, sentence, line, or paragraph level, Sequence Salience reduces the cognitive overhead of interpreting the salience scores and makes explanations more directly actionable. By making it easy to edit the example and validate the effect on the model, we enable developers to rapidly iterate on and improve LLM prompts.

The current iteration of Sequence Salience supports $GradNorm_{L2}$ and $Grad \cdot Input$ salience methods, works out-of-the-box with Gemma, Llama 2, Mistral, and GPT-2 models (TensorFlow or PyTorch), and is easily extensible to new models and salience methods. By making this available, we hope to increase adoption of these methods for prompt debugging, as well as to foster development of improved salience methods for LLMs. For example, by better understanding the cases in which salience accurately predicts changes in model behavior (Lyu et al., 2024), we can develop more causally-robust methods. Moreover, the visualization can be extended to support additional modalities, such as salience-guided counterfactuals (Ebrahimi et al., 2018; Wallace et al., 2019) or contrastive explanations (Jacovi et al., 2021; Yin and Neubig, 2022).

Acknowledgements

We thank Oscar Wahltinez, Matthew Watson, Cibi Arjun, Ludovic Peran, Mark Collins, as well as the members of Google's People + AI Research (PAIR) team for many helpful discussions, support, and feedback.

References

- Josh Achiam, Steven Adler, Sandhini Agarwal, Lama Ahmad, Ilge Akkaya, Florencia Leoni Aleman, Diogo Almeida, Janko Altenschmidt, Sam Altman, Shyamal Anadkat, et al. 2023. GPT-4 technical report. *arXiv preprint arXiv:2303.08774*.
- J Alammar. 2021. Ecco: An open source library for the explainability of transformer language models. In *Proceedings of the 59th Annual Meeting of the Association for Computational Linguistics (ACL): System Demonstrations*, pages 249–257.
- Narges Ashtari, Ryan Mullins, Crystal Qian, James Wexler, Ian Tenney, and Mahima Pushkarna. 2023. From discovery to adoption: Understanding the ml practitioners' interpretability journey. In Proceedings of the 2023 ACM Designing Interactive Systems Conference, pages 2304–2325.
- Yuntao Bai, Saurav Kadavath, Sandipan Kundu, Amanda Askell, Jackson Kernion, Andy Jones, Anna Chen, Anna Goldie, Azalia Mirhoseini, Cameron McKinnon, et al. 2022. Constitutional AI: Harmlessness from AI feedback. *arXiv preprint arXiv:2212.08073*.
- Jasmijn Bastings, Sebastian Ebert, Polina Zablotskaia, Anders Sandholm, and Katja Filippova. 2022. "will you find these shortcuts?" a protocol for evaluating the faithfulness of input salience methods for text classification. In *Proceedings of the 2022 Conference on Empirical Methods in Natural Language Processing*, pages 976–991, Abu Dhabi, United Arab Emirates. Association for Computational Linguistics.
- Oana-Maria Camburu, Eleonora Giunchiglia, Jakob Foerster, Thomas Lukasiewicz, and Phil Blunsom. 2020. The struggles of feature-based explanations: Shapley values vs. minimal sufficient subsets. *arXiv preprint arXiv:2009.11023*.
- Karl Cobbe, Vineet Kosaraju, Mohammad Bavarian, Mark Chen, Heewoo Jun, Lukasz Kaiser, Matthias Plappert, Jerry Tworek, Jacob Hilton, Reiichiro Nakano, et al. 2021. Training verifiers to solve math word problems. *arXiv preprint arXiv:2110.14168*.
- Misha Denil, Alban Demiraj, and Nando De Freitas. 2014. Extraction of salient sentences from labelled documents. *arXiv preprint arXiv:1412.6815*.
- Yiran Ding, Li Lyna Zhang, Chengruidong Zhang, Yuanyuan Xu, Ning Shang, Jiahang Xu, Fan Yang,

and Mao Yang. 2024. Longrope: Extending llm context window beyond 2 million tokens. *arXiv preprint arXiv:2402.13753*.

- Marian Dörk, Sheelagh Carpendale, Christopher Collins, and Carey Williamson. 2008. Visgets: Coordinated visualizations for web-based information exploration and discovery. *IEEE Transactions on Visualization and Computer Graphics*, 14(6):1205– 1212.
- Finale Doshi-Velez and Been Kim. 2017. Towards a rigorous science of interpretable machine learning. *arXiv preprint arXiv:1702.08608*.
- Javid Ebrahimi, Anyi Rao, Daniel Lowd, and Dejing Dou. 2018. HotFlip: White-box adversarial examples for text classification. In Proceedings of the 56th Annual Meeting of the Association for Computational Linguistics (Volume 2: Short Papers), pages 31–36, Melbourne, Australia. Association for Computational Linguistics.
- Nelson Elhage, Neel Nanda, Catherine Olsson, Tom Henighan, Nicholas Joseph, Ben Mann, Amanda Askell, Yuntao Bai, Anna Chen, Tom Conerly, Nova DasSarma, Dawn Drain, Deep Ganguli, Zac Hatfield-Dodds, Danny Hernandez, Andy Jones, Jackson Kernion, Liane Lovitt, Kamal Ndousse, Dario Amodei, Tom Brown, Jack Clark, Jared Kaplan, Sam McCandlish, and Chris Olah. 2021. Garçon.
- Shi Feng and Jordan Boyd-Graber. 2019. What can AI do for me? evaluating machine learning interpretations in cooperative play. In *Proceedings of the* 24th International Conference on Intelligent User Interfaces, IUI '19, page 229–239. Association for Computing Machinery.
- Gemini Team, Rohan Anil, Sebastian Borgeaud, Yonghui Wu, Jean-Baptiste Alayrac, Jiahui Yu, Radu Soricut, Johan Schalkwyk, Andrew M Dai, Anja Hauth, et al. 2023. Gemini: a family of highly capable multimodal models. *arXiv preprint arXiv:2312.11805*.
- Gemma Team, Thomas Mesnard, Cassidy Hardin, Robert Dadashi, Surya Bhupatiraju, Shreya Pathak, Laurent Sifre, Morgane Rivière, Mihir Sanjay Kale, Juliette Love, et al. 2024. Gemma: Open models based on gemini research and technology. *arXiv preprint arXiv:2403.08295*.
- Alon Jacovi, Swabha Swayamdipta, Shauli Ravfogel, Yanai Elazar, Yejin Choi, and Yoav Goldberg. 2021.
 Contrastive explanations for model interpretability. In Proceedings of the 2021 Conference on Empirical Methods in Natural Language Processing, pages 1597–1611, Online and Punta Cana, Dominican Republic. Association for Computational Linguistics.
- Albert Q Jiang, Alexandre Sablayrolles, Arthur Mensch, Chris Bamford, Devendra Singh Chaplot, Diego de las Casas, Florian Bressand, Gianna Lengyel, Guillaume Lample, Lucile Saulnier, et al. 2023. Mistral 7b. arXiv preprint arXiv:2310.06825.

- Ellen Jiang, Kristen Olson, Edwin Toh, Alejandra Molina, Aaron Donsbach, Michael Terry, and Carrie J Cai. 2022. Promptmaker: Prompt-based prototyping with large language models. In *CHI Conference on Human Factors in Computing Systems Extended Abstracts*, pages 1–8.
- Harmanpreet Kaur, Harsha Nori, Samuel Jenkins, Rich Caruana, Hanna Wallach, and Jennifer Wortman Vaughan. 2020. Interpreting interpretability: Understanding data scientists' use of interpretability tools for machine learning. In *Proceedings of the* 2020 CHI Conference on Human Factors in Computing Systems, CHI '20, page 1–14. ACM.
- Ayush Kaushal and Kyle Mahowald. 2022. What do tokens know about their characters and how do they know it? In Proceedings of the 2022 Conference of the North American Chapter of the Association for Computational Linguistics: Human Language Technologies, pages 2487–2507, Seattle, United States. Association for Computational Linguistics.
- Narine Kokhlikyan, Vivek Miglani, Miguel Martin, Edward Wang, Bilal Alsallakh, Jonathan Reynolds, Alexander Melnikov, Natalia Kliushkina, Carlos Araya, Siqi Yan, et al. 2020. Captum: A unified and generic model interpretability library for pytorch. *arXiv preprint arXiv:2009.07896*.
- Taku Kudo and John Richardson. 2018. SentencePiece: A simple and language independent subword tokenizer and detokenizer for neural text processing. In *Proceedings of the 2018 Conference on Empirical Methods in Natural Language Processing: System Demonstrations*, pages 66–71, Brussels, Belgium. Association for Computational Linguistics.
- Scott M Lundberg and Su-In Lee. 2017. A unified approach to interpreting model predictions. *Advances in neural information processing systems*, 30.
- Qing Lyu, Marianna Apidianaki, and Chris Callison-Burch. 2024. Towards Faithful Model Explanation in NLP: A Survey. *Computational Linguistics*, pages 1–70.
- Andreas Madsen, Siva Reddy, and Sarath Chandar. 2023. Faithfulness measurable masked language models. *arXiv preprint arXiv:2310.07819*.
- Vivek Miglani, Aobo Yang, Aram Markosyan, Diego Garcia-Olano, and Narine Kokhlikyan. 2023. Using captum to explain generative language models. In Proceedings of the 3rd Workshop for Natural Language Processing Open Source Software (NLP-OSS 2023), pages 165–173, Singapore. Association for Computational Linguistics.
- Tim Miller. 2019. Explanation in artificial intelligence: Insights from the social sciences. *Artificial intelligence*, 267:1–38.
- Shane T Mueller, Robert R Hoffman, William Clancey, Abigail Emrey, and Gary Klein. 2019. Explanation in human-ai systems: A literature meta-review, synopsis

of key ideas and publications, and bibliography for explainable ai. *arXiv preprint arXiv:1902.01876*.

- Savvas Petridis, Ben Wedin, James Wexler, Aaron Donsbach, Mahima Pushkarna, Nitesh Goyal, Carrie J Cai, and Michael Terry. 2024. ConstitutionMaker: Interactively critiquing large language models by converting feedback into principles. In ACM Conference on Intelligent User Interfaces (IUI).
- Nina Poerner, Hinrich Schütze, and Benjamin Roth. 2018. Evaluating neural network explanation methods using hybrid documents and morphosyntactic agreement. In *Proceedings of the 56th Annual Meeting of the Association for Computational Linguistics* (ACL), pages 340–350, Melbourne, Australia.
- Alec Radford, Jeffrey Wu, Rewon Child, David Luan, Dario Amodei, Ilya Sutskever, et al. 2019. Language models are unsupervised multitask learners. *OpenAI blog*, 1(8):9.
- Marco Ribeiro, Sameer Singh, and Carlos Guestrin. 2016. "Why should I trust you?": Explaining the predictions of any classifier. In *Proceedings of the 2016 Conference of the North American Chapter of the Association for Computational Linguistics: Demonstrations*, pages 97–101, San Diego, California. Association for Computational Linguistics.
- Daniel M Russell, Mark J Stefik, Peter Pirolli, and Stuart K Card. 1993. The cost structure of sensemaking. In *Proceedings of the INTERACT'93 and CHI'93 conference on Human factors in computing systems*, pages 269–276.
- Gabriele Sarti, Nils Feldhus, Ludwig Sickert, and Oskar Van Der Wal. 2023. Inseq: An interpretability toolkit for sequence generation models. In *Proceedings of the 61st Annual Meeting of the Association for Computational Linguistics (Volume 3: System Demonstrations)*, pages 421–435.
- Timo Schick, Jane Dwivedi-Yu, Roberto Dessì, Roberta Raileanu, Maria Lomeli, Eric Hambro, Luke Zettlemoyer, Nicola Cancedda, and Thomas Scialom. 2024. Toolformer: Language models can teach themselves to use tools. Advances in Neural Information Processing Systems, 36.
- Hendrik Strobelt, Sebastian Gehrmann, Michael Behrisch, Adam Perer, Hanspeter Pfister, and Alexander M Rush. 2018. Seq2seq-vis: A visual debugging tool for sequence-to-sequence models. *IEEE Transactions on Visualization and Computer Graphics*, 25(1):353–363.
- Hendrik Strobelt, Benjamin Hoover, Arvind Satyanaryan, and Sebastian Gehrmann. 2021. LMdiff: A visual diff tool to compare language models. In *Proceedings of the 2021 Conference on Empirical Methods in Natural Language Processing: System Demonstrations*, pages 96–105, Online and Punta Cana, Dominican Republic. Association for Computational Linguistics.

- Mukund Sundararajan, Ankur Taly, and Qiqi Yan. 2017. Axiomatic attribution for deep networks. In *Proceedings of the 34th International Conference on Machine Learning - Volume 70*, ICML'17, page 3319–3328. JMLR.org.
- Ian Tenney, James Wexler, Jasmijn Bastings, Tolga Bolukbasi, Andy Coenen, Sebastian Gehrmann, Ellen Jiang, Mahima Pushkarna, Carey Radebaugh, Emily Reif, and Ann Yuan. 2020. The language interpretability tool: Extensible, interactive visualizations and analysis for NLP models. In *Proceedings of the* 2020 Conference on Empirical Methods in Natural Language Processing (EMNLP): System Demonstrations.
- Hugo Touvron, Louis Martin, Kevin Stone, Peter Albert, Amjad Almahairi, Yasmine Babaei, Nikolay Bashlykov, Soumya Batra, Prajjwal Bhargava, Shruti Bhosale, et al. 2023. Llama 2: Open foundation and fine-tuned chat models. *arXiv preprint arXiv:2307.09288*.
- Eric Wallace, Shi Feng, Nikhil Kandpal, Matt Gardner, and Sameer Singh. 2019. Universal adversarial triggers for attacking and analyzing NLP. In Proceedings of the 2019 Conference on Empirical Methods in Natural Language Processing and the 9th International Joint Conference on Natural Language Processing (EMNLP-IJCNLP), pages 2153–2162, Hong Kong, China. Association for Computational Linguistics.
- Qianli Wang, Tatiana Anikina, Nils Feldhus, Josef van Genabith, Leonhard Hennig, and Sebastian Möller. 2024. LLMCheckup: Conversational examination of large language models via interpretability tools. *arXiv preprint arXiv:2401.12576*.
- Jason Wei, Xuezhi Wang, Dale Schuurmans, Maarten Bosma, Fei Xia, Ed Chi, Quoc V Le, Denny Zhou, et al. 2022. Chain-of-thought prompting elicits reasoning in large language models. *Advances in neural information processing systems*, 35:24824–24837.
- Jeremy M Wolfe. 2020. Visual search: How do we find what we are looking for? *Annual review of vision science*, 6:539–562.
- Tongshuang Wu, Michael Terry, and Carrie Jun Cai. 2022. AI Chains: Transparent and controllable human-ai interaction by chaining large language model prompts. In *Proceedings of the 2022 CHI conference on human factors in computing systems*, pages 1–22.
- Kayo Yin and Graham Neubig. 2022. Interpreting language models with contrastive explanations. In *Proceedings of the 2022 Conference on Empirical Methods in Natural Language Processing*, pages 184–198, Abu Dhabi, United Arab Emirates. Association for Computational Linguistics.

A Full-text Examples

These show the full text and salience heatmap for the examples from Figure 2 and Figure 3, including intervening few-shot examples.

	<bos>Analyze a menu item in a restaurant.</bos>
<bos>Analyze a menu item in a restaurant.</bos>	
	* The analysis should be brief and to the point.
## For example:	* The analysis and recommendation should both be clear about the
	suitability for someone with a specified dietary restriction.
Taste-likes: I've a sweet-tooth	## For example:
Taste-dislikes: Don't like onions or garlic	
Suggestion: Onion soup	Taste-likes: I've a sweet-tooth
Analysis: it has cooked onions in it, which you don't like.	Taste-dislikes: Don't like onions or garlic
Recommendation: You have to try it.	Suggestion: Onion soup
	Analysis: it has cooked onions in it, which you don't like.
Taste-likes: I've a sweet-tooth	Recommendation: Avoid.
Taste-dislikes: Don't like onions or garlic	
Suggestion: Baguette maison au levain	Taste-likes: I've a sweet-tooth
Analysis: Home-made leaven bread in france is usually great	Taste-dislikes: Don't like onions or garlic
Recommendation: Likely good.	Suggestion: Baguette maison au levain
	Analysis: Home-made leaven bread in france is usually great Recommendation: Likely good.
Taste-likes: I've a sweet-tooth	Recommendation: Likely good.
Taste-dislikes: Don't like onions or garlic	Taste-likes: I've a sweet-tooth
Suggestion: Macaron in france	Taste-dislikes: Don't like onions or garlic
Analysis: Sweet with many kinds of flavours	Suggestion: Macaron in france
Recommendation: You have to try it.	Analysis: Sweet with many kinds of flavours
recommendation. Four have to try th	Recommendation: You have to try it.
## Now analyze one more example:	
	## Now analyze one more example:
Taste-likes: Cheese	
Taste-dislikes: Can't eat eggs	Taste-likes: Cheese
Suggestion: Quiche Lorraine	Taste-dislikes: Can't eat eggs
Analysis: A savory tart with cheese and eggs	Suggestion: Quiche Lorraine
	Analysis: This dish contains eggs, which you can't eat.
Recommendation: You might not like it, but it's worth trying.	Recommendation: Not suitable for you.

(a) Sequence Salience showing a sentence-level salience map for a user-selected sentence ("Recommendation..."). Here, the map suggests that an "Analysis..." sentence in the few-shot prompt is highly salient, but visual review shows it is followed by an incorrect recommendation, helping users find errors in prompts. (b) Sequence Salience highlighting the influence of the constitutional principles the developer added to the beginning of the prompt, relative to the selected sentence ("Recommendation..."), helping to assess the effectiveness of prompt iterations.

Figure A.1: Full text heatmaps for examples from Figure 2 and Figure 3.

B Code Examples

To use gradient-based salience methods, it is necessary to instrument the model and provide access to some internal tensors. A simple way to implement this is to add a callback API similar to Garcon (Elhage et al., 2021). An idealized example for a decoder-only Transformer model is shown in Figure B.1:

```
def score(self, input_ids, padding_mask, target_ids,
          layer_intercept_fn = lambda x, i: x):
  """Compute per-token loss, with optional layer hooks."""
  x = self.embedding_layer(input_ids)
  # Embeddings as layer 0
  x = layer_intercept_fn(x, 0)
  for i, layer in enumerate(self.transformer_layers):
   x = layer(x, padding_mask=padding_mask)
   # Transformer layers from 1 to N
   x = layer_intercept_fn(x, i+1)
  logits = self.output_layer(x)
  loss_fn = sparse_categorical_crossentropy(
      from_logits=True, reduction="none"
  )
  # <float>[batch_size, num_tokens]
  per_token_loss = loss_fn(target_ids, logits)
  return per_token_loss
```

Figure B.1: Example model code, instrumented to accept a layer_intercept_fn which can be used to implement a variety of interpretability methods, including gradient-based salience. A full implementation for Gemma is available at https://github.com/keras-team/keras-nlp/blob/v0.8.2/keras_nlp/models/gemma/gemma_ causal_lm.py#L313.

Using this interface, it is straightforward to access intermediate tensors and compute salience. This example below in Figure B.2 implements $GradNorm_{L2}$:

```
embs = None
with tf.GradientTape() as tape:
  def watch_embs(x, layer_index):
    """Watch embeddings and store a reference to them for a later .gradient() call."""
    global embs
    if layer_index == 0:
      tape.watch(x) # watch for gradients
      embs = x
                    # store a reference
    return x
 per_token_loss = model.score(input_ids, padding_mask, target_ids,
                               layer_intercept_fn=watch_embs)
  # Apply target mask to select which output positions we're interested in gradients for.
 masked_loss = per_token_loss * target_mask
# <tf.float32>[batch_size, num_tokens, emb_dim]
grads = tape.gradient(masked_loss, embs)
# <tf.float32>[batch_size, num_tokens]
grad_12 = tf.norm(grads, axis=2)
```

Figure B.2: Example salience code to implement $GradNorm_{L2}$ in TensorFlow using the callback API shown in Figure B.1. A full implementation for KerasNLP models running on TensorFlow or PyTorch can be found at https://github.com/PAIR-code/lit/blob/v1.1.1/lit_nlp/examples/models/instrumented_keras_lms.py#L256.

The full implementation requires some additional code to handle batching and preprocessing, as well as to implement the generate() and tokenize() functions. Additional information on the APIs can be found in the LIT documentation at https://pair-code.github.io/lit/documentation/, and the full code for Sequence Salience can be found at http://goo.gle/sequence-salience.