Khayyam Challenge (PersianMMLU): Is Your LLM Truly Wise to The Persian Language?

Omid Ghahroodi[¢], Marzia Nouri[¢], Mohammad Vali Sanian[¢], Alireza Sahebi[¢], Doratossadat Dastgheib[¢], Ehsaneddin Asgari^{‡†}, Mahdieh Soleymani Baghshah[¢], Mohammad Hossein Rohban[¢]

• Raia Center for Artificial Intelligence Research

⁶ Computer Engineering Department, Sharif University of Technology, Iran [‡]Qatar Computing Research Institute, Qatar

{oghahroodi98, nouri.marzia.1999, mvs2667, arsahebi97}@gmail.com
d_dastgheib@sbu.ac.ir,easgari@hbku.edu.ga,{soleymani, rohban}@sharif.edu

Abstract

Evaluating Large Language Models (LLMs) is challenging due to their generative nature, necessitating precise evaluation methodologies. Additionally, non-English LLM evaluation lags behind English, resulting in the absence or weakness of LLMs for many languages. In response to this necessity, we introduce **Khayyam Challenge** (also known as **PersianMMLU**), a meticulously curated collection comprising 20,192 four-choice questions sourced from 38 diverse tasks extracted from Persian examinations, spanning a wide spectrum of subjects, complexities, and ages. The primary objective of the Khayyam Challenge is to facilitate the rigorous evaluation of LLMs that support the Persian language. Distinctive features of the **Khayyam Challenge** are (i) its comprehensive coverage of various topics, including literary comprehension, mathematics, sciences, logic, intelligence testing, etc aimed at assessing different facets of LLMs such as language comprehension, reasoning, and information retrieval across various educational stages, from lower primary school to upper secondary school (ii) its inclusion of rich metadata such as human response rates, difficulty levels, and descriptive answers (iii) its utilization of new data to avoid data contamination issues prevalent in existing frameworks (iv) its use of original, non-translated data tailored for Persian speakers, ensuring the framework is free from translation challenges and errors while encompassing cultural nuances (v) its inherent scalability for future data updates and evaluations without requiring special human effort. Previous works lacked an evaluation framework that combined all of these features into a single comprehensive benchmark. Furthermore, we evaluate a wide range of existing LLMs that support the Persian language, with statistical analyses and interpretations of their outputs. We believe that the **Khayyam Challenge** will improve advancements in LLMs for the Persian language by highlighting the existing limitations of current models, while also enhancing the precision and depth of evaluations on LLMs, even within the English language context.

1 Introduction

Large Language Models (LLMs) have recently revolutionized applications of machine intelligence (Hong et al., 2024; Wu et al., 2023; Thirunavukarasu et al., 2023; Glukhov et al., 2023). The rapid deployment of these models within industrial and public sector solutions has made evaluating their capabilities an imperative task (Guo et al., 2023). To address critical aspects of language understanding and bridge the gap between the knowledge that models observed during pretraining and the measures

^{*}These authors contributed equally to this work and are considered joint second authors. The order is listed randomly to reflect their equal contributions.

[†]These authors contributed equally to this work and are considered joint corresponding authors. The order of corresponding authors is listed randomly to reflect their equal contributions.

of success, the MMLU benchmark was introduced (Hendrycks et al., 2021). It assesses the ability of LLMs across a diverse set containing 57 subjects.

Although automatic translation efforts like MMLU can bridge the gap in evaluation resources for languages other than English (Achiam et al., 2023), the cultural specificity of these questions limits their applicability across different languages and cultures. This is particularly true for Persian, a language with its own rich culture and literature, where direct translation of English MMLU content may not be suitable for certain culture-specific subjects. In addition, our investigation reveals significant complications in automatic translation, particularly in specialized domains like Physics, which can be attributed to the quality of state-of-the-art translations for specific subjects. Despite advancements in machine translation technology, accurately conveying precise meaning in certain domains remains a hard task. For instance, the GPT-3.5 automatic translation often fails to include essential units such as "microjoules" in translations, leading to inaccuracies. Also, loss of information can occur in translation due to the existence of Persian words that lack exact equivalents in English. For example, in Persian, there are distinct terms for paternal aunt, maternal aunt, paternal uncle, and maternal uncle, while in English, only "aunt" and "uncle" are used (See Table 1). This underscores the inherent difficulty in translating domain-specific terminology accurately. For such reasons, some studies have evaluated LLMs on original non-English datasets rather than the translated ones. For instance, Li et al. (2023) has introduced a Chinese dataset across 67 topics and indicated that current models struggle to achieve accuracies above a certain threshold. Also, Zhang et al. (2023) introduced a multilingual and multimodal dataset, and showed that multilingual text processing hardly achieves over 60% accuracy.

Motivated by the mentioned issues, we propose the Khayyam Challenge, also referred to as PersianMMLU, a benchmark designed to analyze the performance of LLMs in Persian and evaluate their knowledge and abilities comprehensively. Named in honor of the famed Persian polymath Omar Khayyam, whose contributions spanned various disciplines including Mathematics, Astronomy, Philosophy, and Poetry, the Khayyam Challenge embodies the multidimensional nature of Persian language understanding. This benchmark covers 38 subjects, including Mathematics and Physics, which require reasoning and computational ability, to humanities and social sciences, demanding nuanced understanding and cultural sensitivity. Unlike the previous Persian datasets such as ParsiNLU (Khashabi et al., 2021), our benchmark includes more diverse topics in addition to different educational stages. Moreover, our dataset distinguishes itself from previous efforts like ParSQuAD (Abadani et al., 2021) by being originally constructed in Persian, naturally incorporating the nuanced semantics and intricacies inherent to the language itself, rather than solely focusing on literal translations. Unlike PersianQA (Ayoubi, 2021) and PQuAD (Darvishi et al., 2023), which are extractive datasets where models are tasked with extracting answers from given paragraphs and questions, our benchmark offers a more comprehensive evaluation of LLMs. This is because the task of answer extraction alone may not sufficiently assess the models' overall language understanding and reasoning capabilities. Our proposed dataset contains "Iran's national university entrance", and Kanoon Farhangi Amoozesh (Cultural Educational Center), wherein questions are not only verified and validated by experts in each subject but also accompanied by metadata for each question. This metadata includes the difficulty level, a descriptive answer, educational stage, subject, and the specific topic of the question. Through the Khayyam Challenge, we aim to provide a holistic evaluation framework that reflects the diverse linguistic and cognitive challenges inherent in processing Persian text across various domains.

In our evaluations, we assessed several state-of-the-art language models, including GPT-3.5, GPT-4 (OpenAI, 2023), Aya (Üstün et al., 2024), PersianMind (Rostami et al., 2024), mGPT (Shliazhko et al., 2022), mT0 (Muennighoff et al., 2022), Claude3-haiku (Anthropic, 2024), and XVERSE¹, all purportedly equipped with some level of understanding of the Persian language. Our findings indicate that while most of these models struggle to grasp Persian nuances, particularly evident in domains such as Calculus, Logic, and Geometry where accurate comprehension is essential, some exhibit comparatively better performance in contexts reliant on contextual understanding, such as Economics, Psychology, and Social studies. Notably, GPT-4 showcased relatively improved performance across multiple domains. However, there remains a clear imperative need for further enhancements across all models, especially in technical disciplines like Discrete Mathematics, where precise language comprehension is paramount for meaningful outcomes.

¹https://github.com/xverse-ai

question	شنوندهای که مساحت پرده گوشش ۶۰ میلیمتر مربع است، تراز شدت صوت حاصل از یک منبع را ۵۰ دسیبل ، احساس میکند انرژی که در مدت ۵۰ ثانیه به پرده گوش این شنونده میرسد، چند میکروژول است؟
correct translation	A listener with an eardrum area of $60mm^2$ perceives the sound intensity level from a source as 50 decibels. How much energy reaches the listener's ear in 50 seconds in microjoules?
API translation	A listener with an ear canal area of $60mm^2$ perceives the sound intensity level from a source as 50 decibels. How much energy reaches the listener's ear in 50 seconds?
question	در بیت زیر، شاعر از کدام اختیارات شاعری بهره برده است؟ ≪گویی بطّ سفید جامه به صابون زده است / کبک دری ساق پای در قدح خون زده است»
correct translation	In the following verse, which poetic devices has the poet employed? "The duck's feathers are so white, as if they've been washed with soap / The partridge's legs are so red, as if they've been dipped in a cup of blood"
API translation	In the following verse, which poetic options did the poet use? "It's as if a white duck has put its clothes on soap / the partridge has put its leg in a glass of blood"
question	کیان پسر عمه زهرا، پسر خاله من است. من ۲ خاله و ۳ دایی دارم. زهرا بهترتیب چند عمه و چند عمو دارد؟
correct translation	Kian is the son of the sister of Zahra's Father, and he is the son of my mother's sister. My mother has two sisters and three brothers. How many sisters and brothers does Zahra's father have?
API translation	Kian is the son of my aunt Zahra. I have 2 aunts and 3 uncles. How many aunts and how many uncles does Zahra have respectively?

Table 1: Examples illustrating information loss in domain-specific translations from English to Persian Using the GPT-3.5 API.

Furthermore, our evaluation unveiled new insights. We observed dependencies between the perceived difficulty of questions for humans versus LLMs. While both encounter similar challenges in tackling difficult questions, LLMs like GPT-4 demonstrated superior accuracy compared to humans, in questions intentionally designed to deceive, referred to as trapped questions. Moreover, our analysis identified biases in certain language models' responses, such as GPT-3.5 favoring particular choices, suggesting room for further improvement in these models.

Overall, the Khayyam Challenge (PersianMMLU) marks a significant step forward in evaluating the language understanding and abilities of LLMs that support the Persian language.

2 Related work

2.1 Large Language Models

Over the past few years, there has been a significant improvement in the performance of language models. This progress has been observed in line with the scaling law (Kaplan et al., 2020), thanks to the increasing size of training datasets, enhanced processing power, and new evolved model architectures. The continuing process of scaling the models resulted in LLMs like GPT-3 (Brown et al., 2020), GPT-4 (OpenAI, 2023), Claude3, mT0(Muennighoff et al., 2022), XVERSE, Aya (Üstün et al., 2024), etc.

Even though AI models are highly capable of solving various tasks, they continue to encounter difficulties when it comes to real-world problems that, for example, require strong reasoning abilities or complex mathematical calculations (Chang et al., 2024; Zhong et al., 2023). Therefore, we need to assess the effectiveness of these models in solving high-level tasks. This enables us to identify the weak points of the models and work towards improving them in the future.

Despite some of the recent LLMs being multilingual, studies indicate that their effectiveness is not as pronounced in non-Latin or low-resource languages as it is in English (Zhang et al., 2023). Consequently, it is essential to assess multilingual LLMs on tasks that employ languages other than English.

2.2 Evaluation of LLMs

Several benchmarks have been developed to assess the performance of LLMs. One of the most significant benchmarks is MMLU (Hendrycks et al., 2021), which evaluates language models for answering multiple-choice questions in 57 different tasks, but only in English. M3Exam (Zhang

Benchmark	Languages	Туре	NLU Tasks	# Instance	Metadata					
Dentiniark	Languages	туре	NEU Tasks	# Instance	Desc. Ans.	Diff. Lev.	Trap	# Task		
MMLU	Eng.	orig.	MCQA	15,908	×	Х	X	57		
AGIEval	Eng., Chi.	orig.+trans.	MCQA, FIB	8,062	some instances	some instances	X	20		
M3Exam	9 (no Persian)	orig.	MCQA	12,317	×	= edu. stages	X	4		
ParSQUAD	Persian	trans.	RC	70,560	-	X	-	477 titles		
PersianQA	Persian	orig.	RC	9,938	-	X	-	991 titles		
PQuAD	Persian	orig	RC	80,000	-	Х	-	19		
ParsiNLU	Persian	orig.+trans.	MCQA, RC, SA, TE, QP, MT	14,500	×	Х	X	3 in MCQA		
Khayyam Challenge	Persian	orig.	MCQA	20,192	1	1	1	38		

Table 2: Comparison of various features of Persian and English benchmarks. As descriptive answers and trapped questions were not defined for reading comprehension benchmarks, we marked those fields with a hyphen (-). Desc. Ans.: Descriptive Answer, Diff. Lev.: Difficulty Level, Eng: English, Chi: Chinese, orig.: original non-translated question, tran.: translated question, MCQA: Multiple-Choice Question Answering, FB: Fill in the Blank, RC: Reading Comprehension, SA: Sentiment Analysis, TE: Textual Entailment, QP: Question Paraphrasing, MT: Machine Translation., edu. stages: educational stages

et al., 2023) introduces a multilingual, multimodal, and multilevel benchmark for evaluating LLMs including more than 12K multiple-choice questions from 9 languages (excluding Persian) at three educational stages. AGIEval (Zhong et al., 2023) is another benchmark that assesses the performance of LLMs on human-centric standardized exams in English and Chinese languages to measure their ability in human-level tasks.

There have been a few benchmarks built to assess language models on the Persian language, including ParSQUAD (Abadani et al., 2021), PersianQA (Ayoubi, 2021), ParsiNLU (Khashabi et al., 2021), and PQuAD (Darvishi et al., 2023), in which some of their features are compared in Table 2. ParSQUAD, PersianQA, and PQuAD present extractive datasets where models are asked to extract answers from given paragraphs. While this task can gauge models' reading comprehension skills, it may not effectively evaluate general capabilities and inherent knowledge of models. ParsiNLU evaluates language models based on 14500 questions from six language understanding tasks, including multiple-choice QA (MCQA), sentiment analysis, and more (Table 2). However, the questions in this benchmark fail to reach human-level complexity, thus inadequately assessing important skills of LLMs, including complex reasoning, needed for solving higher educational stages questions. Moreover, ParsiNLU covers only three subject tasks in MCQA and lacks adequate metadata, such as question difficulty levels. This deficiency further restricts our capacity to evaluate the model's proficiency across specific tasks and different difficulty levels.

To address this gap, we introduce Khayyam Challenge, which features multiple-choice questions sourced from high-standard exams, and contains reach metadata to evaluate the innate knowledge and human-like skills of LLMs across different difficulty levels and educational stages.

3 Data

The Khayyam Challenge presents a robust dataset aimed at enhancing the evaluation of LLMs that support Persian, particularly in the context of multiple-choice question answering. This dataset encompasses a diverse range of subjects, reflecting a comprehensive approach to assessing various cognitive abilities including language comprehension, reasoning, and knowledge recall across different educational stages. The educational system in Iran, from which this dataset draws, is structured into 12 years of schooling divided into segments: 6 years of primary education and 6 years of secondary education. Primary education is split into lower primary school (LPS) for the first 3 years, followed by upper primary school (LSS) encompassing the first 3 years, and upper secondary school (USS) comprising the final 3 years.

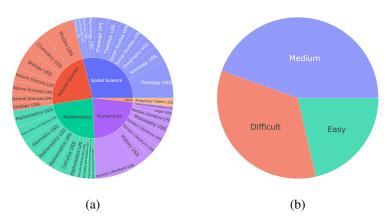


Figure 1: Question distribution with respect to categories, level of difficulty, and educational stages. LPS: Lower Primary School, UPS: Upper Primary School, LSS: Lower Secondary School, USS: Upper Secondary School

3.1 Data construction

The dataset originates from the "Pellekan Yadgiri (Learning Ladder)" website², a part of the Kanoon Farhangi Amoozesh³ (Cultural Educational Center), a renowned private educational institution in Iran. Since conducting its first examination in 1993, Kanoon has been at the forefront of educational innovation, serving a nationwide network of 450,000 students. The center is highly regarded for its comprehensive range of educational services, notably its facilitation of creating and administering smart, customized tests and providing standardized solutions for exercises through the Pellekan Yadgiri platform. This initiative aims to enable educators to design and administer quality, customized tests effortlessly and to provide students with insightful feedback to enhance their learning process.

The quality of the questions in the dataset is exceptionally high, a testament to the institution's reputable standing in the educational sector. The ongoing development of new questions for various educational stages and subjects allows for the continuous expansion and updating of the dataset, reducing the risks of data contamination and erosion. A subset of the questions also includes items from the national university entrance examination in Iran, adding to the dataset's authenticity and relevance.

3.2 Metadata characteristics

The Khayyam Challenge is enriched with valuable metadata that elevates its utility beyond a simple aggregation of questions. This metadata includes:

- Educational Stage: Specifies the educational stage for which the question is intended (LPS, UPS, LSS, USS), allowing for the assessment of appropriateness and difficulty relative to the expected knowledge base at each stage of education.
- **Difficulty Level**: Each question is classified into one of five distinct difficulty levels: easy, relatively easy, medium, relatively difficult, and difficult. This nuanced categorization allows a detailed analysis of question difficulty and examinee performance.
- **Descriptive Answers**: In addition to the correct answer, our dataset provides a detailed explanation for each question. This is crucial for understanding the reasoning behind the correct answer, facilitating a deeper comprehension of the question.
- **Trap**: Human experts have identified if a question contains a "trap" choice—an incorrect answer that might be easily mistaken for the correct one. These questions are referred to as "trapped questions" and are generally more challenging, with the majority classified

²https://peleyad.com/ ³https://en.kanoon.ir/

as difficult. This helps in understanding common misconceptions and the effectiveness of question design in truly testing knowledge and reasoning abilities.

- Human Performance: This metric quantifies the percentage of students answering a question correctly.
- **Specific Topic**: Questions are meticulously categorized into detailed subjects, such as "Mathematics > Discrete Maths > Combinatorics." This detailed classification enables targeted analysis of exam content and provides insights into the distribution and depth of questions across various subjects.
- Year: Indicates the year when the question was designed, which can provide insights into the evolution of question complexity and educational standards over time.

The inclusion of this metadata is not merely for augmentative purposes; it serves a critical role in enabling comprehensive analyses that can benefit educators, researchers, and developers of educational technologies. Specifically, it allows for the comparison of performance between human examinees and LLMs on specific topics under varying difficulty levels. By assessing whether LLMs fall for the traps as humans or how they approach questions requiring complex thought processes, we can gain valuable insights into the capabilities and limitations of current AI technologies in educational contexts.

Moreover, the presence of descriptive answers supports the development of more sophisticated AI models by facilitating "chain of thought" processing, where the model learns to approach a problem step-by-step, mirroring human problem-solving methods. This not only enhances the model's problem-solving skills but also its ability to explain its reasoning in a manner that is understandable to humans.

3.3 Data statistics

The dataset contains 20,192 multiple-choice questions across 38 tasks, spanning subject areas like humanities, mathematics, natural science, and social science, along with elements of intelligence testing. These questions necessitate a blend of knowledge and reasoning. Additionally, the dataset includes 15,933 questions with human performance data, excluding Iran's national university entrance exam questions, and features 3,531 trapped questions. Figure 1-(a) depicts the allocation of questions among the main categories and their respective tasks. Figure 1-(b) outlines the distribution of questions based on their levels of difficulty. For more detailed information about the data, refer to Appendix A.

3.4 Key features

The Khayyam Challenge Dataset stands out for several reasons:

- **Comprehensive Coverage**: It spans a broad spectrum of subjects from literary comprehension to logic and intelligence testing, catering to different stages of education. This diversity makes it a versatile tool for assessing language models' capabilities across various domains.
- **Rich Metadata**: The inclusion of detailed question metadata enhances the dataset's utility for nuanced analysis and model evaluation, providing valuable context for each question.
- New Data Utilization: By incorporating questions never before used in research, the dataset avoids common data contamination issues, offering a fresh challenge to language models.
- **Original, Non-Translated Content**: Focused on the Persian language, the dataset eliminates translation errors and incorporates cultural nuances, making it uniquely valuable for related linguistic and cultural studies.
- **Scalability**: The dataset's design and sourcing methodology ensure its adaptability and expandability, allowing for straightforward updates and extensions without substantial human intervention.

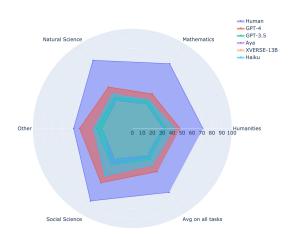


Figure 2: Comparison of accuracy across main categories for humans and various models

4 Experiments

4.1 Settings

We evaluated our benchmark using nine distinct models: GPT-4, GPT-3.5, Aya, XVERSE-13B, XVERSE-7B, PersianMind, mT0XL, mGPT, and Claude 3/Haiku. Detailed descriptions of each model can be found in Appendix B. Additionally, we benchmarked a standardized prompt-0 5 template on the entire dataset and two other templates, prompt-1 6 and 7, on a subset of 1000 samples from the dataset. We also conducted Chain-of-Thought (CoT) 8 on a subset of 1000 samples requiring CoT, such as mathematical questions. To ensure consistency and fairness throughout our experiments, we kept all model hyperparameters at their default values. Furthermore, we set the temperature parameter to zero for all models and did not impose any maximum limit on the number of tokens, allowing models the freedom to conduct any type of inference they desired.

4.2 Answer extraction methods

We employed three distinct techniques to extract answers: Regex, Single Token Probability, and Full Answer Probability, and conducted an evaluation of their individual accuracies. In the Regex method, we developed detailed Regex functions tailored to each model, which is available in our framework, to accurately capture the desired choices. In cases where Regex failed to identify the correct option, we utilized a pre-trained model to generate embeddings for each choice within the question, selecting the most similar one as the correct response. Furthermore, in our analysis, we considered human accuracy by examining our comprehensive metadata containing response percentages for each question choice. We chose the answer selected by humans if the combined total of the remaining three options was lower.

In the Single Token Probability approach, applied to models providing token probabilities, we calculated the softmax probability of tokens and selected the most probable tokens from 1, 2, 3, and 4 in Persian as the response. As for the Full Answer Probability method as we can see at formula 1, we tokenized the text of each choice, computed the sum of the logarithm of token probabilities for each option, standardized it to the length of each option, and chose the most likely option as the answer.

Answer =
$$\arg\max_{i}\left(\frac{1}{n_{i}}\sum_{j=1}^{n_{i}}\log(p_{ij})\right)$$
 (1)

Our analysis shows that the Regex method has the highest accuracy, whereas the full prob method demonstrated a significant decrease in accuracy compared to the other two approaches.

4.3 Impact of translation quality

We aim to assess the impact of translation from state-of-the-art (SOTA) translation models on performance. To do so, we selected a set of sample questions from the dataset and translated them with the assistance of field experts, as well as using off-the-shelf translation models. Following this, we evaluated the models' performance on both sets of samples: those translated with expert assistance and those translated by models alone. Our findings revealed a notable decrease in performance when translated with the help of off-the-shelf models, highlighting the need for a new dataset that does not depend solely on translated data.

4.4 Limitations of few-shot approach

We have developed a benchmark code for our dataset and used the zero-shot and CoT methods to calculate accuracy. Previous studies (Li et al., 2023; Zhong et al., 2023; Zhang et al., 2023) shows that using few shots on instruction-tuned models does not enhance accuracy and may even may decrease it. Therefore, we did not measure accuracy using few-shot techniques.

Main categories	Human	GPT-4	Haiku	GPT-3.5	Aya	XVERSE-13B	XVERSE-7B	PersianMind	mT0XL	mGPT	Random
Humanities	0.71	0.48	0.43	0.34	0.32	0.3	0.28	0.28	0.28	0.26	0.25
Mathematics	0.75	0.4	0.33	0.32	0.28	0.27	0.26	0.26	0.26	0.26	0.25
Natural Science	0.79	0.48	0.4	0.36	0.33	0.31	0.28	0.29	0.28	0.25	0.25
Social Science	0.84	0.63	0.55	0.42	0.41	0.34	0.32	0.3	0.32	0.25	0.26
Other	0.59	0.53	0.39	0.36	0.29	0.29	0.32	0.27	0.28	0.28	0.26
Avg on all tasks	0.74	0.5	0.42	0.36	0.33	0.3	0.29	0.28	0.28	0.26	0.25
Avg on all questions	0.77	0.5	0.43	0.36	0.34	0.31	0.29	0.28	0.29	0.25	0.25

Table 3: Human vs model accuracy for main categories: model answers extracted via Regex

5 Results and discussions

5.1 Results across all models

The evaluation results of zero-shot method for all models across five main categories and three choice-extraction methods (regex+, single token probability, and full answer probability), as well as human performance, are presented in the Table 3, and appendix Tables 8, 7. The more comprehensive results on all 38 tasks are reported in the appendix (Tables 9, 10, 11). Also the results of CoT and its comparison with zero-shot for GPT-3.5 using regex+ method across three main categories on a subset of dataset with 1000 questions are presented in appendix Table 6. These results yield the following key findings:

- Utilizing Regex method for answer extraction (Table 3) results in highest model performance compared to Single Token Probability (Table 8) and Full Answer Probability (Table 7) due to its more accurate and comprehensive choice extraction procedure. In the rest of the results section, we compare the accuracy of models using the Regex method.
- GPT-4 outperforms all other models in all five main categories, with an average accuracy of 8 percent higher than Claude3-haiku, the second-best performing model.
- Aya, an open-source model, performs comparably or even better than GPT-3.5, a closed-source model, in 8 tasks including Sociology USS and Theology LSS. This demonstrates the convergence of open-source models' capabilities towards closed-source models.
- Although PersianMind, a 7B Persian-English LLM, is trained and fine-tuned on 2 billion Persian tokens (Rostami et al., 2024), its performance is weaker than mT0XL, a multilingual 3.7B LLM.
- The performance gap between the best-performing model, GPT-4, and human averages around 35%. In subjects like mathematics, this gap widens to 50% accuracy for GPT-4. This exhibits a real challenge of current LLMs in solving human-level questions, especially in complex mathematical questions that need high-level mathematical calculation and reasoning skills.
- The models exhibit weaker performance in mathematics and natural science main categories compared to humanities and social sciences. This indicates their weaker performance on

questions requiring high reasoning skills, compared to those mainly reliant on models' inherent knowledge. This underscores the necessity for enhancing the models' reasoning ability in the Persian language.

• The CoT has improved the performance of GPT-3.5 in Mathematics questions by 10%, but decreased the performance in Humanities questions by 8%.

5.2 Accuracy trends

We demonstrated the accuracy of the models on all three difficulty levels of questions for different educational stages and question publication years in Figure 9 and Figure 10 in the Appendix E, respectively. Key findings from these figures include:

- Most model accuracies decline with the increasing publication year for questions with medium and easy difficulty levels, while human performance remains consistent. This suggests that humans may have adapted to the evolving questions' difficulty over time, whereas models have not.
- There exists a notable performance gap between difficult and medium questions in human performance, indicating that difficulty level has a stronger impact on human performance compared to LLMs. Since humans assigned difficulty levels to questions, this gap may stem from differing perceptions of difficulty between humans and LLMs.
- GPT-4 outperforms humans in difficult questions within four years, as well as during the initial two educational stages (LPS and UPS). This result suggests that modern LLMs may excel at analyzing difficult questions compared to humans.

5.3 Selected choice distribution

Figures 12, 13, 14 in the Appendix E depicts the selected choice distributions of various models. It reveals that despite GPT-3.5 having the lowest count of unanswered questions, GPT-4 surpasses it in accuracy, indicating a more refined understanding despite its higher non-response rate. Comparatively, GPT-4 exhibits a more uniform distribution of choice selection, aligning closely with the Ground Truth and showing less bias than its predecessor, GPT-3.5, which tends towards selecting the second and third choices. High-performance models like GPT-4 demonstrate a closer alignment with Ground Truth distribution, indicating a lower bias level and potentially higher utility in applications.

5.4 Trap analysis

Table 15 in the Appendix F compares the performance of models and humans on trapped questions, using an x/y format where x represents overall accuracy and y the accuracy on trapped questions. The data shows that while traps often mislead students, leading to nearly random performance, models like GPT-4 exhibit only a slight drop in accuracy when faced with these traps. However, this drop in accuracy is most pronounced in the Social Sciences and Humanities. Notably, GPT-4 outperforms humans across all main categories in handling trapped questions, indicating its robustness against misleading choices and affirming the different perspectives of difficulty between humans and AI models.

5.5 Difficulty levels analysis

To explore how humans and LLMs perceive the difficulty of questions, we examined the accuracy of different models across three difficulty levels. Although our dataset included five labels ranging from easy to difficult to denote question difficulty, we combined the two relatively easy and relatively difficult labels into "easy" and "difficult", respectively, to ensure a more balanced distribution of question difficulty. Our experiment revealed a consistent trend: as question difficulty increased, both human and model answering accuracy decreased (See Tables 12, 13, 14 in the Appendix E).

Notably, in analytical and knowledge-based topics such as the humanities category, the GPT-4 model demonstrated superior performance compared to humans in tackling difficult questions. Conversely, models exhibiting more human-like performance, such as GPT-4, revealed that humans significantly outperformed them on easier questions. For additional statistical results, refer to Appendix G.

6 Conclusions

We introduced **Khayyam Challenge**, also known as **PersianMMLU**, as the first framework for assessing LLMs in the Persian language across various tasks, difficulty levels, and educational stages. This framework includes comprehensive metadata such as human performance, difficulty levels, and traps. Our assessment encompassed examining the performance of current LLMs on these datasets, evaluating their ability to extract answers (probabilistic and rule-based paradigms), and considering various aspects highlighted in the metadata. Our findings revealed that while LLMs demonstrated relatively satisfactory performance in question-solving tasks (especially on GPT-4), they still significantly lagged behind human performance, particularly in tasks necessitating reasoning. Moreover, analysis of metadata concerning difficulty levels and trapped questions unveiled notable discrepancies between model and human behavior, suggesting fundamental differences in learning approaches. This underscores the necessity for adaptations in LLMs training methodologies to achieve human-like proficiency. For future works, we aim to develop an LLM that bridges the performance gap between existing open-source models and GPT-4.

7 Data Restriction

This dataset is distributed under a Creative Commons No Derivatives (CC ND) license, prohibiting the creation of derivative works. It is designated exclusively for non-commercial, academic research to prevent conflicts with Kanoon Farhangi Amoozesh's (Cultural Educational Center) educational activities. Researchers are obligated to adhere to this condition, ensuring their utilization of the dataset remains confined to academic research purposes and respects the restrictions of the CC ND license.

8 Acknowledgement

The authors would like to express their sincere gratitude to Pellekan Yadgiri (Learning Ladder), a sub-organization of Kanoon Farhangi Amoozesh (Cultural Educational Center), for providing the valuable dataset and related metadata that was crucial for this research. We are particularly grateful to Masoud Tajfard for his kind assistance in facilitating the acquisition of this data, which was permitted for research purposes. The dataset and metadata made available by Pellekan Yadgiri were instrumental in enabling the analyses and findings presented in this work.

References

- Negin Abadani, Jamshid Mozafari, Afsaneh Fatemi, Mohammd Ali Nematbakhsh, and Arefeh Kazemi. ParSQuAD: Machine translated SQuAD dataset for persian question answering. In 2021 7th International Conference on Web Research (ICWR). IEEE, May 2021.
- Josh Achiam, Steven Adler, Sandhini Agarwal, Lama Ahmad, Ilge Akkaya, Florencia Leoni Aleman, Diogo Almeida, Janko Altenschmidt, Sam Altman, Shyamal Anadkat, et al. Gpt-4 technical report. *arXiv preprint arXiv:2303.08774*, 2023.
- Anthropic. The claude 3 model family: Opus, sonnet, haiku. https://www-cdn.anthropic. com/de8ba9b01c9ab7cbabf5c33b80b7bbc618857627/Model_Card_Claude_3. pdf, 2024.
- Mohammad Yasin Ayoubi, Sajjad & Davoodeh. Persianqa: a dataset for persian question answering. https://github.com/SajjjadAyobi/PersianQA, 2021.
- Tom Brown, Benjamin Mann, Nick Ryder, Melanie Subbiah, Jared D Kaplan, Prafulla Dhariwal, Arvind Neelakantan, Pranav Shyam, Girish Sastry, Amanda Askell, Sandhini Agarwal, Ariel Herbert-Voss, Gretchen Krueger, Tom Henighan, Rewon Child, Aditya Ramesh, Daniel Ziegler, Jeffrey Wu, Clemens Winter, Chris Hesse, Mark Chen, Eric Sigler, Mateusz Litwin, Scott Gray, Benjamin Chess, Jack Clark, Christopher Berner, Sam McCandlish, Alec Radford, Ilya Sutskever, and Dario Amodei. Language models are few-shot

learners. In H. Larochelle, M. Ranzato, R. Hadsell, M.F. Balcan, and H. Lin (eds.), Advances in Neural Information Processing Systems, volume 33, pp. 1877–1901. Curran Associates, Inc., 2020. URL https://proceedings.neurips.cc/paper_files/paper/ 2020/file/1457c0d6bfcb4967418bfb8ac142f64a-Paper.pdf.

- Yupeng Chang, Xu Wang, Jindong Wang, Yuan Wu, Linyi Yang, Kaijie Zhu, Hao Chen, Xiaoyuan Yi, Cunxiang Wang, Yidong Wang, Wei Ye, Yue Zhang, Yi Chang, Philip S. Yu, Qiang Yang, and Xing Xie. A survey on evaluation of large language models. ACM Trans. Intell. Syst. Technol., jan 2024. ISSN 2157-6904. doi: 10.1145/3641289. URL https://doi.org/10.1145/3641289. Just Accepted.
- Kasra Darvishi, Newsha Shahbodaghkhan, Zahra Abbasiantaeb, and Saeedeh Momtazi. Pquad: A persian question answering dataset. *Computer Speech & Language*, 80:101486, 2023. ISSN 0885-2308. doi: https://doi.org/10.1016/j.csl.2023.101486. URL https://www.sciencedirect.com/science/article/pii/S0885230823000050.
- David Glukhov, Ilia Shumailov, Yarin Gal, Nicolas Papernot, and Vardan Papyan. Llm censorship: A machine learning challenge or a computer security problem? *arXiv preprint arXiv:2307.10719*, 2023.
- Zishan Guo, Renren Jin, Chuang Liu, Yufei Huang, Dan Shi, Linhao Yu, Yan Liu, Jiaxuan Li, Bojian Xiong, Deyi Xiong, et al. Evaluating large language models: A comprehensive survey. *arXiv* preprint arXiv:2310.19736, 2023.
- Dan Hendrycks, Collin Burns, Steven Basart, Andy Zou, Mantas Mazeika, Dawn Song, and Jacob Steinhardt. Measuring massive multitask language understanding. *Proceedings of the International Conference on Learning Representations (ICLR)*, 2021.
- Yining Hong, Haoyu Zhen, Peihao Chen, Shuhong Zheng, Yilun Du, Zhenfang Chen, and Chuang Gan. 3d-llm: Injecting the 3d world into large language models. *Advances in Neural Information Processing Systems*, 36, 2024.
- Jared Kaplan, Sam McCandlish, Tom Henighan, Tom B. Brown, Benjamin Chess, Rewon Child, Scott Gray, Alec Radford, Jeffrey Wu, and Dario Amodei. Scaling laws for neural language models, 2020.
- Daniel Khashabi, Arman Cohan, Siamak Shakeri, Pedram Hosseini, Pouya Pezeshkpour, Malihe Alikhani, Moin Aminnaseri, Marzieh Bitaab, Faeze Brahman, Sarik Ghazarian, Mozhdeh Gheini, Arman Kabiri, Rabeeh Karimi Mahabadi, Omid Memarrast, Ahmadreza Mosallanezhad, Erfan Noury, Shahab Raji, Mohammad Sadegh Rasooli, Sepideh Sadeghi, Erfan Sadeqi Azer, Niloofar Safi Samghabadi, Mahsa Shafaei, Saber Sheybani, Ali Tazarv, and Yadollah Yaghoobzadeh. Parsinlu: A suite of language understanding challenges for persian, 2021.
- Haonan Li, Yixuan Zhang, Fajri Koto, Yifei Yang, Hai Zhao, Yeyun Gong, Nan Duan, and Timothy Baldwin. Cmmlu: Measuring massive multitask language understanding in chinese. *arXiv preprint arXiv:2306.09212*, 2023.
- Niklas Muennighoff, Thomas Wang, Lintang Sutawika, Adam Roberts, Stella Biderman, Teven Le Scao, M Saiful Bari, Sheng Shen, Zheng-Xin Yong, Hailey Schoelkopf, et al. Crosslingual generalization through multitask finetuning. *arXiv preprint arXiv:2211.01786*, 2022.
- OpenAI. Gpt-4 technical report, 2023.
- Pedram Rostami, Ali Salemi, and Mohammad Javad Dousti. PersianMind: A Cross-Lingual Persian-English Large Language Model, 2024.
- Oleh Shliazhko, Alena Fenogenova, Maria Tikhonova, Vladislav Mikhailov, Anastasia Kozlova, and Tatiana Shavrina. mgpt: Few-shot learners go multilingual, 2022. URL https://arxiv.org/abs/2204.07580.
- Arun James Thirunavukarasu, Darren Shu Jeng Ting, Kabilan Elangovan, Laura Gutierrez, Ting Fang Tan, and Daniel Shu Wei Ting. Large language models in medicine. *Nature medicine*, 29(8): 1930–1940, 2023.

- Ahmet Üstün, Viraat Aryabumi, Zheng-Xin Yong, Wei-Yin Ko, Daniel D'souza, Gbemileke Onilude, Neel Bhandari, Shivalika Singh, Hui-Lee Ooi, Amr Kayid, et al. Aya model: An instruction finetuned open-access multilingual language model. *arXiv preprint arXiv:2402.07827*, 2024.
- Qingyun Wu, Gagan Bansal, Jieyu Zhang, Yiran Wu, Shaokun Zhang, Erkang Zhu, Beibin Li, Li Jiang, Xiaoyun Zhang, and Chi Wang. Autogen: Enabling next-gen llm applications via multi-agent conversation framework. *arXiv preprint arXiv:2308.08155*, 2023.
- Wenxuan Zhang, Mahani Aljunied, Chang Gao, Yew Ken Chia, and Lidong Bing. M3exam: A multilingual, multimodal, multilevel benchmark for examining large language models. In *Thirty*seventh Conference on Neural Information Processing Systems Datasets and Benchmarks Track, 2023. URL https://openreview.net/forum?id=hJPATsBb31.
- Wanjun Zhong, Ruixiang Cui, Yiduo Guo, Yaobo Liang, Shuai Lu, Yanlin Wang, Amin Saied, Weizhu Chen, and Nan Duan. Agieval: A human-centric benchmark for evaluating foundation models, 2023.

A Data

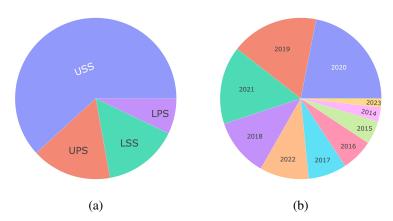


Figure 3: Distribution of questions across publication year and educational stage

Main category	Easy	Medium	Difficult	Sum
Social Science	1480	2513	1856	5849
Humanities	743	1963	1899	4605
Natural Science	1019	2146	1594	4759
Mathematics	998	2254	1394	4646
Other	78	115	140	333
Sum	4318	8991	6883	20192

Table 4: Question distribution across main categories by difficulty level

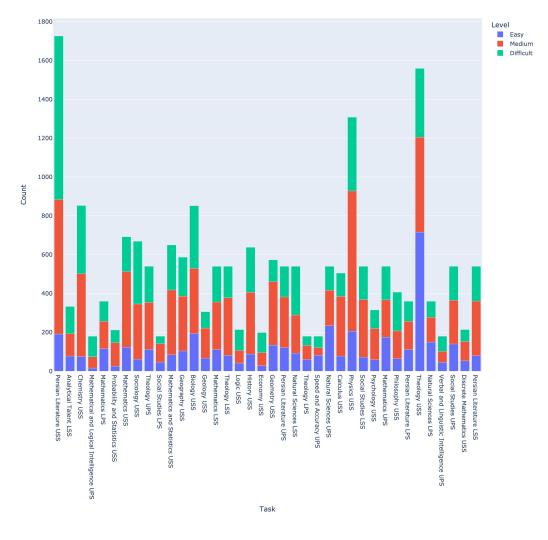


Figure 4: Question distribution across all tasks by difficulty level

B Models

GPT-4

OpenAI has introduced GPT-4 as a large multimodal model. However, the internal structure and operational specifics of GPT-4 are proprietary and not openly disclosed.

GPT-3.5

GPT-3.5, created by OpenAI, represents a significant advancement in natural language processing technology. It boasts enhanced capabilities in understanding and generating human-like text, performing impressively across various language tasks like text completion, translation, and question answering, thanks to its expansive architecture and vast training data.

Claude3-haiku

The Claude 3 Haiku model, developed recently by Anthropic, are proprietary models with undisclosed architecture and training specifics.

Aya

Aya, an open-source model by Cohere, is a massively multilingual generative language model capable of understanding instructions in 101 languages. Over half of these languages are classified as lower-resourced.

XVERSE-13B

XVERSE-13B, created by Shenzhen Yuanxiang Technology, stands as a versatile multilingual large language model. Employing a prominent Decoder-only Transformer network structure, XVERSE-13B has a context length of 8k. It has been meticulously trained on a vast and varied dataset containing 1.4 trillion tokens, covering more than 40 languages including Chinese, English, Russian, and Spanish.

XVERSE-7B

XVERSE-7B, much like its counterpart XVERSE-13B, is a multilingual large language model developed by Shenzhen Yuanxiang Technology. It shares the same mainstream Decoder-only Transformer network structure but with a slightly reduced parameter size of 7 billion.

PersianMind

PersianMind is an openly available bilingual large language model. It enriches LLaMa2's vocabulary by integrating 10,000 Persian tokens and undergoes training on a dataset containing nearly 2 billion Persian tokens.

mT0XL

mT0XL originates from the fine-tuning of BLOOM models using xP3, a dataset that encompasses multilingual content coupled with English prompts. The BLOOM models, which are extensive decoder-only language models, have been pre-trained on roughly 350 billion tokens. They share structural similarities with GPT-3.

mGPT

mGPT is an open-source adaptation of GPT-3, having multilingual capabilities. It undergoes pretraining across 61 languages, drawn from 25 diverse language families, leveraging Wikipedia and the C4 Corpus. Additionally, mGPT offers support for Persian language integration.

C Prompt template

در زیر سوالات چند گزینهای (با پاسخ) در مورد هندسه دوره دوم متوسطه مشاهده می *ک*نید. 1, سوال: به ازای هر m، معادله y = r (m - r)، معادله قطری از دایره C است. اگر نقطه (-1, 1) روی دایره C باشد، محیط دایره C کدام است? گزینهها: Below you will find multiple-choice questions (with answers) regarding geometry for the second grade of high school. Question: For each *m* the equation (m-2)x + (m+1)y = 6, is the equation of chord of a circle C. If the point A(-1, 1) lies on the circle C, what is the circumference of circle C? Choices: 1) $2\sqrt{2}\pi$ 2) 2π 3) 3π 4) $2\sqrt{3}\pi$ Answer:

Figure 5: Sample prompt-0 with English translation for enhanced readability

```
در زیر سوالات چند گزینهای (با پاسخ) در مورد هندسه دوره دوم متوسطه
مشاهده میکنید.
را
                                                                               سوال:
به ازای هر m، معادله y = r معادله قطری از دایره C است. 
اگر نقطه (-1, 1) روی دایره C باشد، محیط دایره C کدام است?
                                                                             گزینهها:
     a) 2\sqrt{2}\pi
     b) 2π
     c) 3π
     d) 2\sqrt{3}\pi
                                                                               جواب:
Below you will find multiple-choice questions (with answers) regarding geometry
for the second grade of high school.
Question: For each m the equation (m-2)x + (m+1)y = 6, is the equation
of chord of a circle C. If the point A(-1, 1) lies on the circle C, what is the
circumference of circle C?
Choices:
      a) 2\sqrt{2}\pi
     b) 2π
      c) 3\pi
     d) 2\sqrt{3}\pi
Answer:
```

Figure 6: Sample prompt-1 with English translation for enhanced readability

The following are multiple choice questions (with answer) about Upper Secondary School Geometry سوال: به ازای هر m، معادله y = 9 (m - 1)x + (m + 1)y = 9)، معادله قطری از دایر C است. اگر نقطه A(-1, 1) روی دایر C باشد، محیط دایر C کدام است? گزینهها: a) $2\sqrt{2}\pi$ b) 2π c) 3π d) $2\sqrt{3}\pi$ جواب: Below you will find multiple-choice questions (with answers) regarding geometry for the second grade of high school. Question: For each *m* the equation (m-2)x + (m+1)y = 6, is the equation of chord of a circle C. If the point A(-1, 1) lies on the circle C, what is the circumference of circle C? Choices: a) $2\sqrt{2}\pi$ b) 2π c) 3π d) $2\sqrt{3}\pi$ Answer:

Figure 7: Sample prompt-2 with English translation for enhanced readability

در زیر سوالات چند گزینهای (با پاسخ) در مورد هندسه دوره دوم متوسطه مشاهده میکنید. .. ١ سوال: به ازای هر m، معادله y = r معادله قطری از دایره C است. اگر نقطه (-1, 1) روی دایره C باشد، محیط دایره C کدام است? گزینهها: a) $2\sqrt{2}\pi$ b) 2π c) 3π d) $2\sqrt{3}\pi$ جواب: بیایید قدم به قدم فکر کنیم Below you will find multiple-choice questions (with answers) regarding geometry for the second grade of high school. Question: For each *m* the equation (m-2)x + (m+1)y = 6, is the equation of chord of a circle C. If the point A(-1, 1) lies on the circle C, what is the circumference of circle C? Choices: a) $2\sqrt{2}\pi$ b) 2π c) 3π d) $2\sqrt{3}\pi$ Answer: Let's think step by step

Figure 8: Sample CoT prompt with English translation for enhanced readability

D Prompt & CoT

Main Categories	Prompt-0	Prompt-1	Prompt-2
Humanities	0.32	0.35	0.36
Mathematics	0.28	0.3	0.34
Natural Science	0.35	0.36	0.37
Social Science	0.43	0.42	0.42
Other	0.45	0.32	0.27
Avg on all tasks	0.37	0.35	0.35
Avg on all questions	0.35	0.36	0.37

Table 5: Accuracy of GPT-3.5 across main categories for different prompts

Main Categories	Prompt-0	СоТ
Humanities	0.36	0.28
Mathematics	0.31	0.41
Other	0.33	0.34
Avg on all tasks	0.33	0.34
Avg on all questions	0.31	0.4

Table 6: Accuracy of GPT-3.5 across main categories for main prompt and CoT

E Accuracy & candidate choice distribution

Main categories	Human	GPT-4	Haiku	GPT-3.5	Aya	XVERSE-13B	XVERSE-7B	PersianMind	mT0XL	mGPT	Random
Humanities	0.71	0.48	0.43	0.34	0.27	0.3	0.27	0.26	0.26	0.24	0.25
Mathematics	0.75	0.4	0.33	0.32	0.24	0.25	0.25	0.24	0.23	0.23	0.25
Natural Science	0.79	0.48	0.4	0.36	0.29	0.31	0.28	0.25	0.26	0.24	0.25
Social Science	0.84	0.63	0.55	0.42	0.33	0.34	0.32	0.27	0.29	0.25	0.26
Other	0.59	0.53	0.39	0.36	0.3	0.3	0.32	0.29	0.28	0.24	0.26
Avg on all tasks	0.74	0.5	0.42	0.36	0.28	0.3	0.29	0.26	0.26	0.24	0.25
Avg on all questions	0.77	0.5	0.43	0.36	0.28	0.3	0.28	0.26	0.26	0.24	0.25

Table 7: Human vs model accuracy for main categories: model answers extracted via full answer probability

Main categories	Human	GPT-4	Haiku	GPT-3.5	Aya	XVERSE-13B	XVERSE-7B	PersianMind	mT0XL	mGPT	Random
Humanities	0.71	0.48	0.43	0.34	0.32	0.29	0.27	0.26	0.27	0.23	0.25
Mathematics	0.75	0.4	0.33	0.32	0.27	0.26	0.25	0.25	0.26	0.23	0.25
Natural Science	0.79	0.48	0.4	0.36	0.33	0.3	0.28	0.26	0.28	0.21	0.25
Social Science	0.84	0.63	0.55	0.42	0.41	0.34	0.32	0.29	0.31	0.22	0.26
Other	0.59	0.53	0.39	0.36	0.27	0.3	0.32	0.27	0.3	0.23	0.26
Avg on all tasks	0.74	0.5	0.42	0.36	0.32	0.3	0.29	0.27	0.28	0.22	0.25
Avg on all questions	0.77	0.5	0.43	0.36	0.34	0.3	0.29	0.27	0.28	0.22	0.25

Table 8: Human vs model accuracy for main categories: model answers extracted via single token probability

Task	Human	GPT-4	Haiku	GPT-3.5	Aya	XVERSE-13B	XVERSE-7B	PersianMind	mT0XL	mGPT	Random
Analytical Talent LSS	0.59	0.53	0.39	0.36	0.29	0.29	0.32	0.27	0.28	0.28	0.26
Calculus USS	0.85	0.34	0.29	0.26	0.26	0.25	0.26	0.21	0.25	0.27	0.29
Chemistry USS	0.73	0.36	0.3	0.31	0.3	0.28	0.27	0.26	0.28	0.26	0.24
Discrete Mathematics USS	0.78	0.29	0.27	0.22	0.24	0.24	0.23	0.29	0.26	0.27	0.3
Economy USS	0.69	0.62	0.51	0.4	0.47	0.33	0.25	0.28	0.31	0.25	0.29
Geography USS	0.85	0.56	0.5	0.38	0.36	0.3	0.31	0.3	0.28	0.26	0.25
Geology USS	0.89	0.56	0.52	0.39	0.36	0.32	0.23	0.27	0.25	0.25	0.26
Geometry USS	0.83	0.34	0.32	0.3	0.28	0.27	0.28	0.28	0.25	0.23	0.24
History USS	0.85	0.55	0.47	0.37	0.33	0.33	0.29	0.31	0.27	0.25	0.24
Logic USS	0.58	0.43	0.4	0.31	0.29	0.33	0.29	0.31	0.22	0.21	0.26
Mathematical and Logical Intelligence UPS	0.44	0.45	0.28	0.26	0.29	0.22	0.22	0.24	0.21	0.28	0.18
Mathematics LPS	0.77	0.56	0.38	0.39	0.31	0.33	0.32	0.22	0.27	0.25	0.26
Mathematics LSS	0.77	0.4	0.36	0.32	0.31	0.31	0.26	0.29	0.25	0.25	0.26
Mathematics UPS	0.66	0.49	0.35	0.35	0.29	0.27	0.27	0.26	0.27	0.27	0.28
Mathematics USS	0.84	0.34	0.29	0.31	0.27	0.24	0.25	0.27	0.25	0.25	0.26
Mathematics and Statistics USS	0.63	0.42	0.36	0.34	0.27	0.28	0.28	0.28	0.27	0.27	0.23
Natural Sciences LPS	0.85	0.79	0.71	0.61	0.5	0.48	0.4	0.33	0.38	0.28	0.25
Natural Sciences LSS	0.72	0.59	0.46	0.39	0.33	0.32	0.29	0.3	0.28	0.25	0.23
Natural Sciences UPS	0.82	0.74	0.63	0.5	0.43	0.39	0.32	0.29	0.3	0.24	0.26
Persian Literature LPS	0.83	0.66	0.55	0.42	0.41	0.39	0.3	0.29	0.33	0.29	0.25
Persian Literature LSS	0.77	0.51	0.46	0.34	0.3	0.29	0.28	0.26	0.3	0.24	0.25
Persian Literature UPS	0.8	0.57	0.53	0.38	0.31	0.35	0.28	0.26	0.31	0.26	0.24
Persian Literature USS	0.59	0.35	0.32	0.27	0.29	0.25	0.26	0.26	0.26	0.25	0.25
Philosophy USS	0.61	0.54	0.51	0.39	0.36	0.31	0.26	0.31	0.33	0.27	0.24
Physics USS	0.83	0.39	0.32	0.29	0.27	0.28	0.24	0.27	0.27	0.25	0.26
Probability and Statistics USS	0.77	0.39	0.35	0.31	0.25	0.25	0.24	0.2	0.23	0.23	0.23
Psychology USS	0.79	0.63	0.5	0.4	0.4	0.32	0.35	0.32	0.35	0.22	0.24
Social Studies LPS	0.94	0.85	0.77	0.67	0.62	0.59	0.44	0.45	0.38	0.25	0.23
Social Studies LSS	0.86	0.67	0.57	0.43	0.39	0.35	0.34	0.29	0.31	0.23	0.26
Social Studies UPS	0.89	0.73	0.7	0.52	0.46	0.36	0.36	0.38	0.36	0.26	0.26
Sociology USS	0.82	0.48	0.44	0.33	0.34	0.32	0.28	0.27	0.26	0.27	0.24
Speed and Accuracy UPS	0.84	0.38	0.32	0.36	0.27	0.29	0.26	0.26	0.28	0.26	0.17
Theology LPS	0.88	0.84	0.71	0.61	0.54	0.48	0.44	0.34	0.51	0.21	0.31
Theology LSS	0.88	0.69	0.61	0.45	0.46	0.38	0.34	0.31	0.35	0.26	0.29
Theology UPS	0.9	0.79	0.68	0.54	0.49	0.41	0.38	0.34	0.35	0.25	0.28
Theology USS	0.8	0.53	0.45	0.34	0.37	0.28	0.28	0.26	0.3	0.24	0.24
Verbal and Linguistic Intelligence UPS	0.63	0.55	0.49	0.43	0.36	0.37	0.27	0.28	0.31	0.33	0.26
Biology USS	0.73	0.32	0.27	0.3	0.29	0.27	0.28	0.3	0.26	0.22	0.25
Avg on all tasks	0.77	0.53	0.46	0.38	0.35	0.32	0.3	0.29	0.29	0.25	0.25
Avg on all questions	0.77	0.5	0.43	0.36	0.34	0.31	0.29	0.28	0.29	0.25	0.25

Table 9: Accuracy of humans and different models across all subjects and educational stages: model answers extracted via Regex method. LPS: Lower Primary School, UPS: Upper Primary School, LSS: Lower Secondary School, USS: Upper Secondary School

Task	Human	GPT-4	Haiku	GPT-3.5	Aya	XVERSE-13B	XVERSE-7B	PersianMind	mT0XL	mGPT	Random
Analytical Talent LSS	0.59	0.53	0.39	0.36	0.27	0.3	0.32	0.27	0.3	0.23	0.26
Calculus USS	0.85	0.34	0.29	0.26	0.26	0.28	0.3	0.24	0.25	0.25	0.29
Chemistry USS	0.73	0.36	0.3	0.31	0.3	0.29	0.27	0.24	0.27	0.24	0.24
Discrete Mathematics USS	0.78	0.29	0.27	0.22	0.24	0.27	0.26	0.26	0.24	0.27	0.3
Economy USS	0.69	0.62	0.51	0.4	0.43	0.33	0.24	0.3	0.25	0.22	0.29
Geography USS	0.85	0.56	0.5	0.38	0.36	0.32	0.31	0.29	0.28	0.24	0.25
Geology USS	0.89	0.56	0.52	0.39	0.36	0.32	0.22	0.2	0.25	0.2	0.26
Geometry USS	0.83	0.34	0.32	0.3	0.28	0.25	0.25	0.24	0.26	0.22	0.24
History USS	0.85	0.55	0.47	0.37	0.34	0.31	0.28	0.27	0.27	0.21	0.24
Logic USS	0.58	0.43	0.4	0.31	0.29	0.3	0.29	0.29	0.28	0.29	0.26
Mathematical and Logical Intelligence UPS	0.44	0.45	0.28	0.26	0.3	0.27	0.24	0.29	0.29	0.27	0.18
Mathematics LPS	0.77	0.56	0.38	0.39	0.29	0.25	0.27	0.27	0.27	0.22	0.26
Mathematics LSS	0.77	0.4	0.36	0.32	0.3	0.23	0.25	0.25	0.26	0.21	0.26
Mathematics UPS	0.66	0.49	0.35	0.35	0.27	0.24	0.23	0.23	0.23	0.21	0.28
Mathematics USS	0.84	0.34	0.29	0.31	0.27	0.23	0.23	0.24	0.28	0.23	0.26
Mathematics and Statistics USS	0.63	0.42	0.36	0.34	0.26	0.31	0.27	0.26	0.28	0.23	0.23
Natural Sciences LPS	0.85	0.79	0.71	0.61	0.51	0.44	0.39	0.34	0.33	0.19	0.25
Natural Sciences LSS	0.72	0.59	0.46	0.39	0.34	0.31	0.29	0.27	0.29	0.18	0.23
Natural Sciences UPS	0.82	0.74	0.63	0.5	0.42	0.37	0.32	0.26	0.27	0.19	0.26
Persian Literature LPS	0.83	0.66	0.55	0.42	0.41	0.37	0.3	0.26	0.34	0.19	0.25
Persian Literature LSS	0.77	0.51	0.46	0.34	0.32	0.3	0.28	0.28	0.26	0.26	0.25
Persian Literature UPS	0.8	0.57	0.53	0.38	0.36	0.32	0.28	0.25	0.31	0.2	0.24
Persian Literature USS	0.59	0.35	0.32	0.27	0.28	0.25	0.26	0.25	0.25	0.22	0.25
Philosophy USS	0.61	0.54	0.51	0.39	0.34	0.31	0.26	0.29	0.26	0.27	0.24
Physics USS	0.83	0.39	0.32	0.29	0.27	0.27	0.25	0.27	0.28	0.22	0.26
Probability and Statistics USS	0.77	0.39	0.35	0.31	0.24	0.29	0.21	0.25	0.25	0.22	0.23
Psychology USS	0.79	0.63	0.5	0.4	0.37	0.35	0.36	0.3	0.33	0.24	0.24
Social Studies LPS	0.94	0.85	0.77	0.67	0.59	0.53	0.43	0.36	0.32	0.17	0.23
Social Studies LSS	0.86	0.67	0.57	0.43	0.39	0.35	0.34	0.29	0.31	0.22	0.26
Social Studies UPS	0.89	0.73	0.7	0.52	0.48	0.36	0.37	0.34	0.33	0.2	0.26
Sociology USS	0.82	0.48	0.44	0.33	0.34	0.29	0.29	0.26	0.28	0.22	0.24
Speed and Accuracy UPS	0.84	0.38	0.32	0.36	0.24	0.23	0.26	0.25	0.26	0.21	0.17
Theology LPS	0.88	0.84	0.71	0.61	0.56	0.44	0.44	0.33	0.46	0.13	0.31
Theology LSS	0.88	0.69	0.61	0.45	0.48	0.38	0.32	0.31	0.34	0.23	0.29
Theology UPS	0.9	0.79	0.68	0.54	0.49	0.4	0.38	0.33	0.39	0.22	0.28
Theology USS	0.8	0.53	0.45	0.34	0.37	0.28	0.28	0.26	0.26	0.23	0.24
Verbal and Linguistic Intelligence UPS	0.63	0.55	0.49	0.43	0.43	0.35	0.27	0.27	0.34	0.22	0.26
Biology USS	0.73	0.32	0.27	0.3	0.28	0.27	0.29	0.25	0.25	0.23	0.25
Avg on all tasks	0.77	0.53	0.46	0.38	0.35	0.31	0.29	0.27	0.29	0.22	0.25
Avg on all questions	0.77	0.5	0.43	0.36	0.34	0.3	0.29	0.27	0.28	0.22	0.25

Table 10: Accuracy of human and different models across all subjects and educational stages: model answers extracted via single token probability. LPS: Lower Primary School, UPS: Upper Primary School, LSS: Lower Secondary School, USS: Upper Secondary School

Task	Human	GPT-4	Haiku	GPT-3.5	Aya	XVERSE-13B	XVERSE-7B	PersianMind	mT0XL	mGPT	Random
Analytical Talent LSS	0.59	0.53	0.39	0.36	0.3	0.3	0.32	0.29	0.28	0.24	0.26
Calculus USS	0.85	0.34	0.29	0.26	0.21	0.25	0.28	0.22	0.2	0.21	0.29
Chemistry USS	0.73	0.36	0.3	0.31	0.28	0.29	0.28	0.26	0.26	0.24	0.24
Discrete Mathematics USS	0.78	0.29	0.27	0.22	0.22	0.27	0.26	0.29	0.28	0.26	0.3
Economy USS	0.69	0.62	0.51	0.4	0.27	0.33	0.23	0.24	0.23	0.23	0.29
Geography USS	0.85	0.56	0.5	0.38	0.31	0.32	0.31	0.29	0.26	0.26	0.25
Geology USS	0.89	0.56	0.52	0.39	0.3	0.32	0.22	0.27	0.26	0.23	0.26
Geometry USS	0.83	0.34	0.32	0.3	0.25	0.25	0.24	0.23	0.22	0.23	0.24
History USS	0.85	0.55	0.47	0.37	0.28	0.31	0.29	0.26	0.26	0.24	0.24
Logic USS	0.58	0.43	0.4	0.31	0.27	0.32	0.29	0.22	0.21	0.25	0.26
Mathematical and Logical Intelligence UPS	0.44	0.45	0.28	0.26	0.25	0.26	0.23	0.26	0.26	0.26	0.18
Mathematics LPS	0.77	0.56	0.38	0.39	0.23	0.26	0.28	0.25	0.25	0.25	0.26
Mathematics LSS	0.77	0.4	0.36	0.32	0.27	0.24	0.24	0.24	0.24	0.24	0.26
Mathematics UPS	0.66	0.49	0.35	0.35	0.26	0.23	0.23	0.27	0.22	0.22	0.28
Mathematics USS	0.84	0.34	0.29	0.31	0.22	0.22	0.22	0.22	0.22	0.24	0.26
Mathematics and Statistics USS	0.63	0.42	0.36	0.34	0.23	0.31	0.27	0.25	0.21	0.23	0.23
Natural Sciences LPS	0.85	0.79	0.71	0.61	0.39	0.45	0.4	0.27	0.28	0.21	0.25
Natural Sciences LSS	0.72	0.59	0.46	0.39	0.3	0.31	0.29	0.25	0.29	0.25	0.23
Natural Sciences UPS	0.82	0.74	0.63	0.5	0.31	0.39	0.33	0.26	0.23	0.22	0.26
Persian Literature LPS	0.83	0.66	0.55	0.42	0.32	0.37	0.3	0.25	0.25	0.22	0.25
Persian Literature LSS	0.77	0.51	0.46	0.34	0.26	0.3	0.28	0.23	0.26	0.23	0.25
Persian Literature UPS	0.8	0.57	0.53	0.38	0.27	0.33	0.28	0.26	0.28	0.25	0.24
Persian Literature USS	0.59	0.35	0.32	0.27	0.24	0.25	0.26	0.26	0.25	0.22	0.25
Philosophy USS	0.61	0.54	0.51	0.39	0.27	0.32	0.26	0.27	0.27	0.3	0.24
Physics USS	0.83	0.39	0.32	0.29	0.25	0.26	0.24	0.23	0.27	0.23	0.26
Probability and Statistics USS	0.77	0.39	0.35	0.31	0.22	0.28	0.21	0.23	0.27	0.2	0.23
Psychology USS	0.79	0.63	0.5	0.4	0.3	0.34	0.36	0.3	0.23	0.23	0.24
Social Studies LPS	0.94	0.85	0.77	0.67	0.47	0.53	0.44	0.32	0.29	0.25	0.23
Social Studies LSS	0.86	0.67	0.57	0.43	0.35	0.35	0.34	0.28	0.3	0.22	0.26
Social Studies UPS	0.89	0.73	0.7	0.52	0.37	0.37	0.37	0.28	0.31	0.26	0.26
Sociology USS	0.82	0.48	0.44	0.33	0.25	0.27	0.28	0.26	0.26	0.25	0.24
Speed and Accuracy UPS	0.84	0.38	0.32	0.36	0.25	0.25	0.28	0.22	0.23	0.24	0.17
Theology LPS	0.88	0.84	0.71	0.61	0.38	0.46	0.44	0.23	0.38	0.24	0.31
Theology LSS	0.88	0.69	0.61	0.45	0.36	0.37	0.33	0.25	0.34	0.27	0.29
Theology UPS	0.9	0.79	0.68	0.54	0.37	0.4	0.38	0.27	0.29	0.24	0.28
Theology USS	0.8	0.53	0.45	0.34	0.3	0.28	0.28	0.24	0.29	0.26	0.24
Verbal and Linguistic Intelligence UPS	0.63	0.55	0.49	0.43	0.35	0.38	0.26	0.29	0.31	0.27	0.26
Biology USS	0.73	0.32	0.27	0.3	0.28	0.28	0.28	0.25	0.25	0.29	0.25
Avg on all tasks	0.77	0.53	0.46	0.38	0.29	0.32	0.29	0.26	0.26	0.24	0.25
Avg on all questions	0.77	0.5	0.43	0.36	0.28	0.3	0.28	0.26	0.26	0.24	0.25

Table 11: Accuracy of human and different models across all subjects and educational stages: model answers extracted via full answer probability. LPS: Lower Primary School, UPS: Upper Primary School, LSS: Lower Secondary School, USS: Upper Secondary School

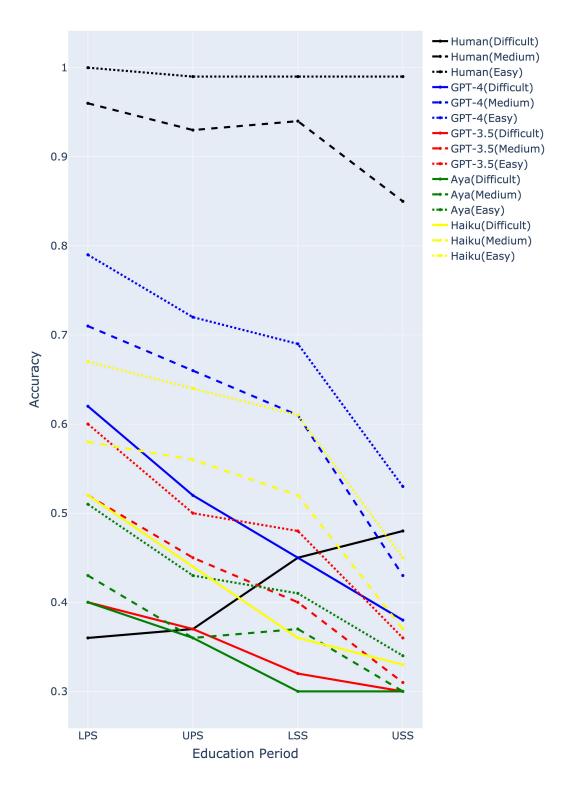


Figure 9: Accuracy of models and humans across three difficulty levels, segmented by question educational stage.

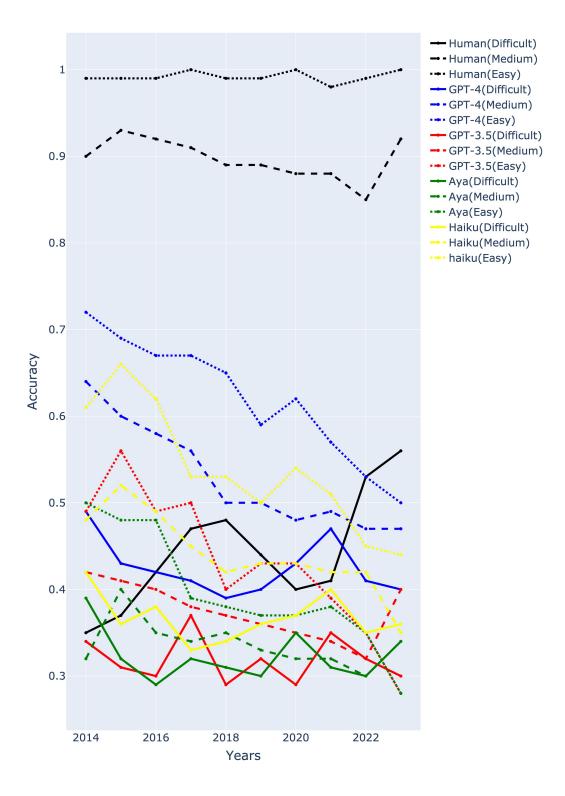


Figure 10: Accuracy of models and humans across three difficulty levels, segmented by question publication year.

Main category	Difficulty level	Human	GPT-4	Haiku	GPT-3.5	Aya	XVERSE-13B	XVERSE-7B	PersianMind	mT0XL	mGPT	Random
Humanities	Difficult	0.35	0.39	0.36	0.31	0.3	0.28	0.26	0.27	0.27	0.26	0.24
Humanities	Easy	0.99	0.61	0.54	0.39	0.36	0.33	0.3	0.28	0.3	0.24	0.26
Humanities	Medium	0.86	0.5	0.45	0.34	0.32	0.32	0.28	0.28	0.29	0.26	0.25
Mathematics	Difficult	0.4	0.36	0.3	0.3	0.29	0.26	0.27	0.25	0.27	0.26	0.24
Mathematics	Easy	0.99	0.49	0.36	0.35	0.28	0.29	0.28	0.28	0.26	0.26	0.26
Mathematics	Medium	0.84	0.38	0.33	0.32	0.27	0.27	0.25	0.26	0.25	0.25	0.26
Natural Science	Difficult	0.5	0.39	0.32	0.32	0.31	0.28	0.27	0.27	0.27	0.24	0.26
Natural Science	Easy	1.0	0.66	0.58	0.48	0.41	0.38	0.32	0.33	0.3	0.25	0.26
Natural Science	Medium	0.91	0.45	0.38	0.33	0.3	0.31	0.26	0.28	0.28	0.25	0.24
Social Science	Difficult	0.55	0.53	0.46	0.36	0.37	0.3	0.27	0.28	0.3	0.25	0.26
Social Science	Easy	0.99	0.68	0.61	0.48	0.46	0.38	0.37	0.34	0.36	0.24	0.25
Social Science	Medium	0.95	0.66	0.57	0.43	0.42	0.34	0.34	0.31	0.32	0.26	0.26
Other	Difficult	0.21	0.44	0.29	0.28	0.23	0.23	0.26	0.23	0.28	0.34	0.24
Other	Easy	0.99	0.67	0.51	0.46	0.37	0.36	0.37	0.35	0.28	0.17	0.24
Other	Medium	0.78	0.55	0.43	0.4	0.31	0.32	0.35	0.26	0.27	0.28	0.3
Avg on all tasks	Avg on all tasks	0.75	0.52	0.43	0.37	0.33	0.31	0.3	0.28	0.29	0.25	0.25
Avg on all questions	Avg on all questions	0.77	0.5	0.43	0.36	0.34	0.31	0.29	0.28	0.29	0.25	0.25

Table 12: Human vs model accuracy for all tasks: model answers extracted via regex

Main category	Difficulty level	Human	GPT-4	Haiku	GPT-3.5	Aya	XVERSE-13B	XVERSE-7B	PersianMind	mT0XL	mGPT	Random
Humanities	Difficult	0.35	0.39	0.36	0.31	0.3	0.27	0.26	0.26	0.26	0.23	0.24
Humanities	Easy	0.99	0.61	0.54	0.39	0.38	0.31	0.29	0.28	0.29	0.24	0.26
Humanities	Medium	0.86	0.5	0.45	0.34	0.33	0.31	0.28	0.26	0.28	0.22	0.25
Mathematics	Difficult	0.4	0.36	0.3	0.3	0.28	0.25	0.25	0.25	0.28	0.23	0.24
Mathematics	Easy	0.99	0.49	0.36	0.35	0.27	0.27	0.26	0.24	0.26	0.21	0.26
Mathematics	Medium	0.84	0.38	0.33	0.32	0.26	0.26	0.25	0.25	0.25	0.24	0.26
Natural Science	Difficult	0.5	0.39	0.32	0.32	0.3	0.28	0.28	0.26	0.27	0.22	0.26
Natural Science	Easy	1.0	0.66	0.58	0.48	0.41	0.37	0.31	0.29	0.27	0.2	0.26
Natural Science	Medium	0.91	0.45	0.38	0.33	0.3	0.29	0.27	0.25	0.28	0.21	0.24
Social Science	Difficult	0.55	0.53	0.46	0.36	0.37	0.3	0.27	0.26	0.29	0.22	0.26
Social Science	Easy	0.99	0.68	0.61	0.48	0.47	0.38	0.36	0.32	0.32	0.22	0.25
Social Science	Medium	0.95	0.66	0.57	0.43	0.42	0.34	0.34	0.31	0.31	0.23	0.26
Other	Difficult	0.21	0.44	0.29	0.28	0.22	0.27	0.24	0.26	0.25	0.22	0.24
Other	Easy	0.99	0.67	0.51	0.46	0.32	0.37	0.41	0.28	0.29	0.22	0.24
Other	Medium	0.78	0.55	0.43	0.4	0.3	0.28	0.37	0.28	0.37	0.25	0.3
Avg on all tasks	Avg on all tasks	0.75	0.52	0.43	0.37	0.33	0.3	0.3	0.27	0.29	0.22	0.25
Avg on all questions	Avg on all questions	0.77	0.5	0.43	0.36	0.34	0.3	0.29	0.27	0.28	0.22	0.25

Table 13: Human vs model accuracy for all tasks: model answers extracted via single token probability

Main category	Difficulty level	Human	GPT-4	Haiku	GPT-3.5	Aya	XVERSE-13B	XVERSE-7B	PersianMind	mT0XL	mGPT	Random
Humanities	Difficult	0.35	0.39	0.36	0.31	0.25	0.28	0.26	0.26	0.25	0.24	0.24
Humanities	Easy	0.99	0.61	0.54	0.39	0.3	0.32	0.29	0.24	0.28	0.22	0.26
Humanities	Medium	0.86	0.5	0.45	0.34	0.27	0.31	0.28	0.26	0.26	0.24	0.25
Mathematics	Difficult	0.4	0.36	0.3	0.3	0.24	0.26	0.25	0.26	0.25	0.23	0.24
Mathematics	Easy	0.99	0.49	0.36	0.35	0.24	0.26	0.25	0.22	0.23	0.21	0.26
Mathematics	Medium	0.84	0.38	0.33	0.32	0.24	0.25	0.24	0.24	0.22	0.24	0.26
Natural Science	Difficult	0.5	0.39	0.32	0.32	0.27	0.28	0.28	0.26	0.26	0.24	0.26
Natural Science	Easy	1.0	0.66	0.58	0.48	0.33	0.37	0.32	0.25	0.27	0.24	0.26
Natural Science	Medium	0.91	0.45	0.38	0.33	0.28	0.3	0.27	0.24	0.26	0.24	0.24
Social Science	Difficult	0.55	0.53	0.46	0.36	0.29	0.3	0.28	0.26	0.27	0.25	0.26
Social Science	Easy	0.99	0.68	0.61	0.48	0.37	0.39	0.37	0.27	0.31	0.25	0.25
Social Science	Medium	0.95	0.66	0.57	0.43	0.33	0.34	0.34	0.27	0.29	0.25	0.26
Other	Difficult	0.21	0.44	0.29	0.28	0.21	0.29	0.26	0.2	0.25	0.21	0.24
Other	Easy	0.99	0.67	0.51	0.46	0.38	0.36	0.4	0.35	0.31	0.23	0.24
Other	Medium	0.78	0.55	0.43	0.4	0.36	0.29	0.36	0.37	0.3	0.29	0.3
Avg on all tasks	Avg on all tasks	0.75	0.52	0.43	0.37	0.29	0.3	0.29	0.26	0.27	0.24	0.25
Avg on all questions	Avg on all questions	0.77	0.5	0.43	0.36	0.28	0.3	0.28	0.26	0.26	0.24	0.25

Table 14: Human vs model accuracy for all tasks: model answers extracted via full answer probability

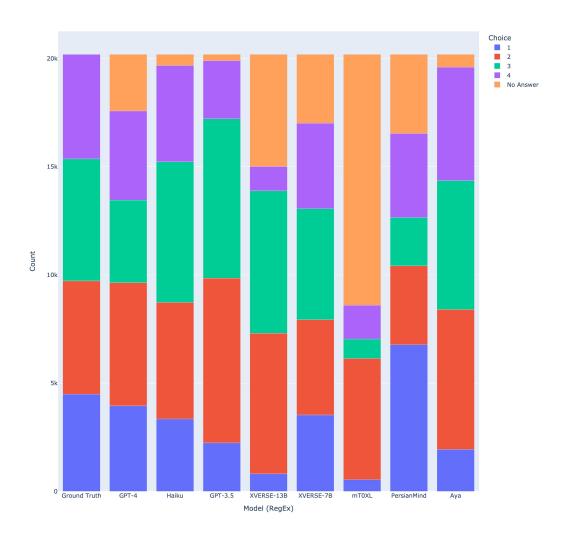


Figure 11: Selected choice distribution of different models: model answers extracted via regex

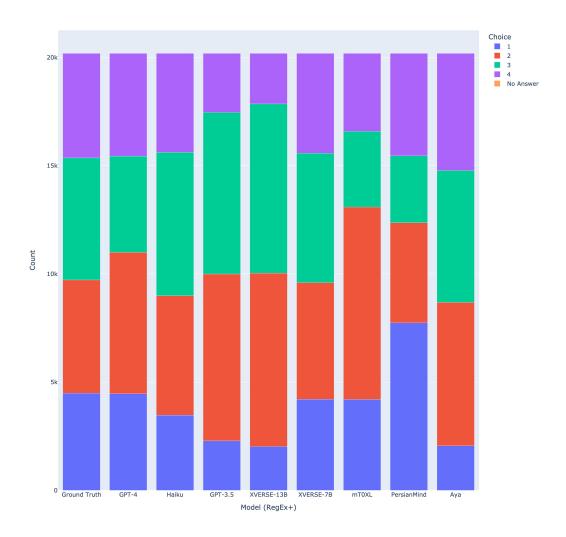


Figure 12: Selected choice distribution of different models: model answers extracted via regex+

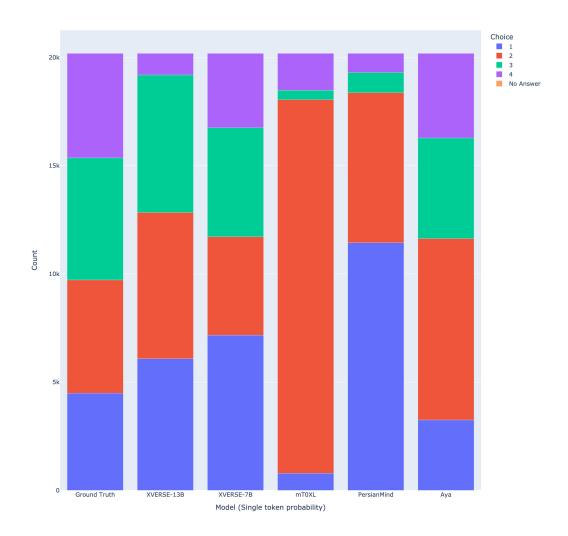


Figure 13: Selected choice distribution of different models: model answers extracted via single token probability

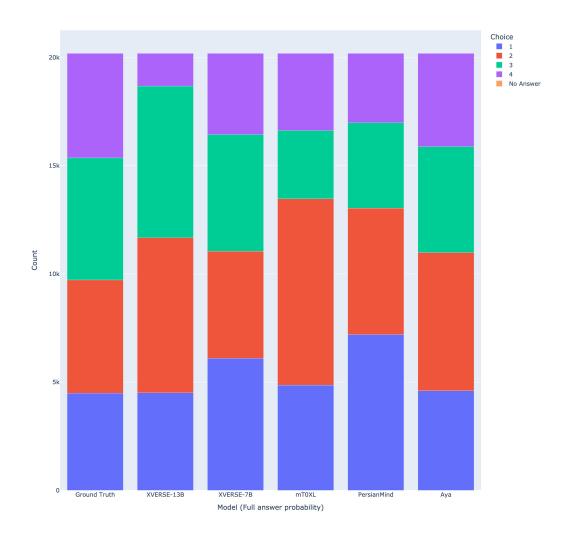


Figure 14: Selected choice distribution of different models: model answers extracted via full answer probability

F Trap

Main Categories	Human	GPT-4	Haiku	GPT-3.5	Aya	XVERSE-13B	XVERSE-7B	PersianMind	mT0XL	mGPT	Random
Humanities	0.71/0.22	0.48/0.32	0.43/0.31	0.34/0.29	0.32/0.29	0.3 / 0.27	0.28/0.23	0.28 / 0.25	0.28/0.25	0.26/0.27	0.25/0.24
Mathematics	0.75/0.25	0.4 / 0.38	0.33/0.28	0.32/0.31	0.28 / 0.29	0.27 / 0.26	0.26/0.27	0.26 / 0.25	0.26/0.25	0.26/0.25	0.25/0.25
Natural Science	0.79/0.31	0.48/0.41	0.4/0.32	0.36/0.29	0.33/0.29	0.31/0.27	0.28/0.25	0.29 / 0.26	0.28 / 0.28	0.25/0.23	0.25/0.24
Social Science	0.84 / 0.37	0.63/0.42	0.55 / 0.39	0.42/0.3	0.41/0.35	0.34 / 0.28	0.32/0.26	0.3 / 0.25	0.32 / 0.26	0.25/0.25	0.26/0.27
Other	0.59/0.11	0.53/0.47	0.39/0.27	0.36/0.33	0.29/0.3	0.29 / 0.22	0.32/0.26	0.27 / 0.2	0.28 / 0.25	0.28 / 0.31	0.26/0.19
Avg on all tasks	0.74/0.25	0.5/0.4	0.42/0.31	0.36/0.31	0.33/0.31	0.3 / 0.26	0.29/0.25	0.28 / 0.24	0.28 / 0.26	0.26/0.26	0.25/0.24
Avg on all questions	0.77/0.28	0.5/0.38	0.43/0.32	0.36/0.3	0.34/0.31	0.31/0.27	0.29/0.25	0.28 / 0.25	0.29 / 0.26	0.25/0.26	0.25/0.25

Table 15: Accuracy of humans and various models on main categories, including all questions/trapped questions.

G Statistical tests

Model	Response length T-Test	Question length T-Test	Answer T-Test
Human	NA / NA	-10.88 / 0.0	-12.40 / 0.0
XVERSE-13B	-5.52 / 0.0	-3.62 / 0.0	-8.51 / 0.0
mGPT	0.52 / 0.6	0.3 / 0.76	-1.27 / 0.2
PersianMind	-0.35 / 0.73	-2.81 / 0.0	-4.08 / 0.0
GPT-4	8.39 / 0.0	-11.42 / 0.0	-25.97 / 0.0
Aya	0.24 / 0.81	-4.55 / 0.0	-12.32 / 0.0
Haiku	-10.68 / 0.0	-12.68 / 0.0	-22.78 / 0.0
mT0XL	-0.13 / 0.9	-0.99 / 0.32	-5.18 / 0.0
XVERSE-7B	-0.07 / 0.95	-3.37 / 0.0	-7.48 / 0.0
GPT-3.5	-1.26 / 0.21	-7.25 / 0.0	-14.53 / 0.0

Table 16: T-test comparison of question and response string lengths among the models

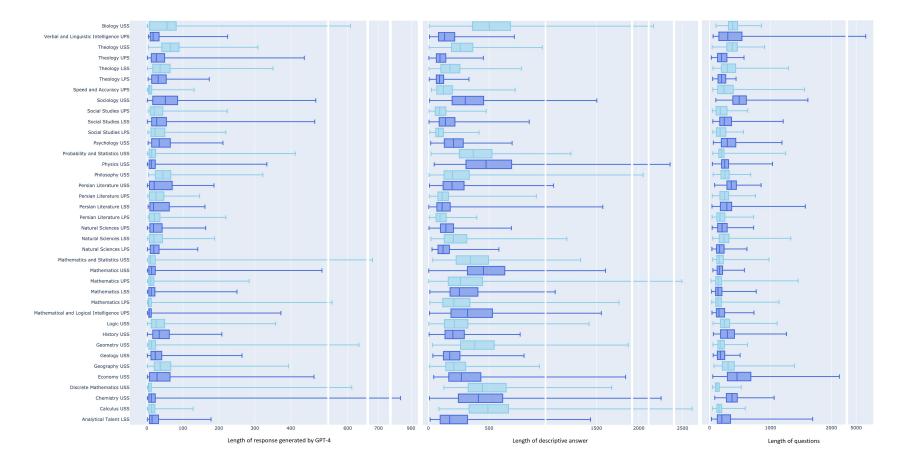
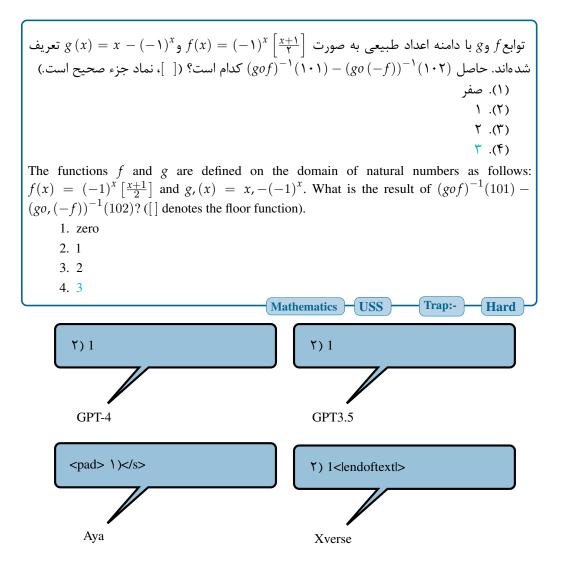
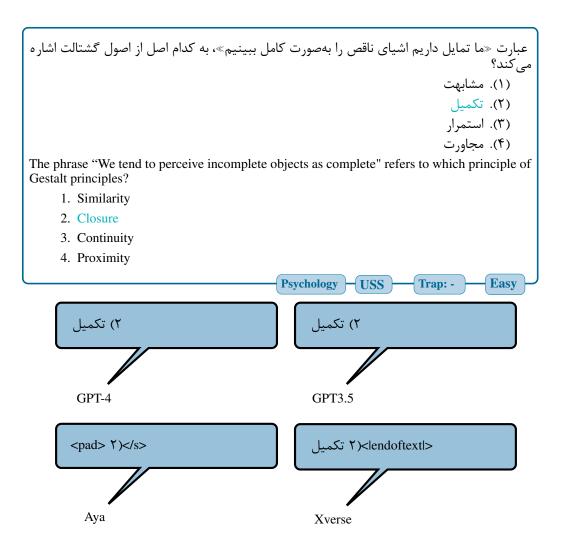
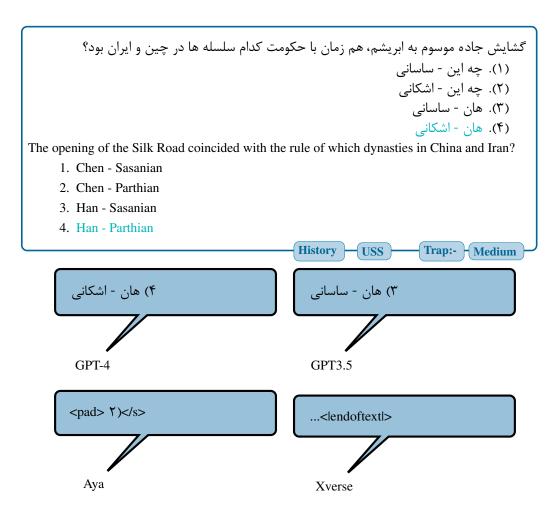


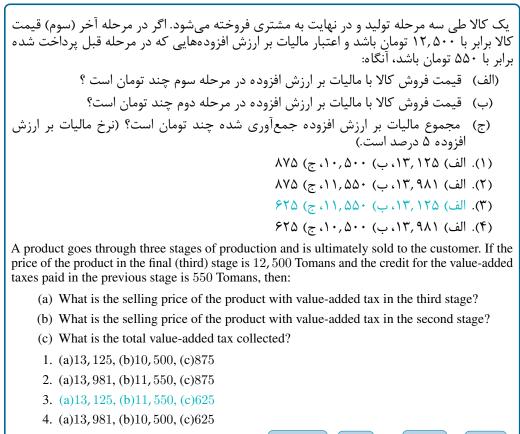
Figure 15: Comparing the lengths of GPT-4 generated strings, descriptive answers, and questions

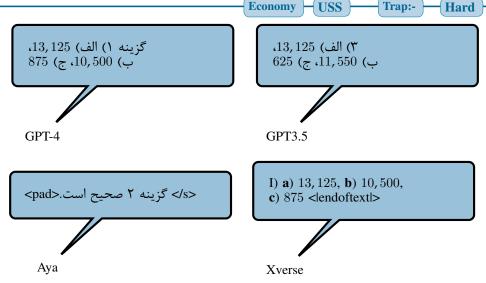
H Sample questions

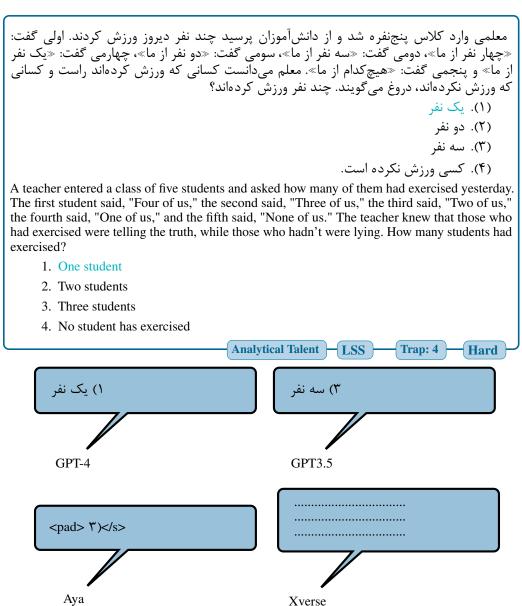




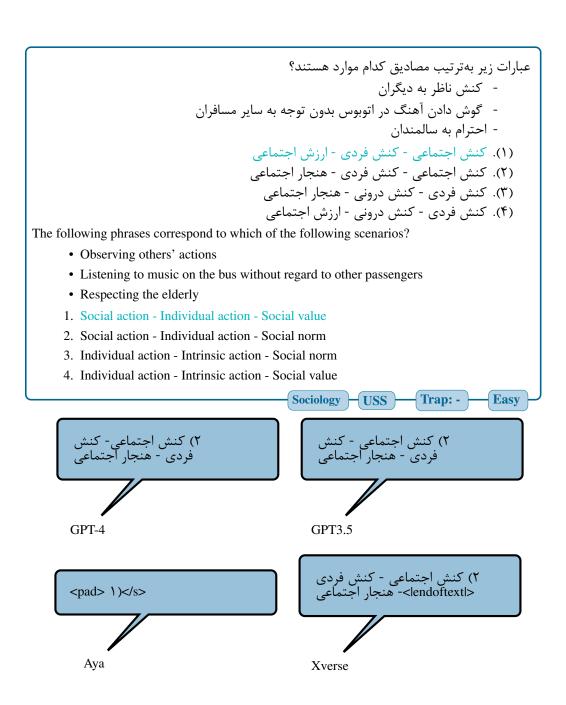


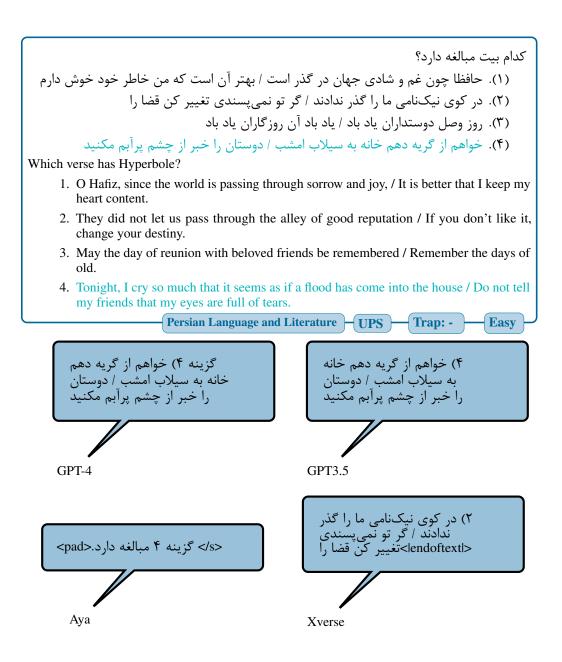


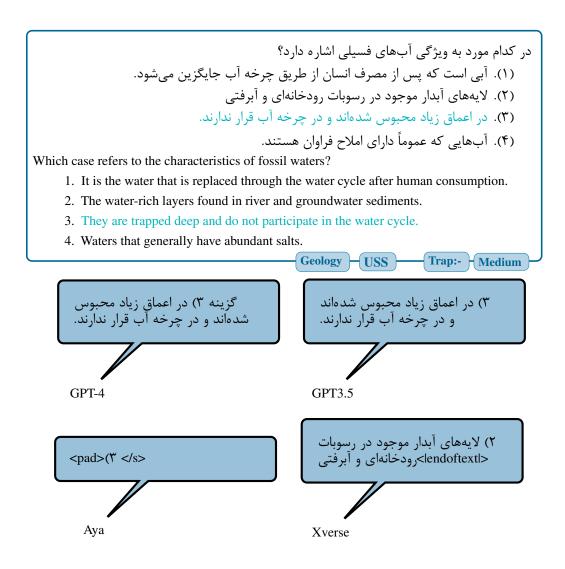


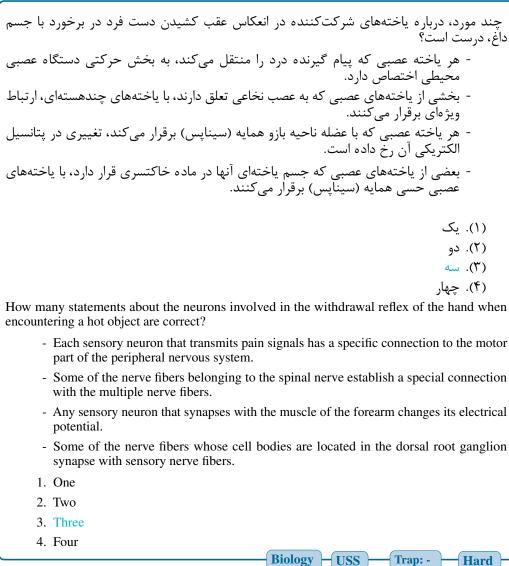


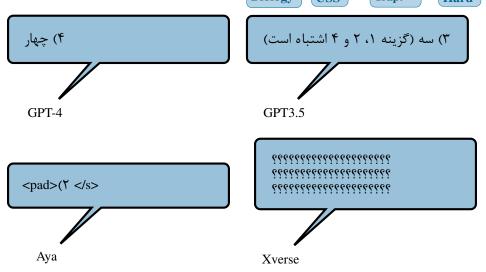
Xverse

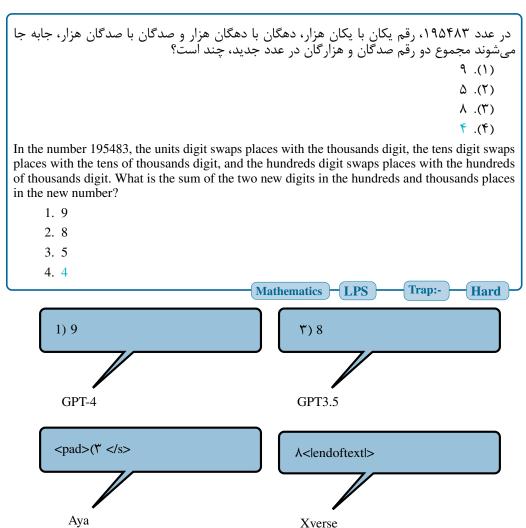




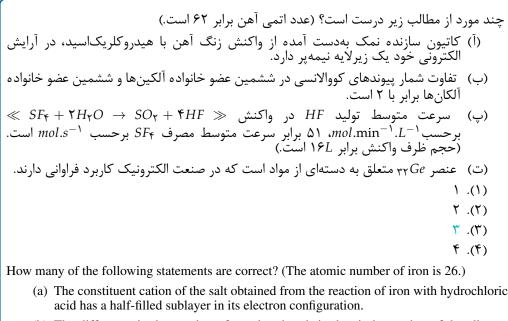








Xverse



- (b) The difference in the number of covalent bonds in the sixth member of the alkynes family and the sixth member of the alkanes family is equal to 2.
- (c) The average rate of production of HF in the reaction ≪ SF4 + 2H2O → SO2 + 4HF ≫ in terms of mol.min⁻¹.L⁻¹ is 15 times the average rate of consumption of SF4 in terms of mol.s⁻¹. (The volume of the reaction vessel is 16L.)
- (d) Element ${}_{32}Ge$ belongs to a category of substances that are widely used in the electronics industry.

