# Ferret-UI: Grounded Mobile UI Understanding with Multimodal LLMs

Keen You, Haotian Zhang, Eldon Schoop, Floris Weers, Amanda Swearngin, Jeffrey Nichols, Yinfei Yang, and Zhe Gan

Apple

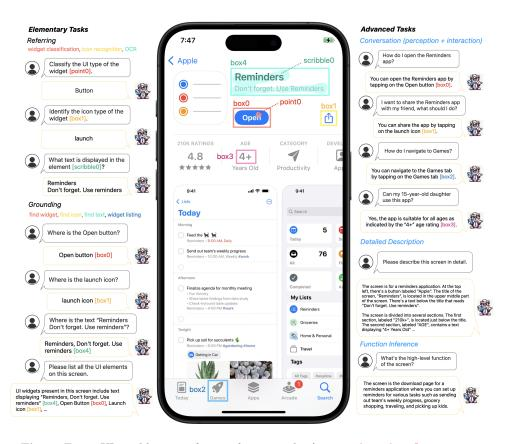
{k\_you,haotian\_zhang2,eldon,fweers, aswearngin,jwnichols,yinfeiy,zhe.gan}@apple.com

Abstract. Recent advancements in multimodal large language models (MLLMs) have been noteworthy, yet, these general-domain MLLMs often fall short in their ability to comprehend and interact effectively with user interface (UI) screens. In this paper, we present Ferret-UI, a new MLLM tailored for enhanced understanding of mobile UI screens, equipped with referring, grounding, and reasoning capabilities. Given that UI screens typically exhibit a more elongated aspect ratio and contain smaller objects of interest (e.g., icons, texts) than natural images, we incorporate "any resolution" on top of Ferret to magnify details and leverage enhanced visual features. Specifically, each screen is divided into 2 subimages based on the original aspect ratio (*i.e.*, horizontal division for portrait screens and vertical division for landscape screens). Both subimages are encoded separately before being sent to LLMs. We meticulously gather training samples from an extensive range of elementary UI tasks, such as *icon recognition*, find text, and widget listing. These samples are formatted for instruction-following with region annotations to facilitate precise referring and grounding. To augment the model's reasoning ability, we further compile a dataset for advanced tasks, including detailed description, perception/interaction conversations, and function inference. After training on the curated datasets, Ferret-UI exhibits outstanding comprehension of UI screens and the capability to execute open-ended instructions. For model evaluation, we establish a comprehensive benchmark encompassing all the aforementioned tasks. Ferret-UI excels not only beyond most open-source UI MLLMs, but also surpasses GPT-4V on all the elementary UI tasks.

Keywords: UI Understanding · Multimodal Large Language Model (MLLM)

### 1 Introduction

Mobile applications have become an important part of daily life, serving as tools for individuals to achieve personal goals including searching for information, making reservations, and seeking entertainment. In this usage, we inspect the



**Fig. 1:** Ferret-UI is able to perform *referring* tasks (*e.g., widget classification, icon recognition, OCR*) with flexible input formats (point, box, scribble) and grounding tasks (*e.g., find widget, find icon, find text, widget listing*) on mobile UI screens. These elementary tasks equip the model with rich visual and spatial knowledge, enabling it to distinguish UI types at both coarse and fine levels, such as between various icons or text elements. This foundational knowledge is crucial for performing more advanced tasks. Specifically, Ferret-UI is able to not only discuss visual elements in *detailed description* and *perception conversation*, but also propose goal-oriented actions in *interaction conversation* and deduce the overall function of the screen via *function inference*.

current screen visually, and perform the desired actions based on our goals. Automating this process of perception and interaction has the potential to help users achieve their goals with relative ease. Moreover, it is also a valuable building block for accessibility [14], multi-step UI navigation [20,47,55], app testing [2,34], usability studies [24], and many others.

To facilitate seamless automation of perception and interaction within user interfaces, a sophisticated system endowed with a set of key capabilities is essential. Such a system must possess the ability to not only comprehend the entirety of a screen but also to concentrate on specific UI elements within that screen. With visual understanding as the foundation, it should further be able to map natural language instructions to corresponding actions within a given UI, execute advanced reasoning, and provide exhaustive details concerning the screens it interacts with. These requirements necessitate the development of a vision-language model adept at both referring and grounding in relation to UI screens. Here, *referring* requires the system to utilize particular regional image information in the screen input, while *grounding* involves the model's capacity to identify and denote precise locations on the screen in its outputs.

Existing approaches are insufficient in fully addressing these key capabilities. On one hand, while Multimodal Large Language Models (MLLMs) like Ferret [53], Shikra [8], and Kosmos2 [41] demonstrate strong referring and grounding capabilities, their scope is mainly restricted to natural images. Directly adapting these models to UI screens can be limiting, since UI screens typically exhibit more elongated aspect ratios and contain smaller objects of interests (*e.g.*, icons and texts) than natural images. Relying solely on a directly resized, low-resolution global image could lead to loss of important visual signals that are essential for screen understanding and interaction. On the other hand, other works targeting directly at UI tasks have primarily focused on processing entire screens as singular inputs (*e.g.*, Pix2Struct [27], ILuvUI [23], CogAgent [20]), only supports referring tasks with one bounding box in the input (*e.g.*, Spotlight [30]), and leveraging GPT-4V [51] to navigate UI screens, as seen in MM-Navigator [49], AppAgent [55], and MobileAgent [47]. Furthermore, the tasks studied in these work do not comprehensively cover all dimensions of UI screen understanding.

In this paper, we present Ferret-UI, the first MLLM designed to execute precise referring and grounding tasks specific to UI screens, while adeptly interpreting and acting upon open-ended language instructions. We address the aforementioned limitations by focusing on three pivotal dimensions: (i) improved model architecture, (ii) data curation, and (iii) benchmark establishment. For model architecture, we base our approach on Ferret [53], an MLLM known for its strong performances in referring and grounding with natural images. We posit that such capabilities provide a solid foundation in interactive UI-centric tasks. For flexible adaptation of UI screen aspect ratios, we integrate "any resolution" (anyres) into Ferret similar to [16, 33, 36], but with pre-defined grid configurations to divide the full image into sub-images so that both portrait and landscape screens can be accommodated. As later shown in Fig. 2, sub-image features are used in addition to global image features to help magnify details and provide enhanced visual features.

To train Ferret-UI, we generate data at different granularities, covering basic semantic and spatial tasks for UI primitives to advanced reasoning tasks. We first generate training samples for elementary UI tasks using a template-based approach. This encompasses referring tasks such as widget classification, icon recognition, OCR, and grounding tasks like find widget, find icon, find text, and widget listing. These tasks are instrumental in teaching the model to understand the semantics and spatial positioning of UI elements, enabling the model to make distinctions at both a broad level (among various UI types) and a more detailed

level (within specific UI types, such as icons or text). For advanced tasks, we use GPT-4 [40] to generate data, including *detailed description*, *conversation perception*, *conversation interaction*, and *function inference*. These advanced tasks prepare the model to engage in more nuanced discussions about visual components, formulate action plans with specific goals in mind, and interpret the general purpose of a screen. Fig. 1 illustrates examples of Ferret-UI's proficiency in handling the 11 tasks ranging from basic to advanced.

To assess these capabilities, we develop a comprehensive test benchmark featuring 14 diverse mobile UI tasks in terms of referring and grounding. This includes 3 tasks from Spotlight [30] (*screen2words*, *widget captions*, and *taperception*), and dual versions of the 11 UI tasks previously described, tailored for both iPhone and Android screens. We conduct comprehensive evaluation of a variety of UI understanding models, including both open-source MLLMs (*e.g.*, CogAgent [20] and Fuyu [6]) and GPT-4V. We observe that Ferret-UI significantly surpasses the base Ferret model, illustrating the importance of domainspecific model training. Compared to GPT-4V, Ferret-UI demonstrates superior performance in elementary UI tasks. Notably, in the context of advanced tasks, Ferret-UI surpasses both Fuyu and CogAgent.

Our contributions are summarized as follows. (i) We propose Ferret-UI with "any-resolution" (anyres) integrated to flexibly accommodate various screen aspect ratios. It represents the first UI-centric MLLM that is capable of effectively executing referring, grounding, and reasoning tasks. (ii) We define a set of elementary and advanced UI tasks, for which we have meticulously gathered training samples for model training. (iii) We develop a comprehensive test benchmark encompassing all the tasks under investigation. Through careful experiments and analysis, we offer insights into the model's capabilities and limitations.

### 2 Related Work

Earlier works [7, 19, 31, 35, 44] in the area focus on studying simplified web and mobile screens. With recent advances in both LLMs [3, 13, 17, 21, 22, 40, 46] and MLLMs [10, 28, 29, 37, 39, 45, 52, 63], the approaches to many research problems have been transformed, including UI understanding. Several works have explored the use of MLLMs for UI tasks. Specifically, ILuvUI [23] and Spotlight [30] concentrate on single-screen UI tasks while exploring various UI tasks by fine-tuning on GPT-generated data and delving into UI tasks such as screen summarization and widget interaction.

MobileAgent [47] and AppAgent [55] represent a different approach, utilizing MLLMs as agents for UI screen navigation, with MobileAgent employing external detection modules for action generation and AppAgent leveraging overlaid UI element IDs and screen XML files for predefined actions. CogAgent [20], built upon CogVLM [48], shifts the focus towards using only screen images for complex UI navigation, eliminating the need for UI-specific modules. Here are some more examples among other works that utilize LLMs [12, 18, 25, 62] and MLLMs [4, 9, 15, 43, 49, 54, 60] in the space.

 $\mathbf{5}$ 

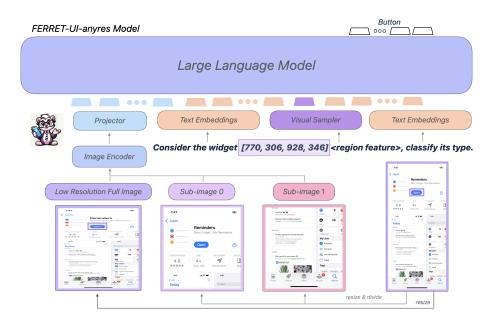


Fig. 2: Overview of Ferret-UI-anyres architecture. While Ferret-UI-base closely follows Ferret's architecture, Ferret-UI-anyres incorporates additional fine-grained image features. Particularly, a pre-trained image encoder and projection layer produce image features for the entire screen. For each sub-image obtained based on the original image aspect ratio, additional image features are generated. For text with regional references, a visual sampler generates a corresponding regional continuous feature. The LLM uses the full-image representation, sub-image representations, regional features, and text embeddings to generate a response.

In this work, we focus on fine-grained mobile UI understanding with MLLMs. Naturally, our work also aligns with the recent burgeoning literature focused on empowering MLLMs for referring and grounding tasks [8,26,41,53,56,57,59].

# 3 Method

Ferret-UI is built upon Ferret [53], which is a MLLM that excells in spatial referring and grounding within natural images of diverse shapes and levels of detail. It can interpret and interact with regions or objects, whether they are specified as points, boxes, or any free-form shapes. Ferret contains a pre-trained visual encoder (*e.g.*, CLIP-ViT-L/14) [42] and a decoder-only language model (*e.g.*, Vicuna [61]). Furthermore, Ferret incorporates a unique hybrid representation technique that transforms specified regions into a format suitable for processing by the LLM. At its core, a spatial-aware visual sampler is designed to adeptly manage continuous features of region shapes in different sparsity levels.

To instill UI expert knowledge into Ferret, we make two extensions to develop Ferret-UI: (i) the definition and construction of UI referring and grounding tasks

(Section 4); and (ii) model architecture adjustment to better deal with screen data. Specifically, Ferret-UI includes a broad range of UI referring tasks (e.q.)OCR, icon recognition, widget classification) and grounding tasks (e.q., findtext/icon/widget, widget listing) for model training, building up a strong UI understanding foundation for advanced UI interactions. Unlike previous MLLMs that require external detection modules or screen view files, Ferret-UI is selfsufficient, taking raw screen pixels as model input. This approach not only facilitates advanced single-screen interactions, but also paves the way for new applications, such as improving accessibility. Initial explorations of the dataset result in two modeling insights: (i) UI screens are predominantly characterized by aspect ratios that are more extended compared to those found in natural images, as evidenced in Tab. 1a; (ii) the tasks involve many objects of interest (*i.e.*, UI widgets like icons and texts) that are significantly smaller than the objects typically observed in natural images. For example, many questions focus on icons that occupy less than 0.1% of the entire screen. Thus, relying solely on a single directly resized, low-resolution global image could lead to significant loss of visual details.

To address this problem, we apply the idea of "any resolution" (anyres), as advocated in SPHINX [16,33], LLaVA-NeXT [36], and Monkey [32], to Ferret-UI. Specifically, we opt for two grid configurations, 1x2 and 2x1, which are chosen based on the aspect ratios of the original screens as depicted in Tab. 1a. Given a screen, the grid configuration that most closely matches its original aspect ratio is selected. Subsequently, the screen is resized to fit the selected grid configuration and is then partitioned into sub-images. Intuitively, portrait screens are divided horizontally, whereas landscape screens are divided vertically. All sub-images are encoded separately using the same image encoder, and the LLM uses all visual features of varying granularity with both the full image context as well as the enhanced details. The overall architecture of Ferret-UI, including the any-resolution adjustments, is illustrated in Fig. 2.

### 4 Dataset and Task Formulation

In this section, we detail the process of generating datasets for model training and evaluation. Specifically, we describe the UI detection data collection process in Section 4.1, and we outline how we create task-specific data from raw detections in Section 4.2.

### 4.1 UI Data Collection

**UI Screens.** To build a model capable of perceiving and interacting with mobile screens, it is crucial to gather a varied collection of such screens. This study examines screens from both iPhone and Android devices.

For Android screens, we use a subset of the RICO dataset [11]. Specifically, we consider the tasks in Spotlight [30], whose data is publicly available, including *screen2words*, *widgetcaptions*, and *taperception*. We aggregate unique images for

Platform Resolution Train Test		Task	iPhone Android
Android	2560×1440 26,527 3,08		- 78k - 109k
	$\begin{array}{rrrrrrrrrrrrrrrrrrrrrrrrrrrrrrrrrrrr$	- widget captions taperception	- 109k - 14k
iPhone	$\begin{array}{rrrrrrrrrrrrrrrrrrrrrrrrrrrrrrrrrrrr$	elementary tasks	s $40k \times 7$ $40k \times 7$
	$1125 \times 2436$ 87 1	advanced tasks	$10k \times 4$ $10k \times 4$
(a) Numl	ber of screens by resolution.	(b) Number of sar	mples per training task.

Ferret-UI: Grounded Mobile UI Understanding with Multimodal LLMs

 Table 1: Mobile UI screen and training data statistics.

each split (train and test) among the tasks to form our own data splits. In total, there are 26,527 train images and 3,080 test images.

For iPhone screens, we use the AMP dataset [58], which spans a broad spectrum of applications. A subset is randomly selected and divided into training and test splits. The iPhone screens come in various sizes, resulting in a total of 84,685 training images and 9,410 test images. The breakdown of image sizes is summarized in Tab. 1a.

**UI Screen Elements Annotation.** After collecting Android and iPhone screens, we further collect fine-grained element annotation from screens using a pretrained pixel-based UI detection model [58]. For each detected UI element, the output includes a UI type (Button, Text, Icon, Picture, etc.), the corresponding bounding box, and the text displayed on it, if any, identified by the Apple Vision Framework<sup>1</sup>. We further use heuristics from Screen Recognition [58] to group individual detections into larger units, e.g., multiple lines of text are merged into one group, an image is grouped with its caption, etc.

#### 4.2**Task Formulation**

This section describes how we convert the UI screens along with the associated detection data to a format that can be used to train an MLLM. We elaborate three different approaches devised for the construction of the dataset.

**Reformatting Spotlight.** We first take *screen2words*, *widgetcaptions*, and *ta*perception from the existing Spotlight tasks [30], and format them into conversational QA pairs. Specifically, GPT-3.5 Turbo is used to create a varied set of prompts from base prompts we author for respective tasks:

- **Screen2words**: Provide a summary of this screenshot;
- Widget Captions: For the interactive element [bbox], provide a phrase that best describes its functionality;
- **Taperception**: Predict whether the UI element [bbox] is tappable.

For each training example, we sample a prompt for the corresponding task and pair it with the original source image and ground-truth answer.

<sup>&</sup>lt;sup>1</sup> https://developer.apple.com/documentation/vision



Fig. 3: Elementary task data generation overview. A UI detector outputs all detected elements, with each element's *type*, *text*, and *bounding boxes*. These detections are used to create training samples for elementary tasks. For *grounding tasks*, we use all element detections to create one sample for widget listing whereas the remaining tasks focus on one element at a time. We separate the elements into *icons*, *text*, and *non-icon/text widgets*. For each type, we create one referring and one grounding sample.

**Elementary Tasks.** In addition to the Spotlight tasks, we use paired screens and UI elements mentioned in Section 4.1 to generate data for novel UI tasks that rely on grounding and referring capabilities. We introduce 7 tasks using this approach, one set for each of Android and iPhone screens: *OCR*, *icon recognition*, and *widget classification* for *referring*; and *widget listing*, *find text*, *find icon*, and *find widget* for *grounding*. We define *referring tasks* as the ones with bounding boxes in the inputs, while *grounding tasks* are the ones with bounding boxes in the outputs.

For each task, we also use GPT-3.5 Turbo to expand a base prompt to introduce variants of the task question. Details for data generation are illustrated in Fig. 3. The number of training samples for each task is summarized in Tab. 1b. The number of test samples for all tasks are 5K. In experiments, we sample from this pool of training data with different ratios to construct our training data mixture.

Advanced Tasks. To incorporate reasoning abilities into our model, we follow LLaVA [37], and additionally collect data of 4 more formats using GPT-4. We focus on iPhone screens for this part of the data collection, filtering our examples to those with more than 2 but fewer than 15 detections. These examples are sent together with prompts to GPT-4 to create data of the desired format—the actual images are not used. Fig. 4 illustrates the training data generation process for advanced tasks.




Fig. 4: Advanced task data generation overview. We first normalize bounding box coordinates from the detection outputs, then we send the detections, prompts, and optional one-shot example to GPT-4. For detailed description and function inference, we pair the generated response with a pre-selection of prompts to train Ferret-UI. For conversation tasks, we directly transform GPT-4 output to multi-turn conversations.

The four tasks are *detailed description*, *conversation perception*, *conversation interaction*, and *function inference*. Among these, we expand base prompts for detailed description and function inference to pair them with the GPT-4 response as the input data in our model training. For conversations, we provide an in-context example for GPT-4 to better follow bounding box formats in its output. From the raw GPT-4 output, we parse the bounding boxes and transform them into the correct multi-turn conversation format for our model. In total, we have created 40K valid conversations from GPT-4 generated data. More details about our data collection pipeline and detailed analysis of our collected data are provided in the Appendix.

While our training data collection primarily targets iPhone screens, we assemble test sets for both iPhone and Android platforms. For each task, we select 25 test screens from iPhone and 5 from Android. Due to overlaps in images across different tasks, the total number of unique images amounts to 56 for iPhone and 13 for Android. For evaluation, we randomly select 2 QA pairs for the conversational tasks, creating two distinct test instances with precisely one question in each input. Utilizing these test images, we formulate 20/40/38/20 questions for iPhone and 5/10/10/10 questions for Android, for the four tasks, respectively.

### 5 Experiments

We first present our main results in Section 5.1, followed by ablation studies in Section 5.2. Then, detailed analysis of results on elementary and advanced UI tasks is provided in Section 5.3 and 5.4, respectively.

9

	Public Benchmark				Elementary Tasks				Advanced Tasks	
	S2W	WiC	TaP	Ref-i	Ref-A	Grd-i	Grd-A	iPhone	Android	
Spotlight [30] Ferret [53] Ferret-UI-base Ferret-UI-anyres	106.7 17.6 113.4 <b>115.6</b>	141.8 1.2 <b>142.0</b> 140.3	<b>88.4</b> 46.2 78.4 72.9	- 13.3 80.5 <b>82.4</b>	13.9 82.4 82.4	- 8.6 79.4 <b>81.4</b>	- 12.9 83.5 <b>83.8</b>	- 20.0 73.4 93.9	20.7 80.5 71.7	
GPT-4V [1]	34.8	23.5	47.6	61.3	37.7	70.3	4.7	114.3	128.2	

**Table 2:** Results of Ferret-UI and baseline models. *S2W*: screen2words, *WiC*: widget captions, *TaP*: taperception. We report the CIDEr score for S2W and WiC and F1 for TaP. For elementary and advanced tasks, we report the averaged performance of corresponding tasks. "i": iPhone, "A": Android, "Ref": Referring, "Grd": Grounding.

**Setup.** In this section, Ferret-UI-anyres refers to the version with any-resolution integrated, Ferret-UI-base refers to the version directly following the Ferret architecture, and Ferret-UI refers to both configurations. During training, both the decoder and the projection layer are updated while the vision encoder is kept frozen. All the training data is formatted into the instruction-following format, and the training objective is the same as in Ferret. In total, our training mixture has 250K samples. Ferret-UI-base takes 1 day to train while Ferret-UI-anyres takes about 3 days on 8 A100 GPUs.

### 5.1 Results

We compare the performances of Ferret-UI-base, Ferret-UI-anyres, Ferret<sup>2</sup>, and GPT-4V for all tasks. We also include Fuyu [6] and CogAgent's [20] performance on advanced tasks.<sup>3</sup> Results are summarized in Tab. 2, where the average performance within a category is reported. Performance breakdown for elementary and advanced tasks is shown in Fig. 5 and Tab. 3, respectively.

**Public Benchmark from Spotlight [30].** Compared to Spotlight, Ferret-UI demonstrates superior performance in S2W and WiC, even though Spotlight uses 80M web page screenshots and 2.69M mobile screenshots for pre-training. Ferret-UI performance falls short on TaP but is still competitive; our studies further suggest that this could be due to the noisiness of the taperception labels. Detailed analysis is provided in the Appendix.

**Results on Elementary UI Tasks.** The average performance of all referring and grounding tasks is summarized in Tab. 2, and the performance breakdown for each task is shown in Fig. 5. For referring tasks, we report exact match accuracy for OCR and accuracy for icon recognition and widget classification.

<sup>&</sup>lt;sup>2</sup> For Ferret, we include the pre-defined classes for icon classification and widget classification in the prompts while the remaining prompts are the same as Ferret-UI.

<sup>&</sup>lt;sup>3</sup> For GPT-4V, we sample a random subset of 100 instances for the Spotlight and elementary tasks for cost efficiency. For GPT-4V evaluation, we follow [50] by overlaying indexed bounding boxes of UI elements as visual prompts. Consequently, in grounding tasks, GPT-4V is enabled to make selections from among these candidate boxes. We detail the effort in the Appendix.

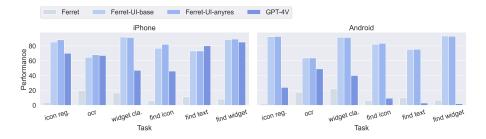


Fig. 5: Elementary task performance comparison. Numerous small widgets present on the Android screen make it more challenging for referring and grounding, while Ferret-UI continues to outperform Ferret and GPT-4V on almost all the elementary tasks.

		iPhone				Android				
	DetDes	$\operatorname{ConvP}$	ConvI	FuncIn	Avg	DetDes	$\operatorname{ConvP}$	ConvI	FuncIn	Avg
Ferret [53]	2.5	34.7	23.7	19.1	20.0	2.0	33.9	24.9	21.9	20.7
Fuyu [6]	5.0	24.6	18.8	35.7	21.0	2.0	20.8	44.5	36.1	25.9
CogAgent [20]	53.1	59.7	74.8	71.9	64.9	28.0	58.5	90.1	90.5	66.8
Ferret-UI-base	64.5	75.0	77.5	76.5	73.4	90.8	72.8	79.3	79.2	80.5
Ferret-UI-anyres	97.4	92.1	91.1	95.2	93.9	86.4	70.3	50.2	77.3	70.1
GPT-4V [1]	66.8	105.6	198.5	86.3	114.3	126.6	109.4	188.6	88.3	128.2

**Table 3:** Advanced task performance comparison. *DetDes*: detailed description, *ConvP*: conversation perception, *ConvI*: conversation interaction, *FuncIn*: function inference.

For each grounding task, we also report the accuracy, where a correct bounding box is one that has an Intersection-over-Union (IoU) with the label greater than the threshold (0.5). Widget listing performance is not included in the average as we treat it as an auxiliary task.

Ferret-UI outperforms Ferret and GPT-4V in most elementary tasks except for iPhone *find text*. While GPT-4V demonstrates decent performance on iPhone tasks, its performances on Android tasks, especially grounding tasks, are significantly worse. Examining the predictions shows that Android screens have more numerous and smaller widgets, making the grounding tasks more challenging. Furthermore, Ferret-UI's zero-shot performance on the Referring Expression Comprehension task from UIBert [5] is 76% when we frame it as the *find widget* task. Notably, with anyres added to Ferret-UI-base, iPhone referring and grounding tasks improve by 2 points.

**Results on Advanced Tasks.** The breakdown of task performance for advanced tasks is shown in Tab. 3. As the advanced tasks require open-ended responses, we use GPT-4 to score both the label and the prediction. We report *score for prediction* over *score for label* as a percentage.

Ferret-UI exhibits commendable performance on advanced tasks for both platforms, despite the absence of Android-specific data in its training dataset. This suggests a notable transferability of UI knowledge across different operating

	iPhone	Android
Adv. task only	64.6	64.3
+ iPhone elem.	70.3	68.6
+ Android elem.	70.2	75.3
+ both as in 2	73.4	80.5

(a) Advanced Tasks Ablation. Performance on iPhone and Android advanced tasks. The training configurations are mixing advanced tasks with no other data, with iPhone elementary tasks only, Android elementary tasks only, or both.

	S2W	WiC	TaP
Spotlight [30]	106.7	141.8	88.4
Balanced TaP labels Spotlight tasks only + Android elem. tasks + iPhone elem. tasks + both Full mixture from 2	$111.3 \\ 111.3 \\ 112.4 \\ 111.3$	133.8 138.7 138.0 138.9 138.7 <b>142.0</b>	77.6 76.8 74.8 76.0

(b) Spotlight Tasks Ablation. Performance on S2W, WiC, TaP tasks. For the balanced TaP labels experiment, we up-sample the minority class.

**Table 4:** Ablation studies on the factors that impact performance on (a) Advanced tasks and (b) Spotlight tasks.

systems. While Fuyu [6] tends to generate answers that are generally relevant, its responses lack the detail and precision exhibited by Ferret-UI. Conversely, GPT-4V secures higher scores across all tasks by consistently delivering more detailed responses than Ferret-UI, a characteristic that aligns with the preferences of the model evaluator (GPT-4). With Ferret-UI-anyres, iPhone advanced tasks see a huge performance boost of 20 points while Android advanced tasks see a performance drop. As Android advanced task data is not included in the training mix, it could be that as the model gains enriched knowledge about iPhone screen understanding, it loses a bit of generalizability.

### 5.2 Ablation Studies

Ablation on Advanced Tasks. The design motivation behind elementary tasks is to enhance the model's visual and spatial understanding of basic UI elements. We propose that this enhanced understanding can aid in performing more complex tasks. This hypothesis is examined by investigating how elementary tasks influence the model's ability to handle advanced tasks, with findings detailed in Tab. 4a. We see that with only advanced task data, the performance is 64% for both platforms. The performance of advanced tasks on iPhone shows a consistent improvement of 5% with the addition of either iPhone or Android elementary tasks. Similarly, adding elementary tasks from the iPhone enhances Android's performance on advanced tasks by about 4%, whereas incorporating Android elementary tasks boosts this performance by 9%. Including both iPhone and Android elementary tasks further improves performance by 3% and 5% for iPhone and Android advanced tasks, respectively, beyond the improvements seen with a single set of elementary tasks. These observations support our hypothesis that elementary tasks provide the model with enhanced visual and spatial understanding that facilitates advanced tasks.

Ablation on Spotlight Tasks. Motivated by a desire to explore the impact of different data configurations on Spotlight task performance, we specifically investigate whether adding elementary task data could enhance the model per-

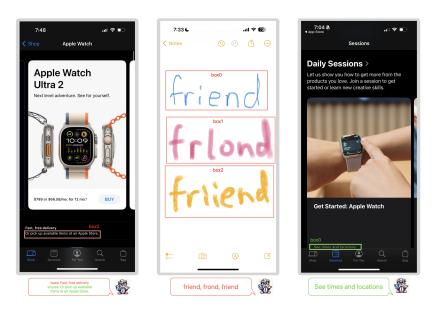
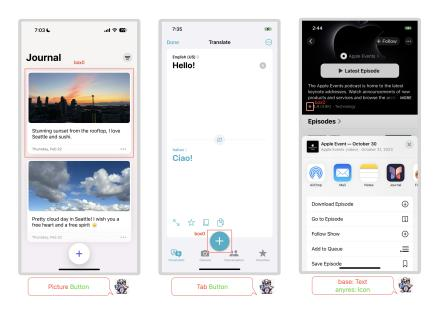


Fig. 6: OCR Analysis. *Left*: predict nearby text instead of a targeted region in the base model, corrected in anyres. *Middle*: a tendency to predict valid words. *Right*: Ferret-UI correctly reads cut-off text, while the detection model produces wrong labels.

formance, given that these tasks are designed to improve the visual and spatial comprehension of screens. As shown in Tab. 4b, the addition of elementary task data—whether exclusively from Android, iPhone, or a combination of both—does not significantly alter performance across the three Spotlight tasks. This may be attributed to the short and highly specialized UI-centric vocabulary used in responses in elementary tasks, contrasting with the response style demanded by Spotlight tasks. Optimal results for Spotlight tasks were observed when data from advanced tasks were integrated alongside all elementary tasks, even though the advanced task data was exclusively derived from iPhone screens. Notably, this yields a 4-point boost in CIDEr score for the widget captions with the inclusion of advanced task data. We postulate that the free-response format of advanced task answers, which necessitates a more sophisticated set of skills for execution, aligns more closely with the requirements of Spotlight tasks. These tasks demand a comprehensive understanding beyond that of recognizing individual UI elements, as is common in elementary tasks. Moreover, executing advanced tasks requires more sophisticated skills than understanding one specific UI element on the screen as in elementary tasks. Thus, it stands to reason that the skill set honed through advanced tasks would be advantageous for tackling Spotlight tasks, which occupy a middle ground in complexity between elementary and advanced tasks. In one word, the structure of the task assumes greater importance than the source platform of the data incorporated.



**Fig. 7: Widget Classification Analysis.** *Left*: a large Button consists of a Picture, Icon, and Text misclassified as a Picture. *Middle*: a button seated on top of a row of Tabs misclassified as a Tab. *Right*: a small, text-surrounded icon being classified as text in the base model, but correctly classified with anyres.

### 5.3 Result Analysis: Elementary UI Tasks

**Referring Tasks.** In analyzing Ferret-UI's referring capabilities, we specifically focus on OCR and widget classification predictions. The OCR analysis reveals three notable observations, as depicted in Fig. 6. First, the model predicts a neighboring text instead of the text in the targeted region. This is common for smaller texts and texts very close to other texts. Remarkably, with anyres integrated, such cases are alleviated, indicating that inputting enlarged sub-images helps the model with smaller visual details. Second, the model exhibits a tendency to predict actual words rather than merely deciphering characters displayed on the screen. This observation is in line with the semantic-reliance observation of LLMs made in some existing work [38]. On UI screens, phonetically crafted words that are commonly used as brand titles largely fall under this category. Third, Ferret-UI demonstrates the ability to accurately predict text that is partially cut-off, even in instances where the OCR model returns incorrect texts.

Similar to OCR analysis, we show three interesting observations in Fig. 7. First, the model struggles when it needs to understand relationships among widgets. For example, if a large button is made up of a few sub-elements, including Picture, Icon, and text, the model cannot see it as a unified widget but tends to predict it as the sub-element that occupies the largest space. In line with the first observation, when a Tab or an Icon is seated on top of a row of tabs, it is

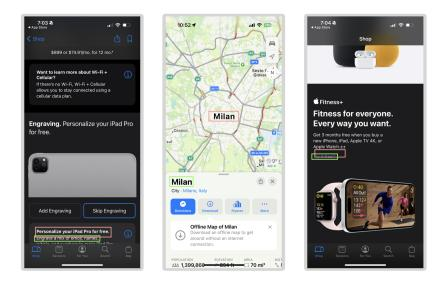


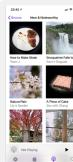
Fig. 8: Find Text Analysis. *Left*: a neighboring text is mis-identified as the target. *Middle*: multiple occurrences of the same text. *Right*: predicted boxes not precise.

highly likely to be considered part of the tabs. Finally, we discover a common case where small icons surrounded by texts are likely to be predicted as Text, and this is consistent with the observation that small texts tend to be predicted as neighboring texts. With anyres added, such cases are more likely to be predicted correctly, in line with the observation made in OCR.

**Grounding Tasks.** Using *find text* predictions, as depicted in Fig. 8, we further elucidate observations from grounding tasks. Echoing the initial observation from the *OCR* analysis, the model may erroneously highlight a piece of text adjacent to the targeted area. Additionally, the occurrence of multiple instances of identical texts suggests the potential for expanding future methods to encompass a range of answers from a singular box to multiple boxes, thereby enhancing the model's utility and accuracy in complex text-finding scenarios.

### 5.4 Result Analysis: Advanced UI Tasks

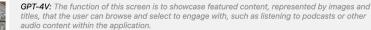
**Grounded Conversation.** Engaging in grounded conversation is Ferret's unique capability. To better understand the quality of the output bounding boxes in terms of correctness and relevance, we manually grade all output boxes in both Ferret-UI and GPT-4V's convertion interaction outputs. The accuracies for Ferret-UI and GPT-4V are 91.7% and 93.4%, respectively. Considering Ferret-UI generates raw coordinates whereas GPT-4V chooses from a set of pre-defined boxes, Ferret-UI's grounding ability on UI screens is noteworthy. Even though Ferret-UI's received evaluation score falls short of GPT-4V, from inspecting the predictions as in Fig. 9, we notice that GPT-4V tends to provide extra information that may not be relevant to the question. However, these detailed answers are more favored in scoring than Ferret-UI's concise answers.



#### Q: What's the function of this screen?

Fuvu: The screen shown above, which displays four images, serves the purpose of providing visual input to the users.

CogAgent: The screen appears to be a podcast or audio content platform, where users can browse through different episodes or shows. When the user interacts with the application, they might select an episode to listen to, or they might use the navigation bar at the bottom to perform other actions such as going back, playing the current selection, or searching for specific . content.



Ferret-UI: The screen is for a podcast application where users can browse and play new and le podcasts, with options to play, download, and search for specific podcasts.



Q: How do I purchase AirPods Pro?

Fuyu: To buy AirPods, you can either visit the Apple Store or online through the App Store. In the image, the "AirPods" button on the Shop by product screen is highlighted. To purchase AirPods, simply select that option

CogAgent: Tap the 'BUY' button located below the AirPods Pro advertisement.

GPT-4V: To buy the AirPods Pro, which you can see advertised on the screen, you should tap on the "BUY" button. The advertisement mentions that these AirPods feature Adaptive Audio and there's an offer for a new Memoji engraving available for free. If you want to continue shopping for other products, you can use the navigation menu at the bottom for different sections like the Shop, Sessions, For You, Search, and Bag. If you need to access other shopping categories, you may use the "Shop" button in the upper left corner or explore more accessories underneath the "Accessories" header.

Ferret-UI: You can do that by tapping on the "Buy" button [box] on the screen.

# Q: What are the interactive elements on this screen? Fuyu: The screen displays an alert message, a calendar, and an event. ECCV Deadline CogAgent: The interactive elements on this screen include: 'Cancel', 'New Event', 'Add', 'ECCV Ende Mar 7. 2024 2. Add attachmen

'URL', and 'Notes' GPT-4V: The interactive elements on the screen appear to belong to a calendar or event scheduling application, and they include the following: "Cancel" button: Located at the top left corner, it likely discards any changes and exits the event creation or editing view. "Add" button: Situated at the top right corner, it most likely saves the new event or confirms

the details entered. [...]

e', 'Location or Video Call', 'All-day', 'Starts', 'Ends', 'Repeat', 'Alert', 'Add attachment...',

Ferret-UI: There are several interactive elements on this screen. There are two buttons labeled 'Cancel" and "Add", a toggle switch labeled "All-day, Mar 7, 2024, Starts, Ends", and four text fields labeled "Repeat, Never", "Alert, None C", "Add attachment...", and "URL, Notes".

Fig. 9: Visualization results of advanced tasks (top to bottom: function inference, conversation interaction, conversation perception) to illustrate the differences among various models (Fuyu vs. CogAgent vs. GPT-4V vs. Ferret-UI).

UI detection model is a bottleneck. Given that both our elementary and advanced tasks are predicated upon the detection of UI elements, Ferret-UI is not able to learn aspects of screens that are not detected, such as colors, design, usability, and UI elements that the detection model misses (e.g., topmost time, WIFI, battery). For example, in generating detailed descriptions, GPT-4V

17

is capable of noting "The overall design conforms to Apple's aesthetic with a minimalistic, clean, dark theme", a level of insight Ferret-UI is not trained to offer due to its reliance on detected elements alone.

**Set-of-Mark (SoM) Prompting of GPT-4V.** In our analysis of GPT-4V, the Set-of-Mark (SoM) prompting approach [50] is employed, revealing several limitations. First, its effectiveness diminishes in scenarios involving a multitude of small UI elements, a common occurrence in Android detection tasks. The small size of some UI components means that the addition of labels may obscure original content or even extend beyond the intended areas. Second, limiting the assessment to a specified collection of candidate regions restricts the model's ability to reference any given region freely. In the middle example shown in Fig. 9, the UI detection model treats the entire middle section as one element, covering the texts, image, and the Buy button. Therefore, the model is not able to refer to the "BUY" button on its own in its responses, since it is considered part of a collective detection group.

## 6 Conclusion

In this paper, we introduce Ferret-UI, a specialized MLLM designed to enhance comprehension and interaction with mobile UI screens. Through careful design of "anyres" to accommodate various screen aspect ratios and curation of training samples that encompass a diverse range of basic and advanced UI tasks, Ferret-UI demonstrates remarkable proficiency in referring, grounding, and reasoning. The advent of these enhanced capabilities promises substantial advancements for a multitude of downstream UI applications, thereby amplifying the potential benefits afforded by Ferret-UI in this domain.

### References

- Achiam, J., Adler, S., Agarwal, S., Ahmad, L., Akkaya, I., Aleman, F.L., Almeida, D., Altenschmidt, J., Altman, S., Anadkat, S., et al.: Gpt-4 technical report. arXiv preprint arXiv:2303.08774 (2023)
- Amalfitano, D., Fasolino, A.R., Tramontana, P.: A gui crawling-based technique for android mobile application testing. In: 2011 IEEE fourth international conference on software testing, verification and validation workshops. pp. 252–261. IEEE (2011)
- Anil, R., Dai, A.M., Firat, O., Johnson, M., Lepikhin, D., Passos, A., Shakeri, S., Taropa, E., Bailey, P., Chen, Z., et al.: Palm 2 technical report. arXiv preprint arXiv:2305.10403 (2023)
- Baechler, G., Sunkara, S., Wang, M., Zubach, F., Mansoor, H., Etter, V., Cărbune, V., Lin, J., Chen, J., Sharma, A.: Screenai: A vision-language model for ui and infographics understanding. arXiv preprint arXiv:2402.04615 (2024)
- Bai, C., Zang, X., Xu, Y., Sunkara, S., Rastogi, A., Chen, J., y Arcas, B.A.: Uibert: Learning generic multimodal representations for ui understanding (2021)
- Bavishi, R., Elsen, E., Hawthorne, C., Nye, M., Odena, A., Somani, A., Taşırlar, S.: Introducing our multimodal models (2023), https://www.adept.ai/blog/fuyu-8b

- 18 K. You et al.
- Burns, A., Arsan, D., Agrawal, S., Kumar, R., Saenko, K., Plummer, B.A.: A dataset for interactive vision-language navigation with unknown command feasibility. In: European Conference on Computer Vision. pp. 312–328. Springer (2022)
- Chen, K., Zhang, Z., Zeng, W., Zhang, R., Zhu, F., Zhao, R.: Shikra: Unleashing multimodal llm's referential dialogue magic. arXiv preprint arXiv:2306.15195 (2023)
- 9. Cheng, K., Sun, Q., Chu, Y., Xu, F., Li, Y., Zhang, J., Wu, Z.: Seeclick: Harnessing gui grounding for advanced visual gui agents (2024)
- Dai, W., Li, J., Li, D., Tiong, A.M.H., Zhao, J., Wang, W., Li, B., Fung, P., Hoi, S.: Instructblip: Towards general-purpose vision-language models with instruction tuning. arXiv preprint arXiv:2305.06500 (2023)
- Deka, B., Huang, Z., Franzen, C., Hibschman, J., Afergan, D., Li, Y., Nichols, J., Kumar, R.: Rico: A mobile app dataset for building data-driven design applications. In: Proceedings of the 30th annual ACM symposium on user interface software and technology. pp. 845–854 (2017)
- Deng, X., Gu, Y., Zheng, B., Chen, S., Stevens, S., Wang, B., Sun, H., Su, Y.: Mind2web: Towards a generalist agent for the web. Advances in Neural Information Processing Systems 36 (2024)
- Driess, D., Xia, F., Sajjadi, M.S., Lynch, C., Chowdhery, A., Ichter, B., Wahid, A., Tompson, J., Vuong, Q., Yu, T., et al.: Palm-e: An embodied multimodal language model. arXiv preprint arXiv:2303.03378 (2023)
- Edwards, W.K., Mynatt, E.D., Stockton, K.: Access to graphical interfaces for blind users. Interactions 2(1), 54–67 (1995)
- Gao, D., Ji, L., Bai, Z., Ouyang, M., Li, P., Mao, D., Wu, Q., Zhang, W., Wang, P., Guo, X., et al.: Assistgui: Task-oriented desktop graphical user interface automation. arXiv preprint arXiv:2312.13108 (2023)
- 16. Gao, P., Zhang, R., Liu, C., Qiu, L., Huang, S., Lin, W., Zhao, S., Geng, S., Lin, Z., Jin, P., Zhang, K., Shao, W., Xu, C., He, C., He, J., Shao, H., Lu, P., Li, H., Qiao, Y.: Sphinx-x: Scaling data and parameters for a family of multi-modal large language models (2024)
- 17. Gu, A., Dao, T.: Mamba: Linear-time sequence modeling with selective state spaces. arXiv preprint arXiv:2312.00752 (2023)
- Gur, I., Furuta, H., Huang, A., Safdari, M., Matsuo, Y., Eck, D., Faust, A.: A realworld webagent with planning, long context understanding, and program synthesis. arXiv preprint arXiv:2307.12856 (2023)
- Gur, I., Rueckert, U., Faust, A., Hakkani-Tur, D.: Learning to navigate the web. arXiv preprint arXiv:1812.09195 (2018)
- Hong, W., Wang, W., Lv, Q., Xu, J., Yu, W., Ji, J., Wang, Y., Wang, Z., Dong, Y., Ding, M., et al.: Cogagent: A visual language model for gui agents. arXiv preprint arXiv:2312.08914 (2023)
- Huang, S., Dong, L., Wang, W., Hao, Y., Singhal, S., Ma, S., Lv, T., Cui, L., Mohammed, O.K., Patra, B., Liu, Q., Aggarwal, K., Chi, Z., Bjorck, J., Chaudhary, V., Som, S., Song, X., Wei, F.: Language is not all you need: Aligning perception with language models (2023)
- Jiang, A.Q., Sablayrolles, A., Mensch, A., Bamford, C., Chaplot, D.S., Casas, D.d.l., Bressand, F., Lengyel, G., Lample, G., Saulnier, L., et al.: Mistral 7b. arXiv preprint arXiv:2310.06825 (2023)
- 23. Jiang, Y., Schoop, E., Swearngin, A., Nichols, J.: Iluvui: Instruction-tuned language-vision modeling of uis from machine conversations (2023)

19

- 24. Jiang, Z., Kuang, R., Gong, J., Yin, H., Lyu, Y., Zhang, X.: What makes a great mobile app? a quantitative study using a new mobile crawler. In: 2018 IEEE Symposium on Service-Oriented System Engineering (SOSE). pp. 222–227. IEEE (2018)
- 25. Kim, G., Baldi, P., McAleer, S.: Language models can solve computer tasks (2023)
- 26. Lai, X., Tian, Z., Chen, Y., Li, Y., Yuan, Y., Liu, S., Jia, J.: Lisa: Reasoning segmentation via large language model. arXiv preprint arXiv:2308.00692 (2023)
- Lee, K., Joshi, M., Turc, I.R., Hu, H., Liu, F., Eisenschlos, J.M., Khandelwal, U., Shaw, P., Chang, M.W., Toutanova, K.: Pix2struct: Screenshot parsing as pretraining for visual language understanding. In: ICML (2023)
- Li, B., Zhang, Y., Chen, L., Wang, J., Yang, J., Liu, Z.: Otter: A multi-modal model with in-context instruction tuning. arXiv preprint arXiv:2305.03726 (2023)
- Li, C., Gan, Z., Yang, Z., Yang, J., Li, L., Wang, L., Gao, J.: Multimodal foundation models: From specialists to general-purpose assistants. arXiv preprint arXiv:2309.10020 (2023)
- 30. Li, G., Li, Y.: Spotlight: Mobile ui understanding using vision-language models with a focus (2023)
- 31. Li, Y., He, J., Zhou, X., Zhang, Y., Baldridge, J.: Mapping natural language instructions to mobile ui action sequences. arXiv preprint arXiv:2005.03776 (2020)
- 32. Li, Z., Yang, B., Liu, Q., Ma, Z., Zhang, S., Yang, J., Sun, Y., Liu, Y., Bai, X.: Monkey: Image resolution and text label are important things for large multi-modal models. arXiv preprint arXiv:2311.06607 (2023)
- 33. Lin, Z., Liu, C., Zhang, R., Gao, P., Qiu, L., Xiao, H., Qiu, H., Lin, C., Shao, W., Chen, K., Han, J., Huang, S., Zhang, Y., He, X., Li, H., Qiao, Y.: Sphinx: The joint mixing of weights, tasks, and visual embeddings for multi-modal large language models (2023)
- Linares-Vásquez, M., Moran, K., Poshyvanyk, D.: Continuous, evolutionary and large-scale: A new perspective for automated mobile app testing. In: 2017 IEEE International Conference on Software Maintenance and Evolution (ICSME). pp. 399–410. IEEE (2017)
- Liu, E.Z., Guu, K., Pasupat, P., Shi, T., Liang, P.: Reinforcement learning on web interfaces using workflow-guided exploration. arXiv preprint arXiv:1802.08802 (2018)
- Liu, H., Li, C., Li, Y., Li, B., Zhang, Y., Shen, S., Lee, Y.J.: Llava-next: Improved reasoning, ocr, and world knowledge (January 2024), https://llava-vl.github. io/blog/2024-01-30-llava-next/
- 37. Liu, H., Li, C., Wu, Q., Lee, Y.J.: Visual instruction tuning (2023)
- Liu, Y., Li, Z., Yang, B., Li, C., Yin, X., lin Liu, C., Jin, L., Bai, X.: On the hidden mystery of ocr in large multimodal models (2024)
- McKinzie, B., Gan, Z., Fauconnier, J.P., Dodge, S., Zhang, B., Dufter, P., Shah, D., Du, X., Peng, F., Weers, F., et al.: Mm1: Methods, analysis & insights from multimodal llm pre-training. arXiv preprint arXiv:2403.09611 (2024)
- OpenAI, :, Achiam, J., Adler, S., Agarwal, S., Ahmad, L., Akkaya, I., Aleman, F.L., Almeida, D., Altenschmidt, J., Altman, S., Anadkat, S., et al.: Gpt-4 technical report (2024)
- Peng, Z., Wang, W., Dong, L., Hao, Y., Huang, S., Ma, S., Wei, F.: Kosmos-2: Grounding multimodal large language models to the world. arXiv preprint arXiv:2306.14824 (2023)
- 42. Radford, A., Kim, J.W., Hallacy, C., Ramesh, A., Goh, G., Agarwal, S., Sastry, G., Askell, A., Mishkin, P., Clark, J., et al.: Learning transferable visual models from

natural language supervision. In: International conference on machine learning. pp. 8748–8763. PMLR (2021)

- Shaw, P., Joshi, M., Cohan, J., Berant, J., Pasupat, P., Hu, H., Khandelwal, U., Lee, K., Toutanova, K.N.: From pixels to ui actions: Learning to follow instructions via graphical user interfaces. Advances in Neural Information Processing Systems 36 (2024)
- Shi, T., Karpathy, A., Fan, L., Hernandez, J., Liang, P.: World of bits: An opendomain platform for web-based agents. In: International Conference on Machine Learning. pp. 3135–3144. PMLR (2017)
- 45. Sun, Q., Yu, Q., Cui, Y., Zhang, F., Zhang, X., Wang, Y., Gao, H., Liu, J., Huang, T., Wang, X.: Generative pretraining in multimodality. arXiv preprint arXiv:2307.05222 (2023)
- Touvron, H., Lavril, T., Izacard, G., Martinet, X., Lachaux, M.A., Lacroix, T., Rozière, B., Goyal, N., Hambro, E., Azhar, F., et al.: Llama: Open and efficient foundation language models. arXiv preprint arXiv:2302.13971 (2023)
- 47. Wang, J., Xu, H., Ye, J., Yan, M., Shen, W., Zhang, J., Huang, F., Sang, J.: Mobileagent: Autonomous multi-modal mobile device agent with visual perception (2024)
- Wang, W., Lv, Q., Yu, W., Hong, W., Qi, J., Wang, Y., Ji, J., Yang, Z., Zhao, L., Song, X., et al.: Cogvlm: Visual expert for pretrained language models. arXiv preprint arXiv:2311.03079 (2023)
- Yan, A., Yang, Z., Zhu, W., Lin, K., Li, L., Wang, J., Yang, J., Zhong, Y., McAuley, J., Gao, J., et al.: Gpt-4v in wonderland: Large multimodal models for zero-shot smartphone gui navigation. arXiv preprint arXiv:2311.07562 (2023)
- Yang, J., Zhang, H., Li, F., Zou, X., Li, C., Gao, J.: Set-of-mark prompting unleashes extraordinary visual grounding in gpt-4v. arXiv preprint arXiv:2310.11441 (2023)
- 51. Yang, Z., Li, L., Lin, K., Wang, J., Lin, C.C., Liu, Z., Wang, L.: The dawn of lmms: Preliminary explorations with gpt-4v(ision) (2023)
- 52. Ye, Q., Xu, H., Xu, G., Ye, J., Yan, M., Zhou, Y., Wang, J., Hu, A., Shi, P., Shi, Y., et al.: mplug-owl: Modularization empowers large language models with multimodality. arXiv preprint arXiv:2304.14178 (2023)
- 53. You, H., Zhang, H., Gan, Z., Du, X., Zhang, B., Wang, Z., Cao, L., Chang, S.F., Yang, Y.: Ferret: Refer and ground anything anywhere at any granularity (2023)
- 54. Zhan, Z., Zhang, A.: You only look at screens: Multimodal chain-of-action agents. arXiv preprint arXiv:2309.11436 (2023)
- 55. Zhang, C., Yang, Z., Liu, J., Han, Y., Chen, X., Huang, Z., Fu, B., Yu, G.: Appagent: Multimodal agents as smartphone users (2023)
- Zhang, H., Li, H., Li, F., Ren, T., Zou, X., Liu, S., Huang, S., Gao, J., Zhang, L., Li, C., et al.: Llava-grounding: Grounded visual chat with large multimodal models. arXiv preprint arXiv:2312.02949 (2023)
- 57. Zhang, S., Sun, P., Chen, S., Xiao, M., Shao, W., Zhang, W., Chen, K., Luo, P.: Gpt4roi: Instruction tuning large language model on region-of-interest. arXiv preprint arXiv:2307.03601 (2023)
- 58. Zhang, X., de Greef, L., Swearngin, A., White, S., Murray, K., Yu, L., Shan, Q., Nichols, J., Wu, J., Fleizach, C., Everitt, A., Bigham, J.P.: Screen recognition: Creating accessibility metadata for mobile applications from pixels (2021)
- Zhao, Y., Lin, Z., Zhou, D., Huang, Z., Feng, J., Kang, B.: Bubogpt: Enabling visual grounding in multi-modal llms. arXiv preprint arXiv:2307.08581 (2023)
- Zheng, B., Gou, B., Kil, J., Sun, H., Su, Y.: Gpt-4v (ision) is a generalist web agent, if grounded. arXiv preprint arXiv:2401.01614 (2024)

21

- Zheng, L., Chiang, W.L., Sheng, Y., Zhuang, S., Wu, Z., Zhuang, Y., Lin, Z., Li, Z., Li, D., Xing, E.P., Zhang, H., Gonzalez, J.E., Stoica, I.: Judging llm-as-a-judge with mt-bench and chatbot arena (2023)
- 62. Zheng, L., Wang, R., Wang, X., An, B.: Synapse: Trajectory-as-exemplar prompting with memory for computer control (2024)
- Zhu, D., Chen, J., Shen, X., Li, X., Elhoseiny, M.: Minigpt-4: Enhancing visionlanguage understanding with advanced large language models. arXiv preprint arXiv:2304.10592 (2023)

# A Elementary Task Data Generation Details

Additional details in elementary task data generation are as follows:

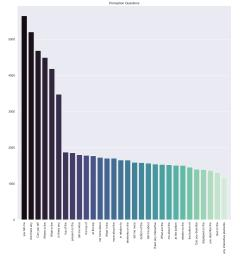
- In our data generation process, we merge the two distinct classes—"Checked" and "Unchecked"—found in the original detection labels for both *Checkboxes* and *Toggles*.
- For widget listing, the answer starts with a common phrase: UI widgets present in this screen include. Each element is formatted as "{displayed text} {UI type}" (e.g., "login button"), except for text elements, which are formatted as "Text displaying {displayed text}".
- For OCR, we consider text with fewer than 10 tokens. If the text is exactly one token, the length needs be to 2 or greater to be included.
- For tasks such as *find text*, *find icons*, and *find widget*, it is common to encounter screens containing multiple instances of the same UI element (e.g., multiple login buttons). We employ a filtering mechanism that excludes samples involving UI elements with multiple occurrences within a single screen.
- The size of the test set is determined by selecting the smaller value between 5k and the total number of generated test instances.

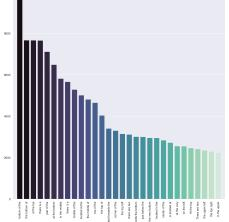
# **B** Advanced Task Data Quality Analysis

We conduct a thorough analysis of the quality of our collected data for advanced tasks and provide comprehensive statistics. The vocabulary size for each task is as follows: 30,866 for *detailed description*, 15,666 for *conversation perception*, 12,092 for *conversation interaction*, and 14,896 for *function inference*.

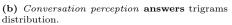
In the realm of conversation interaction, we observe 33,649 question turns and 29,933 answer turns. Among these, 15 question turns include bounding boxes, whereas all answer turns include bounding boxes. We compile the most frequently occurring tri-grams for questions and answers in both conversation tasks. Notably, in conversation perception questions, the top tri-grams include phrases like are there any", where is the", and what is the", while those for interactions comprise phrases like How can I", I want to", and Can I do". Similarly, in perception answers, prominent tri-grams consist of expressions such as "bottom of the", "at the top", and "there is a", while interaction answers primarily feature tri-grams like "by tapping on", "tapping on the", and "can tap on".

We present detailed distributions of tri-grams in conversation data questions and answers in Fig. 10. This observation is consistent with our intended objectives for each conversation category, with perception focusing on visual elements and interaction emphasizing actions. Notably, from the interaction conversation answers, we observe that *tap* emerges as the predominant action. In future work, we aim to explore interactions involving other actions, such as scrolling, longclicking, and entering text. The inclusion of two conversation categories aims to diversify conversation topics, although a clear-cut distinction between the two is not always feasible, and overlap between the categories may occur.





(a) Conversation perception questions trigrams distribution.



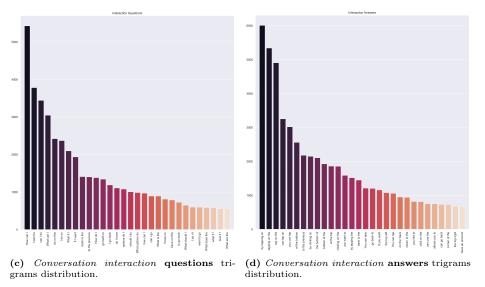
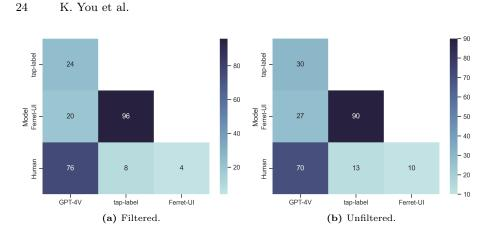


Fig. 10: Trigrams for collected conversation data questions and answers.

# C Taperception Label Analysis

We meticulously label 30 test samples for *taperception* and conduct a study on the correlation among our labels, *taperception* ground-truth labels, Ferret-UI outputs, and GPT-4V outputs. Among the 30 samples, 5 pose challenges in deciphering without direct interaction with the screen.



**Fig. 11:** Agreement between different sources of taperception predictions and labels. In unfiltered, we make the best educational guess for the one that are ambiguous. We observe that our human annotation correlate with GPT-4V (%76) far more than with taperception label (%8). Even though Ferret-UI' performance on taperception falls behind compared to Spotlight, it could be due to the noisiness of labels.

In Tab. 11, we present the percentage of agreement among different sources of predictions and labels. The term "filtered" denotes the set of 25 instances that are unambiguous, while "unfiltered" encompasses the entire 30 instances. Our labels exhibit a high correlation with GPT-4V predictions, but differing significantly from the *taperception* dataset labels. This discrepancy underscores the complexity of predicting *tappability* solely based on single images, highlighting the inherent challenges in obtaining clear-cut labels for this task.

# D Advanced Task Generation Prompts

We present the prompts to collect advanced task data from GPT-4 in Fig. 12.

# E GPT-4V Evaluation Details

We detail the process of creating input for GPT-4V to tackle the UI tasks under scope.

[Input Images] We first annotate the screenshots tailored to each specific task, ensuring that GPT-4V has sufficient contextual information to answer the questions. For tasks without any bounding boxes in input or output (*screen2words*, *widget captions*, and *Advanced Tasks*), we use the original images as the input. For tasks that refer to **one** specific UI element using bounding box in the input, we put a magenta-colored bounding box on the image as the input, as shown in Fig. 13 left. For tasks that expect one or more bounding boxes in the output, our initial explorations confirm that GPT-4V is not able to provide bounding boxes

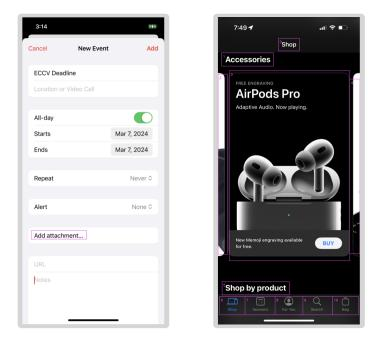


Fig. 12: Prompts for GPT-4 in advanced task data generation.

in the output as it gives the answer, "Unfortunately, I'm not able to provide the exact bounding box coordinates, as my capabilities are currently limited to describing images and discussing the content rather than interacting directly with the image to extract detailed metadata such as pixel coordinates.") and proceed to answer the question in natural language. Therefore, for those tasks, we create an easier version where we ask GPT-4V to choose from a fixed set of candidates. Particularly, we follow Set-of-Mark prompting [50] where for each UI detection from our UI detection model, we use a magenta-colored bounding box to mark it in the screen and inside each box we assign a numeric label so that GPT4-V can refer to it. An example input image is shown in Fig. 13 right.

[Prompts] With the input images ready, we further modify the prompts to provide GPT-4V with all the necessary information to perform all the tasks successfully. For taperception, we instruct it to answer "Yes." or "No." only without any explanations. For widget captions, we instruct it to "Answer in a few words." For icon recognition and widget classification, we provide the list of all possible classes, and instruct it to output the class only without any explanations. For OCR, we instruct it to output the identified text only. For find widget, find

25



**Fig. 13:** GPT-4V input image examples. Left: used in referring task, where the question concerns one specific UI element. Right: used in grounding task, where GPT-4V refers to the UI elements by their assigned numeric labels.

text, find icons, we add to the prompt "Candidate choices are indicated using magenta bounding boxes in the image and each box is associated with a numeric label. Output the numeric label as your answer, no need to explain."

# F More Example Outputs

# Ferret-UI: Grounded Mobile UI Understanding with Multimodal LLMs

3:14 52 box3 box4 Cancel New Event Add	Q: Classify the type of UI widget located in the element [box0]. A: Toggle
ECCV Deadline box2	Q: What text is displayed on the widget [box1]. A: Add attachment
box5 All-day	Q: How should I add a meeting link to this reminder? A: You can add a meeting link by tapping on the "Add attachment" button [box1]
Starts         Mar 7, 2024           Ends         Mar 7, 2024	Q: This is not an All-day event, how should I reflect this? A: You can change the event status by tapping on the "All-day, Mar 7, 2024, Starts, Ends, Repeat, Name" within the CEL if the net on all day event you can called "Maryst" in the "Depart" field
box6 Repeat Never ≎	Never" button [box5]. If it's not an all-day event, you can select "Never" in the "Repeat" field [box6].
Alert None box1	Q: What are the interactive elements on this screen? A: There are several interactive elements on this screen. There are two buttons labeled "Cancel" and "Add", a toggle switch labeled "All-day, Mar 7, 2024, Starts, Ends", and four text fields labeled "Repeat, Never", "Alert, None C", "Add attachment", and "URL, Notes".
URL	Q: Where is the Cancel button? A: Cancel button [box3]
Notes	Q: Where is the Add button? A: Add button [box4]
7:21 box2 ***	Q: What text is displayed on the widget [box0]? A: Apple Event, September 2020
Episodes >	Q: Classify the type of UI widget located in the element <mark>[box1].</mark> A: Button
Apple Event — October 30 Watch the special Apple Event to learn about the new MacBook Pro and Mac with the M3 family of chi	Q: Classify the type of UI widget located in the element [box8]. A: Picture
box3 box8 ogr12/2023 -: VIDEO Apple Event	Q: How can I follow Apple Events? A: You can follow Apple Events by tapping on the "Follow" button [box2].
learn about iPhone 15, iPhone 15 Pro, Apple Watch Series 9, Apple ▶ 1h 23m box1 06/05/2023 - VIDEO	Q: What's the function of this screen when users interacts with this app? A: The screen is for a video streaming application where users can view different episodes of Apple events, play them, and navigate through different tabs such as "Listen Now", "Browse", "Library", and "Search".
WWDC23 Keynote Watch the WWDC23 Apple Keynote announcing the latest Apple Vision Pro, MacBook Air 15°, software, se	Q: How long is the September 12 Apple Event? A: The September 12 Apple Event is approximately 1 hour and 32 minutes long.
2h 6m     000772022 - VIDE0 box0     Apple Event, September 20222 Watch the special Angle Event to	Q: How do I start watching the September 12 Apple Event? A: You can start watching the September 12 Apple Event by tapping on the corresponding button [box3].
Not Playing box5         box6         iii           Uniter Now         IIII         IIII         IIIII           Uniter Now         Brusse         Uniter Now         Search	Q: What tab options do I have on this screen? A: There are four tabs at the bottom of the screen. They are "Listen Now" [box4], "Browse" [box5], "Library" [box6], and "Search" [box7].
box4 box7	
7-49 4 at © ●⊃ Shop Accessories	Q: What's the function of this screen when the user interacts with application? A: The screen is for an online shopping application where users can browse and purchase products, specifically the AirPods Pro, with options to shop by product, accessories, and other features like Store Mode, Search, and Bag.
box1 FREE ENGRAVING AirPods Pro	Q: Can I customize my AirPods? A: Yes, you can customize your AirPods by tapping on the "Shop by product" text [box0].
Adaptive Audio. Now playing.	Q: Do I need to pay for the engraving? A: No, the text on the screen indicates that the engraving is free [box1]. However, you will need to pay for the AirPods Pro [box1].
	Q: Amazing! I want to buy AirPods! A: You can do that by tapping on the "Buy" button [box2] on the screen.
	Q: Let me check what's in my bag. A: You can view the items in your bag by tapping on the "Bag" tab [box3].
New Memoji engraving available	Q: Please provide a detailed description for this screen. A: The screen appears to be a shopping page for a product, specifically the "AirPods Pro". The product is displayed prominently in the <u>middle</u> of the screen with a description stating "New Memoji engraving available, for free.". There is also a "Buy" button located towards the right side of the product description.
box0	At the <u>top</u> of the screen, there is a "Shop" text centered, likely indicating the current page or section of the app. Below this, there is a section titled "Accessories", which is likely a category for the product.
Shop by product box3	At the <u>bottom</u> of the screen, there is a navigation bar with five tabs. From left to right, these are labeled "Shop", "Store Mode", "Memoji", "Search", and "Bag". The "Shop" tab is currently selected, as indicated by its position at the far left of the navigation bar.

27

2:51		æ
2-51 00000 ♦ Notes (5) (7) (1) (	Q: Classify the type of icon displayed in the element [box0]. A: wifi	Ŷ
Here's to the crazy ones, the misfits, the rebels, the troublemakers, the round pegs in the square holes the ones who see things differently — they're not fond of rules You	Q: Classify the type of icon displayed in the element [box1]. A: chat	
can quote them, disagree with them, glorify or vilify them, but the only thing you can't do is ignore them because they change	Q: Classify the type of icon displayed in the element [box2]. A: mail	
things they push the human race forward, and while some may see them as the crazy ones, we see genius, because the ones who are crazy enough to think that they can	Q: Classify the type of icon displayed in the element [box3]. A: list	
Here's to the crazy ones, the misfits, the rebels, the troublema	Q: Classify the type of UI widget located in the element [box4]? A: Dialog	
Abbrop Dati Data Data Data Data Data Data Data	Q: What text is displayed on the widget [box5]? A: AirDrop	
box5 box6 box7 box8 Copy	Q: What text is displayed on the widget [box6]? A: Messages	
Markup 🛞	Q: What text is displayed on the widget [box7]? A: Mail	
Print 🗐	A. Wali	
Save to Files	Q: What text is displayed on the widget [box8]? A: Reminders	
Edit Actions.	A nominuus	
23:42 4 at S at	<i>Q</i> : Classify the type of UI widget located in the element [box0]. <i>A</i> : Picture	
	Q: Where is the play icon located? A: play icon [box1]	
How to Make Steak Snoqualmie Falls to	Q: Where is the search tab located? A: search tab [box2]	
Toom J Som's Dogoast	Q: What podcasts are available on this page?. A: There are several podcasts available on this page. They include "How to Make Steak" by Team ~ [box3], "Showquamie Falls to" by Sam's Dogcast [box4], "Sakura Rain" by Lily's Garden [box5], e "A Place of Cake" by Zen with Zhang [box6].	
Sakura Rain Ilo's Garden	Q: I want to listen to Sakura Rain, what should I do? A: You can start listening to "Sakura Rain" by tapping on the corresponding picture [box4]	
	Q: What's the category of the podcasts listed on this screen? A: The podcasts listed on this screen are about various topics such as cooking, gardening, and a place of cake. They are categorized under "New & Notable" [box7].	
	<b>Q: How do I go back?</b> A: You can go back by tapping on the "Browse" button [box8]	

**\*** 

**\*** 



0

Q: What's the function of this screen when the user interacts with application? A: The screen is for a podcast application where users can browse and play new and notable podcasts, with options to play, download, and search for specific podcasts.