A. Fox¹, F. De Pellegrini¹, F. Faticanti², E. Altman³, and F. Bronzino² ¹Avignon Université, ²ENS Lyon, ³Inria ¹Avignon, ²Lyon, ³Sophia Antipolis, France

ABSTRACT

With the uptake of intelligent data-driven applications, edge computing infrastructures necessitate a new generation of admission control algorithms to maximize system performance under limited and highly heterogeneous resources. In this paper, we study how to optimally select information flows which belong to different classes and dispatch them to multiple edge servers where applications perform flow analytic tasks. The optimal policy is obtained via the theory of constrained Markov decision processes (CMDP) to take into account the demand of each edge application for specific classes of flows, the constraints on the computing capacity of edge servers and the constraints on the access network capacity.

We develop DRCPO, a specialized primal-dual Safe Reinforcement Learning (SRL) method which solves the resulting optimal admission control problem by reward decomposition. DRCPO operates optimal decentralized control and mitigates effectively state-space explosion while preserving optimality. Compared to existing Deep Reinforcement Learning (DRL) solutions, extensive results show that it achieves 15% higher reward on a wide variety of environments, while requiring on average only 50% learning episodes to converge. Finally, we further improve the system performance by matching DRCPO with load-balancing in order to dispatch optimally information flows to the available edge servers.

KEYWORDS

Edge computing, Admission Control, Constrained Markov Theory, Safe Reinforcement Learning.

1 INTRODUCTION

Edge computing techniques have emerged in recent years as a powerful solution to locally process a variety of information flows. Facing the need of serving exponentially growing service demands, infrastructure and service providers have responded by deploying their resources, from processing to storage, at the network edge. Processing information as close as possible to its source significantly reduces the amount of data to transfer to remote cloud locations, thus decreasing latency and overhead during remote service access [17, 29]. Enabled by edge clouds, new classes of data intensive AI-based applications [7, 17, 34, 40, 50] are now widespread. Unfortunately, while edge clouds offer an on premise computing solution, they are easily overwhelmed when demand exceeds available resources.

In fact, in contrast to the previous data center driven cloud model, edge clouds are often co-located with the existing network equipment and deploy limited computational resources. Thus, they can host a limited number of applications at any point in time. This generates the need of carefully designing solutions to orchestrate the operations of deployed applications. For instance, existing edge-based solutions often aim to efficiently configure available computing resources [18–20, 53, 54] or attempt to manipulate how data flows are transported to reduce the transmission overhead [34]. This is indeed a major concern especially in smart-city environments [22]. Yet, as the number of applications and, more significantly, the number of information flows increase, the need for a new generation of admission control algorithms becomes apparent.

Admission control is essential for managing resources efficiently, preventing under-utilization and degradation of service quality. It is widely used across various communication and computing systems, including mobile networks [37, 39], web services [12], optical networks [41], and cloud computing [23, 42]. However, the performance of AI-based edge applications depends not just on networking or compute metrics but also on the information content, posing new challenges for admission control algorithms. When deployed at the edge, admission control algorithms must select information flows processed on edge servers to maximize the information extracted by deployed applications. Flow arrivals and departures affect application operations, especially when information flow sources are mobile nodes entering or leaving an area. Edge service virtualization allows replicating multiple instances of applications and deploying them on several servers simultaneously. Replication enhances robustness but requires precise performance considerations. The results obtained in this work highlight the need to orchestrate flow admission by considering the actual installation of compute modules on edge servers and the required access bandwidth.

Earlier models for admission control developed so far for edgecomputing systems have not tackled these challenges yet. Hence, in this paper we develop new theoretical foundations for the edge admission problem. We extend models originally developed for admission control in loss systems, which established the paradigmatic concept of trunk-reservation [32]. In those early models, a finite service pool is made available to a finite set of service classes and each class is associated a certain reward for the admission of one of its customers. Markovian single-queue models for trunk-reservation have been studied in depth [14, 15, 31, 32]. While some multi-server admission control techniques have been studied for cloud computing, the focus is primarily on virtual machine placement relative to pricing [23] or overbooking [42]. Once applications are placed onto edge servers, the framework considered in this work provides an optimal decentralised flow admission control logic.

This necessitates several novel contributions:

System model (Sec. 3). We develop a novel constrained Markov decision model to capture the dynamic admission control and load balancing of information flows originating from multiple sources. It accounts for heterogeneous capacity constraints for both the access network and edge servers. The model also includes applications' replication on multiple servers and their preferences on the classes

of information flows they process.

Solution concept (Sec. 4). Using constrained Markov decision theory, we have derived the structural properties of the optimal decentralized admission control policy, showing it requires at most one randomized action per server.

A new learning algorithm (Sec. 5). We introduce new tools to optimize mobile information admission control policy rooted in SRL. DRCPO is a novel actor-critic scheme that leverages the structure of the optimal solution to implement the optimal flow admission policy effectively. It is tailored for cases where the same application may be installed on several edge servers simultaneously.

Load balancing (Sec. 6). Finally, a two-stages joint optimization procedure increases further the system performance by jointly optimizing routing and admission control.

Our numerical results (Sec. 7) demonstrate that, by leveraging the properties of the underlying Markovian model, not only it is possible to learn the optimal admission policy with no approximation, but this can be attained with a significant reduction in complexity with respect to state of the art techniques, which are typically oblivious to the structure of the optimal policy and value function. More specifically, leveraging results from reinforcement learning with reward decomposition, DRCPO achieves convergence while requiring only 50% of the episodes compared to existing baselines. Importantly, DRCPO is provably optimal, unlike competing baselines, and it outperforms popular function approximation techniques employing deep neural networks (e.g., RCPO [46]). By iterating an open-loop stochastic approximation algorithm for load balancing, followed by a policy improvement step for admission control, we attain a significant increase of the overall system performance. Finally, our tests demonstrate that, in scenarios subject to heterogeneity in server capacity, applications' utility, and access bandwidth, when load balancing is jointly optimized with the servers' admission control, the system performance greatly benefits from replicating applications on several edge servers.

2 USE CASES

In this section, we present the general characteristics of data intensive AI-based applications deployed at the edge, as well as two prominent use cases. Modern edge applications can be commonly characterized by five features: applications process flows generated by a large number of sources of different nature (①); these flows can enter or leave the architecture over time due to various events (②); the edge infrastructure deploys a set of applications (③) to process the flows on edge servers which are equipped with a given amount of resources (e.g., compute and memory) (④); finally, the distributed nature of both sources and edge servers imposes the implementation of a control plane mapping flows to compute infrastructure (⑤).

Two practical use cases of AI-based applications are video analytics and anomaly detection in network traffic. We highlight their characteristics, as well as how admission control can impact their performance.

Video Analytics. Video analytics are a core application of edge clouds [5]. In video analytics, applications typically consist of cascades of functions performing operations (e.g., decoding, background extraction, and object detection) on incoming video streams $(\mathbf{0})$ [13, 19]. Recent literature on video analytics focuses on the

2

problem of orchestrating the deployed applications on edge infrastructure [20, 49, 55]. The orchestration controls the placement of application functions across edge servers (3), abiding to infrastructure constraints (4), and determines how video traffic data is routed between different application functions (③) across the edge infrastructure. Yet, as mobile video cameras become more and more widespread, the number of video sources is in constant grow. As mobile cameras join and depart the system (2), the number of sources present in the system exceeds the total capacity of the compute infrastructure, two solutions become available: reduce the computational complexity of the applications deployed or select subsets of flows to process. While the first solution is commonly used in the literature [19], this comes at the expense of the applications' accuracy. Conversely, by selecting which sources to process, the system has the potential of maximizing accuracy and minimizing overhead by removing redundant processing (e.g., cameras that have overlapping field of view). Yet, this requires the implementation of admission control algorithms, the core of this paper. Figure 1 summarizes the described video analytics application where cameras can arrive and depart (Figure 1a) and are mapped to existing infrastructure (Figure 1b).

Anomaly Detection. Network anomaly detection defines the methods that target the identification of anomalous behaviors in network traffic caused by unusual activities that may indicate a security breach. Modern anomaly detection techniques [7, 9, 40, 48] commonly involve the use of machine learning (ML) models to monitor traffic flows $(\mathbf{0})$ and map them to critical events. For this purpose, practical solutions manipulate raw network flows, transforming packets into representations that are amenable for input to the ML models [9, 40, 48]. Such transformations go from aggregate statistics (e.g., calculation of flow sizes) to more complex operations (e.g., gray-scale image representations [51]). However, as traffic representations increase in complexity, monitoring systems are forced to filter out set of flows that can be relevant for detection [9]. To this end, admission control techniques become crucial for ensuring an effective real-time monitoring by selecting flows of interest from the network's traffic. In this scenario, a controller becomes in charge of evaluating the relevancy of each new incoming flow and decide whether to admit to the processing pipeline (2). In case a flow is admitted, compute and memory resources are allocated (4) to compute statistics used by the ML model for the treatment of the flow. Such monitoring tasks are conventionally performed within the access infrastructure, i.e., the edge (3), to avoid overheads and bottlenecks generated transferring copies of the traffic to a centralized location at the core of the network. Furthermore, the controller can select for each flow the monitoring node in the edge infrastructure(^(a)) and reduce network overhead and detection response time [7].

3 SYSTEM MODEL

We introduce a semi-Markov model general enough to cover the main characteristics of edge flow admission control just outlined. It features a point process to capture arrivals and departures of flows belonging to a certain class, the coverage requirements of applications installed on edge servers (described by their utility function), the routing of flows to different servers and, finally, a

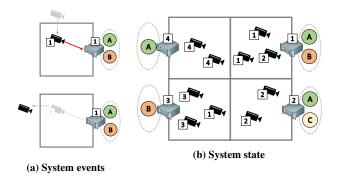


Figure 1: (a) *Camera arrival and departure:* a camera arrives in area, it transmits its flow towards a tagged server (boxed index), then departs; (b) *System state:* using notation in Tab. 1, M = 4; $\mathcal{D}^1 = \{A, B\}$; $\mathcal{D}^2 = \{A, C\}$; $\mathcal{D}^3 = \{B\}$; $\mathcal{D}^4 = \{A\}$; $X^1 =$ (2, 1, 0, 0); $X^2 = (0, 2, 0, 0)$, $X^3 = (1, 0, 2, 0)$; $X^4 = (0, 0, 0, 2)$; j = 1, i =1; $Y^1 = 3$, $Y^2 = 2$, $Y^3 = 3$, $Y^4 = 2$.

policy to control the admission of flows to edge servers. We now precise its mathematical definition.

Flows belong to class index $j \in \{1, ..., M\}$. They are generated according to a Poisson process of intensity ζ_j . A flow of class j remains active for an exponential time of mean $1/\mu_j$ seconds, after which it leaves the system. The flow arrival processes of different classes are independent and independent of the servers' occupancy. Edge applications have modules installed on some designated servers; we say that an application is installed on a server if that application has a module deployed there. In Figure 1b, we have represented the video analytics use case described in Sec. 2: here each class corresponds to video stream sources situated in one of M = 4 areas. Each area hosts also a designated edge server. As seen in Figure 1a, application A is installed on server 1, 2 and 4. For notation's sake we consider just M edge servers: the general case is a straightforward extension.

For the moment we assume a static load balancing policy. Let u_j^i denote the probability that a flow of class j is routed towards server i.¹ The aggregated arrival rate at server i is $Z^i = \sum_j u_j^i \zeta_j$, and the total arrival rate $Z = \sum_j \zeta_j$. Let denote $\alpha_j^i = u_j^i \zeta_j / Z^i$ the probability that an arrival is of class j and it is routed to server i. Once routed to server i, a flow is either accepted or rejected for service depending on the system state. If accepted at server i, it can feed the modules of applications installed on that server. We further assume perfect information, i.e., different servers are aware of the state of other servers. The decision-making process regarding accepting or rejecting an incoming flow also depends on the number of flows from the same class already processed by the same application across the entire system. The computational capacity of server i allows it to process at most ψ^i concurrent flows simultaneously.

Our semi-Markov decision process extends the models presented in [14, 15]. The continuous process is sampled at each arrival time *t* of an information flow. This results into the discrete-time MDP $\mathcal{M} = (S, \mathcal{A}, P)$ [26]. We define *S* the system state, \mathcal{A} the action set and *P* the MDP probability kernel. Whenever possible, *uppercase*

Symbol	Meaning		
M	number of classes		
ζ_j	arrival rate of class <i>j</i> flows		
μ_j	mean duration of class <i>j</i> flows		
$egin{array}{c} \mu_j \ u^i_j \ \mathcal{D}^i \end{array}$	prob. of routing flows of class <i>j</i> to server <i>i</i>		
$\mathring{\mathcal{D}}^i$	set of applications installed on server <i>i</i> ;		
d^i	number of applications installed on server <i>i</i>		
ϕ_d	servers on which $d \in \mathcal{D}$ is installed		
S	state space		
S	state $S = (X, J, I), X = (X^1,, X^M)$		
$X^i = (X^i_i)$	flows of class <i>j</i> active on server <i>i</i>		
Y^i	total occupation $Y^i = \sum_{j=1}^M X^i_j$ of server <i>i</i>		
$\mathcal{A} = \{0, 1\}$	action space		
ψ^i	computational capacity of server <i>i</i>		
θ^i	access capacity of server <i>i</i>		
$\chi_j(d)$	coverage requirement of app. d for class j		
Table 1: Main model notation.			

notation, e.g., *S*, refer to a random process, and *lowercase* notation, e.g., *s*, to its realization. \mathcal{D}^i is the set of applications installed on server *i*. Variable $\chi_j(d) \in \{0, 1\}^M$ indicates whether application *d* is interested in flows of class $j(\chi_j(d) = 1)$ or not $(\chi_j(d) = 0)$.

System state. The state is a triple S(t) = (X(t), J(t), I(t)): i. X(t) is the matrix representing the system occupation at time t, where $X_i^i(t)$ denotes the number of flows of class j being routed

to server *i* at time *t* and being processed by applications in \mathcal{D}^i . $Y^i(t) := \sum_j X_j^i(t)$ is the corresponding server *i* total occupancy.

ii. J(t) represents the class of the incoming flow;

iii. I(t) is the destination server the incoming flow is routed to.

Action set. The admission of an incoming flow for processing at a certain server is represented by action $A(S(t)) \in \mathcal{A}(S(t)) \subset \{0, 1\}$. Here A(S(t)) = 0 signifies *reject* and A(S(t)) = 1 denotes *accept*. If *i* is the destination server and $Y^i(t) = \psi^i$, then $\mathcal{A}(S(t)) = \{0\}$, as server *i* has no available capacity to host additional flows.

Probability kernel. Policy $\pi : S \to \mathcal{A}$ associates to state S(t) a probability distribution over action set $\mathcal{A}(S(t))$. Let $p(s'|s, a) = \mathbb{P}(S(t + 1) = s'|S(t) = s, A(t) = a)$ denote the transition probabilities

$$p(s'|s, a) = p((x', j', i')|(x, j, i), a)$$

= $\alpha_{j'}^{i'} p(x'_{j}^{i}|x_{j}^{i} + a) \prod_{\substack{k,m=1\\(k,m)\neq(i,j)}}^{M} p(x'_{m}^{k}|x_{m}^{k})$ (1)

where $p(x'_{m}^{k}|x_{m}^{k}) = \mathbb{P}\left(X_{m}^{k}(t+1) = x'_{m}^{k}|X_{m}^{k}(t) = x_{m}^{k}\right).$

Let denote $\hat{p}(u; x_j^i)$ the probability of the event that *u* flows of class *j* being routed to server *i* leave in between two arrivals, given that x_j^i flows are active on server *i*: it holds

$$\widehat{p}(u;x_j^i) = Z \int_0^\infty \binom{x_j^i}{u} e^{-\mu_j t (x_j^i - u)} (1 - e^{-\mu_j t})^u e^{-Zt} dt$$

¹Throughout the paper we use subscript indexes to denote the class of the flow and superscript indexes to denote destination servers.

for $0 \le u \le x_j^i$ and it is zero otherwise. Hence, the state transition probabilities at server *i* are derived as

$$p(x'_{j}^{i}|x_{j}^{i},a) = \begin{cases} \widehat{p}(x_{j}^{i} - x'_{j}^{i} + a_{j}^{i};x_{j}^{i}) & \text{if } x'_{j}^{i} \le x_{j}^{i} + a_{j}^{i} \\ 0 & \text{otherwise} \end{cases}$$
(2)

with $a_j^i = a$ if and only if I(t) = i, J(t) = j and $a_j^i = 0$ otherwise.

Rewards. Let R_{t+1} be the reward attained after the action at time t, following the traditional notation in [43]. In particular, $r(s, a) = \mathbb{E}[R_{t+1}|S(t) = s, A(t) = a]$. By admitting a flow of class j to server i, the instantaneous reward for applications binding to the tagged flow is expressed as

$$r(s,a) \qquad = \begin{cases} 0 & \text{if } a = 0, \\ \sum_{d \in \mathcal{D}_i} r_d(x)\chi_j(d) & \text{if } a = 1, \end{cases}$$
(3)

where $r_d(\cdot)$ is the marginal gain attained by binding a new flow to application *d*. Later, we define $w_{j,d}$ as the total amount of flows of class *j* currently being processed by application *d* in the system, and ϕ_d as the set of servers on which application *d* has been installed. Specifically, $w_{j,d} = \sum_{i \in \phi_d} x_j^i$. The immediate reward considered will only depend on this quantity: $r_d(x) = r_d(w_{j,d})$. Additionally, we assume that the immediate reward for application *d* is a nonincreasing function of $w_{j,d}$. Finally, we define $w_j = (x_j^1, \ldots, x_j^M)$ as the vector describing the number of flows of class *j* active across all servers.

Policy. The admission policy π is stationary, i.e., a probability distribution over the state-action space set $\pi : S \to \mathcal{A}$. In the unconstrained setting, the objective function to maximize for the admission control problem is the expected discounted reward $G_t := \sum_{t=0}^{\infty} \gamma^k R_{t+1+k}$ starting from initial state s_0 . We define the value function

$$v_{\pi}(s) = \mathbb{E}_{\pi} \left[G_t | S(0) = s_0 \right] = \mathbb{E}_{\pi} \left[\sum_{t=0}^{\infty} \gamma^t r\left(S(t), \pi(S(t)) \right) | S(0) = s_0 \right]$$

For every stationary deterministic policy, the resulting Markov chain is regular, meaning it has no transient states and a single recurrent non-cyclic class [15]. Next, we introduce the CMDP formulation to account for the physical constraints of the system considered, particularly the constraint on access capacity.

4 THE CMDP MODEL

In CMDP theory [3], the discounted reward is taken w.r.t. the initial state distribution $\beta : S \rightarrow \Delta$:

$$J_{\pi}(\beta) = \mathop{\mathbb{E}}_{s \sim \beta} [v_{\pi}(s)] \tag{4}$$

The access network to server *i* has capacity θ^i . Thus, the aggregated long-term throughput demanded by the admitted flows should not exceed such value. We define $c^i : S \times A \to \mathbb{R}$ the instantaneous cost related to the access bandwidth constraint:

$$c^{i}(s,a) = \begin{cases} 0 & \text{if } a = 0\\ \widehat{c}^{i}(y^{i}) & \text{if } a = 1 \end{cases}$$

$$(5)$$

where \hat{c}^i is an increasing function of y^i .

The vector $K_{\pi}(\beta) = (K_{\pi}^{1}(\beta), \dots, K_{\pi}^{M}(\beta))$ represents the discounted

cumulative constraint, where

$$K^{i}_{\pi}(\beta) = \mathbb{E}_{\pi, s \sim \beta} \left[\sum_{t=0}^{\infty} \gamma^{t} c^{i} \left(X^{i}(t), \pi(S(t)) \right) | S(0) = s \right]$$
(6)

For a fixed access capacity vector $\theta = (\theta^1, \dots, \theta^M)$, and a feasible initial state distribution β , we seek an optimal policy solving the edge flow admission control (EFAC) problem

$$\max_{\pi \in \Pi} \operatorname{int}_{\pi(\beta)}$$
(EFAC)

subj. to:
$$K_{\pi}(\beta) \le \theta$$
 (7)

We denote as $J^*(\beta)$ the corresponding optimal value.

The following structural result will be the basis of the SRL algorithm presented in the next section.

THEOREM 1. If the EFAC problem is feasible, then

i. There exists an optimal stationary policy π which is randomized in at most M states;

ii. Such policy is a deterministic stationary policy if the constraint is not active;

iii. When at least one constraint is active, within the optimal stationary policy outlined in i., each state where the optimal policy is randomized corresponds to a distinct destination server.

PROOF. The proof is provided in Appendix A \Box

From the computational standpoint, an optimal solution of EFAC can be determined by solving a suitable dual linear program CMDP [4], which depends explicitly on the initial distribution β .

The learning approach utilized in the following section is grounded in the lagrangian formulation, which simplifies problem EFAC to a non-constrained inf-sup problem [3].

$$\inf_{\lambda \ge 0} \sup_{\pi} L(\lambda, \pi) = \inf_{\lambda \ge 0} \sup_{\pi} \left[J(\pi, \beta) - \lambda \left(K(\pi, \beta) - \theta \right) \right]$$
(8)

Hence, the penalized Q-function for a given policy becomes

$$Q_{\pi}^{\lambda}(s,a) = \mathbb{E}_{\pi} \left| \sum_{t=0}^{\infty} \gamma^{t} r^{\lambda}(S(t),A(t)) \mid S(0) = s, A(0) = a \right|$$

where, for a fixed multiplier λ , $r^{\lambda}(s, a) = r(s, a) - \lambda c(s, a)$ is the penalized reward. The penalized value function writes $v_{\pi}^{\lambda}(s) = Q_{\pi}^{\lambda}(s, \pi(s))$. Remark. We note that (6) can be considered also in the form of an average constraint [1, 46]. To this respect, it is worth observing that our solution works also for the average reward form of EFAC. However, for the sake of comparison with state of the art methods, the discounted form is the most popular formulation in safe reinforcement learning [46].

5 LEARNING THE OPTIMAL ADMISSION POLICY

In situations where transition probabilities (2) are unknown, we can resort to RL algorithms to determine an optimal policy for EFAC. We design a model-free safe reinforcement learning (SRL) algorithm to account for both the instantaneous reward (3) and cost (5). It is rooted in the template SRL actor-critic algorithm proposed for the single constraint case by Borkar in 2005 [8], which prescribes a primal-dual learning procedure to solve the CMDP linear program [3] using a three-timescale framework. The two fast timescales can learn the optimal policy using an actor-critic approach for a fixed

Algorithm 1 Decomposed Reward Constrained Policy Optimization

1: Initialize $\lambda(0)$, initial policy $\pi(0)$ 2: **for** $k = 0, 1, \dots$ **do** Initialize $S(0) = (x^{i}(0), j(0), i(0)) \sim \beta$ 3: **for** t = 0, ..., T **do** 4: $A(t) \sim \pi(k)(S(t))$ 5: $S(t + 1), R(t + 1) \sim \operatorname{actor}(S(t), A(t))$ 6: Critic update for each component according to [52] 7: Actor update: ϵ -greedy policy 8: end for 9: λ update according to (9) and (10) 10: 11: end for

Lagrange multiplier λ in (8). The optimal value of λ is determined via a gradient ascent performed at the slowest timescale. Compared to existing interior point methods [27] or trust-region methods [1], it deals naturally with saturated constraints which arise in resources allocation problems. Remarkably, the literature on SRL does not provide efficient methods to solve EFAC under multiple constraints [28]. However, Theorem 1 shows that, while \mathcal{M} has coupled rewards, constraints are actually independent. This, in combination with the reward decomposition described in the next section, let us perform the parallel of multiple single-constraint learning updates. It's worth noting that this reduction permits to optimize the lagrangian vector component-wise in a single timescale.

For the system at hand, the full state space S has cardinality $\Omega(M^{\psi+2})$ where $\psi = \max\{\psi^i\}$. A direct tabular RL approach is not viable, as typical in resources allocation problems [30]. The proposed scheme simplifies the actor-critic component by taking advantage of the structure of the underlying MDP.

In particular, we devise an exact RL method based on *reward* decomposition. This permits to consider a reduced state space of cardinality $\Omega(M\psi^2)$ for each of the $\sum_i d^i$ components. The overall method provably converges to an optimal solution of EFAC. On the other hand, existing schemes for safe RL with approximation, such as [46], yield a feasible yet possibly sub-optimal solution.

The Lagrange multiplier update [8] is the gradient descent step

$$\lambda_{k+1} = \lambda_k - \eta_t \nabla_\lambda L(\lambda, \pi_\tau) \tag{9}$$

for suitable values of the learning rate
$$\eta_t$$
 (line 10), where

$$\nabla_{\lambda} L(\lambda, \pi) = -\left(\mathbb{E}_{s}\left[K(\pi, \beta)\right] - \alpha\right) \tag{10}$$

Algorithm 1 outlines the structure of the proposed scheme for the episodic form². We next describe the explicit form of the actor-critic.

5.1 Reward decomposition

Reward decomposition has been introduced in [38] to decompose a RL agent into multiple sub-agents, where their collective valuations determine the global action. In previous works, the method has been applied in the conventional unconstrained setting only, see [21, 44, 47]. By breaking down the reward function into components within the original setting, the policy improvement step is simplified by considering a separable state-action value function [21].

In our scenario, a natural option is to identify a component for each pair (i, d) representing a destination edge server i and an application

d installed therein. Moreover, fixed component (i, d), we can observe how a reduced representation of the state, $\tilde{s} = (w_{k,d}, y^i, k, m)$, is sufficient to compute the immediate penalized reward for each component. This observation can be useful in reducing the amount of estimates to compute for each component, as it aggregates several different states of the system.

In general, given an arrival of class *k* routed to server *m*, if the flow is admitted, the reward is non-zero only for the components (m, d), where the application *d* interested in information flows of class *k* $(\chi_k(d) = 1)$. This is given by

$$r_d^{i,\lambda}(s,a) := r_d(w_{k,d},a) - \lambda^i c^i(y^i,a)$$
(11)

with $r_d(\cdot, a)$ and $c^i(\cdot, a)$ having the properties described in (3) and (5), respectively. For all other components the penalized reward is null.

Finally, we can define, for each component, the corresponding Q-function, following the usual definition:

$$Q_d^{i,\lambda}(s,a) = \mathop{\mathbb{E}}_{\pi} \left[\sum_{t=0}^{\infty} \gamma^t r_d^{i,\lambda}(S(t), A(t)) | S(0) = s, A(0) = a \right]$$

Henceforth, for the sake of readability, we will omit the symbol λ used to denote the Lagrange multiplier.

In [21] the following results regarding the components of the Qfunction have been proved:

PROPOSITION 1. Denote $Q_d^i(s, a)(t)$ the update of the (i, d)-th component after t learning update. Under the usual conditions for the convergence of Q-learning [52], $Q_d^i(s, a)(t)$ converges almost surely to the optimal component $Q_d^{i,*}(s, a)$, for every component (d, i) and for every pair s, a. Moreover, it holds that

$$Q(s, a)(t) = \sum_{i=1}^{M} \sum_{d \in \mathcal{D}^i} Q_d^i(s, a)(t)$$

converges a.s. to the optimal Q-function $Q^*(s, a)$ so that

$$Q^*(s,a) = \sum_{i=1}^M \sum_{d \in \mathcal{D}^i} Q_d^{i,*}(s,a)$$

for every pair (s, a).

In the resulting actor-critic scheme, the critic will feature the aggregated Q-function, with updates being performed for all components Q_d^i at each step, using the traditional learning rule of Q-learning [52]. In this case, the state space for each component has dimension $M\psi^2$.

Finally, the RL algorithm which we obtain from Algorithm 1 by incorporating the decomposed actor critic component plus the Lagrange multiplier update (9) is denoted as *Decomposed Reward Constrained Policy Optimization (DRCPO)*. Its convergence to the optimal solution is guaranteed, as stated in the following

PROPOSITION 2. Under standard assumptions on learning rate of stochastic approximation, DRCPO converges to an optimal solution of EFAC w.p.1.

PROOF. The proof is provided in Appendix B.

Actually, the template described in Algorithm 1 provide some flexibility in the implementation of DRCPO. For scenarios where the system involves large values of ψ^i , for instance, the critic component

²The average reward continuing formulation can be derived as described in [43]

can be replaced by a neural network that estimates the value function for each component. Of course, this comes at the cost of losing the guarantees of convergence to an optimal policy.

Finally, we observe that, due to the reduced size of the action space, the actor can utilise a simple ϵ -greedy exploration strategy [45]. In doing so, convergence to the optimal solution still occurs, but in the set of ϵ -greedy policies: the resulting policy may be sub-optimal, in sight of Theorem 1. Conversely, this approach greatly simplifies the exploration process by considering just deterministic policies, while significantly reduces the policy search space. As seen in the numerical experiments in Sec. 7, for large values of *M*, the loss in performance becomes negligible. Also, alternative, policy gradient methods are possible but are left as future work.

6 LOAD BALANCING

Up to this point, we have solved EFAC while assuming a given static routing control $\{u_j^i\}$. We now seek to optimize the routing control for the sake of load balancing. The objective is hence to maximize the reward of the system w.r.t. to joint admission control and routing.

However, the analysis of the full Markov system, i.e., the SMDP where the action space encompasses both routing and admission appears extremely challenging, because the actions taken at each state are mutually dependent. Its analysis goes beyond the scope of the current work. For the remainder of this section, instead, we will concentrate on a *heuristic* solutions to cascade routing and admission control. It operates load balancing under the decoupling assumption that the routing control operates at timescale much faster than admission control. Indeed, admission control operates at the application layer and routing at the network layer. Hence, in the rest of the section, the immediate reward is the one obtained under the optimal stationary policy operated at the server which the flow has been directed to.

The objective function we aim at maximizing is

$$J_{u}(\beta) = \mathbb{E}_{s \sim \beta} \left[v_{u}(s) \right] \tag{12}$$

where $v_u(s)$ is the value function of the load balancing policy, defined as

$$v_{u}(s) := \mathbb{E}_{\pi} \left[\sum_{t=0}^{\infty} \gamma^{t} r\left((X(t), J(t), u(J(t))), A(t) \right) \mid S(0) = s \right]$$
(13)

and u(J(t)) represents the server towards which the incoming flow of class J(t) arriving at time t has been routed to. Clearly, in order to evaluate $J_u(\beta)$, one needs to know the admission policy for each server, which can only be computed once the arrival rates per class are determined.

In our experiments we consider *uniform*, *origin-based*, *occupation-based* and *adaptive* load balancing.

Uniform: flows are routed uniformly at random towards all available servers.

Origin-based: it routes the flows of class *j* based on the departure rates and the access bandwidth constraints of destination servers, namely using routing probability $u_j^i = \exp(\theta^i \mu_j) / \sum_k \sum_h \exp(\theta^k \mu_h)$. The rationale is that flows of classes with higher departure rate μ_j engage lesser servers' resources, and destination server with higher access constraint θ^i handles more flows per time unit without exceeding its capacity.

Algorithm	2 Adaptive	Load Bal	lancing
-----------	------------	----------	---------

Require: $\epsilon > 0$, episode length *T*

1: **Init:** uniform load balancing

2: **Calculate:** optimal admission policy π^i , i = 1, ..., M

while do
$$\left|u_{j,old}^{i}-u_{j,new}^{i}\right| > \epsilon$$

$$u_{i,old}^{l} \leftarrow u_{i,ne}^{l}$$

- 5: **Improve the load balancing policy:** by (14)
- 6: Learn an optimal admission policy: method in Sec. 5, for fixed episode length *T*
- 7: end while

3:

8: return $u_{j,new}^{l}$

Occupation-based: the routing probability to destination server *j* accounts the servers' state and access capacity

$$u_j^i(x^1,\ldots,x^M,j) = \exp(-x_j^i/\theta_i)\sum_k \exp(-x_j^k/\theta_k)$$

In order to define the routing probabilities u_j^i , this routing policy requires an initial admission policy, obtained using the uniform load balancing. Its consequent evaluation gives the corresponding ergodic occupancy distribution per server and therefore the routing probabilities. A further evaluation step for admission control policy ensures the respect of admission capacity constraints (7).

Adaptive: the last method proposed is based on the use of stochastic gradient ascent methods of the Kiefer-Wolfowitz family [24] to maximize the objective function of the system.

Note how, when the admission policies of each server are fixed, we can establish the following regularity property of the objective function, which ensures convergence:

PROPOSITION 3. Fixed the admission policies for each server, $J_u(\beta)$ is continuously differentiable in the routing probabilities $\{u_i^i\}$.

PROOF. The proof is provided in Appendix C \Box

The joint optimization of (12) is operated using an procedure alternating between two steps. The first one computes the new admission control policy given a fixed load balancing policy, according to the results of Sec. 5. The second step optimizes the load balancing policy for a given admission policy with the following update step

$$u_j^i(t+1) = \Pi \left[u_j^i(t) + \alpha(t)\hat{g}_j^i(t) \right]$$
(14)

where α is a standard step-size sequence and $\Pi[a] = \max(0, \min(a, 1))$ is a projection into [0, 1]. The gradient of the total return, denoted as \hat{g} , is approximated in the symmetric unbiased form [16]

$$\hat{g}_{j}^{i}(t) = \frac{\hat{R}_{\tilde{\pi}}\left(u_{j}^{i}(t) + c(t)\Delta_{j}^{i}(t)\right) - \hat{R}_{\tilde{\pi}}\left(u_{j}^{i}(t) + c(t)\Delta_{j}^{i}(t)\right)}{2c(t)\Delta_{j}^{i}(t)}$$

where *c* is the term of a standard stepsize sequence. $\{\Delta\}$ is a vector part of a sequence of perturbations of i.i.d. components $\{\Delta_j^i, i = 1, ..., M, j = 1, ..., M\}$ with zero mean and where $\mathbb{E}\left[|(\Delta_j^i(t))^{-2}|\right]$ is uniformly bounded. Since we cannot ensure appropriate conditions on the objective function, namely unimodality or convexity, sequence (14) is guaranteed to converge w.p.1 to a local maximum [16].

Overall, the Adaptive Load Balancing procedure is reported in Algorithm 2. When appropriate convergence conditions are reached for fixed admission policies (see Sec. 7), routing probabilities are updated using adaptive load balancing (line 5). Afterwards, new admission policies are calculated according to the new values of the arrival rates $\{Z^i\}$ as described in Sec. 5 (line 6).

The iterative procedure can continue until the convergence condition with respect to routing probabilities $\{u_j^i\}$ is attained (line 3). While this procedure does not necessarily converge to the optimal value of the objective function (12), it is the one showing the best performance among the tested heuristics.

7 NUMERICAL RESULTS

The numerical experiments are divided into three main groups.

The first reported one compares the performance of the learning algorithm introduced in Sec. 5.1 against the state-of-the-art generalpurpose algorithm, namely RCPO [46]. RCPO follows the same template outlined in Algorithm 1: it uses two Neural Networks (NNs) to approximate both the value function (critic) and the policy (actor). In Deep Reinforcement Learning (DRL), NNs act as an interpolator, greatly reducing the number of represented states [30]. RCPO has been implemented to incorporate the full system state S(t) = (X(t), J(t), I(t)) as input for the neural networks. In the second experiment, we investigate how the reward varies as the number of applications installed per server increases. The last experiment performs a comparative analysis of the load balancing policies proposed in Sec. 6. The system parameters for all experiments were randomly sampled from predefined sets: they are provided in Appendix D. Each column in the table represents the sets considered to generate the corresponding data.

Learning the optimal admission policy. The results depicted in Figure 2 illustrate a comparison of the performance among various admission control algorithms. The load balancing policy is uniform. Without loss of generality, the system hosts only one application per flow class, potentially installed across multiple servers. In this first test, the scenario features 10 applications per server, ensuring precisely one application per flow class on each server. The experiments encompassed a total of 20,000 episodes, with policy evaluations conducted every 100 episodes. Due to the heterogeneity of the tested system environments, the reward of each sample is normalized w.r.t. to the unconstrained optimal reward, while the cost is normalized w.r.t. the value of the constraint. The performance of DRCPO is compared with RCPO and also with a naive baseline policy. The baseline policy admits flows only when the server's total occupation is below a specific fixed threshold. The threshold value has been optimized to ensure feasibility while maximizing the reward.

The findings from Figure 2 demonstrate that in the conducted experiments, DRCPO consistently outperforms RCPO in terms of the reward, while also demonstrating better compliance to access bandwidth constraints. Specifically, the results reveal that DRCPO achieves convergence to the optimal solution in fewer than 10⁴ episodes on average, whereas RCPO requires about twice the number of episodes.

Furthermore, when comparing the two SRL approaches with the previously described naive baseline, it becomes apparent that the solution provided by DRCPO yields a reward approximately 15%

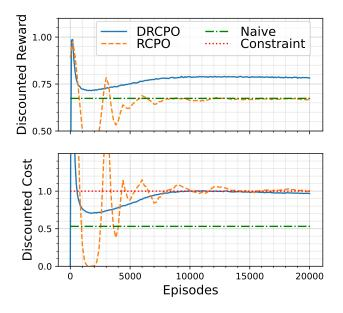


Figure 2: Learning dynamics for the a) discounted reward and b) discounted cost function.

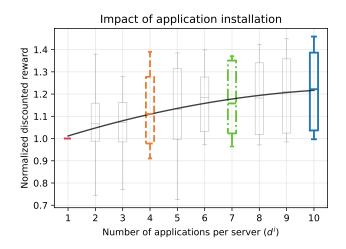


Figure 3: Optimal reward distribution at the increase of the number of applications per server.

higher, while the performance of RCPO are comparable to those of the naive policy based on the total occupation of the server. *Remark. As indicated by these findings, DRCPO attained a reward* 15% higher than the baseline (RCPO) across quite diverse environments. It achieved convergence to the optimal solution in approximately 50% of the learning episodes and exhibited modest memory consumption, since it does not require the use of neural networks. The important performance gain of DRCPO have to be ascribed to the fact that the proposed algorithm is duly tailored to the specific problem structure, thus easily outperforming general purpose SRL solutions.

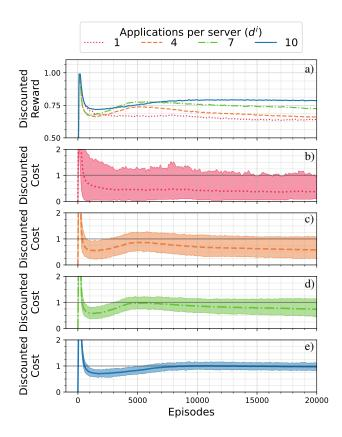


Figure 4: The joint reward and Learning dynamics for various values of d^i ; in (a), (b), (c), (d), and (e) the discounted cost dynamics. Dashed line: median. Upper and lower borders of the shaded regions: server with highest and lowest associated cost, respectively.

Impact of Application Installation. We conduct 20 distinct experiments and analyze a system consisting of 10 servers, flows classes, and applications. We observe the trend followed by the optimal discounted reward as the number k of servers hosting each application increases. It's worth noting that in each experiment, exactly k applications are installed on each server, and each application is installed on exactly k servers.

Although the experiments span all possible values of d^i , Figures 3 and 4 specifically highlight the results for $d^i \in \{1, 4, 7, 10\}$. To facilitate comparison, the same color is maintained for each value throughout the figures in the section. Notably, the linestyle chosen for the case with $d^i = 10$ in Figures 3 and 4 matches the line corresponding to DRCPO in Figure 2, as they represent the same data. Again, in order to compare different results, the values appearing in Figure 3 are normalized with respect to the optimal discounted reward which is obtained, in each experiment, assuming applications are installed on just one server. The plot displays median data values, and a box plot represents the data distribution. Furthermore, a quadratic regression line illustrates the overall trend of the median data. The highest value obtained in each experiment and for each number of applications per server is recorded, ensuring that at least 50% of constraints are respected and any additional violations remain below 5%. This criterion accommodates the tendency of discounted costs to closely approach constraints while occasionally surpassing them.

From Figure 3, we first observe that installing edge applications on all servers appears to be the configuration with best performance across most of the examined experiments. In particular, with just one application per server ($d^i = 1, \forall i$), certain servers end up receiving a disproportionately large volume of flows. This is the case when they host applications interested in flows classes with very high arrival rates (or very low departure rates). As a result, feasibility constraints on the access bandwidth require them to admit only a small fraction of flows. On the other hand, as the number of applications per server increases, load balancing attenuates the presence of such hot-spots. The increase of the long term reward eventually levels off, approaching a plateau as we get closer to the highest possible value, as showed by the black regression line depicting the trend of the median rewards. In particular, in these experiments the mean increase in reward is around 20% passing from $d^i = 1$ to $d^i = 10$.

Finally, Figure 4 provides further insight into the learning dynamics for reward and cost, respectively, for different number of applications per server. The top plot reports on the learning dynamics for the discounted reward, averaged and normalized across all the experiments: it is clear that for higher values of d^{i} the discounted reward is higher and the convergence to an optimal solution is faster. The subsequent plots in Figure 4b/c/d/e represent the learning dynamics of the cost function as the number of applications per server increases, namely for $d^i \in \{1, 4, 7, 10\}$, respectively. In these plots, the upper (lower) boundary of the colored area denotes the dynamics of the cost of the server with highest (lowest) associated cost, which may change as the number of episodes increase. The line in the middle denotes the average cost across all the servers. It is apparent that the difference between the highest cost and the lowest is substantially higher in the case with $d^{i} = 1$, for the same reason previously described. On the contrary, this difference decreases at the increase of d^i . In the extreme case $d^i = 10$ all servers consistently maintain costs proximal to their respective constraints. A higher number of applications per server apparently grants more efficient utilization of available resources, and consequently it increases the discounted rewards across most of the sample data.

Another reason behind the poor performances in the case with lower values of d^i is that, as previously mentioned, the implementation of DRCPO presented here exclusively adopts deterministic policies for practical reasons, while, as indicated in Theorem 1, the optimal policy is stochastic in one state per destination server. The deterministic nature of the sought policy has a particularly adverse effect on the performance of DRCPO, especially for lower values of d^i , as observed in Figure 4. This is likely because the state with the optimal stochastic policy is more frequently visited in these cases. Developing an SRL algorithm that incorporates stochastic policies to address this specific issue, which is notably problematic only in scenarios with low values of d^i , would have been more challenging, slower, and ultimately of limited practical utility for more realistic scenarios involving multiple applications per server. The search for

an efficient method to derive a policy that is stochastic in a single state is left for future work.

Comparing different load balancing policies. The last set of numerical experiments of Figure 5 compares different load balancing policies in a scenario where each server may have different parameters. These experiments examine an increasing number of servers, i.e., $M \in \{3, 5, 7, 10\}$. Once the arrival rates ζ_j from class j are defined, the flow arrival rate per class to a designated server is determined based on the routing policy.

For ease of comparison, the values on the y-axis of Figure 5 are normalized relative to the naive load balancing, which routes flows to all servers uniformly at random, regardless of whether they host applications interested in such flows. Consequently, all displayed values exceed unity.

Figure 5a illustrates the normalized reward per server concerning the increasing average ratio between servers' capacity ψ^i and access capacity θ^i . Notably, for lower values of the ratio ψ/θ , the occupation-based load balancing policy exhibits the best performance. In this scenario, the reward shows a non-increasing trend concerning a server's occupation: with low ψ/θ values, the optimal admission policy tends to admit flows more frequently. Consequently, the occupation-based load balancing policy prioritizes routing flows to underloaded servers, attaining the highest cumulative reward. However, as the ratio per server ψ/θ increases, the performance gap in favour of the adaptive load balancing widens. Finally, both the uniform and origin-based policies yield comparable results across the experiments.

Figure 5b depicts the normalized reward as the number of servers increases. Once again, the adaptive load balancing consistently outperforms all other methods. Furthermore, as the value of *M* increases, the advantage over the naive load balancing widens.

In these experiments, applications installed on each server are interested, on average, in half of the possible flow classes. Consequently, with increasing M, the naive uniform load balancing becomes increasingly inefficient, leading to a significant fraction of flows being discarded. However, it's worth noting that while the adaptive load balancing demonstrates clearly superior performance, this comes at the cost of a larger number of policy evaluation steps.

8 RELATED WORK

Our proposed solution for multi server edge-systems extends early models of *trunk-reservation* for single-server loss systems [6, 32]. There, for a single constraint, the optimal solution is a stairway-type threshold policy [14, 15]. Optimal threshold policies for one-dimensional state-dependent rewards have been studied early on for single queues, see, e.g., [26]. In our case, however, the system is multi-server, rewards are multi-dimensional and state-dependent, so that monotone policies are difficult to characterize beyond the single server case addressed, e.g., in [31].

The works [10, 25, 31, 39] use RL for the admission control of QoS differentiated traffic classes, possibly coupled to resource allocation mechanisms to address their specific resource requirements [25]. More recently, network function chaining for jobs with end-to-end deadlines was addressed in [33]. The authors of [2] provided heuristic QoS guarantees for wireless nodes by cascading admission

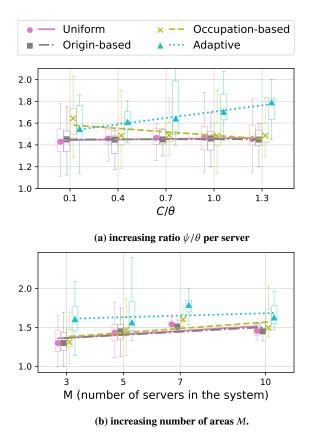


Figure 5: Performance of different load balancing policies; values on the y-axis normalized w.r.t. naive uniform load balancing.

control and resource allocation via DRL. In [37] a multi-server queuing system with a non-linear delay constraint resorts to RL coupled with a Lagrangian-type heuristics. In all those works, and, to the best of the authors' knowledge, in the related literature, the multi-server admission control problem under access network constraints has not been addressed so far. In the edge computing literature, reward decomposition has been used recently for task offloading towards multiple edge servers in [11], but in the unconstrained setting. Conversely, this work leverages the CMDP framework to provide a provably optimal SRL solution via reward decomposition.

9 CONCLUSIONS

Pushed by the surge of edge analytics, the integration of flows from diverse classes poses a significant challenge to existing edge computing architectures. In response, we have introduced a decomposed, constrained Markovian framework for the decentralized admission control of varied information flows. The objective is maximizing the utility of edge applications while accounting for constraints on access network bandwidth and compute capacity. Within this framework, we adopt safe reinforcement learning as the solution concept to derive an optimal policy, even in presence of unknown and highly heterogeneous system parameters. Leveraging the structure of the underlying Markovian model, our proposed solution outperforms stateof-the-art approximated deep reinforcement learning approaches, reducing significantly the number of required learning episodes for convergence. Moreover, our novel reward decomposition method, DRCPO, attains an optimal admission policy.

This work marks an initial step in the field of admission control for edge analytics, opening several directions for future investigation. A particularly challenging one involves developing a comprehensive Markovian model for joint admission control and routing. Furthermore, addressing network constraints beyond edge access capacity requires considering also the core network topology and the requirements of application modules deployed beyond edge servers. Additionally, one could introduce specific application performance metrics into the model. This would permit to obtain specialized admission policies for flow analytic tasks such as video analytics or anomaly detection. In this regard, notable extensions of our model could incorporate the per-flow information content and are left as part of future work.

REFERENCES

- J. Achiam et al. Constrained policy optimization. In Proc. of International Conference on Machine Learning (ICML), 2017.
- [2] H. Afifi, F. J. Sauer, and H. Karl. Reinforcement learning for admission control in wireless virtual network embedding. In Proc. of IEEE ANTS, 2021.
- [3] E. Altman. *Constrained Markov Decision Processes*. Chapman and Hall, 1999.
 [4] E. Altman and A. Schwartz. Adaptive control of constrained Markov chains.
- *IEEE Transactions on Automatic Control*, 36(4), 1991. [5] G. Ananthanarayanan, P. Bahl, and P. B. et al. Real-time video analytics: The
- killer app for edge computing. *IEEE Computer*, 50(10), 2017.
 J. Blanc, P. R. de Waal, P. Nain, et al. Optimal control of admission to a multiserver oueue with two arrival streams. *IEEE Trans. on Automatic Control*, 37(6), 1992.
- [7] N. Borgioli, L. Thi Xuan Phan, F. Aromolo, et al. Real-time packet-based intrusion detection on edge devices. In *Proc. of Cyber-Physical Systems and Internet of Things Week*. 2023.
- [8] V. Borkar. An actor-critic algorithm for constrained Markov decision processes. Elsevier Systems & Control Letters, 54(3), 2005.
- [9] F. Bronzino, P. Schmitt, S. Ayoubi, et al. Traffic refinery: Cost-aware data representation for machine learning on network traffic. *Proc. of the ACM on Measurement* and Analysis of Computing Systems, 5(3):1–24, 2021.
- [10] T. Brown, H. Tong, and S. Singh. Optimizing admission control while ensuring quality of service in multimedia networks via reinforcement learning. *Proc. of NIPS*, 11, 1998.
- [11] X. Chen, H. Zhang, C. Wu, S. Mao, et al. Optimized computation offloading performance in virtual edge computing systems via deep reinforcement learning. *IEEE Internet of Things Journal*, 6(3), 2018.
- [12] L. Cherkasova and P. Phaal. Session-based admission control: A mechanism for peak load management of commercial web sites. *IEEE Trans. Comput.*, 51(6), 2002.
- [13] A. Choudhary and S. Chaudhury. Video analytics revisited. *IET Computer Vision*, 10(4), 2016.
- [14] X. Fan-Orzechowski and E. A. Feinberg. Optimality of randomized trunk reservation for a problem with a single constraint. *Advances in Applied Probability*, 38(1), 2006.
- [15] E. A. Feinberg and M. I. Reiman. Optimality of randomized trunk reservation. Probability in the Engineering and Informational Sciences, 8(4), 1994.
- [16] M. Fu and S. Hill. Optimization of discrete event systems via simultaneous perturbation stochastic approximation. *IIE Transactions*, 29(3), 1997.
- [17] M. Hu, Z. Luo, A. Pasdar, et al. Edge-based video analytics: A survey. arXiv preprint arXiv:2303.14329, 2023.
- [18] J. Huang, B. Lv, Y. Wu, et al. Dynamic admission control and resource allocation for mobile edge computing enabled small cell network. *IEEE Transactions on Vehicular Technology*, 71(2), 2022.
- [19] C. Hung, G. Ananthanarayanan, and P. e. a. Bodik. Videoedge: Processing camera streams using hierarchical clusters. In *Proc. of the IEEE/ACM Symposium on Edge Computing (SEC)*, 2018.
- [20] J. Jiang, G. Ananthanarayanan, P. Bodik, et al. Chameleon: scalable adaptation of video analytics. In Proc. of ACM SICOMM, 2018.
- [21] Z. Juozapaitis, A. Koul, A. Fern, et al. Explainable reinforcement learning via reward decomposition. In Proc. of IJCAI, 2019.
- [22] L. U. Khan, I. Yaqoob, N. H. Tran, et al. Edge-computing-enabled smart cities: A comprehensive survey. *IEEE Internet of Things Journal*, 7:10200–10232, 2019.
- [23] K. Konstanteli, T. Cucinotta, K. Psychas, et al. Elastic admission control for federated cloud services. *IEEE Transactions on Cloud Computing*, 2(3), 2014.

- [24] H. J. Kushner and G. Yin. Stochastic approximation algorithms and applications. In *Applied Mathematics*. Springer, 1997.
- [25] N. Lilith and K. Dogancay. Using reinforcement learning for call admission control in cellular environments featuring self-similar traffic. In *Proc. of IEEE TENCON*, 2005.
- [26] S. A. Lippman. Applying a new device in the optimization of exponential queuing systems. *Operations Research*, 23(4), 1975.
- [27] Y. Liu, J. Ding, and X. Liu. Ipo: Interior-point policy optimization under constraints. In *Proc. of AAAI*, 2019.
- [28] Y. Liu, A. Halev, and X. Liu. Policy learning with constraints in model-free reinforcement learning: A survey. In *Proc. of IJCAI*, 2021.
- [29] Q. Luo, S. Hu, C. Li, et al. Resource scheduling in edge computing: A survey. IEEE Communications Surveys & Tutorials, 23(4), 2021.
- [30] H. Mao, M. Alizadeh, I. Menache, et al. Resource management with deep reinforcement learning. In *Proc. of ACM HotNets*, New York, NY, USA, 2016.
- [31] A. Massaro, F. De Pellegrini, and L. Maggi. Optimal trunk-reservation by policy learning. In *Proc. of IEEE INFOCOM*, 2019.
- [32] B. L. Miller. A queueing reward system with several customer classes. *Management science*, 16(3), 1969.
- [33] V. Millnert, J. Eker, and E. Bini. Achieving predictable and low end-to-end latency for a network of smart services. In *Proc. of IEEE GLOBECOM*, 2018.
- [34] C. Pakha, A. Chowdhery, and J. Jiang. Reinventing video streaming for distributed vision analytics. In Proc. of USENIX HotCloud, 2018.
- [35] S. Paternain, L. Chamon, M. Calvo-Fullana, and A. Ribeiro. Constrained reinforcement learning has zero duality gap. Advances in Neural Information Processing Systems, 32, 2019.
- [36] M. L. Puterman. Markov decision processes: discrete stochastic dynamic programming. John Wiley & Sons, 2014.
- [37] M. Raeis, A. Tizghadam, and A. Leon-Garcia. Reinforcement learning-based admission control in delay-sensitive service systems. In *Proc. of IEEE GLOBECOM*, 2020.
- [38] S. J. Russell and A. Zimdars. Q-decomposition for reinforcement learning agents. In Proc. of ICML, 2003.
- [39] S. Senouci, A. Beylot, and G. Pujolle. Call admission control in cellular networks: a reinforcement learning solution. *International journal of network management*, 14(2), 2004.
- [40] M. Seufert, K. Dietz, N. Wehner, et al. Marina: Realizing ml-driven real-time network traffic monitoring at terabit scale. *IEEE Transactions on Network and Service Management*, 2024.
- [41] C. Sue, Y. Hsu, and P. Ho. Dynamic preemption call admission control scheme based on Markov decision process in traffic groomed optical networks. *Journal* of Optical Communications and Networking, 3(4), 2011.
- [42] M. Sultan, L. Marshall, B. Li, et al. Kerveros: Efficient and scalable cloud admission control. In *Proc. of USENIX OSDI*, 2023.
- [43] R. S. Sutton and A. G. Barto. *Reinforcement Learning: An Introduction*. A Bradford Book, Cambridge, MA, USA, 2018.
- [44] R. S. Sutton, J. Modayil, M. Delp, et al. Horde: A scalable real-time architecture for learning knowledge from unsupervised sensorimotor interaction. In *Proc. of* AAMAS, 2011.
- [45] C. Szepesvari. Algorithms for reinforcement learning. Number 9 in Synthesis lectures on artificial intelligence and machine learning. Morgan & Claypool, 2010.
- [46] C. Tessler, D. Mankowitz, and S. Mannor. Reward constrained policy optimization. In Proc. of ICLR, 2019.
- [47] H. van Seijen, M. Fatemi, J. Romoff, et al. Hybrid reward architecture for reinforcement learning. In *Proc. of NIPS*, 2017.
- [48] G. Wan, F. Gong, T. Barbette, et al. Retina: analyzing 100gbe traffic on commodity hardware. In Proc. of the ACM SIGCOMM, pages 530–544, 2022.
- [49] C. Wang, S. Zhang, Y. Chen, et al. Joint configuration adaptation and bandwidth allocation for edge-based real-time video analytics. In *Proc. of IEEE INFOCOM*, 2020.
- [50] J. Wang, Z. Feng, Z. Chen, et al. Bandwidth-efficient live video analytics for drones via edge computing. In *Proc of IEEE/ACM SEC*, 2018.
- [51] W. Wang, Y. Sheng, J. Wang, et al. Hast-ids: Learning hierarchical spatialtemporal features using deep neural networks to improve intrusion detection. *IEEE Access*, 6:1792–1806, 2017.
- [52] C. J. Watkins and P. Dayan. Q-learning. Machine Learning, 8(3/4), 1992.
- [53] H. Zhang, G. Ananthanarayanan, P. Bodik, et al. Live video analytics at scale
- with approximation and {Delay-Tolerance}. In *Proc. of USENIX NSDI*, 2017.W. Zhang, S. Li, L. Liu, et al. Hetero-edge: Orchestration of real-time vision
- applications on heterogeneous edge clouds. In *Proc. of IEEE INFOCOM*, 2019.
 [55] Y. Zhang, J. Liu, C. Wang, et al. Decomposable intelligence on cloud-edge IoT framework for live video analytics. *IEEE Internet of Things Journal*, 7(9), 2020.

A PROOF OF THEOREM 1

Before the actual proof, we need some preliminary results. Let us partition the state space $S = \bigcup_i S^i$ where $S^i = \{s \in S \mid s = (x, j, i), \forall x, \forall j\}$. That is, S^i is the set of states whose destination server is *i*. Let us define $\rho(s, a)$ the stationary state-action distribution. From a know result in CMDP theory [3]

LEMMA 1. An optimal stationary state-action distribution ρ^* for EFAC solves the following dual linear program

$$\underset{\rho(s,a)}{maximize:} \sum_{i=1}^{M} \sum_{s \in \mathcal{S}^{i}, a \in \mathcal{A}(s)} r(s, a) \rho(s, a)$$
(DLP)

subj. to:
$$\sum_{i=1}^{M} \sum_{s \in S^{i}, a \in \mathcal{A}(s)} \rho(s, a) [\delta_{s\underline{s}} - \gamma p(\underline{s}|s, a)] = \beta(\underline{s}), \ \underline{s} \in \mathcal{S}$$
(15)

$$\sum_{s \in \mathcal{S}^{i}, a \in \mathcal{A}(s)} c^{i}(s, a) \rho(s, a) \le \theta_{i}, \ 1 \le i \le M$$
(16)

$$\rho(s,a) \ge 0, \quad \forall (s,a) \in \mathcal{S} \times \mathcal{A}$$
(17)

where β is the initial distribution and $\delta_{s\underline{s}} = 1$ if $s = \underline{s}$ and zero otherwise. The corresponding optimal policy writes, for non transient states, as

$$\pi^*(a|s) = \frac{\rho^*(s,a)}{\sum_{a' \in \mathcal{A}} \rho^*(s,a')}$$
(18)

We now provide the main proof.

PROOF. i. The statement follows directly from a general result for finite CMDPs [3][Thm. 3.8].

ii. When constraint (7) is not active for an optimal policy, an optimal deterministic stationary policy exists [36].

iii. We assume at least one active constraint, otherwise we fall into the case described in ii. We start from an optimal pair π^* and ρ^* solving the dual LP as described Lemma 1. Hence, we iterate an exchange argument over the partition $\{S^i\}$ of the state space in order to obtain a solution which is not worse off and has the required property. Let us consider S^1 without loss of generality, and define the CMDP $\mathcal{M}_o = (S_o, \mathcal{A}, P_o)$ with state space $S_o = S^1$ and with constraint (16) corresponding to $\theta_1 P_1$ where $P_1 = \sum_{s \in S_1, a \in \mathcal{A}(s)} \rho^*(s, a)$. The action set $\mathcal{A}'(s) = \mathcal{A}(s)$ for $s \in S^1$. Finally, the transition probabilities p_o and the transition rewards r_o of \mathcal{M}_o are those induced by π^* for first-return transitions from S_1 into S_1 . Let us consider an optimal solution $\rho_a^*(s, a)$ for the corresponding dual program of \mathcal{M}_o :

$$\underset{\rho_o(s,a)}{\text{maximize:}} \sum_{s \in \mathcal{S}^1, a \in \mathcal{A}(s)} r(s, a) \rho_o(s, a)$$
(DLPo)

subj. to:
$$\sum_{s \in \mathcal{S}^1, a \in \mathcal{A}(s)} \rho_o(s, a) [\delta_{s\underline{s}} - \gamma p_o(\underline{s}|s, a)] = \frac{\beta(\underline{s})}{\beta_1}, \ \underline{s} \in \mathcal{S}^1$$
(19)

$$\sum_{s \in \mathcal{S}^1, a \in \mathcal{A}(s)} c^1(s, a) \rho_o(s, a) \le P_1 \theta_1, \tag{20}$$

$$\rho_o(s, a) \ge 0, \quad \forall (s, a) \in \mathcal{S}_1 \times \mathcal{A}$$
(21)

where distribution $\beta_1 = \sum_{s \in S_1} \beta(s)$. By applying Thm 3.8 in [3] to DLPo, we deduce the existence of an optimal policy $\rho_o^*(s, a)$ for \mathcal{M}_o , which is randomized in at most one state. Now, consider the

normalized distribution $\frac{\rho^*(s,a)}{P_1}$ defined on $S^1 \times \mathcal{A}$: it respects the constraint (20) and solves DLPo. Hence, $\sum_{s \in S^1, a \in \mathcal{A}(s)} r_o(s, a) \rho_o^*(s, a) \geq \sum_{s \in S^1, a \in \mathcal{A}(s)} r_o(s, a) \rho^*(s, a) / P_1.$

We can now define the following state-action probability distribution for the original MDP \mathcal{M} :

$$\rho_o^{\star}(s,a) = \begin{cases} \rho^*(s,a) & \text{if } s \notin \mathcal{S}^1 \\ \rho_o^*(s,a)P_1 & \text{if } s \in \mathcal{S}^1 \end{cases}$$
(22)

Clearly, ρ_{σ}^{\star} is still a solution of DLP. Furthermore it is not worse off $\rho_{\sigma}^{*}(s, a)$, which concludes the proof.

B PROOF OF PROPOSITION 2

PROOF. (Sketch) The convergence of the learning algorithm to the optimal solution requires a stochastic approximation argument. First, [46], a sketch of proof is outlined for the convergence of the template 3-timescale constrained actor-critic learning algorithm in a scenario with discounted reward and a single cost function, without resorting to reward decomposition. However, in the general case with M constraints, this algorithm may not converge to the optimal solution since the studied constrained MDP problem is not convex. Nevertheless, in [35], it is shown that, in general, the CMDP problem, here EFAC, and its corresponding dual problem, here (8), have no duality gap, provided that Slater's condition is satisfied. In particular, the main result there implies that the problem becomes convex in the dual domain. In the context of CMDPs, meeting the Slater's condition translates to having a policy that satisfies all constraints [3]. In our CMDP model, this condition is indeed fulfilled by the feasible policy $\pi \equiv 0$. This establishes the equivalence between the two problems. Hence, [35] guarantees that an optimal solution exists and can be determined, e.g., alternating value iteration and dual gradient ascent when the kernel is known. The convergence of the 3-timescale stochastic approximation iteration is hence proved by applying the ODE method developed in [8] for the case of an actor-critic with multiple constraints. П

C PROOF OF PROPOSITION 3

PROOF. Let consider admission policies $\tilde{\pi}$ fixed for each device and denote as P_u the transition probability matrix of the system. Clearly, all the entries of P_u are differentiable w.r.t. $\{u_j^i\}$, as they depend on the transitions of the single servers and in (1) we could write $\alpha_j^i = u_j^i \zeta_j / Z^i$. To conclude, the objective function can be computed as

$$J_{u}(\beta) = \beta \left(I + \gamma P_{\tilde{\pi}} + \gamma^{2} P_{\tilde{\pi}}^{2} + \dots \right) r_{\tilde{\pi}}$$
(23)

where $r_{\tilde{\pi}}$ is the per-state instantaneous reward vector.

Parameter ?? Figures 3 and 4 Figure 5 [0.95, 1) γ $\{3, 5, 7, 10\}$ MM $\{1,\ldots,M\}$ d^i 10 d^i 10 1 ϕ_d ψ^i $\{20, 21, \ldots, 30\}$ $\{8, \ldots, 16\}$ θ^i $1/(20(1-\gamma))$ $[\psi/10, 3\psi/2]$ u_{j}^{i} -1/M[1, 2) [0, 1.5) ζj [0, 0.2) [0, 0.5) μ_j $i. \frac{M}{j+1}$ $ii. \frac{M}{j+1} \exp\{x_j^i\}$ $iii. \frac{M}{j+1} \exp\{-x_j^i \frac{j}{2M}\}$ $a\exp\{-w_{j,d}\tfrac{b}{M}\}+c$ r(s, 1)

D PARAMETERS OF THE NUMERICAL **EXPERIMENTS IN SECTION 7**

Table 2: System parameters used in the numerical experiments.

 y^i/M

 $a, b \in [1, 5], c \in [0, .1]$

 y^i

c(s, 1)