Sparse Concept Bottleneck Models: Gumbel Tricks in Contrastive Learning

Andrei Semenov¹ Vladimir Ivanov² Aleksandr Beznosikov¹ Alexander Gasnikov¹²

Abstract

We propose a novel architecture and method of explainable classification with Concept Bottleneck Models (CBMs). While SOTA approaches to Image Classification task work as a black box, there is a growing demand for models that would provide interpreted results. Such a models often learn to predict the distribution over class labels using additional description of this target instances, called concepts. However, existing Bottleneck methods have a number of limitations: their accuracy is lower than that of a standard model and CBMs require an additional set of concepts to leverage. We provide a framework for creating Concept Bottleneck Model from pre-trained multi-modal encoder and new CLIP-like architectures. By introducing a new type of layers known as Concept Bottleneck Layers, we outline three methods for training them: with ℓ_1 -loss, contrastive loss and loss function based on Gumbel-Softmax distribution (Sparse-CBM), while final FC layer is still trained with Cross-Entropy. We show a significant increase in accuracy using sparse hidden layers in CLIP-based bottleneck models. Which means that sparse representation of concepts activation vector is meaningful in Concept Bottleneck Models. Moreover, with our Concept Matrix Search algorithm we can improve CLIP predictions on complex datasets without any additional training or fine-tuning. The code is available at: https://github.com/Andron00e/SparseCBM.

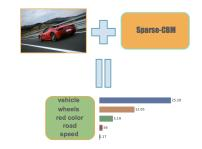


Figure 1: Example of concepts extraction with Sparse-CBM.

1. Introduction

In recent years SOTA (Yu et al., 2023) approaches to image classification have reached a significant accuracy performance. The main benchmark for checking the quality of such models is ImageNet LSVRC (Russakovsky et al., 2015), and the most advanced models are trained from several weeks to months at large-scale datasets like JFT-300M (Sun et al., 2017) and ImageNet-21K (Deng et al., 2009) on many GPU machines. While classic modern solutions, such as ViT (Dosovitskiy et al., 2021) and other Vision Transformer models outperform ResNet-based (He et al., 2015) solutions, although substantially less computational resources are required for pre-training, they still work like a black box. Given a mini-batch of images and necessary labels as the input they produce a ready-made distribution over the class labels. In this case, the goal of Concept Bottleneck Models (Koh et al., 2020) approach is to design models that would answer the questions like: "Why did you choose this particular class?", "Based on what results did you predict it?". This approach is supposed to be extremely useful in domain where explanations are crucial, for instance, in medical applications.

We study models that, firstly, predict an intermediate set of human-understandable concepts and, then, leverage this to predict the final label supported by selected concepts. Building of interpretable neural networks has become more popular with presenting OpenAI CLIP (Radford et al., 2021) model and development of Contrastive Learning techniques (Aljundi et al., 2022). We cannot fail to note the growing multi-modality (Reed et al., 2022; Chen et al., 2023a) trend with its promising results with combining

¹Moscow Institute of Physics and Technology, Moscow, Russia ²Innopolis University, Russia, Innopolis. Correspondence to: Andrei Semenov <semenov.andrei.v@gmail.com>, Vladimir Ivanov <v.ivanov@innopolis.ru>, Aleksandr Beznosikov <beznosikov.an@phystech.edu>, Alexander Gasnikov <gasnikov@yandex.ru>.

several modalities such as text, audio, video to build one model able to solve many downstream tasks. Studies of Concept Bottleneck models and Contrastive Learning also implies multi-modality (between image-text pairs) both in supervised (Khosla et al., 2021) and unsupervised (Gao et al., 2022a) settings, and even comes in handy for Reinforcement Learning applications (Srinivas et al., 2020).

1.1. Contrastive Learning

Our work is based mostly on Contrastive Representation Learning approaches to classification task, when the main goal is to learn an embedding space so that the similar samples make stay closer, while the dissimilar ones are far apart. In case of Contrastive Learning, we aim to learn a joint latent space of image and text embeddings as CLIP, ALIGN (Jia et al., 2021), BLIP (Li et al., 2022), and LiT (Zhai et al., 2022) do. The softmax-based contrastive loss (Chopra et al., 2005) has become a key objective of pretraining such models. However, recent work (Zhai et al., 2023) has shown an ability to outperform previous results with sigmoid loss pre-training, which requires significantly less memory and, thus, enables training of locked-image model from (Zhai et al., 2022) with much bigger batch size. Most of Contrastive Learning methods are applied in data augmentation, but not only for images in computer vision purposes. Prior works (Wei & Zou, 2019; Kobayashi, 2018; Fang et al., 2020; Shen et al., 2020) have shown how text can be augmented without altering the whole semantics of a sentence.

1.2. Classification with Concept Bottleneck

Introduced by (Koh et al., 2020), Concept Bottleneck Models became a popular branch in explainable AI. General idea and pipeline of training bottlenecks are quite intuitive: instead of solving a task of interest directly, let us divide the main problem into smaller parts and retrieve the most meaningful concepts from them. As concepts we can consider any human-understandable information. For instance, when trying to classify a broken arm, orthopedic surgeon looks for special vision patterns, e.g., cracks on the bones, unrealistic crooks of arms etc. CBMs are trained to predict human-understandable concepts at first, and later, to make a final decision based on received concepts. It is worthy that for this very needs end-to-end training is not compulsory, many prior works we refer to in Section 2 introduce their frameworks to build CBM from existing pre-trained featureextractors. What is the advantage of CBM if the accuracy has worsened compared to typical classifier? Lower performance is certainly a key issue in bottleneck NNs, but instead, we try to leverage this parameter to define a trade-off between model's accuracy performance and interpretability. By constraining the model to rely on an intermediate set of concepts and final predictions from a Fully Connected (FC)

layer we can:

- $\frac{\text{Explain what information does the model perceive as}}{\text{more/less important for classifying an input.}}$
- <u>Understand</u> why model makes a particular mistake: to determine which concepts were given the wrong priority.

The above mentioned benefits of general Concept Bottleneck Models are followed by key restrictions:

- Concepts preparation: Training CBMs require a labels marked with additional concepts, which is time consuming and expensive to collect.
- <u>Performance:</u> It is not promising in practice to use models which are lower in accuracy then unrestricted ones.
- Editing model: Common problem raised in Concept Bottleneck Model's approach is unavailability to holistically intervene in model itself. Prior work (Yuksekgonul et al., 2023) demonstrates methods of humanguided feedback, while (Oikarinen et al., 2023) relies on TCAV(Kim et al., 2018) which still pays attention to local model's mistakes in case when CBM is not learned in end-to-end manner. While usually users would like to get pre-trained CLIP-like model and create a bottleneck one above it. Therefore, this question still remains open.

1.3. Contributions

In this paper, we contribute to a better understanding of latter approaches to image classification with CBMs. In particular, we discover a capabilities of CBMs trained in self-supervised manner and reveal a significant growth of performance with models that generate a sparse inner representation. We seek to uncover previously hidden capabilities of raw CLIP-like models with introduced in Section 4.2 "zero-training" algorithm with proposed in Section 4.3 framework. Only by leveraging dot-product scores of CLIP we can make our model more interpretable in sense of relying on intermediate set of concepts. Moreover, all our approaches support manual concept generation. We formulate our further framework as a special case of contrastive fine-tuning, when pre-trained models are then fine-tuned via contrastive objective functions (Weng, 2021).

Instead of developing a specific-case architectures, we seek contrastive fine-tuning algorithms that can work with general framework of creating Concept Bottleneck from a pretrained multi-modal encoder. Furthermore, our approach relies on some previously introduced frameworks with a change in the objectives that hidden layers are trained with. Notably, since a backbone model's structure is wellparallelizable, our CBMs can be maintained by vertical or data parallelism with relative ease. This allows us to design a bottleneck that can solve its task more effectively.

We summarize the main contributions of our work as follows:

(<u>Contribution 1</u>) We formally define an algorithm to improve the accuracy of CLIP and at the same time make model more interpretable. We also provide a CLIP latent space analysis and how concepts affect it.

(<u>Contribution 2</u>) Based on our analysis, we formulate a framework for building CBM: novel architecture and training method which includes a contrastive fine-tuning of additional layers. We implement an automatic concept set generation based on provided dataset and contrastive variants of our loss functions, thus, our framework facilitates the training of new layers.

(Contribution 3) We demonstrate the efficiency of Sparse-CBM (see Section 4.5) method by running our architecture on ImageNet (Russakovsky et al., 2015), CUB-200 (Wah et al., 2011), Places365 (Zhou et al., 2018), CIFAR100 and CIFAR10 (Krizhevsky, 2009) datasets. As a result, Sparse-CBM outperforms a prior Laber-free (Oikarinen et al., 2023) work at several of them and achieves an accuracy of 80.02% on CUB-200.

2. Related Work

Approaches to Image Classification with Concept Bottleneck models is a rapidly developing field due to mentioned in Section 1.2 benefits of their capabilities to be interpreted, then, many sufficient methods has already been introduced. Early works of (Koh et al., 2020; Losch et al., 2019; Marcos et al., 2020) proposes to train CNN (LeCun et al., 2010) and create an additional laver before the last fully connected layer where each neuron corresponds to a human interpretable concept. Since bottleneck models suffer from the need to prepare a set of concepts, finding an efficient method to create a set of supported concepts is a necessary issue to solve. Prior works on Label-free, Post-hoc CBM and LaBo (Oikarinen et al., 2023; Yuksekgonul et al., 2023; Yang et al., 2023) establish a trend towards creating frameworks (how to convert an existing model to concept bottleneck one) instead of learning models from scratch. They also show methods of creating a set of sufficient concepts and introduce new metrics in classification with CBM. Since a well-prepared set of concepts is a key ingredient of the CBM problem, (Schwalbe, 2022) suggest a general survey on methods that leverage concepts embeddings. Among other things, the authors of (Oikarinen et al., 2023) train model with two algorithms: classifier's head with GLM-SAGA (Wong et al., 2021) solver and bottleneck layers with variants of cosine similarity, which is close to our pipeline. (Menon & Vondrick, 2023) report to a method which do not

require training of the basic model, instead, they ask CLIP for specific pattern and find a final class with proposed formula, while (Oikarinen & Weng, 2023) proposes a way to describe neurons of CLIP hidden layers. (Gao et al., 2022b) suggests building an input pyramid with different semantic levels for each modality and aligning visual and linguistic elements in a hierarchy, which is convenient for object detection. (Wong et al., 2021) introduces an idea to keep final FC layer sparse, thus, making it more interpretable. (Kazmierczak et al., 2023) intervenes into the CLIP latent space and shows it can be effectively modeled as a mixture Gaussians. We also mention that in recent work (Alukaev et al., 2023) proposes to use Gumbel sigmoid after a feature extractors (for concepts and images) that produced a sparse concept representation. The idea of sparsity also finds its continuation in (Panousis & Chatzis, 2023), where authors introduce a new type of Local Winner-Takes-All (Panousis et al., 2019) based layers, that arise activation sparsity. Prior works on sparsity are also similar to ours but we, in turn, create a contrastive loss variants for CBM training.

3. Preliminaries

In this section, we provide all the notation necessary to introduce our methods of training Concept Bottleneck models.

Notation. We primarily work with OpenAI CLIP, it consists of two encoders, one for images and another for text. These encoders allow us to obtain a vector representation for both types of data in a multidimensional space of the same dimension (typically 512). Therefore, we provide the following notation. We refer to $f_{\rm T}(t,\theta)$ as output of text encoder $f_{\rm T}$, i.e., text embeddings of a batch of text examples t. By θ we mean the parameters of the text encoder, if it is not trainable, we omit these parameters. Also, since in most experiments we tune only a small number of weights of the original CLIP model (see Table 2), and only fully train new embedded layers, for simplicity we specify the weights of θ with the same symbol for both encoders. Given a mini-batch of images x we use $f_{I}(x, \theta)$ for image encoder f_{I} output, i.e., embeddings of input images, each of dimension of 512 for the main configurations of the CLIP model. \langle , \rangle refers to scalar (dot) product, by \times we denote a Cartesian product of two sets. For vectors, ||z|| is the norm on the vector space which z belongs to. As a rule, we mean by this designation the 2-norm for vectors from \mathbb{R}^n or Frobenius norm for matrices from $\mathbb{R}^{m \times n}$, until otherwise stated.

4. Problem Statement and Main Results

In this section, we present our algorithm and a framework for building CBM. The algorithm presented in Section 4.2 provides an increase in the accuracy of CLIP along with its interpretability, whereas the framework (see Section 4.3) ensure a contrastive fine-tuning of the backbone bimodal encoder.

4.1. Problem Statement

Along with the Image Classification task, we formalize the classification with **Concept Bottleneck**. Given the image and text encoders, we intend to learn an additional projection from the embedding space provided by the encoders into the vector space corresponding to the representation of image concepts, and, after that, learn a final projection to obtain class labels probabilities. We intend to learn the following mapping: $x \times t \to \omega \to l$, according to *Notation* 3: x stands for image domain, t means a textual concepts, while ω and l are concepts representation and class labels correspondingly. Which is different from standard $x \to \omega \to l$ scheme because we are able to create concepts t in automated way.

4.2. Concept Matrix Search algorithm

We introduce the Concept Matrix Search (CMS) algorithm, which uses CLIP's capabilities to represent both images and texts data in joint latent space of the same dimension. At first, we formulate a hypothesis about our data, taking into account how the main CLIP model is trained.

Let us define a set of image embeddings as $I = \{i_1, \ldots, i_{|I|}\}$, where $i_k = f_I(x_k, \theta)$. And as $D = \{d_1, \ldots, d_{|D|}\}$ we define a set of concepts embeddings, where $d_j = f_T(\text{concept}_j, \theta)$, while $C = \{c_1, \ldots, c_{|C|}\}$ is a set of class embeddings, where class labels embeddings are similarly expressed in terms of f_T . We also define two matrices for which our model will compute pairwise imagetexts similarity:

Image-Concept matrix (V-matrix): $\mathcal{V} \in \mathbb{R}^{|I| \times |D|}$, such that $\mathcal{V}_{kl} = \langle i_k, d_l \rangle$.

Class-Concept matrix (T-matrix): $\mathcal{T} \in \mathbb{R}^{|C| \times |D|}$, such that $\mathcal{T}_{kl} = \langle c_k, d_l \rangle$.

Now we can formulate the hypothesis underlying the CMS.

Hypothesis. For $f_{I}(x, \theta)$ and $f_{T}(t, \theta)$ denote a cosine similarity as:

$$\cos(f_{\mathrm{I}}(x,\theta), f_{\mathrm{T}}(t,\theta)) = \frac{\langle f_{\mathrm{I}}(x,\theta), f_{\mathrm{T}}(t,\theta) \rangle}{\|f_{\mathrm{I}}(x,\theta)\| \|f_{\mathrm{T}}(t,\theta)\|}$$

Then,

Given a matrices \mathcal{V} , \mathcal{T} and function $\phi(\mathbf{m}) \colon \mathbb{N}^{|\mathbf{I}|} \to \mathbb{N}^{|\mathbf{C}|}$ that maps the embedding index of an image in \mathcal{V} to the index of its class in \mathcal{T} , we presume:

$$\forall j \neq k \hookrightarrow \cos(\mathcal{V}_{k,\cdot}^{\top},\mathcal{T}_{\phi(k),\cdot}^{\top}) \geq \cos(\mathcal{V}_{k,\cdot}^{\top},\mathcal{T}_{\phi(j),\cdot}^{\top})$$

where $\mathcal{V}_{k,\cdot}, \mathcal{T}_{k,\cdot}$ are the k-th rows of \mathcal{V}, \mathcal{T} respectively.

Algorithm 1 CONCEPT MATRIX SEARCH

- 1: Input: Batch of image embeddings $I_{|B|}$, labels, all classes C and concepts D embeddings.
- 2: Build $\mathcal{V} \in \mathbb{R}^{|\mathbf{B}| \times |\mathbf{D}|}, \mathcal{T} \in \mathbb{R}^{|\mathbf{C}| \times |\mathbf{D}|}$ matrices, store \mathcal{T} .
- 3: for k = 0, 1, 2, ..., |B| 1 do
- 4: for m = 0, 1, 2, ..., |C| 1 do
- 5: Compute and store $\cos(\mathcal{V}_{k}^{\top}, \mathcal{T}_{m}^{\top})$
- 6: end for
- 7: Find $m_{\max} = \max_{m} \cos(\mathcal{V}_{k,\cdot}^{\top}, \mathcal{T}_{m,\cdot}^{\top})$
- 8: **if** $label(k) = m_{max}$ **then**
- 9: the hypothesis has been proven, increase Accuracy 10: **else**
- 11: the hypothesis has been disproved
- 12: end if

13: end for

14: **return** Mean accuracy

Simply, the *hypothesis* states that for all possible classes, the vector of similarities between the true class and all concepts should be the closest to the vector of similarities of the image of this very class and all concepts. $\mathcal{V}_{k,.}^{\top}$ vector is obtained by computing the cosine similarity between i_k embedding and each of the concept's embeddings in D.

CMS algorithm. Having formulated the *hypothesis*, we provide an effective method for testing it using Algorithm 1. In order to reduce computational costs and memory, we propose in Algorithm 1 to process the matrix \mathcal{V} in batches of batch size |B| < |I|. Note that actually we do not run two loops, but use the efficient matrix multiplication implemented in PyTorch (Paszke et al., 2019).

Provided algorithm ensures an increase in the interpretability of the original CLIP model without requiring any additional training. A simple demonstration of our method can be seen in Figure 10. In this work, we also discover a concept set influence on CMS accuracy, which is presented in Figure 5, and discussed in experiments (see Section 5.2). We also present an empirical evidence of the CMS *hypothesis* by considering the classification accuracy of each class separately and show the clear dependence on the concepts set ¹.

4.3. Our framework for building CBMs

In this section, we propose a framework that creates Concept Bottleneck Model from pre-trained multi-modal encoder in efficient way with minimum adjusted layers and automated concepts generation for every fine-tuning dataset considered. At first, our CBM builds a model appropriate for image classification, while as a backbone we use bimodal encoder

¹repository link

Concept Bottleneck Model framework

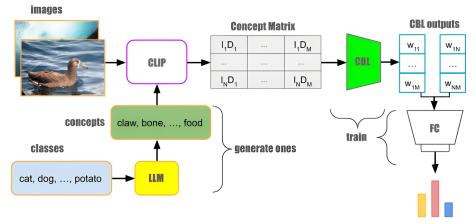


Figure 2: Overview of our CBM framework.

or CLIP-like models that are able to output embeddings or ready-to-use dot-product scores of these embeddings. This means that the final layer of the network is modified based on the number of classes in the dataset. Secondarily, number of concepts and their meaning depend only on labels of dataset and do not changes during further training process. We can summarize building blocks of our framework in the following steps:

- Step 1: Pick a proper multi-modal encoder based model to be a backbone (we mainly use OpenAI CLIP-ViT-L/14²). Then add two linear layers to it, we refer to the first of them as Concept Bottleneck Layer (CBL) as in (Oikarinen et al., 2023), and the second one is the last FC layer.
- Step 2: Pick a dataset, create a set of concepts based on class labels and filter³ undesired concepts.
- Step 3: Pick one from our objective functions mentioned in Sections 4.5, 4.6, 4.4 and two suitable optimizers for obtained architecture (we use Adam (Kingma & Ba, 2017) and AdamW (Loshchilov & Hutter, 2019)).
- Step 4: Learn CBL with picked at the previous step objective and FC with the Cross-Entropy loss.

More specifically. At **Step 1**, we consider a CLIP-like model and add two linear layers to it. For a given batch of input images with **all** created concepts, this model outputs dotproduct scores between a particular image and all concepts, i.e., in terms of the CMS algorithm (Section 4.2), we get a batch size |B| rows of V matrix. These scores show how sensitive are images from 1 to |B| to each concept since more suitable concepts get a higher score from CLIP. The first linear layer, we call it CBL, manages concepts informativity, while the second FC make a final prediction. We keep CBL and FC as matrices of shape $|D| \times |D|$ and $|D| \times |C|$ respectively. The only conceptual difference between these layers is how they are trained. At **Step 2**, we generate a set of concepts. Exactly as (Oikarinen et al., 2023), we do not rely on any human experts and create concepts manually. One common way is to create them via prompting LLMs about class labels and process LLM's output. We ask GPT-3 (Brown et al., 2020), Llama-2⁴ (Touvron et al., 2023) for this purposes. Both models demonstrate a good knowledge of which concepts are more preferable for each class. We ask directly the following:

Prompt 1: "List the most important features for recognizing something as a {label}. Write them one by one."

Prompt 2: "List the things most commonly seen around a {label}. Write them one by one."

Prompt 3: "Give a generalization for the word {label}. Answer with a single sentence."

Also, due to the OpenAI API payment rules and the size of Llama-2 models, we use ConceptNet API (Speer & Havasi, 2013) to create concepts also in automatic manner but with more ease and for free like in (Oikarinen et al., 2023; Yuk-sekgonul et al., 2023). When using ConceptNet we have no opportunity to prompt, instead we use Sentence Transformer (Reimers & Gurevych, 2019) and pick the further concepts with the similar to (Oikarinen et al., 2023) work algorithm:

1) To represent concepts as a few words we delete all concepts that are longer then 30 letters.

2) We delete all concepts that has cosine similarity with classes more than 0,85 cutoff.

²In experiments we use Hugging Face (Wolf et al., 2020) model present at https://huggingface.co/openai/clip-vit-large-patch14.

³In experiments we use 'all-mpnet-base-v2' sentence transformer (Reimers & Gurevych, 2019) present at https://huggingface.co/sentence-transformers/all-mpnet-base-v2.

⁴In experiments we use free Llama-2 version available at Hugging Face hub here.

3) We delete all concepts that has cosine similarity with other concepts more than 0.9 cutoff^5 .

4) We delete the concepts with lower average similarity to other concepts to keep more general concepts.

At **Step 3**, we simply pick the objective functions, we introduce later, to minimize during training of CBL. We insist on using two different objectives and optimizers for CBL and FC. Prior approaches (Yuksekgonul et al., 2023; Oikarinen et al., 2023) train CBL according to the *independent bottleneck* schema introduced at (Koh et al., 2020): which means, they firstly train layers which represents concepts activations, and then train a final classifier.

At **Step 4**, we, in turn, offer to apply a *sequential bottleneck* schemes: let us train these layers at the same time but apply FC optimizer to all trainable network parameters except of CBL which trains only with its own optimizer. Having CLIP outputs $\psi(x,t) = (\langle i, d_1 \rangle, \dots, \langle i, d_{|\mathsf{D}|} \rangle)^\top \in \mathbb{R}^{|\mathsf{D}|}$ with image embedding *i* and concept embedding d_j from a dataset $\mathcal{D} = (x, t, l)$, where *x* stands for visual modality, *t* stands for **all** concept words, and *l* – class name textual description; loss function for CBL \mathcal{L}_{CBL} ; CBL itself $W_{\text{CBL}} \in \mathbb{R}^{|\mathsf{D}| \times |\mathsf{D}|}$; and final layer's Cross-Entropy loss and weights $\mathcal{L}_{\text{CE}}, W_{\text{F}} \in \mathbb{R}^{|\mathsf{C}| \times |\mathsf{D}|}$. We can formulate the training period for CBL as follows:

$$\min_{W_{\text{CBL}}} \mathbb{E}_{(x,t,l) \sim \mathcal{D}} \left[\mathcal{L}_{\text{CBL}}(W_{\text{CBL}}\psi(x,t)) \right],$$

and, at the previous backpropagation step, we learn FC layer with

$$\min_{W_{\rm F}} \mathbb{E}_{(x,t,l)\sim\mathcal{D}} \left[\mathcal{L}_{\rm CE}(W_{\rm F}W_{\rm CBL}\psi(x,t),l) \right].$$

Thus, we train both CBL and FC at the same time but gradient updates from Cross-Entropy loss do not affect W_{CBL} which comes in handy during the training of bottleneck layers with ℓ_1 or the Gumbel-Softmax loss functions to make these layers sparse. Here we show that \mathcal{L}_{CE} expects two arguments as a typical supervised loss, while \mathcal{L}_{CBL} requires only one argument as self-supervised loss function. For both equations we use Adam or AdamW optimizers connected to corresponding layers. The key advantage that our framework offers is how to train this CBM with two optimizers: one for each of presented above task; and which loss functions to choose (see Sections 4.4, 4.5). And for ℓ_1 -loss training case we consider a regularization term introduced in Section 4.6.

We provide a scheme of our general framework as an architecture with adjusted layers and concept generation in Figure 2.

4.4. Contrastive-CBM

In this section, we propose a simple adaptation of CLIP loss for training Concept Bottleneck Layers. Using contrastive objective instead of trying to predict the exact words associated with images is a thing that make CLIPbased model popular for zero-shot image classification and image-text similarity. When we create CBM from a pretrained multi-modal encoder and supply it with the necessary set of concepts, we can also freely train its bottleneck layers with the same contrastive loss (Zhai et al., 2023). But in our setup we force CBL to learn by minimizing not the CLIP "image-text" similarity, but bottleneck layer's outputs $W_{\rm CBL}\psi(x,t)$ w.r.t. $W_{\rm CBL}$ parameters. Let |B| a batch size where given a mini-batch of embeddings B = $((i_1, d_1, c_1), \dots, (i_{|B|}, d_{|B|}, c_{|B|}))$. For simplicity, we present the formula in case when number of concepts equals to batch size |D| = |B|. We also denote $\varphi_{\mathbf{k}} \triangleq (\langle i_{\mathbf{k}}, d_1 \rangle, \dots, \langle i_{\mathbf{k}}, d_{|\mathbf{B}|} \rangle)^{\top}$ as a vector of dot-product scores between all concepts (|D| = |B|) and k-th image from batch B. As w_k we define a k-th row of W_{CBL} matrix. Then, our contrastive loss for learning the bottleneck layer can be rewritten as follows:

$$-\frac{1}{2|\mathbf{B}|}\sum_{\mathbf{k}=1}^{|\mathbf{B}|} \left(\log\frac{e^{\alpha\langle w_{\mathbf{k}},\varphi_{\mathbf{k}}\rangle}}{\sum_{\mathbf{j}=1}^{|\mathbf{B}|}e^{\alpha\langle w_{\mathbf{k}},\varphi_{\mathbf{j}}\rangle}} + \log\frac{e^{\alpha\langle w_{\mathbf{k}},\varphi_{\mathbf{k}}\rangle}}{\sum_{\mathbf{j}=1}^{|\mathbf{B}|}e^{\alpha\langle w_{\mathbf{j}},\varphi_{\mathbf{k}}\rangle}}\right)$$

The scalar α is parameterized as $\exp \tilde{\alpha}^6$. We define a "Contrastive-CBM" as a special case of our framework's Concept Bottleneck Model with contrastive objective \mathcal{L}_{CBL} for bottleneck layers of presented above form. We also note that this kind of loss can be effectively implemented for distributed learning (Chen et al., 2023b; Zhai et al., 2023).

4.5. Sparse-CBM

In this section, we propose the main objective function for training our models. Firstly, we define a Gumbel-Softmax distribution (Jang et al., 2017; Maddison et al., 2016) as follows: let z be a categorical variable with probabilities $\pi_1, \dots, \pi_{|D|}$, i.e., |D|-dimensional one-hot vector from probability simplex $\Delta^{|D|-1} \triangleq \{\pi \in \mathbb{R}^{|D|}_+ : \sum_{i=1}^{|D|} \pi_i = 1\}$. Then, Gumbel-Max trick (Gumbel, 1954; Maddison et al., 2015) allows us to sample z from a categorical distribution with class probabilities $\pi = (\pi_1, \dots, \pi_{|D|})$:

$$z = \mathbf{1}\left(rg\max_{k}\left[g_{k} + \log \pi_{k}\right]
ight)$$

where $g_1, \ldots, g_{|D|}$ are i.i.d. samples drawn from Gumbel(0, 1), which, in turn, can be obtained from $u \in Uniform(0, 1)$ by sampling $g = -\log \log u$, (we denote indicator 1 as one-hot function). After applying a softmax

⁵0,85 for "concepts-classes" similarity and 0,9 for "conceptsconcepts" similarity are our hyperparameters obtained empirically, we do not intend to change them in further experiments

 $^{^6}$ In OpenAI CLIP $\tilde{\alpha}=1.155$ which we use for CMS backbone CLIP, while the value of 2.659 is used for CBM

function as a continuous, differentiable approximation to arg max we obtain a Gumbel-Softmax distribution, a continuous distribution over the simplex that can approximate samples from a categorical distribution. Then we intend to build a contrastive loss for CBL outputs as follows:

$$-\frac{1}{2|\mathbf{B}|} \sum_{\mathbf{k}=1}^{|\mathbf{B}|} \left(\log \frac{e^{(\log(\alpha \langle w_{\mathbf{k}}, \varphi_{\mathbf{k}} \rangle) + g_{\mathbf{k}})/\tau}}{\sum_{\mathbf{j}=1}^{|\mathbf{B}|} e^{(\log(\alpha \langle w_{\mathbf{k}}, \varphi_{\mathbf{j}} \rangle) + g_{\mathbf{j}})/\tau}} + \log \frac{e^{(\log(\alpha \langle w_{\mathbf{k}}, \varphi_{\mathbf{k}} \rangle) + g_{\mathbf{k}})/\tau}}{\sum_{\mathbf{j}=1}^{|\mathbf{B}|} e^{(\log(\alpha \langle w_{\mathbf{j}}, \varphi_{\mathbf{k}} \rangle) + g_{\mathbf{j}})/\tau}} \right)$$

We use the provided loss to represent a Concept Bottleneck Layer's logits as a categorical variable, i.e., sparse vectors which are highly interpreted (Wong et al., 2021). With Gumbel-Softmax structure \mathcal{L}_{CBL} achieves a sparse learning of bottleneck layers which increases an interpretability of them: key ingredient to provide a sparsification of CBL output vectors is temperature τ . Presented distribution is smooth for $\tau > 0$, it has a defined gradients w.r.t. w_k parameters. By replacing a categorical samples with Gumbel-Softmax samples we can backpropagate through Concept Bottleneck layers. For low temperatures ($\tau < 0.5$) the expected value of Gumbel-Softmax distribution approaches the expected value of a categorical random variable with the same logits, i.e., becomes a one-hot. As the temperature increases, the expected value converges to a uniform distribution over the categories. In practice, we start at a high temperature and anneal to a small but non-zero temperature. If τ is a learned parameter (rather than annealed via a

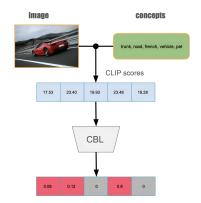


Figure 3: Visualization of Sparse-CBM Concept Bottleneck Layers.

fixed schedule), this scheme can be interpreted as entropy regularization (Szegedy et al., 2015; Pereyra et al., 2017). A high-level explanation and derivation of Gumbel activations can bee seen at (Alexandridis et al., 2022).

4.6. ℓ₁-CBM

We also train Concept Bottleneck with ℓ_1 -loss function. Before (Yuksekgonul et al., 2023) proposed to use elasticnet penalty and (Oikarinen et al., 2023) to use a weighted mean between Frobenius norm and element wise matrix norm. Instead, we show a promising result only with ℓ_1 penalizing. ℓ_1 penalty shows an ability to sparsify a trainable layers: the optimizer tries to minimize the loss by reducing the weights that have a non-zero gradient, this leads to some weights being set to exactly zero, which effectively removes the corresponding features from the output of CBL.

We begin with defining the following optimization problem:

$$\min_{W_{\text{CBL}}} \mathbb{E}_{(x,t,l)\sim\mathcal{D}} \left[\mathcal{L}_{\text{CE}}(W_{\text{F}}W_{\text{CBL}}\psi(x,t),l) + \frac{\lambda}{|\mathbf{D}|} \Omega(W_{\text{CBL}}) \right],$$

where $\Omega(W_{\text{CBL}})$ stands for regularization term. We use:

 $\Omega(W_{\rm CBL}) = \|W_{\rm CBL}\|_1$

with the only one parameterization λ .

5. Experiments

Baseline. Here we provide a basic information about models and algorithms with which we compare ours.

1) We evaluate the effectiveness of described framework (Section 4.3), in particular, Sparse-, Contrastive-, ℓ_1 -CBMs by comparing it with prior Label-free (Oikarinen et al., 2023), Post-hoc CBM (Yuksekgonul et al., 2023), LaBo (Yang et al., 2023) frameworks on the same datasets (Deng et al., 2009; Wah et al., 2011; Krizhevsky, 2009; Zhou et al., 2018) but with different backbone models: while in Labelfree framework experiments conducted with ResNet50 (He et al., 2015) and CLIP(ResNet50) (Radford et al., 2021), we use only CLIP architecture variants as the backbone. We notice, that both frameworks obtain a quite similar concepts because Label-free also include an option to generate concepts using ConceptNet API. Also Label-free model is trained by two algorithms in sequential way: firstly, they train a CBLs with cos-cubed similarity introduced at (Oikarinen et al., 2023), then the last FC layer is trained with GLM-SAGA (Wong et al., 2021) solver. We also present a comparison with Linear Probing, when the one linear layer after the CLIP is trained to perform classification. The detailed explanation of the experiment with probing we show in Appendix A.

2) We evaluate the effectiveness of described Concept Matrix Search algorithm (Section 4.2) by comparing it with prior Visual Classification via Description work which we refer to as "DescriptionCLS" method in Table 2. Both methods are similar in case they are able to discriminate between classes by selecting the one with the highest score provided by some *rule* and both of them do not train any model and leverage only an empirical formulae to predict targets in more interpreted way. Our *rule* is the CMS (see Algorithm 1), while "DescriptionCLS" method relies on the function which gives a score to the class based on how many concepts of this class are sensitive to the image of this very class. Mentioned sensitivity is measured as a log probability that concept pertains to the image in accordance with cosine similarity. CMS also leverages this measure, but it does not create a direct class-concept mapping, instead we make a classification in more general way given only a batch of images and all concepts with classes. Besides, Concept Matrix Search plays a role of more general classifier and we compare them below which is informative since both methods use the same CLIP model as a backbone. Furthermore, it is essential to provide a comparison with zero-shot image classification. In this setting, we treat a batch of images and class names as input to be encoded by CLIP, which, in turn, outputs the Image-Class Matrix. By performing an argmax operation we determine the most related class.

5.1. CBM experiments

Set of concepts. We have generated a large sets: one with 6,500 concepts using Llama-2 and the second with 5,000 concepts using ConceptNet (Speer & Havasi, 2013) API and processed them with 'all-mpnet-base-v2' sentence transformer to find similarity cutt-offs mentioned at **Step 2** (see Section 4.3). For the biggest set we prepared all class labels to create a concepts from them. Moreover, for each dataset, a corresponding set of concepts also provided in Table 1. We call the largest set of concepts "All Concepts" which can be seen in the Figure 5. Each dataset has its own corresponding set of concepts generated from dataset classes according to **Step 2**. For fair comparison, provided in Table 2 models were trained *only* with ConceptNet generated concepts.

Models. CLIP-ViT-L/14 and $B/32^7$ as a backbone for all CBM experiments. Depending on the dataset, the size of these models varies. The smallest one B/32 configuration

Table 1: Dependence of concept setsize on the dataset.

DATASET	# OF CONCEPTS
CIFAR10	120
CIFAR100	944
IMAGENET	4,751
CUB200	926
PLACES365	2,900
"All concepts"	5,051

for CIFAR10 has a size of 151,3 million parameters and 50,000 of trainable parameters, which is equivalent to 0,6GB. The biggest one is L/14 for ImageNet-1K: 455 million parameters; 27,3 million of

trainable parameters and size of 1,81GB. For clarity, we show a precise information in Table 2 (before the training). And in Table 2 we report the results for CLIP-ViT-L/14 configuration.

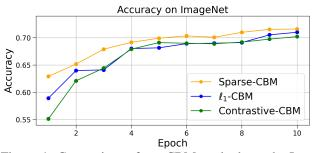


Figure 4: Comparison of our CBM methods on the ImageNet validation subset.

Hardware and Schedule. We trained our models on one machine with 4 NVIDIA A100-SXM4-80GB and A100-PCIE-40GB GPUs, two of each type. For our CBM configurations each training step with default learning rates, and mentioned in Tables 2, 1 data, took less than 1 second for CLIP-ViT-B/32 backbone configuration and slightly longer for CLIP-ViT-L/14. We trained each of Sparse, ℓ_1 , Contrastive-CBMs on ImageNet-1K (Russakovsky et al., 2015) for 20,000 steps which takes a bit more than 5,5 hours for each model (see Figure 9). Our implementations do not depend on specific hardware architectures.

Workload. We support a *sequential bottleneck* scheme from (Koh et al., 2020). Indeed, at first we make a gradient updates of $W_{\rm F}$ and $W_{\rm CBL}$ weights w.r.t. to their parameters independently, and then, during the next forward pass, FC receives as input a logits from the updated CBL. Thus, after an every iteration of CBL and FC minimization problems, a new concept representation is provided for classifier.

5.2. CMS experiments

In this section we compare two algorithms: our CMS 1 and main method proposed in (Menon & Vondrick, 2023). Both use a basic CLIP model capabilities. We test them on the same CLIP-ViT-L/14 configuration. We show a superiority of our method on several datasets which can be seen in Table 3. Authors of (Kazmierczak et al., 2023) measured an accuracy dependence when a particular number of concepts was nullified, and (Chauhan et al., 2023) investigated an impact of several relative concepts. We, instead, have measured an accuracy dependence on different concept sets which are: almost synonims ("concept-class" similarity is 0,95 instead of 0,85), generated by ConceptNet as usual, a one set of many concepts (most of them a useless for CI-FAR10 data), and 3,000 of random generated words. The results are present in Figure 5.

6. Discussion

Table 2 demonstrates the superiority of Sparse-CBM in comparison with Label-free on all datasets except of ImageNet

⁷Mentioned CLIP-ViT-B/32 model can be found at Hugging Face hub https://huggingface.co/openai/clip-vit-base-patch32

Model	CIFAR10	CIFAR100	IMAGENET	CUB200	PLACES365
SPARSE-CBM (OURS)	91.17%	74.88%	71.61%	80.02%	41.34%
ℓ_1 -CBM (OURS)	85.11%	73.24%	71.02%	74.91%	40.87%
CONTRASTIVE-CBM (OURS)	84.75%	68.46%	70.22%	67.04%	40.22%
LABEL-FREE CBM	86.40%	65.13%	71.95%	74.31%	43.68%
POST-HOC CBM (CLIP)	83.34%	57.20%	62.57%	63.92%	39.66%
LABO (FULL-SUPERVISED)	87.90%	69.10%	70.40%	71.80%	39.43%
LINEAR PROBING	96.12%	80.03%	83.90%	79.29%	48.33%

Table 2: Comparison of Bottleneck model's performance on main classification datasets. We see an improvement of our Sparse-CBM over other architectures on CIFAR10, CIFAR100 and CUB200 datasets.

Table 3: Comparison of CMS and "DescriptionCLS" performance on main datasets.

Method	CIFAR10	CIFAR100	IMAGENET	CUB200	PLACES365
CONCEPT MATRIX SEARCH (OURS)	85.03%	62.95%	77.82%	65.17%	39.43%
DESCRIPTIONCLS	81.61%	68.32%	75.00%	63.46%	40.55%
ZERO-SHOT	81.79%	52.84%	76.20%	62.63%	41.12%

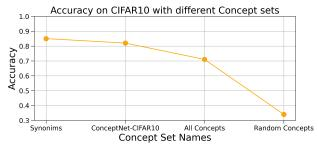


Figure 5: Dependence of CMS accuracy on a concept set. and Places365. Moreover, Contrastive-CBM has the lowest overall score. We interpret these observations as follows:

1) Due to Table 1, the proportion between CBL size and FC size differs. While datasets such as CIFAR10, CIFAR100 contain \approx 10 times more concepts than classes, this number, and therefore layers size proportion, is around 4.6–4.7 times larger for ImageNet and Places365. We insist that the sparsity of inner layers brings more benefits with an increase of CBL dimension compared to the output dimension of last fully connected layer.

2) Contrastive-CBM method lacks the interpretability of concept representation, i.e., sparsity of CBL (see a deatailed comparison of its interpretability in Appendix D.2). We also refer to the CMS algorithm and show a decrease in accuracy depending on the "quality" of concepts, which makes our method, and similar ones, less universal. On the other hand, with "good" set of concepts for each dataset we show that CMS outperforms Zero-shot CLIP. Which show us that the model gets additional "confidence" when predicting not only the most similar class, but also when obtaining several significant concepts per image.

6.1. Ablation study

Components introduced in our framework cause a drop of final performance in comparison to Linear Probing (see **??**) while ensuring interpretability which we present in Ap-

pendix D.2. Our method and its intuition of making inner representation more sparse are clear, and it turns out to be a promising extraction of meaningful concepts. Nevertheless, "hard" (i.e., making samples directly one-hot) sampling in contrastive Gumbel-Softmax loss rather harms the performance of Sparse-CBM than makes it better. At the same time, Contrastive-CBM performs a double softmax on CBL which ensures no sparsity and achieves poorer result in accuracy which, again, claims our hypothesis about the utility of sparse inner representations. Both of CBM framework and CMS method rely on the generated set of concepts. With concepts that are better tailored to dataset we show higher results in terms of classification accuracy, on the other hand, we want to keep concepts more diverse which is empirically defined in Section 4.3 and in the prior (Oikarinen et al., 2023) work, then, it is not essential for us to change the amount of concepts manually, we would rather keep the generated ones.

6.2. Limitations

In addition to the achieved accuracy performance, we report main limitations of our framework and Algorithm 1. LLM proposed in the CBM framework still does not affect the classification process, i.e., it does not support concept generation over time and only works at **Step 2**. Both CMS and CBM variants do not modify the CLIP latent space which makes our approach less versatile. Although we contribute to understanding of sparse CBLs, the effectiveness of bottleneck models with also sparse FC is still uncovered. The same applies to the problem of editing the Concept Bottleck in end-to-end manner (see Section 1.2). Finally, CMS method can be useful as an add-on to CLIP, but, in the long run, cannot compete with CBM approaches due to the situation shown in Figure 5.

Impact Statement

This paper presents work whose goal is to advance the field of Machine Learning. There are many potential societal consequences of our work, none of which we feel must be specifically highlighted here.

References

- Alexandridis, K. P., Deng, J., Nguyen, A., and Luo, S. Longtailed instance segmentation using gumbel optimized loss, 2022.
- Aljundi, R., Patel, Y., Sulc, M., Olmeda, D., and Chumerin, N. Contrastive classification and representation learning with probabilistic interpretation, 2022.
- Alukaev, D., Kiselev, S., Pershin, I., Ibragimov, B., Ivanov, V., Kornaev, A., and Titov, I. Cross-modal conceptualization in bottleneck models. In *Proceedings of the 2023 Conference on Empirical Methods in Natural Language Processing*. Association for Computational Linguistics, 2023. doi: 10.18653/v1/2023.emnlp-main. 318. URL http://dx.doi.org/10.18653/v1/2023.emnlp-main.318.
- Brown, T. B., Mann, B., Ryder, N., Subbiah, M., Kaplan, J., Dhariwal, P., Neelakantan, A., Shyam, P., Sastry, G., Askell, A., Agarwal, S., Herbert-Voss, A., Krueger, G., Henighan, T., Child, R., Ramesh, A., Ziegler, D. M., Wu, J., Winter, C., Hesse, C., Chen, M., Sigler, E., Litwin, M., Gray, S., Chess, B., Clark, J., Berner, C., McCandlish, S., Radford, A., Sutskever, I., and Amodei, D. Language models are few-shot learners, 2020.
- Chauhan, K., Tiwari, R., Freyberg, J., Shenoy, P., and Dvijotham, K. Interactive concept bottleneck models, 2023.
- Chen, L., Li, J., Dong, X., Zhang, P., He, C., Wang, J., Zhao, F., and Lin, D. Sharegpt4v: Improving large multi-modal models with better captions, 2023a.
- Chen, Y., Qi, X., Wang, J., and Zhang, L. Disco-clip: A distributed contrastive loss for memory efficient clip training, 2023b.
- Chopra, S., Hadsell, R., and LeCun, Y. Learning a similarity metric discriminatively, with application to face verification. In 2005 IEEE Computer Society Conference on Computer Vision and Pattern Recognition (CVPR'05), volume 1, pp. 539–546 vol. 1, 2005. doi: 10.1109/CVPR.2005.202.
- Deng, J., Dong, W., Socher, R., Li, L.-J., Li, K., and Fei-Fei, L. Imagenet: A large-scale hierarchical image database. In 2009 IEEE Conference on Computer Vision and Pattern Recognition, pp. 248–255, 2009. doi: 10.1109/CVPR.2009.5206848.

- Dosovitskiy, A., Beyer, L., Kolesnikov, A., Weissenborn, D., Zhai, X., Unterthiner, T., Dehghani, M., Minderer, M., Heigold, G., Gelly, S., Uszkoreit, J., and Houlsby, N. An image is worth 16x16 words: Transformers for image recognition at scale, 2021.
- Fang, H., Wang, S., Zhou, M., Ding, J., and Xie, P. Cert: Contrastive self-supervised learning for language understanding, 2020.
- Gao, T., Yao, X., and Chen, D. Simcse: Simple contrastive learning of sentence embeddings, 2022a.
- Gao, Y., Liu, J., Xu, Z., Zhang, J., Li, K., Ji, R., and Shen, C. Pyramidclip: Hierarchical feature alignment for visionlanguage model pretraining, 2022b.
- Gumbel, E. J. Statistical theory of extreme values and some practical applications : A series of lectures. 1954. URL https://api.semanticscholar. org/CorpusID:125881359.
- He, K., Zhang, X., Ren, S., and Sun, J. Deep residual learning for image recognition, 2015.
- Jang, E., Gu, S., and Poole, B. Categorical reparameterization with gumbel-softmax, 2017.
- Jia, C., Yang, Y., Xia, Y., Chen, Y.-T., Parekh, Z., Pham, H., Le, Q. V., Sung, Y., Li, Z., and Duerig, T. Scaling up visual and vision-language representation learning with noisy text supervision, 2021.
- Kazmierczak, R., Berthier, E., Frehse, G., and Franchi, G. Clip-qda: An explainable concept bottleneck model, 2023.
- Khosla, P., Teterwak, P., Wang, C., Sarna, A., Tian, Y., Isola, P., Maschinot, A., Liu, C., and Krishnan, D. Supervised contrastive learning, 2021.
- Kim, B., Wattenberg, M., Gilmer, J., Cai, C., Wexler, J., Viegas, F., and Sayres, R. Interpretability beyond feature attribution: Quantitative testing with concept activation vectors (tcav), 2018.
- Kingma, D. P. and Ba, J. Adam: A method for stochastic optimization, 2017.
- Kobayashi, S. Contextual augmentation: Data augmentation by words with paradigmatic relations, 2018.
- Koh, P. W., Nguyen, T., Tang, Y. S., Mussmann, S., Pierson, E., Kim, B., and Liang, P. Concept bottleneck models, 2020.
- Krizhevsky, A. Learning multiple layers of features from tiny images. pp. 32-33, 2009. URL https://www.cs.toronto.edu/~kriz/ learning-features-2009-TR.pdf.

- LeCun, Y., Kavukcuoglu, K., and Farabet, C. Convolutional networks and applications in vision. In *Proceedings of* 2010 IEEE International Symposium on Circuits and Systems, pp. 253–256, 2010. doi: 10.1109/ISCAS.2010. 5537907.
- Li, J., Li, D., Xiong, C., and Hoi, S. Blip: Bootstrapping language-image pre-training for unified vision-language understanding and generation, 2022.
- Losch, M., Fritz, M., and Schiele, B. Interpretability beyond classification output: Semantic bottleneck networks, 2019.
- Loshchilov, I. and Hutter, F. Decoupled weight decay regularization, 2019.
- Maddison, C. J., Tarlow, D., and Minka, T. A* sampling, 2015.
- Maddison, C. J., Mnih, A., and Teh, Y. W. The concrete distribution: A continuous relaxation of discrete random variables. *CoRR*, abs/1611.00712, 2016. URL http://arxiv.org/abs/1611.00712.
- Marcos, D., Fong, R., Lobry, S., Flamary, R., Courty, N., and Tuia, D. Contextual semantic interpretability. In *Proceedings of the Asian Conference on Computer Vision* (ACCV), November 2020.
- Menon, S. and Vondrick, C. Visual classification via description from large language models. *ICLR*, 2023.
- Oikarinen, T. and Weng, T.-W. Clip-dissect: Automatic description of neuron representations in deep vision networks, 2023.
- Oikarinen, T., Das, S., Nguyen, L. M., and Weng, T.-W. Label-free concept bottleneck models. In *The Eleventh International Conference on Learning Representations*, 2023. URL https://openreview.net/forum? id=FlCq47MNvBA.
- Panousis, K. P. and Chatzis, S. Discover: Making vision networks interpretable via competition and dissection, 2023.
- Panousis, K. P., Chatzis, S., and Theodoridis, S. Nonparametric bayesian deep networks with local competition, 2019.
- Paszke, A., Gross, S., Massa, F., Lerer, A., Bradbury, J., Chanan, G., Killeen, T., Lin, Z., Gimelshein, N., Antiga, L., Desmaison, A., Köpf, A., Yang, E., DeVito, Z., Raison, M., Tejani, A., Chilamkurthy, S., Steiner, B., Fang, L., Bai, J., and Chintala, S. Pytorch: An imperative style, high-performance deep learning library, 2019.

- Pereyra, G., Tucker, G., Chorowski, J., Łukasz Kaiser, and Hinton, G. Regularizing neural networks by penalizing confident output distributions, 2017.
- Radford, A., Kim, J. W., Hallacy, C., Ramesh, A., Goh, G., Agarwal, S., Sastry, G., Askell, A., Mishkin, P., Clark, J., Krueger, G., and Sutskever, I. Learning transferable visual models from natural language supervision, 2021.
- Reed, S., Zolna, K., Parisotto, E., Colmenarejo, S. G., Novikov, A., Barth-Maron, G., Gimenez, M., Sulsky, Y., Kay, J., Springenberg, J. T., Eccles, T., Bruce, J., Razavi, A., Edwards, A., Heess, N., Chen, Y., Hadsell, R., Vinyals, O., Bordbar, M., and de Freitas, N. A generalist agent, 2022.
- Reimers, N. and Gurevych, I. Sentence-bert: Sentence embeddings using siamese bert-networks. In *Proceedings* of the 2019 Conference on Empirical Methods in Natural Language Processing. Association for Computational Linguistics, 11 2019. URL https://arxiv.org/ abs/1908.10084.
- Reimers, N. and Gurevych, I. Making monolingual sentence embeddings multilingual using knowledge distillation. In *Proceedings of the 2020 Conference on Empirical Methods in Natural Language Processing*. Association for Computational Linguistics, 11 2020. URL https: //arxiv.org/abs/2004.09813.
- Russakovsky, O., Deng, J., Su, H., Krause, J., Satheesh, S., Ma, S., Huang, Z., Karpathy, A., Khosla, A., Bernstein, M., Berg, A. C., and Fei-Fei, L. Imagenet large scale visual recognition challenge, 2015.
- Schwalbe, G. Concept embedding analysis: A review, 2022.
- Shen, D., Zheng, M., Shen, Y., Qu, Y., and Chen, W. A simple but tough-to-beat data augmentation approach for natural language understanding and generation, 2020.
- Speer, R. and Havasi, C. Conceptnet 5: A large semantic network for relational knowledge. *The people's web meets NLP, theory and applications of natural language processing*, pp. 161–176, 02 2013. doi: 10.1007/978-3-642-35085-6_6.
- Srinivas, A., Laskin, M., and Abbeel, P. Curl: Contrastive unsupervised representations for reinforcement learning, 2020.
- Sun, C., Shrivastava, A., Singh, S., and Gupta, A. Revisiting unreasonable effectiveness of data in deep learning era, 2017.
- Szegedy, C., Vanhoucke, V., Ioffe, S., Shlens, J., and Wojna, Z. Rethinking the inception architecture for computer vision, 2015.

- Touvron, H., Lavril, T., Izacard, G., Martinet, X., Lachaux, M.-A., Lacroix, T., Rozière, B., Goyal, N., Hambro, E., Azhar, F., Rodriguez, A., Joulin, A., Grave, E., and Lample, G. Llama: Open and efficient foundation language models, 2023.
- van der Maaten, L. and Hinton, G. Visualizing data using tsne. Journal of Machine Learning Research, 9(86):2579-2605, 2008. URL http://jmlr.org/papers/v9/ vandermaaten08a.html.
- Wah, C., Branson, S., Welinder, P., Perona, P., and Belongie,S. *The Caltech-UCSD Birds-200-2011 Dataset*. Jul 2011.
- Wei, J. and Zou, K. Eda: Easy data augmentation techniques for boosting performance on text classification tasks, 2019.
- Weng, L. Contrastive representation learning. *lilianweng.github.io*, May 2021. URL https://lilianweng.github.io/posts/ 2021-05-31-contrastive/.
- Wolf, T., Debut, L., Sanh, V., Chaumond, J., Delangue, C., Moi, A., Cistac, P., Rault, T., Louf, R., Funtowicz, M., Davison, J., Shleifer, S., von Platen, P., Ma, C., Jernite, Y., Plu, J., Xu, C., Scao, T. L., Gugger, S., Drame, M., Lhoest, Q., and Rush, A. M. Huggingface's transformers: State-of-the-art natural language processing, 2020.
- Wong, E., Santurkar, S., and Madry, A. Leveraging sparse linear layers for debuggable deep networks. In Meila, M. and Zhang, T. (eds.), Proceedings of the 38th International Conference on Machine Learning, volume 139 of Proceedings of Machine Learning Research, pp. 11205–11216. PMLR, 18–24 Jul 2021. URL https://proceedings.mlr.press/ v139/wong21b.html.
- Yang, Y., Panagopoulou, A., Zhou, S., Jin, D., Callison-Burch, C., and Yatskar, M. Language in a bottle: Language model guided concept bottlenecks for interpretable image classification, 2023.
- Yu, X., Xue, Y., Zhang, L., Wang, L., Liu, T., and Zhu, D. Noisynn: Exploring the influence of information entropy change in learning systems, 2023.
- Yuksekgonul, M., Wang, M., and Zou, J. Post-hoc concept bottleneck models, 2023.
- Zhai, X., Wang, X., Mustafa, B., Steiner, A., Keysers, D., Kolesnikov, A., and Beyer, L. Lit: Zero-shot transfer with locked-image text tuning, 2022.
- Zhai, X., Mustafa, B., Kolesnikov, A., and Beyer, L. Sigmoid loss for language image pre-training, 2023.

Zhou, B., Lapedriza, A., Khosla, A., Oliva, A., and Torralba, A. Places: A 10 million image database for scene recognition. *IEEE Transactions on Pattern Analysis* and Machine Intelligence, 40(6):1452–1464, 2018. doi: 10.1109/TPAMI.2017.2723009.

A. Appendix

We compare our architectures for Sparse-, ℓ_1 -, Contrastive- CBMs with Post-hoc CBM (Yuksekgonul et al., 2023) and LaBo (Yang et al., 2023) in terms of accuracy in the downstream image classification task. While the concepts interpretability is compared with the backbone multi-modal backbone model properties in Appendix D.2. Since Post-hoc frameworks also allows to create the Concept Bottleneck Model above the standard backbone, we evaluate this method on CLIP-ViT-L/14 model for fair comparison, at the same time, LaBo architectures are built with the same backbone by defalut. Moreover, we include a results on Linear Probing CLIP-ViT-L/14. In this setting, we add only one linear layer after the Image-Class matrix returned by CLIP. The updated results can be viewed in the Table 2.

"full-supervised" setting in LaBo means that the architecture is trained on all available images. We note this due to considered by (Yang et al., 2023) zero-shot and N-shot learning regimes.

B. Additional experiments

In this section we report the additional evaluation results of CBM framework (Section 4.3) and CMS algorithm (Section 4.2).

B.1. Concept Bottleneck Model training regime

We provide a several plots (Figures 6 to 8) monitored during Sparse-CBM training on CIFAR10, CUB200 and ImageNet-1K.

C. Additional data

Table 2: Backbone models configurations. Intersections indicate the size of the model with the appropriate configuration.

B/32	L/14	DATASET
0.57GB	1.63GB	CIFAR10
0.58GB	1.64GB	CIFAR100
0.68GB	1.74GB	IMAGENET
0.58GB	1.64GB	CUB200
0.61GB	1.67GB	PLACES365

D. Visualizations

D.1. CLIP latent space analysis

In this section, we present more experiments with CLIP latent space. Firstly, using CLIP, we build a two dimensional t-SNE map of CIFAR10 embeddings along with their concepts and classes. An interesting result we show, is that this space not just divided into two clusters: one corresponding to a textual modality and the second to a visual one, but also, if we add a random words projection to t-SNE, we observe its overlap with concepts. Corresponding experiment is present in Figure 11

With k-means clustering method, we build a distinguishable by CLIP clusters (see Figure 12).

A crucial thing around t-SNE visualization is that the latent space of CLIP-like models is strictly divided into two clusters: one corresponding to image embeddings, and the second one, which stands for textual modality. Intuition behind CBMs suggests that the distribution of modalities should be completely different from an observed in Figure 11. Indeed, for the sake of interpretability, embeddings of an image are expected to stay closer to the vectors of the corresponding concepts and classes. If it is true, then a simple kNN algorithm can find the most relevant concepts, which is incorrect in our case. Thus, we highlight an unresolved problem of building models that will learn this kind of latent space in end-to-end manner.

D.2. Concepts Interpretability

We compare an interpretability power of frawework with basic CLIP feature extracting properties on the subset of images from Places365, CUB200, CIFAR10 and ImageNet datasets. We select both basic images, for clarity, and the complex ones with many inner details. For CLIP-like models, we record the top-k (k=10) highest dot-product scores, while for our framework architectures we look at Concept Bottleneck Layer outputs. We note that further results in Figures 17, 22, 27, 32,

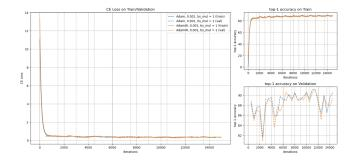


Figure 6: The best Sparse-CBM result on CIFAR10.

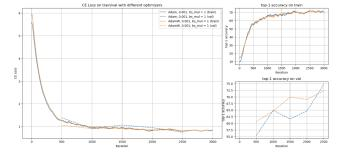


Figure 7: The best Sparse-CBM result on CUB200.

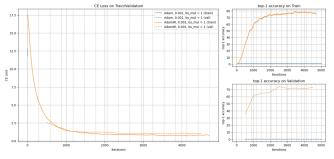


Figure 8: The best Sparse-CBM result on ImageNet-1K.

Figure 9: Overview of Sparse-CBM training regime on several datasets. We observe a similar training loss curves on all data. But for ImageNet, training starts with a smaller learning rate.

37 and 42 are conducted using CLIP-ViT-L/14 backbone model. We definitely observe a sparsified activations with both of Sparse- and ℓ_1 -CBMs. And show that Concept Bottleneck Layer trained with contrastive objective produce a quite similar activation compared to backbone CLIP. At the same time, the final accuracy becomes higher with Sparse and ℓ_1 models which claims a superiority of methods that sparsify the inner layers of model.

In this work we do not present an interpretability bars of Concept Matrix Search because this approach to classification with concept bottleneck does not modify the backbone CLIP model, thus, it has the same properties shown in Figures 13, 18, 23, 28, 33 and 38.

D.3. Sparse-CBM confusion

Along with the final performance in classification, we report a confusion matrix of the best Sparse-CBM trained on CUB200 dataset which achieves 80.02% accuracy in Figure 43. One should observe, that the most significant model errors are laying in the latter part of labels. This includes several similar classes such as the "Black capped Vireo", "Blue headed Vireo", "Philadelphia Vireo", "Red eyed Vireo", "Warbling Vireo", "White eyed Vireo" and "Yellow throated Vireo". All in all,

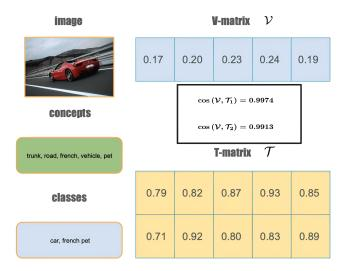


Figure 10: Visualization of Concept Matrix Search hypothesis for a simple case of 1 image, 5 concepts and 2 classes.

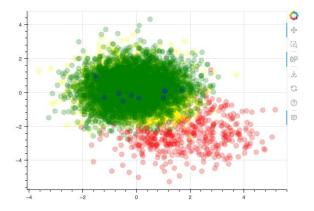
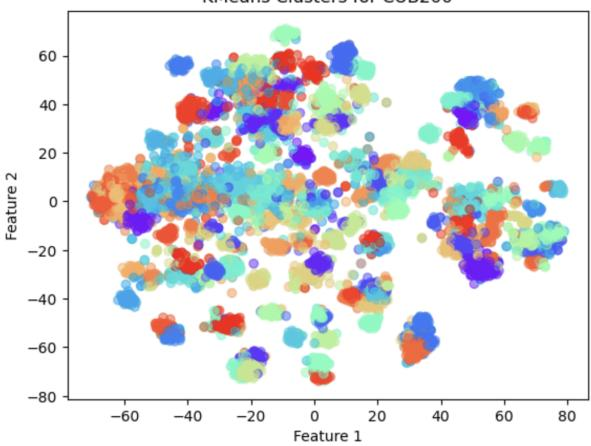


Figure 11: Visualization of CIFAR10 t-SNE. Green points refer to concepts projection, blue ones – to classes, red – images and yellow are random words.

in diverse datasets like CUB200, many similar classes are presented, therefore, it is also meaningful to consider concept extraction and to highlight their differences between classes like "Red eyed Vireo" and "White eyed Vireo".



KMeans Clusters for CUB200

Figure 12: Visualization of k-means clusters of CUB200 images with CLIP.

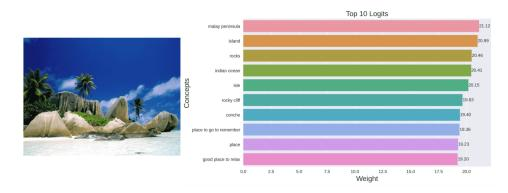


Figure 13: Concepts extracted by CLIP.

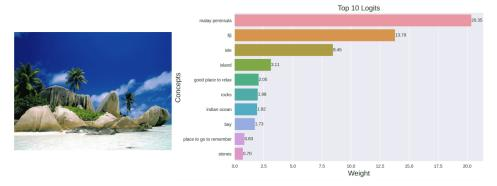


Figure 14: Concepts extracted by Sparse-CBM.

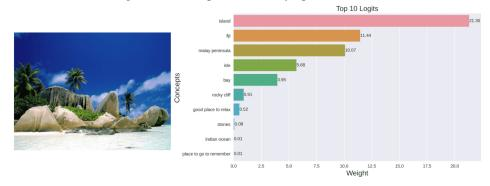


Figure 15: Concepts extracted by ℓ_1 -CBM.

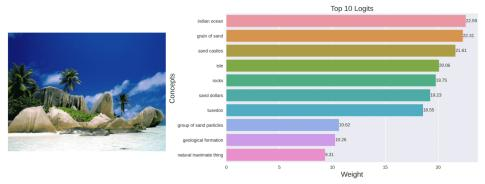


Figure 16: Concepts extracted by Contrastive-CBM.

Figure 17: Concepts extracted by models trained on Places365.

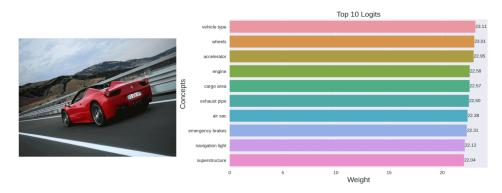


Figure 18: Concepts extracted by CLIP.

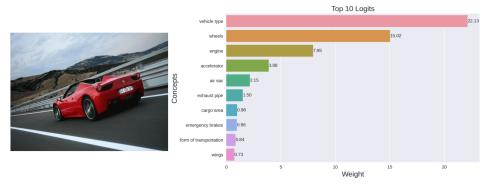


Figure 19: Concepts extracted by Sparse-CBM.

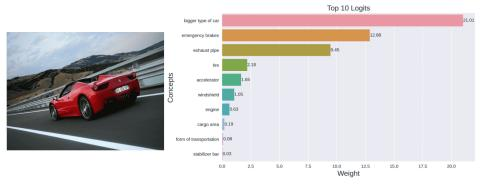


Figure 20: Concepts extracted by ℓ_1 -CBM.

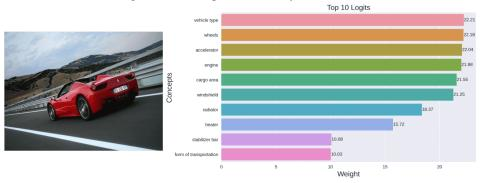
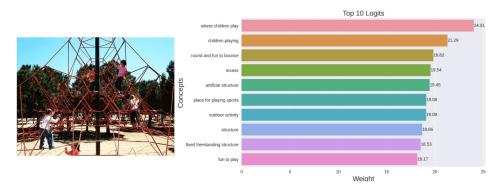


Figure 21: Concepts extracted by Contrastive-CBM.

Figure 22: Concepts extracted by models trained on CIFAR10.



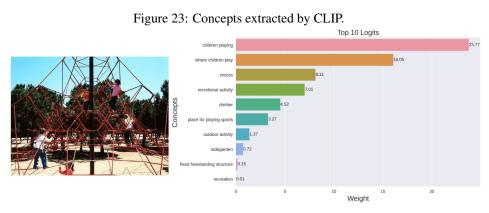


Figure 24: Concepts extracted by Sparse-CBM.

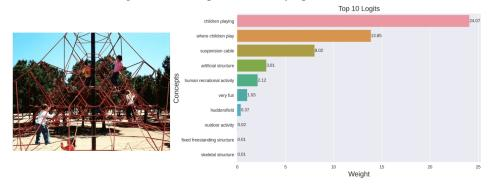


Figure 25: Concepts extracted by ℓ_1 -CBM.

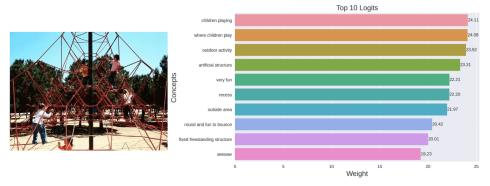


Figure 26: Concepts extracted by Contrastive-CBM.

Figure 27: Concepts extracted by models trained on Places365.

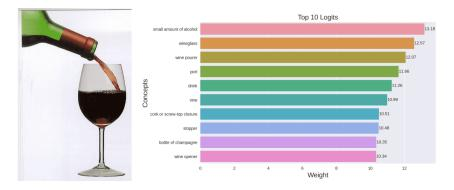


Figure 28: Concepts extracted by CLIP.

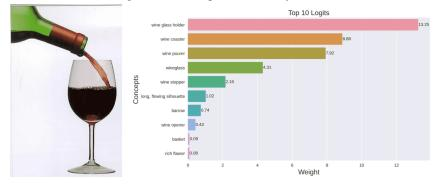


Figure 29: Concepts extracted by Sparse-CBM.

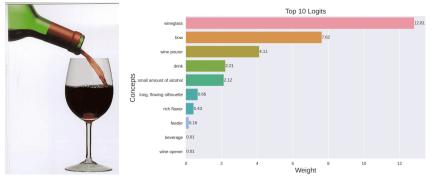


Figure 30: Concepts extracted by ℓ_1 -CBM.

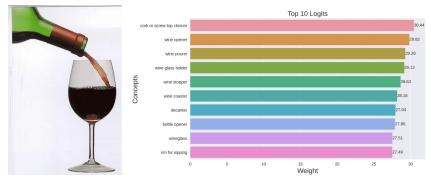


Figure 31: Concepts extracted by Contrastive-CBM. Figure 32: Concepts extracted by models trained on ImageNet.



Figure 33: Concepts extracted by CLIP.

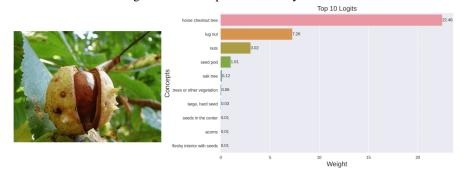


Figure 34: Concepts extracted by Sparse-CBM.

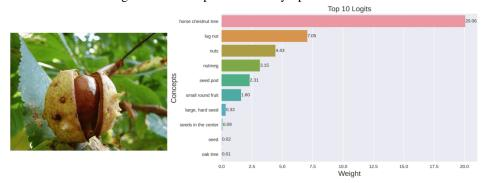


Figure 35: Concepts extracted by ℓ_1 -CBM.



Figure 36: Concepts extracted by Contrastive-CBM.

Figure 37: Concepts extracted by models trained on Places365.

Sparse Concept Bottleneck Models: Gumbel Tricks in Contrastive Learning

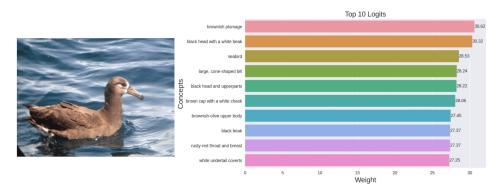


Figure 38: Concepts extracted by CLIP.

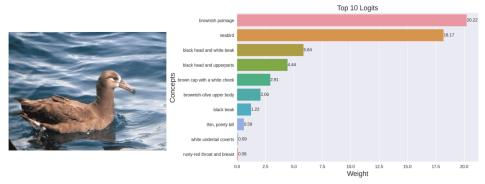


Figure 39: Concepts extracted by Sparse-CBM.

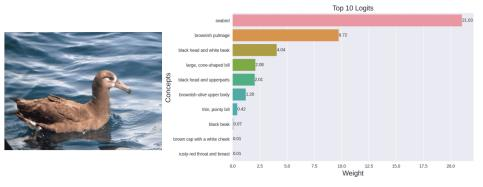


Figure 40: Concepts extracted by ℓ_1 -CBM.

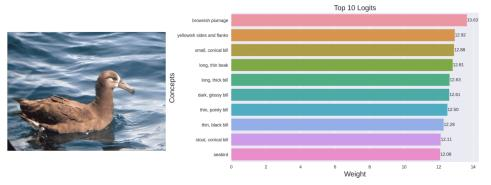


Figure 41: Concepts extracted by Contrastive-CBM.

Figure 42: Concepts extracted by models trained on CUB200.

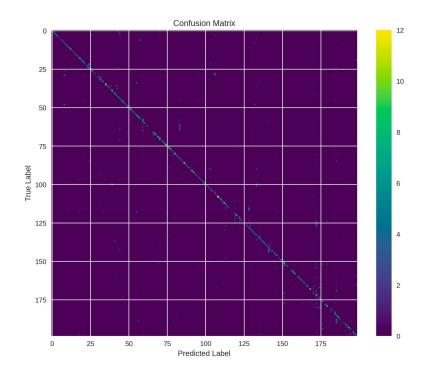


Figure 43: Confusion matrix of Sparse-CBM predictions on CUB200 dataset.