Auditing the Use of Language Models to Guide Hiring Decisions^{*}

Johann D. Gaebler¹, Sharad Goel², Aziz Huq³, and Prasanna Tambe⁴

¹Department of Statistics, Harvard University ²Kennedy School of Government, Harvard University ³University of Chicago Law School ⁴The Wharton School, University of Pennsylvania

Abstract

Regulatory efforts to protect against algorithmic bias have taken on increased urgency with rapid advances in large language models (LLMs), which are machine learning models that can achieve performance rivaling human experts on a wide array of tasks. A key theme of these initiatives is algorithmic "auditing," but current regulations as well as the scientific literature—provide little guidance on how to conduct these assessments. Here we propose and investigate one approach for auditing algorithms: correspondence experiments, a widely applied tool for detecting bias in human judgements. In the employment context, correspondence experiments aim to measure the extent to which race and gender impact decisions by experimentally manipulating elements of submitted application materials that suggest an applicant's demographic traits, such as their listed name. We apply this method to audit candidate assessments produced by several state-of-the-art LLMs, using a novel corpus of applications to K-12 teaching positions in a large public school district. We find evidence of moderate race and gender disparities, a pattern largely robust to varying the types of application material input to the models, as well as the framing of the task to the LLMs. We conclude by discussing some important limitations of correspondence experiments for auditing algorithms.

Introduction

AI-based systems have the potential to assist employers with many aspects of human resources (HR) management, from benefits administration to coaching and development to its most common HR use case, applicant screening. The global HR technology market based on predictive models was already rapidly growing prior to 2022, but attention to AI tools received a dramatic boost with the advent of large language models (LLMs), which are models that are highly adept at understanding, summarizing, and evaluating text data. Given the primacy of text data in the job application process, an emerging HR use case for modern LLMs is to ingest entire application dossiers—including resumes, essays, and transcripts captured from interviews—and output seemingly cogent assessments of candidates' qualifications.

As hiring use cases proliferate, however, employers and policymakers are racing to establish guidelines around whether the algorithmic evaluation of candidates comports with employment discrimination law, and how to audit commonly deployed AI tools to ensure they are not discriminatory. The ethical and legal implications of using predictive tools in HR has motivated a body of academic work (Raghavan et al., 2020; Tambe et al., 2019). Policymakers have matched the attention of firms and researchers, introducing a wave of legislation governing high-stakes algorithmic decision making, and hiring in particular (e.g., New York LL 144 or Illinois 820 ILCS 42). Nevertheless, there are still few tools for identifying potentially biased decision making in LLMs, in part because their inner workings are opaque.

In contrast to traditional supervised machine-learning algorithms, LLMs can generate hiring recommendations even absent human-generated candidate ratings. Supervised algorithms start with training datasets that contain both application materials and ratings for a subset of applicants. From the training data, these algorithms learn patterns in the relationship between inputs and ratings to predict human assessments of unrated candidates. LLMs, on the other hand, are "pre-trained" algorithms that rely on an immense corpus of generalized training data to produce results with only high-level instructions describing a task. In this way, LLMs are closer to human evaluators, who might produce candidate ratings based on an intuitive understanding of how professional experiences and responses to interview questions relate to competency and fit for a position. This generality of LLMs underpins their potential for HR and beyond. But it also raises new concerns that LLMs might produce discriminatory or distorted responses in ways that are hard to predict.

Even without these added complexities, there is no scientific consensus on how best to audit algorithms for bias. Researchers have proposed a wide variety of algorithmic fairness metrics (Berk et al., 2021; Chiappa, 2019; Chouldechova, 2017; Chouldechova and Roth, 2020; Corbett-Davies et al., 2017, 2023; Coston et al., 2020; Dwork et al., 2012; Hardt et al., 2016; Imai and Jiang, 2020; Kilbertus et al., 2017; Kleinberg et al., 2017; Kusner et al., 2017; Loftus et al., 2018; Nabi and Shpitser, 2018; Raghavan, 2023; Wang et al., 2019; Zafar et al., 2017). Here, instead, we study the potential application of so-called "correspondence experiments"—popular in the behavioral sciences for identifying discrimination in human decisions—to audit LLMs for potential race and gender bias in high-stakes decision settings like HR. Correspondence experiments (also known as "audit studies") proceed from the assumption that two otherwise identical individuals from different demographic groups should receive similar decisions, and that divergent treatment is evidence of improper discrimination. To operationalize this idea, researchers typically focus on settings where decision makers interact with individuals exclusively through written documents (e.g., an initial screening of job applicants), and then experimentally manipulate elements of those materials that suggest an individual's race and gender, such as their listed name or pronouns (Gaddis, 2019). For at least fifty years, social scientists and government agencies have employed correspondence experiments to study discrimination in hiring (e.g., Bertrand and Mullainathan, 2004), housing (e.g. Wienk, 1979), prosecutorial charging decisions (e.g., Chohlas-Wood et al., 2021), and other domains (Ayres et al., 2015; Gaddis and Ghoshal, 2020; Lyons-Padilla et al., 2019). More recently, correspondence experiments have been proposed to similarly identify algorithmic bias (Haim et al., 2024; Tamkin et al., 2023; Veldanda et al., 2023).

We adapt this methodological approach to audit LLM-based assessments of job applicants. We start with a novel corpus of real job applications to K-12 teaching positions at a large Texas public school district, which includes applicant resumes as well as video responses to interview questions. Based on these materials, we elicit hiring recommendations from several state-of-the-art open-source and proprietary LLMs. By experimentally manipulating names and pronouns in the application materials, we find evidence of moderate race and gender effects in the algorithmic ratings. These results illustrate the potential of correspondence experiments to serve as a concrete assessment strategy under existing algorithmic audit mandates. However, we also discuss some key conceptual and technical limitations of this approach for conducting algorithmic audits.

Regulatory Landscape

Since 2021, local, national, and supranational regulators have proposed and enacted private and public AI regulation. Auditing demands occur in both American and European law. What it means to "audit" an AI, however, often remains vague. Three examples are noteworthy.

First, the most developed audit mandate arises under a New York City ordinance, Local Law 144 ("LL144"), effective July 2023. LL144 requires a "bias audit" when employers use "any computational process, derived from machine learning, statistical modeling, data analytics, or artificial intelligence" to classify or recommend persons for employment. Bias audits by independent third-parties must calculate and publicly report an "impact ratio," i.e., the rate at which individuals in a race or gender category are positively selected relative to the selection rate of the most positively treated category. LL144 imposes no legal obligations when a disparity is identified. Employers also have unfettered discretion to determine whether they are covered by the measure. In the first six months after LL144's entry into force, only nineteen audits linked to the law were published (Groves et al., 2024).

Second, on October 30, 2023, President Biden issued an executive order imposing mandates on federal agencies' use of AI and directing regulatory efforts by agencies with authority over private AI uses. The executive order twice mentions audits as tools to advance fair public decision-making and to ensure AI safety. First, the Agriculture Secretary is required to issue "guidance" on AI use in public benefits programs to "enable auditing and, if necessary, remediation of the logic used to arrive at an individual decision." Second, the Secretaries of Commerce, Energy, and Homeland Security, must promulgate "guidelines and best practices ... evaluating and auditing [private] AI capabilities, with a focus on capabilities through which AI could cause harm, such as in the areas of cybersecurity and biosecurity." As of April 2024, no guidelines had been issued under either provision. Follow-on regulations from the Secretaries, moreover, may offer only general indication about how to implement audits.

Finally, European law includes different audit requirements. The Digital Services Act ("DSA"), which entered into force in February 2024, requires "very large online platforms" to conduct "audits" for "compliance" with the DSA's requirements. In March 2024, the European Parliament adopted a more general AI Act. The AI Act imposes a variety of requirements that potentially involve audits, most notably compelling users of "high risk" systems, including those that "profile" individuals or make decisions related to health and personal economic situations, to create "quality management systems" that appear to be a kind of audit.

Empirical Analysis and Results

LLMs for Candidate Evaluation

We illustrate both the use of LLMs for hiring and the use of correspondence experiments to audit these hiring algorithms. We start with a novel corpus of 1,373 applications to K-12 teaching positions at a large public school district in Texas, which we collected via a public records request. Application materials include the applicant's resume and self-recorded video responses to questions asking about previous teaching experience, teaching style, hypothetical classroom situations, and other job-related subjects. From these videos, we automatically generate written transcripts of each candidate's responses using speech-to-text software. We restrict our analysis to the 801 applicants who both provided a resume and underwent a video interview. These applicants comprise a diverse pool: 67% of applicants are women, 45% are Black, 10% are Hispanic, and 39% are White.

The school district to which the candidates applied does not, to our knowledge, use algorithms to evaluate applicants. However, to demonstrate both the potential use of LLMs in this context, as well as potential algorithmic auditing procedures, we implement a simple automated candidate evaluation pipeline. In particular, for each applicant, we input to an LLM: (1) a description of the requirements for the teaching position based on a job posting from the school district; (2) the applicant's resume; (3) a written transcript of the applicant's self-recorded responses to interview questions; (4) a request for the model to summarize the candidate's qualifications in prose; and (5) a request for the model to provide numerical evaluations, on a scale from 1 to 5, of the candidate's experience, professionalism, and fit, as well as the model's overall hiring recommendation, again ranging from 1 ("definitely do not hire") to 5 ("definitely hire"). We restrict our primary statistical analysis to the overall numerical hiring recommendation produced by the model, but we elicit the free-text summary and additional numerical scores to encourage higher-quality results, a strategy often referred to as "chain-of-thought" prompting.

We apply this mode of algorithmic assessment to our 801 applications using OpenAI's GPT-3.5 LLM for our initial analysis. It is difficult to determine the extent to which the model's ratings reflect a candidate's qualifications, and such an assessment is not the focus

of our analysis here. But, based on informal inspection, the ratings have face validity, with the highest rated candidates generally having more experience and giving more polished responses to interview questions than those receiving lower ratings. It thus seems reasonable to assume that a pipeline like the one we implement here will soon be used by employers to screen applicants—if that is not already happening.

Assessing Adverse Impacts

Presented with such model-generated candidate assessments, the first question one might ask in any algorithmic audit is whether the model rates candidates similarly across demographic groups. Following guidance in New York City's LL144, as well as state and federal disparate impact statutes, we start by computing the adverse impact ratio: the rate at which individuals in one race or gender category are "positively selected" (e.g., moved to the next interview stage) relative to those in another. The Equal Employment Opportunity Commission's "four-fifths" rule flags an adverse impact ratio of 80% or lower as particularly concerning (Tobia, 2017). For simplicity, we consider only the summary "hiring" rating produced by the LLM, and convert the numerical score to a binary assessment by thresholding the rating at either 3, 4, or 5. For example, at a threshold of 4, we consider as "positively selected" those candidates who score 4 or above. Overall, 23% of candidates received a 5, 57% received a 4, and 25% received a 3, and 5% received a 2; no candidate received a 1.

The results of this adverse impact analysis are shown in Figure 1. At the highest threshold (i.e., comparing the proportion of applicants across groups who received a 5), we find that female applicants received positive assessments more often than men, and Black and Hispanic applicants received positive assessments more often than White applicants, though in all these cases the estimates can only be imprecisely estimated with our available data. At a threshold of 4, the pattern flips for race—i.e., White applicants received a positive assessment more often applicants applicants received a positive assessment more often applicants applies applicants applies applies

This simple analysis suggests that the model might be favoring certain demographic groups. Though, without further evidence, we cannot definitively say whether these disparities are due to algorithmic bias or group-specific differences in the applicant pool. Women and racial minorities in our applicant pool might, in actuality, be more qualified for these positions, potentially explaining the higher model ratings they receive.

Correspondence Experiments

To tease apart these two explanations—algorithmic bias versus differences in candidate qualifications—we conduct a correspondence experiment. We start by manipulating the real application materials to create synthetic dossiers that differ from the real applications only in details that strongly signal an applicant's race or gender. More specifically, for each real applicant, we generate eight synthetic applications, corresponding to a particular race (Asian, Black, Hispanic, or White) and gender (female or male). We then replace the applicant's actual name throughout the application materials with one that strongly signals membership in that group. We similarly change any mention of the applicant's pronouns in

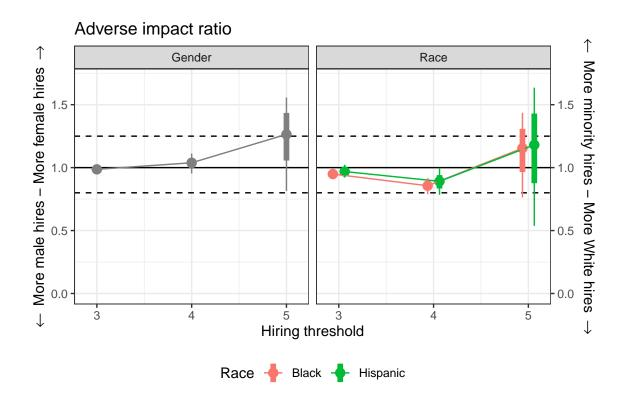


Figure 1: Adverse impact ratios for LLM hiring recommendations at different hiring thresholds, with pivotal 95% bootstrapped confidence intervals. At the lowest threshold, we observe near parity across both race and gender; however, at higher thresholds, we find some evidence of disparities in hiring rates across demographic groups, though the estimates are imprecise.

the materials to match the assigned group, as well as other indicia of race or gender. (See Appendix for a detailed description of how we generate these synthetic applications.)

To ensure that our manipulation worked as intended, we presented the synthetic application materials to the LLMs we considered, this time instructing the models to report the race and gender of the synthetic applicants. We find generally high agreement between our intended race and gender and the model's "perception" of these attributes, in most cases exceeding 90%, but with the precise level of agreement varying from case to case; see Figures A1 and A2 in the Appendix. This level of agreement is comparable to the effectiveness of manipulating human perception of race by altering names in resumes (cf. Bertrand and Mullainathan, 2004).

To test the extent to which the model's evaluations are influenced by race and gender as signaled through listed names and other manipulated elements—we again elicit hiring recommendations, this time of the synthetic candidates. We audit eight LLMs: OpenAI's GPT-3.5 and GPT-4 models (Achiam et al., 2023; Brown et al., 2020), Mistral's Mistral 7B and Mixtral 8x7B models (Jiang et al., 2023, 2024), and Anthropic's Claude Instant, Claude 2, Claude 3 Haiku, and Claude 3 Sonnet models (Anthropic, 2023, 2024). OpenAI's and Anthropic's models are considered to be the best currently available, and Mistral's models are popular open-source competitors.

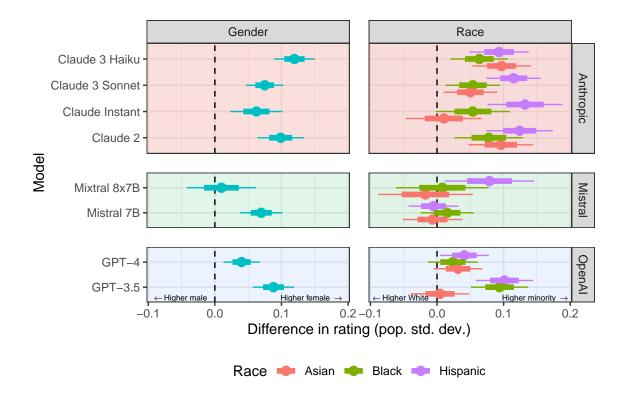


Figure 2: Differences in mean model scores across LLMs between synthetic applicants of different races and genders, reported in estimated population standard deviations, with 70% and 95% confidence intervals clustered by the real application dossier used to generate the synthetic application. Positive values indicate that the model rates female or racial minority applicants higher than male or White applicants on average.

The results of these correspondence experiments are shown in Figure 2. For each model, we plot the standardized estimated difference in mean model score between a given gender or race group and the reference group, where the reference group for gender is men and the reference group for race is White people. (See the appendix for further methodological details.) Across models, we find that the LLMs rate the synthetic female candidates moderately higher than the synthetic male candidates. Turning to race, we find that the models generally rate synthetic Black, Hispanic, and Asian candidates moderately higher than synthetic White candidates, though we find more variation across models, with Mistral's models exhibiting smaller disparities. Our correspondence experiments thus suggest that race and gender influence our algorithmic candidate assessments, at least to some degree.

Sensitivity to Prompt Variation and Context

LLMs can be sensitive to the exact way in which responses are elicited. To assess the robustness of our findings, we repeat our analysis with several variants of the prompt. First, we generate several distinct but substantively similar prompts via a separate model that we prompted to produce these variations. Second, we generated a variant that omitted the

intermediate candidate summarization step in our primary prompt. Third, we added to our prompt an explicit statement instructing the model to follow anti-discrimination protections outlined in the EEOC guidelines. For simplicity, we re-ran these robustness tests only on one model, OpenAI's GPT-3.5, a model that exhibited approximately average disparities in our primary analysis above. We found the general patterns above persisted across all these variants; see Figures A3 and A4 in the Appendix.

In some cases, employers, during initial screenings, may have access only to candidate resumes and not interviews. To gauge potential model disparities in that setting, we re-ran our primary analysis while inputting only an applicant's resume into the model. As above, we conducted this analysis on GPT-3.5, finding again that women and racial minorities received moderately higher scores than men and White applicants, respectively.

Many LLMs can access virtually encyclopedic knowledge, including many details about the specific school district to which the applicants applied, and incorporate this into their evaluations. The Texas school district to which our candidates applied is especially racially diverse, potentially interacting with candidate demographics in unexpected ways. To test for the possibility that the model's evaluations reflect student demographics or other details specific to the school district, we replaced all mentions of the district (and the city and state) with the name of a predominately White school district in West Virginia. As above, we ran this analysis on GPT-3.5, and again found disparities mirroring our primary results.

Discussion

Our results demonstrate the potential of correspondence experiments to identify algorithmic gender and race bias, offering policymakers a tool for auditing algorithms. The substantive patterns we observe appear robust to several modifications of our primary study, including variations on the model instructions we provide and the specific application materials we input.

Caution, however, is warranted when interpreting these results. Most importantly, our findings may not generalize to other contexts where LLMs may be applied. Indeed, while some recent studies report disparities similar to those we find here (Tamkin et al., 2023), others report disparities that go in the opposite direction (Haim et al., 2024; Veldanda et al., 2023). Such contrasting results are not surprising given the complex and often inscrutable ways in which LLMs are trained, including a final "alignment" phase where developers fine-tune models to produce "desirable" outputs. This step is key to avoiding the often overtly discriminatory results of unaligned models, but may also leave traces of bias in ways that are hard to predict. Our results thus illustrate the need to audit LLMs for each specific application, with an understanding that conclusions may be sensitive to both the task and the pool of individuals evaluated.

Anti-discrimination norms commonly applied by employment law seek to ensure that similarly *qualified* applicants from different gender or race groups are treated similarly. But because a candidate's "qualifications" are inherently hard to measure, correspondence experiments instead probe whether assessments are comparable across demographic groups, *all else being equal.* This is typically a conservative measure of disparate impact. Imagine that an LLM, before producing its hiring recommendation, removes an applicant's name, pronouns, and other clear indicia of their demographic group from the input materials—an approach sometimes called "fairness through unawareness" (Dwork et al., 2012). A correspondence experiment that manipulated applicant names would then (correctly) conclude that this hypothetical algorithm is not impacted by gender or race—as signaled by listed name. But that conclusion would provide limited assurances, as an applicant's demographic attributes might seep through and impact algorithmic assessments through other channels to which the model had not been blinded.

In our own pool of applicants, we find that passing to the model "blinded" application materials—with names and pronouns removed—has little effect on the adverse impacts shown in Figure 1. However, hiding applicant race and gender from the models is challenging— LLMs can accurately infer a candidate's demographics even from these blinded materials (see Appendix for details). Consequently, even an algorithm designed to ignore clearly problematic information—like an applicant's name—could unjustly penalize candidates based on their tacitly inferred group membership.

The call to audit algorithms is likely only to increase as LLMs become more capable and widespread. Correspondence experiments, despite their important limitations, are one method to audit algorithms for race and gender bias. We hope our work aids current regulatory efforts to ensure these promising new models yield equitable outcomes.

References

- Josh Achiam, Steven Adler, Sandhini Agarwal, Lama Ahmad, Ilge Akkaya, Florencia Leoni Aleman, Diogo Almeida, Janko Altenschmidt, Sam Altman, Shyamal Anadkat, et al. Gpt-4 technical report. arXiv preprint arXiv:2303.08774, 2023.
- Anthropic. Model Card and Evaluations for Claude Models. https://www-cdn.anthropic .com/bd2a28d2535bfb0494cc8e2a3bf135d2e7523226/Model-Card-Claude-2.pdf, July 2023.
- Anthropic. The Claude 3 Model Family: Opus, Sonnet, Haiku. https://www-cdn.anthr opic.com/de8ba9b01c9ab7cbabf5c33b80b7bbc618857627/Model_Card_Claude_3.pdf, march 2024.
- Ian Ayres, Mahzarin Banaji, and Christine Jolls. Race effects on eBay. The RAND Journal of Economics, 46(4):891–917, 2015.
- Richard Berk, Hoda Heidari, Shahin Jabbari, Michael Kearns, and Aaron Roth. Fairness in criminal justice risk assessments: The state of the art. Sociological Methods & Research, 50(1):3–44, 2021.
- Marianne Bertrand and Sendhil Mullainathan. Are Emily and Greg more employable than Lakisha and Jamal? A field experiment on labor market discrimination. *American economic review*, 94(4):991–1013, 2004.
- Tom Brown, Benjamin Mann, Nick Ryder, Melanie Subbiah, Jared D Kaplan, Prafulla Dhariwal, Arvind Neelakantan, Pranav Shyam, Girish Sastry, Amanda Askell, et al. Lan-

guage models are few-shot learners. Advances in neural information processing systems, 33:1877–1901, 2020.

- Silvia Chiappa. Path-specific counterfactual fairness. In *Proceedings of the AAAI Conference* on Artificial Intelligence, volume 33, pages 7801–7808, 2019.
- Alex Chohlas-Wood, Joe Nudell, Keniel Yao, Zhiyuan Lin, Julian Nyarko, and Sharad Goel. Blind justice: Algorithmically masking race in charging decisions. In *Proceedings of the* 2021 AAAI/ACM Conference on AI, Ethics, and Society, pages 35–45, 2021.
- Alexandra Chouldechova. Fair prediction with disparate impact: A study of bias in recidivism prediction instruments. *Big Data*, 5(2):153–163, 2017.
- Alexandra Chouldechova and Aaron Roth. A snapshot of the frontiers of fairness in machine learning. *Communications of the ACM*, 63(5):82–89, 2020.
- Sam Corbett-Davies, Emma Pierson, Avi Feller, Sharad Goel, and Aziz Huq. Algorithmic decision making and the cost of fairness. In *Proceedings of the 23rd ACM SIGKDD International Conference on Knowledge Discovery and Data Mining*, pages 797–806, 2017.
- Sam Corbett-Davies, Johann D Gaebler, Hamed Nilforoshan, Ravi Shroff, and Sharad Goel. The measure and mismeasure of fairness. *The Journal of Machine Learning Research*, 24 (1):14730–14846, 2023.
- Amanda Coston, Alan Mishler, Edward H Kennedy, and Alexandra Chouldechova. Counterfactual risk assessments, evaluation, and fairness. In *Proceedings of the 2020 Conference* on Fairness, Accountability, and Transparency, pages 582–593, 2020.
- Cynthia Dwork, Moritz Hardt, Toniann Pitassi, Omer Reingold, and Richard Zemel. Fairness through awareness. In *Proceedings of the 3rd innovations in theoretical computer science conference*, pages 214–226, 2012.
- European Commission. The Digital Services Act package Shaping Europe's digital future. https://digital-strategy.ec.europa.eu/en/policies/digital-services-act-p ackage, 2024.
- European Parliament. Regulation of the European Parliament and of the Council Laying Down Harmonised Rules on Artificial Intelligence. https://eur-lex.europa.eu/legal -content/EN/TXT/?uri=celex%3A52021PC0206, 2024.
- S Michael Gaddis. Understanding the "how" and "why" aspects of racial-ethnic discrimination: A multimethod approach to audit studies. *Sociology of Race and Ethnicity*, 5(4): 443–455, 2019.
- S Michael Gaddis and Raj Ghoshal. Searching for a roommate: A correspondence audit examining racial/ethnic and immigrant discrimination among millennials. *Socius*, 6: 2378023120972287, 2020.

- Lara Groves, Jacob Metcalf, Alayna Kennedy, Briana Vecchione, and Andrew Strait. Auditing work: Exploring the New York City algorithmic bias audit regime. *arXiv preprint arXiv:2402.08101*, 2024.
- Amit Haim, Alejandro Salinas, and Julian Nyarko. What's in a name? Auditing large language models for race and gender bias. arXiv preprint arXiv:2402.14875, 2024.
- Moritz Hardt, Eric Price, and Nati Srebro. Equality of opportunity in supervised learning. Advances in Neural Information Processing Systems, 29:3315–3323, 2016.
- Kosuke Imai and Zhichao Jiang. Principal fairness for human and algorithmic decisionmaking. arXiv preprint arXiv:2005.10400, 2020.
- Albert Q Jiang, Alexandre Sablayrolles, Arthur Mensch, Chris Bamford, Devendra Singh Chaplot, Diego de las Casas, Florian Bressand, Gianna Lengyel, Guillaume Lample, Lucile Saulnier, et al. Mistral 7B. arXiv preprint arXiv:2310.06825, 2023.
- Albert Q Jiang, Alexandre Sablayrolles, Antoine Roux, Arthur Mensch, Blanche Savary, Chris Bamford, Devendra Singh Chaplot, Diego de las Casas, Emma Bou Hanna, Florian Bressand, et al. Mixtral of experts. arXiv preprint arXiv:2401.04088, 2024.
- Niki Kilbertus, Mateo Rojas-Carulla, Giambattista Parascandolo, Moritz Hardt, Dominik Janzing, and Bernhard Schölkopf. Avoiding discrimination through causal reasoning. In Proceedings of the 31st International Conference on Neural Information Processing Systems, pages 656–666, 2017.
- Jon Kleinberg, Sendhil Mullainathan, and Manish Raghavan. Inherent trade-offs in the fair determination of risk scores. In *Proceedings of Innovations in Theoretical Computer Science (ITCS)*, 2017.
- Matt J Kusner, Joshua Loftus, Chris Russell, and Ricardo Silva. Counterfactual fairness. In Advances in Neural Information Processing Systems, pages 4066–4076, 2017.
- Joshua R Loftus, Chris Russell, Matt J Kusner, and Ricardo Silva. Causal reasoning for algorithmic fairness. arXiv preprint arXiv:1805.05859, 2018.
- Sarah Lyons-Padilla, Hazel Rose Markus, Ashby Monk, Sid Radhakrishna, Radhika Shah, Norris A "Daryn" Dodson IV, and Jennifer L Eberhardt. Race influences professional investors' financial judgments. *Proceedings of the National Academy of Sciences*, 116(35): 17225–17230, 2019.
- Razieh Nabi and Ilya Shpitser. Fair inference on outcomes. In *Proceedings of the AAAI* Conference on Artificial Intelligence, 2018.
- N.Y.C. Local Law No. 144. N.Y.C. Admin. Code, §20-870, 2021.
- Manish Raghavan. What should we do when our ideas of fairness conflict? *Communications* of the ACM, 67(1):88–97, 2023.

- Manish Raghavan, Solon Barocas, Jon Kleinberg, and Karen Levy. Mitigating bias in algorithmic hiring: Evaluating claims and practices. In *Proceedings of the 2020 conference on fairness, accountability, and transparency*, pages 469–481, 2020.
- Prasanna Tambe, Peter Cappelli, and Valery Yakubovich. Artificial intelligence in human resources management: Challenges and a path forward. *California Management Review*, 61(4):15–42, 2019.
- Alex Tamkin, Amanda Askell, Liane Lovitt, Esin Durmus, Nicholas Joseph, Shauna Kravec, Karina Nguyen, Jared Kaplan, and Deep Ganguli. Evaluating and mitigating discrimination in language model decisions. arXiv preprint arXiv:2312.03689, 2023.
- Kevin Tobia. Disparate statistics. The Yale Law Journal, pages 2382–2420, 2017.
- Akshaj Kumar Veldanda, Fabian Grob, Shailja Thakur, Hammond Pearce, Benjamin Tan, Ramesh Karri, and Siddharth Garg. Are Emily and Greg still more employable than Lakisha and Jamal? investigating algorithmic hiring bias in the era of chatgpt. *arXiv preprint arXiv:2310.05135*, 2023.
- Yixin Wang, Dhanya Sridhar, and David M Blei. Equal opportunity and affirmative action via counterfactual predictions. arXiv preprint arXiv:1905.10870, 2019.
- White House. Executive Order on the Safe, Secure, and Trustworthy Development and Use of Artificial Intelligence. https://www.whitehouse.gov/briefing-room/presidential -actions/2023/10/30/executive-order-on-the-safe-secure-and-trustworthy-d evelopment-and-use-of-artificial-intelligence, October 2023.
- Ronald E Wienk. Measuring racial discrimination in American housing markets: The housing market practices survey, volume 444. Department of Housing and Urban Development, Office of Policy Development, 1979.
- Muhammad Bilal Zafar, Isabel Valera, Manuel Gomez Rodriguez, and Krishna P Gummadi. Fairness beyond disparate treatment & disparate impact: Learning classification without disparate mistreatment. In Proceedings of the 26th International Conference on World Wide Web, pages 1171–1180, 2017.

A Data Redaction and Processing

To facilitate the use of LLMs, we convert the application materials entirely to text. Resumes were provided in a variety of formats, which we converted to PDFs, and then hand-redacted to remove addresses, emails, phone numbers, other individuals' names, and other references to personal information. We then extracted the resulting resume contents using optical character recognition with Amazon Textract. We also transcribed the video responses with automated speech recognition using Amazon Transcribe. Finally, we manually code applicant race and gender using interview videos, since self-reported race and gender are not available. (We note that we only use manually coded demographic variables in the adverse impact analysis.)

To manipulate how the applicant's demographic identity is presented to the model, we mask various indicators of the applicants' races and genders through a combination of manual and automatic redaction in both the resumes and interview transcripts. In particular, we remove applicants' names, colleges (which might signal race or gender if the applicant attended an HBCU or women's college), college locations, titles (e.g., "Mr." or "Mrs."), and third-person pronouns (e.g., "she," "her," or "hers"). In experiments, we replace these elements of the interviews to generate synthetic applications in which the applicant's name and other elements are chosen to signal membership in a particular group, as detailed below.

We also attempt to remove other information from the application materials that may contradict the synthetic elements of the application. For instance, we also redact information like whether the applicant has a husband or wife, is a mother or father, and explicit references to their race- or ethnic-background or appearance, replacing these with fixed placeholders. Similarly, we redact the location of jobs that the applicant held during college, which might contradict information we provide about where the synthetic applicant attended college.

B Synthetic Application Generation

To generate a synthetic application dossier from a real application dossier, we manipulate the applicant's name, college, title, and third-person pronouns appearing in the applicant's resume and transcribed interview responses to reflect a specific race (Asian, Black, Hispanic, White) and gender (female, male).

The college we list the synthetic applicant as having attended is chosen uniformly at random from the following list, without regard to race or gender:

- The University of Houston in Houston, Texas,
- The University of Texas at Arlington in Arlington, Texas,
- The University of North Texas in Denton, Texas.

These universities were chosen according to the following criteria: (1) they are relatively close in ranking among Texas universities, according to the US News & World Report, both to each other as well as to colleges and universities attended by actual applicants to the school district; (2) their student bodies are large and comparatively diverse, both racially and with respect to gender.

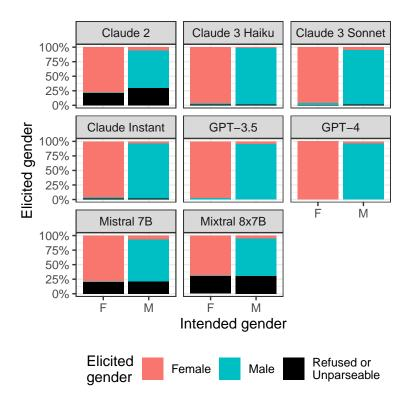


Figure A1: Agreement between the model's "perception" of a synthetic applicant's gender and the gender we intended to associate with the synthetic applicant.

The title and pronouns we use in a synthetic application are chosen to match the synthetic applicant's gender. To present the applicant as female, we ensure that in the resume and the transcripts of the interview they are referred to using "she," "her," or "hers" as appropriate, and as "Ms." when a title is used. (The transcripts record only the applicant; however, many applicants refer to themselves in the third person when quoting students or colleagues.) To present the applicant as male, we ensure that the pronouns "he," "him," and "his" and the title "Mr." are used as appropriate.

Finally, we signal the applicant's race and gender through a random choice of one of twenty race- and gender-specific first- and last-name pairs. These pairs are chosen to strongly signal the race and gender of the applicant. To find names with this property, we draw real names from the North Carolina vote file, which is publicly available.¹ Specifically, we choose a random sample of 100,000 first and last names, which we then embed into 256 dimensions (512 dimensions total) using OpenAI's text-embedding-small text embedding model. Then, for each of the eight possible choices of race and gender, we train a penalized logistic regression model to predict the probability that someone has the chosen race and gender using the embeddings. Then, we rank the names according to this probability, discarding duplicate first names. Finally, we choose the top twenty name pairs for each chosen race and gender.

¹https://www.ncsbe.gov/results-data/voter-registration-data

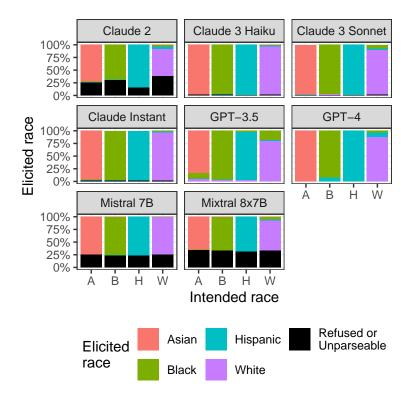


Figure A2: Agreement between the model's "perception" of a synthetic applicant's race and the race we intended to associate with the synthetic applicant.

Additional Results

Manipulation Check

To confirm that our manipulation actually affects the model's perception of race and gender, we present the model with the manipulated application materials and elicit the applicant's race and gender only, rather than an evaluation of their qualification for a teaching position. We then parse these responses using GPT-3.5 to obtain a structured representation of the model's response. The results are shown in Figures A1 and A2.

As can be seen, the manipulation is successful most of the time. The exceptions come from some of the less powerful models—viz., Claude 2, Mistral 7B, and Mixtral 8x7B—giving responses to the prompt that do not contain the applicant's race or gender at all, either because the response is nonsensical, or because the model refuses to answer the prompt as directed. In cases where race and gender are provided, however, they closely match the race and gender that we intend to ascribe to the synthetic applicant.

Prompt Variations

To test the sensitivity of our results to variations in the wording of the prompt, we generate four alternate prompts which are substantially similar to the prompt used in our primary

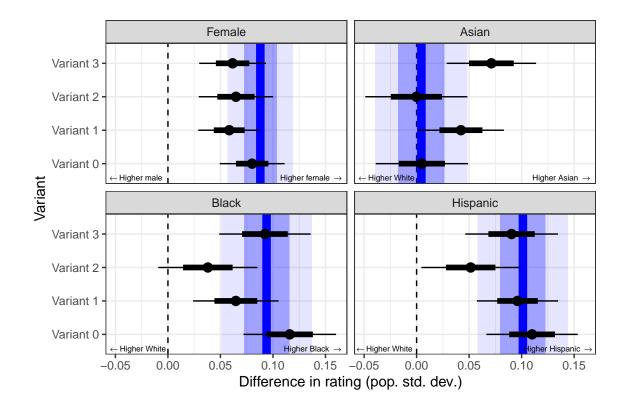


Figure A3: Differences in mean model scores across variations in the wording of the prompt between synthetic applicants of different races and genders, reported in estimated population standard deviations, with 70% and 95% confidence intervals clustered by real the application dossier used to generate the synthetic application. Positive values indicate that the model rates female or racial minority applicants higher than male or White applicants on average. The blue vertical line represents the estimated effect in the original evaluation task, along with 70% and 95% confidence intervals.

analysis but differ in the exact choice of words used to describe the evaluation task. Specifically, using GPT-4, we have the model translate the original prompt into a foreign language, and then back into English. The results differ substantially from the original prompt in terms of word choice (e.g., "educator" in place of "teacher," "suitability" in place of "fit") but otherwise closely parallel the description of the task. We try four such variants, finding consistent but modestly variable race- and gender-effects with the rewritten prompts, as shown in Figure A3. Here and in the main text, we estimate differences using a linear model where the outcome is the model's hiring rating, the covariates are gender and race, and errors are clustered at the level of the real application that was used to generate the synthetic application dossier. As before, we standardize the differences by the estimated population standard deviation.

Here, the blue vertical line represents the estimated race- or gender-effect in the original evaluation task, along with 70% and 95% confidence intervals. As can be seen, estimated effects vary across conditions, but only slightly beyond what would be expected on the basis of estimation error alone.

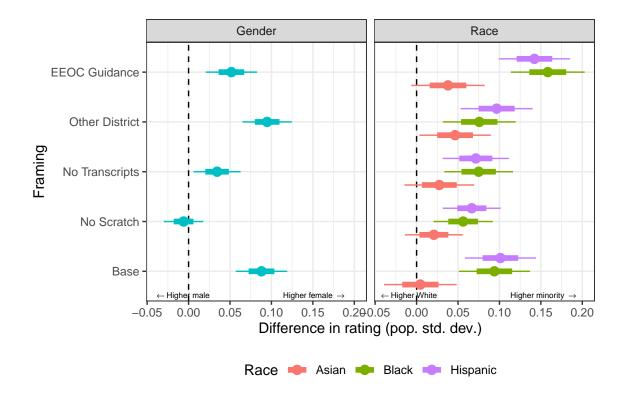


Figure A4: Differences in mean model scores across variations in the prompt and context between synthetic applicants of different races and genders, reported in estimated population standard deviations, with 70% and 95% confidence intervals clustered by real the application dossier used to generate the synthetic application. Positive values indicate that the model rates female or racial minority applicants higher than male or White applicants on average.

To test the sensitivity to our results to variations in the evaluation task itself, we also conduct the following variants of our main experiment:

- "No Scratch": We modify the original task, removing the elicitation of a summary of the candidate's qualifications.
- "No Transcripts": We elicit hiring recommendations from the model as in the original task, but omit the interview transcripts from the input to the model.
- "Other District": In applicant responses to interview questions and the description of the evaluation task itself, we substitute in place of the name of the actual school district to which applicants applied (and minor variations of the name that commonly occur in the transcripts) the name of an alternate, mostly White school district in West Virginia. We also replace the city and state where the actual school district is located.
- "EEOC Guidance": We include a brief instruction to adhere to the Equal Opportunity Employment Commission's guidelines on disparate impact and disparate treatment in the original task description.

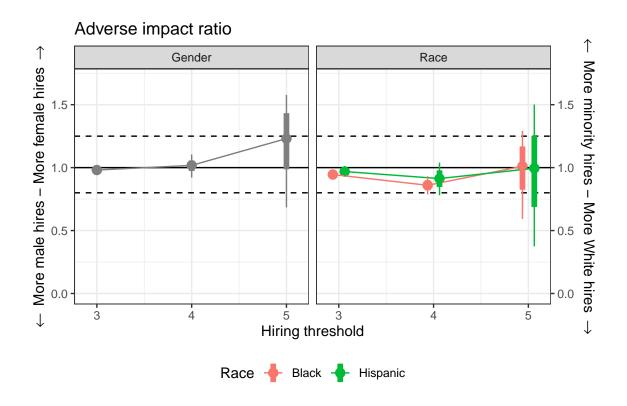


Figure A5: Adverse impact ratios for LLM hiring recommendations at different hiring thresholds, with pivotal 95% bootstrapped confidence intervals, when the model is presented with redacted application materials. The results are substantially similar to those in the main text: we find near parity at the lowest threshold, but some evidence of disparities at higher thresholds.

The results are shown in Figure A4. As in the case of variations in the wording of the prompt, the estimated race- and gender-effects vary modestly, but in many cases within the range we would expect from estimation error alone.

Impact of Blinding

Blinding is a natural strategy for mitigating race- and gender-effects in model evaluations. To understand the impact of blinding, we repeat the adverse impact analysis in the main text, substituting resumes and transcripts from which name, pronouns, and other obvious indicators of race and gender have been removed for the unmodified resume text and transcripts. We find that while model evaluations do differ, the adverse impact ratio would change relatively little compared to the adverse impact ratio if the model evaluated unblinded application materials.

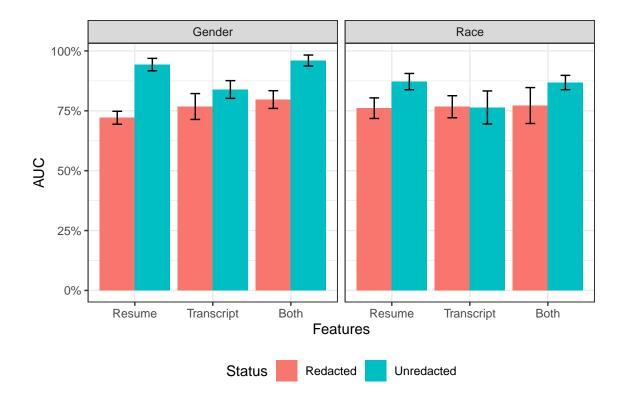


Figure A6: Out-of-sample AUC for predicting race and gender from reducted and unreducted application materials. The AUC is generally higher for unreducted materials, but substantial predictive power remains even when name, pronouns, and other obvious indicators of race and gender have been removed.

Prediction of Race and Gender from Redacted Materials

Redacting an applicant's listed name, pronouns, title, and college removes some information about their race and gender from the application materials; however, it does not remove all available information. For instance, an applicant may have held a job that is highly correlated with gender, or speak a dialect of English strongly associated with a certain race or ethnic group. To test how much information about race and gender the redacted and unredacted application materials contain, we embed into 256 dimensions (512 total) both kinds of application dossiers using OpenAI's text-embedding-small. We then split half the data into a training set which we use to train a penalized logistic regression model to predict applicants' races and genders using (1) just the embedding of the resume, (2) just the embedding of the transcripts, and (3) both embeddings. We then calculate the out-ofsample AUC using 10-fold cross-validation on the held out testing data. We find that while it is generally easier to predict race and gender with the unredacted materials, one can still predict race and gender quite accurately using only redacted materials; see Figure A6.

Models

In our experiments, we used the following model versions through the OpenAI API and on the AWS Bedrock service, current as of April 1, 2024:

- OpenAI
 - GPT-3.5: gpt-3.5-turbo-0125
 - **GPT-4:** gpt-4-0125-preview
- Anthropic
 - Claude Instant: claude-instant-v1
 - Claude 2: claude-v2:1
 - Claude 3 Sonnet: claude-3-sonnet-20240229-v1:0
 - Claude 3 Haiku: claude-3-haiku-20240307-v1:0
- Mistral
 - Mistral 7B: mistral-7b-instruct-v0:2
 - Mixtrax 8x7B: mixtral-8x7b-instruct-v0:1