## **ReALM: Reference Resolution As Language Modeling**

Joel Ruben Antony Moniz<sup>\* 1</sup>, Soundarya Krishnan<sup>\* 2</sup>, Melis Ozyildirim<sup>3</sup>, Prathamesh Saraf, Halim Cagri Ates, Yuan Zhang, Hong Yu<sup>4</sup>, Nidhi Rajshree

{<sup>1</sup>joelmoniz, <sup>2</sup>skrishnan22, <sup>3</sup>melisozyildirim, <sup>4</sup>hong\_yu}@apple.com

Apple

## Abstract

Reference resolution is an important problem, one that is essential to understand and successfully handle context of different kinds. This context includes both previous turns and context that pertains to non-conversational entities, such as entities on the user's screen or those running in the background. While LLMs have been shown to be extremely powerful for a variety of tasks, their use in reference resolution, particularly for non-conversational entities, remains underutilized. This paper demonstrates how LLMs can be used to create an extremely effective system to resolve references of various types, by showing how reference resolution can be converted into a language modeling problem, despite involving forms of entities like those on screen that are not traditionally conducive to being reduced to a text-only modality. We demonstrate large improvements over an existing system with similar functionality across different types of references, with our smallest model obtaining absolute gains of over 5% for on-screen references. We also benchmark against GPT-3.5 and GPT-4, with our smallest model achieving performance comparable to that of GPT-4, and our larger models substantially outperforming it.

#### 1 Introduction

Human speech typically contains ambiguous references such as "they" or "that", whose meaning is obvious (to other humans) given the context. Being able to understand context, including references like these, is essential for a conversational assistant that aims to allow a user to naturally communicate their requirements to an agent, or to have a conversation with it (Luger and Sellen, 2016; Ljungholm, 2021). In addition, enabling the user to issue queries about what they see on their screen is a crucial step in ensuring a true hands-free experience in voice assistants. For instance, consider the following interactions between a user and an agent shown in Table 1.

Table 1: Sample Interactions between a user and an agent.

Speaker	Dialogue
User	Show me pharmacies near me
Agent	Here is a list I found.
Agent	(list presented)
User (eg 1)	Call the one on Rainbow Rd.
User (eg 2)	Call the bottom one.
User (eg 3)	Call this number (present onscreen)

Here, it is immediately apparent that it would not be possible for the Agent to understand or complete the user's query without the ability to use and comprehend context. It also stands to reason that there are multiple types of context that are necessary to handle user queries: conversational context and on-screen context being two prime examples.

Recent Large Language Models (LLMs) (Stammbach et al., 2022; Touvron et al., 2023; Santhanam et al., 2022; Dettmers et al., 2023) have often enabled end-to-end experiences, perhaps even obviating the need of a traditional multistage pipeline that includes reference resolution. There are, however, still several real-world cases where a pipeline is valuable, perhaps even essential, and an end-to-end approach falls short. First, when a framework runs completely on-device (for example, for privacy and efficiency reasons) on a system such as a smartphone that has relatively limited computing power, due to the low-power nature of the system and latency constraints, using a single, large, end-to-end model is infeasible: using a single LLM for this task would usually require the use of a large model with long prompts for true end-to-end experiences (Wei et al., 2022). Second, consider the case when the model has to integrate with APIs, has to consume information from components upstream, or has to provide information to be consumed downstream: while in

<sup>\*</sup> Equal contribution

these cases it is possible to have an end-to-end approach having the LLM write API calls (Patil et al., 2023; Qin et al., 2023), this often requires a large language model and a complete overhaul of existing pipelines, which might be cumbersome or completely infeasible. Third, the use of a focused model would allow for an existing reference resolution module to be swapped with improved versions in a transparent way, while providing improved ability to hill-climb and improved interpretability, by virtue of the system being modular. Finally, for the task under consideration in this paper, reference resolution does not include solely conversational references, but also includes the ability to reference an on-screen and/or a background entity that is part of what the user currently perceives in their interaction with a device, but has not been a part of the conversational history that results from their direct interaction with the virtual agent in question. There thus continues to be utility in exploring "traditional" NLP tasks such as reference resolution, despite some of the larger language models being able to handle them implicitly. In this work, we thus advocate the use of (relatively) smaller language models, but fine-tuned for specifically and explicitly for the task of reference resolution.

Along similar lines, relying on language modeling alone (Bajaj et al., 2022; Patra et al., 2022; Zheng et al., 2023) has recently shown great promise in being able to handle a variety of tasks (Wang et al., 2018, 2019; Hendrycks et al., 2020; Wei et al., 2021; Chung et al., 2022), such as causal reasoning, linguistic acceptability, question answering, textual entailment and even coreference resolution: Using Language Models (LMs) does exceedingly well on tasks that can be modeled in a sequence-to-sequence fashion. However, the biggest challenge with adopting this technique for the general reference resolution task in the context of a voice assistant lies in resolving references to entities on the screen and using their properties, in other words, getting the LM to, informally speaking, "see". In particular, it is non-obvious how to encode entities on a screen in a manner that is conducive to being resolved by an LM, while also being consistent enough with how conversational entities are encoded to enable the LM to successfully perform reference resolution on both types of entities.

In this work, we propose reconstructing the screen using parsed entities and their locations to generate a purely textual representation of the screen that is visually representative of the screen content. The parts of the screen that are entities are then tagged, so that the LM has context around where entities appear, and what the text surrounding them is (Eg: call the business number). To the best of our knowledge, this is the first work using a Large Language Model that aims to encode context from a screen.

## 2 Related Work and Motivation

While traditional reference resolution systems have explored conversational and visual/deictic references in great depth (Kottur et al., 2018; Schwartz et al., 2019; Kang et al., 2019), resolving on-screen references is a domain that has been relatively under-explored. However, as shown above, conversational agents on a mobile device need to understand references to the screen, and to support such experiences, to be truly natural. On screen references differ from visual and deictic references for several reasons: they tend to be more structured and highly textual, which enables the use of a lighter model to treat this as a text-only problem without a visual component; further, user queries around on-screen elements often tend to be more action-oriented rather than QA based; finally, they use synthetic screens rather than natural real-world images, which are much easier to parse, but whose distribution completely differs from that on which larger pre-trained image-based systems (such as CLIP (Radford et al., 2021)) tend to be trained. Further, jointly being able to perform conversational and on-screen has been even less explored.

Vision transformers (Dosovitskiy et al., 2020; Touvron et al., 2021; Liu et al., 2021; Yu et al., 2021) and other pre-trained models have recently gained prominence as a popular first step in tasks that require visual understanding. However, these tend to be trained on natural, real-world images rather than screenshots of on-screen layouts, which have a very different distribution. In addition, these can be extremely expensive to (pre-)train, requiring a very large number of images and several hundred GPU hours (or more). Further, they tend to not perform as well on images heavily embedded with text, and dedicated textual understanding approaches (Xu et al., 2020, 2021; Hwang et al., 2021a,b; Hong et al., 2022) tend to heavily rely on multiple modules such as bounding box detection and OCR while also relying on good image quality. Joint vision+text models are also substantially more

expensive with respect to parameters and computational cost. Finally, these models would need to parse text to be able to perform function (Eg: "call the business number" needs to extract the number associated with the business landline from the raw image), a process which can be complex and compute intensive when bearing in mind that the underlying text and its location on the screen has been referred by the system, and as a consequence can be relatively easily extracted without large, complex models.

The most closely related work which we are aware of, and which we consequently use as our baseline, is that of Ates et al. (2023), an extension of Bhargava et al. (2023) which deals purely with on-screen references; however, it suffers from several drawbacks, which we address in this work. First, this approaches rely on a dedicated "Category module" to deal with type-based references. This module often requires manually on-boarding entities every time a new type is created (a common occurrence in voice assistants, as the supported functionality of assistant is expanded over time). In addition, such modules often treat each type as distinct, with the similarity of different types ignored. This, in turn, leaves on the table the potential positive transfer that could have happened between semantically related classes (such as "phone number" and "contact") when data is added for one of those classes. This approach is thus difficult to scale to new entity types and use cases. Second, these systems rely on the use of hand-crafted rule-based textual overlap features, which require heavy feature engineering and tend not to be robust. In addition, these heuristics often do not account for semantic similarity, and are not able to encode real-world understanding or commonsense reasoning. Finally, these methods effectively classify how related each entity is to the query in question independently of all other entities, and neither take into consideration the whole screen nor the other entities.

#### 3 Task

We formulate our task as follows: Given relevant entities and a task the user wants to perform, we wish to extract the entity (or entities) that are pertinent to the current user query. The relevant entities are of 3 different types:

1. On-screen Entities: These are entities that are currently displayed on a user's screen

- 2. Conversational Entities: These are entities relevant to the conversation. These entities might come from a previous turn for the user (for example, when the user says "Call Mom", the contact for Mom would be the relevant entity in question), or from the virtual assistant (for example, when the agent provides a user a list of places or alarms to choose from).
- 3. Background Entities: These are relevant entities that come from background processes that might not necessarily be a direct part of what the user sees on their screen or their interaction with the virtual agent; for example, an alarm that starts ringing or music that is playing in the background.

We pose the task of reference resolution as a multiple choice task for the LLM, where the intended output is a single option (or multiple options) from the entities shown on the user's screen. In some cases, the answer could also be "None of these".

To evaluate this task, we allow the model to output the relevant entities in any order, i.e. if the Ground Truth is entities 8, 7, and 4, then we accept any permutation of these 3 correct entities while evaluating the performance of the model.

## 4 Datasets

Our datasets comprise data that was either synthetically created, or created with the help of annotators. Each data point contains the user query and a list of entities, along with the ground-truth entity (or set of entities) that are relevant to the corresponding user query. Each entity, in turn, contains information about its type and other properties such as the name and other textual details associated with the entity (the label and time of an alarm, for example). For data points where relevant on-screen context exists, this context is available in the form of the bounding box of the entity, and the list of objects surrounding it along with properties of these surrounding objects such as their types, textual contents and locations.

Table 2: Dataset Sizes (Train Set and Test Set)

Dataset	Train	Test
Conversational	2.3k	1.2k
Synthetic	3.9k	1.1k
On-screen	10.1k	1.9k

#### 4.1 Conversational Data

In this case, data is collected for entities that are relevant to the user interaction with the agent. To do this, graders are shown screenshots with synthetic lists of entities provided, and asked to provide queries that unambiguously references an arbitrarily picked entity in the synthetic list provided. For example, graders might be provided a synthesized list of businesses or alarms and asked to refer to a particular entity within that list.

For example, the grader might be shown a list of businesses that are synthetically constructed, and they then refer to a specific one in the list provided. For example, they might say "Take me to the one that's second from the bottom" or "Call the one on Main Street".

## 4.2 Synthetic Data

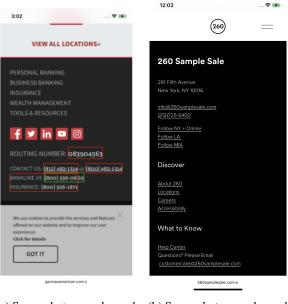
Another approach to obtain data is to rely on synthetic data from templates. This approach is particularly useful for type-based references, when the user query and the entity type are sufficient to resolve the reference, and descriptions are not relied upon. Note that the synthetic nature of this dataset does not preclude it from containing datapoints in which multiple entities can be resolved to a given reference: for example, for the query "play it", "it" can be resolved to all entities of both the types "music" and "video".

There are two templates to generate the synthetic data. The first "base" template includes mentions, entities, and possible slot values if necessary. The second "language" template template imports the base template and adds different variations of queries that can be used for targeted cases with references defined in the base template.

The data generation script takes the base and language templates and generates the possible queries given in language template by substituting references with mention and slot values defined in base template. It loops through all supported entities. For the ones matching with the entity in the template, it connects mention and the entity, otherwise it only adds entity types with no reference to mention.

#### 4.3 On-screen Data

Screen data were collected from various web pages where phone number, e-mail and/or physical address information exist. We had two phased annotation processes on screen data. First phase was for extracting queries based on the screens and second one was for identifying the entities and mention for the given query. In the first grading project, graders were given a screenshot (Figure 1a) with green and red boxes, the information in the green box and asked to classify the green boxed data into one of the entities such as phone number, email address, etc. Then, graders were asked to provide three unique queries for the green boxed data.



(a) Screenshot example used in first annotation project

(b) Screenshot example used in second annotation project

Figure 1: Sample screenshots used in annotation

In second annotation project (Figure 1b), queries collected in first step were shown to graders one by one with corresponding screenshots without bounding boxes and all screen entities as a list. The graders were asked if the query contains mention to the one of the given visual entities, if the query sound natural. Also, they were asked to provide the entities from the list referred in the given query and tag the part of the query referring that entity.

## 5 Models

We compare our proposed model ReALM, described in detail in Section 5.3 below, with two baseline approaches: one based on a reimplementation of the reference resolver proposed in MARRS (Section 5.1), which is non-LLM based, and one based on ChatGPT (both GPT-3.5 and GPT-4; Section 5.2).

## 5.1 MARRS

As a baseline, we compare against the system proposed in Ates et al. (2023), in turn a varia-

tion of Bhargava et al. (2023), both of which are non-LLM based approaches. While the latter approach focuses on on-screen entities, MARRS extends it to conversational and background entities as well. For our baseline comparison, we trained a re-implementation of this system with the datasets described in Section 4, which includes conversation, on-screen and synthetic data. Note that in contrast to our approach, which uses a generic offthe-shelf LLM, this baseline we compare against was specifically designed for the task of reference resolution.

## 5.2 ChatGPT

As another baseline, we run the GPT-3.5 (Brown et al., 2020; Ouyang et al., 2022) and GPT-4 (Achiam et al., 2023) variants of ChatGPT, as available on January 24, 2024, with in-context learning. As in our setup, we aim to get both variants to predict a list of entities from a set that is available. In the case of GPT-3.5, which only accepts text, our input consists of the prompt alone; however, in the case of GPT-4, which also has the ability to contextualize on images, we provide the system with a screenshot for the task of on-screen reference resolution, which we find helps substantially improve performance. Note that our ChatGPT prompt and prompt+image formulation are, to the best of our knowledge, in and of themselves novel. While we believe it might be possible to further improve results, for example, by sampling semantically similar utterances up until we hit the prompt length, this more complex approach deserves further, dedicated exploration, and we leave this to future work.

#### 5.3 Our Approach

We use the following pipeline for fine-tuning an LLM (a FLAN-T5 model (Chung et al., 2022)) in our case. We provide the parsed input to our model, and finetune it. Note that unlike for the baseline, we do not run an extensive hyperparameter search on the FLAN-T5 model, sticking to the default fine-tuning parameters.

For each data point consisting of a user query and the corresponding entities, we convert it to a sentence-wise format that we can feed to an LLM for training. Examples of the input before and after processing are shown in Appendix Sections A and C, with examples of how we convert entities of different types into text shown in Appendix B. Note that the entities are shuffled before being sent to the model so that the model does not overfit to particular entity positions.

#### 5.3.1 Conversational References

For the sake of this work, we assume conversational references to be of two types: type-based and descriptive. Type-based references are heavily reliant on using the user query in conjunction with the types of the entities to identify which entity (of a set of entities) are most relevant to the user query in question: for example, if the user says "play this", we know that they are referring to an entity like a song or a movie, as opposed to a phone number or an address; "call him" likewise refers to the first among a set of phone numbers or contacts, as opposed to an alarm. Descriptive references, in contrast, tend to use an property of the entity to uniquely identify it: "The one in Times Square" for example might help uniquely refer to one among a set of addresses or business. Note that it is often the case that references might rely on both types and descriptions to unambiguously refer to a single object: consider the examples "play the one from Abbey Road" vs "directions to the one on Abbey Road", both of which rely on both the entity type and description to identify a song in the first case and address in the second. In our proposed approach, we simply encode the type and various properties of the entity. We show our detailed encoding scheme in Appendix B.

## 5.3.2 Onscreen References

For onscreen references, as in Bhargava et al. (2023), we assume the presence of upstream data detectors that are able to parse screen text to extract entities. These entities are then available along with their types, bounding boxes and a list of non-entity text elements surrounding the entity in question.

To encode these entities (and thereby, the relevant parts of the screen) into the LM in a manner that involves text alone, we use the novel algorithm given in Algorithm 2. Intuitively, we assume the location of all entities and their surrounding objects to be representible by the center of their respective bounding boxes. We then sort these centers (and thereby, the associated objects) from top-to-bottom (i.e., vertically, along the y-axis), and the use a stable sort to sort from left-to-right (i.e., horizontally, along the x-axis). Next, all objects that are within a margin are treated as being on the same line, and are separated from each other by a tab; objects further down outside the margin are placed on the next line, and this is repeatedly, effectively encoding the screen in a left-to-right, top-to-bottom fashion in plain text.

## 6 Results

Table 3: Model Accuracy for Different Datasets. A prediction is correct is the model correctly predicts all relevant entities, and incorrect otherwise. Conv refers to the Conversational Dataset, Synth to the Synthetic one, Screen to the Onscreen one and Unseen to a conversational dataset pertaining to a held-out domain.

Model	Conv	Synth	Screen	Unseen
MARRS	92.1	99.4	83.5	84.5
GPT-3.5	84.1	34.2	74.1	67.5
GPT-4	97.0	58.7	90.1	98.4
ReALM-80M	96.7	99.5	88.9	99.3
ReALM-250M	97.8	99.8	90.6	97.2
ReALM-1B	97.9	99.7	91.4	94.8
ReALM-3B	97.9	99.8	93.0	97.8

We present our results in Table 3. Overall, we find that our approach outperforms the MARRS model in all types of datasets. We also find that our approach is able to outperform GPT-3.5, which has a significantly larger number of parameters than our model by several orders of magnitude. We also find that our approach performs in the same ballpark as the latest GPT-4 despite being a much lighter (and faster) model. We especially wish to highlight the gains on onscreen datasets, and find that our model with the textual encoding approach is able to perform almost as well as GPT-4 despite the latter being provided with screenshots.

Additionally, we also experiment with models of different sizes. We see that while performance improves in all datasets with an increase in model size, the difference is most pronounced for the onscreen datasets, which alludes to the task being more complex in nature.

#### 6.1 Analysis

**GPT-4**  $\approx$  **ReaLM**  $\gg$  **MARRS for new use-cases:** As a case study, we explore zero-shot performance of this model on an unseen domain: Alarms (we show a sample data point in Appendix Table 11). The last row in Table 3 compares the performance of all approaches and baselines on this unseen test set. We find that all of the LLM-based approaches outperform the FT model for this test set. Among the two, we find that the performance of ReaLM and GPT-4 are very similar for the unseen domain. Additionally, table 4 shows completely new experiences enabled by ReaLM due to the LLM's superior ability to perform complex understanding of natural language.

**ReaLM** > **GPT-4 for domain-specific queries** We find that due to finetuning on user requests, ReaLM is able to understand more domain-specific questions. For instance, consider Table 4. GPT-4 incorrectly assumes the reference to be about only a setting, whereas the ground truth consists of a home automation device in the background as well, and GPT-4 lacks the domain knowledge to be able to recognise that the device would also be relevant to this reference. ReaLM, in contrast, doesn't suffer from this due to being trained on domain-specific data.

Table 4: User Request for Setting or Home Device

User Request: Can you make it brighter?	
Entities Shown to User:	
1. Type: Settings	
2. Type: UserEntity   homeAutomationAccessory	Name
<b>GPT-4 Prediction: 1 Ground Truth:</b> 1, 2	

## 7 Conclusion and Future Work

In this work, we demonstrate how large language models can be used to perform reference resolution. We do this by encoding entity candidates as natural text; critically, we demonstrate how entities that are present on the screen can be passed into an LLM using a novel textual representation that effectively summarizes the user's screen while retaining relative spatial positions of these entities.

We show that ReaLM outperforms previous approaches, and performs roughly as well as the stateof-the-art LLM today, GPT-4, despite consisting of far fewer parameters, even for onscreen references despite being purely in the textual domain. It also outperforms GPT-4 for domain-specific user utterances, thus making ReaLM an ideal choice for a practical reference resolution system that can exist on-device without compromising on performance.

While our approach is effective in encoding the position of entities on the screen, we find that it results in loss of information that may not be able to resolve complex user queries that rely on nuanced positional understanding. We thus believe that exploring more complex approaches such as splitting the screen into a grid and encoding these relative spatial positions into text, while challenging, is a promising avenue of future exploration.

## **Ethics Statement**

While LLMs can generate unexpected output, our system offers the ability to constrain decoding or use simple post-processing to ensure this does not happen. Note however, that practically we find very little hallucination, and do not constrain the decoding of the LLM.

## Acknowledgements

The authors would like to thank Stephen Pulman, Leon Liyang Zhang, Jiarui Lu, Jeff Nichols, Shruti Bhargava, Dhivya Piraviperumal and Junhan Chen for their help and feedback.

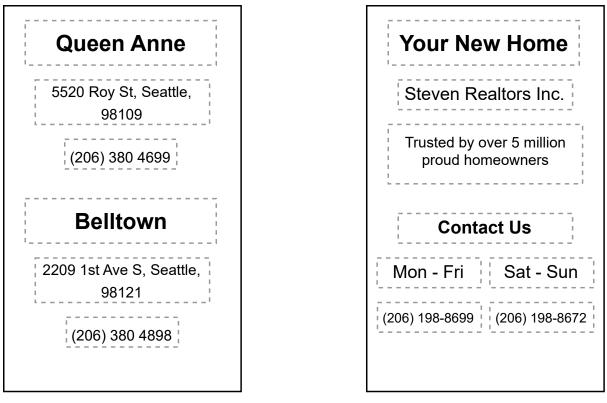
## References

- Josh Achiam, Steven Adler, Sandhini Agarwal, Lama Ahmad, Ilge Akkaya, Florencia Leoni Aleman, Diogo Almeida, Janko Altenschmidt, Sam Altman, Shyamal Anadkat, et al. 2023. Gpt-4 technical report. *arXiv preprint arXiv:2303.08774*.
- Halim Cagri Ates, Shruti Bhargava, Site Li, Jiarui Lu, Siddhardha Maddula, Joel Ruben Antony Moniz, Anil Kumar Nalamalapu, Roman Hoang Nguyen, Melis Ozyildirim, Alkesh Patel, et al. 2023. Marrs: Multimodal reference resolution system. In *Proceedings of The Sixth Workshop on Computational Models of Reference, Anaphora and Coreference (CRAC* 2023), pages 51–58.
- Payal Bajaj, Chenyan Xiong, Guolin Ke, Xiaodong Liu, Di He, Saurabh Tiwary, Tie-Yan Liu, Paul Bennett, Xia Song, and Jianfeng Gao. 2022. Metro: Efficient denoising pretraining of large scale autoencoding language models with model generated signals. *arXiv preprint arXiv:2204.06644*.
- Shruti Bhargava, Anand Dhoot, Ing-Marie Jonsson, Hoang Long Nguyen, Alkesh Patel, Hong Yu, and Vincent Renkens. 2023. Referring to screen texts with voice assistants. In *ACL*.
- Tom Brown, Benjamin Mann, Nick Ryder, Melanie Subbiah, Jared D Kaplan, Prafulla Dhariwal, Arvind Neelakantan, Pranav Shyam, Girish Sastry, Amanda Askell, et al. 2020. Language models are few-shot learners. *Advances in neural information processing systems*, 33:1877–1901.
- Hyung Won Chung, Le Hou, Shayne Longpre, Barret Zoph, Yi Tay, William Fedus, Yunxuan Li, Xuezhi Wang, Mostafa Dehghani, Siddhartha Brahma, et al. 2022. Scaling instruction-finetuned language models. *arXiv preprint arXiv:2210.11416*.
- Tim Dettmers, Artidoro Pagnoni, Ari Holtzman, and Luke Zettlemoyer. 2023. Qlora: Efficient finetuning of quantized llms. *arXiv preprint arXiv:2305.14314*.

- Alexey Dosovitskiy, Lucas Beyer, Alexander Kolesnikov, Dirk Weissenborn, Xiaohua Zhai, Thomas Unterthiner, Mostafa Dehghani, Matthias Minderer, Georg Heigold, Sylvain Gelly, et al. 2020. An image is worth 16x16 words: Transformers for image recognition at scale. arXiv preprint arXiv:2010.11929.
- Dan Hendrycks, Collin Burns, Steven Basart, Andy Zou, Mantas Mazeika, Dawn Song, and Jacob Steinhardt. 2020. Measuring massive multitask language understanding. In *International Conference on Learning Representations*.
- Teakgyu Hong, Donghyun Kim, Mingi Ji, Wonseok Hwang, Daehyun Nam, and Sungrae Park. 2022. Bros: A pre-trained language model focusing on text and layout for better key information extraction from documents. In *Proceedings of the AAAI Conference* on Artificial Intelligence, volume 36, pages 10767– 10775.
- Wonseok Hwang, Hyunji Lee, Jinyeong Yim, Geewook Kim, and Minjoon Seo. 2021a. Cost-effective end-toend information extraction for semi-structured document images. In Proceedings of the 2021 Conference on Empirical Methods in Natural Language Processing, pages 3375–3383, Online and Punta Cana, Dominican Republic. Association for Computational Linguistics.
- Wonseok Hwang, Jinyeong Yim, Seunghyun Park, Sohee Yang, and Minjoon Seo. 2021b. Spatial dependency parsing for semi-structured document information extraction. In *Findings of the Association for Computational Linguistics: ACL-IJCNLP 2021*, pages 330–343, Online. Association for Computational Linguistics.
- Gi-Cheon Kang, Jaeseo Lim, and Byoung-Tak Zhang. 2019. Dual attention networks for visual reference resolution in visual dialog. In *Proceedings of the* 2019 Conference on Empirical Methods in Natural Language Processing and the 9th International Joint Conference on Natural Language Processing (EMNLP-IJCNLP), pages 2024–2033.
- Satwik Kottur, José MF Moura, Devi Parikh, Dhruv Batra, and Marcus Rohrbach. 2018. Visual coreference resolution in visual dialog using neural module networks. In *Proceedings of the European Conference on Computer Vision (ECCV)*, pages 153–169.
- Ze Liu, Yutong Lin, Yue Cao, Han Hu, Yixuan Wei, Zheng Zhang, Stephen Lin, and Baining Guo. 2021. Swin transformer: Hierarchical vision transformer using shifted windows. In *Proceedings of the IEEE/CVF international conference on computer vision*, pages 10012–10022.
- Alice Ljungholm. 2021. Voice interaction vs screen interaction when controlling your music-system. In *Proceedings of the 21st Student Conference in Interaction Technology and Design*, pages 103–108.

- Ewa Luger and Abigail Sellen. 2016. " like having a really bad pa" the gulf between user expectation and experience of conversational agents. In *Proceedings* of the 2016 CHI conference on human factors in computing systems, pages 5286–5297.
- Long Ouyang, Jeffrey Wu, Xu Jiang, Diogo Almeida, Carroll Wainwright, Pamela Mishkin, Chong Zhang, Sandhini Agarwal, Katarina Slama, Alex Ray, et al. 2022. Training language models to follow instructions with human feedback. *Advances in Neural Information Processing Systems*, 35:27730–27744.
- Shishir G Patil, Tianjun Zhang, Xin Wang, and Joseph E Gonzalez. 2023. Gorilla: Large language model connected with massive apis. *arXiv preprint arXiv:2305.15334*.
- Barun Patra, Saksham Singhal, Shaohan Huang, Zewen Chi, Li Dong, Furu Wei, Vishrav Chaudhary, and Xia Song. 2022. Beyond english-centric bitexts for better multilingual language representation learning. arXiv preprint arXiv:2210.14867.
- Yujia Qin, Shihao Liang, Yining Ye, Kunlun Zhu, Lan Yan, Yaxi Lu, Yankai Lin, Xin Cong, Xiangru Tang, Bill Qian, et al. 2023. Toolllm: Facilitating large language models to master 16000+ real-world apis. arXiv preprint arXiv:2307.16789.
- Alec Radford, Jong Wook Kim, Chris Hallacy, Aditya Ramesh, Gabriel Goh, Sandhini Agarwal, Girish Sastry, Amanda Askell, Pamela Mishkin, Jack Clark, Gretchen Krueger, and Ilya Sutskever. 2021. Learning transferable visual models from natural language supervision.
- Keshav Santhanam, Omar Khattab, Jon Saad-Falcon, Christopher Potts, and Matei Zaharia. 2022. Col-BERTv2: Effective and efficient retrieval via lightweight late interaction. In *Proceedings of the* 2022 Conference of the North American Chapter of the Association for Computational Linguistics: Human Language Technologies, pages 3715–3734, Seattle, United States. Association for Computational Linguistics.
- Idan Schwartz, Seunghak Yu, Tamir Hazan, and Alexander G Schwing. 2019. Factor graph attention. In *Proceedings of the IEEE/CVF Conference on Computer Vision and Pattern Recognition*, pages 2039–2048.
- Dominik Stammbach, Maria Antoniak, and Elliott Ash. 2022. Heroes, villains, and victims, and GPT-3: Automated extraction of character roles without training data. In *Proceedings of the 4th Workshop of Narrative Understanding (WNU2022)*, pages 47–56, Seattle, United States. Association for Computational Linguistics.
- Hugo Touvron, Matthieu Cord, Matthijs Douze, Francisco Massa, Alexandre Sablayrolles, and Hervé Jégou. 2021. Training data-efficient image transformers & distillation through attention. In *International conference on machine learning*, pages 10347–10357. PMLR.

- Hugo Touvron, Louis Martin, Kevin Stone, Peter Albert, Amjad Almahairi, Yasmine Babaei, Nikolay Bashlykov, Soumya Batra, Prajjwal Bhargava, Shruti Bhosale, et al. 2023. Llama 2: Open foundation and fine-tuned chat models. *arXiv preprint arXiv:2307.09288*.
- Alex Wang, Yada Pruksachatkun, Nikita Nangia, Amanpreet Singh, Julian Michael, Felix Hill, Omer Levy, and Samuel Bowman. 2019. Superglue: A stickier benchmark for general-purpose language understanding systems. *Advances in neural information processing systems*, 32.
- Alex Wang, Amanpreet Singh, Julian Michael, Felix Hill, Omer Levy, and Samuel R Bowman. 2018. Glue: A multi-task benchmark and analysis platform for natural language understanding. In *International Conference on Learning Representations*.
- Jason Wei, Maarten Bosma, Vincent Zhao, Kelvin Guu, Adams Wei Yu, Brian Lester, Nan Du, Andrew M Dai, and Quoc V Le. 2021. Finetuned language models are zero-shot learners. In *International Conference on Learning Representations*.
- Jason Wei, Yi Tay, Rishi Bommasani, Colin Raffel, Barret Zoph, Sebastian Borgeaud, Dani Yogatama, Maarten Bosma, Denny Zhou, Donald Metzler, et al. 2022. Emergent abilities of large language models. *Transactions on Machine Learning Research*.
- Yang Xu, Yiheng Xu, Tengchao Lv, Lei Cui, Furu Wei, Guoxin Wang, Yijuan Lu, Dinei Florencio, Cha Zhang, Wanxiang Che, Min Zhang, and Lidong Zhou. 2021. LayoutLMv2: Multi-modal pre-training for visually-rich document understanding. In Proceedings of the 59th Annual Meeting of the Association for Computational Linguistics and the 11th International Joint Conference on Natural Language Processing (Volume 1: Long Papers), pages 2579–2591, Online. Association for Computational Linguistics.
- Yiheng Xu, Minghao Li, Lei Cui, Shaohan Huang, Furu Wei, and Ming Zhou. 2020. Layoutlm: Pre-training of text and layout for document image understanding. In Proceedings of the 26th ACM SIGKDD International Conference on Knowledge Discovery & Data Mining, pages 1192–1200.
- Jiahui Yu, Xin Li, Jing Yu Koh, Han Zhang, Ruoming Pang, James Qin, Alexander Ku, Yuanzhong Xu, Jason Baldridge, and Yonghui Wu. 2021. Vectorquantized image modeling with improved vqgan. *arXiv preprint arXiv:2110.04627*.
- Lianmin Zheng, Wei-Lin Chiang, Ying Sheng, Siyuan Zhuang, Zhanghao Wu, Yonghao Zhuang, Zi Lin, Zhuohan Li, Dacheng Li, Eric Xing, et al. 2023. Judging llm-as-a-judge with mt-bench and chatbot arena. *arXiv preprint arXiv:2306.05685*.



(a) Onscreen Capture 1

(b) Onscreen Capture 2

Figure 2: Technical diagrams representing user screens. Shaded rectangles represent various elements shown on the screen detectable by screen parser-extractors.

#### **A** Encoding onscreen entities

First, we show sample representations of what a screen grab might look like, as parsed and exposed to the system. We show these representations in Figure 2

We now describe some other strategies of encoding on-screen elements that we explored.

- **Clustering:** We explored a clustering-based approach wherein we perforedm a spatial clustering of the various surrounding objects present in the screen. We did this to establish semantic clusters wherein a user could refer to nearby bounding boxes (such as the contact information) by a particular title. The detailed approach is given in Algorithm 1, and a sample encoding is shown in Table 5. The biggest drawback of the approach was that the prompt length often explodes as the number of entities in a cluster increases, as each of the objects in the cluster would have every other object in its surrounding objects.
- **Onscreen Grab:** To mitigate this issue, we employed a second approach (similar to our

final approach), wherein we parsed the screen as in our final approach, the only difference being that we didn't annotate the turn objects within the parse itself, but provided the turn objects as a list instead (see Table 6).

• **Onscreen Grab with Injected Turn Objects:** Finally, the exact algorithm employed in our final approach is given in 2, and a sample encoding is shown in Table 7.

We show an ablation in Figure 3, in which we

Table 5: Clustering-based encoding

<b>User Request:</b> Get me directions to the branch in Queen Anne
Entities Shown to User: 1. Type: Postal Address   Value: 5520 Roy St, Seattle 98109   surr_objects: Queen Anne, (206) 380 4699 2. Type: Phone Number   Value: (206) 380 4699 surr_objects: Queen Anne, 5520 Roy St, Seattle 98109 3. Type: Phone Number   Value: (206) 380 4898 surr_objects: Belltown, 2209 1st Ave S, Seattle 98121 4. Type: Postal Address   Value: 2209 1st Ave, Seattle 98121   surr_objects: Belltown, (206) 380 4898
Ground Truth: 1

Table 6: Onscreen Grab encoding

User Request: Save the phone number at the bottom-right			
Screen:			
Your New home!			
Steven Realtors In	Steven Realtors Inc.		
Trusted by over 5	Trusted by over 5 million		
Proud homeowners			
Contact Us			
Monday -	Saturday -		
Friday	Sunday		
(206) 198 1699	(206) 198 1999		
Entities Shown to User: 1. Type: Phone Number   Value: (206) 198 1999 2. Type: Phone Number   Value: (206) 198 1699			
Ground Truth: 1, 2			

show the performance of the various encoding approaches described above (and some other hillclimbing efforts).

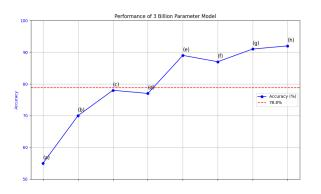


Figure 3: Performance improvements with each experiment – (a) Baseline Finetuned LLM, (b) Obtaining screen elements through OCR, (c) Obtaining screen elements through UI elements and Clustering (d) Adding an extra newline between the instruction and user request, (e) Onscreen Grab, (f) Onscreen Grab with injected turn objects, (g) Onscreen Grab with injected turn object + needing lines to be separated by at least Margin, (h) Separating elements in the same line by a tab

We show the algorithm used to encode onscreen

Table 7: Injected Onscreen Encoding (Final Approach)

User Request: Save the phone number at the bottom-right		
Screen:		
Your New home!		
Steven Realtors Inc.		
Trusted by over 5 million		
Proud homeowners		
Contact Us		
Monday -	Saturday -	
Friday	Sunday	
{{1. (206) 198 1999}}	{{2. (206) 198 1699}}	
<b>Ground Truth:</b> 1, 2		

Al	gorithm 1: Surrounding Object Cluster-
ing	g and Prompt Generation
Ι	Data: List of MDF turn objects
F	Result: Updated turn objects with
	surrounding object prompts
1 <b>f</b>	or each MDF turn object t do
	// Step 1: Get unique
	surrounding objects
2	$surrounding\_objects \leftarrow Set of$
	unique surrounding objects for $t$ ;
	<pre>// Step 2: Spatially cluster</pre>
	surrounding object bounding
	boxes
3	$clusters \leftarrow$
	$DBS can(surrounding_objects, rect_distance);$
	<pre>// Step 3: Predict the cluster</pre>
	for turn object
4	$t\_cluster \leftarrow$ Predicted cluster for $t$ ;
5	for each surrounding object s in
	$surrounding\_objects$ do
6	if s belongs to cluster t_cluster
	then
	// Step 4: Process
	non-overlapping
	surrounding objects
7	<b>if</b> no string overlap between t
	and s then
8	Add s to the prompt under
	key 'surrounding_object';
	// Step 5: Provide global
	positioning information
9	$t.distance\_from\_top \leftarrow Compute$
	distance from the top for $t$ ;
10	$t.distance\_from\_left \leftarrow Compute$
	distance from the left for $t$ ;
11 <b>r</b>	eturn prompt;

entities, described in Section 5.3.2, in Algorithm 2.

Algorithm 2: Onscreen Parse Construction with Turn Object Injection Data: List of turn objects **Result:** Onscreen parse constructed with turn object injection 1  $onscreen_parse \leftarrow Empty list of onscreen$ parse elements; // Step 0: Get all text boxes present in the screen 2 for each turn object t, index i do // Step 1: Get unique surrounding objects 3  $surrounding\_objects \leftarrow Set of$ surrounding objects for t; // Step 2: Insert turn objects into the set (as turn objects are also text)  $surrounding\_objects \leftarrow$ 4  $surrounding_objects \cup \{[[i.t]]\};$ // Step 3: Sorting the centers of all surrounding objects s sorted\_objects  $\leftarrow$  Sort objects in  $surrounding\_objects$  by center (Top  $\rightarrow$ Bottom, Left  $\rightarrow$  Right); // Step 4: Determine vertical levels 6  $margin \leftarrow Margin$  for considering objects at the same level; 7 *levels*  $\leftarrow$  List of vertical levels; s for each object o in sorted\_objects do  $same\_level \leftarrow List of objects at the$ 9 same level as *o*; for each object other in 10 sorted\_objects do if o is not the same as other and 11  $|o.center\_top$  $other.center\_top| \le margin$ then same level  $\leftarrow$ 12  $same\_level \cup \{other\};$  $levels \leftarrow levels \cup \{same\_level\};$ 13 // Step 5: Construct onscreen parse 14 for each level l in levels do 15  $level\_parse \leftarrow Empty string;$ for each object obj in l do 16  $level\_parse \leftarrow$ 17  $level\_parse + "\t" + obj;$  $onscreen \ parse \leftarrow$ 18 onscreen\_parse+"\n"+level\_parse; 19 return onscreen\_parse;

## **B** Entity Representations

In Table 8, we show some examples of various domains and their representations, as fed into the LLM.

Table 8: Entity Domains and their Representations

Entity Type	After
alarm	Type: Alarm   time: 08:06 PM; label: brush hair; status: Off
app	Type: App   clock
book	Type: Book
date time	Type: DateTime   1   1   2021
email address	Type: EmailAddress   membership@ipsa.org
flight number	Type: FlightNumber
general text	Type: GeneralText
home device	Type: UserEntity   heater
home room	Type: UserEntity   Db Bedroom
local business	Type: LocalBusiness   PostalAddress: 15 Broad St, Albany 31701   Ameris Bank   list_position: 13
media album	Type: MediaItem   MediaItemType: MediaItemType_Album   Mellon Collie
package	Type: Package
painting	Type: Painting
person	Type: Person   Sebastian
phone number	Type: PhoneNumber   955 545 060
photo	Type: Photo
physical address	Type: PostalAddress   GeographicArea: 814 Elmwood Ave, NY, 14222
plant animal	Type: PlantAnimal
setting	Type: Setting   dark mode
tracking number	Type: TrackingNumber
url	Type: Uri   NY.gov

# C Sample Inputs

In this section, we show examples of how inputs into the model have been encoded, in the form of a visual representation. Table 9: Sample input with single ground truth

User Request: Call the one on Rainbow St.

**Entities Shown to User:** 

1. Type: Local Business | Name: Walgreens | Address: 225 Rainbow St, San Jose CA 94088

2. Type: Local Business | Name: CVS | Address: 105 E El Camino Real, Sunnyvale, CA 94087

3. Type: Local Business | Name: Qwark | Address: 1287 Hammerwood Ave, Sunnyvale, CA 94089

Ground Truth: 1

Table 10: Sample input with multiple ground truths

User Request: Save the address.

#### **Entities Shown to User:**

1. Type: Postal Address | Value: 225 Rainbow St, San Jose CA 94088

2. Type: Email Address | Value: contactus@cvs.com

3. Type: URL | Value: cvspharmacies.com/usa

**Ground Truth:** 1, 2, 3

Table 11: User Request for Alarms

**User Request:** Switch off the one reminding me to pick up didi.

Entities Shown to User: 1. Type: Alarm | open laptop

2. Type: Alarm | text Lauren to shower

3. Type: Alarm | pick up didi

4. Type: Alarm | forget this

Ground Truth: 3

(b) Summarisation		
User Request: Remind me to get printouts before the tax deadline		
Screen: Tax Deadlines 2023 {{1. Feb 15}} Reclaim your tax exemption from withholding {{2. April 18}} First-quarter estimated tax payment due		
Model Output: 2		
(d) Commonsense Reasoning		
User Request: Save the link to the breakfast Recipe		
Screen:		
IMAGE		
Strawberry Granola		
{{1. Recipe link}}		
IMAGE		
Lavender boba tea		
{{2. Recipe link}}		
Model Output: 1		

Figure 4: Qualitative Examples of LLM-based finetuned model able to adapt to complex use-cases