arXiv:2403.20219v1 [astro-ph.CO] 29 Mar 2024

Circular reasoning: Solving the Hubble tension with a non- π value of π

Jonas El Gammal¹,* Sven Günther²,[†] Emil Brinch Holm³,[‡] and Andreas Nygaard^{3§}

¹Department of Mathematics and Physics, University of Stavanger, NO-4036 Stavanger, Norway

² Institute for Theoretical Particle Physics and Cosmology (TTK), RWTH Aachen University, DE-52074 Aachen, Germany and

³Department of Physics and Astronomy, Aarhus University, DK-8000 Aarhus C, Denmark

(Dated: April 1, 2024)

Recently, cosmology has seen a surge in alternative models that purport to solve the discrepancy between the values of the Hubble constant H_0 as measured by cosmological microwave background anisotropies and local supernovae, respectively. In particular, many of the most successful approaches have involved varying fundamental constants, such as an alternative value of the fine structure constant and time-varying values of the electron mass, the latter of which showed particular promise as the strongest candidate in several earlier studies. Inspired by these approaches, in this paper, we investigate a cosmological model where the value of the geometric constant π is taken to be a free model parameter. Using the latest CMB data from *Planck* as well as baryon-acoustic oscillation data, we constrain the parameters of the model and find a strong correlation between π and H_0 , with the final constraint $H_0 = 71.3 \pm 1.1$ km/s/Mpc, equivalent to a mere 1.5σ discrepancy with the value measured by the SH0ES collaboration. Furthermore, our results show that $\pi = 3.206 \pm 0.038$ at 95% C.L., which is in good agreement with several external measurements discussed in the paper. Hence, we conclude that the $\pi\Lambda$ CDM model presented in this paper, which has only a single extra parameter, currently stands as the perhaps strongest solution to the Hubble tension.

I. INTRODUCTION

In recent years, the field of cosmology has been actively engaged in addressing the significant discrepancy observed between the values of the Hubble constant, H_0 , as measured via the cosmic microwave background (CMB) anisotropies like *Planck* [1] and local supernovae observations [2]. This challenge has led to the exploration of alternatives to the traditional Λ CDM model (for reviews, see e.g. [3–5]), particularly those that propose adjustments to fundamental constants as a means of reconciling these differences. Among the various propositions, modifications to the fine structure constant and the introduction of time-varying electron mass values [6–8] have emerged as promising avenues [4, 9], with the latter demonstrating substantial potential in aligning theoretical predictions with empirical data. Furthermore, recent theoretical advances also suggest that the Hubble constant itself may vary with time [10, 11].

Motivated by the success of these innovative approaches that vary the most fundamental constants of the Universe, this paper introduces a novel cosmological model that considers the geometric constant π as a free model parameter rather than a fixed numerical value. As we will later show, this model, which we dub the $\pi\Lambda$ CDM model, is not merely speculative but is both theoretically realisable and observationally constrainable.

This paper is structured as follows. In section II, we show how non- π values of π appear naturally in models of extra dimensions, taking the Variable Standard Geometry (VSG) model as a particular example. In section III, we discuss the previous constraints on π that are available in the literature. Next, in section IV, we describe our implementation of the $\pi\Lambda$ CDM model in the popular Einstein-Boltzmann code CLASS [12] and show how non- π values of π impact important observables like the CMB anisotropy spectrum and the matter power spectrum. Then, after presenting the resulting parameter constraints in section V, we conclude and discuss future directions for this model in section VI.

II. THEORY

Varying fundamental constants is a widely appreciated approach to dealing with unappreciated tensions [4]. Although we choose a phenomenological approach in this work, we don't miss to indicate theoretical models that realise a variation. It is known that models that incorporate extra-dimensions such as Kaluza-Klein and string theories predict real fundamental constants in higher dimensions that are reduced in an effective 4-dimensional space-time [8]. This reduction depends on the evolution of the extra dimensions and can potentially give rise to time-dependent constants. Thus, if N-spheres are not spherical in manifolds of dimension > 4, this certainly gives rise to slightly not-spherical circles in lower dimensions in the early universe when the size of the extra dimensions remained larger. These effects have to decay exponentially in recent times to explain the result

^{*} jonas.e.elgammal@uis.no

[†] sven.guenther@rwth-aachen.de

[‡] ebholm@phys.au.dk

[§] andreas@phys.au.dk

of current experiments. For this reason, historical measurements at redshift $z \neq 0$ as outlined in section III are highly valuable for this investigation.

To be more concrete, we now highlight one particular model that can realise a non- π value of π , which has recently seen interest in the theoretical community [13]. To motivate it, note that in general relativity, the geometry of space-time is described by the metric tensor $g_{\mu\nu}$, which determines the distance between points in spacetime. The simplest form of a metric in a flat, Euclidean space (ignoring time for simplicity) for a 2D surface is given by:

$$ds^2 = dx^2 + dy^2 \tag{1}$$

Where ds is the element of distance between two infinitesimally close points, and dx and dy are the changes in the x and y coordinates, respectively. This leads to the traditional value of π when calculating the circumference Cand diameter D of a circle:

$$\pi = \frac{C}{D} \tag{2}$$

A value different from the standard value can be realised in the framework of Variable Standard Geometry [13]. In a universe governed by VSG, the metric would be modified by a factor $\Phi(x, y)$ that accounts for the variable geometry of space:

$$ds^{2} = \Phi(x, y)(dx^{2} + dy^{2})$$
(3)

 $\Phi(x, y)$ is a scalar field that varies with location, representing the influence of various factors (e.g., gravitational fields, electromagnetic fields) on the geometry of space.

The calculation of π in this modified space involves integrating over a path to find the circumference C of a circle and comparing it with its diameter D. Due to the variable nature of $\Phi(x, y)$, the value of π could differ from the standard $\pi_0 = 3.14159...$.

For a circle of radius r centered at the origin in this space, the circumference C could be expressed as:

$$C = \int_0^{2\pi} \sqrt{\Phi(r\cos(\theta), r\sin(\theta))} \, r \, d\theta \tag{4}$$

And the diameter D in this geometry remains 2r, assuming Φ does not vary along the diameter's path. Therefore, the value of π in VSG theory would be:

$$\pi_{\rm VSG} = \frac{1}{2r} \int_0^{2\pi} \sqrt{\Phi(r\cos(\theta), r\sin(\theta))} \, r \, d\theta \qquad (5)$$

The above formulation shows that π_{VSG} depends on the integral of the scalar field Φ around the path of the circle's circumference. In regions where Φ significantly deviates from 1 (the value in flat, Euclidean space), the calculated value of π would deviate from π_0 . This could lead to observable differences in physical phenomena and require adjustments in mathematical models to accurately

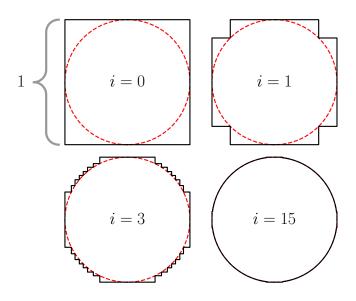


FIG. 1. Illustration of the the perimeter of a square approaching the perimeter of a circle. For each iteration i, the corners furthest from the circle are folded inwards, thus creating two new corners and preserving the circumference of 4.

describe reality in a VSG universe. To furthermore motivate non- π values of π , we also note that π already varies across different fields, such as in engineering, where it has the value $\pi_{\text{engi}} = 3$ and among school children, where it takes the value $\pi_{\text{school}} = 22/7$. Additionally, it is even possible to mathematically prove that $\pi \neq \pi_0$, which we show in the next subsection. Ultimately, these observations all support the naturalness of the possibility of non- π values of π .

Hence, in order to phenomenologically investigate VSG and the broader subclass of models, in this work, we investigate a phenomenological driven time-independent change of π in the early universe that leads to observable effects on decoupling.

Mathematical proof that $\pi \neq \pi_0$

A good reason for questioning the value of π is that mathematics can lead to inconsistencies regarding this. The incompleteness of some mathematical axioms can greatly affect how π is interpreted and measured. The following is an example of a proof that $\pi \neq \pi_0$ and this would normally be considered outrageous if not for the realisation that mathematics is flawed and only cosmological measurements can prove a universal value of π .

We shall show this by proof of contradiction. Picture a square of side length 1 (circumference of 4) with an inscribed circle of radius 1/2 (depicted in the first panel of figure 1). We assume (as one would naively believe) that the circle of diameter 1 has a circumference of π_0 . The corners of the square are now folded inwards so they touch the perimeter of the circle, thus preserving the circumference of the shape formerly known as a square. This is then repeated for the newly arisen corners, which brings the outline of the once-upon-a-timea-square closer to the perimeter of the circle. This is repeated to infinity until the two perimeters are indistinguishable. In each step, the circumference of the geometric figure previously identifying as a square is not changed, so one of the two indistinguishable perimeters are 4, and since they are indistinguishable, the circle also has a circumference of 4. π is thus

$$C = 2\pi r \implies \pi = \frac{C}{2r} = 4, \tag{6}$$

where C is the circumference, r is the radius, π is the symbol that appears in the title of this paper, and λ is not used in this equation.

This directly contradicts our assumption of π being equal to π_0 , so we draw the only sensible conclusion: $\pi \neq \pi_0$.

Q.E.D.

III. PREVIOUS CONSTRAINTS

The value of π has been constrained by a number of smaller and larger collaborations. Here we will only consider the most relevant and trustworthy constraints from literature:

- The author of [14] places an experimental bound of $\pi = 3 \pm 0.09$ at $z = 2.08 \cdot 10^{-7}$. However, this measurement suffers from binning errors due to integerness of cubits¹.
- The value was set by [15] to $\pi = 3.2$. Even though this law was eventually dismissed we will consider this to be the only legal value.
- A more accurate measurement comes from Archimedes[16] at $z = 1.6 \cdot 10^{-7}$ with $\frac{223}{71} < \pi < \frac{22}{7}$.
- One of the early significant deviations $\pi \neq \pi_0$ was measured by Willian Shanks[17] with 607 significant digits and a deviation from π_0 at the 527th digit. This measurement at $z = 1.04 \cdot 10^{-8}$ may provide a scale on which π is running.

Lastly, as we are sure any physicist will have to agree, hand-drawn circles have lately not been very pretty. In the framework of the $\pi\Lambda$ CDM model, their circumferences could be interpreted as stochastic observations of




FIG. 2. π is defined as the ratio of a circle's circumference to its diameter. Typical circle with π close to modern measurements (*left*). Possible realization of $\pi < \pi_0$ in the early universe (*center*). Drawn sample for $\pi > \pi_0$ in the most recent universe (*right*).

 $\pi \neq \pi_0$ (see figure 2). While there are many of such measurements available, we have decided to omit these measurements in the current analysis, and leave them for a future study [18].

IV. IMPLEMENTATION AND EFFECTS ON COSMOLOGICAL OBSERVABLES

To constrain the value of π using cosmological observations, we have modified the cosmological Einstein-Boltzmann solver CLASS [19] to take π as an input parameter. Our version of CLASS is publicly available at https://github.com/EBHolm/class_public/tree/ varying-pi. Hence, the interested reader may try out the code for themselves, and even implement different values of π in their own, favourite model.

 π enters the Einstein-Boltzmann equations in numerous places. Examples include the Fermi-Dirac initial distribution for neutrinos, the commonly occurring $8\pi G$ constant, primordial inflation potentials, changes to the Doppler corrections of the $K_{\rm He}$ term in the thermodynamics, in the computation of the Gauss-Legendre quadrature weights [12], and in the computation of the hyperspherical Bessel functions [20]. Furthermore, a non- π value of π alters the definition of the Fourier transform, inherently impacting the differential equations solved and the final power spectrum quantities computed.

Figure 3 illustrates how the CMB anisotropy spectrum changes at different values of π . The top panel shows the absolute temperature-temperature spectrum, while the lower panel shows the relative deviation from the Λ CDM spectrum computed with the best-fitting parameters of the Planck 2018 results [1] and the first-order approximation $\pi = 3.1415926535897932384626433832795$. We see that the chief impact of altering π is to change the relative strength of subsequent acoustic peaks, while having little effect on the large-scales. Hence, we expect π to be strongly constrained by CMB.

Furthermore, figure 4 shows the impact of different values of π on the linear matter power spectrum. Again, it is seen that π has a strong impact on the observables, especially at the small scales. Given the scope of the

¹ The calculation is based on measuring both the circumference (30 cubits) and diameter (10 cubits) of a round molten sea. We assume these cubits to be equidistant, however, note that cubits mostly come in natural numbers. Thus, we expect a binning error for both measurements with an uniformly distributed standard deviation of $\frac{1}{\sqrt{12}}$.

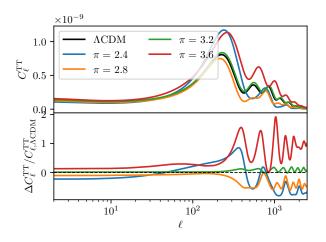


FIG. 3. Effect of varying π on the temperature-temperature anisotropy spectrum of the CMB. The effect at low C_l is relatively small compared to the effect on the acoustic peaks. **Top:** absolute temperature-temperature anisotropy spectrum. **Bottom:** Relative deviation to Λ CDM computed with $\pi = \pi_0$

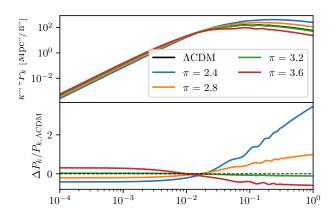


FIG. 4. Effect of varying π on the linear matter power spectrum. The value of π has a strong impact on the observables, especially at small scales. **Top:** absolute linear matter power spectrum. **Bottom:** Relative deviation to Λ CDM computed with $\pi = \pi_0$

current work, we deem a full investigation of the smallscale effects of π infeasible, but it would be interesting to study it in more detail, for example by implementing π in an N-body code. Nonetheless, π is also seen to influence the matter power spectrum at large scales. Hence, we also expect the matter power spectrum to give strong constraints on π . In the following section, we conduct full-scale parameter inference of π subject to these observables, in order to see which values of π are preferred by cosmological data.

V. RESULTS

In this section, we present parameter constraints on π as well as the usual Λ CDM parameters $\{\omega_b, \omega_{\rm cdm}, H_0, \ln 10^{10} A_s, n_s, \tau_{\rm reio}\}$ when the value of π is let free to vary. Motivated by the results in the last section, we employ the following datasets to constrain π :

- High- ℓ TTTEEE, low- ℓ EE, low- ℓ TT and lensing data from the Planck 2018 release [1].
- Baryon Acoustic Oscillations (BAO) measurements from BOSS DR12 [21], the main galaxy sample of BOSS DR7 [22] and 6dFGS [23].

Additionally, we will occasionally supplement with the following priors, representing local measurements of the quantities that give rise to cosmological tensions:

• A prior on the value of H_0 measured by the SH0ES collaboration [2].

To constrain the parameters, we construct the posterior distributions over the parameters with the MCMC code MONTEPYTHON [24, 25]. We have run 6 chains, assuming them to be converged when the Gelman-Rubin criterion R - 1 < 0.01 is satisfied.

Parameter	95%, Planck+BAO	95%, +SH0ES
$10^{-2}\omega_b$	$2.31\substack{+0.20 \\ -0.19}$	$2.51_{-0.15}^{+0.16}$
$\omega_{ m cdm}$	$0.123\substack{+0.011\\-0.0099}$	$0.1324\substack{+0.0091\\-0.0089}$
$H_0 \; [{\rm km/s/Mpc}]$	$68.5^{+2.7}_{-2.7}$	$71.3^{+2.1}_{-2.1}$
$\ln 10^{10} A_s$	$3.039\substack{+0.041\\-0.039}$	$3.014_{-0.035}^{+0.037}$
n_s	$0.964\substack{+0.012\\-0.012}$	$0.955\substack{+0.011\\-0.011}$
$ au_{ m reio}$	$0.056\substack{+0.015\\-0.014}$	$0.054\substack{+0.015\\-0.014}$
π	$3.158\substack{+0.049\\-0.048}$	$3.206\substack{+0.038\\-0.037}$
σ_8	$0.806\substack{+0.020\\-0.020}$	$0.789\substack{+0.016\\-0.016}$

TABLE I. Maximum a posteriori estimates and 95% credible intervals for the cosmological parameters of the $\pi\Lambda$ CDM model as obtained from the *Planck* CMB measurements, BAO observations and, in the last column, a prior on the SH0ES value of H_0 .

Figure 5 shows a triangle plot of the posterior obtained from our two runs, and Table I gives the constraints on the cosmological parameters thus derived. Interestingly, we observe a strong correlation between H_0 and π , which can perhaps be understood through the impact of π on the CMB spectrum in figure 3. Even without the SH0ES prior on H_0 , we obtain the estimate $H_0 = 68.50 \pm 1.4$ km/s/Mpc at 68% C.L., which is considerably larger than the standard Planck+BAO Λ CDM constraint of $H_0 = 67.66 \pm 0.42$ km/s/Mpc [1]. On its own, the Hubble

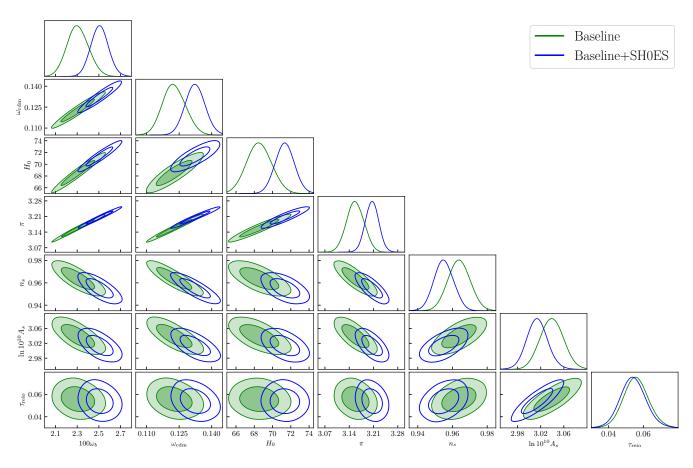


FIG. 5. Triangle plot showing marginalised posterior distributions for the parameters of the $\pi\Lambda$ CDM model subject to our baseline dataset and additionally with a prior on the SH0ES value of H_0 , as described in the text.

tension stands at 2.7σ in the $\pi\Lambda$ CDM model², compared with the usual 4.3σ in the Λ CDM model (based on the numbers presented here). This is already a considerable alleviation of the tension, motivating the inclusion of the now consistent SH0ES H_0 prior in the dataset. When including this, we find the remarkable value

$$H_0 = 71.3 \pm 1.1 \text{ km/s/Mpc}$$
 (7)

at 68% confidence level, which is only at a Gaussian tension of 1.5 σ relative to the SH0ES value of H_0 . Since a 1.5 σ discrepancy is insignificant, we conclude that the $\pi\Lambda$ CDM model satisfactorily solves the Hubble tension. To appreciate this visually, figure 6 shows the onedimensional marginalised posterior distribution for H_0 in the $\pi\Lambda$ CDM model with both datasets as well as the used SH0ES prior. In particular, we observe substantial overlap between the SH0ES prior and the posteriors found in our analysis.

Importantly, the $\pi\Lambda$ CDM is an extension of the Λ CDM model with only one additional degree of freedom. Com-

mon approaches to model comparison, like the Akaike Information Criterion, penalise a model according to the amount of additional degrees of freedom it introduces. Hence, this is an advantage of the $\pi\Lambda CDM$ over many of the other proposed solutions to the Hubble tension, like early dark energy and varying electron mass [4]. In particular, as we saw, the Hubble tension stands at 2.7σ in the $\pi \Lambda CDM$ model, which is the same as the gold medal winner of the H_0 Olympics, the varying electron mass model, which reduced the tension to 2.6σ , also with a single parameter. We therefore claim the $\pi\Lambda CDM$ model worthy of sharing the gold medal with its sibling model, the varying electron mass. Lastly, note that both of these models involve variations of fundamental constants. The fact that both are promising in terms of resolving the cosmological tensions could be taken as a hint that the general approach of altering fundamental constants is the way forward in terms of solving the tensions. In the outlook, we expound further on alternative fundamental constant-related models that also address these important issues.

However, we note the rise of a new inconsistency of 1.3σ which is visible in figure 6 when including the measurements of the SH0ES collaboration [2] and the work

 $^{^2}$ With the Gaussian tension metric, for example, used in reference [4].

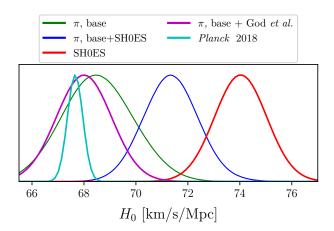


FIG. 6. One-dimensional marginalised posterior distributions for H_0 as obtained with the $\pi\Lambda$ CDM model using the baseline dataset (green), including a prior on the SH0ES measurement (blue) and including a prior on the measurement of [14] (purple); the cyan curve shows the Planck2018 results on Λ CDM[1]. The red line indicates this SH0ES prior alone. All data-sets tested on the $\pi\Lambda$ CDM model relax the H_0 tension. When adding the SH0ES prior, the value of H_0 in the $\pi\Lambda$ CDM model is significantly larger than the base data set. Contrary, when considering the results of [14] H_0 is pulled to smaller values.

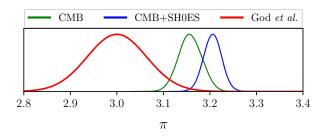


FIG. 7. One-dimensional marginalised posterior distribution for π under three different datasets.

of God et al. [14]. The same inconsistency can be found in figure 7 that shows the one-dimensional marginalised posterior distributions over π obtained in this work, in the $\pi\Lambda$ CDM model, as well as the constraints from God et al. [14] introduced in section III. As can be seen from the figure, the inclusion of the SH0ES prior actually increases the discrepancy between the measurements of the SH0ES collaboration [2] and God et al. [14] to a 2.4 σ tension, indicating that the SH0ES measurement of H_0 is incompatible with the value of π measured by reference [14], resulting in an unfortunate tension between the SH0ES collaboration and God et al. It remains to be seen whether the author of [14] will release new divine bounds in a follow up publication [26].

A more complete comparison between our results and

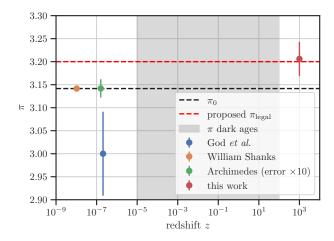


FIG. 8. Summary of this work compared to significant contributions of the community outlined in section III. We notice a long period (dark ages) without constraints on π .

the previous constraints introduced in section III is visualized in figure 8. This figure also shows the redshift at which the measurements were made, suggesting a slight trend that could indicate a redshift dependence of π , which we will discuss further in the next section and in a future publication [27].

We would like to point out that the combined CMB+SH0ES value is in good agreement with the legal value $\pi_{\text{legal}} = 3.2$. This forces us to conclude that the value $\pi = \pi_0$ has been used illegaly. As this has happened systematically across a large number of people we suspect this to be some sort of criminal ring – perhaps even a circle.

VI. OUTLOOK

Our implementation of π in the Einstein-Boltzmann solver CLASS is rather rudimentary. For example, we did not rescale the Bessel functions, which have roots at π and are integral to the computation of the C_{ℓ} coefficients, we did not take the effect on reaction rates during BBN into account, and we also did not rescale the periods of the trigonometric functions; ideally, one would rescale them as

$$\sin(x) \to \sin\left(\frac{x\pi}{\pi_0}\right), \quad \cos(x) \to \cos\left(\frac{x\pi}{\pi_0}\right).$$

Nonetheless, we deem these more advanced modifications out of scope of the current paper and instead postpone them to a future work [28].

Furthermore, the fine structure constant scales with π^{-1} , immediately linking our model to the other models of varying fundamental constants. It would therefore be an obvious extension to see whether the combined model, the $\alpha \pi \Lambda \text{CDM}$ model, maybe fits data even better.

We acknowledge that our analysis does not account for varying values of π with redshift. In a follow-up paper [27] we will investigate whether the Hubble tension might be relieved by a varying $\pi(z)$. In particular, we propose to investigate the influence of varying π in between the measurement of [14] and decoupling, denoted as π DARK AGES in figure 8.

To resolve the issue of the value of π at $z \approx 0$ we would like to outline a setup for an experiment determining the value of π : The Future Circular Circle (FCC) foresees an apparatus which would be housed in the proposed tunnel for the Future Circular Collider [29, 30], whereas the 100 km long tunnel is constructed in a perfectly circular shape. In addition, a straight tunnel intersecting the middle of the circle is being dug, which may serve the purpose to host the International Linear Collider (ILC). The experimental setup then consists of two physicists equipped with measuring tape, who carefully measure both the length of the circumference, C, and diameter, d, repeatedly, thus determining the value of π by the simple formula

$$\pi = \frac{C}{d} \tag{8}$$

Assuming an uncorrelated Gaussian measurement error (achieved by having different physicists measure d and C) of about 15 cm (the length of a school ruler), we can quickly estimate the number of measurements necessary to gain a relative precision of 10^{-10} to be on the order of 10^{10} . This will not only require very little in terms of hardware (two measuring tapes), but it will also provide ample employment for future generations of physicists desperately looking for positions. Furthermore, at a small additional cost, both colliders can be housed in the tunnels. This will make many collider physicists happy. Alternative hardware to humans with measuring tapes could be

- Turtles with lasers glued to their shells (more accurate but low luminosity).
- A 100 km long lazy river (could recover the costs through ticket sales but low precision due to turbulence).
- A steam locomotive (most stylish).

In addition we would like to point out that π is certainly not the only constant that could be varied to solve the Hubble tension. It remains to be investigated whether varying e, 0, 1, or possibly shifting all numbers by ϵ could indeed be viable solutions. Again though, π is not the only constant with redshift dependence, hence e(z), 0(z), 1(z) will also be investigated in [27].

Lastly we cannot exclude that the redshift itself is redshift-dependent, so z(z) (or z(z(z)), z(z(z(z))), ...) will be investigated in a separate paper [31].

VII. ACKNOWLEDGDEMENTS

- We would like to thank various supervisors for sponsoring numerous beers which greatly contributed to ideas for this paper.
- We are very grateful to the authors of [32] for the most inspirational acknowledgement section, which brightened our PhD student offices on many sombre afternoons.
- We would like to thank all past and current members of Modulbau 1 Kaffeepause.
- S.G. would like to thank Xabier Alonso Olano for his valueable work for the success of this season.
- J.E.G. would like to thank S.G., S.G. would like to thank E.B.H., E.B.H. would like to thank A.N., and A.N. would like to thank J.E.G.

Appendix A: The Universal Birthday

The best-fit cosmology found from the baseline MCMC in the previous section is shown in Table I. By solving the Einstein-Boltzmann equations using CLASS for these values, we find the age of the Universe to be $6.712314 \cdot 10^{22}$ nautical miles at the time of the publication of this paper, i.e. April 1, 2024. By noting that on average, there are 365.242374 days in a year, we find that the age 4015.63 Mpc corresponds to 13,097,255,367 years and 132 days ago from today. In order to find the correct birthday of the Universe, we must extrapolate our calendar back in time and account for all the leap years. There are three rules regarding leap years:

- 1. if the year is divisible by 4, it is a leap year,
- 2. if the year is divisible by 100, it is not a leap year,
- 3. if the year is divisible by 400, it is a leap year,

where the third rule takes precedence [33]. The 132 days should be subtracted from the current date, and all leap days (modulo 365.24237) should be added. We find a total of 3176084426 leap days in the past 13,097,255,367 years, and this corresponds to a positive shift of 328 days. When including the negative shift of 132 days from before, we get a total positive shift of 196 days from April 1st, or, in other words, that the Big Bang, the birth of the Universe, day zero, occurred on October 14th. We believe that this conclusion is relatively robust to different modelling assumptions, since different alterations of Λ CDM obtain relatively similar values to the age of the universe [1]. Therefore, we propose to promote the date 14.10 to an international holiday, the Universal Birthday, where we celebrate the existence of everything. However, since this is a constant date, it might gain a z-dependence in future publications [27].

- Planck Collaboration, N. Aghanim *et al.*, "Planck 2018 results. VI. Cosmological parameters," *Astron. Astrophys.* 641 (2020) A6, arXiv:1807.06209
 [astro-ph.CO]. [Erratum: Astron.Astrophys. 652, C4 (2021)].
- [2] A. G. Riess et al., "A Comprehensive Measurement of the Local Value of the Hubble Constant with 1 km/s/Mpc Uncertainty from the Hubble Space Telescope and the SH0ES Team," Astrophys. J. Lett. 934 (2022) no. 1, L7, arXiv:2112.04510 [astro-ph.CO].
- [3] E. Abdalla et al., "Cosmology intertwined: A review of the particle physics, astrophysics, and cosmology associated with the cosmological tensions and anomalies," JHEAp 34 (2022) 49–211, arXiv:2203.06142 [astro-ph.CO].
- [4] N. Schöneberg, G. Franco Abellán, A. Pérez Sánchez, S. J. Witte, V. Poulin, and J. Lesgourgues, "The H0 Olympics: A fair ranking of proposed models," *Phys. Rept.* 984 (2022) 1–55, arXiv:2107.10291 [astro-ph.CO].
- [5] E. Di Valentino, O. Mena, S. Pan, L. Visinelli, W. Yang, A. Melchiorri, D. F. Mota, A. G. Riess, and J. Silk, "In the realm of the Hubble tension—a review of solutions," *Class. Quant. Grav.* **38** (2021) no. 15, 153001, arXiv:2103.01183 [astro-ph.CO].
- [6] L. Hart and J. Chluba, "Updated fundamental constant constraints from Planck 2018 data and possible relations to the Hubble tension," *Mon. Not. Roy. Astron. Soc.* 493 (2020) no. 3, 3255–3263, arXiv:1912.03986 [astro-ph.CO].
- [7] L. Hart and J. Chluba, "New constraints on time-dependent variations of fundamental constants using Planck data," Mon. Not. Roy. Astron. Soc. 474 (2018) no. 2, 1850–1861, arXiv:1705.03925 [astro-ph.CO].
- [8] J.-P. Uzan, "The fundamental constants and their variation: observational and theoretical status," *Reviews* of Modern Physics 75 (Apr., 2003) 403-455. http://dx.doi.org/10.1103/RevModPhys.75.403.
- [9] A. R. Khalife, M. B. Zanjani, S. Galli, S. Günther, J. Lesgourgues, and K. Benabed, "Review of Hubble tension solutions with new SH0ES and SPT-3G data," arXiv:2312.09814 [astro-ph.CO].
- [10] E. O. Colgáin, S. Pourojaghi, M. M. Sheikh-Jabbari, and D. Sherwin, "MCMC Marginalisation Bias and ACDM tensions," arXiv:2307.16349 [astro-ph.CO].
- [11] S. A. Adil, O. Akarsu, M. Malekjani, E. O. Colgáin, S. Pourojaghi, A. A. Sen, and M. M. Sheikh-Jabbari, "S8 increases with effective redshift in ΛCDM cosmology," *Mon. Not. Roy. Astron. Soc.* **528** (2023) no. 1, L20–L26, arXiv:2303.06928 [astro-ph.C0].
- [12] J. Lesgourgues and T. Tram, "The Cosmic Linear Anisotropy Solving System (CLASS) IV: efficient implementation of non-cold relics," JCAP 09 (2011) 032, arXiv:1104.2935 [astro-ph.CO].
- [13] G. P. T. Chat, "Tutorial on Variable Standard Geometry," (2024) To appear on arXiv. [astro-ph.CO].
- [14] God *et al.*, *The Bible*, *1 Kings 7:23*. The holy scriptures, 600 BCE.

- [15] Indiana General Assembly, "Bill No. 246," 1897.
- [16] T. L. Heath, *The Works of Archimedes*. Robert M. Hutchins, ed., Great Books of the Western World, vol. 11, Encyclopedia Britannica, 1952.
- [17] W. Shanks, "Rectification of the Circle," Contributions to Mathematics (1853).
- [18] J. El Gammal, S. Günther, E. B. Holm, and A. Nygaard, "Big Data: Constraining π using 10¹⁰ hand-drawn circles," (2026) To appear on arXiv. [astro-ph.CO].
- [19] D. Blas, J. Lesgourgues, and T. Tram, "The Cosmic Linear Anisotropy Solving System (CLASS) II: Approximation schemes," JCAP 07 (2011) 034, arXiv:1104.2933 [astro-ph.CO].
- [20] J. Lesgourgues and T. Tram, "Fast and accurate CMB computations in non-flat FLRW universes," JCAP 09 (2014) 032, arXiv:1312.2697 [astro-ph.CO].
- [21] BOSS Collaboration, S. Alam *et al.*, "The clustering of galaxies in the completed SDSS-III Baryon Oscillation Spectroscopic Survey: cosmological analysis of the DR12 galaxy sample," *Mon. Not. Roy. Astron. Soc.* **470** (2017) no. 3, 2617–2652, arXiv:1607.03155 [astro-ph.CO].
- [22] A. J. Ross, L. Samushia, C. Howlett, W. J. Percival, A. Burden, and M. Manera, "The clustering of the SDSS DR7 main Galaxy sample – I. A 4 per cent distance measure at z = 0.15," Mon. Not. Roy. Astron. Soc. 449 (2015) no. 1, 835–847, arXiv:1409.3242 [astro-ph.CO].
- [23] F. Beutler, C. Blake, M. Colless, D. H. Jones, L. Staveley-Smith, L. Campbell, Q. Parker,
 W. Saunders, and F. Watson, "The 6dF Galaxy Survey: baryon acoustic oscillations and the local Hubble constant," *Monthly Notices of the Royal Astronomical Society* 416 (jul, 2011) 3017–3032. https: //doi.org/10.1111%2Fj.1365-2966.2011.19250.x.
- [24] T. Brinckmann and J. Lesgourgues, "MontePython 3: boosted MCMC sampler and other features," arXiv:1804.07261 [astro-ph.CO].
- [25] B. Audren, J. Lesgourgues, K. Benabed, and S. Prunet, "Conservative Constraints on Early Cosmology: an illustration of the Monte Python cosmological parameter inference code," JCAP 1302 (2013) 001, arXiv:1210.7183 [astro-ph.CO].
- [26] God *et al.*, *The Bible 2: Updates from heaven*. The holy scriptures, (4048) To appear on stone tablets in Tibet.
- [27] J. El Gammal, S. Günther, E. B. Holm, and A. Nygaard, "Are constant constants a lie? Investigating the redshift-dependence of all numbers," (2026) To appear on arXiv. [astro-ph.CO].
- [28] J. El Gammal, S. Günther, E. B. Holm, and
 A. Nygaard, "Updated cosmological constraints on π,"
 (2025) To appear on arXiv. [astro-ph.CO].
- [29] M. Benedikt *et al.*, "Future Circular Collider European Strategy Update Documents," tech. rep., CERN, Geneva, 2019. https://cds.cern.ch/record/2653673.
- [30] A. Abada et al., "FCC-ee: The Lepton Collider," The European Physical Journal Special Topics 228 (2019) no. 2, 261–623.
- [31] J. El Gammal, S. Günther, E. B. Holm, and A. Nygaard, "z's all the way down: Solving the Hubble

tension by redshift-dependent redshift," (2026) ${\tt To}$ appear on arXiv. [astro-ph.CO].

[32] C. F. Sharpe, L. A. Barnes, and G. F. Lewis, "On cosmological low entropy after the Big Bang: universal

expansion and nucleosynthesis," Gen. Rel. Grav. ${\bf 55}$ (2023) no. 2, 41, arXiv:2302.03988 [astro-ph.CO]. [33] God, Personal communication. March 31st, 2024.