Learning From Correctness Without Prompting Makes LLM Efficient Reasoner

Yuxuan Yao^{1,*}, Han Wu^{2,*}, Zhijiang Guo^{2,†}, Biyan Zhou¹, Jiahui Gao², Sichun Luo¹, Hanxu Hou¹, Xiaojin Fu², Linqi Song^{1,†}

¹Department of Computer Science, City University of Hong Kong ²Huawei Noah's Ark Lab yuxuanyao3-c@my.cityu.edu.hk wu.han1, guozhijiang@huawei.com linqi.song@cityu.edu.hk

Abstract

Large language models (LLMs) have demonstrated outstanding performance across various tasks, yet they still exhibit limitations such as hallucination, unfaithful reasoning, and toxic content. One potential approach to mitigate these issues is learning from human or external feedback (e.g. tools). In this paper, we introduce an intrinsic self-correct reasoning framework for LLMs that eliminates the need for human feedback, external tools, and handcraft prompts. The proposed framework, based on a multi-step reasoning paradigm Learning from Correctness (LECO), improves reasoning performance without needing to learn from errors. This paradigm prioritizes learning from correct reasoning steps, and a unique method to measure confidence for each reasoning step based on generation logits. Experimental results across various multi-step reasoning tasks demonstrate the effectiveness of the framework in improving reasoning performance with reduced token consumption.

1 Introduction

Large language models (LLMs) (OpenAI, 2023; Touvron et al., 2023) have exhibited remarkable performance on a diverse range of natural language processing benchmarks (Hendrycks et al., 2021a; Srivastava et al., 2022) and also showcased promising results on real-world applications (Wu et al., 2023; Thirunavukarasu et al., 2023). However, it is imperative to acknowledge that LLMs still possess certain limitations. For instance, the occurrence of undesirable behaviors like hallucinations (Rawte et al., 2023), generating harmful content (Bai et al., 2022), and non-adherence to established rules and constraints (Ouyang et al., 2022; Peng et al., 2023) remains largely unexplored.

One extensively employed approach to address these problems is learning from feedback (Pan et al., 2023). It involves guiding LLMs to improve their responses through a cycle of trial, examination, and correction. During the examination phase, feedback is provided to identify the shortcomings in the trial answer and guide the necessary corrections. Huang et al. (2023a); Gou et al. (2023a) have confirmed high-quality feedback can offer valuable insights into further corrections. Although human feedback (Ouyang et al., 2022; Fernandes et al., 2023) and external tools feedback (Gou et al., 2023a;b) are generally valuable, they are either expensive to collect or heavily dependent on the abilities of the selected tools. To eliminate external intervention, another popular line of research is self-correction, where the model progressively learns from the feedback it generates internally, without relying on external sources (An et al., 2023). However, Huang et al. (2023b) recently suggests that LLMs do not possess the inherent capabilities to find the errors and rectify their responses just by designing the prompts. More frustratingly, these methods often require creating extensive and elaborate handcraft prompts to guide the model in acquiring and understanding the feedback, which is a time-consuming and labor-intensive process, finally tuning our researchers into "prompt engineers".

^{*}Equal Contribution.

[†]Corresponding Authors.

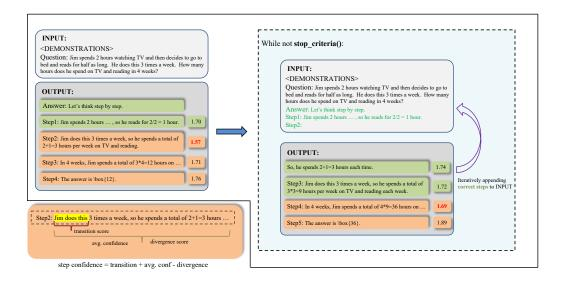


Figure 1: The framework of LECO. LECO first obtains an initial solution for the input problem. Then, we progressively collect the correct steps from the latest solution until the final answer is obtained.

In this work, we present a novel intrinsic self-correct reasoning framework that eliminates the need for human feedback, external tools, and handcraft prompts. Different from the existing self-correction methods, which are predominantly based on learning from errors (An et al., 2023; Gou et al., 2023a), we propose a new multi-step reasoning paradigm known as Learning from Correctness (LECO). As illustrated in Figure 1, we begin by assigning a confidence score to each reasoning step in the first-round reasoning path. The step with the lowest confidence score will be identified as the earliest potential error step, and the steps before this point are considered to be "correct". Then, the correct steps, considered as "correctness", are appended to the input, and repeat the reasoning process. While the insight of learning from errors comes from the learning process of human students, the motivation behind our method is derived from progressive learning (Wu et al., 2019; Fayek et al., 2020), where correct reasoning steps are gradually accumulated to ultimately approach the correct answer. Furthermore, we also introduce an efficient method to measure the confidence for each reasoning step based on the generation logits, without the need for additional tokens or external tools. Specifically, we jointly consider the average confidence of each token within a step, the confidence divergence of a step, and the probability of step transmission to calculate the overall step confidence. We surprisingly find our method can identify almost 65% incorrect steps. We conduct experiments with both closed-source models (e.g. GPT-3.5 and GPT-4) and open-source models (e.g. DeepSeek; Shao et al. 2024) on various multi-step reasoning tasks, including arithmetic reasoning, commonsense reasoning, and logical reasoning, show that our framework can significantly improve reasoning performance with less token consumption.

Our primary contributions include 1) we propose a novel multi-step reasoning paradigm learning from correctness, dubbed as LECO, which progressively accumulates the correct steps and approaches the final answer; 2) we challenge the conventional belief that high-quality feedback can only come from external sources and propose a unique intrinsic method to measure the confidence for each reasoning step, and 3) Both the off-the-shelf and open-source models can benefit from LECO on various multi-step reasoning tasks with reduced token consumption. More excitingly, LECO completely eliminates the need for prompt engineering.

2 Related Work

Learning from Feedback Improving LLMs through learning from feedback has become a prevalent strategy, notably through reinforcement learning from human feedback, which seeks to align LLMs with human values by refining their outputs based on feedback (Ouyang et al., 2022; Bai et al., 2022; Touvron et al., 2023). However, this method faces challenges such as high costs due to manual labor and a lack of real-time feedback capabilities (Pan et al., 2023; Fernandes et al., 2023). An alternative

strategy involves using self-correcting LLMs, which rely on automated feedback to iteratively adapt and understand the consequences of their actions without heavy reliance on human intervention. This feedback can be derived from outside sources such as other models (Yang et al., 2022; Lightman et al., 2023; Xiong et al., 2023), tools (Gou et al., 2023a; Charalambous et al., 2023), knowledge bases (Gao et al., 2023; Yu et al., 2023), or evaluation metrics (Jung et al., 2022; Welleck et al., 2023).

External feedback leverages external perspectives to identify errors and verify factual accuracy, offering insights that may not be recognized by the LLM alone. Conversely, feedback can also be internally generated, where the LLM evaluates and refines its output iteratively until a desired quality is achieved (Madaan et al., 2023; Shinn et al., 2023; Helbling et al., 2023; Xie et al., 2023). This self-improvement mechanism is particularly valuable in scenarios where external feedback is scarce or restricted (Yan et al., 2023; Ye et al., 2023). However, recent effort (Huang et al., 2023b) suggests that LLMs struggle to independently identify and correct errors through self-generated prompts. Unlike existing efforts, LECO focuses on learning from one's correct reasoning steps, without the need for feedback mechanisms including human intervention, external tools, or tailored prompts.

Reasoning without Prompting Recent studies have been focusing on improving the reasoning abilities of LLMs through various methodologies, primarily centered around the enhancement of prompting techniques. These works include few-shot prompting with intermediate steps augmented demonstrations (Wei et al., 2022; Fu et al., 2023; Yao et al., 2023; Wang et al., 2023) or zero-shot prompting with specific instructions (Kojima et al., 2022; Yasunaga et al., 2023). Although these methods have shown promising results, their effectiveness is often constrained by their task-specific nature and the labor-intensive process of designing prompts, leading to inconsistent outcomes across different tasks (Ye & Durrett, 2022; Zhou et al., 2023).

Another strategy to facilitate reasoning involves instruction tuning, which leverages a significant volume of chain-of-thought (CoT) data (Chung et al., 2022; Mukherjee et al., 2023; Gunasekar et al., 2023; Luo et al., 2023). Recently, Liu et al. (2024) proposed to tune LLMs by comparing the logits differences between a pair of tuned and untuned smaller models, showcasing improvements in reasoning without CoT distillation. In contrast to these methods, our LECO introduces an intrinsic self-correct reasoning mechanism that does not depend on fine-tuning or auxiliary models.

Additionally, there has been an interest in refining decoding algorithms specifically for reasoning. Notably, contrastive decoding (Li et al., 2023) has been developed to enhance a model's generation quality by adjusting the logits from smaller models, with recent research indicating its potential to boost reasoning performance (O'Brien & Lewis, 2023). Wang & Zhou (2024) discovered that CoT reasoning patterns naturally occur within the decoding trajectories of LLMs, leading to the development of CoT-decoding, which aims to identify more reliable decoding paths. Such advancements present a promising avenue to augment the efficacy of LECO. Future work could explore the integration of these decoding algorithms to extend beyond the current use of greedy decoding.

3 Methodology

We introduce LECO, a learning from correctness framework, designed to enhance multi-step reasoning capabilities. Our core insight is that providing the model with more correct reasoning steps helps it narrow down the search space for the solution. This facilitates the process of reaching the final answer. To achieve this, LECO utilizes a prompt-free method to calculate the confidence score of each reasoning step. By identifying the most reliable steps, the model can then leverage these insights to guide its reasoning process.

3.1 Step Confidence

Preliminary In generation tasks, logits represent the log probabilities of candidate tokens being chosen as the next word. Confidence, on the other hand, refers to a model's certainty in its prediction. Within reasoning tasks, step confidence specifically measures the model's belief in the correctness or factual basis of each reasoning step. Inspired by Li et al. (2023), we propose leveraging logits to estimate step confidence. We further design three logit-based scores that comprehensively evaluate confidence from both intra- and inter-step perspectives.

Algorithm 1 Confidence-based Reasoning Algorithm

Require: input x_0 , model M, demonstration $Demo_x$, stop condition stop(*)1: $y_0 = \mathcal{M}(x_0, Demo_x)$ ▷ Initial Generation (Eq.5) 2: for iteration $t \in 0, \ldots, t$ do if not $stop(y_t)$ then ▷ Stop Condition 3: 4: for step $i \in 0, \ldots, |y_0|$ do 5: $s_e = Lowest(s_i_score)$ ▷ Lowest Confidence Step (Eq.4) end for 6: $x_t \leftarrow x_{t-1} + y_{t-1}(s < e)$ 7: end if 8: $y_{t+1} = \mathcal{M}\left(x_t, Demo_x\right)$ 9: ▷ Rethink Generation 10: end for 11: return y_t

Formally, we denote the entire reasoning path as $S = (s_1, s_2, \ldots, s_n)$, consisting of *n* individual steps. Each reasoning step $s_i = (t_{i,1}, t_{i,2}, \ldots, t_{i,|s_i|})$ is a sequence of tokens. We then apply the Softmax function on the logits score to obtain the probabilities $p_{i,j}$ for each token $t_{i,j}$.

Average Token Score A straightforward approach to measure step confidence is by averaging the token probabilities within a given step. This average reflects the model's certainty in its reasoning during that step. Therefore, we define single-step confidence as:

$$avg_score_i = \frac{1}{|s_i|} \sum_{j=1}^{|s_i|} p_{i,j}$$
 (1)

Step Divergence Score While average token probability seems intuitive, it can be misleading. Within a step, most tokens tend to be common words with high confidence scores but carry little information. Conversely, tokens crucial for reasoning, e.g. mathematical calculations, often have lower confidence. This paradox leads to a high average token confidence for the entire step, which contradicts our goal.

To address this issue, we propose the step divergence score. This metric measures the distribution uniformity of token probabilities within a step. Ideally, we want the token probabilities to be both high and evenly distributed across all tokens. To achieve this, we formulate the step divergence score based on the Kullback-Leibler Divergence (KLD; Kullback & Leibler 1951) between the normalized distribution $P_i = \text{norm}(p_{i,1}, p_{i,2}, ..., p_{i,|s_i|})$ of the token probabilities and the uniform distribution U:

$$liver_score_i = \ln(\mathrm{KLD}^{\tau}(P_i, U) + 1), \tag{2}$$

where τ is the rescaling temperature for the KL divergence value, as the step divergence score is expected to vary between 0 and 1. In this work, τ is set to 0.3.

Inter-step Transition Score Following the intra-step measurements, we sought to quantify the transition between consecutive steps. Our preliminary experiments yielded two key insights: 1) steps with lower overall confidence tend to have lower confidence levels specifically in the initial heading tokens (typically the first three). 2) These initial heading tokens were also the most likely to change across different program runs. Based on these observations, we propose using the probabilities of the heading tokens in a step to represent the inter-step transition score between that step and the subsequent one. In other words, the transition score is determined by:

$$trans_score_i = \frac{1}{K} \sum_{j=1}^{K} p_{i,j}$$
(3)

where K is set to 3 here.

Overall, the confidence score s_i score of step s_i is denoted as,

$$s_i_score = avg_score_i + trans_score_i - diver_score_i$$
(4)

Model	Method	Date	Com	monsense		Arithmetic		Avg.
Model	Wiethou	Date	CSQA	StrategyQA	AQuA	SVAMP	GSM8K	Avg.
	CoT	80.80	79.69	73.25	51.57	84.00	77.86	74.53
	Complex	84.20	77.33	69.84	54.49	81.25	80.89	74.67
	ADPSC	83.60	75.92	68.99	51.97	78.89	79.00	73.06
	SC	84.48	77.47	70.37	55.51	81.6	81.03	75.08
GPT-3.5	RCI	74.97	68.34	51.94	35.50	79.95	75.25	64.33
	LECO+CoT	82.8	79.77	71.13	52.72	85.00	78.24	74.93
	LECO+COI	(+2.00)	(+0.08)	(-2.12)	(+1.15)	(+1.00)	(+0.38)	(+0.40)
	LECO+Complex	84.92	77.68	71.05	56.77	82.35	82.33	75.85
	LECO+Complex	(+0.72)	(+0.35)	(+1.21)	(+2.28)	(+1.10)	(+1.44)	(+1.18)
	СоТ	92.80	87.46	83.63	71.60	93.05	94.84	87.23
	Complex	90.40	86.40	82.75	71.94	90.90	95.42	86.30
	ADPSC	89.20	85.67	83.87	70.08	88.99	94.09	85.32
	SC	90.72	86.81	83.75	72.19	93.49	95.51	86.67
GPT-4	RCI	89.88	86.16	74.62	47.59	90.59	86.23	79.18
	LECO+CoT	93.60	87.63	83.25	71.99	93.55	95.14	87.53
	LECOTCOI	(+0.80)	(+0.17)	(-0.38)	(+0.39)	(+0.50)	(+0.30)	(+0.30)
	LECO+Complex	90.80	86.90	83.97	72.33	91.40	95.68	86.85
	LECO+Complex	(+0.40)	(+0.50)	(+1.22)	(+0.39)	(+0.50)	(+0.26)	(+0.55)

Table 1: Performance of GPT models on logical reasoning, commonsense reasoning, and arithmetic reasoning tasks.

3.2 LECO: Learning From Correctness

While leveraging step confidence scores, previous approaches (Gou et al., 2023a; Huang et al., 2023a) heavily rely on prompting LLMs to pinpoint and rectify erroneous steps. This dependence on prompts makes them rather sensitive. Our LECO framework tackles this issue by iteratively gathering correct steps and consequently refining the search space for potential reasoning steps. As depicted in Figure 1, LECO operates in a two-stage process.

Initial Stage Given an input x_0 and the corresponding demonstrations $Demo_x$, the model M generates an initial answer y_0 :

$$y_0 = \mathcal{M}\left(x_0, Demo_x\right),\tag{5}$$

where $y_0(s_0, s_1, ..., s_{|y_0|})$ consists of multiple reasoning steps.

Rethink Stage In this stage, we first calculate the confidence score for each step within the initial solution y_0 based on Eq. 4. We take the step with the lowest step confidence or the earlier one of the two steps with the lowest step confidence as the earliest error step, which depends on the complexity of the reasoning problems. Denote the selected error step as s_e , $1 \le e \le |y_0|$, we name the steps before s_e as "correctness" ($s_{< e}$). Then we iteratively append the correctness to the input and repeat the reasoning process with LLMs. At *t*-th iteration, the workflow can be formulated as,

$$x_t \leftarrow x_{t-1} + y_{t-1}(s < e), \quad y_t = \mathcal{M}\left(x_t, Demo_x\right). \tag{6}$$

LECO alternates between input updating and rethink response generation until the stopping condition is met. The process either stops at a maximum iteration number T or identifies the two consecutive same answers. The algorithm can be found in Algorithm 11.

4 Experiments

Dataset and Baselines We evaluate the performance of LECO using a variety of datasets and baselines. The datasets are categorized into three reasoning types: arithmetic reasoning, commonsense

We always use "Let's think step by step." (Kojima et al., 2022) as the first step of the reasoning path and we do not consider the step confidence of this sentence.

Model	Method				Subset				Avg.
widdei	Wiethou	Algebra	Count	Geometry	Iter	Num	Prealgebra	Precaculus	- Avg.
	Complex	58.55	30.80	29.83	17.46	31.93	61.11	15.39	35.01
	ADPSC	54.22	28.18	26.89	13.69	28.93	59.70	14.34	32.28
GPT-3.5	SC	56.20	30.87	29.98	17.65	32.25	61.80	18.13	35.27
	RCI	49.79	24.25	18.76	10.16	25.09	53.71	13.08	27.83
		58.72	34.70	31.89	18.80	33.37	62.21	18.53	36.89
	LECO+Complex	(+0.17)	(+3.90)	(+2.06)	(+1.34)	(+1.44)	(+1.10)	(+3.14)	(+1.88)
	Complex	69.06	50.32	38.62	25.33	46.39	76.98	28.23	47.85
	ADPSC	60.13	40.13	30.55	15.84	37.39	69.46	21.10	39.23
GPT-4	SC	71.04	52.23	40.48	25.89	50.37	77.84	30.51	49.77
	RCI	65.49	46.93	29.71	16.56	43.68	73.99	27.07	43.35
		71.92	53.27	41.13	27.49	49.14	78.29	32.02	50.47
	LECO+Complex	(+2.86)	(+3.05)	(+2.51)	(+2.16)	(+2.75)	(+1.31)	(+3.79)	(+2.62)

Table 2: Performance of GPT models on the MATH dataset.

Model	Methods	GSM8K	Math							
Widder	wiethous	OSMOR	Algebra	Count	Geometry	Iter	Num	Prealgebra	Precaculus	Avg.
	Complex	79.76	69.96	40.08	38.41	21,59	40.56	68.35	24.18	47.87
DeepSeek	LECO+Complex	80.14	70.51	40.30	38.62	22.15	42.69	68.52	23.99	48.37
	LECOTCOMPIEX	(+0.38)	(+0.55)	(+0.22)	(+0.21)	(+0.56)	(+2.13)	(+0.17)	(-0.19)	(+0.50)

Table 3: Performance of DeepSeekMath-7B on GSM8K and MATH, where Count represents counting and probability subset; Iter refers to intermediate algebra subset; Num means number theory subset.

reasoning, and logical reasoning. The arithmetic reasoning datasets include GSM8K (Cobbe et al., 2021), MATH (Hendrycks et al., 2021b), AQuA (Ling et al., 2017), and SVAMP (Patel et al., 2021). For commonsense reasoning, we use CSQA (Saha et al., 2018) and StrategyQA (Geva et al., 2021). The logical reasoning dataset is represented by Date Understanding (Srivastava et al., 2022).

Our evaluation utilizes both off-the-shelf models, such as GPT-3.5-Turbo and GPT-4, and open-source models like DeepSeekMath-RL-7B (Shao et al., 2024). The open-source models are chosen for their superior performance on well-known mathematical datasets. We also incorporate two suites of public demonstrations, namely exemplars from vanilla CoT (Wei et al., 2022) and exemplars from complex-CoT (Complex; Fu et al. 2023), which are prompts with higher reasoning complexity to improve language models multi-step reasoning ability.

We compare LECO with several baselines, including self-consistency (SC; Wang et al. 2023), adaptive self-consistency (ADPSC; Aggarwal et al. 2023), and RCI (Kim et al., 2023). SC polls the LLM multiple times and outputs the most frequent solution. ADPSC follows SC manner while conserving iterations via dynamically adjusting the number of samples per question using a lightweight stopping criterion. RCI is a representative work of learning from errors, which identifies errors and then self-corrects using designed prompts. In most runs, we use greedy decoding with a temperature of 0, except for the adaptive self-consistency and self-consistency settings, where a temperature of 0.7 is applied. The iteration number of self-consistency is set to 10. All experiments are run 10 times with different seeds, and the average scores are reported.

Main Results As shown in Table 1, 2 and 3, LECO consistently improves the reasoning performance across the board. Particularly noteworthy is its outstanding performance in arithmetic reasoning, especially evident in the MATH dataset. The MATH dataset is renowned for its challenging nature, like more intricate problems and the need for more reasoning steps, with common CoT approaches demonstrating limited effectiveness on this benchmark. However, LECO effectively addresses this complexity by progressively collecting correct steps, thereby reducing reasoning perplexity and achieving substantial improvements. We also find that high-quality demonstrations are preferred when using LECO as larger improvements are consistently observed with LECO+Complex.

For commonsense reasoning tasks, LECO obtains slight improvements or comparable performance against baselines. Except for the StrategyQA dataset, some performance drops are spotted. We think this is because commonsense reasoning necessitates incorporating knowledge concerning events and their relationships. However, LECO primarily focuses on augmenting intrinsic reasoning ability through correctness, hence a moderate enhancement is deemed reasonable. This finding is also

	I	D	itasets	GSM8K	Exact Correct	Partial Correct	Wrong
Models	Methods			Only AVG	38	9	53
		GSM8K	StrategyQA	Only DIV	35	16	49
	Complex	82.47	70.17	Only TRANS	42	24	34
GPT-3.5		82.09	69.96	AVG+DIV	36	14	50
011010	Random			AVG+TRANS	50	16	34
		(-0.38)	(-0.21)	DIV+TRANS	47	16	37
	Complex	95.34	82.69	LECO	53	10	37
GPT-4		95.22	83.37				
	Random	(-0.12)	(+0.68)	Table 5: Fine-	orained level a	blation study of	f the three

Table 4: Coarse-grained level ablation study on GSM8K and StrategyQA datasets with GPT-3.5.

Table 5: Fine-grained level ablation study of the three factors for calculating the step confidence. AVG denotes the average token confidence; DIV denotes the step divergence score; and TRANS denotes the inter-step transition score.

aligned with observations in Lyu et al. (2023). Conversely, remarkable improvements are obtained in the date understanding dataset since this task is more similar to mathematical reasoning. It is worth noting that the difficulty of the task correlates positively with the impact of LECO, as evidenced by the substantial improvements achieved on the AQuA and MATH datasets. The primary reason for this is that the LLM tends to remain their initial reasoning path on the easy problems, offering fewer improvement rooms for LECO. For a comprehensive evaluation, we also apply LECO on the open-source model. We chose DeepSeekMath-RL-7B, as it demonstrates competitive performance in mathematical reasoning tasks. As shown in Table 3, LECO can consistently improve the reasoning performance on GSM8K and MATH datasets, indicating its effectiveness on open-source models.

On the other hand, LECO also exhibits its superiority in reducing token consumption. As shown in Section A.2, although adaptive self-consistency has tried to reduce the iterations and token consumption by settings the early stop criterion, it still needs almost 4.46 rounds to determine the final answer while RCI needs 2.74 rounds. However, using the similar stop criterion of RCI, LECO can reach the final answer just with 2.15 rounds. This phenomenon suggests that learning from correctness is more effective than learning from errors, as it does not necessitate the model's understanding of the error cues. Additionally, during each iteration, LECO reduces API consumption by alleviating prompting the model to identify and understand the errors and shortening the output length. Therefore, as shown in Section A.1, LECO reduces the token consumption by 80%/20% compared to SC/RCI.

5 Further Analyses

Ablation Study We conduct ablation studies at two levels of granularity. At the coarse-grained level, we explore the effectiveness of the learning-from-correctness framework by replacing the selection of correct steps with random choices. Specifically, in the rethink stage, we randomly choose a reasoning step as the earliest error step and consider the preceding steps as the "correctness". From Table 4, we can see that the random selection of correct steps generally hurt the reasoning performance, suggesting the importance of identifying the true correctness.

At the fine-grained level, we deeply investigate the design of step confidence, which involves calculating the sum of the average token confidence, step divergence score, and inter-step transition score. To minimize the time and token consumption, we employ the accuracy of identifying the earliest error step as our metric. This measurement has proven to be crucial for enhancing reasoning performance in subsequent rounds, as evidenced by the results in Table 4. To this end, we randomly sampled 100 incorrect solutions on the GSM8K dataset and manually annotated the earliest error step for these solutions. Then, we divide the predicted step into three categories, including *exact_correct*, *partial_correct* and *wrong*, wherein *exact_correct* means the predicted step is exactly the labeled earliest step; *partial_correct* means the predicted step is actually an error step but located after the earliest step, and *wrong* means the predicted step is before the target location. As presented in Table 5, LECO performs best in finding the earliest error step, with accuracy over 50%. We also observe the significant performance drops when separately adopting one of these factors. More interestingly, among the three factors, we find the inter-step transition score affects the final performance most. This finding is also well-aligned with the observations in our preliminary experiments, as stated in Section 3.1, which suggests that the heading tokens of a step warrant more attention.

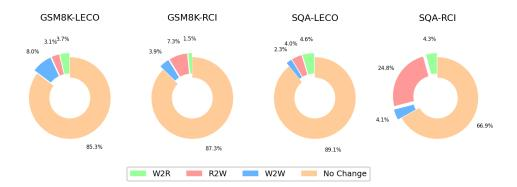


Figure 2: Evaluation of the changes after rethink stage. We compare our LECO and RCI on GSM8K and StrategyQA datasets with GPT-3.5. W2R: the wrong answer is changed to right. R2W:the right answer is altered to wrong. W2W: a wrong answer is changed to another wrong answer. No change: The answer remains unchanged.

Methods	Datas	set
wiethous	StrategyQA	GSM8K
Complex	31	10
RANDOM	25	13
ORACLE	36	22
LECO	33	21

Table 6: Oracle test on StrategyQA and GSM8K by GPT-3.5-Turbo. RANDOM denotes randomly selecting the earliest error step. ORACLE denotes human annotated earliest error step.

Models	Methods	Datasets				
WIGGEIS	Wiethous	GSM8K	StrategyQA			
GPT-3.5	Complex	81.58	70.94			
01 1-5.5	Early stop	82.03	69.31			
	Earry stop	(+0.45)	(-1.63)			
GPT-4	Complex	95.11	81.25			
01 1-4	Early stop	95.41	81.87			
	Earry stop	(+0.30)	(+0.62)			

Table 7: Early Stop of LECO on the GSM8K and StrategyQA using GPT-3.5-Turbo and GPT-4.

Rethink Analysis As LECO and RCI are both the self-refinement framework, distinguished by their learning mechanisms from correctness or errors, we then compare them regarding the changes in answers after the rethinking stage. As illustrated in Figure 2, on the GSM8K dataset, over 85% of the time, both LECO and RCI retain the original answer. Among the remaining instances, LECO can modify more incorrect answers to correct ones than RCI (3.7% vs. 1.5%). On the StrategyQA dataset, the performance gap between LECO and RCI is more significant, where RCI revises 24.8% correct answers to incorrect. This phenomenon is in line with the recent findings(Huang et al., 2023b) that LLMs are currently incapable of self-correction based on their own feedback. Superior to RCI, LECO cleverly uses the accumulated correct information and avoids meticulous self-evaluation prompts to achieve better reasoning performance.

Oracle Test We also conduct the oracle test to explore the upper bound of learning-from-correctness by directly providing the correct steps to LLMs during the rethink stage. To this end, we sampled 100 incorrect solutions generated by GPT-3.5-Turbo on the StrategyQA and GSM8K datasets, respectively. Subsequently, we manually annotate the earliest error step for these solutions. After collecting the preceding correct steps and appending them to the input, we generate an updated solution. As shown in Table 6, promising results are obtained that 36% and 22% wrong solutions can be amended with the help of correctness. It is important to note that these figures do not represent the absolute upper limit of the potential to learn from correctness since the refinement process is iterative but we can only label the first round. More interestingly, LECO achieves a comparable performance (33 vs. 36; 21 vs. 22) with ORACLE and significantly outperforms the random choices, suggesting the effectiveness of LECO in identifying the true correctness.

Early Stop of LECO As discussed above, the majority of initial solutions would not be modified after the rethink stage, which additionally escalates token consumption and ratio of "correct \Rightarrow incorrect". To alleviate these problems, we present an early stop strategy of LECO, which dynamically determines whether the initial solution requires the refinement based on the overall solution score.

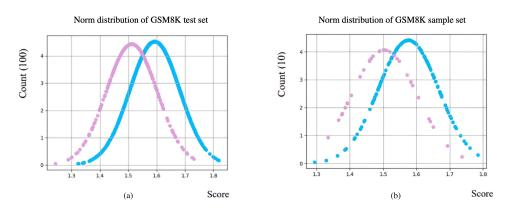


Figure 3: The distribution of correct and incorrect solutions of GSM8K by GPT-3.5-Turbo. The curve in pink represents incorrect answers, and the curve in blue represents correct answers.

Similar to the step confidence, we calculate the overall solution confidence score *sln_score* by jointly considering the average score of step confidence and the inter-step divergence, formulated as,

$$sln_score = \frac{1}{|sln|} \sum_{i=1}^{sln} s_i_score - sln_diver,$$
(7)

where s_i_score is the confidence score of *i*-th step, obtained by Equation 4. sln_diver denotes the KL divergence between the normalized step scores $S = \text{norm}(s_1_score, ..., s_{|sln|_}score)$ and an equal-length uniform discrete distribution, analogy to the Equation 2.

Firstly, we conducted test on the GSM8K dataset using GPT-3.5-Turbo and recorded the solution confidence scores following Equation 7. As shown in Figure 3(a), we observed that the distributions of scores for both correct and incorrect solutions consistently tend to follow the norm distribution, with the average point of correct answers notably surpassing that of incorrect ones. We aim to employ this discrepancy to early stop the rethink stage. Specifically, we first randomly sample a subset from the testing data to obtain the distribution of solution scores, approximately 1/6 of the data of the entire test set used. Figure 3(b) illustrates the distribution on the GSM8K sample set, which also follows the norm distribution. Then, based on the 3- σ characteristics of the norm distribution, we adopt the positive 1- σ value from the score distribution of the incorrect solutions ($\mu + \sigma$) as our threshold, which covers 84% incorrect samples while only including around 50% correct instances.

As demonstrated in Table 7, consistent improvements can be obtained with early-stop LECO over the vanilla CoT-based method. Compared to the standard LECO, there are slight performance drops since more incorrect instances are filtered and not modified. However, early-stop LECO can still maintain the performance levels intermediate to those of SC and LECO while using fewer iteration rounds and tokens, approximately further reducing 10% tokens against the standard LECO (More details in Appendix B). We note that early-stop LECO is an alternative choice for the users to achieve a better trade-off between the token consumption and performance.

6 Conclusion and Future Work

This work introduces LECO, an intrinsic self-correct reasoning framework designed to enhance LLM reasoning performance without relying on human feedback, external tools, or handcrafted prompts. LECO leverages a multi-step reasoning paradigm, prioritizing learning from successful reasoning steps. It incorporates a novel method for measuring confidence in each step based on generation logits. Our experiments across diverse multi-step reasoning tasks demonstrate LECO's effectiveness in improving reasoning accuracy while minimizing token consumption. This approach represents a distinct pathway for augmenting LLM capabilities, offering a promising avenue for advancing their aptitude in reasoning tasks. For future work, a worthy noting point is that LECO, especially its step confidence algorithm, would stand as an excellent candidate for pruning the complex reasoning structures, such as Tree-of-Thoughts (Yao et al., 2023) and Graph-of-Thoughts (Besta et al., 2023).

References

- Aman Madaan Pranjal Aggarwal, Yiming Yang, and Mausam. Let's sample step by step: Adaptiveconsistency for efficient reasoning and coding with llms. In Houda Bouamor, Juan Pino, and Kalika Bali (eds.), *Proceedings of the 2023 Conference on Empirical Methods in Natural Language Processing, EMNLP 2023, Singapore, December 6-10, 2023*, pp. 12375–12396. Association for Computational Linguistics, 2023. URL https://aclanthology.org/2023.emnlp-main. 761.
- Shengnan An, Zexiong Ma, Zeqi Lin, Nanning Zheng, Jian-Guang Lou, and Weizhu Chen. Learning from mistakes makes LLM better reasoner. *CoRR*, abs/2310.20689, 2023. doi: 10.48550/ARXIV. 2310.20689. URL https://doi.org/10.48550/arXiv.2310.20689.
- Yuntao Bai, Saurav Kadavath, Sandipan Kundu, Amanda Askell, Jackson Kernion, Andy Jones, Anna Chen, Anna Goldie, Azalia Mirhoseini, Cameron McKinnon, Carol Chen, Catherine Olsson, Christopher Olah, Danny Hernandez, Dawn Drain, Deep Ganguli, Dustin Li, Eli Tran-Johnson, Ethan Perez, Jamie Kerr, Jared Mueller, Jeffrey Ladish, Joshua Landau, Kamal Ndousse, Kamile Lukosiute, Liane Lovitt, Michael Sellitto, Nelson Elhage, Nicholas Schiefer, Noemí Mercado, Nova DasSarma, Robert Lasenby, Robin Larson, Sam Ringer, Scott Johnston, Shauna Kravec, Sheer El Showk, Stanislav Fort, Tamera Lanham, Timothy Telleen-Lawton, Tom Conerly, Tom Henighan, Tristan Hume, Samuel R. Bowman, Zac Hatfield-Dodds, Ben Mann, Dario Amodei, Nicholas Joseph, Sam McCandlish, Tom Brown, and Jared Kaplan. Constitutional AI: harmlessness from AI feedback. *CoRR*, abs/2212.08073, 2022. doi: 10.48550/ARXIV.2212.08073. URL https://doi.org/10.48550/arXiv.2212.08073.
- Maciej Besta, Nils Blach, Ales Kubicek, Robert Gerstenberger, Lukas Gianinazzi, Joanna Gajda, Tomasz Lehmann, Michal Podstawski, Hubert Niewiadomski, Piotr Nyczyk, and Torsten Hoefler. Graph of thoughts: Solving elaborate problems with large language models. *CoRR*, abs/2308.09687, 2023. doi: 10.48550/ARXIV.2308.09687. URL https://doi.org/10.48550/arXiv. 2308.09687.
- Yiannis Charalambous, Norbert Tihanyi, Ridhi Jain, Youcheng Sun, Mohamed Amine Ferrag, and Lucas C. Cordeiro. A new era in software security: Towards self-healing software via large language models and formal verification. *CoRR*, abs/2305.14752, 2023. doi: 10.48550/ARXIV. 2305.14752. URL https://doi.org/10.48550/arXiv.2305.14752.
- Hyung Won Chung, Le Hou, Shayne Longpre, Barret Zoph, Yi Tay, William Fedus, Eric Li, Xuezhi Wang, Mostafa Dehghani, Siddhartha Brahma, Albert Webson, Shixiang Shane Gu, Zhuyun Dai, Mirac Suzgun, Xinyun Chen, Aakanksha Chowdhery, Sharan Narang, Gaurav Mishra, Adams Yu, Vincent Y. Zhao, Yanping Huang, Andrew M. Dai, Hongkun Yu, Slav Petrov, Ed H. Chi, Jeff Dean, Jacob Devlin, Adam Roberts, Denny Zhou, Quoc V. Le, and Jason Wei. Scaling instruction-finetuned language models. *CoRR*, abs/2210.11416, 2022. doi: 10.48550/ARXIV.2210.11416. URL https://doi.org/10.48550/arXiv.2210.11416.
- Karl Cobbe, Vineet Kosaraju, Mohammad Bavarian, Mark Chen, Heewoo Jun, Lukasz Kaiser, Matthias Plappert, Jerry Tworek, Jacob Hilton, Reiichiro Nakano, Christopher Hesse, and John Schulman. Training verifiers to solve math word problems. *CoRR*, abs/2110.14168, 2021. URL https://arxiv.org/abs/2110.14168.
- Haytham M. Fayek, Lawrence Cavedon, and Hong Ren Wu. Progressive learning: A deep learning framework for continual learning. *Neural Networks*, 128:345–357, 2020. doi: 10.1016/J.NEUNET. 2020.05.011. URL https://doi.org/10.1016/j.neunet.2020.05.011.
- Patrick Fernandes, Aman Madaan, Emmy Liu, António Farinhas, Pedro Henrique Martins, Amanda Bertsch, José G. C. de Souza, Shuyan Zhou, Tongshuang Wu, Graham Neubig, and André F. T. Martins. Bridging the gap: A survey on integrating (human) feedback for natural language generation. *CoRR*, abs/2305.00955, 2023. doi: 10.48550/ARXIV.2305.00955. URL https: //doi.org/10.48550/arXiv.2305.00955.
- Yao Fu, Hao Peng, Ashish Sabharwal, Peter Clark, and Tushar Khot. Complexity-based prompting for multi-step reasoning. In *The Eleventh International Conference on Learning Representations, ICLR* 2023, Kigali, Rwanda, May 1-5, 2023. OpenReview.net, 2023. URL https://openreview. net/pdf?id=yflicZHC-19.

- Luyu Gao, Zhuyun Dai, Panupong Pasupat, Anthony Chen, Arun Tejasvi Chaganty, Yicheng Fan, Vincent Y. Zhao, Ni Lao, Hongrae Lee, Da-Cheng Juan, and Kelvin Guu. RARR: researching and revising what language models say, using language models. In Anna Rogers, Jordan L. Boyd-Graber, and Naoaki Okazaki (eds.), *Proceedings of the 61st Annual Meeting of the Association for Computational Linguistics (Volume 1: Long Papers), ACL 2023, Toronto, Canada, July 9-14,* 2023, pp. 16477–16508. Association for Computational Linguistics, 2023. doi: 10.18653/V1/2023. ACL-LONG.910. URL https://doi.org/10.18653/v1/2023.acl-long.910.
- Mor Geva, Daniel Khashabi, Elad Segal, Tushar Khot, Dan Roth, and Jonathan Berant. Did aristotle use a laptop? A question answering benchmark with implicit reasoning strategies. *Trans. Assoc. Comput. Linguistics*, 9:346–361, 2021. doi: 10.1162/TACL_A_00370. URL https://doi.org/10.1162/tacl_a_00370.
- Zhibin Gou, Zhihong Shao, Yeyun Gong, Yelong Shen, Yujiu Yang, Nan Duan, and Weizhu Chen. CRITIC: large language models can self-correct with tool-interactive critiquing. *CoRR*, abs/2305.11738, 2023a. doi: 10.48550/ARXIV.2305.11738. URL https://doi.org/10. 48550/arXiv.2305.11738.
- Zhibin Gou, Zhihong Shao, Yeyun Gong, Yelong Shen, Yujiu Yang, Minlie Huang, Nan Duan, and Weizhu Chen. Tora: A tool-integrated reasoning agent for mathematical problem solving. *CoRR*, abs/2309.17452, 2023b. doi: 10.48550/ARXIV.2309.17452. URL https://doi.org/10. 48550/arXiv.2309.17452.
- Suriya Gunasekar, Yi Zhang, Jyoti Aneja, Caio César Teodoro Mendes, Allie Del Giorno, Sivakanth Gopi, Mojan Javaheripi, Piero Kauffmann, Gustavo de Rosa, Olli Saarikivi, Adil Salim, Shital Shah, Harkirat Singh Behl, Xin Wang, Sébastien Bubeck, Ronen Eldan, Adam Tauman Kalai, Yin Tat Lee, and Yuanzhi Li. Textbooks are all you need. *CoRR*, abs/2306.11644, 2023. doi: 10. 48550/ARXIV.2306.11644. URL https://doi.org/10.48550/arXiv.2306.11644.
- Alec Helbling, Mansi Phute, Matthew Hull, and Duen Horng Chau. LLM self defense: By self examination, llms know they are being tricked. *CoRR*, abs/2308.07308, 2023. doi: 10.48550/ARXIV.2308.07308. URL https://doi.org/10.48550/arXiv.2308.07308.
- Dan Hendrycks, Collin Burns, Steven Basart, Andy Zou, Mantas Mazeika, Dawn Song, and Jacob Steinhardt. Measuring massive multitask language understanding. In 9th International Conference on Learning Representations, ICLR 2021, Virtual Event, Austria, May 3-7, 2021. OpenReview.net, 2021a. URL https://openreview.net/forum?id=d7KBjmI3GmQ.
- Dan Hendrycks, Collin Burns, Saurav Kadavath, Akul Arora, Steven Basart, Eric Tang, Dawn Song, and Jacob Steinhardt. Measuring mathematical problem solving with the MATH dataset. In Joaquin Vanschoren and Sai-Kit Yeung (eds.), *Proceedings* of the Neural Information Processing Systems Track on Datasets and Benchmarks I, NeurIPS Datasets and Benchmarks 2021, December 2021, virtual, 2021b. URL https://datasets-benchmarks-proceedings.neurips.cc/paper/2021/ hash/be83ab3ecd0db773eb2dc1b0a17836a1-Abstract-round2.html.
- Jiaxin Huang, Shixiang Gu, Le Hou, Yuexin Wu, Xuezhi Wang, Hongkun Yu, and Jiawei Han. Large language models can self-improve. In Houda Bouamor, Juan Pino, and Kalika Bali (eds.), *Proceedings of the 2023 Conference on Empirical Methods in Natural Language Processing, EMNLP 2023, Singapore, December 6-10, 2023*, pp. 1051–1068. Association for Computational Linguistics, 2023a. URL https://aclanthology.org/2023.emnlp-main.67.
- Jie Huang, Xinyun Chen, Swaroop Mishra, Huaixiu Steven Zheng, Adams Wei Yu, Xinying Song, and Denny Zhou. Large language models cannot self-correct reasoning yet. *CoRR*, abs/2310.01798, 2023b. doi: 10.48550/ARXIV.2310.01798. URL https://doi.org/10.48550/arXiv. 2310.01798.
- Jaehun Jung, Lianhui Qin, Sean Welleck, Faeze Brahman, Chandra Bhagavatula, Ronan Le Bras, and Yejin Choi. Maieutic prompting: Logically consistent reasoning with recursive explanations. In Yoav Goldberg, Zornitsa Kozareva, and Yue Zhang (eds.), Proceedings of the 2022 Conference on Empirical Methods in Natural Language Processing, EMNLP 2022, Abu Dhabi, United Arab Emirates, December 7-11, 2022, pp. 1266–1279. Association for Computational Linguistics,

2022. doi: 10.18653/V1/2022.EMNLP-MAIN.82. URL https://doi.org/10.18653/v1/2022.emnlp-main.82.

- Geunwoo Kim, Pierre Baldi, and Stephen McAleer. Language models can solve computer tasks. In Alice Oh, Tristan Naumann, Amir Globerson, Kate Saenko, Moritz Hardt, and Sergey Levine (eds.), Advances in Neural Information Processing Systems 36: Annual Conference on Neural Information Processing Systems 2023, NeurIPS 2023, New Orleans, LA, USA, December 10 -16, 2023, 2023. URL http://papers.nips.cc/paper_files/paper/2023/hash/ 7cc1005ec73cfbaac9fa21192b622507-Abstract-Conference.html.
- Takeshi Kojima, Shixiang Shane Gu, Machel Reid, Yutaka Matsuo, and Yusuke Iwasawa. Large language models are zero-shot reasoners. In Sanmi Koyejo, S. Mohamed, A. Agarwal, Danielle Belgrave, K. Cho, and A. Oh (eds.), Advances in Neural Information Processing Systems 35: Annual Conference on Neural Information Processing Systems 2022, NeurIPS 2022, New Orleans, LA, USA, November 28 - December 9, 2022, 2022. URL http://papers.nips.cc/paper_files/paper/2022/hash/ 8bb0d291acd4acf06ef112099c16f326-Abstract-Conference.html.
- Solomon Kullback and Richard A Leibler. On information and sufficiency. *The annals of mathematical statistics*, 22(1):79–86, 1951.
- Xiang Lisa Li, Ari Holtzman, Daniel Fried, Percy Liang, Jason Eisner, Tatsunori Hashimoto, Luke Zettlemoyer, and Mike Lewis. Contrastive decoding: Open-ended text generation as optimization. In Anna Rogers, Jordan L. Boyd-Graber, and Naoaki Okazaki (eds.), *Proceedings of the 61st Annual Meeting of the Association for Computational Linguistics (Volume 1: Long Papers), ACL 2023, Toronto, Canada, July 9-14, 2023*, pp. 12286–12312. Association for Computational Linguistics, 2023. doi: 10.18653/V1/2023.ACL-LONG.687. URL https://doi.org/10.18653/v1/2023.acl-long.687.
- Hunter Lightman, Vineet Kosaraju, Yura Burda, Harrison Edwards, Bowen Baker, Teddy Lee, Jan Leike, John Schulman, Ilya Sutskever, and Karl Cobbe. Let's verify step by step. *CoRR*, abs/2305.20050, 2023. doi: 10.48550/ARXIV.2305.20050. URL https://doi.org/10.48550/arXiv.2305.20050.
- Wang Ling, Dani Yogatama, Chris Dyer, and Phil Blunsom. Program induction by rationale generation: Learning to solve and explain algebraic word problems. In Regina Barzilay and Min-Yen Kan (eds.), Proceedings of the 55th Annual Meeting of the Association for Computational Linguistics, ACL 2017, Vancouver, Canada, July 30 August 4, Volume 1: Long Papers, pp. 158–167. Association for Computational Linguistics, 2017. doi: 10.18653/V1/P17-1015. URL https://doi.org/10.18653/v1/P17-1015.
- Alisa Liu, Xiaochuang Han, Yizhong Wang, Yulia Tsvetkov, Yejin Choi, and Noah A. Smith. Tuning language models by proxy. CoRR, abs/2401.08565, 2024. doi: 10.48550/ARXIV.2401.08565. URL https://doi.org/10.48550/arXiv.2401.08565.
- Haipeng Luo, Qingfeng Sun, Can Xu, Pu Zhao, Jianguang Lou, Chongyang Tao, Xiubo Geng, Qingwei Lin, Shifeng Chen, and Dongmei Zhang. Wizardmath: Empowering mathematical reasoning for large language models via reinforced evol-instruct. *CoRR*, abs/2308.09583, 2023. doi: 10.48550/ARXIV.2308.09583. URL https://doi.org/10.48550/arXiv.2308. 09583.
- Qing Lyu, Shreya Havaldar, Adam Stein, Li Zhang, Delip Rao, Eric Wong, Marianna Apidianaki, and Chris Callison-Burch. Faithful chain-of-thought reasoning. *CoRR*, abs/2301.13379, 2023. doi: 10. 48550/ARXIV.2301.13379. URL https://doi.org/10.48550/arXiv.2301.13379.
- Aman Madaan, Niket Tandon, Prakhar Gupta, Skyler Hallinan, Luyu Gao, Sarah Wiegreffe, Uri Alon, Nouha Dziri, Shrimai Prabhumoye, Yiming Yang, Sean Welleck, Bodhisattwa Prasad Majumder, Shashank Gupta, Amir Yazdanbakhsh, and Peter Clark. Self-refine: Iterative refinement with self-feedback. *CoRR*, abs/2303.17651, 2023. doi: 10.48550/ARXIV.2303.17651. URL https://doi.org/10.48550/arXiv.2303.17651.

- Subhabrata Mukherjee, Arindam Mitra, Ganesh Jawahar, Sahaj Agarwal, Hamid Palangi, and Ahmed Awadallah. Orca: Progressive learning from complex explanation traces of GPT-4. *CoRR*, abs/2306.02707, 2023. doi: 10.48550/ARXIV.2306.02707. URL https://doi.org/10. 48550/arXiv.2306.02707.
- Sean O'Brien and Mike Lewis. Contrastive decoding improves reasoning in large language models. *CoRR*, abs/2309.09117, 2023. doi: 10.48550/ARXIV.2309.09117. URL https://doi.org/ 10.48550/arXiv.2309.09117.
- OpenAI. GPT-4 technical report. *CoRR*, abs/2303.08774, 2023. doi: 10.48550/ARXIV.2303.08774. URL https://doi.org/10.48550/arXiv.2303.08774.
- Long Ouyang, Jeffrey Wu, Xu Jiang, Diogo Almeida, Carroll L. Wainwright, Pamela Mishkin, Chong Zhang, Sandhini Agarwal, Katarina Slama, Alex Ray, John Schulman, Jacob Hilton, Fraser Kelton, Luke Miller, Maddie Simens, Amanda Askell, Peter Welinder, Paul F. Christiano, Jan Leike, and Ryan Lowe. Training language models to follow instructions with human feedback. In Sanmi Koyejo, S. Mohamed, A. Agarwal, Danielle Belgrave, K. Cho, and A. Oh (eds.), Advances in Neural Information Processing Systems 35: Annual Conference on Neural Information Processing Systems 2022, NeurIPS 2022, New Orleans, LA, USA, November 28 - December 9, 2022, 2022. URL http://papers.nips.cc/paper_files/paper/2022/hash/ blefde53be364a73914f58805a001731-Abstract-Conference.html.
- Liangming Pan, Michael Saxon, Wenda Xu, Deepak Nathani, Xinyi Wang, and William Yang Wang. Automatically correcting large language models: Surveying the landscape of diverse self-correction strategies. *CoRR*, abs/2308.03188, 2023. doi: 10.48550/ARXIV.2308.03188. URL https://doi.org/10.48550/arXiv.2308.03188.
- Arkil Patel, Satwik Bhattamishra, and Navin Goyal. Are NLP models really able to solve simple math word problems? In Kristina Toutanova, Anna Rumshisky, Luke Zettlemoyer, Dilek Hakkani-Tür, Iz Beltagy, Steven Bethard, Ryan Cotterell, Tanmoy Chakraborty, and Yichao Zhou (eds.), *Proceedings of the 2021 Conference of the North American Chapter of the Association for Computational Linguistics: Human Language Technologies, NAACL-HLT 2021, Online, June 6-11, 2021*, pp. 2080–2094. Association for Computational Linguistics, 2021. doi: 10.18653/V1/2021.NAACL-MAIN. 168. URL https://doi.org/10.18653/v1/2021.naacl-main.168.
- Baolin Peng, Chunyuan Li, Pengcheng He, Michel Galley, and Jianfeng Gao. Instruction tuning with GPT-4. *CoRR*, abs/2304.03277, 2023. doi: 10.48550/ARXIV.2304.03277. URL https://doi.org/10.48550/arXiv.2304.03277.
- Vipula Rawte, Amit P. Sheth, and Amitava Das. A survey of hallucination in large foundation models. CoRR, abs/2309.05922, 2023. doi: 10.48550/ARXIV.2309.05922. URL https: //doi.org/10.48550/arXiv.2309.05922.
- Amrita Saha, Vardaan Pahuja, Mitesh M. Khapra, Karthik Sankaranarayanan, and Sarath Chandar. Complex sequential question answering: Towards learning to converse over linked question answer pairs with a knowledge graph. In Sheila A. McIlraith and Kilian Q. Weinberger (eds.), Proceedings of the Thirty-Second AAAI Conference on Artificial Intelligence, (AAAI-18), the 30th innovative Applications of Artificial Intelligence (IAAI-18), and the 8th AAAI Symposium on Educational Advances in Artificial Intelligence (EAAI-18), New Orleans, Louisiana, USA, February 2-7, 2018, pp. 705–713. AAAI Press, 2018. doi: 10.1609/AAAI.V32I1.11332. URL https://doi.org/10.1609/aaai.v32i1.11332.
- Zhihong Shao, Peiyi Wang, Qihao Zhu, Runxin Xu, Junxiao Song, Mingchuan Zhang, Y.K. Li, Y. Wu, and Daya Guo. Deepseekmath: Pushing the limits of mathematical reasoning in open language models, 2024. URL https://arxiv.org/abs/2402.03300.
- Noah Shinn, Federico Cassano, Ashwin Gopinath, Karthik Narasimhan, and Shunyu Yao. Reflexion: language agents with verbal reinforcement learning. In Alice Oh, Tristan Naumann, Amir Globerson, Kate Saenko, Moritz Hardt, and Sergey Levine (eds.), Advances in Neural Information Processing Systems 36: Annual Conference on Neural Information Processing Systems 2023, NeurIPS 2023, New Orleans, LA, USA, December 10 16, 2023, 2023. URL http://papers.nips.cc/paper_files/paper/2023/hash/1b44b878bb782e6954cd888628510e90-Abstract-Conference.html.

- Aarohi Srivastava, Abhinav Rastogi, Abhishek Rao, Abu Awal Md Shoeb, Abubakar Abid, Adam Fisch, Adam R. Brown, Adam Santoro, Aditya Gupta, Adrià Garriga-Alonso, Agnieszka Kluska, Aitor Lewkowycz, Akshat Agarwal, Alethea Power, Alex Ray, Alex Warstadt, Alexander W. Kocurek, Ali Safaya, Ali Tazarv, Alice Xiang, Alicia Parrish, Allen Nie, Aman Hussain, Amanda Askell, Amanda Dsouza, Ameet Rahane, Anantharaman S. Iyer, Anders Andreassen, Andrea Santilli, Andreas Stuhlmüller, Andrew M. Dai, Andrew La, Andrew K. Lampinen, Andy Zou, Angela Jiang, Angelica Chen, Anh Vuong, Animesh Gupta, Anna Gottardi, Antonio Norelli, Anu Venkatesh, Arash Gholamidavoodi, Arfa Tabassum, Arul Menezes, Arun Kirubarajan, Asher Mullokandov, Ashish Sabharwal, Austin Herrick, Avia Efrat, Aykut Erdem, Ayla Karakas, and et al. Beyond the imitation game: Quantifying and extrapolating the capabilities of language models. *CoRR*, abs/2206.04615, 2022. doi: 10.48550/ARXIV.2206.04615. URL https://doi.org/10.48550/arXiv.2206.04615.
- Arun James Thirunavukarasu, Darren Shu Jeng Ting, Kabilan Elangovan, Laura Gutierrez, Ting Fang Tan, and Daniel Shu Wei Ting. Large language models in medicine. *Nature medicine*, 29(8): 1930–1940, 2023.
- Hugo Touvron, Louis Martin, Kevin Stone, Peter Albert, Amjad Almahairi, Yasmine Babaei, Nikolay Bashlykov, Soumya Batra, Prajjwal Bhargava, Shruti Bhosale, Dan Bikel, Lukas Blecher, Cristian Canton-Ferrer, Moya Chen, Guillem Cucurull, David Esiobu, Jude Fernandes, Jeremy Fu, Wenyin Fu, Brian Fuller, Cynthia Gao, Vedanuj Goswami, Naman Goyal, Anthony Hartshorn, Saghar Hosseini, Rui Hou, Hakan Inan, Marcin Kardas, Viktor Kerkez, Madian Khabsa, Isabel Kloumann, Artem Korenev, Punit Singh Koura, Marie-Anne Lachaux, Thibaut Lavril, Jenya Lee, Diana Liskovich, Yinghai Lu, Yuning Mao, Xavier Martinet, Todor Mihaylov, Pushkar Mishra, Igor Molybog, Yixin Nie, Andrew Poulton, Jeremy Reizenstein, Rashi Rungta, Kalyan Saladi, Alan Schelten, Ruan Silva, Eric Michael Smith, Ranjan Subramanian, Xiaoqing Ellen Tan, Binh Tang, Ross Taylor, Adina Williams, Jian Xiang Kuan, Puxin Xu, Zheng Yan, Iliyan Zarov, Yuchen Zhang, Angela Fan, Melanie Kambadur, Sharan Narang, Aurélien Rodriguez, Robert Stojnic, Sergey Edunov, and Thomas Scialom. Llama 2: Open foundation and fine-tuned chat models. *CoRR*, abs/2307.09288, 2023. doi: 10.48550/ARXIV.2307.09288. URL https://doi.org/10.48550/arXiv.2307.09288.
- Xuezhi Wang and Denny Zhou. Chain-of-thought reasoning without prompting. *CoRR*, abs/2402.10200, 2024. doi: 10.48550/ARXIV.2402.10200. URL https://doi.org/10.48550/arXiv.2402.10200.
- Xuezhi Wang, Jason Wei, Dale Schuurmans, Quoc V. Le, Ed H. Chi, Sharan Narang, Aakanksha Chowdhery, and Denny Zhou. Self-consistency improves chain of thought reasoning in language models. In *The Eleventh International Conference on Learning Representations, ICLR 2023, Kigali, Rwanda, May 1-5, 2023.* OpenReview.net, 2023. URL https://openreview.net/pdf?id=1PL1NIMMrw.
- Jason Wei, Xuezhi Wang, Dale Schuurmans, Maarten Bosma, Brian Ichter, Fei Xia, Ed H. Chi, Quoc V. Le, and Denny Zhou. Chain-of-thought prompting elicits reasoning in large language models. In Sanmi Koyejo, S. Mohamed, A. Agarwal, Danielle Belgrave, K. Cho, and A. Oh (eds.), Advances in Neural Information Processing Systems 35: Annual Conference on Neural Information Processing Systems 2022, NeurIPS 2022, New Orleans, LA, USA, November 28 - December 9, 2022, 2022. URL http://papers.nips.cc/paper_files/paper/2022/hash/ 9d5609613524ecf4f15af0f7b31abca4-Abstract-Conference.html.
- Sean Welleck, Ximing Lu, Peter West, Faeze Brahman, Tianxiao Shen, Daniel Khashabi, and Yejin Choi. Generating sequences by learning to self-correct. In *The Eleventh International Conference on Learning Representations, ICLR 2023, Kigali, Rwanda, May 1-5, 2023*. OpenReview.net, 2023. URL https://openreview.net/pdf?id=hH36JeQZDaO.
- Qingyun Wu, Gagan Bansal, Jieyu Zhang, Yiran Wu, Shaokun Zhang, Erkang Zhu, Beibin Li, Li Jiang, Xiaoyun Zhang, and Chi Wang. Autogen: Enabling next-gen LLM applications via multi-agent conversation framework. *CoRR*, abs/2308.08155, 2023. doi: 10.48550/ARXIV.2308.08155. URL https://doi.org/10.48550/arXiv.2308.08155.

- Yu Wu, Yutian Lin, Xuanyi Dong, Yan Yan, Wei Bian, and Yi Yang. Progressive learning for person re-identification with one example. *IEEE Trans. Image Process.*, 28(6):2872–2881, 2019. doi: 10.1109/TIP.2019.2891895. URL https://doi.org/10.1109/TIP.2019.2891895.
- Yuxi Xie, Kenji Kawaguchi, Yiran Zhao, James Xu Zhao, Min-Yen Kan, Junxian He, and Michael Qizhe Xie. Self-evaluation guided beam search for reasoning. In Alice Oh, Tristan Naumann, Amir Globerson, Kate Saenko, Moritz Hardt, and Sergey Levine (eds.), Advances in Neural Information Processing Systems 36: Annual Conference on Neural Information Processing Systems 2023, NeurIPS 2023, New Orleans, LA, USA, December 10 -16, 2023, 2023. URL http://papers.nips.cc/paper_files/paper/2023/hash/ 81fde95c4dc79188a69ce5b24d63010b-Abstract-Conference.html.
- Jing Xiong, Zixuan Li, Chuanyang Zheng, Zhijiang Guo, Yichun Yin, Enze Xie, Zhicheng Yang, Qingxing Cao, Haiming Wang, Xiongwei Han, Jing Tang, Chengming Li, and Xiaodan Liang. Dq-lore: Dual queries with low rank approximation re-ranking for in-context learning. *CoRR*, abs/2310.02954, 2023. doi: 10.48550/ARXIV.2310.02954. URL https://doi.org/10.48550/arXiv.2310.02954.
- Hao Yan, Saurabh Srivastava, Yintao Tai, Sida I. Wang, Wen-tau Yih, and Ziyu Yao. Learning to simulate natural language feedback for interactive semantic parsing. In Anna Rogers, Jordan L. Boyd-Graber, and Naoaki Okazaki (eds.), *Proceedings of the 61st Annual Meeting of the Association for Computational Linguistics (Volume 1: Long Papers), ACL 2023, Toronto, Canada, July 9-14, 2023*, pp. 3149–3170. Association for Computational Linguistics, 2023. doi: 10.18653/V1/2023. ACL-LONG.177. URL https://doi.org/10.18653/v1/2023.acl-long.177.
- Kevin Yang, Yuandong Tian, Nanyun Peng, and Dan Klein. Re3: Generating longer stories with recursive reprompting and revision. *CoRR*, abs/2210.06774, 2022. doi: 10.48550/ARXIV.2210. 06774. URL https://doi.org/10.48550/arXiv.2210.06774.
- Shunyu Yao, Dian Yu, Jeffrey Zhao, Izhak Shafran, Thomas L. Griffiths, Yuan Cao, and Karthik Narasimhan. Tree of thoughts: Deliberate problem solving with large language models. *CoRR*, abs/2305.10601, 2023. doi: 10.48550/ARXIV.2305.10601. URL https://doi.org/10. 48550/arXiv.2305.10601.
- Michihiro Yasunaga, Xinyun Chen, Yujia Li, Panupong Pasupat, Jure Leskovec, Percy Liang, Ed H. Chi, and Denny Zhou. Large language models as analogical reasoners. *CoRR*, abs/2310.01714, 2023. doi: 10.48550/ARXIV.2310.01714. URL https://doi.org/10.48550/arXiv. 2310.01714.
- Seonghyeon Ye, Yongrae Jo, Doyoung Kim, Sungdong Kim, Hyeonbin Hwang, and Minjoon Seo. Selfee: Iterative self-revising llm empowered by self-feedback generation. Blog post, May 2023. URL https://kaistai.github.io/SelFee/.
- Xi Ye and Greg Durrett. The unreliability of explanations in few-shot prompting for textual reasoning. In Sanmi Koyejo, S. Mohamed, A. Agarwal, Danielle Belgrave, K. Cho, and A. Oh (eds.), Advances in Neural Information Processing Systems 35: Annual Conference on Neural Information Processing Systems 2022, NeurIPS 2022, New Orleans, LA, USA, November 28 - December 9, 2022, 2022. URL http://papers.nips.cc/paper_files/paper/2022/hash/ c402501846f9fe03e2cac015b3f0e6b1-Abstract-Conference.html.
- Wenhao Yu, Zhihan Zhang, Zhenwen Liang, Meng Jiang, and Ashish Sabharwal. Improving language models via plug-and-play retrieval feedback. *CoRR*, abs/2305.14002, 2023. doi: 10.48550/ARXIV. 2305.14002. URL https://doi.org/10.48550/arXiv.2305.14002.
- Yongchao Zhou, Andrei Ioan Muresanu, Ziwen Han, Keiran Paster, Silviu Pitis, Harris Chan, and Jimmy Ba. Large language models are human-level prompt engineers. In *The Eleventh International Conference on Learning Representations, ICLR 2023, Kigali, Rwanda, May 1-5, 2023*. OpenReview.net, 2023. URL https://openreview.net/pdf?id=92gvk82DE-.

Appendix

A Efficiency of Different Models

A.1 Token Consumption

Model	Method			Da	taset		
WIGHEI	Wiethou	Date	CSQA	StrategyQA	AuQA	SVAMP	GSM8K
	СоТ	174K/19K	959K/77K	476K/67K	178K/45K	945K/76K	1.3M/169K
	Complex	169K/20K	1.4M/81K	833K/103K	523K/46K	2.5M/96K	3.6M/195K
	ADPSC	727K/86K	6.1M/351K	3.6M/490K	2.7M/247K	8.8M/261K	14.3M/716K
GPT-3.5	SC	1.7M/194K	14.4M/8.3M	8.3M/1.1M	5.2M/452K	25.5M/703K	36.3M/1.6M
	RCI	501K/64K	4.5M/263K	2.4M/214K	1.4M/122K	6.6M/211K	10.2M/469K
	LECO+CoT	386K/35K	2.0M/125K	1.1M/127K	- 406K/81K	1.9M/136K	2.5M/337K
	LECO+Complex	363K/35K	3.0M/151K	1.9M/182K	1.2M/104K	5.1M/170K	8.2M/394K
	СоТ	174K/19K	959K/76K	476K/58K	178K/33K	945K/72K	1.3M/163K
	Complex	169K/20K	1.4M/77K	833K/94K	523K/40K	2.5M/92K	3.6M/177K
GPT-4	ADPSC	721K/92K	6.2M/350K	3.7M/466K	3.0M/244K	10.8M/318K	14.1M/684K
Or 1-4	SC	1.7M/209K	14.4M/791K	8.3M/1.0M	5.2M/405K	25.5M/701K	36.3M/1.4M
	RCI	393K/42K	3.5M/186K	2.3M/226K	1.7M/134K	9.1M/261K	9.8M/475K
	LECO+CoT	357K/30K	2.0M/110K	999K/99K	388K/58K	1.9M/126K	2.5M/326K
	LECO+Complex	341K/34K	3.0M/149K	1.8M/167K	1.2M/85K	5.5M/168K	7.4M/334K

Table 8: Average consumed in/out tokens with OpenAI models.

Model	Method				Dataset			
WIGUEI	Wiethou	Algebra	Count	Geometry	Iter	Num	Prealgebra	Precaculus
	Complex	2.9M/254K	1.2M/96K	1.2M/113K	2.2M/295K	1.3M/117K	2.1M/146213	1.3M/165K
GPT-3.5	RCI	8.5M/701K	3.7M/305K	4.1M/321K	7.7M/658K	4.1M/392K	6.9M/426K	4.4M/491K
GF 1-3.5	ADPSC	15.5M/1.5M	6.2M/608K	6.7M/744K	15.0M/1.9M	7.7M/721K	14.7M/1.1M	11.6M/1.5M
	SC	28.9M/2.6M	11.6M/934K	12.0M/10.8M	22.2M/2.7M	13.1M/1.2M	21.3M/1.5M	13.5M/1.9M
	LECO+Complex	7.4M/627K	3.3M/273K	3.4M/309K	6.9M/860K	4.2M/349K	5.5M/361K	4.1M/483K
	Complex	2.9M/216K	1.2M/86K	1.2M/96K	2.2M/241K	13.1M/104K	2.1M/124K	1.3M/144K
GPT-4	RCI	10.4M/613K	4.3M/267K	4.6M/283K	8.5M/626K	4.9M/323K	7.4M/325K	5.0M/446K
GF 1-4	ADPSC	16.7M/1.4M	8.4M/692K	8.3M/719K	19.3M/2.1M	10.1M/880K	12.0M/786K	11.4M/1.3M
	SC	29.0M/1.9M	11.6M/895K	12.0M/1.1M	22.2M/2.3M	13.1M/1.1M	21.4M/1.3M	13.5M/1.5M
	LECO+Complex	7.4M/515K	3.2M/227K	3.5M/270K	7.2M/720K	3.6M/273K	5.0M/274K	4.2M/432K

Table 9: Average consumed in/out tokens on MATH dataset with OpenAI models.

Models	Methods	GSM8K	Math								
Widdels	wiethous	OSMOK	Algebra	Count	Geometry	Iter	Num	Prealgebra	Precaculus		
DeepSeek	Complex LECO+Complex	_3.8M/275K _8.7M/589K	_2.8M/376K _6.2M/878K	_1.1M/144K _2.7M/353K -	1.1M/159K 2.8M/410K	2.1M/425K 5.4M/1.1M	1.2M/189K 3.1M/458K	2.0M/195K 4.6M/457k	1.3M/272K 3.4M/708K		

Table 10: Average consumed in/out tokens on MATH and GSM8K datasets with DeepSeek model.

A.2 Average Iterations Numbers by Different Methods and Models

Table 11 and 12 presents the average iteration numbers on the arithmetic reasoning, commonsense reasoning, logical reasoning and complex mathematical reasoning using OpenAI models. Table 13 illustrate the average iteration numbers on the GSM8K and MATH datasets using the DeepSeek model.

B Details of Early Stop LECO

B.1 Algorithm of Early stop LECO

As presented in Algorithm 20, firstly, we sample the entire dataset according to a certain proportion, obtaining distributions of correct and incorrect solutions. Leveraging the normal distribution traits of

Model	Method	Dataset							
Widdei	Wieulou	Date	CSQA	StrategyQA	AuQA	SVAMP	GSM8K	- Avg.	
	ADPSC	4.31	4.21	4.43	5.13	4.27	4.42	4.46	
GPT-3.5	RCI	2.39	2.90	2.57	3.67	2.56	2.35	2.74	
GP1-3.5	LECO+CoT	2.16	2.08	2.18	2.16	2.14	2.20	2.15	
	LECO+Complex	2.11	2.08	2.17	2.43	2.24	2.29	2.22	
	ADPSC	4.28	4.32	4.56	5.44	4.39	4.21	4.53	
GPT-4	RCI	2.08	2.31	2.47	2.9	3.21	2.25	2.54	
UF 1-4	LECO+CoT	2.00	- 2.02 -	2.05	2.08	2.05	2.05	2.04	
	LECO+Complex	2.01	2.05	2.08	2.24	2.13	2.08	2.10	

Table 11: Average iterations on diverse datasets with OpenAI models.

Model	Method	Dataset							
Widdei	Wiethou	Algebra	Count	Geometry	Iter	Num	Prealgebra	Precaculus	- Avg.
	ADPSC	5.36	5.92	6.21	5.84	6.76	5.59	6.36	6.01
GPT-3.5	RCI	2.59	2.83	3.00	2.75	2.97	2.58	2.78	2.79
01 1-5.5	LECO+Complex	2.52	2.83	2.81	2.91	2.78	2.42	2.94	2.74
	ADPSC	6.44	7.22	5.91	7.70	8.63	5.03	8.38	7.04
GPT-4	RCI	3.31	3.41	3.51	3.41	3.43	3.27	3.29	3.38
UF 1-4	LECO+Complex	2.47	2.75	2.9	2.79	2.63	2.31	2.81	2.66

Table 12: Average iterations on MATH dataset with OpenAI models.

Models	Methods	GSM8K	MATH							
Wodels	wiethous	OSMOK	Algebra	Count	Geometry	Iter	Num	Prealgebra	Precaculus	Avg.
DeepSeek	LECO+Complex	2.25	2.22	2.44	2.46	2.52	2.45	2.25	2.59	2.40

Table 13: Average iterations	on MATH and GSM8K	datasets with DeepSeek model.

Models	Methods -	Dataset	
Widdels		GSM8K	StrategyQA
gpt-3.5-turbo-0613	Early Stop	8.0M/367.6K	1.7M/132.7K
	LeCo	8.2M/393.8K	1.9M/181.9K
ant A	Early Stop	7.0M/315.7K	1.7M/162.3K
gpt-4	LeCo	7.4M/334.2K	1.8M/167.3K

Table 14: Average Token Consumption on GSM8K and StrategyQA of Early-stop LECO

incorrect responses, we utilize the positive $1-\sigma$ value as the threshold. For the remaining data, if its solution score surpasses the threshold, we accept this answer outright; otherwise, we resort to the standard LECO method for reconsideration.

B.2 Token Consumption and Iteration Number of Early Stop LECO

Table 14 and 15 presents the average token consumptions and average iteration numbers on the GSM8K and StrategyQA datasets using OpenAI models via early-stop LECO.

C Case Study of LECO

Table 16, 17 and 18 lists the specific cases of reasoning results via different methods on GSM8K, StrategyQA and MATH datasets.

Algorithm 2 Early Stop of LECO

Require: input questions x, model M, demonstration $Demo_x$, standard LECO(*), sample amount *R*, solution score *sln_score*(*), normailize function *norm*(*) 1: sample_correct_set $C = \emptyset$, sample_incorrect_set $E = \emptyset$ ▷ Initialize sample score set 2: for $x_s \in 0, ..., R$ do ▷ Sample Stage \triangleright The subscript *s* represents the sampling stage 3: $y_{t_s} = \text{LeCo}(x_s, M, Demo_x)$ 4: if y_{t_s} is correct then $C \leftarrow C \cup sln_score(y_{t_s})$ 5: 6: else $E \leftarrow E \cup sln_score(y_{t_s})$ 7: end if 8: 9: end for 10: $\mu_{incorrect}, \sigma_{incorrect} = norm(E)$ 11: threshold $t = \mu_{incorrect} + \sigma_{incorrect}$ 12: **for** $x_{ns} \in R + 1, ...$ **do** ▷ Early Stop Stage 13: $y_{0_{ns}} = \mathcal{M}\left(x_{ns}, Demo_x\right)$ \triangleright The subscript *ns* represents the remaining part. 14: if $sln_score(y_{0_{ns}}) > t$ then $y_{t_{ns}} = y_{0_{ns}}$ else 15: 16: $y_{t_{ns}} = \text{LeCo}(x_{0_{ns}}, M, Demo_x, y_{0_{ns}})$ 17: end if 18: 19: end for 20: return y_t

Models	Methods -	Dataset	
WIOUCIS		GSM8K	StrategyQA
gpt-3.5-turbo-0613	Early Stop	2.16	2.11
gpi-5.5-tu100-0015	LeCo	2.39	2.17
ant 1	Early Stop	2.03	2.06
gpt-4	LeCo	2.08	2.08

Table 15: Average Iterations on GSM8K and StrategyQA of Early-stop LECO

	A shoe store was having a weekend sale on a brand of popular tennis shoes.
	On Friday the store sold 14 pairs of tennis shoes.
	The next day they sold double that number of shoes.
Question	On the last day of the sale they sold one-half the amount that they did the day before,
	but six people returned their pairs because they didn't fit.
	How many tennis shoes were sold by the end of the sale?
Gold Answer	50.0
Gold / liiswei	Let's think step by step
	Step1: On Friday, the store sold 14 pairs of tennis shoes.
	Step1: On Finally, the store store is a replane of emine since. Step2: The next day, they sold double that number, which is $14 \times 2 = 28$ pairs of tennis shoes.
CoT	Step3: On the last day, they sold one-half the amount of the day before, which is $28/2 = 14$ pairs of tennis shoes.
	Step3: On the last day, they sold the that the another of the day before, when is $2072 = 14$ pairs of emins shoes. Step4: But 6 pairs were returned, so the total number of tennis shoes sold is $14 + 14 - 6 = 22$ pairs.
	Step: Dato pairs were retained, so the total number of terms shoes sold is 14 + 14 + 0 = 22 pairs. Step5: The answer is \boxed{22}.
	Let's think step by step
	Step1: On Friday, the store sold 14 pairs of tennis shoes.
	Step1: On Friday, the sole sole 14 pairs of tennis shoes. Step2: The next day, they sold double that number, so they sold $14 \times 2 = 28$ pairs of tennis shoes.
Complex	Step3: On the last day, they sold one-half the amount they did the day before, so they sold $28 / 2 = 14$ pairs of tennis shoes.
complex	Step3: On the last day, they sold one-han the anioun arey on the day before, so they sold $20 + 2 = 14$ pairs of terms shoes. Step4: However, six people returned their pairs, so the total number of pairs sold is $14 + 14 - 6 = 22$ pairs of terms shoes.
	Step5: Since each pair of tennis shoes represents one unit, the store sold 22 tennis shoes by the end of the sale.
	Step5: Since each pair of terms shoes represents one unit, the store sold 22 terms shoes by the end of the safe. Step6: The answer is \boxed{22}.
	The previous answer is incorrect because it only calculates the number of pairs of tennis shoes sold, not the total number of tennis shoes.
	To find the total number of tennis shoes, we need to multiply the number of pairs by 2.
	Let's correct the answer: Step1: On Friday, the store sold 14 pairs of tennis shoes.
RCI	Step1: On Friday, the sole sole 14 pairs of tennis shoes. Step2: The next day, they sold double that number, so they sold $14 \times 2 = 28$ pairs of tennis shoes.
KCI	
	Step3: On the last day, they sold one-half the amount they did the day before, so they sold $28/2 = 14$ pairs of tennis shoes.
	Step4: However, six people returned their pairs, so the total number of pairs sold is $14 + 14 - 6 = 22$ pairs of tennis shoes. Step5: Since each pair of tennis shoes represents two units (one for the left foot and one for the right foot),
	the store sold 22 x 2 = 44 tennis shoes by the end of the sale. The approximation λ have $d(44)$
	The answer is \boxed{44}. Let's think step by step
	Step1: On Friday, the store sold 14 pairs of tennis shoes.
	Step1: On the next day, they sold double that number, so they sold $14 * 2 = 28$ pairs of tennis shoes.
ADPSC	Step3: On the last day, they sold bubbe that humber, so they sold $14^{-2} = 28$ pairs of terms sides. Step3: On the last day, they sold half the amount they did the day before, so they sold $28 / 2 = 14$ pairs of tennis shoes.
ADISC	
	Step4: However, six people returned their pairs, so the total number of pairs sold is $14 + 14 - 6 = 22$ pairs of tennis shoes. Step5: Since each pair consists of two shoes, the total number of tennis shoes sold is $22 \times 2 = 44$ tennis shoes.
	Step5: Since each pair consists of two snoes, the total number of tennis snoes sold is $22 + 2 = 44$ tennis snoes. Step6: The answer is 44.
	Let's think step by step
	Step1: On Friday, the store sold 14 pairs of tennis shoes. Step2: The part day, they cold double that number so they cold $14 \times 2 = 28$ pairs of tennis choose
8C	Step2: The next day, they sold double that number, so they sold $14 \times 2 = 28$ pairs of tennis shoes.
sc	Step3: On the last day, they sold one-half the amount as the day before, so they sold $28/2 = 14$ pairs of tennis shoes.
	Step4: However, 6 people returned their pairs, so the total number of pairs sold is $14 + 14 - 6 = 22$ pairs of tennis shoes. Step5: Since each pair of tennis shoes consists of 2 shoes, the total number of tennis shoes sold is $22 \times 2 = 44$ tennis shoes.
	Step6: The answer is 44.
	Let's think step by step
	Step1: On Friday, the store sold 14 pairs of tennis shoes.
COT+LeCo	Step2: On Saturday, they sold double that number, so $14 \times 2 = 28$ pairs of tennis shoes.
	Step3: On the last day, they sold one-half the amount of the day before, so $28/2 = 14$ pairs of tennis shoes.
	Step4: But 6 pairs were returned, so $14 - 6 = 8$ pairs of tennis shoes were sold on the last day.
	Step5: In total, they sold $14 + 28 + 8 = 50$ pairs of tennis shoes.
	Step6: The answer is \boxed{50}.
Complex+LeCo	Let's think step by step
	Step1: On Friday, the store sold 14 pairs of tennis shoes.
	Step2: The next day, they sold double that number, so they sold $14 \times 2 = 28$ pairs of tennis shoes.
	Step3: On the last day, they sold one-half the amount they did the day before, so they sold $28 / 2 = 14$ pairs of tennis shoes.
	Step4: However, six people returned their pairs, so the total number of tennis shoes sold is $14 + 28 + 14 - 6 = 50$ pairs of tennis shoes
	Step5: The answer is \boxed{50} pairs of tennis shoes.

Table 16: Case Study of LECO on GSM8K by GPT-3.5-Turbo

Question	Could JPMorgan Chase give every American \$10?
Gold Answer	Yes
	Let's think step by step.
	Step 1: JPMorgan Chase is a bank.
	Step 2: Banks have a lot of money.
СоТ	Step 3: There are approximately 330 million Americans.
	Step 4: 10multipliedby330millionis3.3 billion.
	Step 5: JPMorgan Chase is a very large bank, but it may not have enough money to give \$10 to every American.
	Step 6: Thus, JPMorgan Chase may not be able to give every American \$10. Step 7: So the answer is \boxed{no}.
	Let's think step by step. Step 1: JPMorgan Chase is a multinational investment bank and financial services company.
	Step 2: JPMorgan Chase has a market capitalization of over \$400 billion.
Complex	Step 3: The population of the United States is over 330 million.
	Step 4: To give every American \$10, JPMorgan Chase would need to distribute over \$3.3 billion.
1	Step 5: JPMorgan Chase's market capitalization is significantly smaller than the amount needed to give every American \$10
	Step 6: Thus, JPMorgan Chase could not give every American \$10.
	Step 7: So the answer is \boxed {no}
	I apologize for the mistake in my previous answer.
	Upon reviewing the information, it is clear that JPMorgan Chase would not be able to give every American \$10.
RCI	The amount required to give \$10 to each of the approximately 331 million Americans would be \$3.31 billion,
Kei	which is a significant amount even for a large financial institution like JPMorgan Chase.
	Therefore, the correct answer is \boxed{no}.
	Let's think step by step.
	Step 1: JPMorgan Chase is a multinational investment bank and financial services company.
	Step 2: The current population of the United States is approximately 331 million people.
ADPSC	Step 3: If JPMorgan Chase were to give every American \$10, they would need to distribute a total of \$3.31 billion.
	Step 4: JPMorgan Chase's total assets as of 2020 were \$3.42 trillion.
	Step 5: \$3.31 billion is a very small fraction of JPMorgan Chase's total assets.
	Step 6: Thus, JPMorgan Chase could give every American \$10.
	Step 7: So the answer is \boxed{yes}.
	Let's think step by step.
	Step 1: JPMorgan Chase is a multinational investment bank and financial services company.
	Step 2: The current population of the United States is approximately 331 million people.
SC	Step 3: If JPMorgan Chase were to give every American \$10, they would need to distribute a total of \$3.31 billion.
	Step 4: JPMorgan Chase's total assets as of 2020 were \$3.42 trillion.
	Step 5: \$3.31 billion is a very small fraction of JPMorgan Chase's total assets.
	Step 6: Thus, JPMorgan Chase could give every American \$10.
	Step 7: So the answer is \boxed{yes}
	Let's think step by step
	Step 1: JPMorgan Chase is a bank.
COT+LeCo	Step 2: Banks have a lot of money.
	Step3: Thus, JPMorgan Chase could potentially give every American \$10.
	Step4: So the answer is \boxed { yes }
Complex+LeCo	Let's think step by step
	Step 1: JPMorgan Chase is a multinational investment bank and financial services company.
	Step2: JPMorgan Chase is one of the largest banks in the United States.
	Step3: The population of the United States is over 300 million people.
	Step4: To give every American \$10, JPMorgan Chase would need to distribute over \$3 billion.
	Step5: JPMorgan Chase's total assets are over \$3 trillion.
	Step6: Thus, JPMorgan Chase could give every American \$10.
	Step7: So the answer is \boxed{yes}

Table 17: Case Study of LECO on StrategyQA by GPT-3.5-Turbo

	Five balls are numbered with the integers 1 through 5 and placed in a jar.
Question	Three are drawn without replacement.
	What is the probability that the sum of the three integers on the balls is odd?
	Express your answer as a common fraction.
Gold Answer	25
Complex	Let's think step by step
	Step1: There are two cases to consider: either all three integers are odd, or exactly two of the integers are odd.
	Step2: Case 1: If all three integers are odd, there are $\binom{3}{3} = 1$ ways to choose the odd integers.
	Step3: There are $\binom{2}{3} = 10$ total ways to choose three integers from the five.
	Step4: Case 2: If exactly two of the integers are odd, there are $\binom{3}{2} = 3$ ways to choose the odd integers and $\binom{2}{1} = 2$ ways to choose the even integer.
	Step5: There are $\binom{2}{3} = 10$ total ways to choose three integers from the five.
	Step6: So, the probability that the sum of the three integers is odd is $\frac{1+3\cdot 2}{10} = \frac{1+6}{10} = boxed\{\frac{7}{10}\}.$
	Step7: The answer is $\begin{subarray}{c} begin{subarray}{c} begin{su$
	A: Let's think step by step
	Step1: There are a total of $\binom{5}{3} = 10$ ways to choose 3 balls out of 5.
	Step2: We need to count the number of ways to choose 3 balls such that the sum of their integers is odd.
	Step3: The sum of three integers will be odd if and only if there are an odd number of odd integers among the three chosen balls.
RCI	Step4: There are $\binom{3}{1} = 3$ ways to choose 1 odd integer and 2 even integers.
nor	Step5: There are $\binom{2}{3} = 0$ ways to choose 3 odd integers.
	Step6: There are $\binom{3}{2} = 3$ ways to choose 2 odd integers and 1 even integer.
	Step7: So, the total number of ways to choose 3 balls such that the sum of their integers is odd is $3 + 0 + 3 = 6$.
	Step8: Therefore, the probability is $\frac{6}{10} = boxed\{\frac{3}{5}\}$.
	Step9: The answer is $\begin{subarray}{c} \begin{subarray}{c} \be$
	Let's think step by step
	Step1: There are two cases to consider: either all three integers are odd, or two are odd and one is even.
	Step2: Case 1: If all three integers are odd, there are $\binom{3}{3} = 1$ ways to choose the odd integers.
	Step3: There are 5 odd integers to choose from, so the probability in this case is $\frac{1}{\binom{5}{2}} = \frac{1}{10}$.
ADPSC	Step4: Case 2: If two integers are odd and one is even, there are $\binom{3}{2} \cdot \binom{2}{1} = 3 \cdot 2 = 6$ ways to choose the integers.
	Step5: There are 3 odd integers and 2 even integers to choose from, so the probability in this case is $\frac{6}{(2)} = \frac{6}{10} = \frac{3}{5}$.
	Step6: The total probability is $\frac{1}{10} + \frac{3}{5} = \frac{1}{10} + \frac{6}{10} = \frac{7}{10}$.
	Step7: The answer is $\left b \right = 5 = 10^{-1} + 10^{-10} = 10^{-10}$.
	Let's think step by step
	Step1: There are two cases to consider: either all three integers are odd, or two are odd and one is even.
	Step2: Case 1: If all three integers are odd, there are $\binom{3}{3} = 1$ ways to choose the odd integers.
	Step3: There are 5 odd integers to choose from, so the probability in this case is $\frac{1}{2} = \frac{1}{10}$.
SC	
	Step4: Case 2: If two integers are odd and one is even, there are $\binom{3}{2} \cdot \binom{2}{1} = 3 \cdot 2 = 6$ ways to choose the integers.
	Step5: There are 3 odd integers and 2 even integers to choose from, so the probability in this case is $\frac{6}{\binom{3}{2}} = \frac{6}{10} = \frac{3}{5}$.
	Step6: The total probability is $\frac{1}{10} + \frac{3}{5} = \frac{1}{10} + \frac{6}{10} = \frac{7}{10}$.
	Step7: The answer is $boxed\left\{\frac{7}{10}\right\}$
Complex+LeCo	Let's think step by step
	Step1: There are two cases to consider: the sum is odd if either all three numbers are odd or two numbers are odd and one number is even.
	Step2: Case 1: All three numbers are odd. There are 3 odd numbers $(1, 3, 5)$ and 2 even numbers $(2, 4)$ to choose from.
	Step3: The probability of choosing 3 odd numbers is $\frac{3}{5} \cdot \frac{2}{4} \cdot \frac{1}{3} = \frac{1}{10}$.
	Step4: Case 2: Two numbers are odd and one number is even. There are 3 odd numbers and 2 even numbers to choose from.
	Step5: The probability of choosing 2 odd numbers and 1 even number is $\frac{3}{5} \cdot \frac{2}{4} \cdot \frac{2}{3} + \frac{3}{5} \cdot \frac{2}{4} \cdot \frac{2}{3} + \frac{3}{5} \cdot \frac{2}{4} \cdot \frac{2}{3} = \frac{3}{10}$.
	Step6: The total probability is $\frac{1}{10} + \frac{3}{10} = boxed\{\frac{2}{5}\}.$
	Step7: The answer is $\boxed{2 }$.

Table 18: Case Study of LECO on the MATH dataset using GPT-3.5-Turbo.