SemRoDe: Macro Adversarial Training to Learn Representations That are Robust to Word-Level Attacks

Brian Formento^{1,2}, Wenjie Feng¹, Chuan Sheng Foo^{2,3}, Luu Anh Tuan⁴, See-Kiong Ng¹

Institute of Data Science, National University of Singapore¹

Institute for Infocomm Research, A*STAR²

Centre for Frontier AI Research, A*STAR³, Nanyang Technological University⁴

brian.formento@u.nus.edu, wenjie.feng@nus.edu.sg, foo_chuan_sheng@i2r.astar.edu.sg

Abstract

Language models (LMs) are indispensable tools for natural language processing tasks, but their vulnerability to adversarial attacks remains a concern. While current research has explored adversarial training techniques, their improvements to defend against word-level attacks have been limited. In this work, we propose a novel approach called Semantic Robust Defence (SemRoDe), a Macro Adversarial Training strategy to enhance the robustness of LMs. Drawing inspiration from recent studies in the image domain, we investigate and later confirm that in a discrete data setting such as language, adversarial samples generated via word substitutions do indeed belong to an adversarial domain exhibiting a high Wasserstein distance from the base domain. Our method learns a robust representation that bridges these two domains. We hypothesize that if samples were not projected into an adversarial domain, but instead to a domain with minimal shift, it would improve attack robustness. We align the domains by incorporating a new distancebased objective. With this, our model is able to learn more generalized representations by aligning the model's high-level output features and therefore better handling unseen adversarial samples. This method can be generalized across word embeddings, even when they share minimal overlap at both vocabulary and word-substitution levels. To evaluate the effectiveness of our approach, we conduct experiments on BERT and RoBERTa models on three datasets. The results demonstrate promising state-of-the-art robustness.

1 Introduction

Basic deep learning models are not inherently robust. This issue has been illustrated in numerous studies pointing to structural problems such as dataset shift (Moreno-Torres et al., 2012) and the prevalence of adversarial attacks (Chakraborty et al., 2018). Particularly in the context of natural

language research, adversarial attacks are generated by introducing small perturbations either at the character, word, or sentence level of a textual input while maintaining the meaning, semantics, and grammar of the sentence. The development of robust systems is therefore of paramount importance for a multitude of reasons. Notably, content filters in need of detecting offensive language may be misled into classifying negative content as positive. Furthermore, in the realm of language model learning, adversarial attacks can successfully circumvent content moderation pipelines, prompting harmful content generation which can severely impact individuals and society.

With the accelerating popularity of LLMs and applications, there has been an urgency for robustness research.

There is a small, underexplored body of work that has proposed the merger of an adversarial distribution with the original distribution to improve a model's adversarial robustness. Preliminary and promising results have emerged when implementing a theoretical solution based on base-adversarial alignment in the form of domain adaptation in the image domain (Song et al., 2018; Bouniot et al., 2021).

Inspired by these findings, we initially expand on their hypothesis, demonstrating how a domain adaptation solution may have limitations. However, we maintain the central idea that aligning the base and adversarial features can lead to robust results and explore the validity of this theory in the discrete language domain.

We further refine this approach by formulating a solution that aligns more closely with previous work in adversarial robustness, making it more relevant to the language domain. Through this process, we demonstrate state-of-the-art performance across a variety of models and datasets, thereby advancing the cause of improving adversarial robustness in the discrete language domain. The following points summarize the major contributions of our research:

- We demonstrate that adversarial samples introducing word substitutions (Yoo and Qi, 2021; Jin et al., 2019) lead to unwanted distributions in feature space (Figure 2), resulting in a high Wasserstein distance between base and adversarial features (Figure 3). We propose a solution through a regularizer that reduces the distance between a base and adversarial domain, aiding the formulating of a representation robust to potential attacker projections.
- We explore the function of distance-based regularizers in aligning the base and adversarial language domains. The effectiveness of feature alignment in enhancing robustness is evidenced in our distribution-oriented modelling approach, which shows strong generalization against various attack algorithms.
- Lastly, our work shows competitive performance across multiple datasets and models, offering preliminary findings on the usage of diverse distance regularizers to accomplish distribution alignment. This includes regularizers such as Maximum Mean Discrepancy (MMD), CORrelation ALignment (CORAL), and Optimal Transport. Our code is publicly available¹.

2 Related Work

Attacks on NLP systems On the front of adversarial attacks, recent work has developed methods to attack NLP systems. These methods firstly generate substitution candidates by removing, swapping, or adding letters/punctuation (Ebrahimi et al., 2018; Eger and Benz, 2020; Eger et al., 2019; Formento et al., 2021) or finding word candidates around the ℓ_2 (Sato et al., 2018; Barham and Feizi, 2019) or convex hull (Dong et al., 2021) of the word embedding space. These word candidates can be general word substitutions (Li et al., 2019), synonyms (Jin et al., 2019; Li et al., 2020; Ren et al., 2019), sememes (Zang et al., 2020), or grammatical inflections (Tan et al., 2020). The substitution candidate after that is expected to preserve a certain level of semantic structure, which is often enforced with the Levenshtein distance (Gao et al.,

2018) or through the use of a semantic encoder, (Cer et al., 2018; Reimers and Gurevych, 2019). These candidates can then be applied to the base sentence in a black-box, gray-box, or white-box setting. The black-box setting uses no information from the victim's system. In the gray-box settings, some information from the model is used, such as the output logit or label. In the white-box setting, all model information is available, including weights. In the case of the gray-box setting, such character or word changes can result in a successful perturbation when performing convex optimization over the input by replacing the original letter or word with the potential change and analyzing the logit or label. This optimization problem is often solved using greedy search (Jin et al., 2019), with genetic algorithms (Alzantot et al., 2018), or particle swarm optimization (Zang et al., 2020). On the contrary, white-box attacks leverage gradient and parameters information from the model to inject a δ in the embedding space, rather than the input space.

Defence methods Research into the generation of adversarial samples can subsequently contribute to enhancing model robustness through adversarial training, early efforts in adversarial training in NLP included the adversarial examples back into training by including the adversarial samples in the batch (Jin et al., 2019). More recently, these strategies have been refined (Yoo and Qi, 2021). Alternatively, it is possible to extend the original objective by adding an adversarial regularizer, similar to how adversarial training is performed in the image domain (Goodfellow et al., 2014; Miyato et al., 2016; Madry et al., 2017; Wu et al., 2023). Building upon this line of work, embedding perturbation methods such as FreeLB (Zhu et al., 2020), ASCC (Dong et al., 2021), InfoBERT (Wang et al., 2021), DSRM (Gao et al., 2023) and FreeLB++ (Li et al., 2021), leverage the model's gradient to apply a perturbation within the continuous embedding space via projected gradient descent. This perturbation is constrained by a specified norm, such as the L2 norm (Sato et al., 2018; Barham and Feizi, 2019), or maintained within the confines of a convex hull (Dong et al., 2021). Additionally, some approaches only induce perturbation when the loss falls below a predefined threshold (Liu et al., 2022). These adversarial training schemas result in a min-max game between the base and adversarial objectives, forcing the model to learn

¹https://github.com/Aniloid2/SemRoDe-MacroAdversarialTraining

both datasets.

More recently, defense techniques originating from the off-manifold conjecture in images have been adapted for the NLP context (Nguyen and Tuan, 2022). Additionally, a detector (Mosca et al., 2022) and an encoder (Wang et al., 2019) for adversarial samples have been proposed. On the other hand, it is also feasible to train an anomaly detector to identify word substitutions (Bao et al., 2021) or adversarial sentences (Shen et al., 2023). The primary drawback of these methods is the need to incorporate extra components into the pipeline, either before or after inference, resulting in additional computational load. A different line of work demonstrated that enhancing the robustness of attention-based models to adversarial attacks can be achieved by aligning the distributions of the keys and queries (Zhang et al., 2021). Adversarial training can be effectively utilized to defend against word-level attacks without introducing extra computational overhead. There are also several works exploring certified robustness for NLP systems but these methods remain hard to scale to large models (Jia et al., 2019; Ye et al., 2020; Zhao et al., 2022; Wang et al., 2023c). A comprehensive benchmarking of adversarial defense methods (Li et al., 2021) concluded that FreeLB++ performs the best; it employs embedding perturbations to acquire robust invariant representations. FreeLB++ is the stateof-the-art technique, together with DSRM to improve general robustness, while we identify A2T as being the state-of-the-art technique to improve robustness through adversarial data augmentation. FreeLB++, is confined to exploring the embedding space, while A2T is able to explore the full semantic space.

3 Background

3.1 Overview

We consider the setting of a sequence classifier, composed of a base model f_{θ}^{base} whose output is pooled f_{θ}^{pool} and then fed into a classifier head f_{θ}^{cls} resulting in $f_{\theta}: t(\mathcal{X}) \mapsto \mathcal{Y}$, that takes an input embedding $\mathbf{X} \leftarrow t(x)$. Where the input sequence of words $x = (\tau_1, \ldots, \tau_n) \in \mathcal{X}$ with the ground truth label y and outputs a prediction $\hat{y} = f_{\theta}(t(x))$ are first parsed through tokenizer t. An adversarial attack with algorithm g on input x and classifier f_{θ} would perturb τ , for example, using character manipulations or word substitutions, to produce a new adversarial sample \hat{x} that is misclassified by

 f_{θ} such that $f_{\theta}(t(\hat{x})) \neq y$, the sample, can then be validated for linguistic characteristics with d.

3.2 Adversarial training

The objective of adversarial training in NLP is to minimize the high-risk regions in the continuous space around an input sample's word embeddings, while constraining the search area with a bound (Zhu et al., 2020). Adversarial training is formally defined as follows:

$$\min_{\theta} \mathbb{E}_{\{x,y\} \sim D} \max_{||\delta|| \le \epsilon} \mathcal{L}(f_{\theta}(\mathbf{X} + \delta), y)$$
 (1)

Here, D represents the data distribution, \mathbf{X} represents a tensor of word embeddings, where \mathbf{X} is the embedding representation of all input tokens, and δ represents a perturbation. The aim of adversarial training is to minimize the regions of high risk around embedding \mathbf{X} with a bound delta (Zhu et al., 2020). The constraint is usually the ℓ_2 norm around the embedding. However, previous research has explored other bounds, such as the convex hull (Dong et al., 2021).

3.3 Base domain

In adversarial training the original, unperturbed samples $\mathcal{X} \mapsto \mathcal{Y}$ originate from a base domain. We expand this notion to distinguish between the base/adversarial domain in the input/linguistic space and the feature space. Firstly $\mathcal{X}_B \triangleq \{\mathbf{x} \mid \mathbf{x} \text{ is a sample from base input domain} \}$ then $H_{\mathbf{X}}^B \triangleq f_{\theta}^{pool}(t(\mathcal{X}_B)) = \{f_{\theta}^{pool}(t(x)) \mid x \in \mathcal{X}_B\}$ where $H_{\mathbf{X}}^B$ is the feature distribution of the samples from the base domain. Assume, inline with previous work (Song et al., 2018), the base domain \mathcal{X}_B follows a multivariate normal distribution $\mathcal{X}_B \sim \mathcal{N}(\mu_{\mathcal{X}_B}, \Sigma_{\mathcal{X}_B})$

3.4 Adversarial domain

A new perturbed sample \hat{x} is obtained by adding a perturbation δ with strength controlled by maximize value ϵ to the original sample x, i.e., $\hat{x} = x + \delta$ and $|\delta| \leq \epsilon$. To obtain more real perturbation samples for NLP task, we control the perturbation strength through a controller g, which is an abstraction of an attack algorithm, such as TextFooler, and perform the verbatim perturbation. Our assumption is that the NLP classification model works, as it captures the semantics of the data and uses that to make a decision.

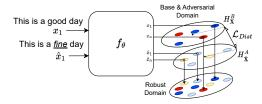


Figure 1: The statistical components are aligned in both the base and adversarial domain through the regularizer \mathcal{L}_{Dist} . Over time. This alignment allows the model f to project both base and adversarial samples to a robust domain, thus enhancing the robust generalization to adversarial samples.

As we do an adversarial perturbation on sample x, this perturbation will introduce a covariate shift to the original sample, dataset or distribution. This will make the distribution bimodal on one class instead of the expected single smooth distribution as illustrated in Figure 1 where a perturbation in the input leads to the sample being projected onto a different domain $H_{\hat{\mathbf{X}}}^A$. Where $H_{\hat{\mathbf{X}}}^A$, at times also denoted as $H_{\mathbf{X}+\delta}^B$, is the feature distribution of the samples from the adversarial domain. In our setup, after these samples have been passed through f_{θ}^{pool} , they will be projected in an adversarial domain. Therefore, in our setup, $\mathcal{X}_A \triangleq \{\hat{x} \mid \hat{x} \text{ is a sample from adversarial input domain} \}$ and $H_{\hat{\mathbf{X}}}^A \triangleq f_{\theta}^{pool}(t(\mathcal{X}_A)) = \{f_{\theta}^{pool}(t(\hat{x})) \mid \hat{x} \in \mathcal{X}_A\}$. Assume the adversarial domain \mathcal{X}_A follows a multivariate normal distribution $\mathcal{X}_A \sim \mathcal{N}(\mu_{\mathcal{X}_A}, \Sigma_{\mathcal{X}_A})$

Domain alignment methods Paraphrased samples, generated by substituting words, result in a significant distributional shift in the high-level representation space within the later layers of the model. Therefore, the distances between the two distributions at the f_{θ}^{pool} layer will be high, as shown in Figure 3. When t-SNE is applied to the output features after f_{θ}^{pool} , there are k clusters, half of which originate from the base samples while the other half from the adversarial samples (Figure 2). The objective is thus to minimize these mean and covariance distances of the high-level features, so that only k/2 clusters remain, this would mean the adversarial and base samples are perfectly aligned in the feature space. The aim is to prevent adversarial samples from being projected within the adversarial feature distribution created by the model, and instead, have them projected onto a new robust feature distribution. To achieve this, we explore approaches to align feature spaces, ensuring that

features from adversarial samples more accurately represent features from base samples.

Commonly-used methods for measuring distance in the feature space and perform feature alignment include Maximum Mean Discrepancy (MMD), Optimal Transport (OT), and CORrelation ALignment (CORAL). MMD measures distributional differences through the mean of feature representations, OT calculates the optimal transformation cost, and CORAL aligns second-order statistics. MMD is straightforward but sensitive to kernel choices. OT captures fine-grained differences but can be computationally demanding. CORAL is simple and efficient but may not capture all aspects of distributional discrepancy.

4 Methodology

Embedding robustness, as described by (Zhu et al., 2020), is a concept whereby a model is considered robust if it can maintain low risk within regions encircling a specific embedding X. Adversarial training and gradient ascent methodologies are applied directly to word embedding by prominent techniques such as (Zhu et al., 2020; Madry et al., 2019), in an effort to accomplish this. However, these methods display limitations in sustaining this robustness. These restrictions occur due to the model being bound by ϵ . Transgression beyond this ϵ limit incites undesirable word substitutions (Table 3).

Notably, this presents a hurdle, since the majority of word-level attacks, not having access to the input word embeddings or gradients, conduct heuristic optimization on the input sample. Each word often has N substitution candidates. Therefore, they employ word substitutions to introduce a δ into a sentence (see Figure 4 in the Appendix), thus often exceeding the ϵ restriction. This allows such attacks to explore regions in the semantic space that the victim's model has not previously seen.

Consequently, our research involves the direct utilization of existing attack algorithms to generate the adversarial data intended for training. Subsequently, we scrutinize the extent to which our training approach shows generalization when faced with different attack algorithms employed by an attacker.

4.1 Perturbations

In our work, we address the saddle problem in the following manner. Firstly, we adopt a dynamic δ

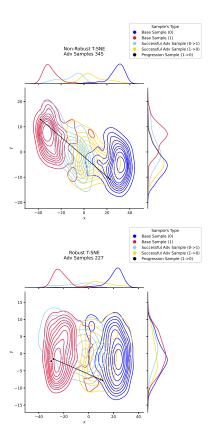


Figure 2: The distributions of the MR training dataset with t-SNE projection in a binary classification task. Heavy overlapping (Top) of the augmented two-class data leads to mixtures of marginal distributions, which is alleviated and nearly linearly separable (Bottom) after applying alignment between the original and augmentation distributions.

that is tailored for a specific word substitution pair. This delta is determined by a word substitution algorithm, denoted as g. The sample is preserved only if it complies with quantitative quality standards set by d. Rather than maximizing the loss, we minimize the classification confidence. This strategy aligns better with the adversarial objective commonly employed in most NLP adversarial attacks. The process of creating adversarial samples with q and minimizing the classification confidence inherently maximizes the distance between the base and adversarial domain. We theorize that this divergence is significantly larger than in the image domain, or when introducing small deltas in the embedding space, mainly because word substitutions contribute to a large δ . This domain distance can be summarized by computing a loss value with distance-measuring techniques like MMD or CORAL. (See Appendix A, F for further details)

4.2 Perturbation alignment

Through empirical analysis, we found that multiple perturbed samples tend to construct new distributions in the feature space. This presents an issue as the classifier component, modelled on the original distributions, continues to function based on them. This phenomenon is depicted in Figure 2 (top and bottom), where base samples are characterized by blue and red distributions, and adversarial samples by cyan and yellow distributions. We explain this phenomenon by the presence of a hypothetical base and adversarial distribution over the feature space $(H^B_{\hat{\mathbf{X}}}$ and $H^A_{\hat{\mathbf{X}}})$ which we give empirical evidence of existing through the Wasserstein distance in Figure 3. Our aim is to employ a regularizer during training that brings the distribution closer and hereby aligns the domains into a robust domain (Figure 1). This will enable the classifier to effectively function on both the adversarial (which will no longer be adversarial) and base samples. As shown in Figure 2 (bottom), this is demonstrated by the smoother distributions and a reduction in the number of samples in both the cyan and yellow distributions (since an additional 118 samples are classified correctly by the robust model and now fall in the red and blue distributions). The macro component seeks a representation that remains invariant to alterations from δ at the distribution level. We model this with the following $\mathcal{L}_{Dist}(H_{\mathbf{X}}^B, H_{\mathbf{X}+\delta}^B)$.

$$\min_{\theta} \mathbb{E}_{\{x,y\} \sim D} \left[\underbrace{\mathcal{L}(f_{\theta}(\mathbf{X}, y))}_{\text{for accuracy}} + \max_{d(g(\mathbf{X}), g(\mathbf{X} + \delta)) \leq \epsilon} \underbrace{\mathcal{L}_{Dist}(H_{\mathbf{X}}^{B}, H_{\mathbf{X} + \delta}^{B})}_{\text{for robustness}} \right]$$
(2)

In equation 2, $H_{\hat{\mathbf{X}}}^A = H_{\mathbf{X}+\delta}^B$ represents the distribution from the base domain that has been perturbed with δ , and $H_{\mathbf{X}}^B$ denotes the distribution from the base domain itself.

4.3 Aligned semantic robust NLP model

Our first objective is the further finetuned model on the target dataset, that anchors the performance of the model when no adversarial objective is present. It is defined by a loss function when doing inference with x and y. In our experiments, we use the cross entropy loss. The second (Macro) objective formulate the classical saddle point problem commonly found in adversarial training. The second

objective employs a distance computation between the representations of the model undergoing base inference and the representations of the mode undergoing adversarial inference.

$$\mathcal{L} = \mathcal{L}_{Base} + \lambda \mathcal{L}_{Dist} \tag{3}$$

Where λ controls the strength associated with the distance regularizer.

4.4 Approximating \mathcal{L}_{Dist} (Macro)

There are various methods available for modeling \mathcal{L}_{Dist} . The use of a parametric distance measure, such as the Kullback-Leibler (KL) divergence, would be preferable under ideal circumstances. However, implementing this measure in practice is complex because it requires intermediate density estimations within a high-dimensional space, for example, a 768-dimensional embedding as in BERT. Additionally, the complexity is compounded by the small number of samples typically included in each batch, like 64. Non-parametric alternatives encompass methods such as MMD with a RBF kernel (Gretton et al., 2008; Pan et al., 2011), CORAL (Sun et al., 2015), and, akin to the approach described in (Bouniot et al., 2021), utilizing an optimal transport regularizer applied to output features. An extensive explanation of each distance measure is given in Appendix H.

5 Experimental Setup

5.1 Backbone models and tasks

We evaluated the *BERT* (Devlin et al., 2018) and *RoBERTa* (Liu et al., 2019) models on the classification tasks *MR*, *AG-News*, *SST-2*.

5.2 Evaluation metrics

We utilize the evaluation framework previously proposed in (Morris et al., 2020), where an evaluation set is perturbed, and we record the following data from the Total Attacked Samples (TAS) set: Number of Successful Attacks $(N_{succ-atk})$, Number of Failed Attacks $(N_{fail-atk})$, and Number of Skipped Attacks $(N_{skp-atk})$. We utilize these values to record the following metrics. Clean accuracy/Base accuracy/Original accuracy, which offers a measure of the model's performance during normal inference. After attack accuracy/Accuracy under attack $(A_{aft-atk} = \frac{N_{fail-atk}}{TAS})$ or (AUA), is critical, representing how effectively the attacker deceives the model across the dataset. Similarly,

the After success rate ($A_{succ-rte} = \frac{N_{succ-atk}}{TAS-N_{skp-atk}}$) or (ASR) excludes previously misclassified samples. The paper also considers the Percentage of perturbed words, the ratio of disturbed words to the total in a sample, and Semantic similarity, an automatic similarity index, modelled by d (Cer et al., 2018). Lastly, the Queries denotes the model's number of invocations for inference. Appendix B and C give more details on our evaluation metrics and strategy.

5.3 Evaluation baselines

The assessment involves comparing to seven baseline techniques. These baselines include: The 'Vanilla' model, which is trained solely on the base dataset. 'TextFooler + Adv Aug' which incorporates adversarial samples generated by TextFooler into the base dataset as a form of data augmentation. 'TextFooler + Adv Reg' which also uses adversarial samples from TextFooler, but instead applies a regularization approach with both λ_0 and λ_1 set to 1, as detailed in "Standard" under Table 8 in the Appendix. Additionally, there are four other baseline models to compare against. Among them is 'Attack-to-Train' (A2T), which, according to the latest available information, is currently the leading state-of-the-art (SOTA) method for adversarial training at the token level in the NLP domain, as referenced in (Yoo and Qi, 2021). Next, there are embedding level adversarial training baselines. Among these there is 'InfoBERT', which is recognized for enhancing model robustness by requiring fewer projected gradient steps compared to FreeLB. Following this, we have 'FreeLB++', an advancement over FreeLB that achieves performance gains by increasing the ϵ -bound. Finally, there is 'DSRM', a novel approach that introduces perturbations whenever the loss dips below a predefined threshold. According to our latest knowledge, FreeLB++ surpasses most existing baselines (Li et al., 2021). Meanwhile, DSRM, as a more recent innovation, demonstrates superior performance over FreeLB++.

6 Experiments

We initially investigate the performance of the system using all the regularizers outlined in Equation 3 (referred to as Macro). When generating the adversarial candidates using TextFooler, PWWS, BERTAttack or TextBugger we set a angular similarity ϵ , used to assess the semantics of a transfor-

mation, to 0.5 where d is the Universal Sentence Transformer (Cer et al., 2018), and the number of word substitution candidates N to 50, which are both the standard used in previous work, we also utilize a greedy search approach with word replacement inspired by (Jin et al., 2019) to identify suitable word substitutions in a query efficient way.

For the macro component, we undertake a comparative analysis involving adversarial training and attacks utilizing word substitutions derived from various word embeddings (WordNet, Contextual, Counter Fitted, and GloVe). Furthermore, we conduct an in-depth examination of the resultant embeddings through t-SNE to gain valuable insights into the behavior of the feature space.

7 Results

7.1 Distribution alignment through MMD

In this section, we investigate the effectiveness of a training method that utilizes adversarial data sampled from four different attacks which use different word embeddings: PWWS (WordNet), TextFooler (Counter-Fitted), BERTAttack (Contextual) and TextBugger (GloVe). Our primary objective is to test whether a distance regularizer limits the word level perturbations from creating samples residing in the adversarial distributions shown in Figure 2 (top) with color yellow and cyan and secondly to evaluate if the new robust algorithm generalizes across word embeddings since the underlying hypothesis is that by leveraging a distance metric, which enables successful learning of domain-invariant features, we can anticipate improved robustness not only against the same attack but also across different attacks. This assumption is grounded in the fundamental similarities shared by word-level attacks. Additionally, Table 1 provides a comprehensive overview of the performance gains observed in terms of after-attack accuracy (AUA) and the corresponding drop in the attack success rate (ASR).

The insights derived from the presented analysis are twofold. Firstly, as depicted in Table 1, Within this context, the indispensability of distribution alignment becomes evident, as it consistently leads to significant performance gains in after-attack accuracy, regardless of the employed word embedding. Secondly, the observed improvements in performance remain consistent even when subjected to various word embedding attacks. This robustness across diverse attacks further affirms the efficacy

and generalizability of the achieved performance increments.

7.2 Effect of distribution alignment method

We perform an ablation study on the choice of distance metric used for distribution alignment Table 2 showcases MMD, Coral, and Optimal Transport. We found training on optimal transport to be unstable and only effective for a narrow set of hyperparameters. For other attackers, MMD works more reliably and has better after-attack performance, achieving AUA of 37.8%, 44.6%, 39%, and 28.66% for PWWS, BertAttack, TextFooler, and TextBugger, respectively. Although Coral and Optimal Transport don't perform as well as MMD, they still outperform the baselines when tested on the MR dataset. Because of these results, we focus our experimentation with MMD. This might be due to MMD being a method that aligns lower statistical components, compared to CORAL and Optimal Transport, which may help when training using batches, in fact, it was shown that optimal transport does indeed suffer when the transport map isn't computed across all samples in a dataset (Nguyen et al., 2022).

7.3 Why distribution alignment works

Table 1 illustrates how the after-attack accuracy of a model, trained on word substitutions generated from different embedding sets such as counter-fitted embeddings (TextFooler) (Mrkšić et al., 2016), WordNet (PWWS) (Miller, 1995), or masked language modeling (BERTAttack), can be effectively generalized across these sets. This observation can be attributed to the presence of a base domain (represented by the red/blue cluster) and an adversarial domain (represented by the yellow/cyan cluster) as depicted in Figure 2. Consequently, training the model with an objective that aligns these two distributions and creates a new representation in the feature space can result in improved robustness performance. This can be ascertained by the Wasserstein distance dropping over time Figure 3 (top), when training with Equation 3, this drop, which represents the two hypothetical base and adversarial feature distributions becoming similar, can be seen despite utilizing MMD as a distance measure. Naturally, this occurs in a high dimension, which makes it difficult to show using a dimensionality reduction technique such as t-SNE in Figure 2. Interestingly, in Figure 3 the Wasserstein distance seem to capture the relation-

Table 1: Adversarial training using distribution alignment on MR. Values in **Bold** represent the highest scores, those in round brackets (*) denote the second highest, and values in square brackets [*] indicate the third highest. Extended results are in Table 17 in the Appendix.

	m : a :						Test M	Iethod					
Model	Train method (Defense)		PWWS			BERTAttac	k		TextFoole	r	TextBugger		
	(Defense)	(WordNet)			(Contextual)		(Counter Fitted)			(Sub-W GloVe)			
		CA (†)	AUA (†)	ASR (↓)	CA (†)	AUA (↑)	ASR (↓)	CA (†)	AUA (†)	ASR (↓)	CA (↑)	AUA (†)	ASR (↓)
	Vanilla	86.0	21.2	75.35	86.0	32.6	62.09	86.0	13.8	83.95	86.0	5.8	93.26
	TextFooler + Adv Aug	85.6	21.0	75.47	85.6	31.6	63.08	85.6	11.8	86.21	85.6	4.0	95.33
	TextFooler + Adv Reg	86.8	25.8	70.28	86.8	34.2	60.6	86.8	18.4	78.8	86.4	8.0	90.74
	A2T	86.8	18.0	79.26	86.8	32.6	62.44	86.8	13.8	84.1	86.8	3.8	95.62
	InfoBERT	82.6	31.4	61.99	82.6	34.6	58.11	82.6	19.6	76.27	82.6	6.8	91.77
BERT	FreeLB++	84.2	26.6	68.41	84.2	32.4	61.52	84.2	16.4	80.52	84.2	3.8	95.49
	DSRM	87.6	25.6	70.78	87.6	32.6	62.79	87.6	20.0	77.17	87.6	11.0	87.44
	PWWS + MMD (SemRoDe)	86.0	37.0	56.98	86.0	[45.8]	46.74	86.0	38.2	55.58	86.0	28.2	67.21
	BERTAttack + MMD (SemRoDe)	85.8	38.2	55.48	85.8	(46.6)	45.69	85.8	40.0	53.38	85.8	29.4	65.73
	TextBugger + MMD (SemRoDe)	85.8	[37.4]	56.41	85.8	47.6	44.52	85.8	(39.4)	54.08	85.8	(28.8)	66.43
	TextFooler + MMD (SemRoDe)	85.8	(37.8)	55.94	85.8	44.6	48.02	85.8	[39.0]	54.55	85.8	[28.6]	66.67
	Vanilla	89.6	24.0	73.21	89.6	33.2	62.95	89.6	12.0	86.61	89.6	5.0	94.42
	TextFooler + Adv Aug	90.0	30.4	66.22	90.0	36.0	60.0	90.0	21.4	76.22	90.0	9.0	90.0
	TextFooler + Adv Reg	90.8	31.8	64.98	90.8	34.6	61.89	90.8	21.0	76.87	90.8	9.4	89.65
	A2T	92.0	24.2	73.7	92.0	28.8	68.7	92.0	15.0	83.7	92.0	4.4	95.22
	InfoBERT	89.2	30.4	65.92	89.2	29.4	67.04	89.2	19.4	78.25	89.2	4.4	95.07
RoBERTa	FreeLB++	91.6	29.4	67.9	91.6	33.8	63.1	91.6	20.0	78.17	91.6	6.6	92.79
	DSRM	88.4	29.0	67.19	88.4	39.8	54.98	88.4	25.2	71.49	88.4	9.8	88.91
	PWWS + MMD (SemRoDe)	89.4	[53.2]	40.49	89.4	57.8	35.35	89.4	(55.4)	38.03	89.4	(43.2)	51.68
	BERTAttack + MMD (SemRoDe)	89.8	53.6	40.31	89.8	[56.8]	36.75	89.8	46.2	48.55	89.8	56.4	37.19
	TextBugger + MMD (SemRoDe)	89.4	(53.4)	40.27	89.4	(57.2)	36.02	89.4	55.6	37.81	89.4	[42.8]	52.13
	TextFooler + MMD (SemRoDe)	88.8	51.8	41.67	88.8	56.6	36.26	88.8	[54.8]	38.29	88.8	42.2	52.48

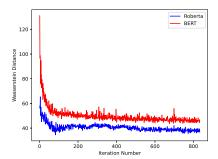
Table 2: Model (BERT) performances for AUA depending on the alignment regularizer when trained on the MR dataset. We use TextFooler to generate the adversarial samples that form the adversarial domain.

Distance	Test Method (MR/BERT) Where CA (↑) AUA (↑) ASR (↓)											
Metric	PWWS		В	BERTAttack		1	TextFooler		TextBugger			
Metric	(WordN			ıal)	(Counter Fitted)			(Sub-W GloVe)			
	CA	AUA	ASR	CA	AUA	ASR	CA	AUA	ASR	CA	AUA	ASR
Vanilla	86.0	21.2	75.35	86.0	32.6	62.09	86.0	13.8	83.95	86.0	5.8	93.26
L2 Distance	85.4	14.6	82.9	85.4	26.6	68.85	85.4	8.0	90.63	85.4	2.4	97.19
CORAL (SemRoDe)	86.0	27.0	68.6	86.0	37.8	56.05	86.0	21.0	75.58	86.0	10.2	88.14
OT (SemRoDe)	85.6	37.4	56.31	85.6	35.6	58.41	85.6	28.6	66.59	85.6	13.4	84.35
MMD (SemRoDe)	85.8	37.8	55.94	85.8	44.6	48.02	85.8	39.0	56.97	85.8	28.6	66.67

ship between distributions in a smoother way than using MMD, this is further shown in other datasets such as AGNEWS and SST2 in Appendix 17.

7.4 Interpreting Distribution Alignment

To provide insights into the path an example takes in the feature space as it becomes adversarial, we employ t-SNE visualization. This approach allows us to track the trajectory of samples as they undergo perturbations, which has remained largely unexplored in the existing literature. With Figure 2 and Figure 5, 6 in the Appendix we present the results of our experiments. Figure 2 (top) provides insight into the distributions within the base model. Moving forward, we explore the model that incorporates a distance metric (MMD) as a regularizer, depicted in Figure 2 (bottom). This picture present the distribution components of the model utilizing MMD. These visualizations collectively contribute to our understanding of the behavior and transformations occurring within the feature space. There are three important extrapolations to consider from these figures. Firstly, the robust model exhibits fewer adversarial samples (cyan and yellow points) due to a



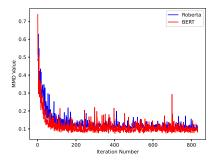


Figure 3: OT (Top) MMD (Bottom) response over iterations for MR

higher number of correctly classified points. Secondly, by quantifying the number of perturbations required to successfully perturb a sample across the boundary (illustrated by the black samples with arrows), we observe most samples, to successfully be perturbed across a classification boundary require more word substitutions. The black point shows this. Originally in Figure 2 (top) only perturbing one word was sufficient to achieve a successful attack. In Figure 2 (bottom) the same sample needs to have 4 word substitutions before being success-

Type	Sample
	[CLS] Woods' Top Ranking on Line at NEC Invite
Original	(AP) AP - Tiger Woods already lost out on the majors.
	Next up could be his No. 1 ranking. [SEP]
	[CLS] Woods' Top Ranking on Line at NEC Invite
FreeLB++	[SEP] (AP) AP - Tiger Woods strong lost partners love
	the majors and [SEP] up xiao ko. No. 1 ranking to won
,	[CLS] Woods' Keynote Rank on Routing at NEC Invite
TextFooler	(AP) AP - Tiger Woods already lost out on the
	commandant. Next up could be his No. 1 ratings. [SEP]

Table 3: Example of a qualitative sample generated by FreeLB after a large amount of δ steps. We use an initial δ of size 0.05 with a gradient ascend step size of 5 for about 30 steps. Red: Bad change, embedding method, Green: Good change, conceptual method.

fully perturbed (Positive to Negative sentiment in Table 17 in the appendix).

7.4.1 Qualitative samples

After a sufficient number of iterations (δ steps) on an embedding, FreeLB++ causes the embedding to move closer to a neighboring discrete embedding. This, in turn, leads to a change in token when mapping the second embedding, as demonstrated in Table 3. While the token substitution has the potential to preserve synonym information, there is no guarantee. We observed that training with too many δ steps, resulting in frequent token substitutions, actually worsens the performance of adversarial training. This finding is consistent with the observations made in (Li et al., 2021), emphasizing a significant drawback of FreeLB++. We believe this issue can be addressed by sampling adversarial samples using high-quality word embeddings and by matching the base and adversarial distributions.

8 Computation time

SemRoDe is computationally efficient. In Table 4, the 'Adversarial Set Generation' column tracks the time taken to adversarially generate 10% of the data, while the 'Train' column records the time required to train the model. Techniques for embedding perturbation such as FreeLB++, InfoBERT, and DSRM are more time-consuming due to, at times, undergoing multiple PGD steps. In contrast, token perturbation techniques like TextFooler and A2T do not undergo this operation. Table 4 provides a comparative analysis of the computational times for the various methods. Further discussion on computational cost is presented in Appendix K.

9 Discussion

Recent studies have taken a novel approach by investigating the impacts of adversarial attacks and

Table 4: Computation time to generate adversarial samples and perform training on MR with 7 epochs on BERT. Robustness values are shown in Table 1

Type	GPU Time	e
Туре	Adversarial Set	Train
	Generation	11 aiii
Baseline	-	365
TextFooler + Aug	494	396
TextFooler + AT	473	691
TextFooler + MMD (SemRoDe)	537	694
A2T	2655	670
DSRM	-	883
FreeLB++	-	4648
InfoBERT	-	5404

defenses on smaller encoding and decoding models, such as BERT, RoBERTa, and GPT. Given that these models are less computationally demanding, they serve as more tractable proxies for larger, cutting-edge models. Promisingly, attacks that work on these models have been shown to be applicable to sophisticated LLMs, according to recent works (Wang et al., 2023a; Zhu et al., 2023; Wang et al., 2023b). Our research provides insight into aligning the base and adversarial domains and how doing so can improve robust accuracy. As the land-scape of LLMs continues to evolve and expand, we hope these findings can be utilized and applied to larger, more sophisticated language models to improve their robustness to adversarial attacks.

10 Conclusion

Drawing inspiration from previous work on image settings utilizing continuous data, we demonstrate the existence of a base and adversarial domain within a linguistic setting that uses discrete data. This becomes apparent when an attacker manipulates a system through word-level substitutions. Striving to decrease the divergence between these two domains in the belief that it would improve robust generalization, we employ a distance regularizer on high-level features. This allows for learning an internal representation that restricts attackers from shifting a base sample into the adversarial domain. This method introduces a novel distancebased regularizer, \mathcal{L}_{Dist} , as we investigate different distance measures for aligning the domains. Aligning these domains results in a reduced Wasserstein distance and smoother clustering of the t-SNE output features. This procedure, aligning base and adversarial features, fosters robust generalization, as the learned representations maintain robust accuracy despite attackers leveraging word substitutions from four various word-embeddings.

11 Acknowledgements

This research/project is supported by the National Research Foundation, Singapore under its Industry Alignment Fund – Pre-positioning (IAF-PP) Funding Initiative. Any opinions, findings and conclusions or recommendations expressed in this material are those of the author(s) and do not reflect the views of National Research Foundation, Singapore.

12 Limitations

We do not consider the class-conditional case, and the domains are 'inverted'. This means a distance measure like MMD won't necessarily align the adversarial samples of class one with its respective samples from the base class. Instead, it will simply reduce the distance between the base and adversarial domains, which might impede robust performance. Therefore, in future work, it will be necessary to conduct a study where the objective takes classes into account when performing \mathcal{L}_{Dist} . Furthermore, we currently do not perform online adversarial training, where we generate adversarial samples in every batch. This could be suboptimal as the model is dynamic and changes with each batch. Another limitation involves robustness against white-box, embedding perturbations. Considering our threat model, we do not anticipate that attackers will have access to the embedding space. Therefore, the model will lack robustness against any adversarial perturbation that results in an input embedding not directly mappable back to the input space. This is because the adversarial training algorithm will not have been exposed to such data points. Lastly, how this alignment technique can be extended to generative models remains unexplored.

13 Ethics Statement

This research was conducted in accordance with the ACM Code of Ethics.

References

- Moustafa Alzantot, Yash Sharma, Ahmed Elgohary, Bo-Jhang Ho, Mani Srivastava, and Kai-Wei Chang. 2018. Generating natural language adversarial examples. *arXiv preprint arXiv:1804.07998*.
- Rongzhou Bao, Jiayi Wang, and Hai Zhao. 2021. Defending pre-trained language models from adversarial word substitutions without performance sacrifice.
- Samuel Barham and Soheil Feizi. 2019. Interpretable adversarial training for text.

- Quentin Bouniot, Romaric Audigier, and Angelique Loesch. 2021. Optimal transport as a defense against adversarial attacks. In 2020 25th International Conference on Pattern Recognition (ICPR). IEEE.
- Daniel Cer, Yinfei Yang, Sheng-yi Kong, Nan Hua, Nicole Limtiaco, Rhomni St John, Noah Constant, Mario Guajardo-Cespedes, Steve Yuan, Chris Tar, et al. 2018. Universal sentence encoder. *arXiv* preprint arXiv:1803.11175.
- Anirban Chakraborty, Manaar Alam, Vishal Dey, Anupam Chattopadhyay, and Debdeep Mukhopadhyay. 2018. Adversarial attacks and defences: A survey.
- Marco Cuturi. 2013. Sinkhorn distances: Lightspeed computation of optimal transportation distances.
- Jacob Devlin, Ming-Wei Chang, Kenton Lee, and Kristina Toutanova. 2018. Bert: Pre-training of deep bidirectional transformers for language understanding.
- Gavin Weiguang Ding, Yash Sharma, Kry Yik Chau Lui, and Ruitong Huang. 2020. Mma training: Direct input space margin maximization through adversarial training.
- Xinshuai Dong, Anh Tuan Luu, Rongrong Ji, and Hong Liu. 2021. Towards robustness against natural language word substitutions.
- Javid Ebrahimi, Anyi Rao, Daniel Lowd, and Dejing Dou. 2018. HotFlip: White-box adversarial examples for text classification. In *Proceedings of the 56th Annual Meeting of the Association for Computational Linguistics (Volume 2: Short Papers)*, pages 31–36, Melbourne, Australia. Association for Computational Linguistics.
- Steffen Eger and Yannik Benz. 2020. From hero to z'eroe: A benchmark of low-level adversarial attacks. In *Proceedings of the 1st Conference of the Asia-Pacific Chapter of the Association for Computational Linguistics and the 10th International Joint Conference on Natural Language Processing*, pages 786–803, Suzhou, China. Association for Computational Linguistics.
- Steffen Eger, Gözde Gül Şahin, Andreas Rücklé, Ji-Ung Lee, Claudia Schulz, Mohsen Mesgar, Krishnkant Swarnkar, Edwin Simpson, and Iryna Gurevych. 2019. Text processing like humans do: Visually attacking and shielding NLP systems.
- Jean Feydy. 2020. Geometric data analysis, beyond convolutions.
- Jean Feydy, Thibault Séjourné, François-Xavier Vialard, Shun-ichi Amari, Alain Trouvé, and Gabriel Peyré. 2018. Interpolating between optimal transport and mmd using sinkhorn divergences.
- Brian Formento, Chuan Sheng Foo, Luu Anh Tuan, and See Kiong Ng. 2023. Using punctuation as an adversarial attack on deep learning-based NLP systems:

- An empirical study. In *Findings of the Association for Computational Linguistics: EACL 2023*, pages 1–34, Dubrovnik, Croatia. Association for Computational Linguistics.
- Brian Formento, See-Kiong Ng, and Chuan-Sheng Foo. 2021. Special symbol attacks on nlp systems. In 2021 International Joint Conference on Neural Networks (IJCNN), pages 1–8.
- Ji Gao, Jack Lanchantin, Mary Lou Soffa, and Yanjun Qi. 2018. Black-box generation of adversarial text sequences to evade deep learning classifiers.
- SongYang Gao, Shihan Dou, Yan Liu, Xiao Wang, Qi Zhang, Zhongyu Wei, Jin Ma, and Ying Shan. 2023. DSRM: Boost textual adversarial training with distribution shift risk minimization. In *Proceedings of the 61st Annual Meeting of the Association for Computational Linguistics (Volume 1: Long Papers)*, pages 12177–12189, Toronto, Canada. Association for Computational Linguistics.
- Ian J. Goodfellow, Jonathon Shlens, and Christian Szegedy. 2014. Explaining and harnessing adversarial examples.
- Arthur Gretton, Karsten Borgwardt, Malte J. Rasch, Bernhard Scholkopf, and Alexander J. Smola. 2008. A kernel method for the two-sample problem.
- Robin Jia, Aditi Raghunathan, Kerem Göksel, and Percy Liang. 2019. Certified robustness to adversarial word substitutions. In *Proceedings of the 2019 Conference on Empirical Methods in Natural Language Processing and the 9th International Joint Conference on Natural Language Processing (EMNLP-IJCNLP)*, pages 4129–4142, Hong Kong, China. Association for Computational Linguistics.
- Di Jin, Zhijing Jin, Joey Tianyi Zhou, and Peter Szolovits. 2019. Is bert really robust? a strong baseline for natural language attack on text classification and entailment.
- Harini Kannan, Alexey Kurakin, and Ian Goodfellow. 2018. Adversarial logit pairing.
- Jinfeng Li, Shouling Ji, Tianyu Du, Bo Li, and Ting Wang. 2019. TextBugger: Generating adversarial text against real-world applications. In *Proceedings* 2019 Network and Distributed System Security Symposium. Internet Society.
- Linyang Li, Ruotian Ma, Qipeng Guo, Xiangyang Xue, and Xipeng Qiu. 2020. Bert-attack: Adversarial attack against bert using bert.
- Zongyi Li, Jianhan Xu, Jiehang Zeng, Linyang Li, Xiaoqing Zheng, Qi Zhang, Kai-Wei Chang, and Cho-Jui Hsieh. 2021. Searching for an effective defender: Benchmarking defense against adversarial word substitution.

- Qin Liu, Rui Zheng, Bao Rong, Jingyi Liu, ZhiHua Liu, Zhanzhan Cheng, Liang Qiao, Tao Gui, Qi Zhang, and Xuanjing Huang. 2022. Flooding-X: Improving BERT's resistance to adversarial attacks via loss-restricted fine-tuning. In *Proceedings of the 60th Annual Meeting of the Association for Computational Linguistics (Volume 1: Long Papers)*, pages 5634–5644, Dublin, Ireland. Association for Computational Linguistics.
- Yinhan Liu, Myle Ott, Naman Goyal, Jingfei Du, Mandar Joshi, Danqi Chen, Omer Levy, Mike Lewis, Luke Zettlemoyer, and Veselin Stoyanov. 2019. Roberta: A robustly optimized bert pretraining approach.
- Aleksander Madry, Aleksandar Makelov, Ludwig Schmidt, Dimitris Tsipras, and Adrian Vladu. 2017. Towards deep learning models resistant to adversarial attacks.
- Aleksander Madry, Aleksandar Makelov, Ludwig Schmidt, Dimitris Tsipras, and Adrian Vladu. 2019. Towards deep learning models resistant to adversarial attacks.
- Rishabh Maheshwary, Saket Maheshwary, and Vikram Pudi. 2020. Generating natural language attacks in a hard label black box setting. In *AAAI Conference on Artificial Intelligence*.
- George A. Miller. 1995. Wordnet: A lexical database for english. *Commun. ACM*, 38(11):39–41.
- Takeru Miyato, Andrew M. Dai, and Ian Goodfellow. 2016. Adversarial training methods for semi-supervised text classification.
- Jose G. Moreno-Torres, Troy Raeder, Rocío Alaiz-Rodríguez, Nitesh V. Chawla, and Francisco Herrera. 2012. A unifying view on dataset shift in classification. *Pattern Recognition*, 45(1):521–530.
- John X. Morris, Eli Lifland, Jin Yong Yoo, Jake Grigsby, Di Jin, and Yanjun Qi. 2020. Textattack: A framework for adversarial attacks, data augmentation, and adversarial training in nlp.
- Edoardo Mosca, Shreyash Agarwal, Javier Rando Ramí rez, and Georg Groh. 2022. "that is a suspicious reaction!": Interpreting logits variation to detect NLP adversarial attacks. In *Proceedings of the 60th Annual Meeting of the Association for Computational Linguistics (Volume 1: Long Papers)*. Association for Computational Linguistics.
- Nikola Mrkšić, Diarmuid Ó Séaghdha, Blaise Thomson, Milica Gašić, Lina Rojas-Barahona, Pei-Hao Su, David Vandyke, Tsung-Hsien Wen, and Steve Young. 2016. Counter-fitting word vectors to linguistic constraints.
- Dang Minh Nguyen and Luu Anh Tuan. 2022. Textual manifold-based defense against natural language adversarial examples.

- Khai Nguyen, Dang Nguyen, The-Anh Vu-Le, Tung Pham, and Nhat Ho. 2022. Improving mini-batch optimal transport via partial transportation. In *Proceedings of the 39th International Conference on Machine Learning*, volume 162 of *Proceedings of Machine Learning Research*, page 16656–16690. PMLR.
- Thong Nguyen and Luu Anh Tuan. 2021. Improving neural cross-lingual summarization via employing optimal transport distance for knowledge distillation.
- Sinno Jialin Pan, Ivor W. Tsang, James T. Kwok, and Qiang Yang. 2011. Domain adaptation via transfer component analysis.
- Jeffrey Pennington, Richard Socher, and Christopher Manning. 2014. GloVe: Global vectors for word representation. In *Proceedings of the 2014 Conference on Empirical Methods in Natural Language Processing (EMNLP)*, pages 1532–1543, Doha, Qatar. Association for Computational Linguistics.
- Nils Reimers and Iryna Gurevych. 2019. Sentence-bert: Sentence embeddings using siamese bert-networks.
- Shuhuai Ren, Yihe Deng, Kun He, and Wanxiang Che. 2019. Generating natural language adversarial examples through probability weighted word saliency. In *Proceedings of the 57th Annual Meeting of the Association for Computational Linguistics*, pages 1085–1097, Florence, Italy. Association for Computational Linguistics.
- Motoki Sato, Jun Suzuki, Hiroyuki Shindo, and Yuji Matsumoto. 2018. Interpretable adversarial perturbation in input embedding space for text.
- Lingfeng Shen, Ze Zhang, Haiyun Jiang, and Ying Chen. 2023. Textshield: Beyond successfully detecting adversarial sentences in text classification.
- Chuanbiao Song, Kun He, Liwei Wang, and John E. Hopcroft. 2018. Improving the generalization of adversarial training with domain adaptation.
- Baochen Sun, Jiashi Feng, and Kate Saenko. 2015. Return of frustratingly easy domain adaptation.
- Samson Tan, Shafiq Joty, Min-Yen Kan, and Richard Socher. 2020. It's morphin' time! combating linguistic discrimination with inflectional perturbations. Proceedings of the 58th Annual Meeting of the Association for Computational Linguistics.
- Florian Tramer, Nicholas Carlini, Wieland Brendel, and Aleksander Madry. 2020. On adaptive attacks to adversarial example defenses. In *Advances in Neural Information Processing Systems*, volume 33, pages 1633–1645. Curran Associates, Inc.
- Boxin Wang, Shuohang Wang, Yu Cheng, Zhe Gan, Ruoxi Jia, Bo Li, and Jingjing Liu. 2021. Infobert: Improving robustness of language models from an information theoretic perspective.

- Jindong Wang, Xixu Hu, Wenxin Hou, Hao Chen, Runkai Zheng, Yidong Wang, Linyi Yang, Haojun Huang, Wei Ye, Xiubo Geng, Binxin Jiao, Yue Zhang, and Xing Xie. 2023a. On the robustness of chatgpt: An adversarial and out-of-distribution perspective.
- Jiongxiao Wang, Zichen Liu, Keun Hee Park, Muhao Chen, and Chaowei Xiao. 2023b. Adversarial demonstration attacks on large language models.
- Xiaosen Wang, Hao Jin, Yichen Yang, and Kun He. 2019. Natural language adversarial defense through synonym encoding. In *Conference on Uncertainty in Artificial Intelligence*.
- Xiaosen Wang, Yichen Yang, Yihe Deng, and Kun He. 2020a. Adversarial training with fast gradient projection method against synonym substitution based text attacks.
- Yibin Wang, Yichen Yang, Di He, and Kun He. 2023c. Robustness-aware word embedding improves certified robustness to adversarial word substitutions. In *Findings of the Association for Computational Linguistics: ACL 2023*, pages 673–687, Toronto, Canada. Association for Computational Linguistics.
- Yisen Wang, Difan Zou, Jinfeng Yi, James Bailey, Xingjun Ma, and Quanquan Gu. 2020b. Improving adversarial robustness requires revisiting misclassified examples. In *International Conference on Learn*ing Representations.
- Hongqiu Wu, Yongxiang Liu, Hanwen Shi, Hai Zhao, and Min Zhang. 2023. Toward adversarial training on contextualized language representation.
- Mao Ye, Chengyue Gong, and Qiang Liu. 2020. SAFER: A structure-free approach for certified robustness to adversarial word substitutions. In *Proceedings of the 58th Annual Meeting of the Association for Computational Linguistics*, pages 3465–3475, Online. Association for Computational Linguistics.
- Jin Yong Yoo and Yanjun Qi. 2021. Towards improving adversarial training of nlp models.
- Yuan Zang, Fanchao Qi, Chenghao Yang, Zhiyuan Liu, Meng Zhang, Qun Liu, and Maosong Sun. 2020. Word-level textual adversarial attacking as combinatorial optimization. *Proceedings of the 58th Annual Meeting of the Association for Computational Linguistics*.
- Hongyang Zhang, Yaodong Yu, Jiantao Jiao, Eric P.Xing, Laurent El Ghaoui, and Michael I. Jordan.2019. Theoretically principled trade-off between robustness and accuracy.
- Shujian Zhang, Xinjie Fan, Huangjie Zheng, Korawat Tanwisuth, and Mingyuan Zhou. 2021. Alignment attention by matching key and query distributions.

Haiteng Zhao, Chang Ma, Xinshuai Dong, Anh Tuan Luu, Zhi-Hong Deng, and Hanwang Zhang. 2022. Certified robustness against natural language attacks by causal intervention.

Chen Zhu, Yu Cheng, Zhe Gan, Siqi Sun, Tom Goldstein, and Jingjing Liu. 2020. Freelb: Enhanced adversarial training for natural language understanding.

Kaijie Zhu, Jindong Wang, Jiaheng Zhou, Zichen Wang, Hao Chen, Yidong Wang, Linyi Yang, Wei Ye, Neil Zhenqiang Gong, Yue Zhang, and Xing Xie. 2023. Promptbench: Towards evaluating the robustness of large language models on adversarial prompts.

A Implementation details

In the case of the SemRoDe macro model, adversarial examples are generated during the first epoch. We generate adversarial samples where each word in a sample has N substitution candidates, for each candidate substitution the greedy search with word replacement algorithm checks whether such substitution reduces the classification confidence at the logit, if the transformation is successful, it needs to achieve above $\epsilon = 0.5$ angular similarity to be considered a successful adversarial sample, which will be included in training. The difference between the TextFooler, BERTAttack, PWWS and TextBugger methods is the utilized word embeddings to generate N. The MR model is trained on this data for seven epochs, while both the AGNews and SST2 models are trained for three epochs each.

A.1 Offline vs online adversarial training

Generating the dataset one time at the start, which we call offline adversarial training, differs from typical adversarial training techniques, which create adversarial samples at every epoch or batch to consider the model's dynamic learning nature. We have found this method best given that the generation of adversarial samples through TextFooler, BERTAttack, PWWS, and TextBugger can be time-consuming due to the heuristic nature of these attacks.

Naturally, we experiment with online adversarial training on BERT/MR, following the conventional approach of dynamically generating adversarial samples at each epoch. However, we observed no significant improvement in performance. Our conclusion is that epoch-wise adversarial training may not be necessary, and that an adversarial data augmentation strategy that follows an offline adversarial training paradigm is sufficient to align base and adversarial representations, thereby ensuring robustness against word-level attacks. Additionally, this approach offers the benefit of being a more rapid training setting, as detailed in Table 4.

A.2 Baseline implementation

Nonetheless, we continue to reference state of the art baselines in our comparative analysis. The FreeLB++ model remains unmodified as it generates adversarial samples at the embedding level at each batch for all data. As for A2T, we preserve its original implementation. The entire training data is exposed to the algorithm, which then generates ap-

proximately 20% of the data as adversarial samples. This percentage aligns with the recommendations outlined in the original implementation.

We implemented InfoBert in the same manner as it was in TextDefender; however, it should be noted that with the original learning rate of 2e-5 for the inner steps, in our case, the algorithm was unable to converge to a robust model. Consequently, we experimented with a learning rate of 0.1, which represents the upper limit recommended by the original implementation of InfoBert (Wang et al., 2021). Additionally, we increased the number of projected gradient descent (PGD) steps from 3 to 7 for both AGNEWS and SST2 datasets across all models. For the MR dataset, which is smaller, we conducted 15 steps on BERT and 25 on ROBERTA. With the exception of these modifications, all other hyperparameters remained unchanged.

When it came to implementing the DSRM (Gao et al., 2023), we adhered closely to the original publication, adjusting only the clipping parameter. The original clipping value prescribed in the paper and code, in our experiments, did not yield an improved after attack accuracy; thus, we set the loss clamp to 50 for both SST2 and AGNEWS. In practice, this adjustment is akin to eliminating the clamping entirely. As a result, the algorithm modifies the batch at every iteration. We observed that this approach is able to enhanced the accuracy after the attack while also largely maintaining the original accuracy. For the MR dataset, however, such a high loss clamp rendered the algorithm ineffective. Therefore, we adjusted the clamp to 0.5. As we trained BERT and ROBERTA models from scratch utilizing DSRM, we extended the training to 10 epochs for AGNEWS and SST2, and 50 epochs for MR, choosing the model that demonstrated the best performance.

A.3 Datasets

We Test on 3 classification datasets, the base distribution size and adversarial distribution size are presented in Table 5.

Table 5: Dataset sizes

Task	Dataset	Train	Adv Data Size (Train)	Test	Classes
Sentiment	MR	8.5k	850	1k	2
Classification	SST-2	67k	6.7k	1.8k	2
News Classification	AGNEWS	120k	12k	7.6k	4

B Evaluation metrics extended

We utilize the evaluation framework previously proposed in (Morris et al., 2020), where an evaluation set is perturbed, and we record the following metrics from the Total Attacked Samples (TAS)set: Number of Successful Attacks ($N_{succ-atk}$), Number of Failed Attacks ($N_{fail-atk}$), and Number of Skipped Attacks ($N_{skp-atk}$). The Clean accuracy/Base accuracy/Original accuracy represents the accuracy of the model undergoing normal inference. A high clean accuracy indicates that the model performs well for its intended task. The After attack accuracy/Accuracy under attack $(A_{aft-atk} = \frac{N_{fail-atk}}{TAS})$ or (AUA) is the most crucial metric, representing how effectively the attacker can deceive the model across the dataset. Lower values of AUA indicate a higher success rate in fooling the model. The After success rate $(A_{succ-rte} = \frac{N_{succ-atk}}{TAS-N_{skp-atk}})$ or (ASR) is similar to AUA but excludes previously misclassified samples. The Percentage of perturbed words refers to the ratio of perturbed words to the total number of words in the sample. This metric should be minimized as perturbing more words makes the sample's manipulation more detectable. Semantic similarity (Jin et al., 2019; Maheshwary et al., 2020) is an automatic similarity index that quantifies the visual difference between two samples using a deep learning model. In this case, modelled by d, the Universal Sentence Encoder (Cer et al., 2018) is utilized along with a angular cosine similarity hyper parameter ϵ between the output embeddings. An output value of 1 indicates semantic equivalence, while 0 represents no similarity. Queries denotes the number of times the algorithm needs to invoke the model for inference; keeping this low helps avoid detection. We further explain the evaluation strategy in Appendix C.

C Evaluation Strategy

The experiments section will follow the evaluation setting originally proposed by TextDefender (Li et al., 2021). The main difference is that we will still test whether a method can generalize when using the same synonym set. This testing is relevant due to the requirement of learning robust models against existing attacks, such as BERTAttack and PWWS. Additionally, we propose another evaluation test that assesses the generalization of training on one set of synonyms against other sets. This test is applicable because these attacks already exist,

but we do not yet have training strategies to address them. It will also demonstrate how well training on one set of synonyms can generalize to attackers using other synonym sets. In line with the technique adopted by TextDefender, we set the ϵ value to 0.5, leading to a semantic similarity threshold of 0.84. In a move to achieve balance, we ensure that the perturbation does not exceed 30% of the words in each sample. Concurrently, we adhere to a maximum limit of L*N queries per sample, with L denoting the length of the sample in words. As the parameters *Queries*, *Percentage of perturbed words*, and *Semantic similarity* maintain constancy, we have sidestepped their inclusion in our tables.

D Further explanation of adversarial training in language models

The technique for creating adversarial examples is crucial and our work differs in this respect from previous work such as Contextualized representation-Adversarial Training (CreAT) (Wu et al., 2023). This work applies PGD over 'k' steps with an L2norm restriction on the perturbation magnitude, which parallels prior research, such as (Sato et al., 2018; Barham and Feizi, 2019). However, contemporary word-level attacks do not adhere to the L2-norm constraint. Instead of adding small delta perturbations, these attacks use word substitutions, with semantic similarity serving as the boundary for perturbations. This strategy allows an adversary to more readily bypass the defender's constraints. Consequently, we are faced with the critical question: How can we incorporate these same bounds and deltas into our adversarial training technique? The most practical solution is to enforce these restrictions at the input stage by adopting the approaches utilized in well-established attack mechanisms. Hence, our method is superior as it enables the algorithm to more thoroughly explore the attack space. Compared to CreAT we also are attempting to align distributions, and therefore analyse them in detail. Different from our work, CreAT introduces a technique to better train the encoder part of a model with adversarial training, since they noticed normal adversarial training struggles to do so, especially when applied to a encoder-decoder model. In our work, when incorporating samples generated through embedding perturbation techniques into regular adversarial training, the performance improvement is relatively minor. We hypothesize that this is due to the inherent discrepancy between

the base and adversarial samples, which belong to two distinct distributions within the feature space. Standard adversarial training does not adequately address this divergence, thus highlighting the necessity of a distance regularizer to better align these two distributions.

E Explanation of ϵ

In our study, the angular similarity ϵ is employed as a hyperparameter to place constraints on adversarial samples generated with algorithm g in conjunction with d. Model d can be any qualitative variant capable of preserving the fundamental attributes of the base sample such as meaning, fluency, grammar, similarity, and so on. The pivotal area of interest tends to be semantic similarity, often represented by the output from the universal sentence encoder. We establish our threshold by employing the formula $w = 1 - \frac{\epsilon}{\pi}$, where ϵ has the bounds $(0,\pi)$. In this study, we have chosen $\epsilon = 0.5$ which yields a threshold of 0.84. Table 12 demonstrates how employing different values of ϵ can result in varying intensity of attacks. Note that a small ϵ results in a small angle between the original sample and adversarial sample, hence, if any adversarial sample from g, after being processed by d is above this ϵ , the sample is rejected.

Previous research has primarily maintained a fixed ϵ in the vicinity of word embeddings, where the structure of the boundary is usually in the form of either an 12-ball or a convex hull. In our experiments, we leverage heuristic adversarial samples bound by d with the aim to restrict the adversaries not based on arbitrary objectives such as an 12 ball, but rather, on important aspects of linguistic characteristics like semantic similarity.

Also take note that increasing N and reducing ϵ have similar effects. They both lead to the generation of more diverse adversarial samples that can further reduce the classification confidence. However, referring to the Epsilon and Embedding ablation study (Table 12 and Table 11), this diversity often comes at the cost of quality, because the semantics are liable to significant alterations.

F Large δ Explanation

In comparison to the image domain or the addition of a static δ within the word embedding space, word substitutions in the embedding space incorporate a substantially large, word pair-specific δ , which is challenging to both predict and pre-set

Exploring V	Exploring Word Substitution Overlap By Word Embedding									
	Attac	Attack Method (Word Embedding)								
Attack Method (Word Embedding)	Counter-Fitted	WordNET	Contextualized	Glove						
Counter-Fitted	100%	1.6% (23.4%)	3.6% (38%)	10.4% (73%)						
WordNET	1.6% (23.4%)	100%	2% (11.3%)	2.4% (22%)						
Contextualized	3.6% (38%)	2% (11.3%)	100%	9% (81.8%)						
Glove	10.4% (73%)	2.4% (22%)	9% (81.8%)	100%						

Table 6: Word substitution overlap by word embedding.

(as illustrated in Figure 4). This potentially exacerbates the divergence between the base domain and the adversarial domain could potentially explain the high starting Wasserstein distance. It might also shed light on the considerable improvement in post-attack accuracy following the minimization of L_{Dist} .

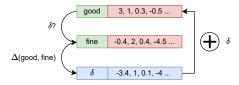


Figure 4: Doing a word substitution is the same as adding a large δ of fixed size to each word pair. Normally in adversarial training δ is set to 0.5, this, in comparison, is a small perturbation.

G Vocabulary and Word Substitution Overlap

In this section, we emphasize the significant overlap in vocabulary and dictionaries among popular word embeddings (see Table 6). However, we observe a limited overlap in potential word substitutions on a per-word basis (see Table 7). Assuming we have two vocabularies V_1 and V_2 with $W_1 = W_2 = W$ overlapping tokens, each token W has a set of potential token substitutions denoted as \boldsymbol{W}' , where \boldsymbol{W}_1' is unlikely equal to \boldsymbol{W}_2' since these token substitutions are sourced by independent word substitution algorithms or data structures. To calculate the word substitutions overlap, we measure the Jaccard index J using the formula: $J = \frac{|W_1' \cap W_2'|}{|W_1' \cup W_2'|}$. We then compute the average result for each word. Table 7 also highlights the J for the W that achieved the highest overlap across the vocabulary in brackets.

	Voca	bulary/Dictionary	overlap by word em	bedding types	
			Word Embed	lding Overlap	
		Counter-Fitted	WordNET	Contextualized	Glove
Word Embeddings	Number of tokens or words	65713	147306	30522	400000
			31233	20994	62951
Counter-Fitted	65713	65713	(21.2% WordNet)	(68.8% Context)	(15.73% Glove)
			(47.5% Counter)	(31.9% Counter)	(95.79% Counter)
		31233		14510	55666
WordNET	147306	(21.2% WordNet)	147306	(9.85% WordNet)	(37.78 WordNet)
		(47.5% Counter)		(47.5% Context)	(13.9 Glove)
		20994	14510		22877
Contextualized	30522	(68.8% Context)	(47.5% Context)	30522	(75% Context)
		(31.9% Counter)	(9.85% WordNet)		(5.7% Glove)
		62951	55666	22877	
Glove	400000	(15.73% Glove)	(13.9 Glove)	(5.7% Glove)	400000
		(95.79% Counter)	(37.78 WordNet)	(75% Context)	

Table 7: Overlap between vocabulary. Percentage in brackets represents the percentage overlap of the union over the original vocabulary.

H Distance measures

H.0.1 MMD

The general equation for the maximum mean discrepancy (MMD) distance is often described mathematically as the following:

$$MMD(P,Q) = \|\mathbb{E}_{x \sim P}[\varphi(f(x))]$$
 (4)

$$- \mathbb{E}_{y \sim Q}[\varphi(f(y))] \|^2 \quad (5)$$

Where \mathbb{E} denotes the expected value, x and y are samples drawn from distributions P and Q, respectively, φ is a kernel function that maps the data into a high-dimensional feature space, f_{θ} is an optional feature extractor, and $||.||^2$ is the squared norm of the difference between the two expected values.

In our case, we use f_{θ} and is set to a sequence classifier. We therefore define $f_{\theta}(x) = h^A$ and $f_{\theta}(y) = f_{\theta}(\hat{x}) = h^B$. Where in this case both h^A and h^B are sampled from distributions H^A and H^B respectively.

$$MMD(H^A, H^B) = \left\| \mathbb{E}_{h^A \sim H^A} [\varphi(h^A)] - \mathbb{E}_{h^B \sim H^B} [\varphi(h^B)] \right\|^2$$
 (6)

We then set φ to be a rbf kernel.

$$\begin{split} MMD(H^A, H^B) &= \left\| \mathbb{E}_{h^A \sim H^A}[h^A] \right. \\ &- \left. \mathbb{E}_{h^B \sim H^B}[h^B] \right\|^2 \quad \ \ (7) \end{split}$$

H.0.2 CORAL

The CORrelation ALignment (CORAL) measures the difference in the second-order statistics of the samples from the two sets. Specifically, it aligns the covariance matrices of the two sets by minimizing the Euclidean norm between them. CORAL requires the covariance matrices to be computable. It can be defined mathematically as follows:

$$CORAL(H^{A}, H^{B}) = \frac{1}{4d^{2}} \|C_{H^{A}} - C_{H^{B}}\|_{F}^{2}$$
 (8)

Where d is the dimensionality of the samples, and C_{H^A} and C_{H^B} are the covariance matrices of the samples from H^A and H^B , respectively. The Frobenius/Euclidean norm is denoted by $\|\cdot\|_F$. The equation measures the distance between the covariance matrices of H^A and H^B after aligning them through matrix square root transformation, and scales the distance by a constant factor.

In the above equation, the covariance matrices are calculated both mathematically and programmatically in the following way:

$$C_{H_A} = \frac{1}{n_A - 1} (H_A^T H_A - \frac{1}{n_A} (1^T H_A)^T (1^T H_A))$$
(9)

$$C_{H_B} = \frac{1}{n_B - 1} (H_B^T H_B - \frac{1}{n_B} (1^T H_B)^T (1^T H_B))$$
(10)

Where n_A/n_B are the number of discrete samples for both the H_A/H_B distributions.

H.0.3 Optimal Transport

There are multiple ways to use optimal transport in the training procedure. One method is first to calculate the p-norm cost matrix C between final representations from the model undergoing base inference H^B and adversarial inference H^A and the transport map T. The transport map is the joint probability between p^{Base} and p^{Adv} . Where p^{Base} and p^{Adv} are the empirical distributions of the base and adversarial datasets in the feature spaces that satisfy $\sum_{i=1}^{L_B} p_i^{Base} = 1$ and $\sum_{j=1}^{L_A} p_j^{Adv} = 1$, often assumed to be uniform and meeting the following conditions.

$$p^{Base} = \sum_{i=1}^{L_B} p_i^{Base} \delta_{h_i^B}, p^{Adv} = \sum_{j=1}^{L_A} p_j^{Adv} \delta_{h_j^A}$$

$$\tag{1}$$

Matrix C is later converted to its entropic regularized version with $K = exp(-C/\varepsilon)$. Together with the optimal transport map, the Sinkhorn algorithm (Cuturi, 2013; Feydy et al., 2018; Feydy, 2020;

Nguyen and Tuan, 2021) iteratively projects K between p^{Base} and p^{Adv} through multiple Sinkhorn iterations. The distance using Sinkhorn is hence defined as:

$$\mathcal{L}_{Sinkhorn} = D(H^B, H^A) = OT(p^{Base}, p^{Adv})$$

$$-\frac{1}{2}OT(p^{Base}, p^{Base})$$

$$-\frac{1}{2}OT(p^{Adv}, p^{Adv})$$
(12)

Where

$$OT(p^{Base}, p^{Adv}) = \sum_{i=1}^{M^B} p_i^{Base} S^B + \sum_{i=1}^{M^A} p_i^{Adv} S^A$$
(13)

 $M^B=M^A$ and S^A and S^B are computed in the aforementioned Sinkhorn iteration. These iterations are further illustrated in Algorithm 1. Sinkhorn iteratively projects the regularised cost matrix K on p^{Base} and p^{Adv} .

Algorithm 1 Sinkhorn loop

Input:Probabilities p^{Base} and p^{Adv} , cost function $C(x_i, y_i)$, Number of iterations N, temperature ε **Output**: Sinkhorn tensors S^A and S^B

1: Initialize $S^A, S^B \leftarrow 0_{R^N}, 0_{R^M}$ 2: **for** Iteration i in N **do** 3: $S^A_i \leftarrow -\varepsilon log \sum_{j=1}^M p^{Adv} exp \frac{1}{\varepsilon} [S^B_j - C(x_i, y_i)]$ 4: $S^B_j \leftarrow -\varepsilon log \sum_{i=1}^N p^{Base} exp \frac{1}{\varepsilon} [S^A_i - C(x_i, y_i)]$ 5: **end for**

I Alternative adversarial training formulations

There are numerous loss functions that have been demonstrated to enhance the adversarial robustness of various models. However, all of the functions presented in Table 8 have been shown to be ineffective in the language domain according to (Wang et al., 2020a). In our work, we introduce a new regularizer, which has shown empirical effectiveness on language-related problems.

I.1 Training hyper-parameters

Table 9 outlines the parameters pertaining to Table 2. The 'Freeze layers' section emphasizes that the initial 11 layers of the models were frozen, serving

Defense Method	Loss Function
Standard	$\lambda_0 \cdot CE(f_{cls}(x,\cdot),y) + \lambda_1 \cdot CE(f_{cls}(\hat{x},\cdot),y)$
TRADES (Zhang et al., 2019)	$\text{CE}(f_{\text{cls}}(x,\cdot),y) + \lambda \cdot f_{\text{cls}}(x,\cdot) - f_{\text{cls}}(\hat{x},\cdot) _k$
MMA (Ding et al., 2020)	$CE(f_{cls}(x,\cdot),y) \cdot 1(\phi(x) \neq y) + CE(f_{cls}(\hat{x},\cdot),y) \cdot 1(\phi(x) = y)$
MART (Wang et al., 2020b)	$BCE(f_{cls}(\hat{x},\cdot),y) + \lambda \cdot KL(f_{cls}(x,\cdot) \ f_{cls}(\hat{x},\cdot)) \cdot (1 - f_{cls}(x,y))$
CLP (Kannan et al., 2018)	$CE(f_{cls}(x,\cdot),y) + \lambda \cdot f_{cls}(x,\cdot) - f_{cls}(x_0,\cdot) _k$
SemRoDe (Ours)	$CE(f_{cls}(x,\cdot),y) + \lambda \cdot \frac{1}{ \mathcal{B} } \sum_{\mathcal{B} \subset \mathcal{D}} Dist(f_{pool}(t(\mathcal{X}_B)), f_{pool}(t(\mathcal{X}_A)))$

Table 8: Defense Methods and Loss Functions

as a feature extractor. This approach allows us to concentrate on aligning the high-level features during the training process.

Model	Dataset	Method	Base Lambda	Adv Lambda	Dist Lambda	Data ratio	LR	Freeze Layers
		Vanilla	1	0	0	0.1	2e-5	False
		TextFooler + Adv Aug	1	1	0	0.1	2e-5	False
		TextFooler + Adv Reg	1	1	0	0.1	2e-5	False
	AGNEWS	A2T	1	1	0	1	2e-5	False
		FreeLB++	0	1	0	1	2e-5	False
		TextFooler + MMD	1	0	1	0.1	2e-5	True
BERT		Vanilla	1	0	0	0.1	2e-5	False
DEKI	MR	TextFooler + Adv Aug	1	1	0	0.1	2e-5	False
		TextFooler + Adv Reg	1	1	0	0.1	2e-5	False
		A2T	1	1	0	1	2e-5	False
		FreeLB++	0	1	0	1	2e-5	False
		TextFooler + MMD	1	0	1	0.1	2e-5	True
		Vanilla	1	0	0	0.1	2e-5	False
		TextFooler + Adv Aug	1	1	0	0.1	2e-5	False
		TextFooler + Adv Reg	1	1	0	0.1	2e-5	False
	AGNEWS	A2T	1	1	0	1	2e-5	False
		FreeLB++	0	1	0	1	2e-5	False
RoBERTa		TextFooler + MMD	1	0	1	0.1	2e-5	True
		Vanilla	1	0	0	0.1	2e-5	False
		TextFooler + Adv Aug	1	1	0	0.1	2e-5	False
		TextFooler + Adv Reg	1	1	0	0.1	2e-5	False
	MR	A2T	1	1	0	1	2e-5	False
		FreeLB++	0	1	0	1	2e-5	False
		TextFooler + MMD	1	0	1	0.1	2e-5	True

Table 9: Training parameters for Table 2

I.2 Output layer architecture

For both BERT and RoBERTa, we extract the output features from each token, which are, in our case, the dimension of 128*768, and pool them with f_{θ}^{pool} along the first dimension. This process results in an output feature vector of shape 768, which encapsulates the information in the whole input. This vector is subsequently used for the \mathcal{L}_Dist regularizer and passed to f_{θ}^{cls} for classification. The f_{θ}^{cls} is configured to a single linear layer. We adopted this architecture due to the small dataset sizes used in our experiments.

I.3 Computational experiments

The experiments were conducted on a server with 8 Nvidia Tesla v100-sxm2-32gb GPUs. For all our tests, to ensure reproducibility when training or performing adversarial attacks, we set the seed to 765, one of the two seeds used in the TextAttack framework (Morris et al., 2020). For data sampling and shuffling, we set the seed to 42, the same as TextDefender (Li et al., 2021). We perform each experiment once where we use 500 adversarial samples to evaluate the model's robustness, this is similar to previous work.

J Ablation Studies

The default setting of N=50, $\epsilon=0.5$ and $\lambda=1$, to our knowledge, gives the best results.

J.1 Regularizer λ strength

The \mathbf{L}_{Dist} regularizer's strength has a positive effect on robust accuracy at strengths of 0.5/1, after which it tends to decrease. The robust accuracy for the vanilla model is significantly lower, clocking in at 13.8% (Table 10).

Table 10: Ablation study for λ on \mathcal{L}_{Dist}

Lambda	TextFooler							
Lambua	CA (↑)	AUA (↑)	ASR (↓)					
0	86.0	13.8	83.95					
0.1	86.0	31.8	63.02					
0.5	85.8	39.6	53.85					
1	85.8	39.4	54.08					
5	85.4	34.4	59.72					
10	85.6	31.8	62.85					

J.2 Attack strength (Attacking)

In this experiment, the SemRoDe macro model has been trained on TextFooler with N=50, but is subsequently attacked with TextFooler values ranging from N=1 to N=150. This is to compare its robust performance with that of the vanilla model.

As the value of N increases, the robustness of the vanilla model decreases. However, upon reaching N=150 - an amount considerably higher than the typically used N=50 - the performance between the two models converges. At this point, the robustness of the vanilla model remains invariant at 12%, while the SemRoDe macro model stabilizes at 32%, clearly exhibiting superior robustness with increased N.

J.3 Ablation ϵ

The hyperparameter ϵ determines the maximum angular semantic similarity that a valid adversarial sample must maintain. A small ϵ results in a high semantic similarity threshold, as defined by the equation $w=1-\frac{\epsilon}{\pi}$. It's important to note that ϵ is constrained by the bounds $(0,\pi)$

Table 11: Ablation study on the attacker's number of word substitutions per word N

Attacker N (Epsilon)	Vanilla			TextFooler + MMD (SemRoDe)			
	CA (↑)	AUA (↑)	ASR (↓)	CA (†)	AUA (↑)	ASR (↓)	
1	86.6	75.8	12.47	85.8	75.2	12.35	
5	86.6	44.6	48.5	85.8	56.2	34.5	
10	86.6	33.8	60.97	85.8	51.8	39.63	
50	86.0	13.8	83.95	85.8	39.4	54.08	
100	86.6	12.0	86.14	85.8	32.6	62.0	
150	86.6	12.0	86.14	85.8	32.6	62.0	

Table 12: Ablation study on the attacker's angular similarity ϵ

Attacker ε (Angular Similarity)	Vanilla			TextFoo (SemRo	oler + MMI (De))
	CA (†)	AUA (↑)	ASR (↓)	CA (↑)	AUA (↑)	ASR (1)
$\pi/96$	86.6	62.2	28.18	85.8	70.4	17.95
$\pi/48$	86.6	62.2	28.18	85.8	70.4	17.95
$\pi/24$	86.6	62.2	28.18	85.8	70.4	17.95
$\pi/12$	86.6	40.4	53.35	85.8	54.2	36.83
$\pi/6$	86.6	14.0	83.83	85.8	39.0	54.55
$\pi/3$	86.6	13.6	84.3	85.8	38.4	55.24
$\pi/2$	86.6	13.6	84.3	85.8	38.4	55.24
$2 \cdot \pi/3$	86.6	13.6	84.3	85.8	38.4	55.24
$5 \cdot \pi/6$	86.6	13.6	84.3	85.8	38.4	55.24
π	86.6	13.6	84.3	85.8	38.4	55.24

J.4 White-box attacks

We also investigate the performance of our technique when an attacker uses gradient information to identify word substitutions in a white-box attack strategy, as described in (Ebrahimi et al., 2018). Our regularizer, which aligns distributions, enhances robustness, especially when compared to standard adversarial training using the same dataset, as shown in Table 13.

Table 13: SemRoDe's robustness to white-box attacks on BERT-MR

Approach	CA (†)	AUA (↑)	ASR (↓)
Baseline	86.6	55.6	35.8
TextFooler + AT	85.8	58.6	31.7
TextFooler + MMD	86.0	67.6	21.4

J.5 Adaptive attacks

This section analyzes the threat model wherein an attacker knows that the model has been trained on SemRoDe, and is therefore robust to word substitutions. In response, the attacker adopts an adaptive attack strategy, such as that described in (Tramer et al., 2020). We initiate our adaptive attack by posing the question: How might someone compromise the system, given their understanding of our defenses?

To establish our counter-strategy, we commence by: (1) looking for a new objective, through which the optimization process may be effective in generating adversarial samples. Subsequently, (2) we look for an appropriate method to optimize this objective and uncover adversarial examples, lastly (3) we iterate on our new findings to perform better attacks. In the context of NLP classification, our primary goal, which is optimizing for untargeted misclassification, remains the same. Nevertheless, this objective can be changed to that of targeted misclassification if the task has more than two classes. For the purposes of this section's experimentation, we focus on binary classification with the MR dataset.

For the second strategy (2), although our system is not designed for this, a natural choice might be character insertions. To evaluate against these adaptive attacks, we apply the character insertion method described in (Li et al., 2019), and additionally consider the punctuation insertion techniques put forth in (Formento et al., 2023). Remarkably, SemRoDe enhances its robustness to character insertion attacks without training on any specific data points (Table 14), a finding that potentially reinforces the theory that adversarial attacks originating in the token space reside in a different distribution to that of normal samples.

Proceeding to the next step (3), we repeat the process, now informed by insights from the previous step. Considering that our algorithm remains robust against character insertions, it is possible that the robust adversarial training method we employ can detect the sequence in which words are substituted during an attack. Throughout the training phase, we utilized a greedy search strategy with word replacement to create adversarial examples. This approach enhances the efficiency of greedy search by initially ranking words based on their importance as determined by saliency, attention score, or the impact on classification confidence when removed. The greedy search then prioritizes these words for substitution. To further assess the robustness of our system, we investigate how it performs when the attacker adopts a different optimization strategy, building upon step (2).

For the refined approach (2), we explore a suite of alternative algorithms to traverse the optimization landscape, opting for conventional greedy search, particle swarm optimization (Zang et al., 2020), and beam search instead of greedy search enriched with word replacement (Table 15).

Lastly, we reflect on our findings on how the defence failed, what we learned from it, and potential improvements. We demonstrate that our technique, which aligns distributions, outperforms the use of adversarial training with a regularizer, when an attacker engages in an adaptive attack strategy. However, we do note a significant drop in robust accuracy when changing the optimization strategy. This shows that there may be limitations when generating data through a specific optimization strategy, such as a greedy search paired with word replacement. To enhance performance across various attack optimization strategies, it might be better to identify an optimization method superior to the current greedy search with word replacement. A more comprehensive and diverse range of samples could be achieved by incorporating a wider set of word substitutions, occurring at various positions within the sentence and in a different order. This approach could significantly increase the diversity of the data.

Table 14: Initial testing on adaptive adversarial attacks. We explore character and punctuation insertions. The results are on MR and BERT.

A	Cha	racter Inse	rtions	Punctuation Insertions					
Approach	CA (↑) AUA (↑)		ASR (↓)	CA (†)	AUA (↑)	ASR (↓)			
Baseline	86.6	48.0	44.57	86.6	36.0	58.43			
TextFooler + AT	85.8	45.8	46.62	85.8	34.6	59.67			
TextFooler + MMD	86.0	58.8	31.63	86.0	51.0	40.7			

K Extended Computation time

In this section, we investigate the GPU computation time required for generating the adversarial training set and for training the model with this augmented dataset. Data augmentation (TextFooler + AUG) emerges as the fastest method. Given that the augmented data constitutes only 10% of the original dataset, the incremental cost during training is minimal. Consequently, data augmentation entails a training duration that is approximately 10% longer than that of the baseline model.

The Adversarial Training techniques TextFooler + AT, A2T, and TextFooler + MMD (SemRoDe), work by first creating an adversarial training set. The lower computation times between TextFooler and A2T show that data generation with TextFooler is more computationally efficient than with A2T. Meanwhile, with respect to the training process, these methods exhibit similar timeframes, approximately doubling the duration compared to baseline training. This increase is attributable to the necessity of sampling and conducting inference using the adversarial dataset at each base training iteration.

We also considered embedding perturbation techniques such as FreeLB++, InfoBERT and DSRM. These approaches involve modifying the input

through multiple PGD steps at every training iteration. To match the performance of the baseline, as detailed in the implementation from TextDefender (Li et al., 2021). Specifically, we applied the gradient perturbation 15 times for InfoBERT, 30 times for FreeLB++, and once for DSRM per iteration. The accumulation of these multiple PGD steps across a comprehensive dataset significantly extends the training duration. Table 4 provides a comparative analysis of the computational times of the different methods.

L Distinction between GloVe and Counter-Fitted GloVe embeddings

The word embeddings used in this study are GloVe embeddings. GloVe (Pennington et al., 2014) embeddings are generated using a selfsupervised algorithm that extracts global wordword co-occurrence statistics from a given corpus. However, to address certain limitations of plain GloVe embeddings, new authors introduced Counter-Fitted GloVe embeddings (Mrkšić et al., 2016). These counter-fitted embeddings aim to mitigate issues arising from the expectation of semantic similarity, which sometimes results in conceptual associations and anomalies within the generated embedding clusters. These anomalies may include clusters containing antonyms instead of synonyms, or dissimilar words that typically appear in similar contexts, such as east/west/north/south.

Counter-fitted embeddings inject both synonym and anonym information into the original GloVe embeddings, making them more suitable for word substitution attacks. In the context of this research, the original TextBugger paper employed GloVe embeddings, but within the TextAttack framework, the implementation of TextBugger utilizes Counter-Fitted GloVe embeddings. The experiments conducted for this study were performed using the original TextBugger algorithm with GloVe embeddings as the baseline for comparison, while TextFooler utilizes the Counter-Fitted GloVe embeddings.

M Extended Feature space plots

Figures 5, 6 present the t-SNE visualizations of MR without marginal distributions, with the corresponding plots showcased in Figure 2. Meanwhile, Figures 7, 8, 9, 10 display the t-SNE and marginal distributions for AG-News. Figure 11 illustrates the reduction in distances for AG-News, and Figure 12 depicts the decreasing distances for SST2.

Table 15: Second testing on adaptive adversarial attacks. We explore multiple optimization strategies. The results are on MR and BERT.

Train method	Particle swarm optimization				Beam		Greedy Search			
(Defense)					Search					
	CA (†)	AUA (↑)	ASR (↓)	CA (†)	AUA (†)	$ASR (\downarrow)$	CA (†)	AUA (†)	ASR (↓)	
Baseline	86.6	13.6	84.3	86.6	15.6	81.99	86.6	10.2	88.22	
TextFooler + AT	85.8	25.6	70.16	85.8	23.6	72.49	85.8	12.6	85.31	
TextFooler + MMD	86.0	38.6	55.12	86.0	28.2	67.21	86.0	27.4	68.14	

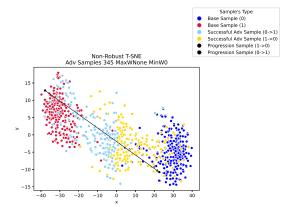


Figure 5: Non-Robust model TSNE.

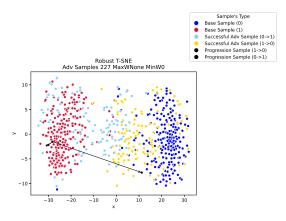


Figure 6: Robust model TSNE.

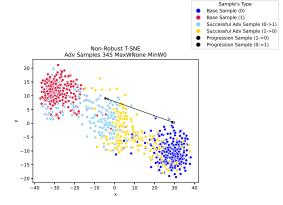


Figure 7: Non-Robust model TSNE.

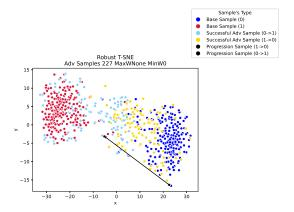


Figure 8: Robust model TSNE.

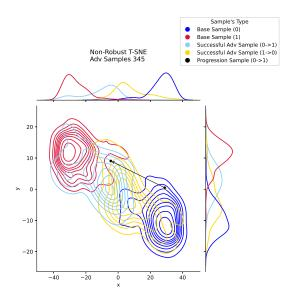


Figure 9: Non Robust model TSNE with marginal distributions.

N Qualitative Samples

Table 16 showcases two examples that are progressively perturbed through word substitutions performed by TextFooler.

O Extended SemRoDe results

We also test on RoBERTAa and AGNEWS in Table 17.

Sample Type	Model	Number of Word Substitutions	d Sample (MR Sentiment classification)								
Positive Sentiment to Negative Sentiment											
BERT Base	Base Sample (1)	0	buy is an accomplished actress, and this is a big, juicy role.								
DEKI Dasc	Successful Adv Sample (1 to 0)	1	buy is an accomplished actress, and this is a big, fecund role.								
	Base Sample (1)	0	buy is an accomplished actress, and this is a big, juicy role.								
BERT Robust	Base Sample (1)	1	absorbing is an accomplished actress, and this is a big, juicy role.								
DEKI KOOUSI	Base Sample (1)	2	absorbing is an accomplished actress, and this is a momentous, juicy role.								
	Successful Adv Sample (1 to 0)	3	absorbing is an accomplished actress, and this is a momentous, juicy liability.								
		Negative	Sentiment to Positive Sentiment								
BERT Base	Base Sample (0)	0	you'll just have your head in your hands wondering why lee's character didn't just go to a bank manager and save everyone the misery .								
	Base Sample (0)	1	you'll just have your head in your veins wondering why lee's character didn't just go to a bank manager and save everyone the misery.								
	Successful Adv Sample (0 to 1)	2	you'll just obtain your head in your veins wondering why lee's character didn't just go to a bank manager and save everyone the misery.								
	Base Sample (0)	0	you'll just have your head in your hands wondering why lee's character didn't just go to a bank manager and save everyone the misery .								
BERT Robust	Base Sample (0)	1	you'll just have your head in your hands wondering why lee's character didn't just go to a bank warden and save everyone the misery .								
	Base Sample (0)	2	you'll just have your head in your hands wondering why lee's character didn't just go to a southwest warden and save everyone the misery.								
	Base Sample (0)	3	you'll just have your head in your hands wondering why lee's idiosyncrasies didn't just go to a southwest warden and save everyone the misery.								
	Base Sample (0)	4	you'll just have your head in your veins wondering why lee's idiosyncrasies didn't just go to a southwest warden and save everyone the misery .								
	Successful Adv Sample (0 to 1)	5	you'll just have your head in your veins wondering why lee's idiosyncrasies didn't just go to a southwest warden and save everyone the miseries .								

Table 16: Qualitative examples showing a sample being perturbed in both the base model and our robust model. Positive to Negative Sentiment (Figures 2 (Top and Bottom), 5 and 6). Negative to Positive Sentiment (Figures 7,9, 8, 10).

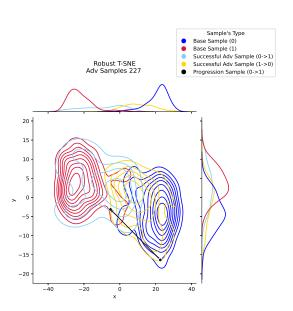
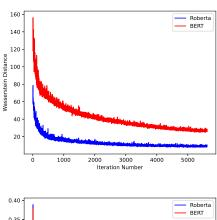


Figure 10: Robust model TSNE with marginal distributions.



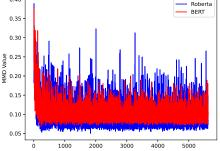
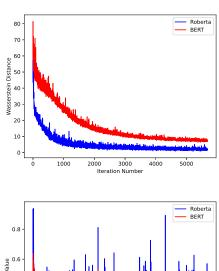


Figure 11: OT (Top) MMD (Bottom) response over iterations for AGNEWS

Model	Dataset	Train method	DWWC				Test Method BERTAttack TextFooler						TextBugge	
Model	Dataset	(Defense)	PWWS (WordNot)						(6			(9	TextBugge Sub-W Glo	
			(WordNet) $CA (\uparrow) AUA (\uparrow) ASR (\downarrow)$		(Contextual) CA (↑) AUA (↑) ASR (↓)			(Counter Fitted) CA (↑) AUA (↑) ASR (↓)			CA (†) AUA (†) ASR (↓)			
		Vanilla	96.2	56.2	41.58	96.2	45.8	52.39	96.2	30.4	68.4	96.0	41.4	56.88
		TextFooler + Adv Aug	95.4	66.4	30.4	95.4	49.6	48.01	95.4	51.6	45.91	95.4	50.6	46.96
		TextFooler + Adv Reg	96.4	71.2	26.14	96.4	[55.4]	42.53	96.4	58.4	39.42	96.4	56.4	41.49
		A2T InfoBERT	96.4	58.0	39.83 27.29	96.4 96.0	45.2 59.6	53.11 37.92	96.4 96.0	41.6 49.2	56.85	96.4 96.0	43.6 55.8	54.77 41.88
	AGNews	FreeLB++	96.0 95.4	69.8 73.8	22.64	96.0 95.4	59.6 54.8	42.56	95.4	52.8	48.75 44.65	96.0 95.4	55.8 51.6	45.91
	Aditens	DSRM	94.6	55.4	41.44	94.6	48.8	48.41	94.6	37.4	60.47	94.6	47.6	49.68
		PWWS + MMD (SemRoDe)	96.2	45.0	53.22	96.2	44.4	53.85	96.2	35.0	63.62	95.6	43.2	54.81
		BERTAttack + MMD (SemRoDe)	95.8	[75.4]	21.29	95.8	73.0	23.8	95.6	(68.0)	28.87	95.6	(73.2)	23.43
		TextBugger + MMD (SemRoDe)	95.6	(75.6)	20.92	95.6	73.0	23.64	95.6	[67.8]	29.08	95.6	[73.0]	23.64
		TextFooler + MMD (SemRoDe) Vanilla	95.6 94.0	77.0 20.2	19.46 78.51	95.6 94.0	(72.6)	24.06 66.38	95.6 94.0	69.4 11.4	27.41 87.87	95.6 94.0	74.2 2.8	22.38 97.02
		TextFooler + Adv Aug	94.0	27.4	70.85	94.0	33.0	64.89	94.0	18.4	80.43	94.0	4.2	95.53
		TextFooler + Adv Reg	94.6	23.4	75.26	94.6	33.0	65.12	94.6	18.4	80.55	94.6	4.6	95.14
		A2T	94.0	22.8	75.74	94.0	38.8	58.72	94.0	16.0	82.98	94.0	5.0	94.68
		InfoBERT	92.6	27.4	70.41	92.6	32.2	65.23	92.6	15.8	82.94	92.6	4.0	95.68
BERT	SST-2	FreeLB++ DSRM	90.8 93.0	28.8 23.8	68.28	90.8 93.0	35.0	61.45	90.8 93.0	16.8	81.5 70.54	90.8 93.0	4.4	95.15
		PWWS + MMD (SemRoDe)	93.0	(41.6)	74.41 55.65	93.8	41.6 59.2	55.27 36.89	93.8	(43.8)	53.3	93.8	(30.2)	88.17 67.8
		BERTAttack + MMD (SemRoDe)	94.2	43.6	53.72	94.2	(58.2)	38.22	94.2	49.0	47.98	94.2	33.2	64.76
		TextBugger + MMD (SemRoDe)	94.2	31.4	66.67	94.2	48.8	48.2	94.2	32.6	65.39	93.8	18.6	80.17
		TextFooler + MMD (SemRoDe)	94.2	[40.4]	57.11	94.2	[55.4]	41.19	94.2	[40.2]	57.32	94.2	[25.0]	73.46
		Vanilla	86.0	21.2	75.35	86.0	32.6	62.09	86.0	13.8	83.95	86.0	5.8	93.26
		TextFooler + Adv Aug	85.6	21.0	75.47	85.6	31.6	63.08	85.6	11.8	86.21	85.6	4.0	95.33
		TextFooler + Adv Reg A2T	86.8 86.8	25.8 18.0	70.28 79.26	86.8 86.8	34.2 32.6	60.6 62.44	86.8 86.8	18.4 13.8	78.8 84.1	86.4 86.8	8.0 3.8	90.74 95.62
		InfoBERT	82.6	31.4	61.99	82.6	34.6	58.11	82.6	19.6	76.27	82.6	6.8	91.77
	MR	FreeLB++	84.2	26.6	68.41	84.2	32.4	61.52	84.2	16.4	80.52	84.2	3.8	95.49
		DSRM	87.6	25.6	70.78	87.6	32.6	62.79	87.6	20.0	77.17	87.6	11.0	87.44
		PWWS + MMD (SemRoDe)	86.0	37.0	56.98	86.0	[45.8]	46.74	86.0	38.2	55.58	86.0	28.2	67.21
		BERTAttack + MMD (SemRoDe)	85.8 85.8	38.2 [37.4]	55.48 56.41	85.8 85.8	(46.6) 47.6	45.69 44.52	85.8 85.8	40.0	53.38 54.08	85.8 85.8	29.4 (28.8)	65.73 66.43
		TextBugger + MMD (SemRoDe) TextFooler + MMD (SemRoDe)	85.8	(37.4)	55.94	85.8	44.6	48.02	85.8	(39.4) [39.0]	54.55	85.8	[28.6]	66.67
		Vanilla	95.8	49.8	48.02	95.8	45.6	52.4	95.8	32.2	66.39	95.8	44.8	53.24
		TextFooler + Adv Aug	95.4	63.0	33.96	95.4	51.4	46.12	95.4	50.6	46.96	95.4	51.8	45.7
		TextFooler + Adv Reg	95.4	67.2	29.56	95.4	57.6	39.62	95.4	60.0	37.11	95.4	60.0	37.11
		A2T	94.8	61.2	35.44	94.8	49.8	47.47	94.8	46.8	50.63	94.8	50.8	46.41
	AGNews	InfoBERT FreeLB++	95.6 96.0	63.4 70.0	33.68 27.08	95.6 96.0	62.8 64.8	34.31 32.5	95.6 96.0	41.0 46.4	57.11 51.67	95.6 96.0	55.6 59.6	41.84 37.92
	AGNews	DSRM	95.8	64.6	32.71	96.0	57.2	40.42	96.0	40.4	58.12	96.0	53.4	44.38
		PWWS + MMD (SemRoDe)	95.4	(72.4)	24.11	95.4	70.6	26.0	95.4	(63.0)	33.96	95.4	(70.0)	26.62
		BERTAttack + MMD (SemRoDe)	95.4	74.8	21.59	95.4	72.8	23.69	95.4	70.8	25.79	95.4	61.6	35.43
		TextBugger + MMD (SemRoDe)	95.4	71.2	25.37	95.4	(71.6)	24.95	95.4	[61.4]	35.64	95.4	[69.4]	27.25
		TextFooler + MMD (SemRoDe)	95.6	[71.4]	25.31	95.6	[70.8]	25.94	95.6	61.2	35.98	95.6	70.0	26.78
		Vanilla TextFooler + Aug	94.2 93.0	25.0 35.8	73.46 61.51	94.2 93.0	38.4 38.2	59.24 58.92	94.2 93.0	14.2 29.2	84.93 68.6	94.2 93.0	6.6 12.4	92.99 86.67
		TextFooler + AT	93.8	30.6	67.38	93.8	34.8	62.9	93.8	21.6	76.97	93.8	4.8	94.88
		A2T	93.6	20.6	77.99	93.6	32.8	64.96	93.6	14.0	85.04	93.6	3.6	96.15
		InfoBERT	95.6	39.0	59.21	95.6	44.0	53.97	95.6	34.0	64.44	95.6	18.6	80.54
RoBERTa	SST2	FreeLB++	95.4	34.8	63.52	95.4	36.2	62.05	95.4	23.8	75.05	95.4	10.4	89.1
		DSRM	94.4	30.2 50.0	68.01	94.4	42.4 59.6	55.08	94.4	24.8 50.2	73.73	94.4	14.4 34.8	84.75
		PWWS + MMD (SemRoDe) BERTAttack + MMD (SemRoDe)	93.8	(47.2)	46.7 49.68	93.8	[53.2]	36.46 43.28	93.8	40.6	46.48 56.72	93.8	27.6	62.9 70.58
		TextBugger + MMD (SemRoDe)	93.8	45.6	51.39	93.8	[53.2]	43.28	93.8	[40.8]	56.5	93.8	[32.2]	65.67
		TextFooler + MMD (SemRoDe)	94.2	[47.0]	50.11	94.2	(59.2)	37.15	94.2	(46.6)	50.53	94.2	(32.4)	65.61
		Vanilla	89.6	24.0	73.21	89.6	33.2	62.95	89.6	12.0	86.61	89.6	5.0	94.42
		TextFooler + Adv Aug	90.0	30.4	66.22	90.0	36.0	60.0	90.0	21.4	76.22	90.0	9.0	90.0
		TextFooler + Adv Reg	90.8	31.8	64.98	90.8	34.6	61.89	90.8	21.0	76.87	90.8	9.4	89.65
		A2T InfoBERT	92.0 89.2	24.2 30.4	73.7 65.92	92.0 89.2	28.8 29.4	68.7 67.04	92.0 89.2	15.0 19.4	83.7 78.25	92.0 89.2	4.4 4.4	95.22 95.07
	MR	FreeLB++	89.2 91.6	30.4 29.4	65.92	89.2 91.6	33.8	63.1	89.2 91.6	20.0	78.25 78.17	89.2 91.6	6.6	95.07
		DSRM	88.4	29.0	67.19	88.4	39.8	54.98	88.4	25.2	71.49	88.4	9.8	88.91
		PWWS + MMD (SemRoDe)	89.4	[53.2]	40.49	89.4	57.8	35.35	89.4	(55.4)	38.03	89.4	(43.2)	51.68
		BERTAttack + MMD (SemRoDe)	89.8	53.6	40.31	89.8	[56.8]	36.75	89.8	46.2	48.55	89.8	56.4	37.19
		TextBugger + MMD (SemRoDe)	89.4	(53.4)	40.27	89.4	(57.2)	36.02	89.4	55.6	37.81	89.4	[42.8]	52.13
		TextFooler + MMD (SemRoDe)	88.8	51.8	41.67	88.8	56.6	36.26	88.8	[54.8]	38.29	88.8	42.2	52.48

Table 17: Extended results: Values in **Bold** represent the highest scores, those in round brackets (*) denote the second highest, and values in square brackets [*] indicate the third highest.



0.8 - 0.6 - 0.2 - 0.2 - 0.2 - 0.2 - 0.2 - 0.2 - 0.2 - 0.3 - 0.3 - 0.4 - 0.2 - 0.2 - 0.3 -

Figure 12: OT (Top) MMD (Bottom) response over iterations for SST2