ConvoFusion: Multi-Modal Conversational Diffusion for Co-Speech Gesture Synthesis

Muhammad Hamza Mughal^{1,2} Rishabh Dabral¹ Ikhsanul Habibie¹ Lucia Donatelli³ Marc Habermann¹ Christian Theobalt^{1,2}

¹Max Planck Institute for Informatics, SIC ²Saarland University ³Vrije Universiteit Amsterdam

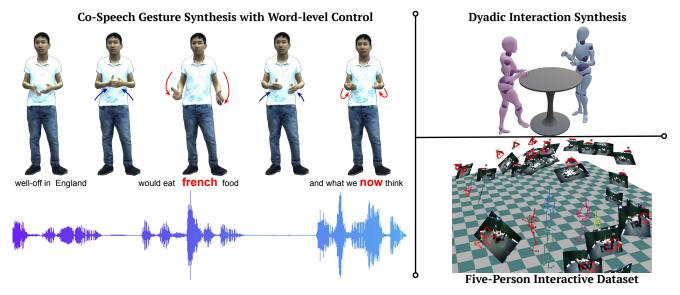


Figure 1. Our CONVOFUSION approach generates body and hand gestures in monadic and dyadic settings, while also offering advanced control over textual and auditory modalities in speech. Lastly, we introduce the DND GROUP GESTURE dataset, show-casing rich interactions with co-speech gestures between five participants. Motions rendered using ASH [57].

Abstract

Gestures play a key role in human communication. Recent methods for co-speech gesture generation, while managing to generate beat-aligned motions, struggle generating gestures that are semantically aligned with the utterance. Compared to beat gestures that align naturally to the audio signal, semantically coherent gestures require modeling the complex interactions between the language and human motion, and can be controlled by focusing on certain words. Therefore, we present CONVOFUSION, a diffusion-based approach for multi-modal gesture synthesis, which can not only generate gestures based on multi-modal speech inputs, but can also facilitate controllability in gesture synthesis. Our method proposes two guidance objectives that allow the users to modulate the impact of different conditioning modalities (e.g. audio vs text) as well as to choose certain words to be emphasized during gesturing.

Our method is versatile in that it can be trained either for generating monologue gestures or even the conversational gestures. To further advance the research on multi-party interactive gestures, the DND GROUP GESTURE dataset is released, which contains 6 hours of gesture data showing 5 people interacting with one another. We compare our method with several recent works and demonstrate effectiveness of our method on a variety of tasks. We urge the reader to watch our supplementary video at our website.

1. Introduction

Gestures are one of the fundamental ways of expression and can significantly enhance the interpretation of the verbally communicated utterance [32]. As our society integrates multi-billion parameter large-language-model (LLMs) [69, 83] into our workflows and daily lives, it is only natural to consider ways to augment the LLM based on spoken language alone with *non-verbal* information essential to interpreting such language. Towards this goal, speech and text-based gesture generation approaches have come a long way from symbolically representing gestures [8, 9] in a rule-based generation framework [35] to the state-of-the-art methods trained on human motion capture data [4, 82, 84].

Yet, while the majority of methods successfully capture *beat gestures* that are prosodically aligned with speech, they lack language-based control over the gesture generation and therefore, struggle to generate precise *semantic gestures* that contribute to the overall meaning of an utterance. This can be attributed to the fact that the motion of beat gestures is temporally well-aligned with the speech signals and generally follows a similar spatial pattern for all speakers and content, therefore, it is easier to model using learning techniques. On the other hand, semantic coherence has a more complex temporal interplay with the words, their meaning and who the individual speaker is.

In this work, we propose CONVOFUSION – a novel controllable gesture synthesis method to generate not only cospeech gestures, but also reactive (and passive) gestures. We follow a latent diffusion approach [13, 62], which has the benefit of learning a jitter-free motion representation. Unlike existing latent diffusion methods [13], we design our motion latents to be time-aware, thus allowing us to learn temporal correlations between motion and speech along with the ability to perform perpetual gesture synthesis.

Our synthesis model supports a variety of input signals (text and audio of the speakers in the conversation) and provides a framework to control them. To enable controllable multi-modal inference of our model, we introduce a novel classifier-free guidance training strategy. More specifically, instead of dropping the entire multi-modal conditioning signal, we show that selectively replacing the modalities with null-vectors facilitates test-time control over each modality. Finally, CONVOFUSION also allows us to enhance the micro-gestures associated with a particular word, thanks to the fine-grained textual guidance. Having the test-time modality control and word-level textual guidance provides us the unique ability to have coarse and fine control of the generated motions; a feature missing in existing gesture synthesis works [4, 26, 75].

One of the goals of our framework is to model the gestures exhibited in a conversational setting. Unfortunately, most existing datasets only contain monologues, as in the TED [77] and SHOW [75] datasets. Even the datasets recorded in conversational setting [47] provide annotations only for one person. To address this, we introduce the DND GROUP GESTURE dataset. It involves five participants playing multiple sessions of Dungeons and Dragons – a popular role-playing game. The dataset comes with high quality full-body motion capture of all the participants, along with multi-channel audio recordings and text transcriptions. Thanks to around 6 hours of capture, the DND

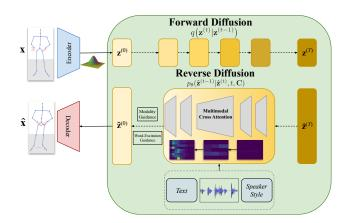


Figure 2. **Overview of the proposed approach.** We generate gestures conditioned on multiple conditioning signals such as text, audio, speaker style, etc. using a latent diffusion approach. During inference, we introduce modality guidance and word-excitation guidance to control the properties of the generated gestures.

GROUP GESTURE dataset allows us to propose a novel approach to generate gestures in a dyadic setting.

In summary, our technical contributions are as follows:

- We propose CONVOFUSION a diffusion-based approach for monadic and dyadic gesture synthesis. We do so not only in the co-speech setting but can also generate passive/reactive gestures.
- Thanks to the proposed coarse and fine-grained guidance, our work investigates ways to incorporate a variety of multi-modal signals and provides a framework to control their influence in the generated gestures.
- We demonstrate how generating gestures in the proposed latent mitigates the jittering artifacts prevalent in the hand-articulations of existing datasets. Unlike existing motion latent diffusion works [13], the proposed timeaware latent representation allows us to perform perpetual gesture synthesis with high synthesis quality.
- This work also introduces the DND GROUP GESTURE dataset, thereby facilitating future research on dyadic and group gesture synthesis.

2. Related Works

As our work draws inspiration from the extensive literature on gesture synthesis and recent works on diffusion-based generative models, we discuss relevant literature from these two perspectives in this section.

2.1. Co-Speech Gesture Synthesis

Co-speech gestures are a unique form of gesture, in which hand and arm movements used to communicate information are temporally synchronized and semantically integrated with speech [52]. While such gestures are thought to contribute to meaning and discourse in the same way as lexical items and intonation patterns, their multi-functional nature makes automatic generation challenging. Non-referential *beat* gestures align with prosodically stressed words and contribute less to overall semantic meaning [32, 54]; such gestures have proved easier to generate [45]. Semantic gestures categorized as *iconic*, *metaphoric*, or *deictic* visually illustrate some aspect of the spoken utterance yet are less patterned between speakers and content; these gestures are more challenging to effectively reproduce [37].

Early works in the field of co-speech gesture synthesis can be divided into rule-based and data-driven techniques. Rule-based methods [10, 11], which usually utilize heuristics, generate gesture combinations with high semantic alignment to speech. [72] provides a comprehensive overview of these methods. However, they produce unnatural and less diverse gesture outputs. To mitigate this problem, early statistical approaches [41, 42] try to model the underlying gesture distribution using data and then predict gestures that are most appropriate for given speech input. However, both rule-based systems and early statistical approaches predict gesture sequence in terms of known gesticulation units, which makes the final output look unnatural and choppy. Therefore, recent data-driven learningbased methods [4-6, 26, 36] employ neural networks to map speech input to a gesture sequence, which allows for perframe gesture prediction, providing an end-to-end solution for speech-to-gesture synthesis. [56] provides an in-depth overview of classical and recent data-driven methods.

Earlier deep-learning-based methods which used CNN [25], RNNs [49, 76, 78] and transformers [6] employed deterministic approaches to predict gestures for the speech input. On the other hand, generative methods offer a better alternative since they can introduce stochasticity in the generation process which leads to diverse outputs. Generative modeling approaches [2, 19, 27, 43, 48, 75] have been used for synthesis resulting in human-like gestures. But, they also suffer from low semantic relation with the speech input because there exists many-to-many relations between speech and gestures and it becomes hard for the generative approaches to realize which gesture is more semantically accurate corresponding to the speech. Therefore, recent approaches [3, 4, 38, 45, 46] try to improve intent's alignment with gesture prediction. Gesture styles are also incorporated in the gesture generation pipeline for personalized gesture synthesis [19, 74].

2.2. Speech Gesture Datasets

As the performance of learning-based methods relies on the quality of its training data, a number of gesture synthesis datasets have been proposed by the community. However, high-quality speech-driven gesture synthesis datasets are typically expensive and tedious to collect as they require hours of speech gesture motion capture (mocap) recordings in a studio setting. Because of these limitations, early works typically involve a single speaker [17, 18]. To collect a large number of training samples, several works have proposed to leverage monocular 3D estimation approaches to obtain the 3D body, face, and hand keypoints [1, 20, 23, 26, 75, 77]. Unfortunately, such monocular estimation results are subpar compared to the standard multi-view mocap approaches and are unsuitable for multi-speaker settings.

To address the lack of large-high-quality data, [47] proposed BEAT, a 76-hour mocap-based speech gesture dataset recorded from 30 different subjects. Unlike BEAT which focused on a single speaker. [40] introduced a high-quality speech gesture dataset that involved multiple speakers, but was limited to two-person conversations. In contrast to previous works, we propose a high-quality speech-gesture dataset involving 5 subjects within a conversation. In addition, different from most mocap-based datasets that use marker-based mocap technologies, we employ a stateof-the-art markerless mocap system to accurately capture the 3D body and hands of multiple speakers without being restricted by body mocap suits. Tab. 1 provides a brief overview of some notable datasets and their qualities. Moreover, we also compare them with the DND GROUP GESTURE dataset we present in this work.

2.3. Diffusion-based Generative Modelling

Diffusion models [30, 66] have demonstrated remarkable potential in the field of generative modeling, consistently delivering impressive results in various synthesis applications [14, 34, 60, 63, 67, 70, 79]. New paradigms like guidance mechanisms [15, 29] and latent diffusion models [61] have been introduced to enhance quality and alignment of diffusion-based synthesis w.r.t given conditionings.

This approach has been extensively applied for conditional human motion synthesis [13, 14, 68, 70]. Similarly, co-speech gesture generation has also greatly benefited from this generative modeling technique. DiffGesture [84] uses a transformer-based diffusion pipeline with an annealed noise sampling strategy for temporally consistent gesture generation. GestureDiffuCLIP [4] employs latent-diffusion models [61] and CLIP [58] based conditioning to improve control over co-speech gesture generation. [67] presents a model to predict the movement of multiple speakers in a social setting. However, contrary to other diffusion-based gesture synthesis approaches, their model focuses on predicting the correctness of the 3D body keypoint trajectory for a few seconds in the future instead of improving the speech-gesture alignment. Instead of simply predicting the motion trajectory, our method proposes a multi-person speech-driven 3D gesture synthesis approach that can be used to predict the 3D reactive body and hand motion between various speakers and listeners within a conversation.

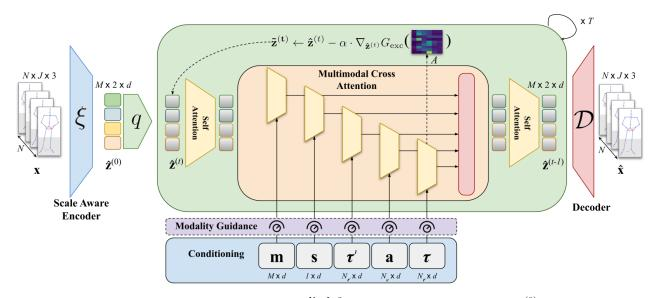


Figure 3. The model schema. Given a training motion $\mathbf{x} \in \mathbb{R}^{N \times J \times 3}$, we first extract its latent encoding $\hat{\mathbf{z}}^{(0)}$ (Sec. 3.1), which is then denoised by a network that incorporates the various modalities in the denoising process. At inference time, the denoised latents are decoded to produce the final generation, $\hat{\mathbf{x}}$ (Sec. 3.2). During this process, our method allows to control the generation through coarse-grained modality guidance or fine-grained word-excitation guidance (Sec. 3.3). Dotted lines represent components used only during inference.

3. Approach

The goal of our method is to generate co-speech gesture sequences for monadic and dyadic settings in correspondence with input speech. A gesture sequence $\mathbf{x} \in \mathbb{R}^{N \times J \times 3}$ consists of N frames of human motion with J articulating 3D joints. The generated gesture motion ought to be consistent with the multi-modal conditioning signal, C, representing the speech and identity-related attributes of the persons in conversation (discussed later in Sec. 3.2).

We design our gesture synthesis method around a latent denoising diffusion probabilistic model (DDPM) framework [62]. The proposed diffusion model is trained to denoise the latent representation of the gesture motions (refer to Sec. 3.1). The generated motion latents can later be decoded using a motion decoder. Unlike existing motion latent diffusion methods [13], we design our latent space in a time-decomposable manner, thereby allowing us to learn fine-grained interplay between motion and speech. Crucially, our method also allows the end-user to *control* the attributes of the generated gestures at inference time (see Sec. 3.3). We now discuss each component in detail. Refer to the supplemental document for a glossary of major notations used in the method explanation.

3.1. Scale-aware Temporal Latent Representation

Instead of directly denoising the raw motion x, our diffusion model operates in the latent space of human motion. Thus, we propose to learn such a latent space with two characteristics: 1) We disentangle the finger motions from the rest of body motions by encoding them into a latent space through separate encoders. 2) Instead of projecting the entire motion into one single latent vector, we encode motion into chunked latents that can be decoded jointly by a decoder.

Decoupled Latent Representations. The articulation of the finger joints is critical to the quality of gesture synthesis. However, the fingers articulate in a significantly different space and scale compared to the rest of the body and naïvely encoding the full-body gestures results in inaccurate reconstruction of hands. We therefore follow prior works that decouple the two sets of joints [21, 22] and represent the motion x as a latent vector $\mathbf{z} = {\mathbf{z}_b, \mathbf{z}_h}$, where $\mathbf{z}_b \in \mathbb{R}^d$ and $\mathbf{z}_h \in \mathbb{R}^d$ are separate encodings of the body and hand motion.

The latent vectors are learned using a VAE framework. The hand and body motions, \mathbf{x}_h and \mathbf{x}_b , are encoded using transformer encoders: $\mathbf{z}_b = \xi_b(\mathbf{x}_b)$, $\mathbf{z}_h = \xi_h(\mathbf{x}_h)$. The latent vectors represent the mean of the distribution, which can be sampled using the reparameterization trick [33] and fed into a decoder to reconstruct the motion $\mathbf{x}'_b = \mathcal{D}_b(\mathbf{z}_b), \mathbf{x}'_h = \mathcal{D}_h(\mathbf{z}_h)$. We train the VAE with the standard reconstruction loss, \mathcal{L}_2 , Bone-length regularization loss \mathcal{L}_{bone} [14] and the KL-Divergence of the latents, \mathcal{L}_{KL} . Additionally, we reduce the jitter in reconstruction proposing a Laplacian regularization term:

$$\mathcal{L}_{lap} = \left\| \mathscr{L}\{\hat{\mathbf{x}}\} - \mathscr{L}\{\mathbf{x}\} \right\|_2 \tag{1}$$

where $\mathscr{L}\{\cdot\}$ is the Laplace transform operator along N frames. Refer to Sec. 5.4 and supplemental for analysis.

Time-Aware Latent Representation. The motion latents learned by the VAE represent a large motion sequence (>100 frames) with a single *d*-dimensional vector. This,

rather coarse, granularity prohibits applications such as perpetual rollout where the motion can be autoregressively decoded with an overlapping window. To enable such applications, we propose to encode shorter motion chunks in the latent z but decode multiple such chunked latents, $\{\hat{z}_i\}_{i=1}^{M}$ together with a single decoder, as shown in Fig. 4.

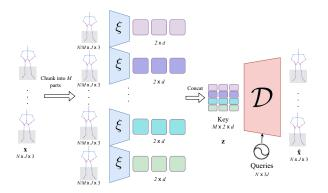


Figure 4. Chunked latent encoding-decoding. We encode a motion of N frames into a sequence of M latent vectors, which are jointly decoded by the decoder D. Encoding into chunked latents allows for perpetual rollout and decoding jointly induces temporal consistency while converting the latents back into motion.

Given a gesture sequence \mathbf{x} , we first split the sequence into M equally sized chunks $\{\mathbf{x}'_i\}_{i=1}^M$, where $\mathbf{x}'_i \in \mathbb{R}^{N/M \times J \times 3}$. Next, each of the chunks \mathbf{x}'_i is encoded in isolation using $\hat{\mathbf{z}}_i = \xi_b(\mathbf{x}'_i)$. However, while decoding, the decoder collectively decodes a sequence of chunked latents, $\hat{\mathbf{z}} = \{\hat{\mathbf{z}}_i\}_{i=1}^M$, following: $\hat{\mathbf{x}}' = \mathcal{D}(\hat{\mathbf{z}})$. In summary, our latent encodings transform a motion sequence $\mathbf{x} \in \mathbb{R}^{N \times J \times 3}$ into latent representations $\hat{\mathbf{z}} \in \mathbb{R}^{M \times 2 \times d}$. This can enable perpetual gesture generation using diffusion inpainting technique [51] as we discuss and analyze in Sec. 5.4.

3.2. Modality-Conditional Gesture Generation

Having obtained $\hat{\mathbf{z}}$ as the time-aware latent representation of gesture motions, we formulate the gesture synthesis task as that of conditional latent diffusion [62]. The forward diffusion process, successively corrupts the latent sequence $\hat{\mathbf{z}}^{(0)}$ by adding Gaussian noise ϵ for T timesteps with the assumption that $\hat{\mathbf{z}}^{(T)} \sim \mathcal{N}(0, I)$. For generation, the *reverse diffusion* process is performed on $\hat{\mathbf{z}}^{(T)}$ by iteratively denoising $\hat{\mathbf{z}}^{(T)} \sim \mathcal{N}(0, \mathbf{I})$ to generate a latent sequence $\hat{\mathbf{z}}^{(0)}$, and can be formulated as

$$p_{\theta}\left(\hat{\mathbf{z}}^{(0:T)}\right) = p\left(\hat{\mathbf{z}}^{(T)}\right) \prod_{t=1}^{T} p_{\theta}\left(\hat{\mathbf{z}}^{(t-1)} | \hat{\mathbf{z}}^{(t)}\right), \qquad (2)$$

where $p_{\theta}(\hat{\mathbf{z}}^{(t-1)}|\hat{\mathbf{z}}^{(t)})$ is approximated using a neural network parameterized by weights θ . This neural network f_{θ} is trained to predict noise $\epsilon_{\theta}(\hat{\mathbf{z}}^{(t)}, t)$ [30], which can be used in the training objective $\mathcal{L}_d = ||\epsilon - \epsilon_{\theta}(\hat{\mathbf{z}}^{(t)}, t)||^2$.

The motion generation framework discussed above is so far *unconditional*. Our gesture synthesis approach can be

conditioned in primarily two settings: monadic and dyadic. The monadic setting refers to the co-speech gesture generation based solely on the speaker's own utterance and typically occurs in monologue scenarios. For this, we represent the conditioning signal as $C = \{a, \tau, s\}$, consisting of the audio signal $\mathbf{a} \in \mathbb{R}^{N_a \times d}$ and the text tokens $\boldsymbol{\tau} \in \mathbb{R}^{N_{\boldsymbol{\tau}} \times d}$, as well as $\mathbf{s} \in \mathbb{R}^{1 \times d}$ representing the speaker identity token. Generally, N_a corresponds to the number of audio frames, N_{τ} corresponds to the number of text tokens in the utterance. Speaker identity s can enable applications like stylized gesture synthesis which can generalize to different gesture styles. For the dyadic setting-which takes place in conversation scenarios-the generated gestures must be in accordance with the co-participant's utterance as well. In this case, we have $\mathbf{C} = \{\mathbf{a}, \boldsymbol{\tau}, \boldsymbol{\tau}', \mathbf{s}, \mathbf{m}\}$, where $\boldsymbol{\tau}'$ refers to the co-participant's speech content i.e. their text. Here, we can also choose their audio instead of their text as well. Finally, $\mathbf{m} \in \{0,1\}^M$ indicates whether the speaker is actively responding with speech, or passively back-channeling e.g. by laughing or nodding (see also supplemental video).

We use a transformer decoder network [71] with multihead attention to approximate the denoising function producing $\epsilon_{\theta}(\hat{\mathbf{z}}^{(t)}, t, \mathbf{C})$. This allows us to elegantly integrate multiple modalities in \mathbf{C} with separate cross-attention heads, as shown in Fig. 2. Let us consider the case of the audio signal, **a**. The cross-attention features, ϕ_a , are computed using the attention matrix $\operatorname{Attn}(\hat{\mathbf{z}}, \mathbf{a}) \in \mathbb{R}^{N_a \times M}$ as:

$$\operatorname{Attn}(\hat{\mathbf{z}}, \mathbf{a}) = \sigma(\frac{Q_z K_a}{\sqrt{d}}), \phi_a = V_a \cdot \operatorname{Attn}(\hat{\mathbf{z}}, \mathbf{a}) \quad (3)$$

where σ is the softmax operator, Q_z, K_a, V_a are the query, key and value vectors recovered form the motion latent features \hat{z} and the audio features a. We similarly recover text features, $\phi_{\tau} = \text{Attn}(\hat{z}, \tau)$, also for the text.

3.3. Towards Controllable Gesture Generation

In addition to multi-modal gesture synthesis, our method is designed to allow coarse and fine-grained control. For coarse control, one can adjust the impact of a specific modality on the generated motion by utilizing our *modalitylevel guidance strategy*. For fine control, the user can choose specific words to enhance the gestures for the words using the proposed *word-excitation guidance* (WEG) objective.

Modality-Guidance. Classifier-free guidance [29] has been used to improve the generation quality of various diffusion-based motion and gesture generation methods [4, 13, 39, 68]. Typically, this is done by randomly replacing the conditioning vectors with a null-embedding $\mathbf{C} \leftarrow \emptyset$. At inference, the noise predictions are blended at each diffusion timestamp *t* to get the noise prediction $\epsilon_{\mu}^{(t)}$:

$$\epsilon_{\theta}^{(t)} = \epsilon_{\theta}(\hat{\mathbf{z}}^{(t)}, t, \emptyset) + \lambda(\epsilon_{\theta}(\hat{\mathbf{z}}^{(t)}, t, \mathbf{C}) - \epsilon_{\theta}(\hat{\mathbf{z}}^{(t)}, t, \emptyset))$$
(4)

where, λ represents the guidance scale. Once estimated, $\epsilon_{\theta}^{(t)}$ can be used to sample $\hat{\mathbf{z}}^{(t-1)}$ for the next iteration using Eq. 11 of [30]. However, recall that our conditioning set $\mathbf{C} = \{\mathbf{a}, \tau, \tau', \mathbf{s}, \mathbf{m}\}$ consists of several modality-specific conditions. Naïvely setting all the elements to \emptyset for random iterations prohibits separately learning the effect of each individual modality within \mathbf{C} on the conditional distribution. Instead, we train our model with random modality dropouts (with null-embedding replacement) with 10% drop probability. This encourages the model to learn several combinations of marginalized conditional probability distributions.

At inference, we sample with modality-guidance:

$$\epsilon_{\theta}^{(t)} = \epsilon_{\theta}^{\emptyset} + \lambda_m \sum_{\mathbf{c} \in \mathbf{C}} w_c \big(\epsilon_{\theta}^c (\hat{\mathbf{z}}^{(t)}, t, \mathbf{c}) - \epsilon_{\theta} (\hat{\mathbf{z}}^{(t)}, t, \emptyset) \big) \quad (5)$$

where the scale parameters, $w_c \ge 0$, determine the contribution of each modality towards the generated gesture and λ_m is the global guidance scale. Adjusting the modality scale, w_c allows us to coarsely control the gesture quality and also analyze the sensitivity of the generation process to specific modalities. Note, that this is an optional sampling strategy required only for modality-level control.

Word-Excitation Guidance. Inspired by the controllable image generation methods [12, 16], we propose a word-level guidance mechanism that allows us to finely control the gesture generation based on a user-defined set of words during the sampling process.

Let $\operatorname{Attn}(\hat{\mathbf{z}}^{(t)}, t, \tau) \in \mathbb{R}^{N_{\tau} \times M}$ be the text attention matrix at the t^{th} iteration of the denoising process. For a set of text tokens $\{\tau_i\}_{i=1}^{S}$, selected by a *user* with the intention of gesture enhancement, we focus on the corresponding column, $A_i \in \mathbb{R}^M$ in the text attention matrix. Now, with the assumption that the element with maximum attention in A_i aligns with the motion chunk associated with the text, we introduce a guidance objective to further enhance (or, excite) the same attention:

$$G_{\text{exc}} = \frac{1}{S} \sum_{i=1}^{S} (1 - \max(A_i))$$
(6)

Next, we use the gradient of G_{exc} w.r.t the latent $\hat{\mathbf{z}}^{(t)}$ to perform the word-excitation guidance:

$$\tilde{\mathbf{z}}^{(t)} \leftarrow \hat{\mathbf{z}}^{(t)} - \alpha \cdot \nabla_{\hat{\mathbf{z}}^{(t)}} G_{\text{exc}}, \epsilon_{\theta}^{(t)} = f_{\theta}(\tilde{\mathbf{z}}^{(t)}, t, \mathbf{C}) \quad (7)$$

where α is the guidance scale for the word excitation guidance, which also serves as a step size for latent update.

4. Dataset

To enable a high-quality, speech-driven gesture synthesis method involving multiple speakers, we introduce the DND GROUP GESTURE dataset. Our dataset is designed to also invoke a wide range of non-verbal gestures during the

				Multi-party	# Interacting
Name	# Identities	Size	Body Parts	Interaction	Speakers
IEMOCAP [7]	10	12h	Face	~	2
Creative-IT [55]	16	2h	Body †	~	2
CMU Haggling Dataset [31]	122	3h	Face, Body, Hands	~	3
TED Dataset [77]	1295	52.7h	Upper Body		
Speech Gesture 3D [26]	10	144h	Upper Body, Hands, Face		
Talking with Hands [40]	50	50h	Body, Hands	~	2
PATS [1]	25	250h	Upper Body, Hands		
SaGA++ [37]	25	4h	Body hands		
ZeroEGGS Dataset [20]	1	2h	Body, Hands		
BEAT [47]	30	76h	Body, Hands, Face		
DND GROUP GESTURE	5	6h	Body, Hands	√	5

Table 1. Comparison of currently available datasets to our DND GROUP GESTURE dataset. *Body parts* refer to the parts where the 2D or 3D pose tracking is available. † indicates that the body tracking is only available for one of one interacting actors.

speaker interactions. We based our dataset recordings on D&D tabletop roleplaying game, where five different players are standing in a circle around a game map. Each participant is equipped with a dedicated wireless microphone to ensure a clean audio recording and audio source separation. The setup of the gameplay involves various types of interaction between the actors that often require semantically meaningful gestures such as pointing to a certain location on the map. In total, the dataset consists of 4 separate recording sessions with a total duration of 6 hours.

Our proposed dataset is recorded using a state-of-the-art multi-view markerless mocap to obtain accurate 3D body and hand pose estimates of multiple subjects at a given time. This allows our participants to move freely without being obstructed by the tight mocap suit or gloves. In addition to audio and the 3D pose annotations, we also provide text and gesture annotations for each individual speaker that distinguishes different types of observable gestures, including beats, iconic, deictic, and metaphoric. Our dataset will be made publicly available to the community.

5. Experiments

Our method, in its vanilla form, is designed to generate human gestures from speech, yet it goes several steps beyond this task. For instance, we adapt our method to perform dyadic conversations. More importantly, we show how different modalities contribute to the generation and perform fine-grained text-based control. Naturally, it is difficult to find suitable baselines to compare with. To perform fair evaluations, we, therefore, compare with methods that can be trivially adapted to our setting. Specifically, we compare with MLD [13] (a generic latent diffusion method), CaMN [47], Multi-Context [78], DiffGesture [84] (specifically monadic gesture baselines) and DiffuGesture [81] (two-person motion synthesis works). Notably, CaMN [47], DiffGesture [84] and DiffuGesture [81] require a seed motion sequence to build the gesture generation on. This is different from our setting and provides vital clues about the gesture style. We provide the seed motions for the two

	$FID\downarrow$	$BeatAlign \rightarrow$	$\text{Diversity} \rightarrow$	L1 Div \rightarrow	SRGR \uparrow
GT	-	0.89	13.21	13.12	-
Multi-Context [78]	$\geq 10^3$	0.8	26.71	43.31	0.140
DiffGesture [84]	$\geq 10^3$	0.96	176	17.8	0.003
CaMN [47]	142	0.74	9.66	5.85	0.443
MLD [13]	475	0.76	16.98	5.42	0.214
Ours	271	0.82	9.82	6.24	0.365

Table 2. **Comparison on the BEAT [47].** Two methods [78, 84] produce extremely jittery motions. We demonstrate superior beat alignment and diversity scores among the remaining methods.

methods, but do not use the seed motions to generate our results. The methods are compared using the established motion synthesis metrics as well as a user-study.

Evaluation Datasets. We evaluate our performance in monadic gesture generation on the recently introduced BEAT dataset [47]. The test set includes 2492 5-sec motion sequences and includes a set of 5 unseen speakers. For evaluating the motion in dyadic setting, we use the test set of the proposed DND GROUP GESTURE dataset. The test set contains 3932 sequences of 5-second conversations.

Metrics. Evaluating synthesized motions is challenging due to the subjective nature of perceiving good gestures. Yet, we evaluate our method on the established metrics like Beat-Alignment [65], FID, Semantic Relevance Gesture Recall (SRGR) [47] that evaluate different aspects of the motion. We also use Diversity and L1 Divergence to evaluate the ability of models to span the space of gesture motions with enough coverage.

5.1. Monadic Co-speech Gesture Synthesis

We tabulate our results on the BEAT test set for monadic co-speech gesture synthesis in Tab. 2. We observe that DiffGesture [84] and Multi-ContextNet [78] struggle with the FID which, upon visualization, can be attributed to the extremely jittery nature of the generated motions. Interestingly, this also leads to Multi-ContextNet [78] to perform the best in the Beat Alignment metric as for every beat in the audio, there is always a jittery motion to align with. Among other methods, we observe better performance in terms of diversity and beat alignment. It is interesting to note that MLD, which is trained on a non-temporal latent representation, achieves a reasonable beat alignment but worse semantic recall. We hypothesize that the semantic alignment benefits from a finely discretized motion representation. Our method lies in the middle of the discretization spectrum, where CaMN operates on raw motion frames while MLD collapses the temporal axis within a single latent.

5.2. Dyadic Co-speech Gesture Synthesis

We adapted two baselines to the dyadic setting for comparison. MLD's architecture was extended by adding additional conditioning blocks of the co-participant's speech.

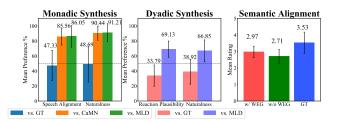


Figure 5. **Results of the user study.** We compare with CaMN [47] and MLD [13], and achieve an overall favourable preference scores for monadic and dyadic settings. We also evaluate the effectiveness of the word-excitation guidance (WEG).

	$BeatAlign \rightarrow$	Diversity \rightarrow	L1 Div \rightarrow
GT	0.90	17.7	5.12
MLD	0.96	20	0.31
DiffGesture	0.97	2176	1308
Ours	0.90	6.38	1.19

Table 3.Qualitative comparison ofdyadic motion synthesis on the DNDGROUP GESTURE dataset.

Likewise, DiffuGesture was adapted to our setting as detailed in [81]. We observe similar patterns of jittery motion with

DiffuGesture, whereas MLD produced suboptimal results in terms of beat alignment. In contrast, we achieve similar beat alignment as the ground-truth while also producing higher L1 Diversity, thus indicating non-static motions.

5.3. User Study

As noted above, evaluating motion synthesis models on a set of numerical metrics hides several aspects of the gesture synthesis. Prior works [14, 70] report mismatch between metrics and the subjective evaluations by the users. Hence, we perform a perceptual user study to evaluate the quality of our synthesis results w.r.t state-of-the-art methods. For evaluating the monadic results, we aim to evaluate the general plausibility of the motions and probe the coherence of the gestures with the utterance. Likewise for dyadic synthesis, the goal is to measure if participant's generated gestures align well with their speech as well as co-participant's speech content. To evaluate the word-excitation guidance, we ask the users to evaluate if the generated gestures have distinct gesticulation at the focus words.

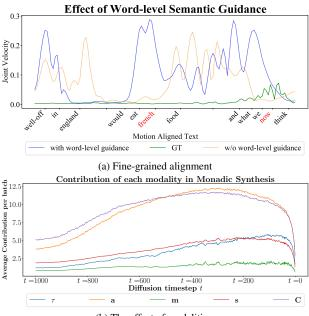
Results. We plot the results of our user study in Fig. 5. For the monadic setting, the participants preferred our motions over those of CaMN and MLD for both questions. At the same time, we were marginally below the ground-truth preference. The inference remains similar for the dyadic evaluations as well, although with significantly lower margins. Finally, the user study demonstrates better semantic alignment with the generated motions with the use of WEG.

5.4. Ablative Analysis

Latent Representation. Our chunked, scale-aware latent representation is motivated by various factors, such as per-

	Reconstruction Loss \downarrow	Smoothness Error [64] \downarrow
MLD [13]	10×10^{-3}	4.4×10^{-3}
Our VAE	5×10^{-3}	3.5×10^{-3}
w/o \mathcal{L}_{lap}	3×10^{-4}	3.7×10^{-3}
w/o Time Aware	9×10^{-3}	4×10^{-3}
w/o Scale Aware	$5.5 imes 10^{-3}$	$3.7 imes 10^{-3}$

Table 4. Ablation study on the VAE design. \mathcal{L}_{lap} ensures the motions retain the velocity of ground truth, even though removing it leads to lower reconstruction loss. While training without time-aware representation gives slight increase in reconstruction loss, it cannot support unbounded generation.



(b) The effect of modalities.

Figure 6. (a) Given a text prompt with focus words, "french" and "now", we observe that WEG significantly increases the joint velocities for the two words compared to the non-guided case. In (b) we show the contributions of each modality as diffusion denoising progresses. Audio tends to dominate the generation process.

petual motion synthesis, better temporal alignment with the conditioning modalities, and the scale difference between the hands and the fingers. We tabulate the influence of the three main design choices in Tab. 4. We also show that on the VAE reconstruction task alone, our latent representation outperforms MLD's latent representation.

Influence of Modalities. With a variety of conditioning modalities within our framework, it is natural to question which modalities bear a greater effect on the final generation. We analyze this by plotting the norm of the contributions of each modality in Eq. (5) (computed before scaling with w_c). As Fig. 6b demonstrates, the audio modality bears the largest influence on the gesture generation process. Interestingly, we notice an overall trend of increasing contributions until they drop down significantly towards the fi-

nal stages of denoising, indicating that the diffusion process makes smaller edits in the final stages and takes heavier updates during the middle phases of denoising. In Fig. 6a, one can observe a significant bump in the joint velocities (indicating more animated behaviour) at the precise moment of the excitation word. These observations highlight the overall effectiveness of our two-level guidance objectives. We refer the reader to the supplemental for more results.

On Semantic Consistency: Thanks to the proposed Word Excitation Guidance (WEG), our method samples gestures that produce more pronounced attention features for the user-selected words We demonstrate this by training a gesture type classifier to recognize beat and semantic gestures. For synthesized gestures without WEG, we observe that the recall for semantic labels is 0.34. However, this recall increased to 0.40 when WEG was employed, indicating that the use of WEG enhances semantic coherence in generated gestures. Refer to supplemental for implementation details. Attention Maps. We visualize the attention maps for analysis (see supplemental) to interpret what spatio-temporal properties are highlighted in the model training. The first property is a clear separation between the hand and body latents, shown by the striped patterns of the attention maps. Secondly, WEG boosts the attention weights for the highlighted words. Refer to supplemental for detailed analysis. Perpetual Rollout. In addition to allowing for temporal alignment with several modalities, our chunked latent representation also benefits us by allowing perpetual rollout. To do so, one can simply follow the auto-regressive denoising process followed by the existing motion diffusion methods [14, 68, 70] with the difference that instead of in-

6. Conclusion

In this work, we proposed a novel approach towards controllable co-speech gesture synthesis. With the aim of generating long term, jitter-free gestures, we proposed a time-aware latent representation that can be denoised using a diffusion model. To control the effects of individual modalities, we proposed a variant of classifier-free guidance. We also proposed WEG to enhance the gestures for a user-selected set of words in the text, thus facilitating text level fine-grained control. Our analysis shows that wordexcitation induces more animated behaviour for the selected words. Finally, with the introduction of the DND GROUP GESTURE dataset we hope the field will further propel the research on multi-party gesture synthesis.

painting the actual motion, we inpaint the latents. Refer to

supplementary material for implementation details.

Acknowledgements. This work was supported by the ERC Consolidator Grant 4DReply (770784). We also thank Andrea Boscolo Camiletto & Heming Zhu for help with visualizations and Christopher Hyek for designing the game for the dataset.

References

- Chaitanya Ahuja, Dong Won Lee, Yukiko I. Nakano, and Louis-Philippe Morency. Style transfer for co-speech gesture animation: A multi-speaker conditional-mixture approach. 2020. 3, 6
- [2] Simon Alexanderson, Gustav Eje Henter, Taras Kucherenko, and Jonas Beskow. Style-controllable speech-driven gesture synthesis using normalising flows. *Comput. Graph. Forum*, 39(2):487–496, 2020. 3
- [3] Tenglong Ao, Qingzhe Gao, Yuke Lou, Baoquan Chen, and Libin Liu. Rhythmic gesticulator: Rhythm-aware co-speech gesture synthesis with hierarchical neural embeddings. ACM TOG, 41(6):1–19, 2022. 3
- [4] Tenglong Ao, Zeyi Zhang, and Libin Liu. Gesturediffuclip: Gesture diffusion model with clip latents. ACM TOG, 42(4): 1–18, 2023. 2, 3, 5
- [5] Uttaran Bhattacharya, Elizabeth Childs, Nicholas Rewkowski, and Dinesh Manocha. Speech2affectivegestures: Synthesizing co-speech gestures with generative adversarial affective expression learning. In ACM MM, 2021.
- [6] Uttaran Bhattacharya, Nicholas Rewkowski, Abhishek Banerjee, Pooja Guhan, Aniket Bera, and Dinesh Manocha. Text2gestures: A transformer-based network for generating emotive body gestures for virtual agents. In 2021 IEEE Virtual Reality and 3D User Interfaces (VR), 2021. 3
- [7] Carlos Busso, Murtaza Bulut, Chi-Chun Lee, Abe Kazemzadeh, Emily Mower, Samuel Kim, Jeannette N Chang, Sungbok Lee, and Shrikanth S Narayanan. Iemocap: Interactive emotional dyadic motion capture database. *Language resources and evaluation*, 2008. 6
- [8] Justine Cassell. Embodied conversational interface agents. Commun. ACM, 2000. 2
- [9] Justine Cassell, Catherine Pelachaud, Norman Badler, Mark Steedman, Brett Achorn, Tripp Becket, Brett Douville, Scott Prevost, and Matthew Stone. Animated conversation: Rulebased generation of facial expression, gesture & spoken intonation for multiple conversational agents. In *Proceedings* of the 21st Annual Conference on Computer Graphics and Interactive Techniques, 1994. 2
- [10] Justine Cassell, Catherine Pelachaud, Norman Badler, Mark Steedman, Brett Achorn, Tripp Becket, Brett Douville, Scott Prevost, and Matthew Stone. Animated conversation: rulebased generation of facial expression, gesture & spoken intonation for multiple conversational agents. In SIGGRAPH Conference Proceedings, 1994. 3
- [11] Justine Cassell, Hannes Högni Vilhjálmsson, and Timothy Bickmore. Beat: The behavior expression animation toolkit. In SIGGRAPH Conference Proceedings, 2001. 3
- [12] Hila Chefer, Yuval Alaluf, Yael Vinker, Lior Wolf, and Daniel Cohen-Or. Attend-and-excite: Attention-based semantic guidance for text-to-image diffusion models. ACM TOG, 42(4), 2023. 6, 2

- [13] Xin Chen, Biao Jiang, Wen Liu, Zilong Huang, Bin Fu, Tao Chen, and Gang Yu. Executing your commands via motion diffusion in latent space. In CVPR, 2023. 2, 3, 4, 5, 6, 7, 8
- [14] Rishabh Dabral, Muhammad Hamza Mughal, Vladislav Golyanik, and Christian Theobalt. Mofusion: A framework for denoising-diffusion-based motion synthesis. In *CVPR*, 2023. 3, 4, 7, 8, 5
- [15] Prafulla Dhariwal and Alexander Nichol. Diffusion models beat gans on image synthesis. In *NeurIPS*, 2021. 3
- [16] Dave Epstein, Allan Jabri, Ben Poole, Alexei A. Efros, and Aleksander Holynski. Diffusion self-guidance for controllable image generation, 2023. 6
- [17] Ylva Ferstl and Rachel McDonnell. Investigating the use of recurrent motion modelling for speech gesture generation. In *Proceedings of the 18th International Conference on Intelligent Virtual Agents*, 2018. 3
- [18] Ylva Ferstl, Michael Neff, and Rachel McDonnell. Adversarial gesture generation with realistic gesture phasing. *Computers & Graphics*, 89:117–130, 2020. 3
- [19] Saeed Ghorbani, Ylva Ferstl, Daniel Holden, Nikolaus F. Troje, and Marc-André Carbonneau. Zeroeggs: Zero-shot example-based gesture generation from speech. *Comput. Graph. Forum*, 42(1):206–216, 2023. 3
- [20] Saeed Ghorbani, Ylva Ferstl, Daniel Holden, Nikolaus F. Troje, and Marc-André Carbonneau. Zeroeggs: Zero-shot example-based gesture generation from speech. *Computer Graphics Forum*, 42(1):206–216, 2023. 3, 6
- [21] Anindita Ghosh, Noshaba Cheema, Cennet Oguz, Christian Theobalt, and Philipp Slusallek. Synthesis of compositional animations from textual descriptions. In *International Conference on Computer Vision (ICCV)*, 2021. 4
- [22] Anindita Ghosh, Rishabh Dabral, Vladislav Golyanik, Christian Theobalt, and Philipp Slusallek. Imos: Intent-driven full-body motion synthesis for human-object interactions. In *Eurographics*, 2023. 4
- [23] S. Ginosar, A. Bar, G. Kohavi, C. Chan, A. Owens, and J. Malik. Learning individual styles of conversational gesture. In *Computer Vision and Pattern Recognition (CVPR)*. IEEE, 2019. 3
- [24] Chuan Guo, Shihao Zou, Xinxin Zuo, Sen Wang, Wei Ji, Xingyu Li, and Li Cheng. Generating diverse and natural 3d human motions from text. In *CVPR*, 2022. 5
- [25] Ikhsanul Habibie, Weipeng Xu, Dushyant Mehta, Lingjie Liu, Hans-Peter Seidel, Gerard Pons-Moll, Mohamed Elgharib, and Christian Theobalt. Learning speech-driven 3d conversational gestures from video. In *Proceedings of the* 21st ACM International Conference on Intelligent Virtual Agents, 2021. 3
- [26] Ikhsanul Habibie, Weipeng Xu, Dushyant Mehta, Lingjie Liu, Hans-Peter Seidel, Gerard Pons-Moll, Mohamed Elgharib, and Christian Theobalt. Learning speech-driven 3d conversational gestures from video. In *Proceedings of the International Conference on Intelligent Virtual Agents*, 2021. 2, 3, 6
- [27] Ikhsanul Habibie, Mohamed Elgharib, Kripashindu Sarkar, Ahsan Abdullah, Simbarashe Nyatsanga, Michael Neff, and Christian Theobalt. A motion matching-based framework for

controllable gesture synthesis from speech. In *SIGGRAPH* '22 Conference Proceedings, 2022. 3

- [28] Dan Hendrycks and Kevin Gimpel. Gaussian error linear units (gelus). arXiv preprint arXiv:1606.08415, 2016. 6
- [29] Jonathan Ho and Tim Salimans. Classifier-free diffusion guidance. In *NeurIPS 2021 Workshop on Deep Generative Models and Downstream Applications*, 2021. 3, 5
- [30] Jonathan Ho, Ajay Jain, and Pieter Abbeel. Denoising diffusion probabilistic models. In *NeurIPS*, 2020. 3, 5, 6
- [31] Hanbyul Joo, Tomas Simon, Xulong Li, Hao Liu, Lei Tan, Lin Gui, Sean Banerjee, Timothy Scott Godisart, Bart Nabbe, Iain Matthews, Takeo Kanade, Shohei Nobuhara, and Yaser Sheikh. Panoptic studio: A massively multiview system for social interaction capture. *IEEE Transactions on Pattern Analysis and Machine Intelligence*, 2017. 6
- [32] Adam Kendon. *Gesture: Visible action as utterance*. Cambridge University Press, 2004. 1, 3
- [33] Diederik P. Kingma and Max Welling. Auto-encoding variational bayes. In *ICLR*, 2014. 4, 5
- [34] Zhifeng Kong, Wei Ping, Jiaji Huang, Kexin Zhao, and Bryan Catanzaro. Diffwave: A versatile diffusion model for audio synthesis. In *ICLR*, 2021. 3
- [35] Stefan Kopp, Brigitte Krenn, Stacy Marsella, Andrew N Marshall, Catherine Pelachaud, Hannes Pirker, Kristinn R Thórisson, and Hannes Vilhjálmsson. Towards a common framework for multimodal generation: The behavior markup language. In *Intelligent Virtual Agents*, 2006. 2
- [36] Taras Kucherenko, Patrik Jonell, Sanne Van Waveren, Gustav Eje Henter, Simon Alexandersson, Iolanda Leite, and Hedvig Kjellström. Gesticulator: A framework for semantically-aware speech-driven gesture generation. In Proceedings of the 2020 International Conference on Multimodal Interaction, 2020. 3
- [37] Taras Kucherenko, Rajmund Nagy, Patrik Jonell, Michael Neff, Hedvig Kjellström, and Gustav Eje Henter. Speech2Properties2Gestures: Gesture-property prediction as a tool for generating representational gestures from speech. In *Proceedings of the 21th ACM International Conference on Intelligent Virtual Agents*, 2021. 3, 6
- [38] Taras Kucherenko, Rajmund Nagy, Patrik Jonell, Michael Neff, Hedvig Kjellström, and Gustav Eje Henter. Speech2properties2gestures: Gesture-property prediction as a tool for generating representational gestures from speech. In Proceedings of the 21st ACM International Conference on Intelligent Virtual Agents, 2021. 3
- [39] Nilesh Kulkarni, Davis Rempe, Kyle Genova, Abhijit Kundu, Justin Johnson, David Fouhey, and Leonidas Guibas. Nifty: Neural object interaction fields for guided human motion synthesis, 2023. 5
- [40] G. Lee, Z. Deng, S. Ma, T. Shiratori, S. Srinivasa, and Y. Sheikh. Talking with hands 16.2m: A large-scale dataset of synchronized body-finger motion and audio for conversational motion analysis and synthesis. In 2019 IEEE/CVF International Conference on Computer Vision (ICCV), 2019. 3, 6
- [41] Sergey Levine, Christian Theobalt, and Vladlen Koltun. Real-time prosody-driven synthesis of body language. ACM TOG, 28(5):1–10, 2009. 3

- [42] Sergey Levine, Philipp Krähenbühl, Sebastian Thrun, and Vladlen Koltun. Gesture controllers. ACM TOG, 29(4):1–11, 2010. 3
- [43] Jing Li, Di Kang, Wenjie Pei, Xuefei Zhe, Ying Zhang, Zhenyu He, and Linchao Bao. Audio2gestures: Generating diverse gestures from speech audio with conditional variational autoencoders. In *ICCV*, 2021. 3
- [44] Ruilong Li, Sha Yang, David A. Ross, and Angjoo Kanazawa. Ai choreographer: Music conditioned 3d dance generation with aist++. In *ICCV*, 2021. 7
- [45] Yuanzhi Liang, Qianyu Feng, Linchao Zhu, Li Hu, Pan Pan, and Yi Yang. Seeg: Semantic energized co-speech gesture generation. In *CVPR*, 2022. 3
- [46] Haiyang Liu, Naoya Iwamoto, Zihao Zhu, Zhengqing Li, You Zhou, Elif Bozkurt, and Bo Zheng. Disco: Disentangled implicit content and rhythm learning for diverse co-speech gestures synthesis. In ACM MM, 2022. 3
- [47] Haiyang Liu, Zihao Zhu, Naoya Iwamoto, Yichen Peng, Zhengqing Li, You Zhou, Elif Bozkurt, and Bo Zheng. Beat: A large-scale semantic and emotional multi-modal dataset for conversational gestures synthesis. *European Conference* on Computer Vision, 2022. 2, 3, 6, 7, 8
- [48] Xian Liu, Qianyi Wu, Hang Zhou, Yuanqi Du, Wayne Wu, Dahua Lin, and Ziwei Liu. Audio-driven co-speech gesture video generation. In *NeurIPS*, 2022. 3
- [49] Xian Liu, Qianyi Wu, Hang Zhou, Yinghao Xu, Rui Qian, Xinyi Lin, Xiaowei Zhou, Wayne Wu, Bo Dai, and Bolei Zhou. Learning hierarchical cross-modal association for cospeech gesture generation. In CVPR, 2022. 3
- [50] Ilya Loshchilov and Frank Hutter. Decoupled weight decay regularization. In *ICLR*, 2019. 5
- [51] Andreas Lugmayr, Martin Danelljan, Andres Romero, Fisher Yu, Radu Timofte, and Luc Van Gool. Repaint: Inpainting using denoising diffusion probabilistic models. In CVPR, 2022. 5, 6
- [52] Lars Marstaller and Hana Burianová. The multisensory perception of co-speech gestures–a review and meta-analysis of neuroimaging studies. *Journal of Neurolinguistics*, 30:69– 77, 2014. 2
- [53] Brian McFee, Colin Raffel, Dawen Liang, Daniel PW Ellis, Matt McVicar, Eric Battenberg, and Oriol Nieto. librosa: Audio and music signal analysis in python. In *Proceedings* of the 14th python in science conference, 2015. 8
- [54] David McNeill. Gesture and thought. University of Chicago press, 2008. 3
- [55] Angeliki Metallinou, Zhaojun Yang, Chi-chun Lee, Carlos Busso, Sharon Carnicke, and Shrikanth Narayanan. The usc creativeit database of multimodal dyadic interactions: From speech and full body motion capture to continuous emotional annotations. *Language resources and evaluation*, 50:497– 521, 2016. 6
- [56] S. Nyatsanga, T. Kucherenko, C. Ahuja, G. E. Henter, and M. Neff. A comprehensive review of data-driven co-speech gesture generation. *Comput. Graph. Forum*, 42(2):569–596, 2023. 3
- [57] Haokai Pang, Heming Zhu, Adam Kortylewski, Christian Theobalt, and Marc Habermann. Ash: Animatable gaussian

splats for efficient and photoreal human rendering. In *CVPR*, 2024. 1

- [58] Alec Radford, Jong Wook Kim, Chris Hallacy, Aditya Ramesh, Gabriel Goh, Sandhini Agarwal, Girish Sastry, Amanda Askell, Pamela Mishkin, Jack Clark, Gretchen Krueger, and Ilya Sutskever. Learning transferable visual models from natural language supervision. In *ICML*, 2021. 3
- [59] Colin Raffel, Noam Shazeer, Adam Roberts, Katherine Lee, Sharan Narang, Michael Matena, Yanqi Zhou, Wei Li, and Peter J. Liu. Exploring the limits of transfer learning with a unified text-to-text transformer. J. Mach. Learn. Res., 21(1), 2020. 8
- [60] Aditya Ramesh, Prafulla Dhariwal, Alex Nichol, Casey Chu, and Mark Chen. Hierarchical text-conditional image generation with clip latents. arXiv, 2022. 3
- [61] Robin Rombach, Andreas Blattmann, Dominik Lorenz, Patrick Esser, and Björn Ommer. High-resolution image synthesis with latent diffusion models. In CVPR, 2021. 3, 6
- [62] Robin Rombach, Andreas Blattmann, Dominik Lorenz, Patrick Esser, and Björn Ommer. High-resolution image synthesis with latent diffusion models, 2021. 2, 4, 5
- [63] Chitwan Saharia, William Chan, Saurabh Saxena, Lala Li, Jay Whang, Emily Denton, Seyed Kamyar Seyed Ghasemipour, Burcu Karagol Ayan, S. Sara Mahdavi, Rapha Gontijo Lopes, Tim Salimans, Jonathan Ho, David J Fleet, and Mohammad Norouzi. Photorealistic text-to-image diffusion models with deep language understanding. *arXiv*, 2022. 3
- [64] Soshi Shimada, Vladislav Golyanik, Weipeng Xu, and Christian Theobalt. Physicap: Physically plausible monocular 3d motion capture in real time. ACM Transactions on Graphics, 39, 2020. 8
- [65] Li Siyao, Weijiang Yu, Tianpei Gu, Chunze Lin, Quan Wang, Chen Qian, Chen Change Loy, and Ziwei Liu. Bailando: 3d dance generation via actor-critic gpt with choreographic memory. In *CVPR*, 2022. 7
- [66] Jascha Sohl-Dickstein, Eric A. Weiss, Niru Maheswaranathan, and Surya Ganguli. Deep unsupervised learning using nonequilibrium thermodynamics. In *ICML*, 2015. 3
- [67] Julian Tanke, Linguang Zhang, Amy Zhao, Chengcheng Tang, Yujun Cai, Lezi Wang, Po-Chen Wu, Juergen Gall, and Cem Keskin. Social diffusion: Long-term multiple human motion anticipation. In *ICCV*, 2023. 3
- [68] Guy Tevet, Sigal Raab, Brian Gordon, Yonatan Shafir, Amit H Bermano, and Daniel Cohen-Or. Human motion diffusion model. In *ICLR*, 2023. 3, 5, 8
- [69] Hugo Touvron, Thibaut Lavril, Gautier Izacard, Xavier Martinet, Marie-Anne Lachaux, Timothée Lacroix, Baptiste Rozière, Naman Goyal, Eric Hambro, Faisal Azhar, Aurelien Rodriguez, Armand Joulin, Edouard Grave, and Guillaume Lample. Llama: Open and efficient foundation language models, 2023. 1
- [70] Jonathan Tseng, Rodrigo Castellon, and Karen Liu. Edge: Editable dance generation from music. In *CVPR*, pages 448– 458, 2023. 3, 7, 8

- [71] Ashish Vaswani, Noam Shazeer, Niki Parmar, Jakob Uszkoreit, Llion Jones, Aidan N Gomez, Ł ukasz Kaiser, and Illia Polosukhin. Attention is all you need. In *NeurIPS*, 2017. 5, 6
- [72] Petra Wagner, Zofia Malisz, and Stefan Kopp. Gesture and speech in interaction: An overview. *Speech Communication*, 57:209–232, 2014. 3
- [73] Thomas Wolf, Lysandre Debut, Victor Sanh, Julien Chaumond, Clement Delangue, Anthony Moi, Pierric Cistac, Tim Rault, Rémi Louf, Morgan Funtowicz, Joe Davison, Sam Shleifer, Patrick von Platen, Clara Ma, Yacine Jernite, Julien Plu, Canwen Xu, Teven Le Scao, Sylvain Gugger, Mariama Drame, Quentin Lhoest, and Alexander M. Rush. Transformers: State-of-the-art natural language processing. In *EMNLP*, 2020. 8
- [74] Sicheng Yang, Zhiyong Wu, Minglei Li, Zhensong Zhang, Lei Hao, Weihong Bao, Ming Cheng, and Long Xiao. Diffusestylegesture: Stylized audio-driven co-speech gesture generation with diffusion models. In *IJCAI*, 2023. 3
- [75] Hongwei Yi, Hualin Liang, Yifei Liu, Qiong Cao, Yandong Wen, Timo Bolkart, Dacheng Tao, and Michael J Black. Generating holistic 3D human motion from speech. In *CVPR*, 2023. 2, 3
- [76] Youngwoo Yoon, Woo-Ri Ko, Minsu Jang, Jaeyeon Lee, Jaehong Kim, and Geehyuk Lee. Robots learn social skills: End-to-end learning of co-speech gesture generation for humanoid robots. In 2019 International Conference on Robotics and Automation (ICRA), 2019. 3
- [77] Youngwoo Yoon, Woo-Ri Ko, Minsu Jang, Jaeyeon Lee, Jaehong Kim, and Geehyuk Lee. Robots learn social skills: End-to-end learning of co-speech gesture generation for humanoid robots. In *Proc. of The International Conference in Robotics and Automation (ICRA)*, 2019. 2, 3, 6, 8
- [78] Youngwoo Yoon, Bok Cha, Joo-Haeng Lee, Minsu Jang, Jaeyeon Lee, Jaehong Kim, and Geehyuk Lee. Speech gesture generation from the trimodal context of text, audio, and speaker identity. ACM TOG, page 1–16, 2020. 3, 6, 7, 8
- [79] Ye Yuan, Jiaming Song, Umar Iqbal, Arash Vahdat, and Jan Kautz. Physdiff: Physics-guided human motion diffusion model. In *ICCV*, 2023. 3
- [80] Mingyuan Zhang, Zhongang Cai, Liang Pan, Fangzhou Hong, Xinying Guo, Lei Yang, and Ziwei Liu. Motiondiffuse: Text-driven human motion generation with diffusion model. arXiv preprint arXiv:2208.15001, 2022. 6
- [81] Weiyu Zhao, Liangxiao Hu, and Shengping Zhang. Diffugesture: Generating human gesture from two-person dialogue with diffusion models. In *International Conference* on *Multimodal Interaction*, 2023. 6, 7, 8
- [82] Weiyu Zhao, Liangxiao Hu, and Shengping Zhang. Diffugesture: Generating human gesture from two-person dialogue with diffusion models. In *International Cconference on Multimodal Interaction*, pages 179–185. 2023. 2
- [83] Wayne Xin Zhao, Kun Zhou, Junyi Li, Tianyi Tang, Xiaolei Wang, Yupeng Hou, Yingqian Min, Beichen Zhang, Junjie Zhang, Zican Dong, Yifan Du, Chen Yang, Yushuo Chen, Zhipeng Chen, Jinhao Jiang, Ruiyang Ren, Yifan Li, Xinyu Tang, Zikang Liu, Peiyu Liu, Jian-Yun Nie, and Ji-Rong

Wen. A survey of large language models. *arXiv preprint* arXiv:2303.18223, 2023. 1

[84] Lingting Zhu, Xian Liu, Xuanyu Liu, Rui Qian, Ziwei Liu, and Lequan Yu. Taming diffusion models for audio-driven co-speech gesture generation. In *CVPR*, 2023. 2, 3, 6, 7, 8

ConvoFusion: Multi-Modal Conversational Diffusion for Co-Speech Gesture Synthesis

Supplementary Material

This supplementary document provides a glossary of notations used for method explanation in Sec. 7 and discusses dataset statistics in Sec. 8. It also provides further details and analyses of word-excitation guidance in Sec. 9, user study in Sec. 10 and implementation details in Sec. 11. Moreover, we discuss evaluation metrics in Sec. 12 and training details for baseline methods in Sec. 13.

7. Glossary for Notations

In Tab. 5, we provide a list of variables used in our the method and implementation details (Sec. 3 and Sec. 11) for ease of reference.

Variable	Description	
x	Gesture Sequence	
$\mathbf{x}_b, \mathbf{x}_h$	Body and Hand Motions	
C	Conditioning Set	
Z	Latent representation	
$\mathbf{z}_b, \mathbf{z}_h$	Latent Representation for body and hands	
ξ_b, ξ_h	Encoder for body and hands	
$\mathcal{D}_b, \mathcal{D}_h$	Decoder for body and hands	
$\mathbf{x'}_b, \mathbf{x'}_h$	Reconstructed motion for body and hands	
Â	Time-aware Latent Representation	
ϵ_{θ}	Predicted noise	
f_{θ}	Denoiser neural network	
a	Audio Signal	
au	Text Embedding	
au'	Text Embedding for co-participant	
s	Speaker Identity Token	
m	Active/Passive Bits for Latent Chunks	
w_c	Modality guidance scale for condition c	
S	Number of tokens selected for WEG	
G_{exc}	Word Excitation Guidance objective	
$ ilde{\mathbf{z}}^{(\mathbf{t})}$	Updated latent after WEG	

Table 5. List of variables and their corresponding explanation

8. Dataset Statistics & Discussion

The proposed DND GROUP GESTURE consists of 6 hours of mocap data comprising of 5 persons in the scene. In total, we have 2.7M poses along with synchronized, per-person audio tracks and text transcripts (see Fig. 7). The proposed dataset addresses a different aspect of human gestures, *i.e.* group conversations, which is a sparsely researched setting. This makes our dataset complementary to the existing




Figure 7. Here, we show an over-arching view of our datarecording setup, where we have five people interacting with each other, while their motion tracking is recorded via a state-of-the-art marker-less motion capture system. Each person also has individual microphones which feed into our audio setup.

monadic gesture datasets like BEAT. We discuss how BEAT can be used with our framework along with our dataset in Sec. 13.2.

Finding a capture setting that elicits high density of meaningful, semantic gestures is indeed a challenging task. These considerations lead us to capture the participants in a role-playing setting as they need to describe an imaginary world to each other, thereby leading to a high density of semantic gestures. The setting also offers a clear intrinsic reward to the participants (of winning the game). As we show in the video and website, the gestures in our dataset are similar to the ones appearing in daily conversation because participants are simply discussing a game plan or their next steps in certain situations using language that is colloquially used in conversations. Interestingly, the most relevant gestures to the game setting are pointing gestures (participants usually point to objects on table) which are considered deictic gestures, which happen frequently in normal conversations. We highlight that the proposed dataset is recorded in a markerless motion capture setup which it keeps the group conversation natural without restrictions of a capture suite or markers, thereby reducing the Observer's Paradox. Finally, the subjects are familiar with each other (esp. in the DnD setting) which further helps in more natural conversations.

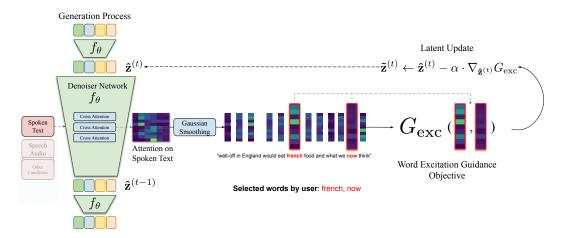


Figure 8. Algorithm overview of Word Excitation Guidance. Here we show the process for the example shown in Fig. 1.

9. On Word Excitation Guidance

In the following sections, we provide details of algorithm for word-excitation guidance and then perform additional in-depth analysis on its results.

9.1. Algorithm Details

Algorithm 1 Word-Excitation Guidance **Input:** Set of tokens $\{\boldsymbol{\tau}_i\}_{i=1}^S$ 1: Trained Diffusion Model f_{θ} 2: Text Prompt $\tau \in \mathbf{C}$, 3: Diffusion Timesteps T4: Step size α **Output:** Denoised Latent $\hat{\mathbf{z}}^{(0)}$ 5: Initialize $\hat{\mathbf{z}}^{(T)} \sim \mathcal{N}(0, \mathbf{I})$ 6: **for** t = T to 0 do $_{-}, A = f_{\theta}(\mathbf{\hat{z}}^{(t)}, t, \{\mathbf{\tau}\})$ 7: \triangleright get attention for text $A \leftarrow \text{Softmax}(A_{\text{start:end}}) \triangleright \text{remove start/end of text}$ 8: ▷ smooth out attentions 9: $A \leftarrow \text{Gaussian}(A)$ $G_{\text{exc}} = \frac{1}{S} \sum_{i=1}^{S} (1 - \max(A_i))$ $\tilde{\mathbf{z}}^{(t)} \leftarrow \hat{\mathbf{z}}^{(t)} - \alpha \cdot \nabla_{\hat{\mathbf{z}}^{(t)}} G_{\text{exc}}$ ⊳ calculate loss i 10: 11: ▷ update latent Perform Iterative refinement [12] 12: $\epsilon_{\theta}^{(t)}, = f_{\theta}(\tilde{\mathbf{z}}^{(t)}, t, \mathbf{C})$ ▷ estimate noise 13: Perform Modality Guidance 14: $\mathbf{\hat{z}}^{(t-1)} \leftarrow \text{SchedulerStep}(\mathbf{\tilde{z}}^{(t)}, \epsilon_{a}^{(t)})$ 15: 16: end for 17: return $\hat{z}^{(0)}$

The process of word-excitation guidance involves modifying the usual denoising loop by updating the latents at each timestep. Before updating the latents, we normalize the attention maps by removing attention on the start and end tokens because each training batch contains text prompts of different lengths. Moreover, we observe that our latent diffusion framework assigns high attention to the start token in text (shown in Figure 10), therefore, we mitigate this issue by considering the attention on the actual text tokens. Then we apply Gaussian smoothing over the remaining attention map for stable generation results without any jerks in motion. This ensures flexibility to focus on a neighbourhood of words instead of one word by avoiding gradient updates at only the chosen tokens ignoring its neighbourhood. Next, we calculate the average for the loss over all the *focus* tokens to equally transfer gradients for all the focused words. Note that, this is different from imagebased semantic guidance [12], where Chefer *et al.* apply smoothing on attention for only the chosen words/tokens which ignores the neighbourhood tokens. Moreover, their loss aggregation only enables gradient transfer for tokens with the lowest attention instead of all focused tokens by using a max function instead of mean like us. The complete process is presented in Algorithm 1.

9.2. Additional Analysis

Joints Affected Per Word. Recall that word-level excitation guidance steers the gesture generation process through the denoising network to have pronounced gestures at certain words in the text. It gives a fine mechanism for semantic control over gesture generation. In Fig. 9, we present an analysis of how this mechanism affects each joint in the generation. The figure encodes as heatmap the velocity of each joint in response to the text tokens; the assumption being that high velocity implies heavier gesturing. We see that the hand and the arm joints are affected the most at the focused words. Interestingly, minimal attention is focused on the lower body; this is expected as most gestures are predominantly upper-body motions.

Choice Of Words. Specific types of gestures tend to correlate with certain linguistic structures and parts of speech. Thus, for analysis, we conduct experiments with attention

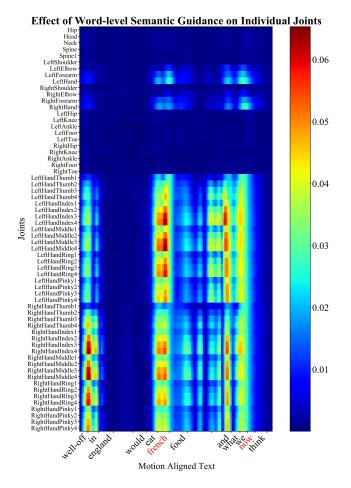


Figure 9. Heatmap showing the distribution of velocity of all joints compared with motion-aligned text (focused words are highlighted in red). We see high joint velocity for hand and arm joints around the words "french" and "now".

focused on these elements. To extract phrases that may map onto a semantic gesture, we select random three-word phrases in the text. To experiment with individual words, we can focus on nouns and verbs as they have a higher chance of mapping onto iconic gestures. Adverbs and adjectives can also be chosen since they can convey spatiotemporal properties of events and entities. This choice mechanism, which is motivated by the mapping of gestures to linguistic structures, is also flexible enough for the users to choose different linguistic features to focus on. We also consider optimal stress word discovery as a future endeavour. Lastly, the success of word-level semantic guidance is also affected by the amount of stress certain word has in the audio. We show attention results for phrases and words in Fig. 10 and gesture generation results in supplementary video.

Interpreting Word-Excitation through Attention Maps. Since we perform word-level guidance on text attention maps, we include example results in Fig. 10. The attention map A is dependent on text conditioning and diffusion timestep and shows the relation between chunks of latent representation and text tokens. Therefore, performing word-level guidance at each diffusion timestep yields slightly different attention distribution over words. We observe that as we move from t = T to 0, focused word tokens (highlighted in red) start to get high attention, especially after t = T/2. We also see the effect of Gaussian smoothing as the attention on focus words is not sharply focused on only those words. Rather it is spread over its neighbouring tokens as well. Lastly, notice the striped pattern of the attention weights. This arrangement is a manifestation of the separated body and hand latents that have been stacked alternatively. It shows that the network learns to perform attention in a separate manner for both types of latents and guidance affects them differently across different layers as well.

Limitations. Our method is, after all, a data-driven method. It depends on the learned conditional gesture distribution of text and other modalities, which can lead to it generating the most common gesture type (beat gestures) seen for some words. Consequently, performing word-level guidance does not always guarantee the specific motion of accurate semantic sub-gesture type (*iconic*, *deictic*, *metaphoric*) etc.) at the focused word or phrase. However, as we analyzed, the usage of word-excitation guidance (WEG) mostly results in a semantically meaningful gesture as compared to the base prediction without WEG. For future works, a more explicit representation of gesture types and their mapping to words can be provided as a conditioning, which might help in predicting semantically accurate gestures. Secondly, the amount of focus each word/phrase attains in terms of gesture movements is dependent on the fact that speech also contains certain prosodic stress for that word. Similarly, if the gestures around focused words are already stressed adequately in motion or those words already have high attention on them, then the change introduced by guidance will only be subtle. Lastly, the choice of words affects the type of stress in gesture movements predicted and this can be highly subjective.

10. User Study

For evaluation of monadic synthesis, the user were shown a randomly sampled set of 10 forced-choice questions. Each question included a side-by-side animation of our method along with one of MLD [13], CaMN [47], or the ground-truth. The participants had to answer two question, (a) "Which of the two gesture motions appears more natural? and (b) "Which of the two gesture motions corresponds better with the spoken utterance?". These questions try to gauge plausibility of the motions and alignment of the generated gestures with the utterance. For the task of dyadic




Figure 10. Text attention example with focus on a phrase: (a) t = 990 (b) t = 400 (c) t = 10 and example with multiple individual words: (d) t = 990 (e) t = 400 (f) t = 10. Vertical axes show $M \times 2$ latent chunks where even and odd indices stand for body and hand joints respectively. Horizontal axes show word tokens where focused words are highlighted in red. Attention changes are highlighted in red boxes where neighboring tokens are also included to show the effect of Gaussian smoothing. Lastly, "
bos>" & "<eos>" tokens represent start and end of the text (refer Sec. 3.3)

synthesis, we showed 5 randomly sampled forced choice questions to each participant, comparing our method with the adapted MLD and the ground-truth. The participants had to judge the naturalness of the motions similar to previous task and also answer the question: "In which of the two interactions, the motion of interacting character fits well with both speech of the the main agent as well as their own speech, if any." We report percentage preference for both tasks. In the third section, we asked the users to evaluate the word-excitation guidance proposed in Sec. 3.3. Each question included three motions-corresponding to the ground-truth motion, non-guided motion, and wordexcitation guided motion — as well as the words that need to be excited during synthesis. We compare ground-truth, non-guided gesture, and word-excitation guided gesture. The users were asked to rate each motion on a Likert scale of 1-5, with 5 indicating the most semantically aligned gesture.

11. Implementation Details

Motion Representation. The motion x corresponds to the root-relative 3D coordinates for all J - 1 joints and camera-relative translation of the root joint. The hand joints are also made relative to their corresponding wrist joint. We also pre-process the joint positions following [24] by normalizing the motion sequence to start the root trajectory from the origin while facing the positive z-axis.

VAE. We implement decoupled scale-aware VAE using two transformer encoders in order to make two halves of the latent representation focus separately on body and hands. Each encoder is based on transformer architecture with long skip-connections utilized by Chen *et al.* [13] as they prove this method to be effective in retaining high information density in latent representation. The output of each encoder is combined into two quantities to represent Gaussian distribution parameters μ_{ϕ} and Σ_{ϕ} of the combined scale-aware latent space Z, where ϕ represent learnable weights of encoders. We can sample $z^{2\times d}$ using reparameterization trick [33].

We train the VAE until convergence with a combination of losses to achieve the desired reconstruction quality. MSE-based reconstruction loss is applied on the reconstructed motion $\hat{\mathbf{x}}$:

$$\mathcal{L}_2 = \|\hat{\mathbf{x}} - \mathbf{x}\|_2 \tag{8}$$

Moreover, Kullback-Liebler divergence \mathcal{L}_{KL} is used for regularizing the latent space:

$$\mathcal{L}_{KL} = D_{KL}(\mathcal{N}(\mathbf{z}; \boldsymbol{\mu}_{\phi}, \boldsymbol{\Sigma}_{\phi}) || \mathcal{N}(\mathbf{z}; 0, \mathbf{I}))$$
(9)

We also apply Bone Length Consistency Loss [14], which ensures that bone lengths do not vary across frames in a gesture sequence by minimizing the variance of bone lengths

Hyperparameter	Value	
Latent dimension d	128	
Motion Length N	128	
Number of Joints J	63	
Motion chunks M	8	
λ_{KL}	0.05	
λ_{lap}	1	
λ_{bone}	1	
Transformer Layers	5	
Attention Heads	2	
Learning Rate	1×10^{-4}	
Optimizer	AdamW [50]	
FPS	25	

Table 6. List of values used for training VAE for our method

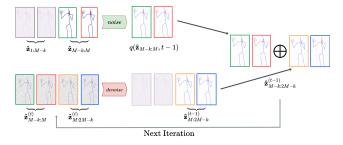


Figure 11. Iterative process for the perpetual rollout of arbitrary-length generation. This is based on the diffusion inpainting technique.

 l_n .

$$\mathcal{L}_{bone} = \frac{\sum_{n=1}^{N} (l_n - \bar{l})^2}{n - 1},$$
(10)

Lastly, the VAE loss also contains a Laplacian regularization term \mathcal{L}_{lap} as described earlier, to better reconstruct subtle jerks in gestures and reduce jitter.

$$\mathcal{L}_{VAE} = \mathcal{L}_2 + \lambda_{KL} \mathcal{L}_{KL} + \lambda_{lap} \mathcal{L}_{lap} + \lambda_{bone} \mathcal{L}_{bone}$$
(11)

In order to achieve time-aware latent representation, we encode time-aligned M chunks of motion $\{\mathbf{x}'_i\}_{i=1}^M$ using encoders by passing each \mathbf{x}'_i from ξ_b and ξ_h to get $\hat{\mathbf{z}}_i$. This sequence $\hat{\mathbf{z}} = \{\hat{\mathbf{z}}_i\}_{i=1}^M$ is applied with a positional encoding [71] along M to represent time-alignment. Along with positional encoding as queries, $\hat{\mathbf{z}}$ passed onto decoder \mathcal{D} as a memory to obtain $\hat{\mathbf{x}}$. This unique structure of $\hat{\mathbf{z}}$ allows us to perform arbitrary length generation with latent diffusion models, which generally are constrained to due to fixed-length generation.

Perpetual Generation Rollout. During inference of our diffusion framework, we leverage the time-aware latent sequence $\{\hat{\mathbf{z}}_i\}_{i=1}^M$ to autoregressively generate latent sequences for arbitrarily long sequences. As compared to ear-

lier approaches [47, 78], we do not concatenate our model's output which may cause irregular motion at the point of joining. We also do not encode variable length sequences in our VAE framework as done by MLD [13]. Instead, we propose an autoregressive generation approach to predict the time-aware latent sequence beyond M number of chunks. The key to this approach is an iterative process (shown by Fig. 11) where a sequence of future latent chunks is predicted based on the last k current latent chunks through a denoising process. Given the sequence $\hat{\mathbf{z}} \in \mathbb{R}^{M imes 2 imes d}$ represents motion \mathbf{x} of first N frames, we call it $\hat{\mathbf{z}}_{1:M}$ which is known to us. We utilize the last k latent chunks from this known sub-sequence, i.e. $\hat{\mathbf{z}}_{(M-k):M}$, and generate the next M-k latent chunks through the denoising process to obtain a new overlapping sequence $\hat{\mathbf{z}}_{(M-k):(2M-k)}$. Every time we need to generate the next (M-k) : (2M-k) sequence, we first inject noise to the previously known (M - k) : Msub-sequence until the t-1 diffusion timestep. Then, this sub-sequence is concatenated with the latent sub-sequence at M: (2M-k) which contains new latents for the nonoverlapping part in (M - k) : (2M - k) sequence. This concatenated sequence $\hat{\mathbf{z}}_{(M-k):(2M-k)}^{(t-1)}$ is then passed to the next denoising iteration where the process repeats by noising the known part for the next diffusion timestep. This technique follows the masked denoising technique used for diffusion image inpainting [51].

$$\hat{\mathbf{z}}_{M-k:2M-k}^{(t-1)} = \oplus (q(\hat{\mathbf{z}}_{M-k:M}, t-1), \hat{\mathbf{z}}_{M:2M-k}^{(t-1)}) \quad (12)$$

Here, the \oplus operator concatenates along latent chunks to total length of M for each sequence. When applied iteratively to the subsequent new frames, this process enables an autoregressive rollout of fixed-length gesture sequences into infinite-length synthesis. We set the value of the hyperparameter k as k = M/2 for simplicity.

Details on Denoising Network. We design denoising network for the latent diffusion framework to predict $\epsilon_{\theta}(\hat{\mathbf{z}}^{(t)}, t)$. We implement the denoising schedule based on DDPM framework with hyperparameters presented in Tab. 7. This framework consists of a Markovian chain of successively adding Gaussian noise ϵ to $\hat{\mathbf{z}}^{(0)}$ for T timesteps i.e. *forward diffusion* process. Through this process, $\hat{\mathbf{z}}^{(0)}$, which was sampled from data distribution, becomes $\hat{\mathbf{z}}^{(T)}$, which follows noise distribution $\mathcal{N}(0, \mathbf{I})$ assuming T is sufficiently large.

$$q(\hat{\mathbf{z}}^{(1:T)}|\hat{\mathbf{z}}^{(0)}) = \prod_{t=1}^{t=T} q(\hat{\mathbf{z}}^{(t)}|\hat{\mathbf{z}}^{(t-1)})$$
(13)

where $q(\hat{\mathbf{z}}^{(t)}|\hat{\mathbf{z}}^{(t-1)}) = \mathcal{N}(\hat{\mathbf{z}}^{(t)}|\sqrt{1-\beta_t}\hat{\mathbf{z}}^{(t-1)}, \beta_t \mathbf{I})$, describes evolution of latent distribution during the noising

Hyperparameter	Value	
d	128	
Range of β_t	$[8.5 \times 10^{-4}, 1.2 \times 10^{-2}]$	
Т	1000	
β_t Schedule	Scaled Linear [61]	
Self-Attention Heads	4	
Decoder Layers	9	
Learning Rate	7×10^{-5}	
Optimizer	AdamW	

Table 7. List of hyperparameters for denoising network in our method

process at time step t. Here, β_t represents the rate of diffusion. The *reverse diffusion* process consists of denoising $\hat{\mathbf{z}}^{(T)} \sim \mathcal{N}(0, \mathbf{I})$ for T timesteps to generate a latent sequence $\hat{\mathbf{z}}^{(0)}$:

$$p_{\theta}\left(\hat{\mathbf{z}}^{(0:T)}\right) = p\left(\hat{\mathbf{z}}^{(T)}\right) \prod_{t=1}^{T} p_{\theta}\left(\hat{\mathbf{z}}^{(t-1)} | \hat{\mathbf{z}}^{(t)}\right), \quad (14)$$

where $p_{\theta}(\hat{\mathbf{z}}^{(t-1)}|\hat{\mathbf{z}}^{(t)})$ is approximated using a denoiser neural network $f_{\theta}(\hat{\mathbf{z}}^{(t-1)}|\hat{\mathbf{z}}^{(t)}, t, \mathbf{C})$, which is trained to predict noise We use transformer decoder network as f_{θ} which takes $\hat{\mathbf{z}}^{(t-1)}$ as queries along with diffusion timestep t and conditioning set C as memory input. We apply positional encoding to queries and individual memory inputs similar to [71]. To better distinguish between body and hand latents in $\hat{\mathbf{z}}^{(t-1)}$, we add a learned embedding that aims to differentiate between body and hand parts of the latent representation. We also add a learned embedding to each element of our conditioning set C separately which helps the network differentiate between different conditioning types. Each transformer layer starts with Self-Attention and LayerNorm layers, along with a time-layer based on Stylization Block [80] to incorporate diffusion timestep embedding. Multi-modal cross attention consists of the same number of heads as the number of elements in the conditioning set C. The outputs of all heads are aggregated using a linear projection, which is followed by another linear layer with GeLU activation [28].

Guidance Parameters. We modify classifier-free guidance to add modality-level control for each element in our conditioning set. The random modality dropout rate is set to 10% and global guidance scale λ_m is set to 7.5. The values of w_c is determined by the task at hand. For example, if we want to extract only the gesture styles of different speakers regardless of input text and audio, we set all w_c to 0 except $w_s = 1$, which corresponds to speaker identity. This will generate *unconditional* gestures in the style of a specific speaker (see supplemental video for the example). For word-excitation guidance, step size α , goes from 100 to 70.71 as it varies w.r.t. diffusion timestep. The kernel size for Gaussian smoothing is 3.

Semantic Consistency Evaluation Model: Our method can generate semantically meaningful gestures (as shown in Suppl. Video), thanks to the proposed Word Excitation Guidance (WEG). We conduct this ablation the following way. First, we trained a binary classifier that classifies 1s motions of the BEAT dataset into either beat gesture, or semantic gesture type (based on the GT labels). Here semantic class consists of iconic, metaphoric, and deictic classes. This classifier is then used as an oracle to compute the recall of our generated motions for semantic class predictions. Specifically, we extract the speech and text for the sentence in which a semantic gesture has been labeled in dataset. These are then input to CONVOFUSION to generate the corresponding gestures, with and without WEG. For the case of WEG, we focus on the exact words wherein the semantic gesture occurs in the sentence.

12. Evaluation Metrics

We report quantitative results on Beat Alignment Score [44], FID, Diversity, L1 Divergence and Semantic Relevance Gesture Recall (SRGR) [47] and here we briefly describe each one of them. Beat Alignment Score was initially introduced [44] to measure the alignment of music beats to dance motion for the task of music-to-dance synthesis. This has also been adapted for the task of gesture synthesis, where it measures the correlation between gesture beats and audio beats. It is useful in differentiating between static motions which do not align well with the audio from natural-looking gestures which have speechaligned kinematic beats. However, it can report false high values if the motion has a large amount of jitter because it would assume beats created by jitter align well with most of the audio beats. We can see this happening for methods that show high jitter [78, 84] in our experiments. They have high Beat Alignment score while their FID is also large.

We employ the Frechet Inception Distance (FID) metric provided by Yoon *et al.* [78], also known as FGD. We trained our FID network using implementation by Liu *et al.* [47]. It is based on an autoencoder network that is trained for reconstruction task, and is calculated by comparing features of the ground truth data x and generated data \hat{x} through:

$$FGD(\mathbf{x}, \hat{\mathbf{x}}) = \|\mu_r - \mu_g\|^2 + Tr(\Sigma_r + \Sigma_g - 2\sqrt{\Sigma_r \Sigma_g})$$
(15)

Methods that generate diverse gestures like ours and do not contain pre-pose information unlike CaMN [47] and Multi-Context [78], may suffer on this metric because our gestures will not try to match ground truth motion. Diversity computes the average pairwise Euclidean distance of the gesture generations in the test set. L1 Divergence (also called L1 variance) measures the distance of all frames N in a gesture sequence from their mean μ_N . Here B is size of test set.

$$L1div(\mathbf{x}) = \frac{1}{B} \sum_{i=1}^{N} |\mathbf{x}_i - \mu_N|$$
(16)

This metric specifically identifies if the gestures are static in movement and make less diverse movements along the generation length. As shown in supplemental video, CaMN [47] and MLD [13] suffer from this problem whereas, our method predicts different gestures according to the text and audio conditionings and does not have static motion.

Semantic Relevance Gesture Recall (SRGR) uses semantic score labelled in BEAT [47] as a weight for the Probability of Correct Keypoint (PCK) between the generated gestures and ground truth gestures. It aims to reward being close to ground truth motion at points where a semantically relevant gesture exists while also predicting diverse gestures, as mentioned by Liu *et al.* [47]. This metric has a similar issue as FID as it compares PCK between ground truth and prediction and due to many-to-many correspondence between gestures and speech, this might not be suitable. Therefore, we conclude that each metric focuses on certain aspects of gesture generation and human-annotated user study results are more conclusive to determine better generation quality and to perform a holistic analysis of gesture quality

13. Baseline Training Details

In the following, we provide details on how we process all the different modalities for our dataset (Sec. 13.1) and provide details for training each method we use for comparison (Sec. 13.2).

13.1. Dataset

BEAT. We utilize the BEAT dataset [47] in order to augment the training data for our method so that it better generalizes to the task of monadic gesture synthesis. It consists of 60 hours of English speaking training data, spanning 30 subjects that perform gesture motions. The dataset is rich in good training examples for monologue setting which can serve as a good baseline dataset to train our method. Inherently, BEAT's motion representation is different than what we use to train our method. Therefore, we re-target their skeleton definition to our skeleton definition in order to match it with our DND GROUP GESTURE dataset. Moreover, we convert their representation from BVH-based euler angle representation to joint positions using forward kinematics. Then we resample their dataset from 120 FPS to 25 FPS in order to match it with our training configuration. Lastly, we apply the preprocessing steps mentioned in Sec. 11 to get the final motions which we separate into 5.12-sec chunks i.e. 128 frames for training our method.

DND GROUP GESTURE. To apply our method to the task of dyadic synthesis, we utilize our recorded DND GROUP GESTURE dataset (see Fig. 7) to extract interactions between people in our dataset. We record the dataset in BVH format as well, however, we extract joint positions for training our method. We standardize dataset FPS to 25. Each of the five people in our dataset has their own separate audio channel which we have post-processed to get clean and denoised audio. We align audio channels with the recorded tracking and verify it manually as well. Finally, we separate out motions for each person and assign them identities which are kept consistent across multiple recording sessions. Then, we preprocess the dataset and separate it out in chunks of 128 frames.

Training/Test Splits. We split the BEAT dataset by reserving 5 out of 30 English speakers for the testing set, while the remaining go into training and validation splits. Therefore, all the results and comparisons on monadic synthesis using BEAT dataset are provided on unseen speakers which shows a method's generalizability to unseen audio and text inputs. For dyadic synthesis, we randomly sample and take out 10 percent for testing and rest for training and validation.

Representation of Modalities. We process audio by sampling it to 16000 Hz and extracting melspectrograms using librosa toolbox [53]. We use 80 mel-bands and a hop length of 512 for melspectrogram conversion. We process text through text tokenizer and convert them to embeddings through T5 text encoder [59] implementation by Hugging Face [73].

Lastly, all methods are trained on these dataset splits to ensure fairness. There are some differences between the type of representation used for audio and text in each method, which we elaborate on in the next section.

13.2. Methods for Comparison

ConvoFusion (Ours). We train our method on 128-frame sequences by learning a latent space representation of them Then we use our diffusion framework on top of it. Interestingly, we can incorporate both monadic and dyadic gesture synthesis tasks into single training. Thanks to Modality Guidance, we can use different modalities interchangeably by dropping them out of the training batch and setting an unconditional token in their place. For example, BEAT dataset only contains single-person gesture annotations and does not contain a co-participant, hence making it non-trainable for the task of dyadic synthesis. However, we can simply provide an unconditional token for the coparticipant's text which automatically turns the contribution of the corresponding modality guidance term to zero, and BEAT dataset can be trained jointly with DND GROUP GESTURE dataset. A similar approach can be taken for semantic annotation labels provided by BEAT dataset, which we do not provide for ours.

CaMN [47] & Multi-Context [78]. We train both of these methods using the official implementation of CaMN by Liu *et al.* on GitHub. The only modification that took place was the addition of our dataset pipeline which includes our version of BEAT dataset and DND GROUP GES-TURE dataset, which makes the motion dimensions from 141 to 189 to match to our setting. We use the provided WavEncoder in the implementation to process audio signals instead of melspectrograms. Lastly, we use motionaligned text instead of normal text inputs to be consistent with them. We also use the provided text-encoder to add our textual vocabulary to the text tokenizer for text preprocessing.

MLD [13]. This method by Chen *et al.* which uses latent diffusion models, was presented for the task of text-to-motion synthesis. We extend this method for the gesture synthesis task by utilizing our training procedure. To be consistent with their method, we use the text encoder which was used by MLD.

DiffGesture [84]. We use their official implementation on GitHub to train this method for the task of monadic gesture synthesis. Since DiffuGesture [81] does not provide an implementation for dyadic synthesis task and it is highly based on DiffGesture, we follow DiffuGesture's implementation details as close as possible and adapt DiffGesture to the dyadic synthesis task. As this method was originally trained on TED Dataset [77], which contains only the upper body, we double the capacity of their transformer network to cater to the increase in dimensionality in our setting to ensure fairness. The audio and text processing is kept consistent with DiffGesture's implementation. Lastly, for the task of dyadic synthesis, we provide co-participant's text as an additional conditioning input to match it with our training pipeline.