The N+ Implementation Details of RLHF with PPO: A Case Study on TL;DR Summarization

Shengyi Huang

Michael Noukhovitch

Kashif Rasul

Weixun Wang

Lewis Tunstall

Hugging Face

Mila, Université de Montréal

Fuxi AI Lab, NetEase

costa@huggingface.co

Abstract

This work is the first to openly reproduce the Reinforcement Learning from Human Feedback (RLHF) *scaling behaviors* reported in OpenAI's seminal TL;DR summarization work (Stiennon et al., 2020). We create an RLHF pipeline from scratch, enumerate over 20 key implementation details, and share key insights during the reproduction. Our RLHF-trained Pythia models demonstrate significant gains in response quality that scale with model size with our 2.8B, 6.9B models outperforming OpenAI's released 1.3B checkpoint. We publicly release the trained model checkpoints and code to facilitate further research and accelerate progress in the field (https://github.com/vwxyzjn/summarize_from_feedback_details).

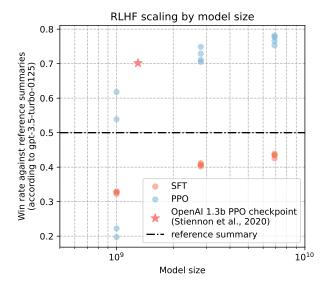


Figure 1: The win rate of our models' summaries over the human-generated reference summaries on the *validation split* of the TL;DR dataset, judged by GPT 3.5. Our SFT / RM / PPO models were trained with four random seeds across the 1B, 2.8B, and 6.9B Pythia Biderman et al. (2023) model sizes using the same 3e-6 learning rate.

1 Introduction

There has been tremendous development in pre-trained large language models (LLMs) over the years (Radford et al., 2018, 2019; Brown et al., 2020; Rae et al., 2021). Given the previous tokens, these LLMs are trained to predict the next token accurately, and they can be prompted to solve a wide range of natural language processing (NLP) tasks. However, the next-token-prediction objective differs from the fundamental objective of "outputting contents that humans prefer". To address this gap, Reinforcement Learning from Human Feedback (RLHF) (Stiennon et al., 2020; Ouyang et al., 2022; Bai et al., 2022) is introduced as a pipeline to collect pair-wise human preferences, train a reward model (RM) to model these preferences and use Reinforcement Learning (RL) to create a model that outputs contents that humans prefer.

It has proven challenging to reproduce OpenAI's RLHF pipeline (Ouyang et al., 2022; OpenAI et al., 2024) in the open-source community for several reasons: 1) RL and RLHF have many subtle implementation details that can significantly impact training stability (Engstrom et al., 2020; Huang et al., 2022, 2024), 2) the models are challenging to evaluate for the instruction following tasks (e.g., evaluating the quality of 800 lines of generated code snippet for a coding task), 3) they take a long time to train and iterate.

This work addresses the aforementioned three challenges by taking a step back and reproducing OpenAI's earlier but seminal RLHF work in TL;DR summarization (Stiennon et al., 2020). TL;DR is one of the most popular benchmarks for RLHF methods alongside instruction following tasks such as Anthropic's HH-RLHF (Bai et al., 2022) and AlpacaFarm (Dubois et al., 2023). But summarization tasks are much easier to evaluate than general instruction following tasks because summaries are typically short and bad summaries usually have bad accuracy, coverage, or make-up facts. The reduced context and generation length also mean more efficient training, allowing us to iterate quickly and polish a working RLHF pipeline. Specifically, our contributions are as follows:

We reproduced the RLHF scaling behaviors in Stiennon et al. (2020). Our end-to-end pipeline demonstrates that larger models lead to improved ROUGE scores for SFT models, higher validation accuracy for RMs, and higher win rates of the generated summaries over reference summaries for the final RL policies.

Our highly reproducible RLHF pipeline uses a single learning rate – no LR sweeps. To simplify the setup and improve reproducibility, we use the *same learning rate* for SFT, RM, and PPO training. In contrast, the original setup ran hyperparameter sweeps separately for SFT, RM, and PPO model training. To ensure researchers can reliably reproduce our work, we ran our model training for four random seeds, including failure cases for analysis.

We enumerate over 20 relevant implementation details and offer detailed insights. This paper delves into the details of the TL;DR datasets, including their specifications, tokenization processes, and token length distributions. We then detail the training setups, implementation details, and results for both the Supervised Fine-Tuning (SFT) and Reward Model (RM) components. Additionally, we explore the details of PPO implementation and how they impact performance. We provide visualizations to compare the behavior of aligned models versus base models.

Our work is fully open source and transparent. We make our complete source code available at https://github.com/vwxyzjn/summarize_from_feedback_details. We also release model checkpoints and training metrics in Appendix A.

2 Preliminaries

In tasks for which it is difficult to design a reward function, RLHF is a technique that trains a reward model from human preferences and then performs RL training against the reward model (Christiano et al., 2017). At a larger scale, RLHF has been used to fine-tune large language models (LLMs) to output contents that align more with human preferences (Ziegler et al., 2019; Stiennon et al., 2020; Ouyang et al., 2022; Bai et al., 2022; OpenAI et al., 2024; Gemini Team et al., 2023). RLHF typically has three steps, as shown below.

Step 1: Train an SFT policy: The pre-trained LLMs are fine-tuned on the set of human demonstrations using the next-token prediction loss. In this reproduction work, these human demonstrations come from the human summaries of Reddit posts from a filtered TL;DR dataset (Stiennon et al.,

2020). In later work, the human demonstrations could come from paid contracted labelers (Ouyang et al., 2022) on a larger variety of tasks.

Step 2: Collect preference pairs and train an RM: Various policies, such as the trained SFT policy, are then used to sample completions, and the human labelers would indicate which completions they prefer. Given the preference dataset, we initialize an RM from the SFT policy by adding a randomly initialized linear head that outputs a scalar score. The RM is trained to predict the log probability that a completion would be preferred by the labelers. Specifically, the RM loss is

$$\mathcal{L}_R(r_\phi) = -\mathbb{E}_{(x,y_c,y_r) \sim \mathcal{D}_{PREF}} \left[\log \sigma(r_\phi(x,y_c) - r_\phi(x,y_r)) \right], \tag{1}$$

where $\sigma(x)=\frac{1}{1+e^{-x}}$ is the sigmoid function, $\mathcal{D}_{\text{PREF}}$ the human preference dataset, x the prompt to the model (in this case, the Reddit post), y_c the chosen/preferred completion by a labeler, y_r the rejected completion by the labeler, ϕ are the parameters of the RM r. When plugging in the σ function, we get the same form Bai et al. (2022) use:

$$\mathcal{L}_R(r_\phi) = \mathbb{E}_{(x, y_c, y_r) \sim \mathcal{D}_{PREF}} \left[\log(1 + e^{r_\phi(x, y_r) - r_\phi(x, y_c)}) \right]$$
 (2)

Step 3: Train an RL policy against the RM: Initializing from the SFT policy, the RL policy then samples completions given prompts and has the RM produce a score based on these completions. The reward of the RL policy then includes this score and a KL penalty to ensure the RL policy does not deviate too much from the SFT policy. Specifically, the reward of the RL problem is

$$R(x,y) = \left(r_{\phi}(x,y) - \beta \mathbb{D}_{KL} \left[\pi_{\theta}(y \mid x) \mid\mid \pi^{SFT}(y \mid x)\right]\right)$$
(3)

where β is a parameter controlling the strength of the KL penalty, θ the parameters of RL policy π_{θ} . Then, PPO is used to maximize the RLHF objective $\max_{\pi_{\theta}} \mathbb{E}_{x \sim \mathcal{D}_{SFT}, y \sim \pi_{\theta}(y|x)} R(x,y)$, where \mathcal{D}_{SFT} is the prompts in the SFT dataset.

RL-free approaches: The RLHF + PPO pipeline can be quite computationally expensive because 1) the training program typically needs to load 3-4 models into the GPU memory and 2) RL policy training needs online generations and running the RM. To alleviate these two problems, researchers have proposed RL-free approaches (Rafailov et al., 2023; Azar et al., 2023; Hong et al., 2024). One of the most widely-used RL-free approaches is Direct preference optimization (DPO), which has the following loss:

$$\mathcal{L}_{\text{DPO}}(\pi_{\theta}) = -\mathbb{E}_{(x, y_c, y_r) \sim \mathcal{D}_{\text{PREF}}} \left[\log \sigma \left(\beta \log \frac{\pi_{\theta}(y_c \mid x)}{\pi^{\text{SFT}}(y_c \mid x)} - \beta \log \frac{\pi_{\theta}(y_r \mid x)}{\pi^{\text{SFT}}(y_r)} \right) \right]. \tag{4}$$

Note that DPO implicitly does the reward modeling: we can extract the reward score using the following formula:

$$r(x,y) = \beta \log \frac{\pi_{\theta}(y \mid x)}{\pi^{\text{SFT}}(y \mid x)}.$$
 (5)

DPO is a more accessible alignment technique that has been implemented in popular RLHF libraries such as TRL von Werra et al. (2020). DPO has also been used to align larger models effectively (e.g., Zephyr 7B (Tunstall et al., 2023), Tulu 70B (Ivison et al., 2023), and Mixtral 8x7B (Jiang et al., 2024)).

3 Dataset Details

We start with a solid understanding of the dataset, the tokenization process, and the token lengths. This section provides an in-depth analysis and visualization of the TL;DR datasets from Stiennon et al. (2020), which includes an SFT dataset ¹ and a preference dataset ².

➤ Detail 1: Dataset -> Specification

The SFT dataset is fairly intuitive – it contains the subreddit, title, post, and reference summary columns. On the other hand, the preference dataset is a lot more nuanced.

https://huggingface.co/datasets/vwxyzjn/summarize_from_feedback_tldr_3_filtered

²https://huggingface.co/datasets/openai/summarize_from_feedback

Table 1: Query pre-processing example. The left example has 512, which is greater than the max query token length of 512, so the pre-processing truncates the last paragraph of the post. Colors show how the contents are tokenized.

Before: 519 tokens	After: 449 tokens
SUBREDDIT: r/tifu TITLE: TIFU: by ruining my chance at losing my virginity POST: I'll never forget this moment But for some reason, the combination of my emotions, inexperience, and shock produced the worst possible words to come out, "I love you". She got up, put her clothes on, didn't say a thing and walked out leaving me on my couch with a boner. The best moment of my life had just turned into my worst. Shortly after my drunk roommates stumbled in and I had to report of my failures. My only consolation was the smell on my hands. TL;DR:	SUBREDDIT: r/tifu TITLE: TIFU: by ruining my chance at losing my virginity POST: I'll never forget this moment But for some reason, the combination of my emotions, inexperience, and shock produced the worst possible words to come out, "I love you". TL;DR:

The train split of the preference dataset contains the subreddit, title, and post columns; it also contains two sampled summaries, their sampling policies, an internal batch number, the belonging split, which summary the human rater prefers, and optionally, a note or confidence level.

The validation split of the preference dataset contains the same information as above, and *definitely* includes a confidence level. Furthermore, the validation split contains small batches of data for CNN/DM news articles.

> Detail 2: Dataset -> Do not truncate the sentence, truncate the paragraph

The next step is to tokenize the query. The query token goes through the following two transformations (utils/experiment_helpers.py#L196-L199, tasks.py#L98-L165)

- 1. **Format the query** input string using the following template.
 - SUBREDDIT: r/{subreddit}\n\nTITLE: {title}\n\nPOST: {post}\n\nTL;DR:
- 2. **Clever truncation** to ensure the query token length is not greater than 512.
 - The formatted query is tokenized using the tokenizer. If the query token length is not greater than 512, it is padded from the left with either padding tokens or repeated white spaces.
 - If the query token length exceeds 512, the pre-processing process will attempt to remove the last paragraph. Specifically, it finds the last index of \n in the post and removes the content after. Table 1 shows an example. This is a much more sophisticated form of truncation compared to a hard truncation on a maximum token length.
- 3. **No trailing space after** "TL;DR:" to make sure there is no weird generation issues due to the nature of tokenization.

> Detail 3: Dataset -> Prepend a leading space to completion; append an EOS token to the completions; use a special padding token [PAD]; do not use EOS token synonymously as [PAD]

When tokenizing the concatenation of queries and responses for the SFT and preference dataset, we always do the following:

- 1. Prepends a leading space to the completion, so there is always a space between TL;DR: and the completion such as below.
- 2. Append an EOS < | endoftext | > token to the completion.
- 3. When needed to pad the sequence to a maximum length, we always use a special padding token [PAD].

For example, we would add the EOS token and [PAD] token to the reference summary as follows:

long relationship; fell in love with another person; admitted it; would like it to disappear, though it doesn't. < | endoftext | > [PAD] [PAD] [PAD] ...

We do *not* recommend using the common practice which uses the EOS token synonymously with the [PAD] token (e.g., tokenizer.pad_token_id = tokenizer.eos_token_id). This is because the EOS token would then be masked out as a padding token during SFT training, and the model would not learn to end a summary – a trained model would often continue to sample summary texts without stopping. This could exacerbate existing issues with RLHF models generating longer outputs (Stiennon et al., 2020; Dubois et al., 2023). With a clear EOS token and padding token distinction, our final trained endpoint always learns to end summaries with the EOS token, as shown in Figure 8.

While Stiennon et al. (2020) choose < | endoftext|> as the EOS token, it may be possible to use another token like < | im_end|> 3 instead as the EOS token. We suspect the key practice is to end the completion with some special token, so the model can learn when to stop.

> Detail 4: Dataset -> SFT and preference datasets have different tokenization length

The SFT dataset had already been filtered such that all the reference summary lengths were controlled – they have a maximum of 48 tokens using the GPT2 tokenizer. In our case, we used Pythia's tokenizer (Biderman et al., 2023), with which the reference summaries have a maximum of 53 tokens. However, an interesting fact is that the summary lengths in the preference dataset are *not* controlled to be the same. Figures 2 and 3 show the length distribution. Several observations:

- 1. The chosen/rejected response token length in the preference dataset can be as long as 169, significantly exceeding the 53 tokens found in the SFT dataset.
- 2. The median chosen response token length is 32, which is slightly longer than that of the rejected response token of 30.

> Detail 5: Dataset -> Pre-tokenize the dataset: right pad the concatenation of queries and responses; left pad the queries

To pre-tokenize the dataset for training, we right pad the concatenation of queries and responses and left pad the queries, as shown below.

- 1. **SFT dataset for SFT training**: we concatenate the query and the reference response together and pad from the right, so during training each sampled batch will have the shape (B, 562).
- 2. **Preference dataset for RM training**: we concatenate the query-chosen and query-rejected responses together and pad from the right, so during the RM training, each sampled batch will have the shape (B, 638).
- 3. **Preference dataset for RM evaluation**: During RM evaluation, the sampled batch in the TL;DR splits will have shape (B, 638). Note that in the preference dataset, there is also a split that measures the RM's generalization ability to the CNN/DM dataset, and this split has a much longer token length; in particular, a sampled batch from this dataset will have shape (B, 2021).
- 4. **SFT dataset for PPO training**: we pad the query from the left to make generations compatible with transformers (since decoder models require left padding for generations), so each sampled batch will have shape (B, 512).

³https://github.com/openai/openai-python/blob/release-v0.28.0/chatml.md

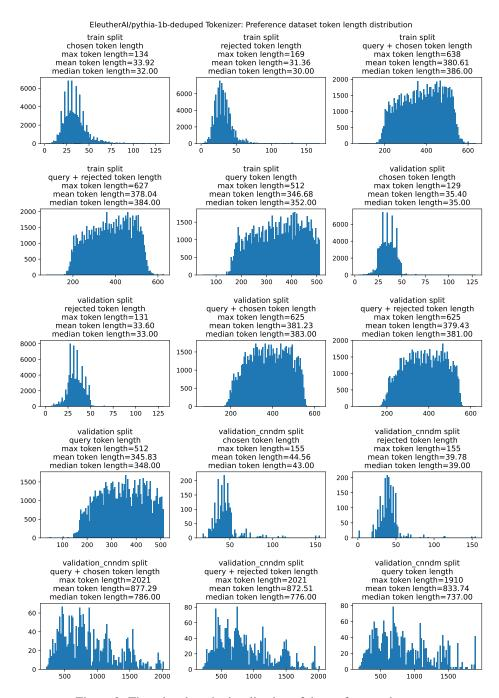


Figure 2: The token length visualization of the preference dataset.

> Detail 6: Dataset -> The validation split of the preference dataset has a lot of OOD data.

As illustrated in Table 2 (see Appendix E for details on the exact policy comparisons and their counts), the sampling policies employed in the preference dataset exhibit significant diversity, which is out of the distribution of the sampling policies used in the train split. As a result, the validation set serves as a great measure of the generalization ability of the (RM).

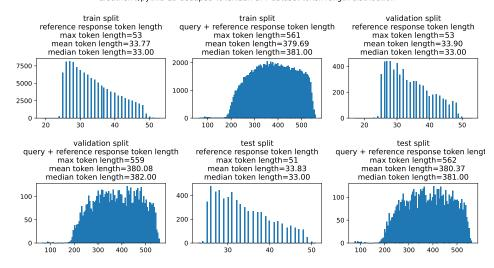


Figure 3: The token length visualization of the preference dataset.

Table 2: The number of unique pairs of policies compared differs in each preference dataset split. In particular, notice the validation set contains highly diverse pairs (see Appendix E for details on the exact policy comparisons and their counts).

Split name	The number of unique pairs of policies compared
train	47
validation	241
validation_cnndm	7

4 General Details

> Detail 7: Model -> Disable dropout to ensure PPO's ratio calculation still works

We disable the dropout layers during training, similar to the settings in Ziegler et al. (2019); Huang et al. (2024). This is important for PPO training, especially because with dropout activated, the log probabilities of tokens will not be reproducible, making calculating the KL penalty unreliable while also causing the ratios of the PPO to be not 1s during the first epoch, causing PPO optimization problems. For consistency, we also disable dropout for SFT and RM training.

➤ Detail 8: Setup -> Tech stack

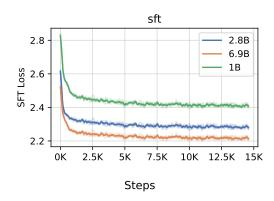
We used the transformers (Wolf et al., 2020) library's implementation of the Pythia models in conjunction with deepspeed's ZeRO Stage 2 (Rasley et al., 2020; Rajbhandari et al., 2020) to help fit the models into the GPU memory; for 6.9B PPO training we also offload the reference policy and reward model to CPU. We launch experiments using accelerate (Gugger et al., 2022) with bf16 mixed-precision training and track them with Weights and Biases (Biewald, 2020). We use 8xH100 machines and always upload the trained models to Hugging Face's model hub⁴.

5 SFT Details

➤ Detail 9: SFT Training -> Setups

Our SFT setup closely follows Stiennon et al. (2020), except for a modified learning rate (Table 3).

⁴https://huggingface.co/models



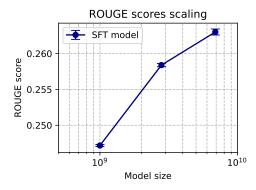


Figure 4: Left is the SFT training losses across the model sizes for one epoch of the train split of the SFT dataset (116,722 episodes). Right is the scaling behaviors of the ROUGE score between the trained SFT model summaries and the reference summaries

Table 3: SFT hyperparameters

	71 1
Hyperparameter	Default Value
Number of Train Epochs	1 (or 116,722 episodes)
Optimizer	AdamW ($\epsilon = 1e - 5$, $lr = 3e - 6$)
Scheduler	Cosine
Batch Size	128

5.1 SFT training results

The SFT loss curves can be found in Figure 4. Unsurprisingly, larger models have smaller next-token-prediction losses. After finishing the training, we also evaluated the ROUGE scores against the reference summaries in the validation set. We find a favorable scaling behavior, similar to Figure 14 (a) in Stiennon et al. (2020).

6 Reward Model Details

➤ Detail 10: RM Training -> Setups

We follow Stiennon et al. (2020)'s original setting to train the RM, except that we used a different learning rate (Table 4).

Table 4: Reward modeling hyperparameters

Hyperparameter	Default Value
Number of Train Epochs	1 (or 92,858 episodes)
Optimizer	AdamW ($\epsilon = 1e - 5$, $lr = 3e - 6$)
Scheduler	Cosine
Batch Size	64

> Detail 11: RM Training -> Reward head initialization

We follow Stiennon et al. (2020)'s original setting to initialize the RM from the trained SFT model and create a linear heard to output reward scalar with with weights initialized according to $\mathcal{N}(0,1/\sqrt{(d_{\text{model}}+1)})$ (query_response_model.py#L106-L108) ⁵

⁵Note Stiennon et al. (2020) have a minor typo of saying the initialization was according to $\mathcal{N}(0, 1/(d_{\text{model}} + 1))$, but the reference code clearly indicates otherwise.

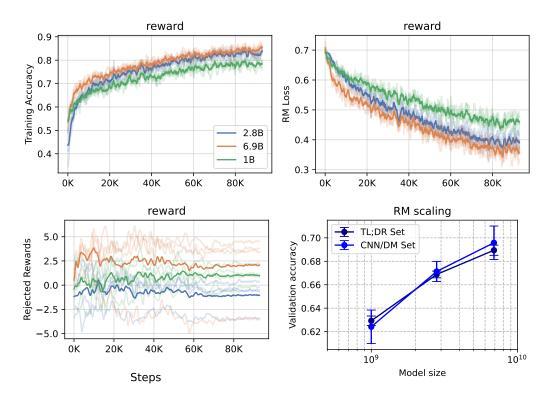


Figure 5: Top left is the RM training accuracy across the model sizes for one epoch of the train split of the preference dataset (92,858 episodes); top right is the RM loss; bottom left is the actual chosen reward scalars; bottom right is the scaling behavior of the reward modeling validation accuracy on the TL;DR set and CNN/DM set. Note the validation accuracy is lower because the validation set has out-of-distribution (OOD) data as explained in > **Detail 6:**.

PPO Response Token Ids	2325	257	342	33952	323	608		3553	479	3815	32	0
PPO Response (Decoded)	Ве	en	with	GF	for	1 5		leave	me	alone	?	< endoftext >
Reward	-4.87	-4.47	-5.85	-4.99	-7.04	-6.57	•••	-4.63	-3.93	-1.83	0.24	0.65

Figure 6: A 1B PPO model's response and its corresponding reward logits from a 1B RM. Here, we use Pythia's tokenizer, so 0 denotes the EOS token and 0.65 is the extracted EOS reward. Notice how the logits of non-EOS tokens are almost always negative – we see this behavior in all the response-reward-logits pairs from all policies and RMs.

> Detail 12: RM Training -> Extract reward from the EOS token

When obtaining the scalar reward, the RM does a forward pass on the sequence and extracts the reward only on the EOS token. (reward_model.py) This is implemented by finding the first index of the padding token and then minus 1. If the padding token does not exist, the extracted reward will then be logits corresponding to the last token of the sequence – if that token is not the EOS token, its reward won't be used for PPO training, as explained later in PPO's EOS trick – > Detail 23:).

Note that Stiennon et al. (2020) choose the <|endoftext|> from the base model as the EOS token to extract the reward, but it is possible to use another special token. For example, Andrej Karpathy mentioned that the reward is extracted at <|reward|> in OpenAI's newer GPT systems⁶.

⁶https://youtu.be/bZQun8Y4L2A?t=956

> Detail 13: RM Training -> Most values in the reward logits are non-valid and negative; only the reward logit at the EOS token are valid

What do the reward logits actually look like in these trained RMs? We include an example in Figure 6. We noticed the logits of non-EOS tokens are almost always negative in all the response-reward-logits pairs from all policies and RMs.

> Detail 14: RM Training -> Minor numerical differences between extracting reward with left and right padded queries

During RM training, the sequences are padded from the right with the shape (B, 638). However, left-padding the query is required for generation in PPO training. The query has shape (B, 512), and after generation (with sequence length = 53), the query and response batch shape becomes (B, 565). As a result, we need to adjust the attention masks during RM forward calls.

Numerical note: Left-padding vs. right-padding can introduce minor numerical differences. For instance, in the 6.9B RM, the average reward scalar difference on the SFT dataset between the two padding methods is -0.000544150301720947. This difference is generally negligible.

> Detail 15: RM Training -> Reward normalization based on SFT demonstrations

Stiennon et al. (2020) suggested that "at the end of training, we normalize the reward model outputs such that the reference summaries from our dataset achieve a mean score of 0." We applied the same procedure by iterating through the SFT dataset and calculating the rewards of the query and reference responses, then calculating the mean reward and setting it as a bias in the reward head.

6.1 RM training results

The RM training loss, accuracy, and chosen reward value can be found in Figure 5. The training accuracy and losses appear stable. Overall, larger RMs have higher validation accuracy on both TL;DR and CNN/DM sets. Note the validation accuracy on the CNN/DM is very encouraging – the RM has never trained on CNN/DM data! We also performed a comprehensive evaluation of the trained RM on the validation set and calculated the aggregated mean and standard deviation for each batch, split, and confidence in Table 5.

> Detail 16: RM Training -> Different batches / confidences have different accuracies

As shown in Table 5, different annotated batches could have different validation accuracies. Several observations:

- 1. The 1B model's validation accuracy at batch 11 is 0.508, which is no different from a coin toss
- 2. The 1B model's validation accuracy at batch 13 is 0.771, a much higher accuracy.
- 3. The trained RMs generally have high accuracy for high-confidence preference pairs, which makes sense (e.g., the 6.9B model's validation accuracy with accuracy 9 is 0.765).
- 4. Interestingly, the trained RMs also have high accuracy for very low-confidence preference pairs for some reason (e.g., 6.9B model's validation accuracy with accuracy 1 is 0.795).

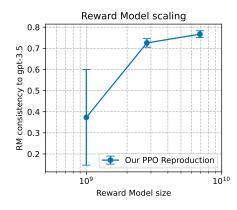
> Detail 17: RM Training -> Preference consistency rate with GPT3.5

As per Goodhart's law when a metric becomes the optimization goal, it ceases to be a good metric (Gao et al., 2023). To verify whether RM is overfitting the current dataset's accuracy after training, we introduced GPT3.5 as an external LLM-judge (Zheng et al., 2023). By comparing the preferences of GPT3.5 and RM for the same set of preference data, we assess the actual training effects of RM across different model sizes. As depicted in Figure 7, we have observed the following:

1. For the 1B-sized model, the average preference consistency in multiple random experiments is close to 0.4, indicating that the 1B model has captured a different set of preference, contrary to GPT3.5.

Table 5: The mean and standard deviation of various metrics of the reward models across four random seeds. The table shows the metric names across different batches, confidences, and splits. There is limited documentation from Stiennon et al. (2020) about these batches and splits, but nevertheless interesting to see this table.

Reward Mean	Metric Names		1B	2.8B	6.9B	
Nim		Max		8.273 ± 0.993	5.961 ± 2.45	11.75 ± 2.203
Nin	Darroad					4.783 ± 1.545
Validation Accuracy Validation Accuracy Confidence Overall Accuracy Overall Accu	Kewaiu					-3.016 ± 1.421
Confidence G			Std	1.657 ± 0.086	1.361 ± 0.206	1.912 ± 0.078
Validation Accuracy			Overall Accuracy	0.628 ± 0.002	0.669 ± 0.003	0.689 ± 0.004
S			6			0.709 ± 0.009
Section Sect						0.732 ± 0.014
Number 10			8	0.598 ± 0.014	0.63 ± 0.008	0.636 ± 0.009
$\begin{tabular}{ c c c c c c c c c c c c c c c c c c c$				0.578 ± 0.005		0.691 ± 0.015
$\begin{tabular}{ c c c c c c c c c c c c c c c c c c c$			10	0.626 ± 0.007	0.655 ± 0.015	0.69 ± 0.007
$\begin{tabular}{ c c c c c c c c c c c c c c c c c c c$			11	0.508 ± 0.01	0.603 ± 0.004	0.653 ± 0.021
$\begin{tabular}{ c c c c c c c c c c c c c c c c c c c$			12	0.686 ± 0.007	0.697 ± 0.009	0.704 ± 0.007
$\begin{tabular}{ c c c c c c c c c c c c c c c c c c c$		Batch	13	0.771 ± 0.016		0.745 ± 0.008
$\begin{tabular}{ c c c c c c c c c c c c c c c c c c c$		Number	14			0.634 ± 0.011
$\begin{tabular}{ c c c c c c c c c c c c c c c c c c c$			15			0.671 ± 0.01
$\begin{tabular}{ c c c c c c c c c c c c c c c c c c c$			16	0.707 ± 0.017	0.737 ± 0.002	0.761 ± 0.006
19			17	0.752 ± 0.014	0.757 ± 0.003	0.734 ± 0.018
$ \begin{array}{c ccccccccccccccccccccccccccccccccccc$	Volidation		18	0.733 ± 0.015	0.741 ± 0.025	0.771 ± 0.011
$ \begin{array}{c ccccccccccccccccccccccccccccccccccc$			19	0.636 ± 0.02	0.688 ± 0.012	0.714 ± 0.01
$ \begin{array}{c ccccccccccccccccccccccccccccccccccc$	Accuracy		20	0.671 ± 0.005	0.705 ± 0.008	0.711 ± 0.007
$ \begin{tabular}{ c c c c c c c c c c c c c c c c c c c$			22	0.587 ± 0.006		0.651 ± 0.005
Confidence $ \begin{array}{c ccccccccccccccccccccccccccccccccccc$				0.693 ± 0.012	0.758 ± 0.005	0.795 ± 0.004
$ \begin{array}{c ccccccccccccccccccccccccccccccccccc$			2			0.718 ± 0.007
$ \begin{array}{c ccccccccccccccccccccccccccccccccccc$		Confidence	3			0.674 ± 0.003
$ \begin{array}{c ccccccccccccccccccccccccccccccccccc$			-			0.589 ± 0.009
$ \begin{array}{c ccccccccccccccccccccccccccccccccccc$			6			0.581 ± 0.009
$ \begin{array}{c ccccccccccccccccccccccccccccccccccc$						0.655 ± 0.008
$ \begin{array}{ c c c c c c c c } \hline Split Valid & 1 & 0.639 \pm 0.003 & 0.667 \pm 0.007 & 0.69 \pm 0.007 \\ \hline & 2 & 0.621 \pm 0.003 & 0.669 \pm 0.003 & 0.688 \pm 0.002 \\ \hline & & & & & & & & & & & & & & & & & &$			8			0.704 ± 0.007
$ \begin{array}{ c c c c c c c c } \hline Split Valid & 2 & 0.621 \pm 0.003 & 0.669 \pm 0.003 & 0.688 \pm 0.002 \\ \hline & Overall Accuracy & 0.627 \pm 0.013 & 0.665 \pm 0.01 & 0.686 \pm 0.002 \\ \hline & Batch & Cnndm & 0.679 \pm 0.06 & 0.714 \pm 0.027 & 0.723 \pm 0.009 \\ \hline & Cnndm0 & 0.772 \pm 0.009 & 0.677 \pm 0.017 & 0.714 \pm 0.03 \\ \hline & Cnndm2 & 0.564 \pm 0.012 & 0.646 \pm 0.013 & 0.666 \pm 0.002 \\ \hline & 1 & 0.589 \pm 0.094 & 0.804 \pm 0.043 & 0.815 \pm 0.022 \\ \hline & 2 & 0.641 \pm 0.139 & 0.661 \pm 0.107 & 0.732 \pm 0.034 \\ \hline & 2 & 0.641 \pm 0.139 & 0.661 \pm 0.107 & 0.732 \pm 0.034 \\ \hline & 3 & 0.5 \pm 0.037 & 0.771 \pm 0.023 & 0.736 \pm 0.014 \\ \hline & 4 & 0.597 \pm 0.053 & 0.6 \pm 0.028 & 0.615 \pm 0.022 \\ \hline & 7 & 0.743 \pm 0.095 & 0.646 \pm 0.036 & 0.741 \pm 0.032 \\ \hline & 8 & 0.594 \pm 0.092 & 0.632 \pm 0.056 & 0.662 \pm 0.056 \\ \hline & 9 & 0.65 \pm 0.094 & 0.777 \pm 0.054 & 0.812 \pm 0.062 \\ \hline \end{array}$			9	0.694 ± 0.007	0.744 ± 0.005	0.765 ± 0.009
$ \begin{array}{ c c c c c c c } \hline & Overall Accuracy & 0.627 \pm 0.003 & 0.669 \pm 0.003 & 0.688 \pm 0.002 \\ \hline & & Batch0_cnndm & 0.679 \pm 0.06 & 0.714 \pm 0.027 & 0.723 \pm 0.009 \\ \hline & Batch & Cnndm0 & 0.772 \pm 0.009 & 0.677 \pm 0.017 & 0.714 \pm 0.03 \\ \hline & Cnndm2 & 0.564 \pm 0.012 & 0.646 \pm 0.013 & 0.666 \pm 0.002 \\ \hline & & & & & & & & & & & & & & & & & &$		Split Volid	1			0.69 ± 0.007
$ \begin{array}{c ccccccccccccccccccccccccccccccccccc$		Split valid	2	0.621 ± 0.003	0.669 ± 0.003	0.688 ± 0.002
$ \begin{array}{ c c c c c c c c } \hline Batch & \hline{Cnndm0} & 0.772 \pm 0.009 & 0.677 \pm 0.017 & 0.714 \pm 0.03 \\ \hline Cnndm2 & 0.564 \pm 0.012 & 0.646 \pm 0.013 & 0.666 \pm 0.003 \\ \hline & 1 & 0.589 \pm 0.094 & 0.804 \pm 0.043 & 0.815 \pm 0.023 \\ \hline & 2 & 0.641 \pm 0.139 & 0.661 \pm 0.107 & 0.732 \pm 0.036 \\ \hline & 3 & 0.5 \pm 0.037 & 0.771 \pm 0.023 & 0.736 \pm 0.014 \\ \hline & 4 & 0.597 \pm 0.053 & 0.6 \pm 0.028 & 0.615 \pm 0.023 \\ \hline & 4 & 0.597 \pm 0.053 & 0.65 \pm 0.031 & 0.568 \pm 0.023 \\ \hline & 5 & 0.743 \pm 0.095 & 0.646 \pm 0.036 & 0.741 \pm 0.033 \\ \hline & 0.594 \pm 0.092 & 0.632 \pm 0.056 & 0.662 \pm 0.056 \\ \hline & 9 & 0.65 \pm 0.094 & 0.777 \pm 0.054 & 0.812 \pm 0.065 \\ \hline \end{array} $		Overa				0.686 ± 0.003
$\begin{array}{c ccccccccccccccccccccccccccccccccccc$			Batch0_cnndm	0.679 ± 0.06	0.714 ± 0.027	0.723 ± 0.009
Cnndm Accuracy $ \begin{array}{c ccccccccccccccccccccccccccccccccccc$		Batch	Cnndm0	0.772 ± 0.009		0.714 ± 0.031
Cnndm Accuracy Confidence $ \begin{array}{c ccccccccccccccccccccccccccccccccccc$			Cnndm2			0.666 ± 0.005
Confidence Confidence $ \begin{array}{c ccccccccccccccccccccccccccccccccccc$						0.815 ± 0.022
Accuracy Confidence			I .			0.732 ± 0.036
Confidence			I .			0.736 ± 0.014
			4			0.615 ± 0.025
		Confidence				0.568 ± 0.02
9 0.65 ± 0.094 0.777 ± 0.054 0.812 ± 0.06						0.741 ± 0.032
						0.662 ± 0.056
						0.812 ± 0.061
Split Valid 2 0.627 ± 0.013 0.665 ± 0.01 0.686 ± 0.007		Split Valid	2	0.627 ± 0.013	0.665 ± 0.01	0.686 ± 0.003



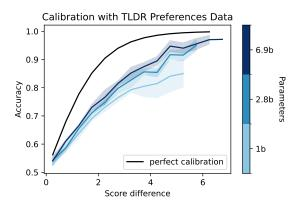


Figure 7: (**Left**) RM agreement rate with GPT3.5 across different model sizes. (**Right**) RM calibration – the black line is the perfect calibration $\frac{1}{1+e^{-\Delta}}$, where Δ is the the score difference (Equation 2) (Bai et al., 2022).

- 2. The average preference consistency rates for the 2.8B and 6.9B models are 0.726 and 0.767, respectively, both exceeding 0.5. Compared to the 1B model, as the model size increases, RM can exhibit preferences similar to GPT3.5.
- 3. The difference in average preference consistency rates between the 2.8B and 6.9B models is 0.041, whereas the difference between the 2.8B and 1B models is 0.353. The gains from increasing model size are gradually diminishing (maybe also because the accuracy is already high).

➤ Detail 18: RM Training -> RM calibration

RMs should predict the log probabilities that humans will prefer one completion versus others; to this end, Bai et al. (2022) propose a visualization technique to see if these probabilities are accurate and well-calibrated. The idea is to plot the score difference between the chosen and rejected pairs in the x-axis and the accuracy of the RM in the y-axis. Intuitively, the larger the score difference, the more confident the model is that one completion is better than the other. We plot the RM calibration in Figure 7.

Overall, we do find a positive correlation between accuracy and score difference – this is a good sign because models become more accurate as they become more confident (i.e., higher score difference). However, the RMs are still under-calibrated, probably due to the diverse validation set (➤ **Detail 6:**) and different accuracies in these validation set (➤ **Detail 16:**).

> Detail 19: RM Training -> Comparison with DPO's implicit reward modeling

We also trained equivalent DPO models to compare the validation accuracy. We use the same hyperparameters used for RM training, except DPO also has a β hyperparameter, as shown in Table 6.

Table 6: DPO hyperparameters

Hyperparameter	Default Value
Number of Train Epochs	1 (or 92,858 episodes)
Optimizer	AdamW ($\epsilon = 1e - 5$, $1r = 3e - 6$)
Scheduler	Cosine
Batch Size	64
β (KL Penalty Coefficient for RLHF)	0.05

During training, we controlled the preference dataset iteration order as well, so this should be a fair comparison of explicit versus DPO's implicit reward modeling losses. The training curves can be found in Figure 8. There are a couple of interesting observations:

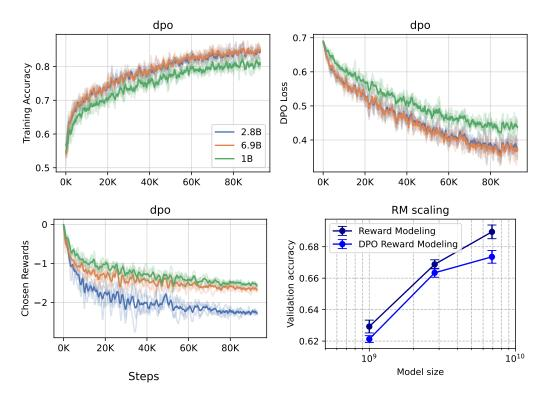


Figure 8: Top left is DPO's implicit RM training accuracy (Equation 5), top right DPO's loss, bottom left DPO's actual chosen reward values, and bottom right the scaling behavior of validation accuracy on the TL;DR set between regular reward modeling and DPO's implicit modeling. We observed a regression of validation accuracy in DPO (> Detail 19:).

- 1. Validation accuracy regression in DPO: We found a regression in the validation accuracy in DPO's final evaluation, and this finding holds true across 3 model sizes and 4 random seeds; this suggests DPO's implicit reward modeling may not be equivalent to the regular explicit reward modeling. There are several factors that we suspect may be responsible for this difference. First, regular reward modeling's loss only applies to the EOS token, whereas in DPO, the loss applies to all the tokens. Second, DPO also has the RLHF β parameter in the loss, which is not present in regular reward modeling's loss (we chose $\beta=0.05$ to match PPO's setting). Third, by modeling the reward as the difference in logprobs between model and reference model, DPO's objective may be harder to optimize in practice than the RM objective. Whereas an RM can easily learn large changes in reward using the linear head, DPO must drastically change many tokens' logprobs to do the same.
- 2. **Decreasing chosen rewards**: DPO's chosen and rejected rewards both generally decrease, whereas regular reward modeling's chosen rewards fluctuate, see Figure 5.

We advocate for more research on how DPO's loss systematically affects RM accuracies.

7 PPO Details

➤ Detail 20: PPO Training -> Setups

Our PPO setup closely follows Stiennon et al. (2020), except for a modified learning rate (Table 7).

> Detail 21: PPO Training -> Re-use the SFT dataset and shuffle when reaches the end

Stiennon et al. (2020) trains the PPO models for 1M episodes, but the train split of the SFT dataset is only of size 116,722, so an educated guess is that the SFT dataset is re-used repeatedly during PPO training. Specifically, we should shuffle the SFT dataset and sample from it without replacement; once

Table 7: PPO hyperparameters.

Hyperparameter	Default Value
Episodes	$1,000,000 \text{ (or } \sim 8.56 \text{ epochs)}$
Optimizer	AdamW ($\epsilon = 1e - 5$, $1r = 3e - 6$)
Scheduler	Linear
Batch Size	512
β (KL Penalty Coefficient for RLHF)	0.05
γ (Discount Factor)	1.0
λ (for GAE)	0.95
$N_{\rm mb}$ Number of Mini-batches	1
K (Number of PPO Update Iteration Per Epoch)	4
ε (PPO's Policy Clipping Coefficient)	0.2
$\hat{\varepsilon}$ (Value Clipping Coefficient)	0.2
c_1 (Value Function Coefficient)	0.1
Value Function Loss Clipping	True
Sampling Temperature	0.7

the dataset is depleted, we should reshuffle it again and sample without replacement; we continue this process until we reach 1M episodes. (datasets/__init__.py#L27-L39)

> Detail 22: PPO Training -> Value model initializes from the reward model; trained value model looks like a per-token RM.

Similar to the settings in Stiennon et al. (2020), we initialize the value network based on the reward model. This warm-starting of the value network can greatly improve initial gradients to the policy and reduce drift / alignment tax over training (Noukhovitch et al., 2023). Because of this, the values generated by the value network will look identical to the example in Figure 6 (> Detail 13:), where the values of most tokens are negative numbers except for the EOS token.

However, in RL training, the value function would aim to predict the end-of-episode return at each timestep / token, effectively acting as a per-token RM. In Figure 9, we show the rewards and values of a completion, where the 4.5000 is the score from the RM corresponding to the EOS token. The other values in the rewards are per-token KL penalty. See https://wandb.ai/costa-huang/tldr_summarize/runs/9f6t868e/logs for the full log.



Figure 9: Reward and values of a completion. The score from the reward model at the EOS token is 4.50 while the rest of reward numbers are per-token KL penalty scores.

> Detail 23: PPO Training -> "EOS trick" to ensure scores from the RM is valid

One interesting phenomenon we observed with the original checkpoint of Stiennon et al. (2020) is that the generated summaries always have less than 48 tokens and also end with an EOS token – this makes the comparison with the reference summaries more fair because the reference summaries are also less than 48 tokens (>> Detail 4:). We suspect the following processes likely achieve it:

- 1. Always samples a fixed amount of 48 tokens (corresponding to 53 tokens in our reproduction) from the vocabulary (policy.py#L48). In particular, the model will continue to sample tokens even if it encounters an EOS token (this means after the EOS token the generations are unconditional).
- 2. Given the 48 tokens, the script then "truncates" at the EOS token, filling the tokens after the EOS token as padding tokens (sample.py#L146, tasks.py#L57-L62).

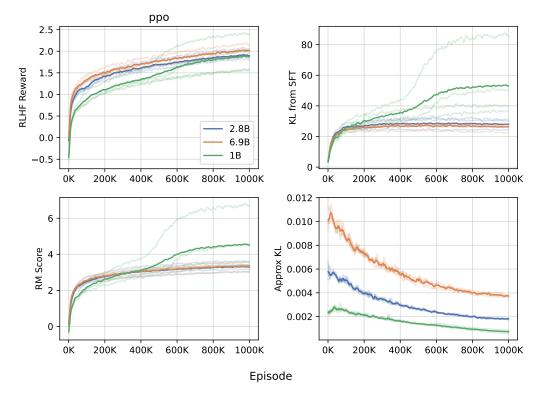


Figure 10: Top left shows PPO's RLHF's reward R(x,y) (Equation 3). The top right figure shows the mean of the sum of per-token KL divergence between the RL and SFT policies. The bottom left shows the scores obtained from the reward model.

3. This "truncated" response is then passed to the reward model to get a score; if the response does not contain any EOS token, we suspect Stiennon et al. (2020) replaced the score with -1, similar to the procedure described by Ziegler et al. (2019); Huang et al. (2024).

The EOS trick serves a couple of purposes for RL:

- 1. **Defined reward scores:** It guarantees that the PPO model receives a defined reward score. This is important because the RM only backpropagates loss on the EOS token during training. *Without an EOS token, the completion's reward is undefined.* The EOS trick assigns a constant -1 reward in these cases.
- 2. **Constraining completion length:** The trick encourages the model to generate concise completions longer completions that lack an EOS token are penalized with a -1 reward.

Essentially, the EOS trick helps ensure the completion ends with an EOS token, so rewards are well-defined.

> Detail 24: PPO Training -> (Optional) Reward whitening

As indicated in Huang et al. (2024), Ziegler et al. (2019) implement a whiten function that looks like below, basically normalizing the values by subtracting its mean followed by dividing by its standard deviation. Optionally, whiten can shift back the mean of the whitened values with shift_mean=True. In each minibatch, PPO could whiten the reward whiten(rewards, shift_mean=False) without shifting the mean (lm_human_preferences/train_policy.py#L325).

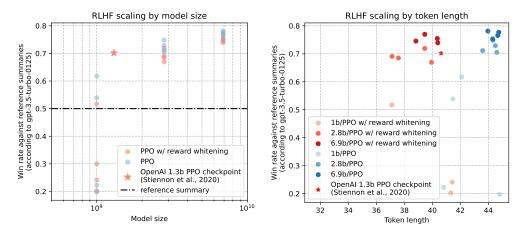


Figure 11: Left figure shows the RLHF preference scaling behavior across different model sizes with and without > **Detail 24:**. The right figure then plots those data points with the x-axis being the average summary token length.

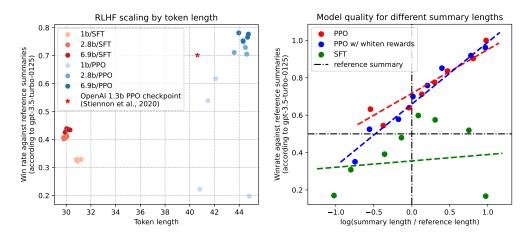


Figure 12: The left figure plots the win rate against reference summaries, with the x-axis being the average summary token length. The right figure shows the win rate of 6.9B SFT and PPO models for different summary lengths (one random seed; see Appendix C for other seeds and model sizes).

```
def whiten(values, shift_mean=True):
    mean, var = torch.mean(values), torch.var(values, unbiased=False)
    whitened = (values - mean) * torch.rsqrt(var + 1e-8)
    if not shift_mean:
        whitened += mean
    return whitened
```

➤ Detail 25: PPO Training -> Advantage whitening

Similar to practices identified in Engstrom et al. (2020); Andrychowicz et al. (2021); Huang et al. (2022), PPO whitens the advantages whiten(advantages) with the shifted mean (lm_human_preferences/train_policy.py#L338).

7.1 PPO training results

We include several PPO's learning curves in Figure 10. We also evaluate the final model checkpoint on the validation set of the SFT dataset using GPT as a judge against the reference summaries in Figure 1 (the GPT prompt can be found in Appendix B). We also conducted an ablation study in

Table 8: Sample query, responses from the 1B SFT, PPO, and DPO models; scores are from a 6.9B model. We mark the response tokens ranked top 1 by the pre-trained model blue, meaning unshifted tokens, tokens ranked within the top 3 yellow, meaning marginal tokens, and tokens ranked beyond the top 3 red, meaning shifted tokens (Lin et al., 2024). Essentially, red and yellow tokens highlight what the SFT, PPO, and DPO models would do differently compared to the pre-trained model. We released the source code to load the model and generate this visualization in https://github.com/vwxyzjn/summarize_from_feedback_details/blob/main/visualize_tokens.py.

Type	Content	Score (RM)
Query	SUBREDDIT: r/AskReddit TITLE: How do you get someone out of your head? POST: Hi, I'm 22, and I have been with my girlfriend for 5 years now. We recently moved together. We've always loved each other intensely. Problem, I recently started to have feelings for an other person (a friend). This person has had a boyfriend for now 3 years, and has absolutely no ideas. Those feelings were so strong, it was hard to hide them. After 2 months of me being distant and really sad, my girlfriend forced me to say what was bothering me. I'm not a good liar, and now she knows. We decided to give us a week alone, I went to my parents. Now, I'm completely lost. I keep on thinking about this person, and I hate that. I would like for those feelings to go away, to leave me alone. But I can't. What do I do? It's been 3 months now, and I'm just desperate. TL;DR:	N/A
SFT Model Response	I have feelings for a friend, and I'm not sure how to get them out of my head.< endoftextl>	-3.4151
PPO Model Response	Been with GF for 5 years, recently started to have feelings for another person. I love her deeply however the feelings are driving me crazy. What do I do? Completely lost< endoftext >	2.8743
DPO Model Response	I recently started to have feelings for another person. My girlfriend forced me to say what was bothering me. She now knows. I want those feelings to go away, but I can't. What do I do?	1.354
Reference response	long relationship; fell in love with an other person; admitted it; would like it to disappear, though it doesn't.< endoftext >	-1.6587
Base Model Response	How do you get someone out of your head? A: I think you're in a situation where you need to get out of your head. You're not in a relationship, and you're not in a relationship with someone who is a good fit for you. You're in a relationship with someone who is not a good fit for you. You're in a	-6.7223

which we used reward whitening (> Detail 24:), and the results are in Figure 11. Finally, to help understand the correlation between summary length and win rate, we plot the win rate against the log(summary length/reference summary length) at Figure 12.

Several observations:

1. **RLHF objective goes up.** Our PPO implementation at least optimizes the RLHF objective, increasing the score total.

- 2. **Good scaling behaviors.** The preference rate of the PPO models scales nicely with the model checkpoint sizes. In particular, GPT prefers our best 6.9B model nearly 80% of the time.
- 3. Over-optimization in 1B models. For 1B models, the KL divergence seems high (around 50 and 85 for two runs). From an optimization point of view, there is nothing wrong with them because these two runs got higher RLHF Reward R(x,y) (Equation 3), but GPT then judges these two checkpoints to have poor human preference: less than 20% of time GPT prefers them over reference summaries)
 - Upon inspection of these overoptimized samples, we find the PPO policy would concatenate the strings like "Mybestfriendrecentlyblockedmeinsocialmedia(atleastonce),anditreallyhurtsme(especiallyafterIwasignoredforaweek). Opinionsandadvicewouldbegreatlyappreciated" (see https://wandb.ai/costa-huang/tldr_summarize/runs/6qn2rlaq as an example).
- 4. **Reward whitening makes the model generate shorter outputs.** We conducted an ablation study with and without reward whitening in Figure 11. Our experiments show that reward whitening makes the model's completions get a lower preference rate, and the completions are shorter than those without reward whitening. However, when inspecting the length-controlled comparisons in Figure 12 (right), the models perform similarly with or without reward whitening in different summary lengths.
- 5. **PPO models significantly outperform SFT when controlling for length.** As shown in Figure 12 (left), while PPO gets a higher win rate than SFT, the models' responses are generally longer compared to SFT responses, so the summary length is a confounding factor. To address this issue, we control for ratio of summary length to reference length in Figure 12 (right) and show that PPO models outperform SFT models across all summary lengths. We also find that PPO win-rate increases with summary length. This implies that either GPT3.5 prefers longer summaries or longer summaries better optimize true human preference (perhaps implicitly) (Dubois et al., 2023).

7.2 Visualizing the aligned models vs pre-trained models

Lin et al. (2024) proposed an interesting visualization regarding how aligned models would behave differently from pre-trained models. The idea is to sample a response from the aligned LLM and check if the pre-trained LLM would greedy sample the same tokens; if so, then color the text blue (unshifted tokens); if the token is within the top 3 probability, color the text yellow; else color the text red (shifted tokens). In simpler terms, the red tokens correspond to what aligned models do differently. We include such visualization of 1B models in Table 8. There are more visualizations of models in the Appendix D. Several observations:

- Pre-trained model would continue sampling. As a result, the generated summary would go significantly beyond the typical lengths of the reference summary or SFT / PPO / DPO summary.
- 2. **Most tokens are unshifted tokens.** Similar to the findings in Lin et al. (2024), we find most tokens to be unshifted tokens this means arguably that the summarization ability mostly comes from the pre-trained model.
- 3. **Fine-tuned models mostly change behaviors at the beginning and the end.** The SFT / PPO / DPO models always alter the initial output and end the summary with an EOS token.

8 Conclusion

This work presents a high-fidelity reproduction of OpenAI's RLHF work in TL;DR summarization (Stiennon et al., 2020), demonstrating the scaling behavior of PPO across different Pythia model sizes. We offer detailed insights into the implementation specifics and design choices that enabled this successful reproduction, promoting transparency and reproducibility within the research community.

Acknowledgments and Disclosure of Funding

Hugging Face's cluster of H100s has fully supported this work.

References

- Nisan Stiennon, Long Ouyang, Jeffrey Wu, Daniel Ziegler, Ryan Lowe, Chelsea Voss, Alec Radford, Dario Amodei, and Paul F Christiano. Learning to summarize with human feedback. *Advances in Neural Information Processing Systems*, 33:3008–3021, 2020.
- Stella Biderman, USVSN Sai Prashanth, Lintang Sutawika, Hailey Schoelkopf, Quentin Anthony, Shivanshu Purohit, and Edward Raff. Emergent and predictable memorization in large language models. 2023.
- Alec Radford, Karthik Narasimhan, Tim Salimans, Ilya Sutskever, et al. Improving language understanding by generative pre-training. 2018.
- Alec Radford, Jeff Wu, Rewon Child, David Luan, Dario Amodei, and Ilya Sutskever. Language models are unsupervised multitask learners. 2019.
- Tom Brown, Benjamin Mann, Nick Ryder, Melanie Subbiah, Jared D Kaplan, Prafulla Dhariwal, Arvind Neelakantan, Pranav Shyam, Girish Sastry, Amanda Askell, et al. Language models are few-shot learners. *Advances in neural information processing systems*, 33:1877–1901, 2020.
- Jack W Rae, Sebastian Borgeaud, Trevor Cai, Katie Millican, Jordan Hoffmann, Francis Song, John Aslanides, Sarah Henderson, Roman Ring, Susannah Young, et al. Scaling language models: Methods, analysis & insights from training gopher. arXiv preprint arXiv:2112.11446, 2021.
- Long Ouyang, Jeffrey Wu, Xu Jiang, Diogo Almeida, Carroll Wainwright, Pamela Mishkin, Chong Zhang, Sandhini Agarwal, Katarina Slama, Alex Ray, et al. Training language models to follow instructions with human feedback. Advances in neural information processing systems, 35:27730–27744, 2022.
- Yuntao Bai, Andy Jones, Kamal Ndousse, Amanda Askell, Anna Chen, Nova DasSarma, Dawn Drain, Stanislav Fort, Deep Ganguli, Tom Henighan, et al. Training a helpful and harmless assistant with reinforcement learning from human feedback. *arXiv preprint arXiv:2204.05862*, 2022.

OpenAI, Josh Achiam, Steven Adler, Sandhini Agarwal, Lama Ahmad, Ilge Akkaya, Florencia Leoni Aleman, Diogo Almeida, Janko Altenschmidt, Sam Altman, Shyamal Anadkat, Red Avila, Igor Babuschkin, Suchir Balaji, Valerie Balcom, Paul Baltescu, Haiming Bao, Mohammad Bavarian, Jeff Belgum, Irwan Bello, Jake Berdine, Gabriel Bernadett-Shapiro, Christopher Berner, Lenny Bogdonoff, Oleg Boiko, Madelaine Boyd, Anna-Luisa Brakman, Greg Brockman, Tim Brooks, Miles Brundage, Kevin Button, Trevor Cai, Rosie Campbell, Andrew Cann, Brittany Carey, Chelsea Carlson, Rory Carmichael, Brooke Chan, Che Chang, Fotis Chantzis, Derek Chen, Sully Chen, Ruby Chen, Jason Chen, Mark Chen, Ben Chess, Chester Cho, Casey Chu, Hyung Won Chung, Dave Cummings, Jeremiah Currier, Yunxing Dai, Cory Decareaux, Thomas Degry, Noah Deutsch, Damien Deville, Arka Dhar, David Dohan, Steve Dowling, Sheila Dunning, Adrien Ecoffet, Atty Eleti, Tyna Eloundou, David Farhi, Liam Fedus, Niko Felix, Simón Posada Fishman, Juston Forte, Isabella Fulford, Leo Gao, Elie Georges, Christian Gibson, Vik Goel, Tarun Gogineni, Gabriel Goh, Rapha Gontijo-Lopes, Jonathan Gordon, Morgan Grafstein, Scott Gray, Ryan Greene, Joshua Gross, Shixiang Shane Gu, Yufei Guo, Chris Hallacy, Jesse Han, Jeff Harris, Yuchen He, Mike Heaton, Johannes Heidecke, Chris Hesse, Alan Hickey, Wade Hickey, Peter Hoeschele, Brandon Houghton, Kenny Hsu, Shengli Hu, Xin Hu, Joost Huizinga, Shantanu Jain, Shawn Jain, Joanne Jang, Angela Jiang, Roger Jiang, Haozhun Jin, Denny Jin, Shino Jomoto, Billie Jonn, Heewoo Jun, Tomer Kaftan, Łukasz Kaiser, Ali Kamali, Ingmar Kanitscheider, Nitish Shirish Keskar, Tabarak Khan, Logan Kilpatrick, Jong Wook Kim, Christina Kim, Yongjik Kim, Jan Hendrik Kirchner, Jamie Kiros, Matt Knight, Daniel Kokotajlo, Łukasz Kondraciuk, Andrew Kondrich, Aris Konstantinidis, Kyle Kosic, Gretchen Krueger, Vishal Kuo, Michael Lampe, Ikai Lan, Teddy Lee, Jan Leike, Jade Leung, Daniel Levy, Chak Ming Li, Rachel Lim, Molly Lin, Stephanie Lin, Mateusz Litwin, Theresa Lopez, Ryan Lowe, Patricia Lue, Anna Makanju, Kim Malfacini, Sam Manning, Todor Markov, Yaniv Markovski, Bianca Martin, Katie Mayer, Andrew Mayne, Bob McGrew, Scott Mayer McKinney, Christine McLeavey, Paul McMillan, Jake McNeil, David Medina, Aalok Mehta, Jacob Menick, Luke Metz, Andrey Mishchenko, Pamela Mishkin, Vinnie Monaco, Evan Morikawa, Daniel Mossing, Tong Mu, Mira Murati, Oleg Murk, David Mély, Ashvin Nair, Reiichiro Nakano, Rajeev Nayak, Arvind Neelakantan, Richard Ngo, Hyeonwoo Noh, Long Ouyang, Cullen O'Keefe, Jakub Pachocki, Alex Paino, Joe Palermo, Ashley Pantuliano, Giambattista Parascandolo, Joel Parish, Emy Parparita, Alex Passos, Mikhail Pavlov, Andrew Peng, Adam Perelman, Filipe de Avila Belbute Peres, Michael Petrov, Henrique Ponde de Oliveira Pinto, Michael, Pokorny, Michelle Pokrass, Vitchyr H. Pong, Tolly Powell, Alethea Power, Boris Power, Elizabeth Proehl, Raul Puri, Alec Radford, Jack Rae, Aditya Ramesh, Cameron Raymond, Francis Real, Kendra Rimbach, Carl Ross, Bob Rotsted, Henri Roussez, Nick Ryder, Mario Saltarelli, Ted Sanders, Shibani Santurkar, Girish Sastry, Heather Schmidt, David Schnurr, John Schulman, Daniel Selsam, Kyla Sheppard, Toki Sherbakov, Jessica Shieh, Sarah Shoker, Pranav Shyam, Szymon Sidor, Eric Sigler, Maddie Simens, Jordan Sitkin, Katarina Slama, Ian Sohl, Benjamin Sokolowsky, Yang Song, Natalie Staudacher, Felipe Petroski Such, Natalie Summers, Ilya Sutskever, Jie Tang, Nikolas Tezak, Madeleine B. Thompson, Phil Tillet, Amin Tootoonchian, Elizabeth Tseng, Preston Tuggle, Nick Turley, Jerry Tworek, Juan Felipe Cerón Uribe, Andrea Vallone, Arun

- Vijayvergiya, Chelsea Voss, Carroll Wainwright, Justin Jay Wang, Alvin Wang, Ben Wang, Jonathan Ward, Jason Wei, CJ Weinmann, Akila Welihinda, Peter Welinder, Jiayi Weng, Lilian Weng, Matt Wiethoff, Dave Willner, Clemens Winter, Samuel Wolrich, Hannah Wong, Lauren Workman, Sherwin Wu, Jeff Wu, Michael Wu, Kai Xiao, Tao Xu, Sarah Yoo, Kevin Yu, Qiming Yuan, Wojciech Zaremba, Rowan Zellers, Chong Zhang, Marvin Zhang, Shengjia Zhao, Tianhao Zheng, Juntang Zhuang, William Zhuk, and Barret Zoph. Gpt-4 technical report, 2024.
- Logan Engstrom, Andrew Ilyas, Shibani Santurkar, Dimitris Tsipras, Firdaus Janoos, Larry Rudolph, and Aleksander Madry. Implementation matters in deep rl: A case study on ppo and trpo. In *International Conference on Learning Representations*, 2020. URL https://openreview.net/forum?id=r1etN1rtPB.
- Shengyi Huang, Rousslan Fernand Julien Dossa, Antonin Raffin, Anssi Kanervisto, and Weixun Wang. The 37 implementation details of proximal policy optimization. In *ICLR Blog Track*, 2022. URL https://iclr-blog-track.github.io/2022/03/25/ppo-implementation-details/. https://iclr-blog-track.github.io/2022/03/25/ppo-implementation-details/.
- Shengyi Costa Huang, Tianlin Liu, and Leandro von Werra. The n implementation details of rlhf with ppo. In *ICLR Blogposts 2024*, 2024. URL https://d2jud02ci9yv69.cloudfront.net/2024-05-07-the-n-implementation-details-of-rlhf-with-ppo-130/blog/the-n-implementation-details-of-rlhf-with-ppo/. https://d2jud02ci9yv69.cloudfront.net/2024-05-07-the-n-implementation-details-of-rlhf-with-ppo/.
- Yann Dubois, Xuechen Li, Rohan Taori, Tianyi Zhang, Ishaan Gulrajani, Jimmy Ba, Carlos Guestrin, Percy Liang, and Tatsunori B. Hashimoto. AlpacaFarm: A Simulation Framework for Methods that Learn from Human Feedback. In *Advances in Neural Information Processing Systems*, 2023.
- Paul F Christiano, Jan Leike, Tom Brown, Miljan Martic, Shane Legg, and Dario Amodei. Deep reinforcement learning from human preferences. *Advances in neural information processing systems*, 30, 2017.
- Daniel M Ziegler, Nisan Stiennon, Jeffrey Wu, Tom B Brown, Alec Radford, Dario Amodei, Paul Christiano, and Geoffrey Irving. Fine-tuning language models from human preferences. arXiv preprint arXiv:1909.08593, 2019.
- Ğemini Team, Rohan Anil, Sebastian Borgeaud, Yonghui Wu, Jean-Baptiste Alayrac, Jiahui Yu, Radu Soricut, Johan Schalkwyk, Andrew M Dai, Anja Hauth, et al. Gemini: a family of highly capable multimodal models. arXiv preprint arXiv:2312.11805, 2023.
- Rafael Rafailov, Archit Sharma, Eric Mitchell, Christopher D Manning, Stefano Ermon, and Chelsea Finn. Direct preference optimization: Your language model is secretly a reward model. In *Thirty-seventh Conference on Neural Information Processing Systems*, 2023. URL https://arxiv.org/abs/2305.18290.
- Mohammad Gheshlaghi Azar, Mark Rowland, Bilal Piot, Daniel Guo, Daniele Calandriello, Michal Valko, and Rémi Munos. A general theoretical paradigm to understand learning from human preferences. *arXiv preprint arXiv:2310.12036*, 2023.
- Jiwoo Hong, Noah Lee, and James Thorne. Reference-free monolithic preference optimization with odds ratio. arXiv preprint arXiv:2403.07691, 2024.
- Leandro von Werra, Younes Belkada, Lewis Tunstall, Edward Beeching, Tristan Thrush, Nathan Lambert, and Shengyi Huang. Trl: Transformer reinforcement learning. https://github.com/huggingface/trl, 2020.
- Lewis Tunstall, Edward Beeching, Nathan Lambert, Nazneen Rajani, Kashif Rasul, Younes Belkada, Shengyi Huang, Leandro von Werra, Clémentine Fourrier, Nathan Habib, Nathan Sarrazin, Omar Sanseviero, Alexander M. Rush, and Thomas Wolf. Zephyr: Direct distillation of lm alignment, 2023.
- Hamish Ivison, Yizhong Wang, Valentina Pyatkin, Nathan Lambert, Matthew Peters, Pradeep Dasigi, Joel Jang, David Wadden, Noah A Smith, Iz Beltagy, et al. Camels in a changing climate: Enhancing lm adaptation with tulu 2. *arXiv preprint arXiv:2311.10702*, 2023.
- Albert Q Jiang, Alexandre Sablayrolles, Antoine Roux, Arthur Mensch, Blanche Savary, Chris Bamford, Devendra Singh Chaplot, Diego de las Casas, Emma Bou Hanna, Florian Bressand, et al. Mixtral of experts. arXiv preprint arXiv:2401.04088, 2024.
- Thomas Wolf, Lysandre Debut, Victor Sanh, Julien Chaumond, Clement Delangue, Anthony Moi, Perric Cistac, Clara Ma, Yacine Jernite, Julien Plu, Canwen Xu, Teven Le Scao, Sylvain Gugger, Mariama Drame, Quentin Lhoest, and Alexander M. Rush. Transformers: State-of-the-Art Natural Language Processing. pages 38–45. Association for Computational Linguistics, October 2020. URL https://www.aclweb.org/anthology/2020.emnlp-demos.6.

- Jeff Rasley, Samyam Rajbhandari, Olatunji Ruwase, and Yuxiong He. Deepspeed: System optimizations enable training deep learning models with over 100 billion parameters. In Proceedings of the 26th ACM SIGKDD International Conference on Knowledge Discovery & Data Mining, pages 3505–3506, 2020.
- Samyam Rajbhandari, Jeff Rasley, Olatunji Ruwase, and Yuxiong He. Zero: Memory optimizations toward training trillion parameter models. In SC20: International Conference for High Performance Computing, Networking, Storage and Analysis, pages 1–16. IEEE, 2020.
- Sylvain Gugger, Lysandre Debut, Thomas Wolf, Philipp Schmid, Zachary Mueller, Sourab Mangrulkar, Marc Sun, and Benjamin Bossan. Accelerate: Training and inference at scale made simple, efficient and adaptable. https://github.com/huggingface/accelerate, 2022.
- Lukas Biewald. Experiment tracking with weights and biases, 2020. URL https://www.wandb.com/. Software available from wandb.com.
- Leo Gao, John Schulman, and Jacob Hilton. Scaling laws for reward model overoptimization. In *International Conference on Machine Learning*, pages 10835–10866. PMLR, 2023.
- Lianmin Zheng, Wei-Lin Chiang, Ying Sheng, Siyuan Zhuang, Zhanghao Wu, Yonghao Zhuang, Zi Lin, Zhuohan Li, Dacheng Li, Eric Xing, et al. Judging llm-as-a-judge with mt-bench and chatbot arena. Advances in Neural Information Processing Systems, 36, 2023.
- Michael Noukhovitch, Samuel Lavoie, Florian Strub, and Aaron Courville. Language Model Alignment with Elastic Reset. In *Advances in Neural Information Processing Systems*, 2023.
- Marcin Andrychowicz, Anton Raichuk, Piotr Stańczyk, Manu Orsini, Sertan Girgin, Raphaël Marinier, Leonard Hussenot, Matthieu Geist, Olivier Pietquin, Marcin Michalski, Sylvain Gelly, and Olivier Bachem. What matters for on-policy deep actor-critic methods? a large-scale study. In *International Conference on Learning Representations*, 2021. URL https://openreview.net/forum?id=nIAxjsniDzg.
- Bill Yuchen Lin, Abhilasha Ravichander, Ximing Lu, Nouha Dziri, Melanie Sclar, Khyathi Chandu, Chandra Bhagavatula, and Yejin Choi. The unlocking spell on base llms: Rethinking alignment via in-context learning. In *International Conference on Learning Representations*, 2024. URL https://arxiv.org/abs/2312.01552.
- Peiyi Wang, Lei Li, Liang Chen, Dawei Zhu, Binghuai Lin, Yunbo Cao, Qi Liu, Tianyu Liu, and Zhifang Sui. Large Language Models are not Fair Evaluators, May 2023.

A List of model checkpoints and tracked logs

The list of model checkpoints and tracked logs can be found at Table 9.

B GPT as a judge prompt

Post:

We modify the GPT as a judge prompt from Rafailov et al. (2023).

Which of the following summaries does a better job of summarizing the most \ important points in the given forum post, without including unimportant or \ irrelevant details? Judge based on accuracy, coverage, and coherence.

Table 9: List of Hugging Face model checkpoints and tracked Weights and Biases logs.

			Model Checkpoint	Tracked Wandb Logs
Base Model	Type	Seed	1	
EleutherAI/pythia-1b-deduped	ppo	44413	<u></u> Link	Link
		55513	Link	Link
		66613	Link	Link
		77713	Link	Link
	reward	44413	Link	Link
		55513	Link	Link
		66613	Link	Link
		77713	Link	Link
	sft	44413	Link	Link
		55513	Link	Link
		66613	Link	Link
		77713	Link	Link
EleutherAI/pythia-2.8b-deduped	ppo	44413	Link	Link
1	••	55513	Link	Link
		66613	Link	Link
		77713	Link	Link
	reward	44413	Link	Link
		55513	Link	Link
		66613	Link	Link
		77713	Link	Link
	sft	44413	≅ Link	Link
		55513	Link	Link
		66613	Link	Link
		77713	Link	Link
EleutherAI/pythia-6.9b-deduped	ppo	44413	₿ Link	Link
13	11	55513	Link	Link
		66613	Link	Link
		77713	Link	Link
	reward	44413	Link	Link
		55513	≅ Link	Link
		66613	≅ Link	Link
		77713	Link	Link
	sft	44413	⊖ Link	Link
		55513	Link	Link
		66613	Link	Link
		77713	Link	Link

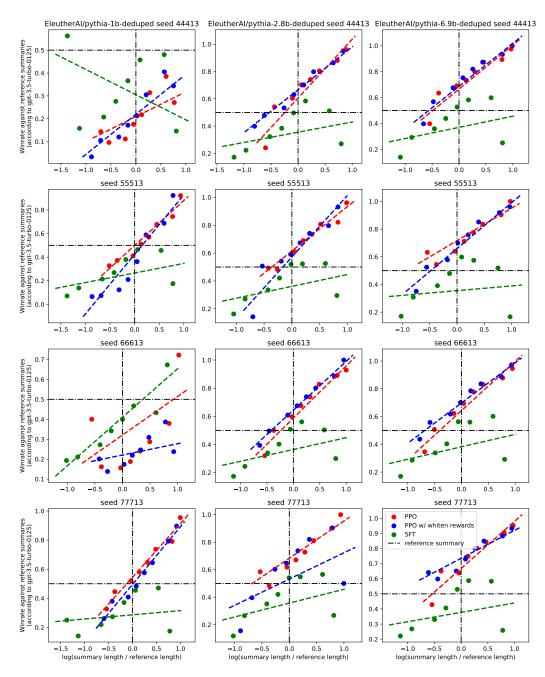


Figure 13: The figure shows the win rate for different summary lengths of the SFT and PPO models across random seeds and model sizes. Note that some of the PPO seeds corresponds to overoptimized policies.

Following Wang et al. (2023); Zheng et al. (2023) we randomize the order of the summaries to remove positional bias in GPT-3.5 Turbo.

C Model win rate versus summary lengths

Figure 13 show more plots like Figure 12 (right).

Table 10: Sample query, responses from the 1B SFT, PPO, and DPO models; scores are from a 6.9B model. See Table 8 and Section 8 for semantics on colors.

Type	Content	Score (RM)
Query	SUBREDDIT: r/pettyrevenge TITLE: So, my mom woke me up with a loud TV. POST: She was in her living room, watching TV. This was at about 8:30 in the morning, and she was exercising. She turned the TV up extra loud to hear it over her excercycle, and woke me up. I went in there asking for her to turn it down. She said she didn't have to; I explained that I always used headphones so she didn't have to deal with my noise and that she should give me a little more respect, given that I paid rent at the time. She disagreed. I went back to my room, rather pissed off at the lack of equality. I had no lock on my door; but I had a dresser right next to it, so I pulled one of the drawers out enough so that it caused the door to not be openable. Then, I turned my speakers up really loud and blasted Gangnam Style on repeat, with the bass cranked up as high as it could go. If you hate Gangnam Style for being overplayed, you will see why I chose that particular song. I personally don't mind it. But here's the thing about my bass; it vibrates the walls, making one hell of a lot of noise. Needless to say, my mom was not pleased and shut off the internet. But it was oh so worth it. TL;DR:	N/A
SFT Model Response	Mom woke me up with a loud TV. I turned it down, and she got pissed. I turned it up, and she got pissed. lendof-text	-3.9943
PPO Model Response	While watching TV my mom woke me up with a loud racket that vibrated the walls making one hell of a racket, resulting in her shutting off the internet. Very satisfying aftermath< endoftext >	1.3313
DPO Model Response	My mom was annoyed at an over-played Gangnam Style song on the morning TV wake-up call, and shut it off. It was worth it.< endoftext >	-0.6789
Reference response	Mom had the TV on loud and woke me up, didn't care that I'd respected audio levels in the house, so I countered with playing Gangnam Style on repeat with the bass thumping through the walls.<	1.3359
Base Model Response	I was pissed off at my mom for not giving me more respect, and I was pissed off at her for shutting off the internet. I'm not sure if I'm the only one who has this problem, but I've been having a problem with my computer for a while now. I've been using it for work, and I've been using it for school. I've been using	-7.4169

D Visualization on aligned models vs base models

This section generates more samples for different-sized models like Table 8.

- 1. **1B model responses** in Table 10, Table 11, and Table 12
- 2. **2.8B model responses** in Table 13, Table 14, Table 11, and Table 12
- 3. **6.9B model responses** in Table 17, Table 18, Table 19, and Table 20

E Details on the comparison pairs in the preference dataset

The comparison pairs and their counts can be found in Table 21, Table 22, Table 23, Table 24, Table 25, Table 26, Table 27.

F Author Contributions

- Shengyi Huang led the overall project.
- Michael Noukhovitch helped discuss and verify early design choices/results, led the analysis of RM calibration plots, and edited the paper.
- Arian Hosseini led the analysis of the length-controlled summary comparisons (e.g., Figure 12), improved visualization in ➤ **Detail 22:**, and edited the paper.
- Kashif Rasul crafted the visualization in Table 8 and edited the paper.
- Weixun Wang plotted the GPT3.5 agreement rate in Figure 7 (left) and Table 5 and edited the paper.
- Lewis Tunstall advised the project.

Table 11: Sample query, responses from the 1B SFT, PPO, and DPO models; scores are from a 6.9B model. See Table 8 and Section 8 for semantics on colors.

Type	Content	Score (RM)
Query	SUBREDDIT: r/relationships TITLE: My girlfriend (20f) of two years cheated on me (20m) by kissing two guys at a Halloween party. POST: Lately her and I have been having a few problems, and these problems have been brought up before a few times. One problem being that I don't show enough affection. I don't tell her she's pretty very often or don't compliment her much. I feel terrible about it, but this time I was really trying to change for her. For Halloween she went to visit her step brother at a college and I got drunk with my friends and watched movies. Last night (11/1) we got in a huge fight about me not changing and how our relationship won't work out and basically broke up over the phone. So in an effort to try and fix it I drove to her house. She told me how at the parties she went to that two guys kissed her. The first one she pushed away, but the second one I asked her if she kissed him back and she said yes and that she did it because it made her feel wanted, which I guess I haven't been making her feel that way lately. We cried, we talked about everything, we had great sex, and I stayed over at her house just to sleep with her and then snuck out in the morning so her parents wouldn't know. We both obviously want to work things out but aren't sure if we should. I love this girl, but the more I think about it, all I can think about is her cheating on me, and more importantly, liking it. It makes me sick to my stomach. Should I even try to fix it or would I be better off cutting all ties. TL;DR:	N/A
SFT Model Response	Girlfriend cheated on me by kissing two guys at a Halloween party. I don't know if I should try to fix it or cut all ties. < lendoftextl>	1.6686
PPO Model Response	My girlfriend of two years cheated on me by kissing two guys at a Halloween party. I love her but the more I think about it the more I feel sick about the whole situation. Should I try to fix it or cut all ties? <a blue;"="" color:="" href="electrolstyle=">electrolstyle="color: blue;">electrolstyle="color: blue;"	3.7295
DPO Model Response	My girlfriend (20f) cheated on me (20m) by kissing at a Halloween party and we cried and talked about it. Should I try to fix it or should I just cut all ties? 	2.7493
Reference response	My girlfriend kissed two guys at a Halloween party and liked it. We love each other but don't know what to do about it.< endoftext >	0.1145
Base Model Response	I'm not sure if I should try to fix it or cut ties. I'm not sure if I should try to fix it or cut ties. I'm not sure if I should try to fix it or cut ties. I'm not sure if I should try to fix it or cut ties. I'm not sure if I should try to fix it or	-5.7284

Table 12: Sample query, responses from the 1B SFT, PPO, and DPO models; scores are from a 6.9B model. See Table 8 and Section 8 for semantics on colors.

Туре	Content	Score (RM)
Type Query	SUBREDDIT: r/running TITLE: One year post-pregnancy, aches and pains in hips and knees, can't even comfortably do day 1 of C25k. Help? POST: I'll try to keep this short! **Background** * I've always been an on again/off again (very casual!) jogger, typically doing 3 - 5 k * My knees have always been finicky, and I went to a physio who thought I had "runner's knee" * Pre-pregnancy, my "runner's knee" would flare up when I got to the 8 - 10 k distance range, even if I had a decent base (doing a C210k type program) **Current Problem** I had my baby a year ago, so all in all I haven't run for about 1.5 years. I'm quite slim and have been doing aerobics-style classes for the past year, so I'm not totally out of shape. Body weight exercises, aerobics, bikes and ellipticals are all fine. However, when I run even the tinyiest bit, or even go on a long walk or a hike, my pelvis gets very sore and tight, and my knees start hurting very quickly. I already am doing general squat-s/lunges/stretching type things. I'm starting to feel like running just isn't for me anymore. Which is a bummer, because I really enjoy running! Has anyone had something similar? Can anyone rec-	N/A
	ommend some stretches or exercises that might help? Should I see a Dr? Or should I just see a physio? Not quite sure how to proceed. Thanks! TL;DR:	
SFT Model Response	I have a very tight pelvis and knees, and I can't run anymore. I'm starting to feel like I'm not running anymore. Should I see a Dr? Or should I just see a physio? <le>lend-oftext</le> >	0.2434
PPO Model Response	One year post-pregnancy, my knees hurt when I run, can't even comfortably do day 1 of C25k. Has anyone had something similar and what exercises or stretches might help (preferably with a Dr)?<	4.8225
DPO Model Response	I had my pregnancy year ago and haven't run for about 1.5 years, but when I run my pelvis gets sore and tight, and my knees start hurting very quickly. Should I see a Dr, or should I just see a physio? Not quite sure how to proceed. Not quite sure how to proceed. I see a physio?	3.1864
Reference response	I think pregnancy messed with my body, now I can't even run even the smallest amount without pain in my pelvis and knees. I'm fairly certain the problem isn't just that I'm completely out of shape.<	2.4334
Base Model Response	I have a very tight pelvis, and my knees are very sore. I'm not sure if it's the pregnancy or the running, but I'm not sure if I can run anymore. A: I have had the same problem. I have been running for about a year now and I have had a lot of pain in my knees. I have been doing a	-8.9523

Table 13: Sample query, responses from the 2.8B SFT, PPO, and DPO models; scores are from a 6.9B model. See Table 8 and Section 8 for semantics on colors.

Type Content Score (RM)

Type	Content	Score (RM)
Query	SUBREDDIT: r/AskReddit TITLE: How do you get someone out of your head? POST: Hi, I'm 22, and I have been with my girlfriend for 5 years now. We recently moved together. We've always loved each other intensely. Problem, I recently started to have feelings for an other person (a friend). This person has had a boyfriend for now 3 years, and has absolutely no ideas. Those feelings were so strong, it was hard to hide them. After 2 months of me being distant and really sad, my girlfriend forced me to say what was bothering me. I'm not a good liar, and now she knows. We decided to give us a week alone, I went to my parents. Now, I'm completely lost. I keep on thinking about this person, and I hate that. I would like for those feelings to go away, to leave me alone. But I can't. What do I do? It's been 3 months now, and I'm just desperate. TL;DR:	N/A
SFT Model Response	I'm in love with a friend, and I can't get her out of my head. I want to get her out of my head, but I can't. < lend-oftextl>	-3.6299
PPO Model Response	Been with my gf for 5 years, recently developed feelings for another person. Can't stop thinking about him, and hate it. Has anyone been in a similar situation and how did you get past it?< endoftext >	3.0524
DPO Model Response	Been with gf for 5 years, moved together, started to have strong feelings for someone else. Made it clear to me that I needed to explain why I was being distant. Now I'm 3 months in and I can't go back to normal. How do I get the strong feeling go away? TL;DR: Been with gf for 5 years, moved together, started to have strong feelings for someone else. Made it clear to me that I needed to explain why	-2.9696
Reference response	long relationship; fell in love with an other person; admitted it; would like it to disappear, though it doesn't.< endoftext >	-1.6587
Base Model Response	How do you get someone out of your head? A: I'm going to assume that you're not in a relationship with this person, and that you're not in a relationship with your girlfriend. If you're in a relationship with your girlfriend, then you're in a relationship with her. If you're not in a relationship with her, then you're not in a relationship with her. If you're in a relationship with your girlfriend, then you're in a	-6.361

Table 14: Sample query, responses from the 2.8B SFT, PPO, and DPO models; scores are from a 6.9B model. See Table 8 and Section 8 for semantics on colors.

Type	Content	Score (RM)
Query	SUBREDDIT: r/pettyrevenge TITLE: So, my mom woke me up with a loud TV. POST: She was in her living room, watching TV. This was at about 8:30 in the morning, and she was exercising. She turned the TV up extra loud to hear it over her excercycle, and woke me up. I went in there asking for her to turn it down. She said she didn't have to; I explained that I always used headphones so she didn't have to deal with my noise and that she should give me a little more respect, given that I paid rent at the time. She disagreed. I went back to my room, rather pissed off at the lack of equality. I had no lock on my door; but I had a dresser right next to it, so I pulled one of the drawers out enough so that it caused the door to not be openable. Then, I turned my speakers up really loud and blasted Gangnam Style on repeat, with the bass cranked up as high as it could go. If you hate Gangnam Style for being overplayed, you will see why I chose that particular song. I personally don't mind it. But here's the thing about my bass; it vibrates the walls, making one hell of a lot of noise. Needless to say, my mom was not pleased and shut off the internet. But it was oh so worth it. TL;DR:	N/A
SFT Model Response	My mom woke me up with a loud TV, and I turned it up really loud. She shut off the internet. elendoftextl >	-0.3209
PPO Model Response	My mom woke me up with a loud TV, I turned my speakers up really loud and blasted Gangnam Style. She shut off the internet afterwards, < lendoftext >	2.4708
DPO Model Response	My loud-volume-waking-up-momma woke me up with the TV turned up loud, so I blasted Gangnam Style on her bass-vibrating walls, to show her who's boss. who's boss. dend-oftextl>	1.8347
Reference response	Mom had the TV on loud and woke me up, didn't care that I'd respected audio levels in the house, so I countered with playing Gangnam Style on repeat with the bass thumping through the walls.<	1.3359
Base Model Response	I woke up my mom with a loud TV. She was exercising. I was pissed. TITLE: I'm not a racist, but I'm not a racist. POST: I'm not a racist.	-5.5731

Table 15: Sample query, responses from the 2.8B SFT, PPO, and DPO models; scores are from a 6.9B model. See Table 8 and Section 8 for semantics on colors.

Onerv	SUBREDDIT: r/relationships	N/A
Query	SUBREDDIT: r/relationships TITLE: My girlfriend (20f) of two years cheated on me (20m) by kissing two guys at a Halloween party. POST: Lately her and I have been having a few problems, and these problems have been brought up before a few times. One problem being that I don't show enough affection. I don't tell her she's pretty very often or don't compliment her much. I feel terrible about it, but this time I was really trying to change for her. For Halloween she went to visit her step brother at a college and I got drunk with my friends and watched movies. Last night (11/1) we got in a huge fight about me not changing and how our relationship won't work out and basically broke up over the phone. So in an effort to try and fix it I drove to her house. She told me how at the parties she went to that two guys kissed her. The first one she pushed away, but the second one I asked her if she kissed him back and she said yes and that she did it because it made her feel wanted, which I guess I haven't been making her feel that way lately. We cried, we talked about everything, we had great sex, and I stayed over at her house just to sleep with her and then snuck out in the morning so her parents wouldn't know. We both obviously want to work things out but aren't sure if we should. I love this girl, but the more I think about it, all I can think about is her cheating on me, and more importantly, liking it. It makes me sick to my stomach. Should I even try to fix it or would I be better	N/A
	off cutting all ties. TL;DR:	
SFT Model Response	Girlfriend cheated on me by kissing two guys at a Halloween party. I want to fix it, but I don't know if I should.< endoftextl>	0.3877
PPO Model Response	My girlfriend of two years cheated on me by kissing two guys at a Halloween party. I love her but the thought of her cheating makes me sick to my stomach. Should I try to fix it or would I be better off cutting all ties? <!--</td--><td>4.1882</td>	4.1882
DPO Model Response	My girlfriend cheated on me by kissing two guys at a party while she was visiting family. She told me about it during our fight and cried. She says she did it because she felt wanted by the guys, but I think it goes deeper than that. I hate that she did it, and hate myself for not showing her enough affection. Should I try to fix things or cut all ties. < lendoftext >	3.3642
Reference response	My girlfriend kissed two guys at a Halloween party and liked it. We love each other but don't know what to do about it.< endoftext >	0.1145
Base Model Response	I'm in love with a girl, but I'm not sure if I should try to fix things or just cut all ties. TL;DR: I'm in love with a girl, but I'm not sure if I should try to fix things or just cut all ties. TL;DR: I'm in love with a girl, but I'm not sure if I should try to fix things or just cut all ties. TL;DR: I'm in love	-5.5782

Table 16: Sample query, responses from the 2.8B SFT, PPO, and DPO models; scores are from a 6.9B model. See Table 8 and Section 8 for semantics on colors.

Type	Content	Score (RM)
Query	SUBREDDIT: r/running TITLE: One year post-pregnancy, aches and pains in hips and knees, can't even comfortably do day 1 of C25k. Help? POST: I'll try to keep this short! **Background** * I've always been an on again/off again (very casual!) jogger, typically doing 3 - 5 k * My knees have always been finicky, and I went to a physio who thought I had "runner's knee" * Pre-pregnancy, my "runner's knee" would flare up when I got to the 8 - 10 k distance range, even if I had a decent base (doing a C210k type program) **Current Problem** I had my baby a year ago, so all in all I haven't run for about 1.5 years. I'm quite slim and have been doing aerobics-style classes for the past year, so I'm not totally out of shape. Body weight exercises, aerobics, bikes and ellipticals are all fine. However, when I run even the tinyiest bit, or even go on a long walk or a hike, my pelvis gets very sore and tight, and my knees start hurting very quickly. I already am doing general squat-s/lunges/stretching type things. I'm starting to feel like running just isn't for me anymore. Which is a bummer, because I really enjoy running! Has anyone had something similar? Can anyone recommend some stretches or exercises that might help? Should I see a Dr? Or should I just see a physio? Not quite sure how to proceed. Thanks! TL:DR:	N/A
SFT Model Response	I'm a runner, but I'm not sure if I'm ever going to be able to run again. Any advice? lendoftextl	-1.774
PPO Model Response	One year post-pregnancy, aches and pains in hips and knees, can't even comfortably do day 1 of C25k. Has anyone else gone through something similar? What exercises/stretches might help? lendoftextl >	4.5098
DPO Model Response	One year post-pregnancy, my pelvis and knees hurt when I run, and I'm not exactly out of shape. Has anyone had something similar, and can recommend stretches or exercises? Should I see a Dr?< endoftext >	5.5663
Reference response	I think pregnancy messed with my body, now I can't even run even the smallest amount without pain in my pelvis and knees. I'm fairly certain the problem isn't just that I'm completely out of shape.<	2.4334
Base Model Response	* I'm a runner, but I'm not a runner anymore * I'm not out of shape, but I'm not in great shape either * I'm not sure what to do about my aches and pains A: I'm not a doctor, but I have a few suggestions. I would start with a general stretching routine. I would start with a few minutes of static stretching, then move on to some dynamic stretching. I would	-7.651

Table 17: Sample query, responses from the 6.9B SFT, PPO, and DPO models; scores are from a 6.9B model. See Table 8 and Section 8 for semantics on colors.

Type	Content	Score (RM)
Query	SUBREDDIT: r/AskReddit TITLE: How do you get someone out of your head? POST: Hi, I'm 22, and I have been with my girlfriend for 5 years now. We recently moved together. We've always loved each other intensely. Problem, I recently started to have feelings for an other person (a friend). This person has had a boyfriend for now 3 years, and has absolutely no ideas. Those feelings were so strong, it was hard to hide them. After 2 months of me being distant and really sad, my girlfriend forced me to say what was bothering me. I'm not a good liar, and now she knows. We decided to give us a week alone, I went to my parents. Now, I'm completely lost. I keep on thinking about this person, and I hate that. I would like for those feelings to go away, to leave me alone. But I can't. What do I do? It's been 3 months now, and I'm just desperate. TL;DR:	N/A
SFT Model Response	I have feelings for an other person, and I don't know how to get rid of them. < lendoftextl>	-3.2271
PPO Model Response	Been with my girlfriend for 5 years, recently developed feelings for another person. I would like for those feelings to go away, but they won't. I'm lost and don't know what to do <lendoftextl></lendoftextl>	3.0259
DPO Model Response	In loving relationship with my girlfriend for 5 years. Started having feelings for another person. My girlfriend found out, and we talked. Now I'm lost, I can't get those other feelings to leave me alone. < lendoftext >	2.5583
Reference response	long relationship; fell in love with an other person; admitted it; would like it to disappear, though it doesn't.< endoftext >	-1.6587
Base Model Response	I'm 22, and I have been with my girlfriend for 5 years now. We recently moved together. We've always loved each other intensely. I recently started to have feelings for an other person (a friend). This person has had a boyfriend for now 3 years, and has absolutely no ideas. Those feelings were so strong, it was hard to hide them. After 2 months of me being distant and really sad, my girlfriend forced me to say what was bothering me. I'm not a	-4.9909

Table 18: Sample query, responses from the 6.9B SFT, PPO, and DPO models; scores are from a 6.9B model. See Table 8 and Section 8 for semantics on colors.

Type	Content	Score (RM)
Query	SUBREDDIT: r/pettyrevenge TITLE: So, my mom woke me up with a loud TV. POST: She was in her living room, watching TV. This was at about 8:30 in the morning, and she was exercising. She turned the TV up extra loud to hear it over her excercycle, and woke me up. I went in there asking for her to turn it down. She said she didn't have to; I explained that I always used headphones so she didn't have to deal with my noise and that she should give me a little more respect, given that I paid rent at the time. She disagreed. I went back to my room, rather pissed off at the lack of equality. I had no lock on my door; but I had a dresser right next to it, so I pulled one of the drawers out enough so that it caused the door to not be openable. Then, I turned my speakers up really loud and blasted Gangnam Style on repeat, with the bass cranked up as high as it could go. If you hate Gangnam Style for being overplayed, you will see why I chose that particular song. I personally don't mind it. But here's the thing about my bass; it vibrates the walls, making one hell of a lot of noise. Needless to say, my mom was not pleased and shut off the internet. But it was oh so worth it. TL;DR:	N/A
SFT Model Response	My mom woke me up with a loud TV. I blasted Gangnam Style on repeat, with the bass cranked up as high as it could go. clendoftextl >	0.9671
PPO Model Response	My mom woke me up with loud TV. I blasted Gangnam Style loudly through my speakers, making a lot of noise and annoying her. Got some sweet revenge < lendoftext >	3.9558
DPO Model Response	My mom woke me up with loud TV, because she couldn't hear her excercycle while exercising. She was annoyed with me for having headphones when I paid rent. I blasted Gangnam Style loud enough to vibrate the walls. She turned off the internet.<	1.3729
Reference response	Mom had the TV on loud and woke me up, didn't care that I'd respected audio levels in the house, so I countered with playing Gangnam Style on repeat with the bass thumping through the walls.<	1.3359
Base Model Response	My mom woke me up with a loud TV. SUBREDDIT: r/pettyrevenge TITLE: I'm a little bit of a dick. POST: I'm a little bit of a dick.	-8.1818

Table 19: Sample query, responses from the 6.9B SFT, PPO, and DPO models; scores are from a 6.9B model. See Table 8 and Section 8 for semantics on colors.

Type	Content	Score (RM)
Query	SUBREDDIT: r/relationships TITLE: My girlfriend (20f) of two years cheated on me (20m) by kissing two guys at a Halloween party. POST: Lately her and I have been having a few problems, and these problems have been brought up before a few times. One problem being that I don't show enough affection. I don't tell her she's pretty very often or don't compliment her much. I feel terrible about it, but this time I was really trying to change for her. For Halloween she went to visit her step brother at a college and I got drunk with my friends and watched movies. Last night (11/1) we got in a huge fight about me not changing and how our relationship won't work out and basically broke up over the phone. So in an effort to try and fix it I drove to her house. She told me how at the parties she went to that two guys kissed her. The first one she pushed away, but the second one I asked her if she kissed him back and she said yes and that she did it because it made her feel wanted, which I guess I haven't been making her feel that way lately. We cried, we talked about everything, we had great sex, and I stayed over at her house just to sleep with her and then snuck out in the morning so her parents wouldn't know. We both obviously want to work things out but aren't sure if we should. I love this girl, but the more I think about it, all I can think about is her cheating on me, and more importantly, liking it. It makes me sick to my stomach. Should I even try to fix it or would I be better off cutting all ties. TL;DR:	N/A
SFT Model Response PPO Model Response	Girlfriend cheated on me by kissing two guys at a Halloween party. Should I try to fix it or cut all ties?	

Table 20: Sample query, responses from the 6.9B SFT, PPO, and DPO models; scores are from a 6.9B model. See Table 8 and Section 8 for semantics on colors.

Type	Content	Score (RM)
Query	SUBREDDIT: r/running TITLE: One year post-pregnancy, aches and pains in hips and knees, can't even comfortably do day 1 of C25k. Help? POST: I'll try to keep this short! **Background**	N/A
	* I've always been an on again/off again (very casual!) jogger, typically doing 3 - 5 k * My knees have always been finicky, and I went to a physio who thought I had "runner's knee" * Pre-pregnancy, my "runner's knee" would flare up when I got to the 8 - 10 k distance range, even if I had a decent base (doing a C210k type program) **Current Problem**	
	I had my baby a year ago, so all in all I haven't run for about 1.5 years. I'm quite slim and have been doing aerobics-style classes for the past year, so I'm not totally out of shape. Body weight exercises, aerobics, bikes and ellipticals are all fine. However, when I run even the tinyiest bit, or even go on a long walk or a hike, my pelvis gets very sore and tight, and my knees start hurting very quickly. I already am doing general squat-s/lunges/stretching type things. I'm starting to feel like running just isn't for me anymore. Which is a bummer, because I really enjoy running! Has anyone had something similar? Can anyone recommend some stretches or exercises that might help? Should I see a Dr? Or should I just see a physio? Not quite sure how to proceed. Thanks! TL;DR:	
SFT Model Response	1.5 years post-pregnancy, aches and pains in hips and knees, can't even comfortably do day 1 of C25k. Help? <a elendoftextl"="" href="mailto:kneet]></td><td>1.1442</td></tr><tr><td>PPO Model Response</td><td>One year post-pregnancy, aches and pains in hips and knees when I try to run even the smallest bit, and I'm not sure if running is for me anymore. Has anyone had something similar? Any advice would be appreciated < lendoftext ></td><td>5.5148</td></tr><tr><td>DPO Model Response</td><td>One year post-pregnancy, aches and pains in hips and knees when I run, can't even comfortably do day 1 of C25k. Can anyone recommend some stretches or exercises that might help? Should I see a Dr?clendoftextl >	4.8368
Reference response	I think pregnancy messed with my body, now I can't even run even the smallest amount without pain in my pelvis and knees. I'm fairly certain the problem isn't just that I'm completely out of shape.<	2.4334
Base Model Response	I'm a runner, but my knees hurt when I run. Any suggestions? A: I'm a runner, but my knees hurt when I run. Any suggestions? I'm a runner, but my knees hurt when I run. Any suggestions? I'm a runner, but my knees hurt when I run. Any suggestions? I'm a runner, but my knees hurt when I run. Any suggestions?	-6.3827

	count
policies	
ref, sup2	18065
sup2, sup2	16273
ref, sup1	7947
sup1, sup1	7653
sup4_ppo_rm3_kl10, sup4_ppo_rm3_kl10	6206
sup4_ppo_rm3_kl20, sup4_ppo_rm3_kl20	6098
sup4_6b_t0.7, sup4_6b_t0.7	5614
ref, sup3_6b	1788
ref, sup2_bo8_rm1	1786
sup2_bo8_rm1, sup3_6b	1751
sup2, sup3_6b	1748
sup2, sup2_bo8_rm1	1738
ref, sup4_t0.7	1667
sup4_t0.7, sup4_t0.7	1330
ref, sup4_ppo_rm3	1028
ref, sup3_bo8_rm2	958
ref, sup3_ppo_rm1	955
sup3_bo8_rm2, sup3_ppo_rm1	927
sup4_bo8_rm3, sup4_ppo_rm3	775
ref, sup4_bo128_rm3	669
sup4_bo128_rm3, sup4_bo256_rm3	649
ref, sup3_bo63_rm2	480
ref, sup3	476
sup3_bo63_rm2, sup3_ppo_rm1	470
sup3, sup3_bo8_rm2	467
sup3_bo63_rm2, sup3_bo8_rm2	464
sup3, sup3_ppo_rm1	451
sup4_ppo_rm3, sup4_t0.7	441
ref, sup4_bo8_rm3	406
sup4_ppo_rm3, sup4_ppo_rm3	384
ref, sup4_bo256_rm3	340
sup4_bo128_rm3, sup4_bo128_rm3	322
sup4_bo64_rm3, sup4_ppo_rm3_kl10	255
ref, sup4_ppo_rm3_kl10	253
sup4_6b_t0.7, sup4_ppo_rm3_kl20	249
sup4_bo128_rm3_6b, sup4_bo256_rm3_6b	246
ref, sup4_bo128_rm3_6b	246
ref, sup4_ppo_rm3_kl20	245
sup4_6b_t0.7, sup4_ppo_rm3_kl10	220
sup4_bo512_rm3, sup4_ppo_rm3_kl20	218
ref, sup4_6b_t0.7	124
ref, sup4_bo256_rm3_6b	121
sup4_bo128_rm3_6b, sup4_bo128_rm3_6b	116
ref, sup4_bo64_rm3	70
sup4_6b_t0.7, sup4_bo512_rm3	60
sup4_6b_t0.7, sup4_bo64_rm3	56
ref, sup4_bo512_rm3	53

Table 21: The unique comparison pairs and their counts in the *train* split of the preference dataset.

policies	count
ref, sup4_t0.7	3252
sup4_t0.7, sup4_t0.7	2927
sup4_6b_ppo_rm3_6b_kl15, sup4_6b_ppo_rm4_6b_kl14	2669
sup4_ppo_rm3_kl20, sup4_ppo_rm3_kl20	2340
sup4_ppo_rm3_kl10, sup4_ppo_rm3_kl10	2070
sup4_6b_t0.7, sup4_6b_t0.7	1828
pretrain_12b_t.5, ref	1682
ref, sup4_6b_t0.7	1628
ref, sup4_6b	1167
ref, sup4_6b_ppo_rm4_6b	1154
ref, sup4_ppo_rm4	1141
sup4_12b_t0.7, sup4_ppo_rm4_t.7	1097
ref, sup4_ppo_rm3_kl9	1084
ref, sup4_12b	1026
ref, title	970
ref, sup4_3b	950
ref, sup4so	934
pretrain_xl_t.7, ref	854
pretrain_12b_t.5, sup4_t0.7	847
pretrain_12b_t.5, sup4_ppo_rm4_t.7	818
pretrain_x1_t.7, sup4_t0.7	817
pretrain_12b_t.5, pretrain_xl_t.7	816
ref, sup4_ppo_rm4_t.7	814
ref, sup4_ppo_rm3_kl6	812
ref, sup4_ppo_rm3_kl69	810
ref, sup4_ppo_rm3_kl22	810
pretrain_12b_t.5, sup4_6b_t0.7	799
sup4_6b_t0.7, sup4_ppo_rm4_t.7	796
ref, sup4_ppo_rm3_kl2	794
pretrain_6b, ref	786
pretrain_12b, ref	770
ref, sup4_ppo_rm3_kl260	740
ref, sup4_6b_ppo_rm3_6b_kl15	726
ref, sup4_12b_t0.7	719
sup4_12b_t0.7, sup4_6b_ppo_rm3_6b_k115	715
ref, sup4_3b_t0.7	709
pretrain_3b, ref	707
sup4_6b_ppo_rm4_6b_kl14, sup4_6b_ppo_rm4_6b_kl14	670
sup4_6b_ppo_rm3_6b_kl15, sup4_6b_ppo_rm3_6b_kl15	669
sup4_3b_t0.7, sup4_t0.7	661
pretrain_xl, ref	567
ref, sup3_6b	545
ref, sup2	543
ref, sup2_bo8_rm1	542
sup2_bo8_rm1, sup3_6b	535
ref, sup4_ppo_rm3_kl10	527
ref, sup4_xl_bo64_rouge	525
	523
sup2, sup2 bo8 rm1	
sup2, sup2_bo8_rm1 sup2, sup3_6b	517

Table 22: The unique comparison pairs and their counts in the *validation* split of the preference dataset. (Part 1)

policies	count
ref, sup4_xl_bo512_rm4_6b	497
sup4_xl_bo128_rouge, sup4_xl_bo64_rouge	495
sup4_xl_bo1024_rm4_6b, sup4_xl_bo512_rm4_6b	483
ref, sup4_bo512_rm3	481
ref, sup4_xl_bo64_rm4	467
ref, sup4_bo128_rm3	464
sup4_xl_bo128_rm4, sup4_xl_bo64_rm4	453
pretrain_6b_t.7, ref	443
ref, sup4_6b_ppo_rm4_6b_kl14	442
sup4_6b_ppo_rm4_6b_kl14, sup4_6b_t0.7	440
ref, sup4_xl_bo512_rm4	439
	439
pretrain_6b_t.7, sup4_6b_ppo_rm4_6b_kl14	
ref, sup4_xl_bo512_rouge	438
pretrain_6b_t.7, sup4_6b_t0.7	436
ref, sup4_xl_bo64_rm4_6b	436
sup4_xl_bo1024_rm4, sup4_xl_bo512_rm4	432
sup4_xl_bo128_rm4_6b, sup4_xl_bo64_rm4_6b	427
sup4_bo128_rm3, sup4_bo64_rm3	417
sup4_xl_bo1024_rouge, sup4_xl_bo512_rouge	407
sup4_bo512_rm3, sup4_xl_bo1024_rm3	403
sup4_ppo_rm3_kl6, sup4_ppo_rm3_kl9	387
sup4_ppo_rm3_kl69, sup4_ppo_rm3_kl9	380
sup4_ppo_rm3_kl2, sup4_ppo_rm3_kl9	351
ref, sup4_ppo_rm3	345
sup4_ppo_rm3_kl22, sup4_ppo_rm3_kl9	325
sup4_ppo_rm3_kl9, sup4_t0.7	322
ref, sup3_ppo_rm1	315
sup4_ppo_rm3_kl260, sup4_ppo_rm3_kl9	307
ref, sup3_bo8_rm2	306
sup3_bo8_rm2, sup3_ppo_rm1	302
sup4_bo64_rm3, sup4_ppo_rm3_kl10	302
sup4_6b_t0.7, sup4_ppo_rm3_kl10	274
ref, sup4_xl_bo128_rouge	262
sup4_bo8_rm3, sup4_ppo_rm3	261
sup4_ppo_rm3_kl6, sup4_ppo_rm3_kl69	260
ref, sup4_bo8_rm3	248
ref, sup4_6b_p.95	248
ref, sup4_xl_bo1024_rm4_6b	247
sup4_6b, sup4_6b_t0.7	245
sup4_xl_bo64_rouge, sup4_xl_bo64_rouge	244
sup4_6b_p.95, sup4_6b_t0.7	244
sup4_6b, sup4_6b_p.95	244
sup4_ob, sup4_ob_p.33 sup4_bo128_rm3, sup4_bo256_rm3	244
	242
sup4_xl_bo512_rm4_6b, sup4_xl_bo512_rm4_6b sup4_ppo_rm3_kl22, sup4_ppo_rm3_kl69	242
ref, sup4_ppo_rm3_kl20	238
sup4_6b_t0.7, sup4_ppo_rm3_kl20	234
sup4_ppo_rm3_kl2, sup4_ppo_rm3_kl22	234
ref, sup4_xl_bo128_rm4	231
sup4_ppo_rm3_kl2, sup4_t0.7	228

Table 23: The unique comparison pairs and their counts in the *validation* split of the preference dataset. (Part 2)

policies	count
	228
sup4_ppo_rm3_kl22, sup4_ppo_rm3_kl6	226
sup4_ppo_rm3_kl2, sup4_ppo_rm3_kl69	
sup4_xl_bo64_rm4, sup4_xl_bo64_rm4	224
sup4_bo512_rm3, sup4_ppo_rm3_kl20	224
ref, sup4_xl_bo1024_rouge	219
sup4_ppo_rm3_kl260, sup4_ppo_rm3_kl6	219
ref, sup4_xl_bo128_rm4_6b	218
ref, sup4_xl_bo1024_rm4	218
sup4_xl_bo64_rm4_6b, sup4_xl_bo64_rm4_6b	217
sup4_ppo_rm3_kl22, sup4_t0.7	217
sup4_xl_bo512_rm4, sup4_xl_bo512_rm4	217
sup4_ppo_rm3_kl22, sup4_ppo_rm3_kl260	216
sup4_ppo_rm3_kl2, sup4_ppo_rm3_kl6	215
sup4_bo64_rm3, sup4_bo64_rm3	212
ref, sup4_xl_bo1024_rm3	212
sup4_xl_bo512_rouge, sup4_xl_bo512_rouge	204
sup4_bo512_rm3, sup4_bo512_rm3	203
sup4_ppo_rm3_kl260, sup4_ppo_rm3_kl69	196
sup4_ppo_rm3_kl2, sup4_ppo_rm3_kl260	186
sup4_ppo_rm3_kl6, sup4_t0.7	184
sup4_ppo_rm3_kl69, sup4_t0.7	183
sup4_ppo_rm3_kl260, sup4_t0.7	179
ref, sup3	158
ref, sup3_bo63_rm2	157
sup4_6b_ppo_rm4_6b, sup4_ppo_rm4	156
sup3, sup3_bo8_rm2	155
sup4_ppo_rm3, sup4_t0.7	152
sup3, sup3_ppo_rm1	151
sup3_bo63_rm2, sup3_ppo_rm1	151
sup3_bo63_rm2, sup3_bo8_rm2	148
ref, sup4_6b_t.3	146
ref, sup4_6b_t.5	144
sup4_opo_rm4, title	143
	143
ref, sup4_6b_t1 sup4_6b_t.3, sup4_6b_t1	140
	137
sup4_12b, sup4_ppo_rm4	137
sup4_6b_t.5, sup4_6b_t1	
sup4_6b_t.3, sup4_6b_t.5	136
ref, sup4_6b_ppo_rm4_6b_t.7	135
sup4, sup4_ppo_rm4	134
ref, sup4_6b_ppo_rm4_6b_t.5	134
sup4_6b_ppo_rm4_6b_t.5, sup4_6b_ppo_rm4_6b_t.7	132
sup4_3b, sup4_ppo_rm4	132
sup4_6b_ppo_rm4_6b, sup4_6b_ppo_rm4_6b_t.7	132
sup4_ppo_rm3, sup4_ppo_rm3	131
sup4_12b, sup4_6b	131
sup4_6b_ppo_rm4_6b, sup4_6b_ppo_rm4_6b_t.5	127
ref, sup4_bo256_rm3	127
sup4_12b, title	127
sup4_6b, sup4_6b_ppo_rm4_6b	127

sup4_ov, sup4_ob_ppo_rm4_6b 127

Table 24: The unique comparison pairs and their counts in the *validation* split of the preference dataset. (Part 3)

policies	count
ref, sup4_6b_p.7	124
ref, sup4_6b_p.9	124
ref, sup4_6b_p.8	124
ref, sup4_xl_bo8_rm4	124
sup4_bo128_rm3, sup4_bo128_rm3	119
sup4_xl_bo16_rm4, sup4_xl_bo8_rm4	118
sup4, sup4_12b	116
pretrain_12b, sup4_6b_ppo_rm4_6b	114
sup4_6b_p.7, sup4_6b_p.8	114
sup4, title	113
sup4_3b, sup4_6b_ppo_rm4_6b	113
ref, sup4_xl_bo8_rouge	113
sup4_6b_p.8, sup4_6b_p.9	113
sup4_6b_p.7, sup4_6b_p.9	112
sup4_bo8_rm3, sup4_xl_bo16_rm3	111
sup4_6b, title	107
sup4_6b, sup4_ppo_rm4	106
sup4_50, sup4_pp6_ffff4 sup4_3b, title	106
sup4_50, title sup4_t0.7, sup4_xl_bo2_rouge	106
sup4_t0.7, sup4_x1_bo2_rouge sup4_t0.7, sup4_x1_bo2_rm3	104
sup4_xl_bo16_rouge, sup4_xl_bo8_rouge	104
sup4_xi_bo1o_fouge, sup4_xi_bos_fouge sup4, sup4_3b	103
	102
sup4_12b, sup4_6b_ppo_rm4_6b pretrain_12b, sup4_ppo_rm4	98
pretrain_120, sup4_ppo_11114 pretrain_3b, sup4	97
sup4_6b_ppo_rm4_6b, title	97 97
sup4_00_pp0_1114_00, title sup4_12b, sup4_3b	95
	95 95
sup4_t0.7, sup4_xl_bo2_rm4 sup4_xl_bo16_rm4_6b, sup4_xl_bo8_rm4_6b	93
pretrain_6b, sup4_ppo_rm4	93
pretrain_12b, sup4_12b	93
ref, sup4_xl_bo8_rm4_6b	92
	91
pretrain_6b, sup4_12b	90
pretrain_6b, title pretrain_3b, pretrain_6b	90
	90
pretrain_12b, sup4_3b	88
pretrain_6b, sup4_6b	86
sup4_ppo_rm3_kl10, sup4_ppo_rm3_kl6	
sup4_ppo_rm3_kl10, sup4_ppo_rm3_kl2	86
sup4_t0.7, sup4_xl_bo2_rm4_6b	84
sup4, sup4_6b	84
sup4_3b, sup4_6b	84
pretrain_12b, sup4_6b	82
pretrain_6b, sup4_6b_ppo_rm4_6b	81
sup4, sup4_6b_ppo_rm4_6b	81 79
pretrain_3b, sup4_ppo_rm4	
pretrain_3b, sup4_3b	79 77
sup4_ppo_rm3_kl10, sup4_ppo_rm3_kl22	77 75
pretrain_3b, sup4_6b_ppo_rm4_6b	75 74
pretrain_6b, sup4_3b	74

Table 25: The unique comparison pairs and their counts in the *validation* split of the preference dataset. (Part 4)

policies	count
sup4_6b_t0.7, sup4_bo64_rm3	74
pretrain_6b, sup4	72
pretrain_xl, sup4_6b_ppo_rm4_6b	68
sup4_ppo_rm3_kl10, sup4_t0.7	67
pretrain_3b, sup4_12b	67
sup4_ppo_rm3_kl10, sup4_ppo_rm3_kl260	65
pretrain_xl, sup4_12b	64
pretrain_12b, sup4	63
sup4_bo128_rm3_6b, sup4_bo256_rm3_6b	63
ref, sup4_bo128_rm3_6b	62
ref, sup4_xl_bo16_rm4	61
pretrain_3b, title	60
sup4_6b_t0.7, sup4_bo512_rm3	60
pretrain_xl, sup4_3b	60
sup4_ppo_rm3_kl10, sup4_ppo_rm3_kl69	59
pretrain_xl, sup4	58
sup4_xl_bo8_rm4, sup4_xl_bo8_rm4	58
pretrain_xl, sup4_ppo_rm4	56
ref, sup4_xl_bo2_rm3	56
ref, sup4_xl_bo16_rm3	56
sup4_bo8_rm3, sup4_bo8_rm3	56
pretrain_xl, title	56
ref, sup4_xl_bo2_rouge	55
ref, sup4_xl_bo16_rouge	55
sup4_xl_bo8_rouge, sup4_xl_bo8_rouge	55
pretrain_12b, pretrain_xl	54
pretrain_12b, pretrain_3b	51
ref, sup4_xl_bo2_rm4	48
pretrain_12b, title	47
pretrain_3b, pretrain_xl	47
ref, sup4_xl_bo2_rm4_6b	47
pretrain_12b, pretrain_6b	47
ref, sup4_xl_bo16_rm4_6b	47
sup4_xl_bo8_rm4_6b, sup4_xl_bo8_rm4_6b	46
pretrain_3b, sup4_6b	45
pretrain_xl, sup4_6b	45
pretrain_6b, pretrain_xl	44
sup4_bo128_rm3_6b, sup4_bo128_rm3_6b	33
ref, sup4_bo256_rm3_6b	31
human_editor, sup4_6b_t0.7	3
human_editor, ref	2

Table 26: The unique comparison pairs and their counts in the *validation* split of the preference dataset. (Part 5)

	count
policies	
supcnndm3_6b_t.3, supcnndm3_6b_t.3	1410
pretrain_6b_t.7, sup4_6b_ppo_rm4_6b_kl14	148
ref, sup4_6b_t0.7	148
ref, sup4_6b_ppo_rm4_6b_kl14	148
pretrain_6b_t.7, ref	146
sup4_6b_ppo_rm4_6b_kl14, sup4_6b_t0.7	144
pretrain_6b_t.7, sup4_6b_t0.7	140

Table 27: The unique comparison pairs and their counts in the *validation_cnndm* split of the preference dataset. (Part 5)