FedMef: Towards Memory-efficient Federated Dynamic Pruning

Hong Huang¹ Weiming Zhuang² Chen Chen² Lingjuan Lyu^{2*}
¹City University of Hong Kong ² Sony AI

hohuang@cityu.edu.hk {weiming.zhuang, chena.chen, lingjuan.lv}@sony.com

Abstract

Federated learning (FL) promotes decentralized training while prioritizing data confidentiality. However, its application on resource-constrained devices is challenging due to the high demand for computation and memory resources to train deep learning models. Neural network pruning techniques, such as dynamic pruning, could enhance model efficiency, but directly adopting them in FL still poses substantial challenges, including post-pruning performance degradation, high activation memory usage, etc. To address these challenges, we propose FedMef, a novel and memoryefficient federated dynamic pruning framework. FedMef comprises two key components. First, we introduce the budget-aware extrusion that maintains pruning efficiency while preserving post-pruning performance by salvaging crucial information from parameters marked for pruning within a given budget. Second, we propose scaled activation pruning to effectively reduce activation memory footprints, which is particularly beneficial for deploying FL to memory-limited devices. Extensive experiments demonstrate the effectiveness of our proposed FedMef. In particular, it achieves a significant reduction of 28.5% in memory footprint compared to state-of-the-art methods while obtaining superior accuracy.

1. Introduction

Federated learning (FL) has emerged as an important paradigm for the training of machine learning models across decentralized clients while preserving the confidentiality of local data [27, 31, 50]. In particular, cross-device FL, as described in [21], places emphasis on scenarios where FL clients predominantly consist of edge devices with resource constraints. Cross-device FL has gained significant attention in academic research and industry applications, fueling a wide range of applications, including Google Keyboard [15, 25], Apple Speech Recognition [37], etc. Despite its success, the resource-intensive nature of training mod-

els, which includes high computational and memory costs, poses challenges for the deployment of cross-device FL on resource-constrained devices.

Neural network pruning [14, 19, 33, 42] is a potential solution to improve the efficiency of the model and reduce the high demand for resources. However, a closer inspection of some previous work on the application of neural network pruning to FL [26, 29, 36, 40] reveals a potential pitfall: They often rely on initial training of dense models, similar to centralized pruning methodologies [14, 33, 42]. These federated pruning methods are not suitable for cross-device FL because the training of dense models still requires high computation and memory costs on resource-constrained devices.

To address these challenges, recent research has shifted to federated dynamic pruning [3, 17, 20, 38]. These frameworks derive specialized pruned models by iterative adjustment of sparse on-device models. Devices start with a randomly pruned model, followed by traditional FL training, and periodically adjust the sparse model structure through pruning and growing operations [11]. Through iterative training and adjustments, devices can develop specialized pruned models bypassing the need to train dense models, which reduces both computational and memory demands.

However, existing federated dynamic pruning frameworks [3, 17, 20, 38] face two issues: significant postpruning accuracy degradation and substantial activation memory usage. First, these frameworks cause a significant decline in accuracy after magnitude pruning because they hastily eliminate low-magnitude parameters, regardless of the substantial information they may contain. Such incautious parameter pruning often results in the model's inability to regain its previous accuracy before the subsequent pruning iteration, ultimately leading to suboptimal end-oftraining performance. Second, these frameworks fail to reduce the memory footprint of activation. For certain widely adopted models for edge deployment, like MobileNet [39], a significant portion of the total memory footprints is allocated to activation. However, current federated dynamic pruning methods focus primarily on reducing the model size, overlooking optimization for activation memory.

^{*}corresponding author

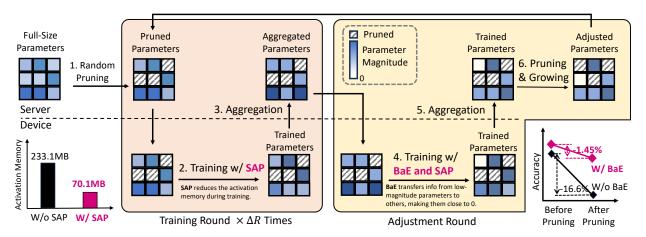


Figure 1. Overview of FedMef for the memory-efficient dynamic pruning in federated learning. FedMef proposes budget-aware extrusion (BaE) to preserve post-pruning accuracy by transferring essential information from low-magnitude parameters to the others, making them close to 0, and introducing scaled activation pruning (SAP) to reduce memory usage. In FedMef, the server distributes a randomly pruned model to devices for collaborative training with SAP. After multiple training rounds, devices employ BaE for information transfer. The server adjusts the model structure through magnitude pruning and growing. The newly activated parameters are initialized as 0.

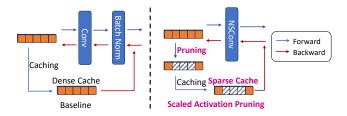


Figure 2. The illustration of training pipeline in baseline and the proposed scaled activation pruning method. During the forward pass, the scaled activation pruning generates near-zero activation via the Normalized Sparse Convolution (NSConv). Then, the dense activation caches are pruned based on magnitude. During the backward pass, these pruned caches are used to compute the gradients. Scaled activation pruning significantly saves activation memory footprints by more than 3 times in the CIFAR-10 dataset with the MobileNetV2 model.

In this work, we introduce FedMef, an Federated Memory-effcient dynamic pruning framework that adeptly addresses all the aforementioned challenges. Figure 1 illustrates the workflow of FedMef and highlights our two new proposed components. First, FedMef presents budgetaware extrusion (BaE) to address the challenge of postpruning accuracy degradation. Rather than simply discarding low-magnitude parameters, our method salvages essential information from these potential pruning candidates by transferring it to other parameters through a surrogate loss function within a preset budget. Second, FedMef proposes scaled activation pruning (SAP) to address the problem of high activation memory. This method performs activation pruning during the training process to dramatically reduce the memory footprints of the activation caches, as illustrated in Figure 2. To enhance the efficacy of SAP, especially for devices with severe memory constraints, we are inspired by recent methods that remove batch normalization (BN) layers [4, 45] and replace convolution layers with Normalized Sparse Convolution (NSConv). NSConv can normalize most of the activation elements to be or close to zero. This reduces the disparity between original and pruned activation, mitigating the degradation of accuracy in SAP.

We conducted extensive experiments on three datasets: CIFAR-10 [22], CINIC-10 [9], and TinyImageNet [23], using ResNet18 [16] and MobileNetV2 [39] models. Extensive experimental results suggest that FedMef outperforms the state-of-the-art (SOTA) methods on all datasets and models. In addition, FedMef requires fewer memory footprints than SOTA methods. For example, FedMef significantly reduces the memory footprint of MobileNetV2 by 28.5% while improving the accuracy by more than 2%.

2. Related Work

2.1. Neural Network Pruning

Neural network pruning, which emerged in the late 1980s, aims to reduce redundant parameters in deep neural networks (DNNs). Traditional techniques focus on achieving a trade-off between accuracy and sparsity during inference. This typically involves assessing the importance of parameters in a pre-trained DNN and discarding those with lower scores. Various methods are employed to determine these scores, such as weight magnitude [14, 19] and Taylor expansion of the loss functions [24, 34, 35]. However, these methods need to train a dense model first, which increases both computational and memory costs.

Modern pruning has shifted its focus towards enhancing the efficiency of DNN training processes. For example, dynamic sparse training [10, 11, 32], actively adjusts the architecture of the pruned model throughout the train-

ing while maintaining desired sparsity levels. Nevertheless, these methods only simply prune low-magnitude parameters while neglecting the memory consumption of the activation caches, resulting in decreased accuracy and suboptimal memory optimization.

2.2. Federated Neural Network Pruning

Federated learning has recently emerged as a promising technique to navigate data privacy challenges in collaborative machine learning [31, 47–49]. However, numerous previous federated pruning efforts [26, 29, 36, 40] have encountered setbacks because they rely on the training of dense models on devices, which require high computation and memory. Thus, they are not suitable for cross-device FL [21], where clients are devices with resource constraints.

Recent studies [3, 17, 20, 38] introduce on-device pruning via the dynamic sparse training technique [10, 11, 32]. For example, ZeroFL [38] divides the weights into active and non-active weights for inference and sparsified weights and activation for backward propagation. FedDST [3] and FedTiny [17], inspired by RigL [11], perform pruning and growing on devices, with the server generating a new global model through sparse aggregation. However, these methods are unable to reduce the memory footprints of the activation cache and suffer from significant accuracy degradation after pruning, since they directly prune parameters that may contain important information.

Therefore, all existing federated neural network pruning works fail in creating a specialized pruned model that can concurrently satisfy both accuracy and memory constraints. To the best of our knowledge, FedMef is the first work that can simultaneously address both issues.

2.3. Activation Cache Compression

High-resolution activation tensors are a primary memory burden for modern deep neural networks. Gradient checkpoint [8, 12, 13], which stores specific layer tensors and recalculates others during the backward pass, offers a memory-saving solution, but at a high computational cost. Alternatively, adaptive precision quantization methods [5, 30, 43] compress activation caches through quantization but introduce time overhead from dynamic bit-width adjustments and dequantization. The activation pruning (sparsification) method [7], which sparsifies the activation caches, is lighter than other methods, but relies heavily on batch normalization (BN) layers to guarantee that most of the elements in activation are zero or near zero. Relying on BN layers would be problematic to train with small batches and non-independent and identically distributed (non-i.i.d.) data [28, 45, 46]. As a result, current activation pruning methods are unsuitable for resource-constrained devices in FL. To address these challenges, our proposed FedMef utilizes scaled activation pruning, effectively compressing activation caches without relying on BN layers.

3. Methodology

This section first introduces the problem setup and then outlines the design principles of our proposed FedMef. We then introduce two key components in FedMef: budget-aware extrusion and scaled activation pruning.

3.1. Problem Setup

In the cross-device FL scenario, numerous resourceconstrained devices collaboratively train better models without direct data sharing [21]. In this setting, K devices, each with memory and computational constraints, cooperate to train the model with parameters θ . Every device possesses a distinct local dataset, denoted as $\mathcal{D}_k, k \in$ $\{1, 2, \dots, K\}$. The structure of the pruned model is represented using a mask, $m \in \{0,1\}^{|\theta|}$, and $\theta \odot m$ denotes the sparse parameters of the pruned model. Our objective is to derive a specialized sparse model with mask m, using the local dataset \mathcal{D}_k , to optimize prediction accuracy in FL. During training, the sparsity levels of the mask s_m and the activation caches s_a must be higher than the target sparsity (s_{tm} and s_{ta}), which is determined by the memory constraints of the devices. Thus, our optimization challenge is to solve the following problem:

$$\min_{\boldsymbol{\theta},m} L(\boldsymbol{\theta}, m) := \sum_{k=1}^{K} p_k L_k(\boldsymbol{\theta}, m, \mathcal{D}_k),$$
s.t. $s_m \ge s_{tm}, s_a \ge s_{ta},$ (1)

where L_k is the loss function of the k-th device (e.g., crossentropy loss), and p_k represents the weight of k-th device during model aggregation in the server. Before communicating with the server, each device trains its local model for E local epochs.

3.2. Design Principles

To ascertain that specialized sparse models can be developed on resource-constrained devices while maintaining privacy, the prevailing trend is to leverage federated dynamic pruning. However, contemporary methods [3, 17, 20, 38] face two pressing issues: significant post-pruning accuracy degradation and high activation memory usage. As illustrated in Figure 1, our framework, FedMef, introduces two solutions to these challenges: budget-aware extrusion and scaled activation pruning.

In the FedMef framework, the server starts by distributing a randomly pruned model to the devices. Subsequently, these devices collaboratively engage in training sparse models using scaled activation pruning. During this phase, the activation cache is pruned during the forward pass, effectively optimizing memory utilization, as illustrated in Figure 2. After several iterative training rounds, the devices

employ the budget-aware extrusion technique to transfer vital information from low-magnitude parameters to others. Subsequently, the server adjusts the model structure through magnitude pruning and gradient-magnitude-based growing. Due to the information transfer facilitated by budget-aware extrusion, the post-pruning accuracy degradation is slight. Finally, the framework continues with the training and adjustment of the sparse model until convergence.

Specifically, budget-aware extrusion achieves information transfer by employing a surrogate loss function with L_1 regularization of low-magnitude parameters. This process not only suppresses their magnitude but also transfers their information to alternate parameters. Additionally, the devices set up a budget-aware schedule to speed up the extrusion. In the scaled activation pruning, after each layer's forward pass, the activation caches are pruned to reduce memory usage. During the backward pass, the sparse activation caches are used directly. To ensure that the pruned elements are zero or nearly zero, even when training with small batch size, we adopt the Normalized Sparse Convolution (NSConv) to reparameterize the convolution layers instead of using batch normalization layers. Next, we delve into in-depth discussions of budget-aware extrusion and scaled activation pruning techniques.

3.3. Budget-aware Extrusion

It is essential to address the information loss that occurs during pruning, as the parameters to be pruned often retain valuable information. Direct pruning can cause a substantial accuracy drop, demanding considerable resources for recovery, as illustrated in Figure 1. This issue may become even more pronounced in federated contexts due to the heterogeneous data distribution across devices, potentially amplifying the negative impact on model performance during training.

To address this challenge, we take inspiration from the Dual Lottery Ticket Hypothesis (DLTH) [2]. The DLTH suggests that a randomly selected subnetwork can be transformed into one that achieves better, or at least comparable, performance to benchmarks. Building on this premise, we introduce budget-aware extrusion within our FedMef framework, which can extrude the information from the parameters to be pruned to other surviving parameters. After sufficient extrusion, the parameters designated for pruning retain only marginal influence on the network, ensuring minimal information and accuracy loss during pruning.

In alignment with the findings of the DLTH [2], we employ a regularization term to execute this information extrusion. Given the parameters θ and its associated mask m, the extrusion process on the k-th device can be realized through the surrogate loss function L_k^s :

$$L_k^s = L_k(\theta, m, \mathcal{D}_k) + \lambda ||\theta_{low}||_2^2, \tag{2}$$

where λ is constant and θ_{low} represents the parameters earmarked for pruning, which is the subset of unpruned parameters $\theta \odot m$ with the lowest weight magnitudes.

The inherent constraints associated with edge device training resources require that information extrusion should be executed within a limited budget before the pruning process. However, adhering to the original learning schedule represented by η is sub-optimal, as in the later epochs of training, the learning rate following traditional decay mechanisms becomes significantly small, impeding the information extrusion process. To address this issue, we introduce a budget-aware schedule in the context of budget-aware extrusion. Our proposed budget-aware schedule is constructed to accelerate the extrusion process, especially when the original learning rate is insufficient for rapid extrusion. We have adopted one of the SOTA budgeted schedules, the REX schedule [6], whose learning rate in the t-th step is represented as $\beta_t = p(t)\eta_0$, where η_0 represents the initial learning rate in the original learning schedule and p(t) is the REX schedule factor. However, the REX schedule does not take into account the status of the extrusion process, often resulting in an excessively high lr. Therefore, we introduce a scaling term that ranges from 0 to 1, $2\sigma(||\theta_{low}||) - 1$ to moderate the budgeted learning rate based on the extrusion status, which is represented by the magnitude of the marked parameters. Given T_{budget} as the training budget and t as the present step, our proposed budget-aware learning rate β_t is mathematically defined as:

$$\beta_t = p(t)(2\sigma(||\theta_{low}||) - 1)\eta_0,$$
 (3)

where the REX schedule factor p(t) is defined by $p(t) = \frac{2T_{budget}-2t}{2T_{budget}-t}$. The main objective behind introducing this factor is to effectively adjust the learning rate based on the relative progression of the training and the preset training budget. During the information extrusion process, the learning rate μ_t is formulated as follows:

$$\mu_t = \max(\eta_t, \beta_t),\tag{4}$$

where η_t is the learning rate in the original schedule. This ensures efficient and timely information extrusion by adjusting an adequate learning rate even in the later stages of training. During the normal training stage, the learning rate is $\mu_t = \eta_t$.

In particular, upon receiving the pruned model from the server, the devices mark the parameters θ_{low} that have the lowest weight magnitude. Then, the devices perform several epochs of budget-aware extrusion with the surrogate loss L_k^s in Equation 2. The learning rate for this phase is dynamic and is governed by the function presented in Equation 4. After the extrusion phase, each device calculates the Top-K gradients across all parameters and uploads the gradients along with the parameters to the server, as indicated

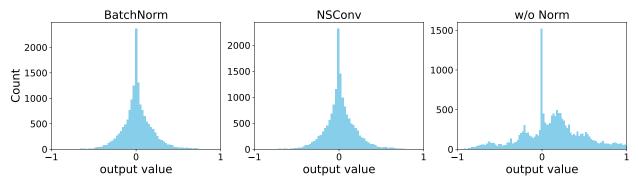


Figure 3. Distribution of output from a convolution layer in ResNet18 using batch normalization layers (BatchNorm), without normalization layers (w/o Norm), and with our proposed Normalized Sparse Convolution (NSConv). The output experiences an internal covariate shift when training without normalization layers, whereas NSConv effectively mitigates this issue. Figure 8 in the appendix shows the output distribution for all convolution layers in the ResNet18 model.

in [17]. The server then aggregates the sparse parameters and gradients to obtain the average parameters and average gradients. Finally, the server prunes the marked parameters θ_{low} and grows the same number of parameters with the largest averaged gradient magnitude.

According to the pruning and growing process, the server creates a global model with a new structure and then FedMef begins to train the new global model. FedMef periodically performs adjustments and training to deliver an optimal sparse neural network suitable for all devices. The pseudo code can be viewed in Algorithm 1 in the appendix.

3.4. Scaled Activation Pruning

In cross-device FL, where devices may have extremely limited memory, small batch sizes are often employed during training. This diminishes the effectiveness of batch normalization (BN) layers in such a scenario. However, current activation cache compression techniques, such as DropIT [7], are limited in their ability to conduct training without BN layers. To address this issue, we propose a scaled activation pruning technique that achieves superior performance even with small batch sizes, as illustrated in Figure 2.

Given a CNN model with ReLU-Conv ordering, in the l-th convolution layer, the sparse filters are represented as $\theta^l \in \mathbb{R}^{ks \times ks \times c_{in} \times c_{out}}$, where ks denotes the kernel size; c_{in} and c_{out} denote the number of input and output channels, respectively. For an input value a^{l-1} , the convolution operation in the l-th layer that yields the output value a^l is:

$$a^{l} = \operatorname{Conv}(\theta^{l}, f(a^{l-1})), \tag{5}$$

where $f(\cdot)$ is any activation function such as ReLU [1]. Note that a^{l-1} is not only an input of l layer but also the output of the l-1-th layer. During the forward pass, the activation $f(a^{l-1})$ must be retained in memory to compute the gradients of the filters θ^l during the backward pass. Similarly, for each layer, the activation $f(a^l)$ must be stored for later usage, which causes substantial memory footprints.

The activation pruning approach, DropIT [7], prunes $f(a^l)$ in the forward pass. It then uses sparse activation $S(f(a^l))$ for gradient computation in the backward pass. This approach requires that the input a^l be centered around zero. This centering ensures a minimized disparity between the sparse activation $S(f(a^l))$ and its original counterpart $f(a^l)$. However, this zero-centered requirement becomes unattainable when the efficacy of the batch normalization layer decreases. This ineffectiveness arises from internal covariate shift issues [4, 18]. Figure 3 shows the mean shift in activation within a ResNet18 model without a normalization layer, resulting in a non-zero mean in the activation distribution. The mathematical details of this effect can be found in Appendix 6.1.

To reduce the disparity between the original and pruned activation, inspired by the recent methods that remove BN layers [4, 45], we introduce Normalized Sparse Convolution (NSConv) into activation pruning. Our primary objective is to ensure that the output of the convolution layer is consistently centered around zero, *i.e.*, the mean value is zero. The convolution operation of NSConv at the *l*-th layer is given by:

$$a^{l} = \operatorname{Conv}(\hat{\theta}^{l}, f(a^{l-1})), \tag{6}$$

where $\hat{\theta}^l$ represents the sparse normalized filters with filterwise weight standardization. The filter-wise standardization formula of the i-th sparse filter, denoted by $\hat{\theta}^l_i \in \mathbb{R}^{ks \times ks \times c_{in}}$, is given by:

$$\hat{\theta}_i^l = \gamma \sqrt{c_{in}} \frac{\theta_i^l \odot m_i^l - \mu_\theta}{\sigma_\theta},\tag{7}$$

where $\theta_i^l \in \mathbb{R}^{ks \times ks \times c_{in}}$ specifies the i-th filter of the original filters, γ is a constant, and m_i^l denotes the corresponding mask for the sparse filter θ_i^l . The terms μ_{θ} and σ_{θ} represent the mean and standardization value of the sparse filter θ_i^l , excluding the pruned parameters whose corresponding mask is 0.

Theorem 1 Given a CNN model structured in a ReLU-Conv sequence and l-th convolution layer performing operations as depicted by the forward pass in Equation 6 and NSConv in Equation 7, for the i-th channel of the activation value, $f(a_i^{l-1})$, with its mean and variance denoted as μ_f, σ_f^2 , the mean and variance for the i-th channel of the output value, a_i^l , will be:

$$\mathbb{E}[a_i^l] = 0, \quad \text{Var}[a_i^l] = \gamma^2 (\sigma_f^2 + \mu_f^2).$$
 (8)

Theorem 1 reveals insights into the capabilities of scaled activation pruning. Specifically, it highlights its efficacy in addressing the disparity between pruned and original activation in CNNs without BN layers. A key factor in its effectiveness is NSConv's ability to normalize the output of each convolution layer, centering it around zero, as shown in Figure 3. By adjusting the hyperparameter γ , we can control the variance of the distribution, causing a large portion of the activation elements to be either zero or close to it. The proof of Theorem 1 can be found in Appendix 6.2.

Incorporating NSConv into scaled activation pruning brings several additional advantages: First, NSConv ignores pruned parameters, focusing solely on the remaining ones. This translates to minimal computational overhead and maintains the sparsity of the normalized parameters. Second, NSConv is suitable for training with small batch sizes because there are no inter-dependencies between batch elements. Lastly, NSConv ensures uniformity between the training and testing phases.

4. Evaluation

In this section, we dive into an in-depth evaluation of our framework, FedMef. We compare it against SOTA frameworks, demonstrating its effectiveness in various testing conditions. In addition, an ablation study reveals the components that make our proposed framework effective.

4.1. Experimental Setup

We assess the effectiveness of FedMef in image recognition tasks using three datasets: CIFAR-10 [22], CINIC-10 [9], and TinyImageNet [23]. Notably, the choice of these datasets is motivated by the imperative of ensuring a fair comparison, given that existing federated dynamic pruning frameworks [3, 17, 20, 38] focus on simple datasets. We employ the ResNet18 [16] and MobileNetV2 [39] models for evaluation. We conduct experiments on a landscape of 100 devices. The datasets are divided into heterogeneous partitions via a Dirichlet distribution characterized by a factor of $\alpha=0.5$. We train the models for R=500 federated learning rounds, where each round is composed of E=10 local epochs. We set the training batch size as 64 by default. The target parameters sparsity and target activation sparsity

are set to $s_{tm}=0.9, s_{ta}=0.9$ by default. The initial learning rate is set as $\eta_0=1$ with an exponential decay rate of 0.95. We conduct each experiment five times and report the average result and standard deviation.

We compare our proposed FedMef with FL-PQSU [44], FedDST [3], and FedTiny [17]. FL-PQSU is a static pruning method, which employs an initialized pruning based on the L_1 norm on the server prior to training. It can be considered as the lower bound of our method. FedDST and FedTiny are SOTA federated dynamic pruning frameworks. Both of them start with an initial pruned model, subsequently employing mask adjustments to adjust the model architecture. The key distinction among these methods lies in their locus of model structure adjustments. FedTiny centralizes this on the server, whereas FedDST decentralizes it to the devices. Certain federated pruning frameworks, such as ZeroFL [38] and PruneFL [20], which are memoryintensive to process dense models, are consciously excluded from our comparison.

In the FedDST, FedTiny, and FedMef frameworks, the adjustment of the model structure is applied after $\Delta R=10$ training rounds. Upon reaching $R_{stop}=300$ rounds, the framework suspends further adjustment, continuing its training until reaching R=500 rounds. The pruning number for each layer is set to $0.2(1+cos\frac{t\pi}{R_{stop}E})n$ in the t-th iteration, where n is the number of unpruned parameters in the l-th layer. Due to FedDST [3] necessitating a series of on-device training epochs for fine-tuning after adjustment, after 5 epochs of local training, we let FedDST adjust the model structure and then proceed with 5 training epochs. FedTiny's [17] adaptive batch normalization module is amputated from our experiments, as its memory overhead renders it infeasible for our device constraints.

4.2. Performance Evaluation

To demonstrate the effectiveness of FedMef, we compare it with other frameworks on the CIFAR-10, CINIC-10, and TinyImageNet datasets using ResNet18 and MobileNetV2. A holistic comparison is illustrated in Figure 4. The target sparsity of the parameters is set to $s_{tm} \in \{0.95, 0.9, 0.8\}.$ Remarkably, FedMef outperforms all baseline frameworks in terms of accuracy and memory efficiency. For instance, FedMef achieves an accuracy improvement of 2.13% on the CIFAR-10 dataset with the MobileNetV2 model, while saving 28.5% memory usage compared to the best baseline framework, FedTiny. Such advances in accuracy can be attributed to budget-aware extrusion, while scaled activation pruning primarily augments memory conservation.

An obvious trend is the superior accuracy benchmarks set by ResNet18 over MobileNetV2 in all datasets. The design of MobileNetV2 is tailored to large-scale image classification, which may make it less suitable for relatively small datasets. A noteworthy observation is that FedTiny gener-

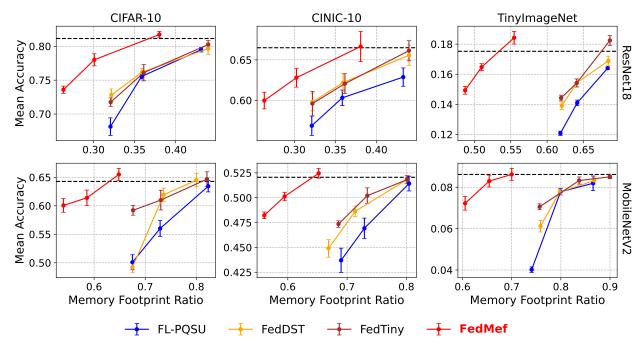


Figure 4. Comparison of accuracy and memory footprint of our proposed FedMef with the existing federated pruning methods on three datasets. The black dashed line marks the accuracy of training a full-size model (without pruning) in FedAvg. The memory footprint ratio is the memory footprint relative to training a full-size model in FedAvg.

ally outperforms other baseline methods within comparable memory footprints. Given this empirical trend, ResNet18 is chosen as the default model and FedTiny serves as the primary reference for subsequent experiments.

Computational and Communication Cost. While Fed-Mef exhibits superior performance compared to various baseline frameworks with relatively low memory footprints, it is imperative to conduct a comprehensive analysis of the computational and communication costs inherent in the FedMef framework. To illustrate the computational and communication costs, we evaluated FedMef on the CIFAR-10 dataset using the ResNet18 model. The results, presented in Table 1, elucidate that FedMef induces marginal communication and computational overhead. For example, with a target density of $s_{tm}=90\%$, FedMef introduces only a mere computational overhead of $0.003\times$ and a communication overhead of $0.005\times$, while improving the accuracy by 2% compared to other baselines. The detailed analysis for the training cost is shown in Appendix 7.

Training with Small Batch Size. Under strict memory constraints, training requires a smaller batch size. However, this compromises statistical robustness and often hinders the effectiveness of batch normalization. To address this issue, we propose scaled activation pruning. The evaluations conducted on the CIFAR-10 dataset with ResNet18, where the batch size is set to 1, as shown in Figure 5 (left), demonstrate that FedMef outperforms all baseline methodologies.

s_{tm}	Framework	Mean	Training	Data
		Accuracy	FLOPs	Exchange
0	FedAVG	81.2%	1×	1×
			(8.33e12)	(89.52MB)
95%	FedDST	72.8%	0.057×	0.083×
	FedTiny	71.8%	$0.057 \times$	$0.086 \times$
	FedMef	73.6%	$0.061 \times$	$0.086 \times$
90%	FedDST	76.2%	0.113×	0.133×
	FedTiny	76.1%	$0.113 \times$	$0.138 \times$
	FedMef	78.1%	$0.116 \times$	$0.138 \times$
80%	FedDST	79.7%	0.218×	0.232×
	FedTiny	80.3%	$0.218 \times$	$0.243 \times$
	FedMef	81.7%	$0.221 \times$	$0.243 \times$

Table 1. Accuracy and training cost of proposed FedMef and other baseline framework. We report the maximum FLOPs for training (Training FLOPs) and the maximum data exchange for communication (Data Exchange). All cost measurements are for one device in one adjustment round.

The significant improvement in accuracy is mainly due to the use of NSConv in scaled activation pruning, which is further demonstrated in the appendix 6.3.

The Impact of Adjustment Period. After model structure adjustment, it is necessary to restore accuracy loss through several training rounds. Therefore, the adjustment period should be longer. Unfortunately, given the computational constraints of certain devices, there is an urgent need

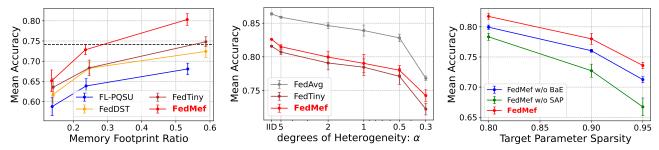


Figure 5. FedMef's average accuracy and standard deviation are compared against: (*left*) various federated pruning frameworks when the training batch size is 1, where the black dashed line represents the accuracy of FedAvg framework; (*middle*) FedAvg and FedTiny across varying degrees of data heterogeneity; (*right*) modified versions of FedMef - one excluding BaE (similar to FedTiny's approach) and the other without SAP (omitting NSCony).

ΔR	FedTiny	FedMef
3	55.09%(1.82%)	61.94%(0.49%)
5	58.73%(1.62%)	62.12%(0.58%)
10	61.18%(1.08%)	62.77%(0.78%)

Table 2. Mean accuracy (standard deviation) for FedMef and FedTiny on CIFAR-10 with various adjustment periods, ΔR .

to limit the number of interval training rounds and local epochs. The empirical results of the experiments on the CIFAR-10 dataset with various adjustment periods, ΔR , and a single local epoch are shown in Table 2. When FedTiny performance decreases under resource constraints, FedMef remarkably maintains the performance.

Analysis on Convergence Behavior. Given FedMef's capability to preserve post-pruning performance through budget-aware extrusion, we anticipate that its convergence speed will surpass that of other baseline frameworks, particularly with a smaller adjustment period. To assess this, we evaluate the performance of FedMef and other baseline frameworks in the CIFAR-10 datasets with the adjustment period (ΔR) set to 5. The results illustrate that the convergence trajectory of FedMef is notably more stable than other baselines, reaching a higher final accuracy, as shown in Figure 6. This observation underscores the efficacy of BaE in enhancing the convergence behavior of FedMef.

Analysis on Different Degrees of Data Heterogeneity. We test the effectiveness of FedMef on heterogeneous data distributions by modulating the Dirichlet distribution factor α , where the lower α indicates a higher degree of heterogeneity. For reference, we compare our results with the full-size model and FedTiny on the CIFAR-10 dataset and the results are shown in Figure 5 (middle). FedMef retains its superior performance compared to the SOTA framework.

4.3. Ablation Study

We further analyze the individual contributions of budgetaware extrusion and scaled activation pruning using trials on the CIFAR-10 dataset with ResNet18. The variants in-

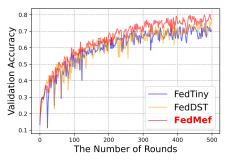


Figure 6. The validation accuracy during the training in FedMef and the baseline frameworks.

clude a FedMef without budget-aware extrusion (akin to FedTiny's mechanism) and a FedMef without scaled activation pruning (mirroring DropIT's approach [7] without NSConv). The findings presented in Figure 5 (right) indicate that both budget-aware extrusion and scaled activation pruning boost FedMef's performance. In particular, removing scaling in activation pruning results in substantial information loss during backpropagation and leads to performance degradation.

5. Conclusion

This paper introduces FedMef, a memory-efficient federated dynamic pruning framework designed to generate specialized models on resource-constrained devices in cross-device FL. FedMef addresses the issues of post-pruning accuracy degradation and high activation memory usage that current federated pruning methods suffer from. It proposes two new components: budget-aware extrusion and scaled activation pruning. Budget-aware extrusion reduces information loss in pruning by extruding information from parameters marked for pruning to other parameters within a limited budget. Scaled activation pruning allows activation caches to be pruned to save more memory footprints without compromising accuracy. Experimental results demonstrate that FedMef outperforms existing approaches in terms of both accuracy and memory footprint.

References

- [1] Abien Fred Agarap. Deep learning using rectified linear units (relu). *arXiv preprint arXiv:1803.08375*, 2018. 5
- [2] Yue Bai, Huan Wang, Zhiqiang Tao, Kunpeng Li, and Yun Fu. Dual lottery ticket hypothesis. *arXiv preprint arXiv:2203.04248*, 2022. 4
- [3] Sameer Bibikar, Haris Vikalo, Zhangyang Wang, and Xiaohan Chen. Federated dynamic sparse training: Computing less, communicating less, yet learning better. In *Proceedings of the AAAI Conference on Artificial Intelligence*, pages 6080–6088, 2022. 1, 3, 6
- [4] Andrew Brock, Soham De, and Samuel L Smith. Characterizing signal propagation to close the performance gap in unnormalized resnets. arXiv preprint arXiv:2101.08692, 2021. 2, 5
- [5] Jianfei Chen, Lianmin Zheng, Zhewei Yao, Dequan Wang, Ion Stoica, Michael Mahoney, and Joseph Gonzalez. Actnn: Reducing training memory footprint via 2-bit activation compressed training. In *International Conference on Machine Learning*, pages 1803–1813. PMLR, 2021. 3
- [6] John Chen, Cameron Wolfe, and Tasos Kyrillidis. Rex: Revisiting budgeted training with an improved schedule. Proceedings of Machine Learning and Systems, 4:64–76, 2022.
- [7] Joya Chen, Kai Xu, Yuhui Wang, Yifei Cheng, and Angela Yao. Dropit: Dropping intermediate tensors for memory-efficient dnn training. *arXiv preprint arXiv:2202.13808*, 2022. 3, 5, 8
- [8] Tianqi Chen, Bing Xu, Chiyuan Zhang, and Carlos Guestrin. Training deep nets with sublinear memory cost. *arXiv* preprint arXiv:1604.06174, 2016. 3
- [9] Luke N Darlow, Elliot J Crowley, Antreas Antoniou, and Amos J Storkey. Cinic-10 is not imagenet or cifar-10. arXiv preprint arXiv:1810.03505, 2018. 2, 6
- [10] Tim Dettmers and Luke Zettlemoyer. Sparse networks from scratch: Faster training without losing performance. *arXiv* preprint arXiv:1907.04840, 2019. 2, 3
- [11] Utku Evci, Trevor Gale, Jacob Menick, Pablo Samuel Castro, and Erich Elsen. Rigging the lottery: Making all tickets winners. In *International Conference on Machine Learning*, pages 2943–2952. PMLR, 2020. 1, 2, 3
- [12] Jianwei Feng and Dong Huang. Optimal gradient checkpoint search for arbitrary computation graphs. In *Proceedings of* the IEEE/CVF Conference on Computer Vision and Pattern Recognition, pages 11433–11442, 2021. 3
- [13] Audrunas Gruslys, Rémi Munos, Ivo Danihelka, Marc Lanctot, and Alex Graves. Memory-efficient backpropagation through time. Advances in neural information processing systems, 29, 2016.
- [14] Song Han, Huizi Mao, and William J Dally. Deep compression: Compressing deep neural networks with pruning, trained quantization and huffman coding. arXiv preprint arXiv:1510.00149, 2015. 1, 2
- [15] Andrew Hard, Kanishka Rao, Rajiv Mathews, Swaroop Ramaswamy, Françoise Beaufays, Sean Augenstein, Hubert Eichner, Chloé Kiddon, and Daniel Ramage. Federated

- learning for mobile keyboard prediction. arXiv preprint arXiv:1811.03604, 2018.
- [16] Kaiming He, Xiangyu Zhang, Shaoqing Ren, and Jian Sun. Deep residual learning for image recognition. In *Proceedings of the IEEE conference on computer vision and pattern recognition*, pages 770–778, 2016. 2, 6
- [17] Hong Huang, Lan Zhang, Chaoyue Sun, Ruogu Fang, Xi-aoyong Yuan, and Dapeng Wu. Fedtiny: Pruned federated learning towards specialized tiny models. arXiv preprint arXiv:2212.01977, 2022. 1, 3, 5, 6
- [18] Sergey Ioffe and Christian Szegedy. Batch normalization: Accelerating deep network training by reducing internal covariate shift. In *International conference on machine learn*ing, pages 448–456. pmlr, 2015. 5
- [19] Steven A Janowsky. Pruning versus clipping in neural networks. *Physical Review A*, 39(12):6600, 1989. 1, 2
- [20] Yuang Jiang, Shiqiang Wang, Victor Valls, Bong Jun Ko, Wei-Han Lee, Kin K Leung, and Leandros Tassiulas. Model pruning enables efficient federated learning on edge devices. *IEEE Transactions on Neural Networks and Learning Sys*tems, 2022. 1, 3, 6
- [21] Peter Kairouz, H Brendan McMahan, Brendan Avent, Aurélien Bellet, Mehdi Bennis, Arjun Nitin Bhagoji, Kallista Bonawitz, Zachary Charles, Graham Cormode, Rachel Cummings, et al. Advances and open problems in federated learning. Foundations and Trends® in Machine Learning, 14(1– 2):1–210, 2021. 1, 3
- [22] A Krizhevsky. Learning multiple layers of features from tiny images. *Master's thesis, University of Tront*, 2009. 2, 6
- [23] Ya Le and Xuan Yang. Tiny imagenet visual recognition challenge. CS 231N, 7(7):3, 2015. 2, 6
- [24] Yann LeCun, John Denker, and Sara Solla. Optimal brain damage. Advances in neural information processing systems, 2, 1989. 2
- [25] David Leroy, Alice Coucke, Thibaut Lavril, Thibault Gisselbrecht, and Joseph Dureau. Federated learning for keyword spotting. In *ICASSP 2019-2019 IEEE international conference on acoustics, speech and signal processing (ICASSP)*, pages 6341–6345. IEEE, 2019. 1
- [26] Ang Li, Jingwei Sun, Binghui Wang, Lin Duan, Sicheng Li, Yiran Chen, and Hai Li. Lotteryfl: Empower edge intelligence with personalized and communication-efficient federated learning. In 2021 IEEE/ACM Symposium on Edge Computing (SEC), pages 68–79. IEEE, 2021. 1, 3
- [27] Xiang Li, Kaixuan Huang, Wenhao Yang, Shusen Wang, and Zhihua Zhang. On the convergence of fedayg on non-iid data. arXiv preprint arXiv:1907.02189, 2019.
- [28] Xiaoxiao Li, Meirui Jiang, Xiaofei Zhang, Michael Kamp, and Qi Dou. Fedbn: Federated learning on non-iid features via local batch normalization. arXiv preprint arXiv:2102.07623, 2021. 3
- [29] Shengli Liu, Guanding Yu, Rui Yin, and Jiantao Yuan. Adaptive network pruning for wireless federated learning. *IEEE Wireless Communications Letters*, 10(7):1572–1576, 2021.
 1. 3
- [30] Xiaoxuan Liu, Lianmin Zheng, Dequan Wang, Yukuo Cen, Weize Chen, Xu Han, Jianfei Chen, Zhiyuan Liu, Jie Tang,

- Joey Gonzalez, et al. Gact: Activation compressed training for generic network architectures. In *International Conference on Machine Learning*, pages 14139–14152. PMLR, 2022. 3
- [31] Brendan McMahan, Eider Moore, Daniel Ramage, Seth Hampson, and Blaise Aguera y Arcas. Communicationefficient learning of deep networks from decentralized data. In *Artificial intelligence and statistics*, pages 1273–1282. PMLR, 2017. 1, 3
- [32] Decebal Constantin Mocanu, Elena Mocanu, Peter Stone, Phuong H Nguyen, Madeleine Gibescu, and Antonio Liotta. Scalable training of artificial neural networks with adaptive sparse connectivity inspired by network science. *Nature communications*, 9(1):1–12, 2018. 2, 3
- [33] Pavlo Molchanov, Arun Mallya, Stephen Tyree, Iuri Frosio, and Jan Kautz. Importance estimation for neural network pruning. In *Proceedings of the IEEE/CVF conference* on computer vision and pattern recognition, pages 11264– 11272, 2019. 1
- [34] P Molchanov, S Tyree, T Karras, T Aila, and J Kautz. Pruning convolutional neural networks for resource efficient inference. In 5th International Conference on Learning Representations, ICLR 2017-Conference Track Proceedings, 2019.
- [35] Michael C Mozer and Paul Smolensky. Skeletonization: A technique for trimming the fat from a network via relevance assessment. Advances in neural information processing systems, 1, 1988. 2
- [36] Muhammad Tahir Munir, Muhammad Mustansar Saeed, Mahad Ali, Zafar Ayyub Qazi, and Ihsan Ayyub Qazi. Fedprune: Towards inclusive federated learning. arXiv preprint arXiv:2110.14205, 2021. 1, 3
- [37] Matthias Paulik, Matt Seigel, Henry Mason, Dominic Telaar, Joris Kluivers, Rogier van Dalen, Chi Wai Lau, Luke Carlson, Filip Granqvist, Chris Vandevelde, et al. Federated evaluation and tuning for on-device personalization: System design & applications. arXiv preprint arXiv:2102.08503, 2021.
- [38] Xinchi Qiu, Javier Fernandez-Marques, Pedro PB Gusmao, Yan Gao, Titouan Parcollet, and Nicholas Donald Lane. Zerofl: Efficient on-device training for federated learning with local sparsity. arXiv preprint arXiv:2208.02507, 2022. 1, 3,
- [39] Mark Sandler, Andrew Howard, Menglong Zhu, Andrey Zhmoginov, and Liang-Chieh Chen. Mobilenetv2: Inverted residuals and linear bottlenecks. In *Proceedings of the IEEE conference on computer vision and pattern recognition*, pages 4510–4520, 2018. 1, 2, 6
- [40] Rulin Shao, Hui Liu, and Dianbo Liu. Privacy preserving stochastic channel-based federated learning with neural network pruning. arXiv preprint arXiv:1910.02115, 2019. 1,
- [41] Maying Shen, Pavlo Molchanov, Hongxu Yin, and Jose M Alvarez. When to prune? a policy towards early structural pruning. In *Proceedings of the IEEE/CVF Conference on Computer Vision and Pattern Recognition*, pages 12247–12256, 2022. 6

- [42] Sidak Pal Singh and Dan Alistarh. Woodfisher: Efficient second-order approximation for neural network compression. Advances in Neural Information Processing Systems, 33:18098–18109, 2020.
- [43] Guanchu Wang, Zirui Liu, Zhimeng Jiang, Ninghao Liu, Na Zou, and Xia Hu. Division: Memory efficient training via dual activation precision. arXiv preprint arXiv:2208.04187, 2023. 3
- [44] Wenyuan Xu, Weiwei Fang, Yi Ding, Meixia Zou, and Naixue Xiong. Accelerating federated learning for iot in big data analytics with pruning, quantization and selective updating. *IEEE Access*, 9:38457–38466, 2021. 6
- [45] Weiming Zhuang and Lingjuan Lyu. Is normalization indispensable for multi-domain federated learning? *arXiv* preprint arXiv:2306.05879, 2023. 2, 3, 5
- [46] Weiming Zhuang and Lingjuan Lyu. Fedwon: Triumphing multi-domain federated learning without normalization. In The Twelfth International Conference on Learning Representations, ICLR, 2024. 3
- [47] Weiming Zhuang, Yonggang Wen, Xuesen Zhang, Xin Gan, Daiying Yin, Dongzhan Zhou, Shuai Zhang, and Shuai Yi. Performance optimization of federated person reidentification via benchmark analysis. In *Proceedings of the* 28th ACM International Conference on Multimedia, pages 955–963, 2020. 3
- [48] Weiming Zhuang, Xin Gan, Yonggang Wen, Shuai Zhang, and Shuai Yi. Collaborative unsupervised visual representation learning from decentralized data. In *Proceedings of* the IEEE/CVF international conference on computer vision, pages 4912–4921, 2021.
- [49] Weiming Zhuang, Yonggang Wen, and Shuai Zhang. Divergence-aware federated self-supervised learning. In *The Tenth International Conference on Learning Representations, ICLR*. OpenReview.net, 2022. 3
- [50] Weiming Zhuang, Yonggang Wen, Lingjuan Lyu, and Shuai Zhang. Mas: Towards resource-efficient federated multipletask learning. In *Proceedings of the IEEE/CVF International* Conference on Computer Vision, pages 23414–23424, 2023.

10

FedMef: Towards Memory-efficient Federated Dynamic Pruning

Supplementary Material

6. Proof of Theorem 1

In this section, we first introduce the internal covariate shift in CNN without batch normalization layers and then provide the proof of Theorem 1.

6.1. Internal Covariate Shift

Given a CNN model with ReLU-Conv ordering, in the l-th convolution layer, the sparse filters are represented as $\theta^l \in \mathbb{R}^{ks \times ks \times c_{in} \times c_{out}}$, where ks denotes the kernel size; c_{in} and c_{out} denote the number of input and output channels, respectively. For an input value $a^{l-1} \in \mathbb{R}^{h_{in} \times w_{in} \times c_{in}}$, the convolution operation in the l-th layer that yields the output value $a^l \in \mathbb{R}^{h_{out} \times w_{out} \times c_{out}}$ is:

$$a^{l} = \operatorname{Conv}(\theta^{l}, f(a^{l-1})), \tag{9}$$

where $f(\cdot)$ is any activation function such as ReLU, leaky ReLU, etc. It should be noted that a^{l-1} is not just an input; it is also the output of the l-1-th layer.

As illustrated in Figure 7, tabove convolution operation can be converted into a linear multiplicity version as:

$$\psi^l = W^l x^l / c_{in},\tag{10}$$

where weight matrix $W^l \in \mathbb{R}^{c_{out} \times (ks \cdot ks \cdot c_{in})}$ is the flattening version of the convolution filters θ^l . The i-th row of the linear weight W^l is the flattening result of the i-th filter of the original filters, θ^l_i . The linear input $x^l \in \mathbb{R}^{(ks \cdot ks \cdot c_{in}) \times (h_{out} \cdot w_{out})}$ is the stacked convolution patch from activation $f(a^{l-1})$. The resultant multiplication, ψ^l , corresponds to a reshaped version of the original output a^l . The i-th row of the linear result ψ^l is the flattening result of the i-th channel of the original output, a^l_i .

Denote the mean and variance values of the i-th filter of the original filters as $\mathbb{E}(\theta_i^l)=\mu_\theta$ and $\mathrm{Var}(\theta_i^l)=\sigma_\theta^2$. Assuming the mean and variance values of the linear input x^l are $\mathbb{E}(x^l)=\mu_x$ and $\mathrm{Var}(x^l)=\sigma_x^2$, the mean and variance of the i-th channel of output a_i^l will be :

$$\mathbb{E}(a_i^l) = \mathbb{E}(\psi_i^l) = \mathbb{E}(W_i^l)\mathbb{E}(x^l)/c_{in} = \mu_i^{\theta} \mu_x/c_{in}, \quad (11)$$

$$\operatorname{Var}(a_i^l) = \operatorname{Var}(\psi_i^l) = \operatorname{Var}(W_i^l x^l) / c_{in}^2$$
$$= (\sigma_{\theta}^2 \sigma_x^2 + \sigma_{\theta}^2 \mu_x^2 + \mu_{\theta}^2 \sigma_x^2) / c_{in}^2, \tag{12}$$

Consider $f(\cdot)$ to be the activation function of ReLU, which implies that the input value μ_x has a positive mean. During training, the mean value of each filter θ_i^l is difficult

to keep at zero. Therefore, without a batch normalization layer, the mean output from the convolution layer will not reach around zero.

6.2. Proof

Theorem Given a CNN model structured in a ReLU-Conv sequence, and allowing the l-th convolution layer to perform operations as depicted by the forward pass in Equation 6 and NSConv in Equation 7. For the i-th channel of the activation value, $f(a_i^{l-1})$, with its mean and variance denoted as μ_f , σ_f^2 . The mean and variance for the i-th channel of the output value, a_i^l , will be:

$$\mathbb{E}[a_i^l] = 0, \quad \text{Var}[a_i^l] = \gamma^2 (\sigma_f^2 + \mu_f^2).$$
 (13)

Proof. As illustrated in Figure 7, convolution operation can be converted to a linear multiplicity version as:

$$\psi^l = \hat{W}^l x^l / c_{in},\tag{14}$$

where the weight matrix $\hat{W}^l \in \mathbb{R}^{c_{out} \times (ks \cdot ks \cdot c_{in})}$ is the flattening version of the sparse normalized convolution filters $\hat{\theta}^l$. The *i*-th row of the linear sparse weight \hat{W}^l_i is the flattening result of the *i*-th filter of normalized filters, $\hat{\theta}^l_i$.

Therefore, the mean and variance of the i-th row of normalized linear weight, \hat{W}_i^l are $\mathbb{E}(\hat{W}_i^l)=0$ and $\mathrm{Var}(\hat{W}_i^l)=\gamma^2c_{in}$. The mean and variance for the i-th of the output value will be:

$$\mathbb{E}(a_i^l) = \mathbb{E}(\psi_i^l) = \mathbb{E}(\hat{W}_i^l)\mathbb{E}(x^l)/c_{in} = 0, \quad (15)$$

$$\operatorname{Var}(a_i^l) = \operatorname{Var}(\psi_i^l) = \operatorname{Var}(\hat{W}_i^l x^l) / c_{in}^2$$
$$= \gamma^2 (\sigma_x^2 + \mu_x^2), \tag{16}$$

Because the linear input x^l is the sampled version of the input activation $f(a^{l-1})$, considering randomness, the mean and variance of the linear input x^l will be $\mu_x = \mu_f$, $\sigma_x^2 = \sigma_f^2$. Therefore, we can get:

$$\mathbb{E}(a_i^l) = 0, \quad \text{Var}(a_i^l) = \gamma^2(\sigma_f^2 + \mu_f^2).$$
 (17)

6.3. Experiment Result

To assess the effectiveness of our proposed Normalized Sparse Convolution (NSConv), we conducted experiments on the CIFAR-10 dataset with the ResNet18 model in our proposed FedMef framework, with the sparsity of target parameters set to 0.9. The results of the experiment, shown

Algorithm 1 FedMef

Input: dense initialized parameters θ , K devices with local dataset $\mathcal{D}_1, \dots \mathcal{D}_K$, iteration number t, learning rate schedule α_t , adjustment schedule ξ_t^l , denoting the number of adjustment parameters for each layer l, the number of local epochs per round E, the number of rounds between two adjustment ΔR , and the rounds at which to stop adjustment R_{stop} .

Output: a well-trained model with sparse θ_t and specified mask m_t

```
1: t \leftarrow 0
 2: \theta_0, m_0 \leftarrow random prune dense initialized parameters \theta
     while until converge do
 4:
          for each device k = 1 to K do
              Fetch sparse parameters \theta_t and mask m_t from the server
 5:
              for i = 0 to E - 1 do
 6:
                 \hat{\theta}_{t+i}^k \leftarrow Filter-wise Sparse Standardization as in Equation 7.
 7:
                 if t \mod \Delta RE = 0 and t \leq ER_{stop} then
 8:
                     Calculate budget-aware learning rate \beta_{t+i} as in Equation 4.
 9:
                     \mu_{t+i} \leftarrow \max(\eta_{t+i}, \beta_{t+i})
10:
                     \theta^k_{t+i+1} \leftarrow \theta^k_{t+i} - \mu_{t+i} \nabla L^s_k(\hat{\theta}^k_{t+i}, m_t, \mathcal{D}^k_{t+i}) \odot m_t, using scaled activation pruning
11:
12:
                     \theta_{t+i+1}^k \leftarrow \theta_{t+i}^k - \eta_{t+i} \nabla L_k(\hat{\theta}_{t+i}^k, m_t, \mathcal{D}_{t+i}^k) \odot m_t, using scaled activation pruning
13:
                 end if
14:
              end for
15:
              Upload \theta_{t+E}^k to the server
16:
              if t \mod \Delta RE = 0 and t \leq ER_{stop} then
17:
                 for each layer l in model do
18:
                     Compute top-\xi_t^l gradients \tilde{g}_t^{k,l} for pruned parameters with a memory space of O(\xi_t^l)
19:
                      Upload \tilde{\boldsymbol{a}}_{t}^{k,l} to the server
20:
                 end for
21:
              end if
22:
          end for
23:
24:
         The server does \begin{array}{l} \theta_{t+E} \leftarrow \sum_{k=1}^K \frac{|\mathcal{D}_k|}{\sum_{k=1}^K |\mathcal{D}_k|} \theta_{t+E}^k \\ \text{if } t \mod \Delta RE = 0 \text{ and } t \leq ER_{stop} \text{ then} \end{array}
25:
26:
27:
             for each layer l in model do \tilde{g}_t^l \leftarrow \sum_{k=1}^K \frac{|\mathcal{D}_k|}{\sum_{k=1}^K |\mathcal{D}_k|} \tilde{g}_t^{k,l}
28:
29:
                 m{I}_{grow}^l \leftarrow the ar{ar{\xi}_t^l} pruned indices with the largest absolute value in m{	ilde{g}}_t^l
30:
                 I_{drop}^l \leftarrow the \xi_t^l unpruned indices with smallest weight magnitude in \theta_{t+E}
31:
                 Compute the new mask m_{t+E}^l by adjusting m_t^l based on I_{arow}^l and I_{drop}^l
32:
33:
              \theta_{t+E} \leftarrow \theta_{t+E} \odot m_{t+E} // Prune the model using the updated mask
34:
35:
36:
              m_{t+E} \leftarrow m_t
37:
          end if
          t \leftarrow t + E
38:
39: end while
```

in Figure 8, demonstrate that NSConv can achieve an effect similar to that of a Batch Normalization layer. Furthermore, the activation values of ResNet18 without normalization decrease and the distribution becomes more centralized as the layer deepens, further supporting Equations 11

and 12, which indicate that the mean and variance values will be scaled with $1/c_{in}$ and $1/c_{in}^2$, respectively.

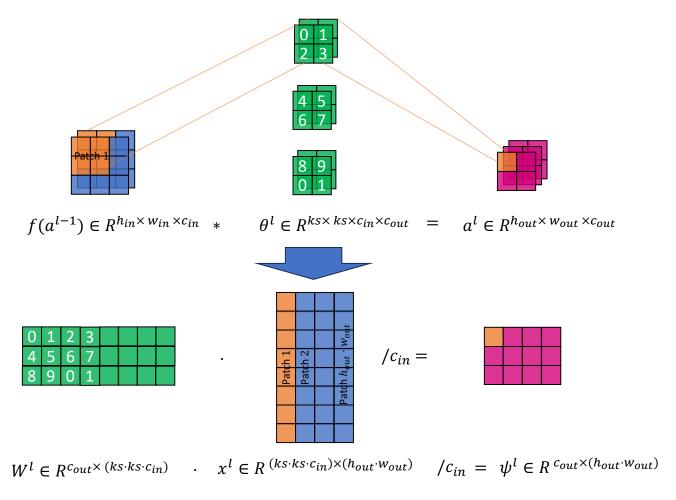


Figure 7. Illustration of transforming the convolution operation into linear multiplication: Start by flattening each filter from the convolutional filters, θ^l , and stacking them to produce the linear weight W^l . Next, stack each convolution patch from the input value $f(a^{l-1})$ to form the linear input x^l . The resultant multiplication, ψ^l , corresponds to a reshaped version of the original output a^l .

7. Memory, FLOPs and Communication Costs

In our experiments, we conducted a comparative analysis between the proposed FedMef and other baselines, focusing on training memory footprints, maximum training FLOPs per round, and communication costs per round. In this section, we first introduce the sparse compression strategies and then present the estimated calculations of the above metrics.

7.1. Compression Schemes

The storage for a matrix consists of two components, values and positions. Compression aims to reduce the storage of the positions of non-zero values in the matrix. Suppose we want to store the positions of m non-zeros value with b bitwidth in a sparse matrix M. The matrix M has n elements and a shape $n_r \times n_c$. Depending on the density d = m/n, we apply different schemes to represent the matrix M. We use o bits to represent the positions of m nonzero values and

denote the overall storage as s.

- For density $d \in [0.9, 1]$, **dense** scheme is applied, i.e. $s = n \cdot b$.
- For density $d \in [0.3, 0.9)$, **bitmap** (BM) is applied, which stores a map with n bits, i.e., o = n, s = o + mb.
- For density $d \in [0.1, 0.3)$, we apply **coordinate offset** (COO), which stores elements with its absolute offset and it requires $o = m \lceil \log_2 n \rceil$ extra bits to store position. Therefore, the overall storage is s = o + mb
- For density $d \in [0., 0.1)$, we apply **compressed sparse row** (CSR) and **compressed sparse column** (CSC) depending on size. It uses the column and row index to store the position of elements, and $o = m \lceil \log_2 n_c \rceil + n_r \lceil \log_2 m \rceil$ bits are needed for CSR. The overall storage is s = o + mb

For tenor, we carry out reshaping before compression. This approach allows us to determine the memory needed to train the network's parameters.

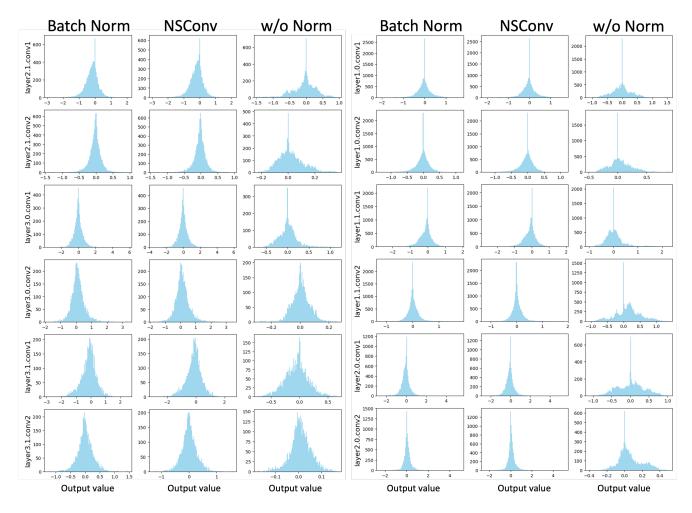


Figure 8. Distribution of output from all convolution layers in ResNet18 model using Batch Normalization layers (BatchNorm), without normalization layers (w/o Norm), and with Normalized Sparse Convolution (NSConv). The range of activation values exhibits a decrease, and the distribution becomes more centralized as the layer deepens. This observation aligns with Equations 11 and 12, which suggest that the mean and variance values will be scaled with $1/c_{in}$ and $1/c_{in}$, respectively.

7.2. The Memory Footprint of Training Models

We estimate the memory footprint for training to be a combination of parameters, activations, activation gradients, and parameter gradients. The memory for parameters is equal to the storage of parameters. We estimate the memory for activations by taking the maximum value of multiple measurements. For simplicity, we set the memory for gradients of activations to be equal to the memory for activations. We do not consider the memory for hyper-parameters and momentum. Assuming the memory for dense and sparse parameters are M_d^p and M_s^p respectively, and the memory for dense and sparse activations are M_d^a and M_s^p , the training memory for each algorithm would be:

• **FedAVG.** This technique requires the training of a dense model; thus, the memory for the gradients of parameters is close to M_d^p . The memory footprint for training is ap-

proximately $2M_d^p + 2M_d^a$.

- FL-PQSU. This technique trains a static sparse model, so the memory for parameter gradients is close to M_s^p . The memory needed for training is approximately $2M_s^p+2M_d^a$.
- FedTiny and FedDST. Since these methods only update the TopK gradients in memory to adjust the model structure, extra memory is used to store the top- ξ gradients and their indices. Therefore, the memory for the parameter gradients is approximate $M_s^p + M_\xi$, where M_ξ is the memory for the TopK gradients. Consequently, the total memory footprint is $2M_s^p + 2M_d^a + M_\xi$.
- **FedMef.** In comparison to FedTiny and FedDST, Fed-Mef applies scaled activation pruning to activation, resulting in a cache memory of activation of M_d^a . However, the activation gradients are not pruned, leading to a total

memory footprint of $2M_s^p + M_s^a + M_d^a + M_{\xi}$.

7.3. Training FLOPs

Compared to other baselines, FedMef incurs minimal computational overhead. Firstly, in budget-aware extrusion, the computational overhead is attributed to the calculation of the regularization term $||\theta_{low}||$, with a complexity of $O(|\theta_{low}|) = O(|\theta|)$. Second, in Scaled Activation Pruning, the computational overhead arises from the normalization in Normalized Sparse Convolution and activation pruning. The normalization operation applies only to unpruned parameters, resulting in a computational complexity of $O((1-s_m)|\theta|) = O(|\theta|)$. Additionally, the complexity associated with activation pruning is denoted as $O(|a|\log|a|)$, where |a| represents the number of activation elements. The cumulative computational overhead is thus defined as $O(|\theta| + |a| \log |a|)$. These computational overheads are considered negligible compared to the intricate computations during training.

Training FLOPs comprise both forward pass FLOPs and backward pass FLOPs, where the total operations are tallied layer by layer. In the forward pass, layer activations are computed sequentially using previous activations and layer parameters. During the backward pass, each layer computes the activation gradients and the parameter gradients, assuming **twice** as many FLOPs in the backward pass as in the forward pass. FLOPs in batch normalization and loss calculation are omitted.

In detail, assuming that the inference FLOPs for dense and static sparse models are F_d and F_s , and the local iteration number is E, the maximum training FLOPs for each framework are as follows:

- FedAVG. Necessitates training a dense model, resulting in training FLOPs per round equal to $3F_dE$.
- FedTiny and FedDST. Utilizes RigL-based methods to update model architectures, requiring clients to calculate dense gradients in the last iteration. The maximum training FLOPs are $3F_s(E-1) + F_s + 2F_d$.
- FedMef. Compared to FedTiny and FedDST, FedMef incurs a slight calculation overhead for BaE and SAP. Therefore, the maximum training FLOPs are $3(F_s + F_o)(E-1) + (F_s + F_o) + 2F_d$, where F_o is the computing overhead of BaE and SAP. We estimate F_o as $F_o = 4(1-s_m)n_\theta + n_a\log n_a$, where n_θ is the number of parameters θ and n_a is the number of activation elements. $4(1-s_m)n_\theta$ represents the FLOPs of regularization and WSConv, while $n_a\log n_a$ denotes the FLOPs for activation pruning.

7.4. The Communication Cost

Regarding the communication costs, FedMef aligns with the communication cost of FedTiny [17]. In contrast to other baselines such as FedDST, wherein, for every ΔR

rounds, clients are required to upload the TopK gradients to the server to support parameter growth, the number of TopK gradients ξ_t is aligned with the count of marked parameters θ_{low} , where $\xi_t = \zeta_t (1-s_m) n_\theta$ and $\zeta_t = 0.2 (1+cos\frac{t\pi}{R_{stop}E})$ is the adjustment rate for the t-th iteration. Consequently, the upload overhead is minimal. Furthermore, there is no communication overhead for the model mask m during download because sparse storage formats, such as bitmap and coordinate offset, contain identical element position information. We omit other auxiliary data, such as the learning rate schedule.

Therefore, assuming that the storage for dense and sparse parameters is O_d and O_s , respectively, the data exchange per round is:

- FedAVG. The data exchange is 2O_d, containing uploading and downloading dense parameters.
- FedDST. As mentioned above, the model mask does not require extra space to store, as the compressed sparse parameters already contain the mask information. Therefore, the data exchange per round is 2O_s, including uploading and downloading sparse parameters.
- FedTiny and FedMef. Compared to FL-PQSU and FedDST, FedTiny and FedMef require uploading TopK gradients every ΔR rounds. Therefore, the maximum data exchange per round is $2O_s + O_\xi$, where O_ξ denotes the storage of the TopK gradients.

8. More Experiments

To showcase the efficiency of the proposed FedMef, we conducted experiments in various federated learning scenarios. Moreover, we also analyze the sensitivity to key hyperparameters in the proposed FedMef. Additionally, to demonstrate the efficacy of FedMef in various model architectures, we selected ResNet34 and ResNet50 for experimentation.

8.1. Impact of Local Epochs Number

Due to resource constraints and limited device battery life, the number of local training epochs is necessarily restricted. However, this constraint may impact the training of federated pruning frameworks and potentially undermine their performance. To assess this, we evaluate FedMef and other baseline frameworks on the CIFAR-10 dataset under varying local epoch numbers, employing the ResNet34 model.

As depicted in Table 3, our findings reveal that a smaller number of local epochs can affect the performance of FedAVG, and this impact extends to the federated pruning framework as well. Nevertheless, FedMef consistently outperforms other baselines. Notably, the performance of FedDST experiences a significant decline when the local epoch number is very low, underscoring the necessity of sufficient local training for FedDST before adjusting model architecture.

# Epochs	10	5	2
FedAVG	82.32%	79.87%	70.15%
FedDST	80.30%	76.04%	64.70%
FedTiny	80.41%	77.35%	70.01%
FedMef	81.18%	78.46 %	70.06%

Table 3. Mean accuracy of FedMef and baseline frameworks on CIFAR-10 with various numbers of local epochs per round using ResNet34 model.

# Clients	10	5	3	1
FedAVG	78.25%	77.47%	74.94%	66.38%
FedDST	72.28%	73.21%	68.26%	56.05%
FedTiny	74.42%	74.52%	72.36%	61.45%
FedMef	76.24%	76.33%	72.41%	61.04%

Table 4. Mean accuracy of FedMef and baseline frameworks on CIFAR-10 with various numbers of selected clients per round using ResNet50 model.

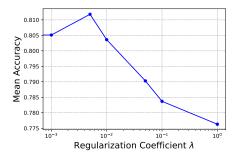


Figure 9. The mean accuracy of the proposed FedMef with various regularization coefficient λ

8.2. Impact of Selected Clients Number

Due to diverse network conditions on devices, the number of clients participating in each round is limited. However, this constraint, while improving the negative effect of data heterogeneity, can slow down the convergence speed and affect final performance. In our evaluation, we evaluate the proposed FedMef and other baseline frameworks with various numbers of selected clients per round, utilizing the ResNet50 model.

As presented in Table 4, FedMef consistently outperforms other baselines in most cases. Notably, the performance of FedDST decreases significantly compared to our FedMef and FedTiny, underscoring the necessity of sufficient local training for FedDST.

8.3. Impact of Regularization Coefficient λ

We assess the sensitivity of the regularization coefficient (λ) in the proposed budget-aware extrusion (BaE). Different coefficients of λ are set in FedMef and experiments are con-

Acc(Memory)	$FedMef(s_{tm} = 0.8)$	FedAVG + SAP	FedAVG
MobileNetV2	65.50%(84.94 MB)	64.04%(101.28 MB)	64.28%(148.63 MB)
ResNet18	81.73%(45.91 MB)	81.32%(111.51 MB)	81.15%(120.74MB)

Table 5. Accuracy and memory footprint on the CIFAR-10 dataset

ducted on the CIFAR-10 dataset using the ResNet34 model.

As illustrated in Figure 9, the accuracy of FedMef initially increases and then decreases sharply as the coefficient

tially increases and then decreases sharply as the coefficient λ increases. The initial increase demonstrates the effectiveness of budget-aware extrusion, while the subsequent decrease is attributed to large λ values that rapidly zero out the parameters, resulting in an excessively sparse model.

8.4. Empirical comparison with dense model

To further demonstrate the effectiveness of BaE and SAP, we conducted experiments on both dense and sparse models on the CIFAR-10 dataset. The results, as illustrated in Figure 5, indicate that SAP maintains the performance of dense models effectively, while reducing the memory footprint of activation. Furthermore, FedMef with BaE outperforms its counterpart without BaE (FedAVG+SAP), underscoring BaE's contribution to improving performance.

9. More Detail and Information

9.1. Hardware information

We follow most FL pruning work to simulate training on GPUs, while now deploying on a Raspberry Pi 4B with 1GB RAM

9.2. NSConv v.s. BN

NSConv is more suitable for CNNs, which are popular on edge devices. It excels with sparse weights, as it may introduce more computational overhead on dense weights. NSConv outperforms BN when the batch size is small, as shown in Figure 5 right(FedMef v.s. FedMef w/o SAP). This is important for low-memory devices that can only train with a small batch size. NSConv matches BN performance when batch size is large, as shown in Figure 8.

9.3. Structured pruning v.s. Unstructured pruning

We use unstructured pruning(pruning parameters) instead of structured pruning (pruning filters) as structured pruning often suffers form a serious performance drop when the sparsity is higher than 10% [41] and has a limited impact on memory reduction. In contrast, our proposed unstructure pruning method can achieve 80%+ sparsity while maintaining accuracy, as shown in Table 1.