DP-RDM: Adapting Diffusion Models to Private Domains Without Fine-Tuning

 $\mbox{Jonathan Lebensold}^{1,2,3}, \mbox{ Maziar Sanjabi}^1, \mbox{ Pietro Astolfi}^1, \mbox{ Adriana Romero-Soriano}^{1,2,3,4}, \mbox{ Kamalika Chaudhuri}^1, \mbox{ Mike Rabbat}^{1,2}, \mbox{ Chuan Guo}^1$

¹Meta AI, ²Mila - Québec AI Institute, Montreal, Quebec, Canada , ³Department of Computer Science, McGill University, Montreal, Quebec, Canada, ⁴Canada CIFAR AI Chair

Text-to-image diffusion models have been shown to suffer from sample-level memorization, possibly reproducing near-perfect replica of images that they are trained on, which may be undesirable. To remedy this issue, we develop the first differentially private (DP) retrieval-augmented generation algorithm that is capable of generating high-quality image samples while providing provable privacy guarantees. Specifically, we assume access to a text-to-image diffusion model trained on a small amount of public data, and design a DP retrieval mechanism to augment the text prompt with samples retrieved from a private retrieval dataset. Our differentially private retrieval-augmented diffusion model (DP-RDM) requires no fine-tuning on the retrieval dataset to adapt to another domain, and can use state-of-the-art generative models to generate high-quality image samples while satisfying rigorous DP guarantees. For instance, when evaluated on MS-COCO, our DP-RDM can generate samples with a privacy budget of $\epsilon = 10$, while providing a 3.5 point improvement in FID compared to public-only retrieval for up to 10,000 queries.

Date: April 17, 2024

Correspondence: Jonathan Lebensold at lebensold@meta.com, Chuan Guo at chuanguo@meta.com






Figure 1 Samples generated by our differentially private retrieval-augmented diffusion model (DP-RDM), which was trained on face-blurred ImageNet, using different private retrieval datasets at inference time: Shutterstock, MS-COCO with face-blurring (FB), ImageNet FB, and CIFAR-10. We calibrated the noise added in each row for a privacy budget of $\epsilon=10$ after answering 1,000 queries. Each query uses k=18 neighbors for retrieval augmentation and a 0.1%-0.3% random subset of the retrieval dataset. The differences between the generated images show how swapping the private retrieval dataset changes the distribution of the generated images to adapt to a given data domain, e.g., the differences in laptop and smart watch, or missing concepts such as goose, llama, smart watch and laptop in CIFAR-10.

1 Introduction

Text-to-image diffusion models (Ho et al., 2020; Song et al., 2020) enable highly customizable image generation, producing photo-realistic image samples that can be instructed through text prompting. However, recent studies also showed that it is possible to prompt text-to-image diffusion models to produce near-perfect replica of some of their training samples (Somepalli et al., 2023; Carlini et al., 2023).

One promising strategy for mitigating this risk is through differential privacy (DP; Dwork et al. (2006)). In essence, if a generative model satisfies DP, then its generated samples cannot critically depend on any individual training sample, therefore preventing the model from replicating any training image in a provable manner. Currently, the state-of-the-art in DP image generation focuses on adaptation through fine-tuning (Ghalebikesabi et al., 2023; Lyu et al., 2023), where a diffusion model is first trained on public data (e.g., a licensed dataset) and then fine-tuned on a private dataset using DP-SGD (Abadi et al., 2016). This approach, although effective at a small scale, suffers immensely when scaling up the model and the private dataset due to the computational cost of DP fine-tuning (Sander et al., 2023; Mehta et al., 2022). To date, most studies on DP image generation are limited to simple image datasets such as MNIST and CIFAR-10 (Dockhorn et al., 2022).

To address this limitation, we adopt a different approach for private image generation through differentially private retrieval augmentation. Retrieval-augmented generation (RAG; Lewis et al. (2020)) is an emerging paradigm in generative modeling that performs generation in a semi-parametric manner. To generate a sample, the model utilizes both its learned parameters as well as a retrieval dataset that consists of an arbitrary set of images. In effect, the model can adapt to different domains at generation time by changing the retrieval dataset without fine-tuning. The modularity of RAG makes it ideal for privacy-sensitive applications, where the sensitive data can be stored in the retrieval dataset for more fine-grained control of information leakage.

We utilize this desirable property of RAG and define a differentially private retrieval-augmented diffusion model (DP-RDM) that is capable of generating high-quality images based on text prompts while satisfying rigorous DP guarantees. To this end, we first demonstrate that without any privacy protection, retrieval-augmented diffusion models are prone to copying artifacts from samples in the retrieval dataset. Then, we propose a private retrieval mechanism that adds calibrated noise to the retrieved samples, along with modifications to an existing retrieval-augmented diffusion model architecture (Blattmann et al., 2022) to accommodate this mechanism. As a result, our DP-RDM is capable of generating high-quality samples from complex image distributions at a moderate privacy cost of $\epsilon=10$; see Figure 1 for example. Notably, DP-RDM can potentially work with any state-of-the-art retrieval-augmented image generation model, regardless of the number of parameters and output resolution. To the best of our knowledge, this is the first work to show privacy risks of using private data in the retrieval dataset for RAG and propose a DP solution for adapting text-to-image diffusion models to sensitive target domains. Our approach holds the potential of democratizing the adoption of such models in privacy-sensitive applications since it does not require any costly fine-tuning, nor does it require sharing sensitive data with a fine-tuning party.

Contributions. Our main contributions are the following.

- 1. We demonstrate how retrieval-augmented diffusion models without any privacy protection can leak sample-level information from their retrieval dataset in the worst case.
- 2. We propose a differentially private retrieval-augmented diffusion model (DP-RDM) that provably mitigates this information leakage. DP-RDM utilizes a DP retrieval mechanism based on private k-NN (Zhu et al., 2020) and adapts the existing retrieval-augmented diffusion model architecture (Blattmann et al., 2022) to this mechanism.
- 3. We evaluate our DP-RDM on three datasets—CIFAR-10, MS-COCO and Shutterstock, a privately licensed dataset of 239M image-captions pairs—and show that it can effectively adapt to these datasets privately with minor loss in generation quality. On MS-COCO, our model is able to generate up to 10,000 images at a privacy cost of $\epsilon = 10$ while achieving an FID of 10.9 (lower is better). In comparison, using only the public retrieval dataset yields an FID of 14.4 with the same model.

2 Background

We first present the necessary background on diffusion models, retrieval-augmented generation and differential privacy.

2.1 Diffusion Models and Retrieval Augmented Generation

Diffusion models (Ho et al., 2020; Song et al., 2020) represent a leap of research progress in generative modeling yielding photorealistic generated images. During training, an image is corrupted with noise (*i.e.*, forward process), and fed to a model (neural network), whose learning objective is to predict the noise in order to perform denoising (*i.e.*, reverse process). At generation time, the model produces an image sample from noise through iterative denoising. Although this denoising process can be carried out in the raw pixel space, a more effective approach is to perform it in the latent space of a pre-trained autoencoder, giving rise to the so-called latent diffusion models (LDMs; Rombach et al. (2022)). Another popular extension to diffusion models is text-to-image diffusion models (Rombach et al., 2022; Saharia et al., 2022), where the denoising process is conditioned on text captions from paired image-text datasets. In effect, the model learns to produce images that are relevant to a given text prompt.

Retrieval augmented generation (RAG). While text-to-image generative models have achieved remarkable results, one major drawback is their limited generation controllability. Retrieval augmentation (Sheynin et al., 2022; Chen et al., 2022; Blattmann et al., 2022; Yasunaga et al., 2022) is an emerging paradigm that provides more fine-grained control through the use of a retrieval dataset. In retrieval augmented generation (RAG), the model is trained to condition on both the text prompt and samples retrieved from the retrieval dataset, making it possible to steer generation by modifying the retrieved samples. Aside from controllable generation, RAG has additional benefits: 1. By scaling up the retrieval dataset, one can surpass the typical learning capacity limits of parametric models and obtain higher-quality samples without increase the model size (Blattmann et al., 2022). 2. By using retrieval datasets from different image domains, the model can adapt to a new target domain without fine-tuning (Sheynin et al., 2022; Casanova et al., 2021). 3. It is easy to satisfy security and privacy requirements such as information flow control (Tiwari et al., 2023; Wutschitz et al., 2023) and right-to-be-forgotten (Ginart et al., 2019; Guo et al., 2019; Bourtoule et al., 2021) for samples in the retrieval dataset.

2.2 Differential Privacy

Throughout we will consider randomized mechanisms operating on a dataset D in some data space \mathcal{X} . Two datasets D and D' are said to be *neighboring*, denoted $D \simeq D'$, if they differ in a single data point either in addition, removal or replacement of some $x \in D$.

Definition 2.1 (DP; Dwork et al. (2006)). Let $\epsilon \geq 0$ and $\delta \geq 0$. A randomized mechanism $M: \mathcal{X} \to \mathcal{O}$, is (ϵ, δ) -DP if for every pair of neighboring datasets $D \simeq D'$ and every subset $S \subseteq \mathcal{O}$, we have:

$$\Pr[M(D) \in S] \le e^{\epsilon} \Pr[M(D') \in S] + \delta$$
.

The privacy guarantee we offer relies on Rényi DP, a generalization of DP measured in terms of the Rényi divergence.

Definition 2.2 (Rényi divergence; Rényi (1961)). Let $\alpha > 1$. The Rényi divergence of order α between two probability distributions P and Q on \mathcal{X} is defined by:

$$\mathbb{D}_{\alpha}(P||Q) \triangleq \frac{1}{\alpha - 1} \log \mathbb{E}_{o \sim Q} \left[\frac{P(o)}{Q(o)} \right]^{\alpha}.$$

Definition 2.3 (Rényi DP; Mironov (2017)). Let $\alpha > 1$ and $\epsilon \ge 0$. A randomized mechanism M is (α, ϵ) -RDP if for all $D \simeq D'$, we have $\mathbb{D}_{\alpha}(M(D)||M(D')) \le \epsilon$.

A Rényi DP guarantee can be translated to an (ϵ, δ) -DP guarantee through conversion (Balle et al., 2020). Rényi DP also benefits from simplified privacy composition, whereby the privacy budget for multiple invocations

can be added together. Finally, Rényi DP inherits the post-processing property of DP, meaning that future computation over a private result cannot be made less private (Mironov, 2017).

DP mechanisms. In this work, we mainly consider the Sampled Gaussian Mechanism (SGM) which is an extension of the Gaussian Mechanism.

Definition 2.4 (Gaussian Mechanism). Let $f: \mathcal{X} \to \mathbb{R}^d$ be a query with global sensitivity $\Delta = \sup_{D \simeq D'} \|f(D) - f(D')\|_2$ and $Z \sim \mathcal{N}(0, \sigma^2 I)$. The Gaussian Mechanism, defined as M(D) = f(D) + Z, satisfies (α, ϵ) -RDP with $\epsilon = \frac{\alpha \Delta^2}{2\sigma^2}$ for every $\alpha > 1$ (Mironov, 2017).

Given a large dataset, it is also possible to amplify the privacy guarantee by outputting a noisy answer on a subset of the dataset using SGM.

Definition 2.5 (SGM; Mironov et al. (2019)). Let $f: \mathcal{X} \to \mathbb{R}^d$ be a function operating on subsets of D. The Sampled Gaussian Mechanism (SGM), with sampling rate $q \in (0,1]$ and noise $\sigma > 0$ is defined by:

$$SG_{q,\sigma}(D) \triangleq f(\{\mathbf{x} : \mathbf{x} \in D, \text{ sampled w.p. } q\}) + Z$$
,

where each **x** is sampled independently with probability q without replacement and $Z \sim \mathcal{N}(0, \sigma^2 I)$.

Theorem 2.6 (SGM satisfies RDP; Mironov et al. (2019)). Let $SG_{q,\sigma}(D)$ be defined as Theorem 2.5 for function f. Then $SG_{q,\sigma}(D)$ satisfies (α, ϵ) -RDP with

$$\epsilon \leq \mathbb{D}_{\alpha}((1-q)\mathcal{N}(0,\sigma^2) + q\mathcal{N}(1,\sigma^2)||\mathcal{N}(0,\sigma^2)),$$

if $||f(D) - f(D')||_2 \le 1$ for adjacent $D, D' \in \mathcal{S}$.

DP training/fine-tuning. To apply differential privacy to machine learning, the quintessential algorithm is DP-SGD (Abadi et al., 2016)—a differentially private version of the SGD algorithm. At each iteration, instead of computing the average gradient on a batch of training samples, DP-SGD applies SGM to the sum of norm-clipped per-sample gradients. The resulting noisy gradient can be used directly in optimization, and the total privacy cost can be derived through composition and post-processing. Although DP-SGD appears straightforward at first, successful application of DP-SGD usually requires excessively large batch sizes to reduce the effect of noisy gradients (Li et al., 2021; De et al., 2022; Sander et al., 2023; Yu et al., 2023). This requirement drastically increases the computational cost of training, limiting the application of DP-SGD mostly to simple datasets and small models, or for fine-tuning a model pre-trained on public data (Cattan et al., 2022; Yu et al., 2021). In the context of DP generative modeling, DP-SGD has only been successfully applied to DP fine-tuning on simple datasets such as MNIST, CIFAR-10 and CelebA (Ghalebikesabi et al., 2023; Lyu et al., 2023). By contrast, our method achieves differential privacy on retrieval-augmented diffusion without DP fine-tuning.

3 Differentially Private RDM

This section exemplifies the privacy risks in RDM, presents our differentially private retrieval-augmented diffusion model (DP-RDM) framework, details its technical implementation and introduces privacy guarantees.

3.1 Motivation: Privacy Risks in Retrieval Augmented Generation

To motivate our DP-RDM framework, we first show that RDM (Blattmann et al., 2022), like standard text-to-image diffusion models, are also vulnerable to sample memorization. The RDM architecture is illustrated in Figure 2a. To generate an image sample, RDM encodes a text prompt using the CLIP text encoder (Radford et al., 2021) and retrieves k nearest neighbors from the retrieval dataset, which contains CLIP-embedded images. The retrieved neighbors are then used as conditioning vectors in lieu of the text prompt for the diffusion model.

We consider information stored in the retrieval dataset to be private. To illustrate the memorization risk in RDMs, we craft an adversarial retrieval dataset that consists of an image of the Eiffel Tower with a Shutterstock watermark (see Figure 2b) and a number of blank images. We vary the number of retrieved neighbors k and show image samples generated by the RDM in Figure 2b. Note that the watermark is visible




Figure 2 (a) RDM architecture from Blattmann et al. (2022). (b) Samples generated with a non-private RDM. The retrieval dataset consists of blank images and one illustration of the Eiffel Tower with a Shutterstock watermark. Each row shows samples for a different number of retrieved neighbors k. The watermark is clearly visible even though it came only from conditioning on the retrieval dataset.

in the generated images even when k = 6, which is a clear indication of sample-level information leakage. While this experiment was constructed with worst-case assumptions, we argue that such assumptions are reasonable when the data coverage of the retrieval dataset is sparse, and the queries can be chosen adversarially.

3.2 DP-RDM Architecture

Although RDM fails to provide privacy protection in the worst case, its architecture is already amenable to fine-grained control of information leakage. Samples in the retrieval dataset leak information only through the retrieval mechanism, and influence on the generated sample can be attributed precisely to the retrieved conditioning vectors. Thus by building a "privacy boundary" around the retrieval mechanism and bounding the influence of each sample on the conditioning vector, we can ensure rigorous and quantifiable privacy protection through DP (see Section 3.4).

Figure 3 depicts the DP-RDM workflow, whose steps are summarized in Algorithm 1. The framework is based on RDM, which retrieves image embeddings from a database given an input text-query, and uses the retrieved embeddings to condition the image generation process. We endow the retrieval augmentation system with a private k-NN retrieval module, which produces a privatized image embedding. This privatized image embedding may be interpolated with embeddings of public images retrieved using the text-query. The resulting interpolated embedding is used to condition the reverse diffusion process. We detail the components of the private k-NN retrieval module in the following.

Retrieval dataset construction. Let D be a retrieval dataset constructed by encoding a private image dataset using a pre-trained CLIP image encoder (Radford et al., 2021) trained on a public dataset U. Each encoded image is a unit d-dimensional vector. Since the CLIP encoder was trained on a public retrieval dataset, we assume that it is available both at training and sampling time.

k-NN retrieval with random subset selection. Given a text prompt, we first encode it into a unit d-dimensional vector \mathbf{y} using the CLIP text encoder. Instead of querying D directly, we obtain a subset D' by subsampling each encoded image in D independently with probability $q \in [0,1]$. This is done to utilize privacy amplification via subsampling (Mironov et al., 2019). We then query D' using \mathbf{y} via max inner product search to obtain its k nearest neighbor set $N_k \subseteq D'$.

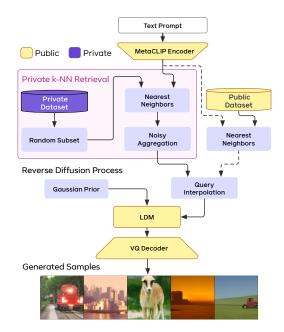


Figure 3 Text-to-image generation with DP-RDM using a private retrieval dataset. Yellow blocks refer to models trained on public datasets. The private k-NN block, denoted in pink, illustrates the privacy boundary between public and private data.

Algorithm 1 Generating Samples with DP-RDM.

input: LDM ϕ , public retrieval dataset U; private retrieval dataset D; text prompt $\mathbf{y} \in \mathbb{R}^d$; prior

input: Noise parameter $\sigma > 0$, num. of neighbors $k \in \mathbb{N}$, query interpolation $\lambda \in [0,1]$, subsample rate

k-NN retrieval:

 $D' = \mathsf{RandomSubset}(D, q)$

 $N_k = \mathsf{NearestNeighbors}(D', \mathbf{y}, k)$

 $O_k = \text{NearestNeighbors}(U, \mathbf{y}, k)$

Noisy aggregation:

$$\mathbf{z} = rac{1}{k} \left(\sum_{j=1}^k N_k^{(j)}
ight) + \mathcal{N}(0, \sigma^2 I)$$
 Query interpolation:

$$\mathbf{e} = (1 - \lambda) \cdot O_k + \lambda \cdot [\mathbf{z}] \cdots |\mathbf{z}]$$

return $\phi(\mathbf{e}, \xi)$

Figure 4 Pseudo-code description of the private image generation procedure.

Noisy aggregation. The retrieved set N_k must be privatized before use. Rather than conditioning on these retrieved vectors individually, we aggregate them by computing the mean as $\frac{1}{k} \sum_{j} N_k^{(j)}$. We then apply calibrated Gaussian noise with standard deviation $\sigma > 0$ to obtain the privatized embedding vector **z**.

Query interpolation. Since the training dataset U for the RDM is public, we can use it in conjunction with the privatized embedding vector \mathbf{z} for retrieval augmentation. That is, we retrieve the k nearest neighbors O_k from U and combine them with z by repeating the vector z k times, resulting in $\mathbf{e} = (1 - \lambda) \cdot O_k + \lambda \cdot [\mathbf{z}] \cdot \cdots |\mathbf{z}|$.

Note that the contribution from D through z decreases as λ decreases, which can help improve image quality when σ , from the noisy aggregation step, is large. In the extreme cases when $\lambda = 0$ or $\sigma = \infty$, no private information is leaked from D and we rely entirely on U.

3.3 **Model Training**

Although the RDM in Blattmann et al. (2022) can be readily used with the DP-RDM generation algorithm, we can drastically improve generation quality by making a minor change in the training algorithm of the RDM. Rather than conditioning on a set of retrieved embeddings from the public dataset, we can utilize the noisy aggregation module presented in Section 3.2 during training. Hence for each training step t, isotropic Gaussian noise is scaled uniform random $(\sigma_t \sim \mathcal{U}(0,\sigma))$ and added to the aggregate embedding. This change helps the model to learn to extract weak signal from the noisy conditioning vector e at sample generation time, thereby improving the sample quality substantially. We also substitute the CLIP encoder with the open-source MetaCLIP encoder (Xu et al., 2023). See Appendix A for further details.

Privacy Guarantee 3.4

In the theorem below, we show that running Algorithm 1 on a single query satisfies Rényi DP. As a result, one can leverage the composition theorem of Rényi DP (Mironov, 2017) and conversion theorem (Balle et al., 2020) to prove that handling T queries using Algorithm 1 satisfies (ϵ, δ) -DP.

Theorem 3.1. Alg. 1 satisfies (α, ϵ) -RDP with

$$\epsilon = \mathbb{D}_{\alpha}(q\mathcal{N}(2/k, \sigma^2) + (1 - q)\mathcal{N}(0, \sigma^2) \mid\mid \mathcal{N}(0, \sigma^2)). \tag{1}$$

Proof. We first prove the DP guarantee for replacement adjacency; the proof for leave-one-out adjacency is almost identical. Let D_1 and D_2 be neighboring datasets with $D_1 \setminus D_2 = \mathbf{x}_1, D_2 \setminus D_1 = \mathbf{x}_2$ for some $\mathbf{x}_1, \mathbf{x}_2$. For any query \mathbf{y} , let D'_1 (resp. D'_2) be the Poisson subsampled subset of D and $N_{1,k}$ (resp. $N_{2,k}$) be the k-NN set from Algorithm 1.

Assume that the sampling of D_1' and D_2' share the same randomness. Then, with probability 1-q we have that $\mathbf{x}_1 \notin D_1'$ and $\mathbf{x}_2 \notin D_2'$, hence $N_{1,k} = N_{2,k}$ and the distribution of \mathbf{z} is identical under both D_1 and D_2 . With probability q we have $\mathbf{x}_1 \in D_1'$ and $\mathbf{x}_2 \in D_2'$. In this case, if $\mathbf{x}_1 \notin N_{1,k}$ and $\mathbf{x}_2 \notin N_{2,k}$ then $N_{1,k} = N_{2,k}$ and again the distribution of \mathbf{z} is identical under both D_1 and D_2 . Otherwise, without loss of generality assume that $\mathbf{x}_1 \in D_1'$. Since $\|\mathbf{x}\|_2 = 1$ for all $\mathbf{x} \in D_1, D_2$, we have that:

$$\left\| \frac{1}{k} \left(\sum_{j=1}^{k} N_{1,k}^{(j)} \right) - \frac{1}{k} \left(\sum_{j=1}^{k} N_{2,k}^{(j)} \right) \right\|_{2} = \frac{1}{k} \|\mathbf{x}_{1} - \mathbf{x}\|_{2} \le \frac{2}{k} ,$$

for some $\mathbf{x} \in D_2$. Thus Alg. 1 is a subsampled Gaussian mechanism with L_2 sensitivity of 2/k. Eq. 1 holds by Theorems 4 and 5 of Mironov et al. (2019).

The statement of Theorem 3.1 gives the RDP parameter ϵ in terms of the Rényi divergence between a Gaussian and a mixture of Gaussians. In practice, this divergence can be computed numerically using popular packages such as Opacus Yousefpour et al. (2021) and TensorFlow Privacy.

Privacy-utility analysis. The privacy-utility trade-off of Alg. 1 depends on three factors: **1.** the number of neighbors k, **2.** the Gaussian noise magnitude σ , **3.** and the quality of retrieved embeddings N_k . Ideally, k is large and all k retrieved embeddings are relevant to the text query **y**. This ensures that the privacy loss is low according to Theorem 3.1 and the generated image is faithful to the text query.

To analyze this trade-off more concretely, for a given text query y, we introduce the quantity $r \in [0,1]$ that represents the density of the concept encoded by \mathbf{y} in the private retrieval dataset D. For example, the query "an image of the Eiffel Tower" likely has higher density than the query "an image of the Eiffel Tower from 1929". Suppose $n \triangleq |D|$ and there are at least rn samples in D that are relevant to the query. Under a subsampling rate of q, for all k neighbors to be relevant, we must have $k \leq rqn$. For a fixed σ and number of queries T, we can then minimize Eq. 1 over k, q subject to this constraint to determine the minimum ϵ for answering T queries faithfully. Intuitively, when n increases, the space of k, q becomes larger and it becomes possible to attain a lower ϵ .

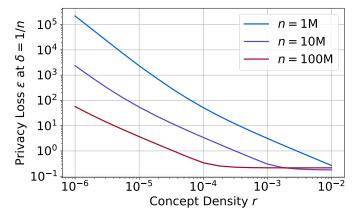


Figure 5 Privacy loss ϵ for generating 1,000 images of certain concepts with concept density r in log-log scale. For concepts with high concept density, it is possible to generate a large number of high-quality images under low privacy cost.

We simulate this trade-off curve for a retrieval dataset of size $n=1\mathrm{M}$, 10M, 100M under a fixed $\sigma=0.1$. Figure 5 shows the privacy loss ϵ for generating 1,000 images of a certain concept with density r. As density increases, ϵ drastically decreases as expected. At the same time, increasing the retrieval dataset size from 1M to 100M can reduce the privacy loss by as much as three orders of magnitude for rare concepts. Notably, for a common concept with density $r=10^{-3}$, ϵ can be as low as 0.21 when $n=100\mathrm{M}$. This analysis shows that the privacy-utility trade-off when generating images of common concepts using DP-RDM can be desirable, especially when scaling up the retrieval dataset.

4 Results

To demonstrate the efficacy of our DP-RDM algorithm, we evaluate its text-to-image generation performance on several large-scale image datasets.

4.1 Experiment Design

4.1.1 Datasets

Evaluation datasets. We evaluate on three image datasets: CIFAR-10 (Krizhevsky and Hinton, 2009), MS-COCO 2014 (Lin et al., 2014) with face-blurring (Yang et al., 2022), and Shutterstock, a privately licensed dataset of 239M image-caption pairs. Both MS-COCO and Shutterstock contain pairs of images and corresponding text descriptions, and we evaluate by sampling validation image-text pairs and using the text description to perform text-to-image generation. For CIFAR-10, we perform class-conditional image generation using the text prompt [label], high quality photograph where [label] is replaced by one of the CIFAR-10 classes.

Retrieval dataset. We consider ImageNet (with face-blurring), MS-COCO (with face-blurring), and Shutter-stock as retrieval datasets. We treat ImageNet as a public dataset both for training the RDM as well as for retrieval at generation time, while MS-COCO and Shutterstock serve as private retrieval datasets. Going forward, all references to MS-COCO refer to the 2014 version with face blurring. Consequently, when the query interpolation parameter $\lambda=0$, we leverage only public retrieval from ImageNet.

4.1.2 Models and Baselines

We follow the training algorithm detailed in Blattmann et al. (2022) (with minor changes) to obtain two 400M parameter RDMs: RDM-fb and RDM-adapt. For RDM-fb, we use the face-blurred ImageNet dataset and MetaCLIP instead of CLIP. Note that MetaCLIP is also trained with face-blurring (Xu et al., 2023). For RDM-adapt, we further introduce noise in the retrieval mechanism during training as described in Section 3.3, which improves the retrieval mechanism's robustness to added DP noise at generation time.

The model checkpoints above can be used in two different manners: with public retrieval (PR; c.f. Figure 2a) or DP retrieval with private k-NN (DPR; c.f. Figure 3). Applying the two retrieval methods to different retrieval datasets yields several methods/baselines:

- 1. **Public-only** = $(RDM\text{-}fb\ PR\ \text{or}\ RDM\text{-}adapt\ PR)$ + public retrieval dataset. This is a baseline that only utilizes the public retrieval dataset (i.e. ImageNet), which our DP-RDM method should consistently outperform.
- 2. **Non-private** = $(RDM\text{-}fb\ PR\ or\ RDM\text{-}adapt\ PR)$ + private retrieval dataset. This baseline uses public retrieval on a private dataset and is thus non-private. The performance of this baseline serves as a reference point that upper bounds the performance of DP retrieval methods.
- 3. $\mathsf{DP\text{-}RDM} = (RDM\text{-}fb\ DPR\ \text{or}\ RDM\text{-}adapt\ DPR) + \text{private retrieval dataset}$. This is our method applied to the two RDM models.

When using a private retrieval dataset at sample generation time, the models are evaluated using the method described in Algorithm 1. For our experiments, we fix ϵ , the query budget, T, and evaluate a range of neighbors k, subsample rate q and private noise σ . For experiments with RDM-adapt DPR, we fix σ and do binary search to find k (for fixed q) or q (for fixed k). For each method, we generate 15k samples, one for each prompt from a hold-out set.

4.1.3 Evaluation Metrics

We measure quality, diversity and prompt-generation consistency for generated images using the Fréchet inception distance (FID) score (Heusel et al., 2017), CLIPScore (Hessel et al., 2021), density and coverage (Naeem et al., 2020). The FID score measures the Fréchet distance between two image distributions by passing each image through an Inception V3 network (Szegedy et al., 2015). A lower FID score is better. The *CLIPScore* quantifies how close the generated samples are to the query prompt where higher is better. *Density* and

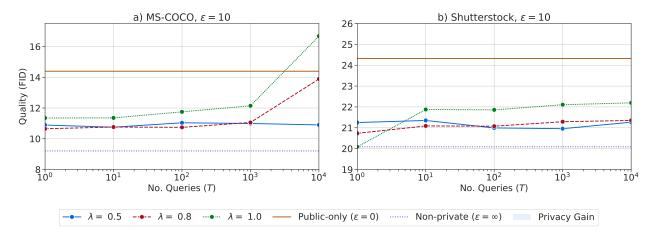


Figure 6 FID score for images generated by DP-RDM under a privacy budget of $\epsilon = 10$. With both MS-COCO and Shutterstock retrieval datasets we observe a privacy gain for a wide range of number of private queries.

coverage are proxies for image quality and diversity (Naeem et al., 2020). Both of these metrics require fixing a neighborhood of K samples and measuring the nearest-neighbor distance between samples, where NND_K computes the distance between sample R_i and the K^{th} nearest neighbor. Let B(w, u) be the ball in \mathbb{R}^d around point w with radius u. Given real samples R and fake samples F, then density for fixed K, is defined as,

density
$$\triangleq \frac{1}{KF} \sum_{j=1}^{F} \sum_{i=1}^{R} \mathbf{1}_{F_j \in B(R_i, \text{NND}_K(R_i))}$$
.

Note that it is possible for density > 1. Coverage measures the existence of a generated sample near a real sample and is bounded between 0 and 1. Coverage is defined as,

coverage
$$\triangleq \frac{1}{R} \sum_{i=1}^{R} \mathbf{1}_{\exists j \text{ s.t. } F_j \in B(R_i, \text{NND}_K(R_i))}$$
.

We fix K = 5 when computing coverage and density in our experiments.

4.2 Quantitative Results

 $FID\ score.$ We first demonstrate the performance of DP-RDM quantitatively in terms of the Fréchet inception distance (FID) score. Figure 6 shows the FID score for DP-RDM on MS-COCO and Shutterstock when answering T queries privately for T ranging from 1 to 10k. The evaluation dataset and the private retrieval dataset are the same, i.e. for Figure 6(a) we treat the MS-COCO validation set as the evaluation dataset and MS-COCO training set as the private retrieval dataset. We make the following observations.

- DP-RDM achieves a desirable trade-off between model utility and privacy. The public-only (red line) and non-private (dotted blue line) baselines define the region of interest for the FID score of DP-RDM. Any region below the non-private line is unattainable, and any region above the public-only line provides no privacy-utility benefit compared to using only the public data. For most settings of the interpolation parameter λ and number of queries T, the FID score of DP-RDM sits comfortably within this region and is closer to the non-private baseline. At a high level, Figure 6 suggests that at $\epsilon = 10$, DP-RDM can obtain a desirable privacy-utility trade-off even for as many as 10k queries.
- Query interpolation helps improve model utility when answering a large number of queries. Query interpolation with $\lambda=1$ uses only the retrieved aggregated embedding from the private retrieval dataset, which is injected with Gaussian noise to ensure differential privacy. As a result, FID suffers when answering a large number of queries. In comparison, by interpolating with the public retrieval dataset (i.e., $\lambda=0.5,0.8$), we see that DP-RDM retains a low FID even when answering as many as 10k queries.
- Increasing the size of the retrieval dataset greatly improves model utility. The analysis in Figure 5 suggests that scaling up the retrieval dataset is crucial for maintaining a good privacy-utility trade-off. Our result

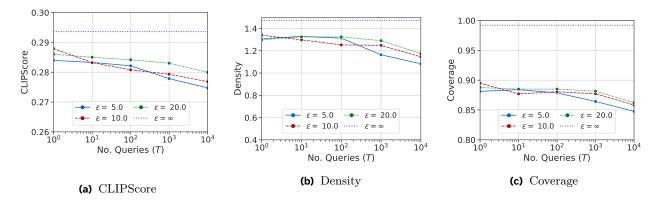


Figure 7 Quantitative evaluation of DP-RDM on MS-COCO using other metrics. CLIPScore measures the degree of semantic alignment between the text prompt and the generated images, whereas density and coverage reflect the distribution-level similarity between images generated from validation prompts and ground-truth validation images. $\epsilon = \infty$ denotes the non-private baseline.

validates this hypothesis concretely: FID score for Shutterstock stays flat when ranging T from 1 to 10k, whereas FID score for MS-COCO increases sharply when T=10k for $\lambda=0.8,1$. Our DP-RDM architecture is amenable to the use of a large private retrieval dataset such as Shutterstock, whereas using such internet-scale high-fidelity datasets for DP training/finetuning of state-of-the-art generative models is out of reach at the moment.

See Appendix B.2 for similar results with CIFAR-10, and Appendix E for detailed results with $\epsilon = \{5, 10, 20\}$.

Other metrics. In Figure 7 we plot the other quantitative metrics, namely CLIPScore, density and coverage, as a function of the number of queries for different values of ϵ on MS-COCO. See Figure 14 in Appendix B.1 for corresponding plots for Shutterstock. CLIPScore reflects the degree of semantic alignment between the text prompt and the generated image, whereas density and coverage reflect the distribution-level similarity between images generated from validation prompts and ground-truth validation images. As expected, all three metrics decrease as the number of queries increases. For the coverage metric, the gap between DP-RDM and the non-private baseline is particularly large, which suggests that DP-RDM may be suffering from mode-dropping.

4.3 Qualitative Results

In this section, we showcase prompts and privately generated image samples using RDM-adapt with DP retrieval. We sample 15k validation prompts from Shutterstock and MS-COCO and use RDM-adapt DPR with $\epsilon=10, T=100$ to generate corresponding images, and then select the top 12 for each dataset according to CLIPScore. Figure 8 shows the selected prompts and Figure 9 shows the generated images. Intriguing, DP-RDM is able to generate images of concepts that are unknown to RDM-adapt at training time by utilizing the private retrieval dataset. For example, the prompt "abstract light background" (prompt 9 for Shutterstock) generates a surprisingly coherent image that is unlikely to appear in the ImageNet dataset. These results suggest that DP-RDM can successfully adapt to a new private image dataset under a strong DP guarantee. In Appendix C.2 we also show prompts and generated images that scored the lowest in CLIPScore as failure cases.


Ref	Validation Prompt	Ref	Validation P
1	image of blue sky with white cloud for back-	1	A dog watch
	ground usage.		ing a picture
2	wood texture paint yellow	2	The Asian g
3	School of Jackfish in Sipadan Malaysia		under a para
4	A bunch of garlic isolated on white back-	3	An aerial vie
	ground		narrow road.
5	Halloween pumpkins on wooden table on	4	a short pass
	dark color background		grassy hill
6	cauliflower	5	A kitchen s
7	Closeup of golden art sculpture pagoda and		crowave and
	golden tiered umbrella in temple against	6	An empty wo
	with blue sky in north of Thailand. Faith		of water.
	and religion concept.	7	A brown bear
8	White stork hunting in a meadow	8	An adult an
9	abstract light background		road.
10	White grunge wood close-up background.	9	A man rides
	Painted old wooden wall.	10	A bear that
11	Multicolored abstract background holidays	11	A black-and-
	lights in motion blur image. illustration		on the sidew
	digital.	12	A view of a s
12	Torn blue jean fabric texture.		in the dark.

Ref	Validation Prompt
1	A dog watching a television that is display-
	ing a picture of a dog.
2	The Asian girls are sharing conversation
	under a parasol.
3	An aerial view of several jumbled cars on a
	narrow road.
4	a short passenger train on a track by a
	grassy hill
5	A kitchen scene with focus on the mi-
	crowave and oven.
6	An empty wooden bench near a large body
	of water.
7	A brown bear on two legs is near the water.
8	An adult and a baby elephant crossing a
	road.
9	A man rides a motorcycle on a track.
10	A bear that is in the grass in the wild.
11	A black-and-white photo of a large bench
	on the sidewalk.
12	A view of a sink and toilet in a bathroom

(b) MS-COCO.

(a) Shutterstock.

Figure 8 Text prompts for generated samples with high CLIPScore for RDM-adapt DPR.



(a) Shutterstock, $(k = 17, \lambda = 0.8, q = 0.001)$.



(b) MS-COCO, $(k = 19, \lambda = 0.8, q = 0.01)$.

Figure 9 Images generated using RDM-adapt DPR with privacy budget $\epsilon=10$ under 100 queries.

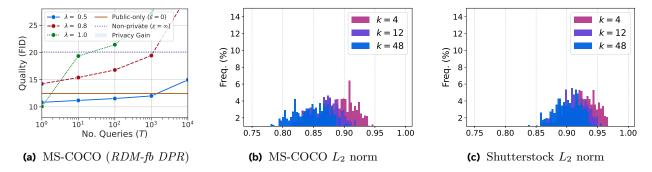


Figure 10 Ablation studies. (a) FID score vs. number of queries when using DP-RDM with the RDM-fb model. Without adapting the RDM to noise in the retrieved embeddings at training time, the model is uncompetitive compared to the public-only baseline. (b,c) Histogram of the L_2 norm of aggregated embeddings across different validation prompts. As k increases, more irrelevant neighbors are included in the aggregated embedding, which reduces the retrieved embedding's L_2 norm.

4.4 Ablations

Effect of adapted RDM training. In Section 3.3 we detailed changes we made to the RDM training pipeline to better adapt it to our DP-RDM algorithm. The most critical change is the addition of Gaussian noise in the aggregated embeddings during training, which helps the RDM to learn to extract weak signals from noisy embeddings. Figure 10a shows the FID score on MS-COCO when using the non-adapted RDM-fb model in DP-RDM. It is evident that without adaptation, the model is unable to generate coherent images when the number of queries T increases.

Effect of the parameter k. The number of retrieved neighbors k plays a critical role in controlling the privacy-utility trade-off for DP-RDM. When k is large, the privacy cost ϵ decreases at the expense of aggregating embeddings retrieved from irrelevant neighbors. In Figure 10b and Figure 10c, we plot the histogram of computed L_2 norms on a fixed sample of MS-COCO validation prompts. Intuitively, a high L_2 norm indicates strong semantic coherence between the retrieved neighbors, hence the generated image is more likely to be faithful to the text prompt. Compared to MS-COCO retrieval in Figure 10b, Shutterstock is less susceptible to the negative effect of aggregating across a large number of neighbors, despite the validation prompts coming from MS-COCO validation. We suspect that this is primarily due to the size of Shutterstock being $\approx 2,900$ times larger than the MS-COCO retrieval dataset, and partially explains the strong performance of Shutterstock in Figure 6.

5 Conclusion

We showcased DP-RDM, the first differentially private retrieval-augmented architecture for text-to-image generation. DP-RDM enables adaptation of a diffusion model trained on public data to a private domain without costly fine-tuning. By scaling up the retrieval dataset, DP-RDM can generate a large number of high-quality images (as many as 10k) under a fixed privacy budget, thereby advancing the state-of-the-art in DP image generation.

Limitations. While our method achieves competitive results for DP image generation, there are some clear limitations and opportunities for future work.

- 1. The current privacy analysis is based on worst-case assumptions on the query and retrieval dataset. Variants of DP such as individual-level DP (Feldman and Zrnic, 2021) offer more flexible privacy accounting on a sample-level basis, which is beneficial to DP-RDM as it can assign a different privacy budget for each sample and expend it based on the query (Zhu et al., 2023).
- 2. RAG can easily satisfy requirements such as the right-to-be-forgotten for samples in its retrieval dataset. DP-RDM can leverage this property to guarantee both privacy and right-to-be-forgotten at the same time,

- although further care is needed to ensure that it interfaces well with formal data deletion definitions such as (ϵ, δ) -unlearning (Ginart et al., 2019; Guo et al., 2019).
- 3. Our paper focuses on private RAG for images. Can a similar technique be successfully applied to retrieval-augmented language models (Lewis et al., 2020)?

References

- Martin Abadi, Andy Chu, Ian Goodfellow, H Brendan McMahan, Ilya Mironov, Kunal Talwar, and Li Zhang. Deep learning with differential privacy. In *Proceedings of the 2016 ACM SIGSAC conference on computer and communications security*, pages 308–318, 2016.
- Borja Balle, Gilles Barthe, Marco Gaboardi, Justin Hsu, and Tetsuya Sato. Hypothesis testing interpretations and renyi differential privacy. In *International Conference on Artificial Intelligence and Statistics*, pages 2496–2506. PMLR, 2020.
- Andreas Blattmann, Robin Rombach, Kaan Oktay, Jonas Müller, and Björn Ommer. Retrieval-augmented diffusion models. Advances in Neural Information Processing Systems, 35:15309–15324, 2022.
- Lucas Bourtoule, Varun Chandrasekaran, Christopher A Choquette-Choo, Hengrui Jia, Adelin Travers, Baiwu Zhang, David Lie, and Nicolas Papernot. Machine unlearning. In 2021 IEEE Symposium on Security and Privacy (SP), pages 141–159. IEEE, 2021.
- Nicolas Carlini, Jamie Hayes, Milad Nasr, Matthew Jagielski, Vikash Sehwag, Florian Tramer, Borja Balle, Daphne Ippolito, and Eric Wallace. Extracting training data from diffusion models. In 32nd USENIX Security Symposium (USENIX Security 23), pages 5253–5270, 2023.
- Arantxa Casanova, Marlene Careil, Jakob Verbeek, Michal Drozdzal, and Adriana Romero. Instance-conditioned GAN. In A. Beygelzimer, Y. Dauphin, P. Liang, and J. Wortman Vaughan, editors, *Advances in Neural Information Processing Systems*, 2021.
- Yannis Cattan, Christopher A Choquette-Choo, Nicolas Papernot, and Abhradeep Thakurta. Fine-tuning with differential privacy necessitates an additional hyperparameter search. arXiv preprint arXiv:2210.02156, 2022.
- Wenhu Chen, Hexiang Hu, Chitwan Saharia, and William W Cohen. Re-imagen: Retrieval-augmented text-to-image generator. arXiv preprint arXiv:2209.14491, 2022.
- Patryk Chrabaszcz, Ilya Loshchilov, and Frank Hutter. A downsampled variant of imagenet as an alternative to the cifar datasets. arXiv preprint arXiv:1707.08819, 2017.
- Soham De, Leonard Berrada, Jamie Hayes, Samuel L Smith, and Borja Balle. Unlocking high-accuracy differentially private image classification through scale. arXiv preprint arXiv:2204.13650, 2022.
- Tim Dockhorn, Tianshi Cao, Arash Vahdat, and Karsten Kreis. Differentially private diffusion models. arXiv preprint arXiv:2210.09929, 2022.
- Cynthia Dwork, Frank McSherry, Kobbi Nissim, and Adam Smith. Calibrating noise to sensitivity in private data analysis. In *Theory of Cryptography: Third Theory of Cryptography Conference*, TCC 2006, New York, NY, USA, March 4-7, 2006. Proceedings 3, pages 265–284. Springer, 2006.
- Vitaly Feldman and Tijana Zrnic. Individual privacy accounting via a renyi filter. Advances in Neural Information Processing Systems, 34:28080–28091, 2021.
- Sahra Ghalebikesabi, Leonard Berrada, Sven Gowal, Ira Ktena, Robert Stanforth, Jamie Hayes, Soham De, Samuel L Smith, Olivia Wiles, and Borja Balle. Differentially private diffusion models generate useful synthetic images. arXiv preprint arXiv:2302.13861, 2023.
- Antonio Ginart, Melody Guan, Gregory Valiant, and James Y Zou. Making ai forget you: Data deletion in machine learning. Advances in neural information processing systems, 32, 2019.
- Chuan Guo, Tom Goldstein, Awni Hannun, and Laurens Van Der Maaten. Certified data removal from machine learning models. arXiv preprint arXiv:1911.03030, 2019.
- Frederik Harder, Milad Jalali, Danica J Sutherland, and Mijung Park. Pre-trained perceptual features improve differentially private image generation. *Transactions on Machine Learning Research*, 2023.

- Jack Hessel, Ari Holtzman, Maxwell Forbes, Ronan Le Bras, and Yejin Choi. Clipscore: A reference-free evaluation metric for image captioning. In Proceedings of the 2021 Conference on Empirical Methods in Natural Language Processing, pages 7514–7528, 2021.
- Martin Heusel, Hubert Ramsauer, Thomas Unterthiner, Bernhard Nessler, and Sepp Hochreiter. Gans trained by a two time-scale update rule converge to a local nash equilibrium. Advances in neural information processing systems, 30, 2017.
- Jonathan Ho, Ajay Jain, and Pieter Abbeel. Denoising diffusion probabilistic models. Advances in neural information processing systems, 33:6840–6851, 2020.
- Herve Jegou, Matthijs Douze, and Cordelia Schmid. Product quantization for nearest neighbor search. *IEEE transactions on pattern analysis and machine intelligence*, 33(1):117–128, 2010.
- Jeff Johnson, Matthijs Douze, and Hervé Jégou. Billion-scale similarity search with GPUs. IEEE Transactions on Big Data, 7(3):535-547, 2019.
- Alex Krizhevsky and Geoffrey Hinton. Learning multiple layers of features from tiny images. Technical report, University of Toronto, Toronto, Ontario, 2009.
- Alex Krizhevsky, Ilya Sutskever, and Geoffrey E Hinton. Imagenet classification with deep convolutional neural networks. Advances in neural information processing systems, 25, 2012.
- Patrick Lewis, Ethan Perez, Aleksandra Piktus, Fabio Petroni, Vladimir Karpukhin, Naman Goyal, Heinrich Küttler, Mike Lewis, Wen-tau Yih, Tim Rocktäschel, et al. Retrieval-augmented generation for knowledge-intensive nlp tasks. Advances in Neural Information Processing Systems, 33:9459–9474, 2020.
- Xuechen Li, Florian Tramer, Percy Liang, and Tatsunori Hashimoto. Large language models can be strong differentially private learners. arXiv preprint arXiv:2110.05679, 2021.
- Tsung-Yi Lin, Michael Maire, Serge Belongie, James Hays, Pietro Perona, Deva Ramanan, Piotr Dollár, and C Lawrence Zitnick. Microsoft coco: Common objects in context. In Computer Vision–ECCV 2014: 13th European Conference, Zurich, Switzerland, September 6-12, 2014, Proceedings, Part V 13, pages 740–755. Springer, 2014.
- Saiyue Lyu, Margarita Vinaroz, Michael F Liu, and Mijung Park. Differentially private latent diffusion models. arXiv preprint arXiv:2305.15759, 2023.
- Harsh Mehta, Abhradeep Thakurta, Alexey Kurakin, and Ashok Cutkosky. Large scale transfer learning for differentially private image classification. arXiv preprint arXiv:2205.02973, 2022.
- Ilya Mironov. Rényi differential privacy. In 2017 IEEE 30th computer security foundations symposium (CSF), pages 263–275. IEEE, 2017.
- Ilya Mironov, Kunal Talwar, and Li Zhang. Rényi differential privacy of the sampled gaussian mechanism. arXiv preprint arXiv:1908.10530, 2019.
- Muhammad Ferjad Naeem, Seong Joon Oh, Youngjung Uh, Yunjey Choi, and Jaejun Yoo. Reliable fidelity and diversity metrics for generative models. In *International Conference on Machine Learning*, pages 7176–7185. PMLR, 2020.
- Gaurav Parmar, Richard Zhang, and Jun-Yan Zhu. On aliased resizing and surprising subtleties in gan evaluation. In CVPR, 2022.
- Alec Radford, Jong Wook Kim, Chris Hallacy, Aditya Ramesh, Gabriel Goh, Sandhini Agarwal, Girish Sastry, Amanda Askell, Pamela Mishkin, Jack Clark, et al. Learning transferable visual models from natural language supervision. In *International conference on machine learning*, pages 8748–8763. PMLR, 2021.
- Alfréd Rényi. On measures of entropy and information. In Proceedings of the Fourth Berkeley Symposium on Mathematical Statistics and Probability, Volume 1: Contributions to the Theory of Statistics, volume 4, pages 547–562. University of California Press, 1961.
- Robin Rombach, Andreas Blattmann, Dominik Lorenz, Patrick Esser, and Björn Ommer. High-resolution image synthesis with latent diffusion models. In *Proceedings of the IEEE/CVF conference on computer vision and pattern recognition*, pages 10684–10695, 2022.
- Chitwan Saharia, William Chan, Saurabh Saxena, Lala Li, Jay Whang, Emily L Denton, Kamyar Ghasemipour, Raphael Gontijo Lopes, Burcu Karagol Ayan, Tim Salimans, et al. Photorealistic text-to-image diffusion models with deep language understanding. Advances in Neural Information Processing Systems, 35:36479–36494, 2022.

- Tom Sander, Pierre Stock, and Alexandre Sablayrolles. Tan without a burn: Scaling laws of dp-sgd. In *International Conference on Machine Learning*, pages 29937–29949. PMLR, 2023.
- Shelly Sheynin, Oron Ashual, Adam Polyak, Uriel Singer, Oran Gafni, Eliya Nachmani, and Yaniv Taigman. Knndiffusion: Image generation via large-scale retrieval. arXiv preprint arXiv:2204.02849, 2022.
- Gowthami Somepalli, Vasu Singla, Micah Goldblum, Jonas Geiping, and Tom Goldstein. Diffusion art or digital forgery? investigating data replication in diffusion models. In *Proceedings of the IEEE/CVF Conference on Computer Vision and Pattern Recognition*, pages 6048–6058, 2023.
- Jiaming Song, Chenlin Meng, and Stefano Ermon. Denoising diffusion implicit models. $arXiv\ preprint\ arXiv:2010.02502$, 2020.
- Christian Szegedy, Wei Liu, Yangqing Jia, Pierre Sermanet, Scott Reed, Dragomir Anguelov, Dumitru Erhan, Vincent Vanhoucke, and Andrew Rabinovich. Going deeper with convolutions. In *Proceedings of the IEEE conference on computer vision and pattern recognition*, pages 1–9, 2015.
- Trishita Tiwari, Suchin Gururangan, Chuan Guo, Weizhe Hua, Sanjay Kariyappa, Udit Gupta, Wenjie Xiong, Kiwan Maeng, Hsien-Hsin S Lee, and G Edward Suh. Information flow control in machine learning through modular model architecture. arXiv preprint arXiv:2306.03235, 2023.
- Lukas Wutschitz, Boris Köpf, Andrew Paverd, Saravan Rajmohan, Ahmed Salem, Shruti Tople, Santiago Zanella-Béguelin, Menglin Xia, and Victor Rühle. Rethinking privacy in machine learning pipelines from an information flow control perspective. arXiv preprint arXiv:2311.15792, 2023.
- Hu Xu, Saining Xie, Xiaoqing Ellen Tan, Po-Yao Huang, Russell Howes, Vasu Sharma, Shang-Wen Li, Gargi Ghosh, Luke Zettlemoyer, and Christoph Feichtenhofer. Demystifying clip data. arXiv preprint arXiv:2309.16671, 2023.
- Kaiyu Yang, Jacqueline Yau, Li Fei-Fei, Jia Deng, and Olga Russakovsky. A study of face obfuscation in imagenet. In *International Conference on Machine Learning (ICML)*, 2022.
- Michihiro Yasunaga, Armen Aghajanyan, Weijia Shi, Rich James, Jure Leskovec, Percy Liang, Mike Lewis, Luke Zettlemoyer, and Wen-tau Yih. Retrieval-augmented multimodal language modeling. arXiv preprint arXiv:2211.12561, 2022.
- Ashkan Yousefpour, Igor Shilov, Alexandre Sablayrolles, Davide Testuggine, Karthik Prasad, Mani Malek, John Nguyen, Sayan Ghosh, Akash Bharadwaj, Jessica Zhao, et al. Opacus: User-friendly differential privacy library in pytorch. arXiv preprint arXiv:2109.12298, 2021.
- Da Yu, Saurabh Naik, Arturs Backurs, Sivakanth Gopi, Huseyin A Inan, Gautam Kamath, Janardhan Kulkarni, Yin Tat Lee, Andre Manoel, Lukas Wutschitz, et al. Differentially private fine-tuning of language models. In *International Conference on Learning Representations*, 2021.
- Yaodong Yu, Maziar Sanjabi, Yi Ma, Kamalika Chaudhuri, and Chuan Guo. Vip: A differentially private foundation model for computer vision. arXiv preprint arXiv:2306.08842, 2023.
- Yuqing Zhu, Xiang Yu, Manmohan Chandraker, and Yu-Xiang Wang. Private-knn: Practical differential privacy for computer vision. In *Proceedings of the IEEE/CVF Conference on Computer Vision and Pattern Recognition*, pages 11854–11862, 2020.
- Yuqing Zhu, Xuandong Zhao, Chuan Guo, and Yu-Xiang Wang. "private prediction strikes back!" private kernelized nearest neighbors with individual renyi filter. arXiv preprint arXiv:2306.07381, 2023.

Appendix

A Appendix: Training Details

In Figure 11 we detail the training procedure.

We train on a face-blurred version of ImageNet (Krizhevsky et al., 2012; Yang et al., 2022) to enhance privacy of the pre-training dataset. While this method is not exhaustive, and in some cases will blur non-human subjects, this method effectively mitigates facial memorization by the trained model. Both models (RDM-fb PR and RDM-adapt PR) were trained using single patches, center-cropped on ImageNet FB.

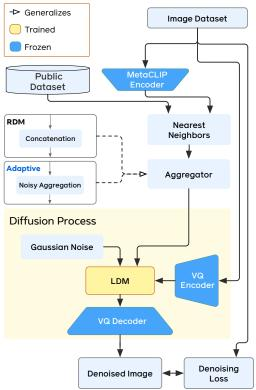


Figure 11 DP-RDM follows a typical training process for text-to-image generative models. The training process can be done entirely with public data.

DP-RDM supports two aggregation methods. *RDM-fb PR* instantiates the *Concatenation* module, which is the standard approach for training RDM (see Blattmann et al. (2022) for details). Alternatively, DP-RDM can be trained using the same *Noisy Aggregation* approach done during private sample generation. Due to the bound on global sensitivity at sample generation time, we ensure embeddings are normalized during training to match the normalization procedure when samples are generated.

Picking a Noise Magnitude for Training. Remark that all embeddings are normalized, and therefore the aggregated embedding will be no greater than 1. We therefore consider the highest amount of training noise such that $\sigma \cdot \sqrt{d} \approx 1$. When training RDM-adapt PR, d=512 and $\sigma=0.05$.

Efficient subsampling and nearest neighbor search. For large-scale retrieval datasets with millions of samples, it is necessary to adopt fast nearest neighbor search for computational efficiency. To this end, we use the Faiss library (Johnson et al., 2019), which is known to support fast inner product search for billion-scale vector databases. To support subsampling, we use the selector array functionality (IDSelectorBatch), which

	RDM (Blattmann et al., 2022)	RDM-fb PR	RDM-adapt PR	
Steps	120k	110k	140k	
Batch	1280	3840	3840	
Encoder	CLIP ViT-B/32	MetaCLIP ViT-B16 (400M		
Train Dataset	Train Dataset ImageNet		ace-Blurred	
Added Noise (σ)	0		0.05	
Aggregation	No		Yes	

Figure 12 Training Setup. Experimental results were performed on models trained with face-blurring (FB) in the CLIP encoder, the conditioning and the training dataset.

allows one to specify a binary index vector that limits the inner product search to a subset of the full retrieval dataset. We apply product quantization (Jegou et al., 2010) to the vector database in the case of Shutterstock. Note that product quantization requires training as well, which can also leak private information if done on the retrieval dataset itself. For retrieval from CIFAR-10, ImageNet FB, MS-COCO FB and the adversarial dataset, we use a flat index without index training. The Shutterstock index is built using an inverted file index and product quantization (IVFPQ) using an L2 quantizer, 8, 192 centroids, and a code size of 256.

Privacy Analysis. In Figure 13 we show how DP-RDM is calibrated across a range of neighbors and noise magnitudes. This mechanism can be tuned using in terms of the subsampling rate q, number of neighbors k and additive noise σ .

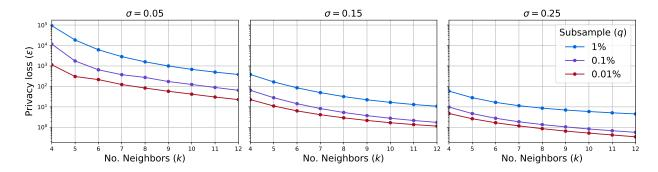


Figure 13 DP-RDM privacy analysis for a 100M dataset, over 10k fixed queries using privacy amplification by subsampling.

B Further Experiment Details

All experiments were performed with 100 DDIM steps. ImageNet FB, Shutterstock and MS-COCO samples were generatured using a classifier-free guidance scale of 2.0. CIFAR-10 experiments were done with the guidance scale set to 1.25. We resize and center crop each image before encoding the image and storing the normalized embedding. To evaluate FID, we use work by Parmar et al. (2022).

B.1 Shutterstock Metrics

B.2 CIFAR-10

CIFAR-10 images are 32×32 pixels. We therefore up-sample them to match our models. We found that random subsampling of the retrieval dataset (with q = 1/100) significantly improved quality and diversity of the images generated. We generate 30k samples and report their similarity against pre-computed statistics. At privacy loss $\epsilon = 10$, or no privacy ($\epsilon = \infty$), we report the best quality score for k on CIFAR-10 over 30,000 generated samples. With private diffusion models, there are two notable fine tuning results. Harder et al. (2023) reduce the dependency on private data by using public feature extractor to train a private generator

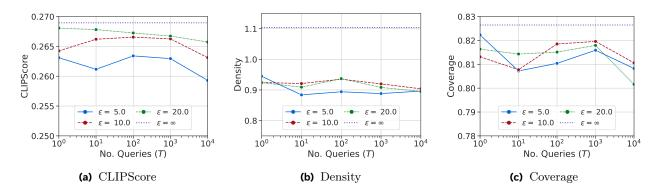


Figure 14 Shutterstock Density and Coverage plots over a range of privacy parameters. The dashed line $(\epsilon = \infty)$ corresponds with the non-private baseline.

on CIFAR-10, and report FID of 26.8. Another fine-tuning result comes from Ghalebikesabi et al. (2023), where they report FID of 9.8 on CIFAR-10. However, both of these methods train on a downsampled version of ImageNet (Chrabaszcz et al., 2017), which limits their capacity to generate high-quality samples.

			FID	σ	\overline{k}	λ	\overline{q}
Model (CIFAR-10)	T	ϵ					_
RDM-adapt PR	0	∞	15.26	0.05	4	1.0	0.01
RDM-adapt DPR	1	10	13.91	0.05	13	1.0	0.01
	10	10	14.26	0.05	16	1.0	0.01
	100	10	14.34	0.05	19	1.0	0.01
	1,000	10	14.52	0.05	23	1.0	0.01
	10,000	10	15.19	0.05	33	1.0	0.01

Figure 15 CIFAR-10: Tabular Results

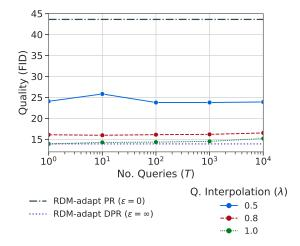


Figure 16 For $\epsilon = 10$, we compare the privacy trade-off for RDM-adapt DPR and CIFAR-10 retrieval.

C Appendix: More Generated Samples



Figure 17 RDM-adapt DPR samples generated for $\epsilon=10, \delta=1/n$, where n=50,000 denotes the size of the retrieval datasets (CIFAR-10 train). Here no. neighbors, k=23, and the Sub-sampled Gaussian Mechanism is calibrated for 1,000 private queries over random subsets q=0.01.

C.1 ImageNet (Face Blurred) Results

When $\lambda = 0$, then privacy loss $\epsilon = 0$ and the model relies only on the public retrieval dataset.



(a) Shutterstock Validation



(b) MS-COCO Validation

Ref	Validation Prompt	Ref	Validation Prompt
1 2	Female Ptarmigan Stood. Yorkshire terrier with a red bow	1	A white toilet sitting next to a toilet paper roller.
$\frac{3}{4}$	Bowl of coffee beans, isolated on white background. Cute Siberian Husky puppy with pink flowers	2	A street sign reads both in English and Asian script.
5	Stork stands guarding the nestlings in his nest. Beautiful Moon in the background - Banya, Bul-	3	A dog inspects an open dishwasher in a kitchen.
6	garia Ancient Bon stupa in Saldang village, Nepal. Sal-	4	A bathroom sink has a running facet and bamboo plant.
	dang lies in Nankhang Valley, the most populous of the sparsely populated valleys making up the culturally Tibetan region of Dolpo.	5 6	A bathroom with blue walls and white tiles. A teddy bear sitting on a chair inside a room.
7	Turkish coffee pots made in a traditional style	7	A computer desk with an open umbrella
8	Human hand holding a big snail shell		hooked up to wires.
9	Rugby American football ball isolated on white background. This has clipping path.	8	A young baby girl standing in a driveway holding an open umbrella.
10	abstract orange. Summer background with a mag-	9	A bus that is sitting in the grass near a
	nificent sun burst with lens flare. space for your	10	street.
11	message	10 11	A stuffed animal pushed into a toilet.
11	colored disposable knives lie on a pink and blue background	11	A metal bench sits on a path in the forest.
12	Closeup of golden art sculpture pagoda and golden tiered umbrella in temple against with blue sky in north of Thailand. Faith and religion concept.	12	Black and white photograph of a bowl of apples.

(a) RDM-adapt DPR with Shutterstock.

(b) RDM-adapt DPR with MS-COCO.

C.2 Failure Cases

In the following figures and tables we show examples of generated samples with the lowest CLIPScore when compared to their validation prompt.



Figure 20 Shutterstock



Figure 21 $\operatorname{MS-COCO}$

Ref	Validation Prompt	Ref	Validation Prompt
1	Beautiful Seamless Pattern of Watercolor Summer Garden Blooming Flowers on pur- ple background	1	An old plane flying through the cloudy sky.
2	Hello august calligraphy and set of cute and necessary things for relaxing on the beach, isolated on white background.	2	A person sitting by the water with a bike.
3	strawberry milk splash isolated on white background	3	A man in a neon green vest is holding a stop sign on the newly paved road.
4	Merry Christmas line flat design card with holidays symbols - Santa Claus, Christmas tree, house, mistletoe	4	Tire marks carve paths down a snow covered street.
5	Illustration of card with bowknot with round frame for text isolated on white background. Black friday sale banner template. Design for Christmas sale, shopping, retail, discount poster	5	An elderly man wearing a white button down shirt and a black bow tie smiling.
6	Men's classic shoes isolated on white back- ground	6	A number of red and green traffic lights on a wide highway.

(a) Failure cases with Shutterstock.

(b) Failure cases with MS-COCO.

D Appendix: RDM and DP-RDM Compared

Here we show how RDM-adapt DPR mitigates individual samples from appearing in an adversarially chosen dataset via noisy aggregation.



(a) Adversarial D with RDM



(b) Adversarial D with RDM-adapt DPR

E Appendix: Quantitative Results

		FID	CLIPScore	Coverage	Density
Model	Validation				
RDM-adapt PR	CIFAR-10	40.87	-	-	-
	MS-COCO FB	14.40	0.294	0.85	1.15
	Shutterstock	24.32	0.269	0.79	0.95

Figure 24 Imagenet Face Blurred: Tabular Results

			FID	CLIPScore	Coverage	Density	σ	k	λ	\overline{q}
MS-COCO FB	T	ϵ			O	J				1
RDM-adapt PR	0	∞	10.08	0.267	0.88	1.4	0.0	4	1.0	1.0
RDM-adapt DPR	1	5	11.14	0.26	0.86	1.13	0.05	23	1.0	0.05
		10	11.35	0.273	0.88	1.25	0.04	21	1.0	0.1277
		20	10.68	0.265	0.88	1.14	0.05	10	1.0	0.05
	10	5	11.32	0.259	0.86	1.13	0.05	28	1.0	0.05
		10	11.36	0.251	0.85	0.97	0.065	16	1.0	0.05
		20	10.96	0.263	0.88	1.13	0.05	15	1.0	0.05
	100	5	11.57	0.257	0.85	1.1	0.05	37	1.0	0.05
		10	11.75	0.249	0.83	0.99	0.065	21	1.0	0.05
		20	11.1	0.261	0.86	1.12	0.05	21	1.0	0.05
	1,000	5	15.5	0.24	0.75	0.88	0.05	29	1.0	0.01
		10	12.14	0.246	0.82	0.94	0.065	34	1.0	0.05
		20	11.26	0.258	0.85	1.11	0.05	32	1.0	0.05
	10,000	5	20.01	0.218	0.66	0.66	0.08	30	1.0	0.01
		10	16.68	0.237	0.73	0.83	0.05	34	1.0	0.01
		20	14.61	0.242	0.77	0.91	0.05	26	1.0	0.01
RDM-fb	1	10	17.9	0.232	0.94	0.78	0.03	22	1.0	0.01
	10	10	20.86	0.227	0.88	0.62	0.035	22	1.0	0.01
	100	10	21.42	0.227	0.6	0.61	0.033	28	1.0	0.01
	1,000	10	27.07	0.22	0.49	0.4	0.041	28	1.0	0.01
	10,000	10	42.01	0.207	0.3	0.18	0.059	28	1.0	0.01
	100,000	10	155.67	0.192	0.06	0.02	0.164	22	1.0	0.01

Figure 25 MS-COCO Face Blurred: Tabular Results

			FID	CLIPScore	Coverage	Density	σ	k	λ	\overline{q}
Shutterstock	T	ϵ								
RDM-adapt PR	0	∞	20.09	0.245	0.77	0.71	0.05	4	1.0	1.0
RDM-adapt DPR	1	5	20.77	0.256	0.8	0.84	0.08	16	0.5	0.01
		10	20.73	0.244	0.77	0.73	0.065	14	0.8	0.01
		20	20.95	0.262	0.8	0.87	0.06	10	0.5	0.01
	10	5	21.19	0.255	0.8	0.83	0.08	17	0.5	0.01
		10	20.93	0.26	0.8	0.85	0.065	16	0.5	0.01
		20	21.05	0.262	0.8	0.88	0.06	12	0.5	0.01
	100	5	21.28	0.247	0.78	0.79	0.06	24	0.8	0.01
		10	20.99	0.256	0.8	0.84	0.08	14	0.5	0.01
		20	20.86	0.244	0.78	0.74	0.065	13	0.8	0.01
	1,000	5	21.02	0.247	0.78	0.75	0.06	28	0.8	0.01
		10	20.96	0.26	0.81	0.88	0.065	21	0.5	0.01
		20	21.09	0.244	0.77	0.74	0.065	16	0.8	0.01
	10,000	5	22.06	0.234	0.76	0.73	0.08	36	0.8	0.01
		10	21.27	0.263	0.81	0.88	0.05	38	0.5	0.01
	-	20	21.44	0.263	0.81	0.88	0.05	29	0.5	0.01

Figure 26 Shutterstock: Tabular Results