Adaptive estimation for Weakly Dependent Functional Times Series

Hassan Maissoro^{1,2}, Valentin Patilea¹, and Myriam Vimond* ⁶

¹Univ Rennes, Ensai, CNRS, CREST (Center for Research in Economics and Statistics) - UMR 9194, F-35000 Rennes, France
²Datastorm, F-91120 Palaiseau - France

January 29, 2024

Abstract

We study the local regularity of weakly dependent functional time series, under L^p-m -approximability assumptions. The sample paths are observed with error at possibly random, design points. Non-asymptotic concentration bounds of the regularity estimators are derived. As an application, we build nonparametric mean and autocovariance functions estimators that adapt to the regularity of the sample paths and the design which can be sparse or dense. We also derive the asymptotic normality of the adaptive mean function estimator which allows for honest inference for irregular mean functions. An extensive simulation study and a real data application illustrate the good performance of the new estimators.

Key words: Adaptive estimator; autocovariance function; Hölder exponent; Optimal smoothing **MSC2020:** 62R10: 62G05: 62M10

1 Introduction

Functional Data Analysis (FDA) refers to the case where the observation units are the whole curves (also called trajectories or sample paths). The data set then consists of a collection of N trajectories, modeled by a same stochastic process defined over some domain. Dependent functional data arise in fields such as environment (Aue et al., 2015), energy (Chen et al., 2021), biology (Stoehr et al., 2021) or clinical research (Martínez-Hernández and Genton, 2021; Li and Yang, 2023). They are often collected sequentially at regular time intervals (e.g. days, weeks) and exhibit a serial dependence. Functional time series (FTS) analysis aims to understand the serial dependence between curves and their dynamics over time. Several types of dependence for functional data have been studied, such as cumulant mixing conditions, strong mixing, physical dependence, $\mathbb{L}^p - m$ -approximability. See, for example, Hörmann and Kokoszka (2012); Panaretos and Tavakoli (2013); Chen and Song (2015); Rubín and Panaretos (2020) and their references. We consider FTS that are $\mathbb{L}^p - m$ -approximable, i.e., satisfying a general moment-based notion of weak dependence involving m-dependence (see Hörmann and Kokoszka, 2012).

Most of the textbooks and many FDA articles consider the sample paths observed without error at each point in the domain. In this case, the FDA permits straightforward nonparametric approaches (such as the empirical mean and covariance function estimators), for which an elegant theory is derived based on limit theorems for Hilbert space variables. See, for example, Horváth and Kokoszka (2012). In real data problems, the curves are only observed by a finite number of noisy measurements, at observation design (or domain) points that are not necessarily regular or identical from one curve to another. Two cases are usually studied: the points of the domain where the curves are observed are the same for all the curves (common design), or they are completely different (independent design). The two situations are different in nature and usually lead to different theoretical results. With a common design there is no information about the stochastic process between the design points.

^{*}Corresponding author. E-mail: myriam.vimond@ensai.fr

A common practice in FDA is to first create smoothed curves (usually called functional data objects) from the data points on each curve separately, and then proceed as when the sample paths were observed without error everywhere in the domain. For each curve separately, smoothed curves can be constructed by nonparametric smoothing (splines, kernel smoothing, etc.), or simple linear interpolation. There is no reason however why constructing smoothed curves ignoring the other curves generated by the same stochastic process, should always be an appropriate way to proceed with the FDA. Alternatively, for example, for the mean and covariance function estimation, one can pool all the data points and proceed with nonparametric procedures. See Zhang and Wang (2016) for independent functional data and Rubín and Panaretos (2020) for the dependent sample paths. However, while pooling the data points of all the curves appears to be effective for independent curves, in a time series context it removes the information about the stochastic dependence between the sample paths.

Nonparametric methods with separately smoothed curves, sometimes called 'smooth first, then estimate' approaches, are usually recommended for curves observed over a *dense* set of domain points, while pooling is preferred for *sparse* functional data (see Yao et al., 2005; Zhang and Wang, 2016). It is worth noting that the definition of sparse and dense regimes depend on the regularity of the sample paths (see Zhang and Wang, 2016). Furthermore, the minimax convergence rates for the nonparametric methods are expected to depend on the regularity of the sample paths (see Cai and Yuan, 2011, for the mean function estimation). While the regularity of the sample paths, an intrinsic property of the process generating the functional data, has a major impact on nonparametric methods in FDA, it appears that little effort has been devoted so far to estimating this regularity and to constructing adaptive methods. In most cases, the sample paths are assumed to have a certain regularity, e.g. twice continuously differentiable. However, many applications produce irregular curves, such as photovoltaic or wind power generation which depend on natural phenomena.

In this paper we first study an estimation method for the local regularity of the process generating the FTS. In the case of non-differentiable sample paths, the local regularity is given by the local Hölder exponent and constant of the mean squared increments of the process. In the case of differentiable sample paths, the increments of the largest order derivative of the sample paths are considered instead. Our contribution extends that of Golovkine et al. (2022) who have studied independent and identically distributed functional data. The definition of local regularity considered below is closely related to the notion of local intrinsic stationarity introduced by (Hsing et al., 2016, page 2060). Similar concepts of local regularity are common in continuous-time processes, (see, for example, Bibinger et al., 2017, Section 5, and their references), where the regularity estimation is usually based on a single sample path. Using the local regularity estimators and kernel smoothing of the curves, we propose adaptive mean and autocovariance function estimators. The local bandwidths are data-driven, chosen by minimizing explicit quadratic risk bounds.

The paper is organized as follows. Section 2 presents the statistical model associated with the observation of the FTS at discrete points in the domain, in the presence of additive heteroscedastic noise. The local regularity assumptions and the type of weak dependence assumption considered are next introduced. Section 3 presents the estimators and their concentration bounds. Both non-differentiable and differentiable sample paths cases are considered. Our estimator is related to the estimation of the Hurst function of a multifractional Brownian motion, and to other regularity parameters studied in the stochastic process theory. See for example Shen and Hsing (2020). As an application of our local regularity estimators, in Section 4 we propose adaptive kernel estimators for the mean function and the autocovariance functions, for which we derive the pointwise convergence rates. They adapt to the regularity of the sample paths and the design which can be independent or common, sparse or dense. We also prove the asymptotic normality of the adaptive mean function estimator. Our estimators are new in the context of functional time series. In Section 5 we present a few results from an extensive simulation study and a real data analysis. The proofs of the main results are presented in the Appendix. The proofs of the lemmas and additional technical statements are given in a Supplement (Maissoro et al., 2024). We also provide further empirical results and details on our simulation setups and the real data case study.

2 Functional Time Series

A functional time series (FTS) is a sequence of random functions $\{X_n\} = \{X_n(u), u \in I, n \in \mathbb{Z}\} \subset \mathcal{H}$, which are temporal dependent, *i.e.*, stochastically dependent with respect to the index n. Here, I is a

bounded domain over the real line, for instance, I = (0, 1]. Moreover, $\mathcal{H} = \mathbb{L}^2(I)$ is the Hilbert space of real-valued, square integrable functions defined over I. In applications, the index n can represent the day, while u can be the daily clock time rescaled to I. We assume that, almost surely, the paths X_n belong to the Banach space $\mathcal{C} = \mathcal{C}(I)$ of continuous functions, equipped with the sup-norm $\|\cdot\|_{\infty}$.

2.1 Data

For each $1 \leq n \leq N$, the trajectory (or curve) X_n is observed at the domain points $\{T_{n,i}, 1 \leq i \leq M_n\} \subset I$, with additive noise. The data points associated with X_n consist of the pairs $(Y_{n,i}, T_{n,i}) \in \mathbb{R} \times I$, where

$$Y_{n,i} = X_n(T_{n,i}) + \sigma(T_{n,i})\varepsilon_{n,i}, \qquad 1 \le n \le N, \quad 1 \le i \le M_n. \tag{1}$$

The data generating process described in (1) satisfies the following assumptions.

- (H1) The series $\{X_n\}$ is a (strictly) stationary \mathcal{H} -valued series.
- (H2) The M_1, \ldots, M_N are random draws of an integer variable $M \geq 2$, with expectation λ .
- (H3) Either all the $T_{n,i}$ are independent copies of a variable $T \in I$ which admits a strictly positive density g over I (independent design case), or the $T_{n,i}$, $1 \le i \le \lambda = M_n$, are the points of the same equidistant grid of λ points in I (common design case).
- (H4) The $\varepsilon_{n,i}$ are independent copies of a centered error variable ε with unit variance, and $\sigma^2(\cdot)$ is a Lipschitz continuous function.
- (H5) The series $\{X_n\}$ and the copies of M, T and ε are mutually independent.

In the following, X denotes a generic random function having the stationary distribution of $\{X_n\}$. The distribution of the variable M depends on N, namely its expectation λ is allowed to increase with N. Thus, for our non-asymptotic results, the domain points $T_{n,i}$, $1 \le i \le M_n$, $1 \le n \le N$ are a triangular array of points. They are either obtained as random copies of $T \in I$, or they are the elements of a grid of length λ , which we consider to be equidistant for simplicity. Assumption (H4) allows for heteroscedastic errors.

We study the local regularity of X, and thus that of the stationary distribution of $\{X_n\}$. Before providing the formal definition of the local regularity, we provide insight into this notion proposed by Golovkine et al. (2022) in the case where the sample paths X_n are not almost surely differentiable. Let us assume that a constant $\beta > 0$ exists and for any $t \in I$, $H_t \in (0,1]$ and $L_t \in (0,\infty)$ exist such that

$$\mathbb{E}\left[\left\{X(u) - X(v)\right\}^{2}\right] = L_{t}^{2}|u - v|^{2H_{t}}\left\{1 + O(|u - v|^{\beta})\right\},\tag{2}$$

when $u \leq t \leq v$ lie in a small neighborhood of t. H_t is then the local Hölder exponent while L_t is the local Hölder constant. They are both allowed to depend on t in order to allow for curves with general patterns. Examples of processes satisfying (2) include, but are not limited to stationary or stationary increment processes (Golovkine et al., 2022). The class of multifractional Brownian motion processes with domain deformation is another example (Wei et al., 2023). By Kolmogorov's criterion (Revuz and Yor, 1999, Theorem 2.1), the local regularity of the process X is linked to the regularity of the sample paths. Finally, the notion of local regularity extends to the case where the sample paths of X admit derivatives. Condition (2) is then considered with the highest integer order derivative at u and v in place of X(u) and X(v), respectively.

2.2 The local regularity

For any $d \in \mathbb{N}$, ∇^d denotes the d-order derivative operator, and \mathbb{R}^d_+ is the set of vectors in \mathbb{R}^d with positive components. Let $J \subset I$ be an open interval.

(H6) For some $\delta \in \mathbb{N}$, the stationary distribution of $\{X_n\}$ satisfies the following conditions: Lipschitz continuous functions $H_\delta: J \to (0,1]$ and $L_d: J \to (0,\infty), \ d \in \{0,\ldots,\delta\}$, and constants $\beta_\delta > 0$ and $S_\delta > 0$ exist such that:

(a) with probability 1, for any $d \in \{0, \dots, \delta\}$, the function $\nabla^d X$ exists over J, and

$$0 < \underline{a}_d := \inf_{u \in J} \mathbb{E}\left[\left(\nabla^d X(u) \right)^2 \right] \le \sup_{u \in J} \mathbb{E}\left[\left(\nabla^d X(u) \right)^2 \right] =: \overline{a}_d < \infty; \tag{3}$$

(b) there exists $\Delta_{\delta,0} > 0$ such that $\forall t, u, v \in J$ with $t - \Delta_{\delta,0}/2 \le u \le t \le v \le t + \Delta_{\delta,0}/2$,

$$\left| \mathbb{E}\left[\left\{ \nabla^{\delta} X(u) - \nabla^{\delta} X(v) \right\}^{2} \right] - L_{\delta,t}^{2} |u - v|^{2H_{\delta,t}} \right| \le S_{\delta}^{2} |u - v|^{2H_{\delta,t} + 2\beta_{\delta}}. \tag{4}$$

Definition 1. Let $\mathcal{X}(\delta + H_{\delta}, \mathbf{L}_{\delta}; J)$ denote the class of stochastic processes X with continuous paths satisfying (H_{δ}) , where $\mathbf{L}_{\delta} = (L_0, \ldots, L_{\delta}) \in \mathbb{R}^{\delta+1}_+$, and

$$0<\inf_{u\in J}H_{\delta,u}\leq \max_{u\in J}H_{\delta,u}<1\quad and\quad 0<\min_{0\leq d\leq \delta}\inf_{u\in J}L_{d,u}\leq \max_{0\leq d\leq \delta}\sup_{u\in J}L_{d,u}<\infty.$$

The following result describes the embedding structure of the spaces $\mathcal{X}(\delta + H_{\delta}, \mathbf{L}_{\delta}; J)$. The proof is given in Maissoro et al. (2024).

Lemma 1. Assume that X belongs to $\mathcal{X}(\delta + H_{\delta}, \mathbf{L}_{\delta}, J)$ for some $\delta \in \mathbb{N}^*$, J an open sub-interval of I, $0 < H_{\delta} < 1$, and a bounded vector-valued function $\mathbf{L}_{\delta} \in \mathbb{R}_{+}^{\delta+1}$. Then, for any $d \in \{0, \dots, \delta - 1\}$, X belongs to $\mathcal{X}(d + H_d, \mathbf{L}_d, J)$ with $H_d \equiv 1$ and some bounded vector-valued function $\mathbf{L}_d \in \mathbb{R}_{+}^{d+1}$.

The parameters defining the local regularity are formally defined in the following.

Definition 2. If $X \in \mathcal{X}(\delta + H_{\delta}, \mathbf{L}_{\delta}; J)$, with $\delta \in \mathbb{N}$ and $0 < H_{\delta,t} < 1$, the local regularity of X at t, an interior point of I, is defined by the parameters $\alpha_t = \delta + H_{\delta,t}$ and $L^2_{\delta,t}$.

For the purposes of the applications we have in mind, when $\delta \geq 1$, estimating the Hölder constants $L_{d,t}$ for $0 \leq d \leq \delta - 1$ is worthwhile, and thus will not be considered. We next present examples of FTS and their regularity parameters.

Example 1. Let $\{\xi_n\}$ be a sequence of i.i.d. multifractional Brownian motion (MfBm) of Hurst exponent function $H_{\xi}: \mathbb{R}_+ \to (0,1)$. That means ξ_n are independent copies of ξ , a centered Gaussian process with covariance function

$$\mathbb{E}\left[\xi(u)\xi(v)\right] = D(H_{\xi,u}, H_{\xi,v}) \left[u^{H_{\xi,u} + H_{\xi,v}} + v^{H_{\xi,u} + H_{\xi,v}} - |v - u|^{H_{\xi,u} + H_{\xi,v}} \right], \qquad u, v \ge 0,$$

where

$$D(x,y) = \frac{\sqrt{\Gamma(2x+1)\Gamma(2y+1)\sin(\pi x)\sin(\pi y)}}{2\Gamma(x+y+1)\sin(\pi(x+y)/2)}, \qquad D(x,x) = 1/2, \qquad x,y > 0.$$

See, e.g., Balança (2015) for the formal definition of the MfBm. The fractional Brownian motion is an MfBm with constant Hurst index function. For any bounded interval $I \subset \mathbb{R}_+$, it can be shown that $\xi \in \mathcal{X}(H_{\xi}, 1; I)$ provided H_{ξ} is twice continuously differentiable (Wei et al., 2023). Note that defining $\eta(t) = \int_a^t \xi(u) du$, $t \geq 0$, for some $a \geq 0$, we have $\eta \in \mathcal{X}(1 + H_{\xi}, \mathbf{L}_1; I)$, where $\mathbf{L}_1(t) = (\text{Var}(\xi(t)), 1)$. Repeatedly applying the integral operator yields examples of processes with any non-integer $\alpha_t > 1$ in Definition 2.

Example 2 (FAR(1) model). Let $\{X_n\}$ be the zero-mean, stationary Functional AutoRegressive (FAR) time series that is the stationary solution of the equation

$$X_n(t) = \Psi(X_{n-1})(t) + \xi_n(t), \qquad t \in I \subset \mathbb{R}_+, \quad n \in \mathbb{Z}, \tag{5}$$

where $\{\xi_n\}$ is an MfBm functional white noise as in Example 1, with the twice continuously differentiable Hurst index function $H_{\xi} \in (0,1)$. We next assume that Ψ is the integral operator

$$\forall x \in \mathcal{C}, \quad \Psi(x)(t) = \int_{I} \psi(s, t) x(s) ds, \quad \text{with} \quad \iint_{I \times I} \psi^{2}(s, t) ds dt < 1.$$

The stationary solution for (5) then exists (see, for instance, Kokoszka and Reimherr, 2017, Section 8.8). Assume further that constants C > 0, $H_{\psi} \in (0,1]$ exist such that

$$\sup_{u \in I} H_{\xi, u} < H_{\psi} \le 1 \quad \text{and} \quad |\psi(s, u) - \psi(s, v)|^2 \le C|u - v|^{2H_{\psi}}, \quad \forall s, u, v \in I.$$

Then, $\{X_n\}$ belongs to $\mathcal{X}(H_{\xi}, 1; I)$. See Maissoro et al. (2024) for the details.

2.3 Weak dependence

We consider a general notion of weak dependence which allows for a refined study of the local regularity of FTS. More precisely, we reconsider the concept of $\mathbb{L}^p_{\mathcal{H}} - m$ -approximability (see Hörmann and Kokoszka, 2010) in the context of $(\mathcal{C}, \|\cdot\|_{\infty})$ -valued (instead of \mathcal{H} -valued) random processes. In this way, the type of weak dependence between the curves X_n is inherited by the sequences $\{X_n(t)\}$, for all $t \in I$. The general idea with the weak dependence type considered by Hörmann and Kokoszka is to approximate $\{X_n\}$ by an m-dependent sequence $\{X_n^{(m)}, m \geq 1\}$ such that, for every $n \in \mathbb{Z}$, the sequence $\{X_n^{(m)}, m \geq 1\}$ converges in some sense to X_n as $m \to \infty$. The limiting behavior of the original process can then be obtained from that of its coupled m-dependent sequences provided they are sufficiently close to the original process.

Some more notations are needed: $\langle \cdot, \cdot \rangle_{\mathcal{H}}$ and $\| \cdot \|_{\mathcal{H}}$ denote the inner product of the Hilbert space \mathcal{H} and the associated norm respectively. For $p \geq 1$, \mathbb{L}^p is the space of real-valued variables Z with $\nu_p(Z) = \left(\mathbb{E}\left[|Z|^p\right]\right)^{1/p} < \infty$. Moreover, $\mathbb{L}^p_{\mathcal{H}}$ and $\mathbb{L}^p_{\mathcal{C}}$ are the spaces of \mathcal{H} -valued and \mathcal{C} -valued random functions X with $\nu_p(\|X\|_{\mathcal{H}}) < \infty$ and $\nu_p(\|X\|_{\infty}) < \infty$ respectively.

Definition 3. The stationary FTS $\{X_n\}$ is $\mathbb{L}^p_{\mathcal{C}} - m$ -approximable with $p \geq 1$ if:

1. $\{X_n\} \subset \mathbb{L}^p_{\mathcal{C}}$ admits a moving average (MA) representation, i.e.,

$$X_n = f(\xi_n, \xi_{n-1}, \dots) \tag{6}$$

with $\{\xi_n\}$ independent copies of $\xi \in S$, S a measurable space and $f: S^{\infty} \to \mathcal{C}$ measurable.

2. For every $n \in \mathbb{Z}$, let $\{\xi_k^{(n)}, k \in \mathbb{Z}\}$ be a sequence of independent copies of ξ defined over the same probability space. The coupled version of X_n is defined by

$$X_n^{(m)} = f(\xi_n, \xi_{n-1}, \dots, \xi_{n-m+1}, \xi_{n-m}^{(n)}, \xi_{n-m-1}^{(n)}, \dots).$$

3. The sequence $\{X_n^{(m)}, m \geq 1\}$ converges to X_n as $m \to \infty$ in the sense that

$$\sum_{m>0} \nu_p \left(\|X_m - X_m^{(m)}\|_{\infty} \right) < \infty.$$

As in Hörmann and Kokoszka (2010), having $p \ge 4$ will be convenient for our applications. Moreover, in Assumption (H7) below we impose stronger restrictions on the rate of convergence of the coupled sequences, see also Rice and Shum (2019).

(H7) The stationary FTS $\{X_n\}$ is $\mathbb{L}^p_{\mathcal{C}} - m$ -approximable with some $p \geq 4$ such that constants C > 0 and $\alpha > 3/2$ exist and $\nu_p(\|X_m - X_m^{(m)}\|_{\infty}) \leq Cm^{-\alpha}$, $m \geq 1$.

The basic properties of $\mathbb{L}^p_{\mathcal{H}}-m$ -approximability established by Hörmann and Kokoszka (2010, Lemma 2.1) remain true with Definition 3, (see our Lemma 2 in the Appendix). Moreover, Lemma 3 shows that $\mathbb{L}^p_{\mathcal{C}}-m$ -approximability entails the pointwise \mathbb{L}^p-m -approximability of $\{X_n(t)\}$, for all $t\in I$. Note also that $\mathbb{L}^p_{\mathcal{C}}-m$ -approximability implies $\mathbb{L}^p_{\mathcal{H}}-m$ -approximability, because the $\|\cdot\|_{\mathcal{H}}$ is bounded by the sup-norm. More generally, Definition 3 can be considered with other Banach spaces \mathcal{C} than $(\mathcal{C}(I),\|\cdot\|_{\infty})$. For instance, when \mathcal{C} is the real line, our definition of $\mathbb{L}^p_{\mathcal{C}}-m$ -approximability becomes the \mathbb{L}^p-m -approximability for scalar times series, see Wu (2005).

We now show that some common FTS models are $\mathbb{L}^p_{\mathcal{C}}-m$ -approximable, in the sense of Definition 3. Let $\mathcal{L}=\mathcal{L}(\mathcal{C},\mathcal{C})$ denote the space of bounded linear operators on $(\mathcal{C},\|\cdot\|_{\infty})$. For any Hilbert-Schmidt operator A, let $\|A\|_{\infty}=\sup\{\|Ax\|_{\infty}:\|x\|_{\infty}\leq 1\}$. The justification for the following examples is given in Maissoro et al. (2024).

Example 3 (FAR(1) model revisited). Consider the model in Example 2, with $\Psi \in \mathcal{L}$ such that $\|\Psi\|_{\infty} < 1$, and a zero-mean i.i.d. sequence $\{\xi_n\} \subset \mathbb{L}^p_{\mathcal{C}}$. By Bosq (2000, Theorem 3.1), there exists then, a unique mean zero, stationary solution $\{X_n\} \subset \mathcal{C}$ of the FAR(1) equation (5), provided $p \geq 2$. Then, $\{X_n\}$ is $\mathbb{L}^p_{\mathcal{C}} - m$ -approximable.

Example 4 (Functional linear process). Let $\{X_n\}$ be the *linear process* defined as $X_n = \sum_{j=0}^{\infty} \Psi_j(\xi_{n-j})$, with $\{\xi_j\} \subset \mathbb{L}^p_{\mathcal{C}}$ i.i.d., $\mathbb{E}(\xi_j) = 0$, and the operators $\Psi_j \in \mathcal{L}$ satisfy $\sum_{j=1}^{\infty} j \|\Psi_j\|_{\infty} < \infty$. Then, $\{X_n\}$ is $\mathbb{L}^p_{\mathcal{C}} - m$ -approximable.

Example 5 (Product Model). Suppose that $\{Y_n\} \subset \mathbb{L}^p_{\mathcal{C}}$ and $\{U_n\} \subset \mathbb{L}^p$ are two independent $\mathbb{L}^p - m$ -approximable sequences. Their MA representations are $Y_n = g_Y(\eta_1, \eta_2, \ldots)$ and $U_n = g_U(\gamma_1, \gamma_2, \ldots)$, where $\{\eta_n\}$ and $\{\gamma_n\}$ are two i.i.d. random sequences. The sequence $\{X_n\} \subset \mathbb{L}^p_{\mathcal{C}}$ with $X_n(t) = U_n Y_n(t), t \in I$, is then $\mathbb{L}^p_{\mathcal{C}} - m$ -approximable sequence with the i.i.d. variables $\xi_n = (\eta_n, \gamma_n)$ in the MA representation (6).

Example 6 (Functional ARCH(1)). Let $c(\cdot) \in \mathcal{C}$ be a positive function and $\{\xi_n\}$ independent copies of $\xi \in \mathbb{L}^p_{\mathcal{C}}$. Let $\beta(s,t)$ be a continuous, non-negative function. Then,

$$Y_n(t) = \xi_n(t)\sigma_n(t) \quad \text{with} \quad \sigma_n^2(t) = c(t) + \int_I \beta(s, t) Y_{n-1}^2(s) ds, \quad t \in I, n \in \mathbb{Z},$$
 (7)

is the functional AutoRegressive Conditional Heteroskedastic (ARCH) series of order 1. If

for some
$$p > 0$$
, $\mathbb{E}[H^{p/2}(\xi^2)] < 1$ with $H(\xi^2) = \sup_{t \in I} \int_0^1 \beta(s, t) \xi^2(s) ds$,

then (7) has a unique, strictly stationary solution $\{Y_n\}$ (see Hörmann et al., 2013, Theorem 2.2). Moreover, the solution is $\mathbb{L}^p - m$ -approximable.

3 Estimation of the local regularity parameters

For simplicity, we first consider the case where the sample paths of X are almost surely non-differentiable, which means $\delta = 0$ in the definitions in Section 2.2. Functional data from fields such as energy, environment, chemistry and physics, medicine, meteorology, are often very irregular and thus considering non-differentiable curves X_n seems realistic. The case $\delta \geq 1$ is discussed in Section 3.2.

3.1 The case of non-differentiable sample paths

Set $t \in J$. We simplify the notation and denote by (H_t, L_t^2) , instead of $(H_{0,t}, L_{0,t}^2)$, the local regularity parameter at point t. Let $\Delta \leq \Delta_{0,0}$ and $t_1, t_2, t_3 \in J$ such that $t_3 - t_1 = \Delta$ and $t_2 = t = (t_1 + t_3)/2$. Using the definition of the local regularity, the following proxy values of H_t and L_t^2 are considered,

$$\widetilde{H}_t = \widetilde{H}_t(\Delta) = \frac{\log(\theta(t_1, t_3)) - \log(\theta(t_1, t_2))}{2\log(2)},$$

$$\widetilde{L}_t^2 = \widetilde{L}_t^2(\Delta) = \theta(t_1, t_3) \Delta^{-2\widetilde{H}_t}, \quad \text{where} \quad \theta(u, v) = \mathbb{E}[\{X(u) - X(v)\}^2].$$
(8)

Lemma 4 in Appendix states that \widetilde{H}_t and \widetilde{L}_t^2 converge to H_t and L_t^2 as $\Delta \to 0$. Moreover, we have $\widetilde{L}_t^2 = L_t^2$ and $\widetilde{H}_t = H_t$ if $S_0^2 = 0$ in (4). Our estimators of H_t and L_t^2 are obtained by plugging the estimators of $\theta(\cdot,\cdot)$ into the definition of \widetilde{H}_t and \widetilde{L}_t^2 , respectively.

Presmoothing step The estimation of $\theta(u, v)$ implies the reconstruction of the curves X_1, \ldots, X_N at the points u and v, using data as described in (1). To preserve the stationarity of the reconstructed curves, we use the same linear presmoothing estimator for all X_n . Given the sample points $(Y_{n,i}, T_{n,i})$, $1 \le i \le M_n$, the presmoothing estimator of X_n is defined as

$$\widetilde{X}_n(u) = \sum_{i=1}^{M_n} W_{n,i}(u) Y_{n,i}, \qquad u \in J, \ n = 1, \dots, N,$$
 (9)

where the weights $\{W_{n,i}\}_{i=1...M_n}$ depend on $(M_n, T_{n,1}, ..., T_{n,M_n})$ and some presmoothing parameter. We impose the following assumptions on the presmoothing estimator.

(H8) The error variable ε from (H4) has finite moment of order p with p from (H7).

(H9) The sums of the absolute values of the weights $W_{n,i}(u)$ are bounded by a constant.

(H10) Constants
$$B, \tau > 0$$
 exist such that $R_2(\lambda) = \sup_{u \in J} \mathbb{E}[\{\widetilde{X}_n(u) - X_n(u)\}^2] \leq B\lambda^{-\tau}$.

Assumption (H9) is always satisfied with the constant equal to 1 when the weights $W_{n,i}$ are non-negative, and this is the case for the Nadaraya-Watson estimator. Assumption (H10) is a mild condition. For instance, when T admits a density and (H13) below holds true, (H10) can be guaranteed when the density of T stays away from zero, and that density together with the sample paths of X, satisfy some mild smoothness assumptions (e.g., Tsybakov, 2009).

Local regularity estimators Given the presmoothed curves \widetilde{X}_n , the estimator of $\theta(u,v)$ is

$$\widehat{\theta}(u,v) = \frac{1}{N} \sum_{n=1}^{N} \left(\widetilde{X}_n(v) - \widetilde{X}_n(u) \right)^2, \quad u,v \in J.$$
(10)

Our estimators of H_t and L_t^2 are then defined as,

$$\widehat{H}_t = \frac{\log(\widehat{\theta}(t_1, t_3)) - \log(\widehat{\theta}(t_1, t_2))}{2\log(2)} \quad \text{and} \quad \widehat{L}_t^2 = \frac{\widehat{\theta}(t_1, t_3)}{\Delta^{2\widehat{H}_t}}.$$
(11)

Theorem 1. Assume that (H1) – (H10) hold true, and \widetilde{H}_t , \widetilde{L}_t^2 are defined with $\Delta \leq \Delta_{0,0}$. A constant C > 0 exists such that, for any $\varphi \in (0,1)$ satisfying the conditions

$$\Delta^{2\beta_0} S_0^2 < \frac{L_t^2 \log(2)}{4} \varphi, \tag{12}$$

$$\lambda^{-\tau/2} < CL_t^2 \varphi \Delta^{2H_t},\tag{13}$$

we have

$$\mathbb{P}\left(\left|\widehat{H}_t - H_t\right| > \varphi\right) \leq \frac{\mathfrak{f}_0}{N\varphi^2\Delta^{4H_t}} + \mathfrak{b}\exp\left(-\mathfrak{g}_0N\varphi^2\Delta^{4H_t}\right),$$

for some universal constant \mathfrak{b} , provided λ is sufficiently large. The constant C depends on \overline{a}_0 from (3) and B from (H10), and \mathfrak{f}_0 and \mathfrak{g}_0 are determined by the dependence structure of X.

Theorem 2. Assume that the conditions of Theorem 1 hold true. A constant $\widetilde{C} > 0$ exists, such that for any $\varphi, \psi \in (0,1)$ satisfying the additional conditions

$$3\Delta^{-2\varphi}\Delta^{2\beta_0}S_0^2 < \psi,\tag{14}$$

$$6L_t^2 \Delta^{-2\varphi} \varphi |\log \Delta| < \psi, \tag{15}$$

$$\lambda^{-\tau/2} < \widetilde{C}\Delta^{2\varphi}\psi\Delta^{2H_t},\tag{16}$$

we have

$$\begin{split} \mathbb{P}\left(\left|\widehat{L}_{t}^{2} - L_{t}^{2}\right| > \psi\right) \leq \frac{\mathfrak{c}_{0}}{N\psi^{2}\Delta^{4H_{t} + 4\varphi}} + \frac{\mathfrak{f}_{0}}{N\varphi^{2}\Delta^{4H_{t}}} \\ &+ \mathfrak{b}\exp\left(-\mathfrak{l}_{0}N\psi^{2}\Delta^{4H_{t} + 4\varphi}\right) + 4\mathfrak{b}\exp\left(-\mathfrak{g}_{0}N\varphi^{2}\Delta^{4H_{t}}\right), \end{split}$$

for some universal constant \mathfrak{b} , provided λ is sufficiently large. The constant \widetilde{C} depends on \overline{a}_0 and B, while the constants \mathfrak{c}_0 , \mathfrak{f}_0 , \mathfrak{g}_0 , \mathfrak{l}_0 are determined by the dependence structure of X.

Remark 1. Since $\Delta < 1$ and $\varphi > 0$, the condition (15) implies $6L_t^2\varphi|\log\Delta| < \psi$. Thus, when ψ decreases to 0, $\varphi|\log\Delta|$ and $\Delta^{-2\varphi}$ converge to 0 and 1, respectively.

Remark 2. The role of (12) and (14) is to control the bias between the parameters and their proxies $(\widetilde{H}_t, \widetilde{L}_t^2)$. When $S_0 = 0$, the convergence rates of \widehat{H}_t and \widehat{L}_t^2 are given by $\varphi = \mathcal{O}(\lambda^{-\tau/2}\Delta^{-2H_t})$ and $\psi = \mathcal{O}(\varphi(\lambda)|\log(\Delta)|) = \mathcal{O}(\lambda^{-\tau/2}\Delta^{-2H_t}|\log(\Delta)|)$, respectively. Meanwhile, when $S_0 \neq 0$, the conditions (12) and (14) tend to decrease these rates of convergence, that are $\varphi = \mathcal{O}(\lambda^{-\tau\beta_0/(2\beta_0+2H_t)})$ and $\psi = \mathcal{O}(\lambda^{-\tau\beta_0/(2\beta_0+2H_t)}|\log(\Delta)|)$ under the condition that $\Delta = \mathcal{O}(\lambda^{-\tau/(4\beta_0+4H_t)})$.

In applications where the local regularity estimation serves some specific purposes such as adaptive estimation of the mean, and (auto-)covariance functions, it will suffice to consider $\varphi = (\log \lambda)^{-2}$ and $\psi = (\log \lambda)^{-1}$. The only choice the statistician has to make is that of Δ , for which we propose $\Delta = \exp(-(\log \lambda)^{\gamma})$ for some $\gamma \in (0,1)$. See Section 5.2.

3.2 Regularity estimation for differentiable paths

Following Golovkine et al. (2022), we now construct an estimator of the local regularity when X restricted to J, belongs to $\mathcal{X}(\delta + H_{\delta}, \mathbf{L}_{\delta}; J)$ with $\delta \in \mathbb{N}$. Lemma 1 indicates that when $\delta \geq 1$, $\nabla^d X$ restricted to J belongs to the class $\mathcal{X}(H_d, \mathbf{L}_d; J)$ with $H_d = 1$ if $d < \delta$. With at hand an estimator $\widehat{\lambda}$ of λ and a suitable decreasing function $\varphi(\lambda)$, for instance $\varphi(\lambda) = (\log \lambda)^{-2}$, the Theorem 1 suggests as estimator of δ the nonnegative integer

$$\widehat{\delta} = \min\{d \in \mathbb{N} : \widehat{H}_{d,t} < 1 - \varphi(\widehat{\lambda})\},\$$

where $\widehat{H}_{d,t}$ is an estimator of the local regularity exponent parameter of $\{\nabla^d X_n\}$ at t. More precisely, for $d \geq 1$, given a presmoothing estimator $\widetilde{\nabla^d X_n}(u)$ of $\nabla^d X_n(u)$, for $u \in J$, the estimators of $H_{d,t}$ and $L^2_{d,t}$ are

$$\widehat{H}_{d,t} = \frac{\log \widehat{\theta}_d(t_1, t_3) - \log \widehat{\theta}_d(t_1, t_2)}{2 \log(2)},$$

$$\widehat{L}_{d,t}^2 = \frac{\widehat{\theta}_d(t_1, t_3)}{\Delta^{2\widehat{H}_{d,t}}} \quad \text{where} \quad \widehat{\theta}_d(u, v) = \frac{1}{N} \sum_{n=1}^N \left(\widetilde{\nabla^d X}_n(u) - \widetilde{\nabla^d X}_n(v) \right)^2.$$

A natural estimator of the local regularity parameter α_t is then $\hat{\alpha}_t = \hat{\delta} + \hat{H}_{\hat{\delta},t}$. The procedure is summarized in Algorithm 1. A detailed justification and the concentration bounds for these estimators can be found in Maissoro et al. (2024).

```
Algorithm 1: Estimation of the local regularity \alpha_t with differentiable sample paths
```

```
Input: Function \varphi(\lambda); integers M_1, \ldots, M_N; data points (Y_{n,i}, T_{n,i}) generated as in (1), 1 \le i \le M_n, \ 1 \le n \le N

Output: Estimation of \alpha_t = \delta + H_{\delta,t}
\widehat{\lambda} \leftarrow N^{-1}(M_1 + \ldots + M_N), \ d \leftarrow 0
Compute \widehat{H}_{0,t} as in (11)

while \widehat{H}_{d,t} \ge 1 - \varphi(\widehat{\lambda}) do

Estimate the (d+1)-th derivative of the trajectories of \{X_n\}
Calculate \widehat{H}_d using the estimated trajectories of the (d+1)-th derivatives
\operatorname{Set} d \leftarrow d + 1
return d + \widehat{H}_{d,t}
```

4 Adaptive mean and autocovariance functions estimators

We consider a stationary FTS $\{X_n\} \subset \mathbb{L}^p_{\mathcal{C}}$, with $p \geq 4$, defined over I = (0,1]. The mean function is $\mu(t) = \mathbb{E}[X_n(t)], t \in I$, and for $\ell \in \mathbb{N}^*$, its lag- ℓ cross-product and lag- ℓ autocovariance functions are

$$\gamma_{\ell}(s,t) = \mathbb{E}\left[X_{\ell}(s)X_{n+\ell}(t)\right]$$
 and $\Gamma_{\ell}(s,t) = \gamma_{\ell}(s,t) - \mu(s)\mu(t), \quad s,t \in I$

respectively. In this section we propose nonparametric estimates of $\mu(t)$ and $\gamma_{\ell}(s,t)$. Our estimates adapt to the regularity of X and to the best of our knowledge, are the first of this kind in the context of weakly dependent FTS. For simplicity, we assume that the sample paths X_n are not differentiable $(\delta = 0)$, and we simply denote by (H_t, L_t^2) the local regularity parameters at point t. Let (\hat{H}_t, \hat{L}_t^2) be the estimators of (H_t, L_t^2) defined according to (11).

In the independent design case, let $\hat{\lambda} = N^{-1} \sum_{n=1}^{N} M_n$ be the empirical mean of the number of observation times per curve. In both the independent and common design cases, let $\hat{\sigma}^2(t)$ be a consistent estimator of errors' variance $\sigma^2(t)$ at t. A simple choice is

$$\widehat{\sigma}^2(t) := \frac{1}{N} \sum_{n=1}^{N} \frac{1}{2} (Y_{n,i(t)} - Y_{n,i(t)+1})^2,$$

where, for each n, i(t), i(t) + 1 are the indices of the two closest domain points $T_{n,i}$ to t. For each $1 \le n \le N$, we consider the Nadaraya-Watson (NW) estimator of the trajectory X_n ,

$$\widehat{X}_n(t,h) = \sum_{i=1}^{M_n} W_{n,i}(t;h) Y_{n,i}, \qquad W_{n,i}(t;h) = K \left(\frac{T_{n,i} - t}{h}\right) \left[\sum_{k=1}^{M_n} K \left(\frac{T_{n,k} - t}{h}\right)\right]^{-1}, \tag{17}$$

where h is the bandwidth parameter considered in some range \mathcal{H}_N , K is a non-negative, symmetric and bounded kernel with the support in [-1,1], and the convention 0/0 = 0 applies. With at hand the estimates $\widehat{X}_n(t,h)$, we follow the 'smooth first, then estimate' approach and define the estimators for the mean and the lag- ℓ cross-product functions under the form of empirical estimators with the true values of the curves replaced by the smoothed ones.

Before formally defining our adaptive estimators, let us point out that the estimator $\widehat{X}_n(t;h)$ is degenerate if there are no domain points $T_{n,i}$ in [t-h,t+h]. This situation occurs with any smoothing-based method, and is more likely when the curves are sparsely sampled in their domain. When a curve is not observed in the neighborhood of t, this means that it does not carry useful information about $X_n(t)$, and should thus be dropped from the data set when estimating $\mu(t)$ or $\gamma_{\ell}(s,t)$. The neighborhood of t is defined by h. A trade-off must be found between the large bias induced by large h and the large variance resulting from dropping curves when h is small. For this purpose, let $\mathbb{1}\{\cdot\}$ denote the indicator function and

$$\pi_n(t;h) = 1$$
 if $\sum_{i=1}^{M_n} \mathbb{1}\{|T_{n,i} - t| \le h\} \ge 1$, and $\pi_n(t;h) = 0$ otherwise.

The number of curves X_n with at least one observation in the interval [t-h,t+h] is then

$$P_N(t;h) = \sum_{n=1}^{N} \pi_n(t;h).$$

We finally denote the conditional expectation given the M_n and the realizations of T by :

$$\mathbb{E}_{M,T}(\cdot) = \mathbb{E}\left(\cdot \mid M_n, \{T_{n,i}, 1 \leq i \leq M_n\}, 1 \leq n \leq N\right).$$

4.1 Adaptive mean function estimator

There are several contributions to the problem of estimating the mean function in the context of stationary FTS. First, if the curves are fully observed without error, under the $L_{\mathcal{H}}^2 - m$ -approximation assumption, the empirical mean is a \sqrt{N} -consistent estimator as per Hörmann and Kokoszka (2012). A central limit theorem for the empirical mean is also established under cumulant mixing dependence. Sabzikar and Kokoszka (2023) have defined a broad class of models for FTS that can be used to quantify near long-range dependence. They established rates of consistency for the empirical mean function assuming error-free, fully observed sample paths. Recently, authors have been focusing on the case where FTS are discretely sampled with an additive noise. Chen and Song (2015) and Li and Yang (2023) propose a method, based on B-splines, for constructing simultaneous confidence bands for the mean function under physical-dependence and infinite average FTS models, respectively. Their procedures assume an equidistant common design and the mean function is at least continuously differentiable. Rubín and Panaretos (2020) propose a local linear estimator of the mean function when the design is random and when the curves are sparsely observed. They derive asymptotic results assuming a mean function that is twice differentiable and two types of dependence conditions, namely cumulant mixing and strong mixing conditions. We here propose an adaptive nonparametric mean function estimator for irregular mean functions, and derive its asymptotic normality.

Let $t \in I$ be fixed. Our adaptive mean function pointwise estimator is

$$\widehat{\mu}_N^*(t) = \widehat{\mu}_N(t; h_\mu^*) \quad \text{with} \quad \widehat{\mu}_N(t; h) = \frac{1}{P_N(t; h)} \sum_{n=1}^N \pi_n(t; h) \widehat{X}_n(t; h),$$
 (18)

where h_{μ}^{*} is an adaptive, optimal bandwidth. To define the selection rule for h, let

$$R_{\mu}(t; h, H_t, L_t^2, \sigma^2(t)) = L_t^2 h^{2H_t} \mathbb{B}(t; h, 2H_t) + \sigma^2(t) \mathbb{V}_{\mu}(t; h) + \mathbb{D}_{\mu}(t; h) / P_N(t; h), \tag{19}$$

and $R_{\mu}(t;h) := R_{\mu}(t;h,H_{t},L_{t}^{2},\sigma^{2}(t))$, where

$$\mathbb{V}_{\mu}(t;h) = \frac{1}{P_{N}^{2}(t;h)} \sum_{n=1}^{N} \pi_{n}(t;h) c_{n}(t;h) \max_{1 \leq i \leq M_{n}} |W_{n,i}(t;h)|,$$

$$\mathbb{B}(t;h,\alpha) = \frac{1}{P_{N}(t;h)} \sum_{n=1}^{N} \pi_{n}(t;h) c_{n}(t;h) b_{n}(t;h,\alpha), \text{ with } c_{n}(t;h) = \sum_{i=1}^{M_{n}} |W_{n,i}(t;h)|,$$

$$\mathbb{D}_{\mu}(t;h) = \mathbb{E}\left[\left\{X_{0}(t) - \mu(t)\right\}^{2}\right] + 2 \sum_{\ell=1}^{N-1} p_{\ell}(t;h) \mathbb{E}\left(\left\{X_{0}(t) - \mu(t)\right\}\left\{X_{\ell}(t) - \mu(t)\right\}\right),$$
with
$$p_{\ell}(t;h) = \sum_{i=1}^{N-\ell} \frac{\pi_{i}(t;h)\pi_{i+\ell}(t;h)}{P_{N}(t;h)}, \quad b_{n}(t;h,\alpha) = \sum_{i=1}^{M_{n}} \left|\frac{T_{n,i} - t}{h}\right|^{\alpha} |W_{n,i}(t;h)|.$$

The three terms on the right-hand side of (19) can be interpreted as a bias, a stochastic and a penalty term, respectively. Regarding the latter, which is specific to the FDA framework, $\mathbb{D}_{\mu}(t;h)/P_N(t;h)$ increases as h decreases because more curves are excluded from the mean estimation. We will show that $2R_{\mu}(t;h)$ is a sharp bound of the quadratic risk $\mathbb{E}_{M,T}\left[(\widehat{\mu}_N(t;h)-\mu(t))^2\right]$ over a wide grid \mathcal{H}_N of bandwidths. Note that $c_n(t;h)\equiv 1$ in the case of NW estimator with a non-negative kernel. Note also that under the $\mathbb{L}^4_{\mathcal{C}}-m$ -approximation assumption, the autocovariances of the time series $\{X_n(t), n\geq 1\}$ are absolutely summable (see Hörmann and Kokoszka, 2010, Lemma 4.1). This means that, without using any additional information on the FTS model, we can simply take absolute values and bound $\mathbb{D}_{\mu}(t;h)$ by a constant equal to the limit of the series of the absolute values of the autocovariances. For now, we suppose that $\mathbb{D}_{\mu}(t,h)$ is given.

The bandwidth h_{μ}^* is selected to minimize an estimator of $R_{\mu}(t;h)$. More precisely,

$$h_{\mu}^* \in \underset{h \in \mathcal{H}_N}{\operatorname{arg\,min}} \, \widehat{R}_{\mu}(t;h) \qquad \text{with} \quad \widehat{R}_{\mu}(t;h) = R_{\mu}(t;h,\widehat{H}_t,\widehat{L}_t^2,\widehat{\sigma}^2(t)), \tag{20}$$

where \widehat{H}_t , \widehat{L}_t^2 are our local regularity estimators, and $\widehat{\sigma}^2(t)$ is a suitable estimator of the errors variance. We will show that, under mild conditions, $\widehat{R}_{\mu}(t;h)/R_{\mu}(t;h) = 1 + o_{\mathbb{P}}(1)$, uniformly with respect to $h \in \mathcal{H}_N$. As a consequence, the rate of h_{μ}^* will coincide with that of the minimizer of $R_{\mu}(t;h)$. For showing this, and deriving the convergence of $\widehat{\mu}_N^*(t)$, we require the following additional assumptions. For now, we focus on the independent design case. The common design case will be discussed in Section 4.3.

- (H11) The estimator $\widehat{X}_n(t,h)$ is the Nadaraya-Watson estimator with non-negative, symmetric and bounded kernel K, supported in [-1,1]. Moreover, $\inf_{|u| \le 1} K(u) > 0$.
- (H12) The bandwidth set \mathcal{H}_N is a grid of points with at most $(N\lambda)^c$ points, for some c > 0, such that $\max \mathcal{H}_N \to 0$ and $N\lambda \min \mathcal{H}_N / \log(N\lambda) \to \infty$. Moreover, $\log(N) / \log^2(\lambda) \to 0$.
- (H13) Constants $\underline{c}, \overline{c} > 0$ exist such that, for any $N, \underline{c} \leq M/\lambda = M/\mathbb{E}(M) \leq \overline{c}$.
- (H14) The density g of the observation points $T_{n,i}$ is Hölder continuous, and constants $\underline{c}_g, \overline{c}_g$ exist such that $0 < \underline{c}_g \le g(t) \le \overline{c}_g$, $\forall t \in I$.
- (H15) The estimators of $(H_t, L_t^2) \in (0, 1) \times (0, \infty)$ admit concentration bounds as in Theorem 1 and Theorem 2 with $\varphi = (\log \lambda)^{-2}$ and $\psi = (\log \lambda)^{-1}$, respectively.

The condition on a kernel bounded from below (e.g., the uniform kernel) in (H11), and the condition (H13) can be relaxed at the cost of more involved technical arguments. Regarding (H14), if the design density g vanishes at t, the pointwise convergence rate at t of any nonparametric estimator would be degraded, and our assumption prevents this. We conjecture that by construction our risk bound (19) adapts to low design, but we leave the study of this aspect for future work. Finally, since we necessarily have $h > (N\lambda)^{-1}$ for every $h \in \mathcal{H}_N$, and, by the last part of (H12), $(N\lambda)^{-1/\log^2(\lambda)} \to 1$, the assumption (H15) guarantees that replacing the exponent H_t by its estimate does not change the rate of the risk bound. For \widehat{L}_t^2 , which appears as a factor in the risk bound, a slower concentration rate is sufficient.

Theorem 3. Let $t \in I$, and assume that (H1) to (H7), and (H11) to (H15) hold true. Then, we have $h_{\mu}^* = \mathcal{O}_{\mathbb{P}}\{(N\lambda)^{-1/(1+2H_t)}\}$, and the estimator $\widehat{\mu}_N^*(t) = \widehat{\mu}_N(t; h_{\mu}^*)$ defined in (18) and (20) satisfies

$$\widehat{\mu}_N^*(t) - \mu(t) = \mathcal{O}_{\mathbb{P}} \left\{ (N\lambda)^{-\frac{H_t}{1+2H_t}} + N^{-1/2} \right\}.$$

The rate of the optimal bandwidth h_{μ}^* and the rate of convergence of $\widehat{\mu}_N^*(t)$ coincide with those obtained by Golovkine et al. (2023) in the i.i.d. case. Our mean function estimator achieves the minimax rate derived by Cai and Yuan (2011) for the mean function estimation. This convergence rate is slower than the parametric rate $\mathcal{O}_{\mathbb{P}}(N^{-1/2})$ in the sparse regime $(\lambda^{2H_t} \ll N)$, and achieves the parametric rate in the dense regime $(\lambda^{2H_t} \gg N)$. See Zhang and Wang (2016) for the terminology.

We next derive the pointwise asymptotic distribution of our adaptive mean function estimation. Usually, the rate of convergence in distribution for a nonparametric curve estimator is given by the power -1/2 of the effective sample, and the limit has the mean corrected by a bias term. In our context, the effective sample size is expected to be given by $N\lambda$ times the bandwidth. Meanwhile, the rate of convergence of the mean function estimator cannot be faster than the parametric rate $N^{-1/2}$ which corresponds to the ideal situation where all N curves are observed without error at t. In the following we show that the effective sample size is given by $P_N(t;h_N)$ which, by construction, adaptively accounts for the two aspects.

In a functional data context, the regularity of the mean function is necessarily equal to or larger than that of the sample paths. As a consequence, the minimax optimal rates for the mean function estimation are given by the sample path regularity, see Cai and Yuan (2011). Hence, from the minimax optimality perspective, the rate of convergence in distribution for a mean function estimator has to depend on H_t . Assuming a higher regularity than the true one makes the convergence in distribution break down, as the bias term will tend to infinity.

Theorem 4. Let $t \in I$ and assume that (H1) to (H8) and (H11) to (H15) hold true. Let $h_N \in \mathcal{H}_N$, $N \ge 1$, such that

$$(N\lambda)^{1/(2H_t+1)}h_N \to 0.$$
 (21)

Moreover.

$$\frac{\sigma^2(t)}{P_N(t;h_N)} \sum_{n=1}^N \pi_n(t;h_N) \left\{ \sum_{i=1}^{M_n} W_{n,i}^2(t;h_N) \right\} \stackrel{\mathbb{P}}{\longrightarrow} \Sigma(t) \in [0,\infty),$$

and

$$\operatorname{Var}_{M,T}\left(\frac{1}{\sqrt{P_N(t;h)}}\sum_{n=1}^N \pi_n(t;h)\{X_n(t)-\mu(t)\}\right) \stackrel{\mathbb{P}}{\longrightarrow} \mathbb{S}_{\mu}(t) \in (0,\infty).$$

Then
$$\sqrt{P_N(t;h_N)} \left\{ \widehat{\mu}_N(t;h_N) - \mu(t) \right\} \stackrel{d}{\longrightarrow} \mathcal{N} \left(0, \mathbb{S}_{\mu}(t) + \Sigma(t) \right).$$

Condition (21) makes the bias term negligible and thus avoids the usual mean correction used in the nonparametric regression. In the dense regime case, if in addition $\lambda h_N \to \infty$, then $\Sigma(t) = 0$ and the $\widehat{\mu}_N(t;h_N)$ has the same asymptotic distribution as the infeasible empirical mean function estimator obtained with $X_i(t)$, $1 \le i \le N$. As expected, in the sparse regime case, the rate of convergence in distribution, given by $\mathbb{E}[P_N(t;h_N)]^{-1/2}$, is slower than $N^{-1/2}$. Moreover, in this case $\Sigma(t) = \sigma^2(t)$ and $\mathbb{S}_{\mu}(t) = \operatorname{Var}(X(t))$.

4.2 Adaptive autocovariance function estimator

The nonparametric estimation of the lag- ℓ autocovariance function with $\ell \geq 1$ seems less explored in the literature. Kokoszka et al. (2017) consider the case of fully observed, error-free sample paths and derive asymptotic results for the empirical autocovariance functions. Zhong and Yang (2023) consider $MA(\infty)$ FTS observed with error over a fixed grid of design points, and use splines to estimate the sample paths. Their grid size corresponds to a dense regime and allows then to show that the empirical lag- ℓ autocovariance function constructed from the smoothed curves is asymptotically equivalent to the infeasible one obtained from the true sample paths. We propose here a nonparametric estimator of the lag- ℓ autocovariance function, $\ell \geq 1$, with independent or common design, in a sparse or dense regime, and which adapts to the regularity of the process generating the FTS.

Let $s, t \in I$, and ℓ be an integer greater than or equal to 1. Let

$$P_{N,\ell}(s,t;h) = \sum_{n=1}^{N-\ell} \pi_n(s;h)\pi_{n+\ell}(t;h),$$
(22)

be the number of pairs $(X_n, X_{n+\ell})$ with at least one pair $(T_{n,i}, T_{n+\ell,k})$ in the rectangle $[s-h, s+h] \times [t-h, t+h]$. The adaptive lag- ℓ cross-product kernel estimator of $\gamma_{\ell}(s,t) = \mathbb{E}[X_n(s)X_{n+\ell}(t)]$ is $\widehat{\gamma}_{N,\ell}^*(s,t) = \widehat{\gamma}_{N,\ell}(s,t;h_{\gamma}^*)$, with

$$\widehat{\gamma}_{N,\ell}(s,t;h) = \sum_{n=1}^{N-\ell} \frac{\pi_n(s;h)\pi_{n+\ell}(t;h)}{P_{N,\ell}(s,t;h)} \widehat{X}_n(s;h) \widehat{X}_{n+\ell}(t;h), \tag{23}$$

where $\widehat{X}_n(s;h)$ and $\widehat{X}_{n+\ell}(t;h)$ are NW estimators of $X_n(s)$ and $X_{n+\ell}(t)$, respectively. The selected bandwidth is a data-driven, optimal bandwidth defined as

$$h_{\gamma}^* \in \underset{h \in \mathcal{H}_N}{\operatorname{arg \, min}} \ \widehat{R}_{\gamma}(s, t; h),$$
 (24)

where $\widehat{R}_{\gamma}(s,t;h)$ is the estimate of

$$R_{\gamma}(s,t;h) = 3\nu_{2}^{2} (X_{1+\ell}(t)) L_{s}^{2} h^{2H_{s}} \mathbb{B}(s|t;h,2H_{s},0) + 3\nu_{2}^{2} (X_{1}(s)) L_{t}^{2} h^{2H_{t}} \mathbb{B}(t|s;h,2H_{t},\ell)$$

$$+ 3 \left\{ \sigma^{2}(s)\nu_{2}^{2} (X_{1+\ell}(t)) \mathbb{V}_{\gamma,0}(s,t;h) + \sigma^{2}(t)\nu_{2}^{2} (X_{1}(s)) \mathbb{V}_{\gamma,\ell}(s,t;h) \right\}$$

$$+ 3\sigma^{2}(s)\sigma^{2}(t) \mathbb{V}_{\gamma}(s,t;h) + \mathbb{D}(s,t;h) / P_{N,\ell}(s,t;h),$$

$$(25)$$

where for any h > 0, $\alpha > 0$, and any integer $\ell' \geq 0$

$$\mathbb{B}(t|s;h,\alpha,\ell') = \sum_{n=1}^{N-\ell} \frac{\pi_n(s;h)\pi_{n+\ell}(t;h)}{P_{N,\ell}(s,t;h)} b_{n+\ell'}(t;h,\alpha), \quad b_n(t;h,\alpha) = \sum_{i=1}^{M_n} \left| \frac{T_{n,i} - t}{h} \right|^{\alpha} W_{n,i}(t;h),$$

$$\mathbb{V}_{\gamma,\ell'}(s,t;h) = \frac{1}{P_{N,\ell}(s,t;h)} \sum_{n=1}^{N-\ell} \frac{\pi_n(s;h)\pi_{n+\ell}(t;h)}{P_{N,\ell}(s,t;h)} \max_{1 \le i \le M_{n+\ell'}} W_{n+\ell',i}(t;h),$$

$$\mathbb{V}_{\gamma}(s,t;h) = \frac{1}{P_{N,\ell}(s,t;h)} \sum_{n=1}^{N-\ell} \frac{\pi_n(s;h)\pi_{n+\ell}(t;h)}{P_{N,\ell}(s,t;h)} \max_{1 \le i \le M_n} W_{n,i}(s;h) \max_{1 \le k \le M_{n+\ell}} W_{n+\ell,k}(t;h),$$

$$\mathbb{D}(s,t;h) = \mathbb{E}(X_0 \otimes X_{\ell} - \gamma_{\ell})^2(s,t) + 2\sum_{k=1}^{N-\ell-1} p_k(s,t;h) \mathbb{E}(X_0 \otimes X_{\ell} - \gamma_{\ell})(X_k \otimes X_{k+\ell} - \gamma_{\ell})(s,t),$$
where
$$p_k(s,t;h) = \sum_{i=1}^{N-k-\ell} \frac{\pi_i(s;h)\pi_{i+k}(s;h)\pi_{i+\ell}(t;h)\pi_{i+\ell+k}(t;h)}{P_{N,\ell}(s,t;h)}.$$

Here, for any f and g real-valued functions, $(f \otimes g)(s,t) = f(s)g(t)$.

We will show that $2R_{\gamma}(s,t;h)$ is a sharp bound of the quadratic risk $\mathbb{E}_{M,T}\{\widehat{\gamma}_{\ell}(s,t;h) - \gamma_{\ell}(s,t)\}^2$, on a grid \mathcal{H}_N of bandwidths. Like for the mean function estimation, the feasible bound $\widehat{R}_{\gamma}(s,t;h)$ is obtained by replacing H, L^2 and σ^2 values by the estimates introduced above. Moreover, the variances $\nu_2^2(X_1(s))$ and $\nu_2^2(X_{1+\ell}(t))$ are simply obtained as empirical variances of the presmoothing estimator $\{\widetilde{X}_n\}$ from Section 3.1. Concerning $\mathbb{D}(s,t;h)$, let us first note that under the $\mathbb{L}^4_{\mathcal{C}}$ -m-approximation assumption of the process $\{X_n, n \geq 1\}$, the autocovariances of the series $\{X_n \otimes X_{n+\ell}(s,t), n \geq 1\}$ are absolutely summable. Similarly to mean estimation, this means that we can simply take absolute values and bound $\mathbb{D}(s,t;h)$ by a constant. Details are provided in Lemma 14. For now, we assume that $\mathbb{D}(s,t;h)$ is given.

We focus on the case of independent design, the case of common design is discussed in Section 4.3. To derive the asymptotic result for h_{γ}^* and $\widehat{\gamma}_{N,\ell}^*(s,t)$, we add the following assumption on the bandwidth range.

(H16)
$$N(\lambda \min \mathcal{H}_N)^2 / \log(N\lambda) \longrightarrow \infty$$
.

Theorem 5. Assume the conditions (H1) to (H6), (H7) for $p \ge 8$, (H11) to (H14), (H15) for $s, t \in I$, and (H16) hold true. Moreover, assume that a constant $\mathfrak{C} > 0$ exists such that

$$\mathbb{E}(X(u) - X(v))^4 \le \mathfrak{C}\left[\mathbb{E}(X(u) - X(v))^2\right]^2, \qquad \forall u, v \in I$$

Let $H(s,t) = \min\{H_s, H_t\}$. Then,

$$h_{\gamma}^{*} = O_{\mathbb{P}}\left(\max\left\{(N\lambda^{2})^{-\frac{1}{2\{H(s,t)+1\}}}, (N\lambda)^{-\frac{1}{2H(s,t)+1}}\right\}\right),$$

and

$$\widehat{\gamma}_{N,\ell}^*(s,t) - \gamma_{\ell}(s,t) = \mathcal{O}_{\mathbb{P}}\left((N\lambda^2)^{-\frac{H(s,t)}{2\{H(s,t)+1\}}} + (N\lambda)^{-\frac{H(s,t)}{2H(s,t)+1}} + N^{-1/2} \right).$$

Let us note that

$$(N\lambda^2)^{-\frac{1}{2\{H(s,t)+1\}}} \gg (N\lambda)^{-\frac{1}{2H(s,t)+1}} \quad \Longleftrightarrow \quad \lambda^{2H(s,t)} \ll N,$$

and

$$(N\lambda)^{-\frac{H(s,t)}{2H(s,t)+1}} \ll N^{-1/2} \quad \Longleftrightarrow \quad \lambda^{2H(s,t)} \gg N.$$

As a consequence, in the 'sparse' regime (i.e., $\lambda^{2H(s,t)} \ll N$),

$$\max\left\{\left|\widehat{\mu}_{N}^{*}(s) - \mu(s)\right|, \left|\widehat{\mu}_{N}^{*}(t) - \mu(t)\right|\right\} = o_{\mathbb{P}}\left(\left|\widehat{\gamma}_{N,\ell}^{*}(s,t) - \gamma_{\ell}(s,t)\right|\right).$$

Moreover, the convergence rates of $\widehat{\gamma}_{N,\ell}^*(s,t)$, $\widehat{\mu}_N^*(s)$ and $\widehat{\mu}_N^*(t)$ are all slower than the parametric rate $O_{\mathbb{P}}(N^{-1/2})$. In the 'dense' regime $(i.e., \lambda^{2H(s,t)} \gg N)$, the three estimators attain the parametric rate. As a consequence, the estimator $\widehat{\Gamma}_{N,\ell}^*(s,t) = \widehat{\gamma}_{N,\ell}^*(s,t) - \widehat{\mu}_N^*(s)\widehat{\mu}_N^*(t)$ of the autocovariance function estimator $\Gamma_\ell(s,t)$ has the same convergence rate as $\widehat{\gamma}_{N,\ell}^*(s,t)$.

The pointwise convergence rate for the lag- ℓ autocovariance function, obtained in Theorem 5, coincides with the pointwise rate for the estimation of the covariance function, as obtained by Golovkine et al. (2023) in the i.i.d. case. This rate is given by the lowest regularity exponent H at s and t.

4.3 The common design case

As noted by Golovkine et al. (2023), the local bandwidth selection rules defined in (20) and (24) can be used for the mean and covariance function estimation, with both independent and common design. In the case of common design, where $T_{n,i} \equiv T_i$, $1 \le i \le \lambda$, the indicators $\pi_n(t;h)$ no longer depend on n, and they are all equal either to 0 or 1. That means that h^*_{μ} and h^*_{γ} are automatically chosen in the set of admissible bandwidths where the $\pi_n(t;h)$ are all equal to 1. That also means that the penalty terms $\mathbb{D}_{\mu}(t;h)/P_N(t;h)$ and $\mathbb{D}(s,t;h)/P_{N,\ell}(s,t;h)$ can be removed from the risk bounds, because they are constant on the range of admissible bandwidth values, and the risk bounds minimization is constrained to the admissible set. If the common design is equidistant, h cannot be smaller than $1/\lambda$. For both mean and autocovariance functions, two cases can occur: the minimum of the risk bound without the penalty term is attained in the interior of the admissible set of h (dense regime case), or on the left boundary where the bias term will be larger than the variance term (sparse regime case). Thus, our kernel smoothing automatically selects between linear interpolation and smoothing by choosing the optimal bandwidth in a data-driven manner. This is illustrated in our real data analysis for the mean function estimation. As a consequence of these facts, we can deduce the following result for which the justification is obvious and is thus omitted.

Theorem 6. Assume that $T_{n,i}$ belong to a common design as in condition (H3).

- 1. Assume that the conditions of Theorem 3 are satisfied and $\widehat{\mu}_N^*(t) = \widehat{\mu}_N(t; h_\mu^*)$ with h_μ^* defined as in (20). Then, $\widehat{\mu}_N^*(t) \mu(t) = \mathcal{O}_{\mathbb{P}}(\lambda^{-H_t} + N^{-1/2})$.
- 2. Assume that the conditions of Theorem 5 are satisfied and $\widehat{\gamma}_{N,\ell}^*(s,t) = \widehat{\gamma}_{N,\ell}(s,t;h_{\gamma}^*)$ with h_{γ}^* defined as in (24). Then, $\widehat{\gamma}_{N,\ell}^*(s,t) \gamma_{\ell}(s,t) = \mathcal{O}_{\mathbb{P}}(\lambda^{-H(s,t)} + N^{-1/2})$.

5 Numerical study

This section presents a Monte Carlo study and an application to daily voltage curves from the Individual Household Electricity Consumption dataset (Hebrail and Berard, 2012). The results were obtained using an R package which is publicly available at https://github.com/hmaissoro. The Epanechnikov kernel $(K(u) = (3/4)(1 - u^2))$ for $|u| \le 1$, and 0 otherwise) was used in all experiments.

5.1 Simulation setting

We consider three types of FTS $\{X_n\}$ and investigate the effectiveness of our methods in the case of non-differentiable sample paths with different local regularity exponents. The three types of FTS that are considered are versions of a FAR(1) process with an associated innovation process $\{\xi_n\}$,

$$X_n(u) = \mu(u) + \int_0^1 \psi(u, s)(X_{n-1}(s) - \mu(s))ds + L_t \xi_n(u), \tag{26}$$

where $\mu(t) = 4\sin(3\pi t/2)$, $\psi(u,s) = \kappa \exp(-(u+2s)^2)$ and the constant κ is chosen so that the operator norm $\|\cdot\|_{\infty}$ of the integral operator defined by $\psi(u,s)$ is equal to 0.5, while $L_t = 2$. A series of 100 burn-in steps are used to initialize (26).

The simulation results we present here are obtained with the series $\{X_n\}$ generated in what we call **FTS Model 2**: $\{X_n\}$ is a FAR(1) as in (26), with $\{\xi_n\}$ independently generated from a MfBm with a logistic Hurst index function (see Figure 1). **FTS Model 1** is a version of **FTS Model 2** with a constant Hurst index H_t instead of the logistic one, while **FTS Model 3** is another version of **FTS Model 2** with the mean function $\mu(t)$ and the function $\psi(u, s)$ learned from the daily voltage of the Individual Household Electricity Consumption dataset (Hebrail and Berard, 2012). The results obtained with **FTS Model 1** and **3**, as well as details of the setups of these models, are presented in Maissoro et al. (2024).

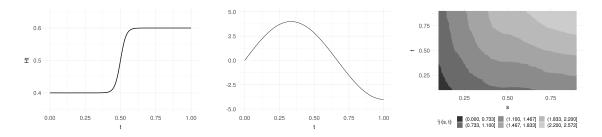


Figure 1: Simulation parameters. Left: Logistic local exponent function H_t used in FTS Model 2 and 3. Middle: The mean function μ used in FTS Model 1 and 2. Right: The empirical approximation of the lag-1 autocovariance function $\gamma_1(s,t)$ obtained from a large sample in FTS Model 2 when $\mu \equiv 0$.

To obtain the data points according to (1), the integers M_n are randomly generated uniformly between 0.8λ and 1.2λ , while the $\{T_{n,i}\}$ are uniformly distributed over (0,1]. The errors $\varepsilon_{n,i}$ are Gaussian with constant variance $\sigma^2 = 0.25^2$. We consider $(N,\lambda) \in \{(150,40), (1000,40), (400,300), (1000,1000)\}$. For each setup, we generate R = 400 independent series.

5.2 Local regularity estimation

Our approach for the estimation of H_t and L_t^2 depends on two tuning parameters: the window length Δ used in (8), and the presmoothing bandwidth used in (9). The presmoothing bandwidth is selected by a cross-validation procedure described in Maissoro et al. (2024). Concerning Δ , Theorems 1 and 2 propose the choice $\Delta = \exp\left(-(\log \lambda)^{\gamma}\right)$ for some $\gamma \in (0,1)$. On the basis of extensive simulations, for which the details are provided in Maissoro et al. (2024), we set $\gamma = 1/3$. Figure 2 shows the boxplots of \hat{H}_t and \hat{L}_t^2 defined in (11) for the four pairs (N,λ) at four points $t \in I = (0,1]$. The bias of the regularity parameters estimates decreases as λ increases, and the boxplot are more concentrated as N increases. Overall, the local regularity estimators show good finite sample performance.

5.3 Mean function estimation

Our adaptive 'smooth first, then estimate' estimator of the mean function is constructed with the bandwidth h_{μ}^* defined as in (20), obtained by minimizing the estimated bound $2\hat{R}_{\mu}(t;h)$ of the pointwise quadratic risk. Instead of the dependence coefficient $\mathbb{D}_{\mu}(t;h)$, we simply consider

$$\begin{split} \overline{\mathbb{D}}_{\mu}(t;h) &= \frac{1}{N} \sum_{n=1}^{N} \left\{ \widetilde{X}_{n}(t) - \widehat{\nu}_{1}(X(t)) \right\}^{2} \\ &+ 2 \sum_{\ell=1}^{N-1} \frac{1}{N-\ell} \left| \sum_{n=1}^{N-\ell-1} \left\{ \widetilde{X}_{n}(t) - \widehat{\nu}_{1}(X(t)) \right\} \left\{ \widetilde{X}_{n+\ell}(t) - \widehat{\nu}_{1}(X(t)) \right\} \right|, \end{split}$$

with $\{\widetilde{X}_n\}$ the presmoothed curves as defined in (9) and $\widehat{\nu}_1(X(t))$ their empirical mean at t. Figure 3 presents the average of the risk function $\widehat{R}_{\mu}(t;h)$ over 400 independent time series generated according to FTS Model 2, with four setups (N,λ) . The plots provide evidence that $h \to R_{\mu}(t;h)$ is a convex function which converges to zero as N and λ become larger.

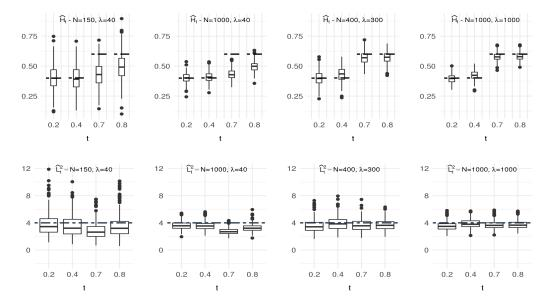


Figure 2: Boxplots of R = 400 pointwise estimates of \widehat{H}_t and \widehat{L}_t^2 , for $t \in \{0.2, 0.4, 0.7, 0.8\}$ and four pairs (N, λ) , in FTS Model 2. The dashed horizontal lines indicate the true values of H_t and L_t^2 .

Table 1 shows the bias and standard deviation of the estimates of $\widehat{\mu}_N^*(t) = \widehat{\mu}_N(t; h_\mu^*)$ obtained for functional time series generated according to the FTS Model 2. As expected the bias and the variance decrease as $N, \lambda \to \infty$. The estimated standard deviations increase as t increases, which may be surprising given that the sample paths become smoother to the right of the domain I. However, larger t also means larger $\operatorname{Var}(X_t)$ (see Maissoro et al., 2024, for the variance plot), and the consequence is less precise estimates of the mean. Finally, we study the asymptotic distribution of $\widehat{\mu}_N^*(t)$. The Q-Q plots in Figure 4 show that the Gaussian limit, as stated in Theorem 4, is an accurate approximation. Indeed, we notice that the distribution of $P_N(t;h_N)^{1/2}\{\widehat{\Sigma}(t)+\widehat{\mathbb{S}}_{\mu}(t)\}^{-1/2}\{\widehat{\mu}_N(t;h_N)-\mu(t)\}$ is close to the standard normal distribution for all (N,λ) considered. The estimates $\widehat{\Sigma}(t)$ and $\widehat{\mathbb{S}}_{\mu}(t)$ are defined in Maissoro et al. (2024).

We conclude this section with a comparison with the procedure of Rubín and Panaretos (2020), procedure referred to as RP20, in the context of the FTS Model 2. A similar comparison in the context of the FTS Model 3 can be found in Maissoro et al. (2024). Rubín and Panaretos (2020) proposed a locally linear estimator of the mean function, which we denote by $\hat{\mu}_{RP}$, in sparsely observed settings. Their bandwidth is selected by K-fold cross-validation using the Bayesian optimisation algorithm implemented in MATLAB. The implemented procedure is such that the observations times $\{T_{ij}\}$ are randomly sampled over a regular discrete grid of 241 points. In addition, since the implementation of K-fold cross-validation is time consuming, a projection on a B-spline basis is proposed for dimension

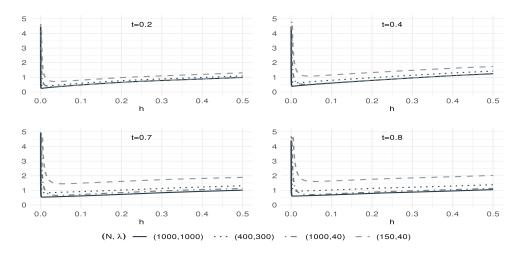


Figure 3: Empirical average of the risk function $\widehat{R}_{\mu}(t;h)$ at $t \in \{0.2, 0.4, 0.7, 0.8\}$ over 400 independent functional time series generated according to FTS Model 2, with four setups (N, λ) .

			t = 0.2		t = 0.4		t = 0.7		t = 0.8	
	N	λ	Bias	Sd	Bias	Sd	Bias	Sd	Bias	Sd
Ì	150	40	0.0056	0.2079	0.0112	0.2692	0.0329	0.3259	0.0497	0.3417
	1000	40	0.0005	0.0883	-0.0062	0.1139	0.0119	0.1353	0.0213	0.1425
	400	300	0.0074	0.1283	0.0049	0.1626	0.0119	0.1944	0.0150	0.2044
	1000	1000	-0.0020	0.0849	0.0004	0.1094	-0.0003	0.1301	0.0003	0.1369

Table 1: Bias and standard deviation (Sd) of the mean function estimates obtained from 400 independent time series generated in the FTS Model 2.

reduction in the Bayesian optimisation. In Figure 5 we present the boxplots of the selected bandwidths according to RP20's global approach and to our local approach. The selected bandwidths have comparable sizes in almost all setups (N, λ) . As expected from the increasing shape of the function H, our local bandwidths are smaller for t in the first half of I and increase as t gets closer to 1. Table 2 shows the ratio of the Monte-Carlo estimates of the Mean Square Error (MSE) of our mean function estimator and the RP20's local linear estimator. Although the ratio is close to 1, our estimator shows slightly better performance (ratio less than 1) in almost all setups.

N	λ	t = 0.2	t = 0.4	t = 0.7	t = 0.8			
150	40	0.9689	0.9321	0.9520	0.9537			
1000	40	0.9710	0.9414	0.9228	0.9208			
400	300	1.0131	0.9716	0.9959	0.9867			
1000	1000	0.9914	1.0015	0.9917	0.9949			

Table 2: MSE ratio for our mean estimator and RP20; results from 400 series generated in FTS Model 2.

5.4 Autocovariance function estimation

To focus on the specific aspects related to the estimation of the lag- ℓ autocovariance function, we consider series generated as in FTS Model 2 but with the mean function set equal to zero. We set $\ell=1$. An accurate approximation of $\gamma_1(s,t)=\mathbb{E}[X_s^{(n)}X_t^{(n-1)}]$ is shown in Figure 1 (see Maissoro et al., 2024, for details). In this case, $\widehat{\Gamma}_{N,1}^*(s,t)=\widehat{\gamma}_{N,1}(s,t;h_\gamma^*)$, with $\widehat{\gamma}_{N,1}(s,t;h)$ defined in (23) and the bandwidth h_γ^* obtained from (24). Further details on the optimization in (24) are given in Maissoro et al. (2024). The results of the estimation of the lag-1 autocovariance function for two setups (N,λ) are presented in the Table 3. Larger Sd values occur for smaller N and/or for points (s,t) with larger values of $\gamma_1(s,t)$.

5.5 Real data analysis

Predicting electrical energy consumption is essential for planning electricity production and significantly reduces the problems of storage and overproduction. A key step in this objective is to be able

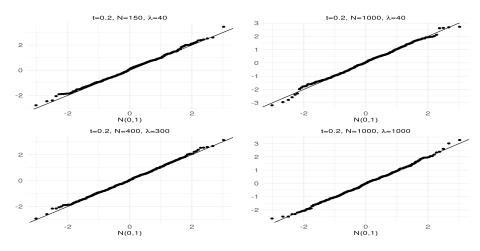


Figure 4: Normal Q-Q plots of $\sqrt{P_N(t;h_N)} \left(\widehat{\mu}_N(t;h_N) - \mu(t)\right) / \sqrt{\widehat{\mathbb{S}}_{\mu}(t) + \widehat{\Sigma}(t)}$ at t=0.2, with $h_N=\{h_{\mu}^*\}^{1.1}$. Results obtained with 400 independent time series generated in the FTS Model 2.

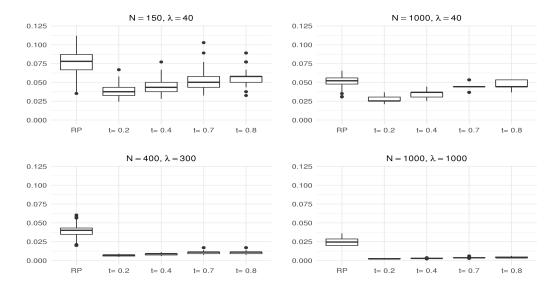


Figure 5: Bandwidths selected by RP20 (left boxplot) and by our local approach for the mean estimation at $t \in \{0.2, 0.4, 0.7, 0.8\}$; results from 400 independent series generated in the FTS Model 2.

to accurately estimate the evolution of the electricity production parameters (such as the voltage), and functional time series are an effective approach for this purpose. To illustrate, we consider the data provided by the Individual Household Electricity Consumption dataset from the UC Irvine Machine Learning Repository (Hebrail and Berard, 2012). It contains various measurements of electricity consumption in a household near Paris, with a sampling rate of one minute from December 2006 to November 2010. The data of interest here are 1358 voltage curves with a common design of 1440 points (corresponding to minute-by-minute observations), normalized so that I=(0,1]. There are about 5.8% daily curves missing from the dataset, but we decided to neglect the missingness effect and consider the series as complete.

Figure 6 shows the estimates of the daily mean voltage curve with our procedure and the procedure RP20, on the grid of 1440 points. We have considered the full series (N=1358) and a sub-series of N=50 consecutive curves from a period with no missing days. As expected, our estimate is more irregular than that obtained by the Rubín and Panaretos (2020) procedure. It is worth noting that when N=1358, for most of the 1440 points over the fixed grid, our optimal bandwidth leads to degenerate smoothing using only one data point, which is equivalent to interpolation. This is no longer the case when N=50, where the larger bandwidths lead to smoothing using up to 18 data points. In other words, our adaptive procedure automatically chooses between the interpolation and

		(s,t) = (0.2, 0.4)		(s,t) = (0.4, 0.7)		(s,t) = (0.7, 0.8)		(s,t) = (0.8, 0.2)	
N	λ	Bias	Sd	Bias	Sd	Bias	Sd	Bias	Sd
150	40	0.0019	0.3359	0.0307	0.5193	0.0371	0.6675	0.0102	0.4058
1000	40	0.0052	0.1303	-0.0004	0.1893	0.0026	0.2398	0.0126	0.1568

Table 3: Bias and standard deviation (Sd) of the lag-1 cross-product function $\gamma_1(s,t)$ estimation in FTS Model 2 when $\mu \equiv 0$; results obtained from 400 independent series.

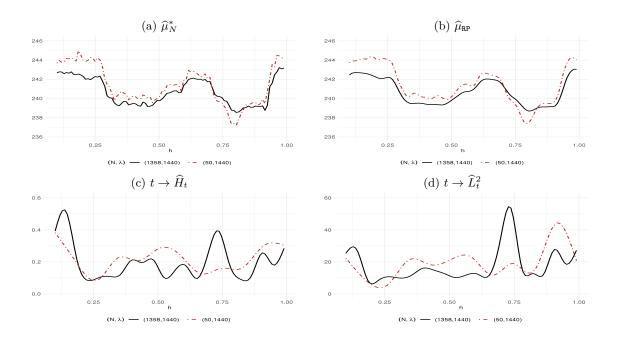


Figure 6: Estimation of the mean function with our procedure and with RP20 for the daily voltage curves, N=1358 (solid black lines) and N=50 (dotted red lines): (a) the estimation of μ with our procedure; (b) the estimation of μ with RP20; (c) and (d) the estimations of the local regularity parameters.

smoothing in the common design setting. In the common design with sparsely sampled curves (i.e., when $\lambda^{2H_t} \ll N$) interpolation is minimax rate optimal (see Cai and Yuan, 2011). In our application the number of design points per curve and the full time series length are comparable (1440 versus 1358), and H_t is much less than 1/2 for almost all t, suggesting a sparse regime that our adaptive mean estimation approach automatically detects. With N=50, the setup is one of densely sampled curves, and our bandwidth is automatically chosen accordingly.

6 Conclusions

We have studied a notion of local regularity for the process generating the sample paths of a stationary, weakly dependent functional time series (FTS). The paths are observed with heteroscedastic errors on discrete sets of design points, which may be fixed or random. The weak dependence condition we consider is satisfied by a large panel of FTS. Using a Nagaev-type inequality, we derive bounds on the concentration of the regularity estimators. Using the regularity estimators, adaptive mean and autocovariance function nonparametric estimators are proposed. The estimators adapt to the regularity of the process and to the nature of the design (sparse versus dense, independent versus common). They are simple 'first smooth, then estimate' procedures where the kernel estimates of the sample paths are constructed with optimal plug-in local bandwidths. The bandwidths realize the minima of explicit pointwise risk bounds for the mean and autocovariance functions estimators, respectively. We also prove the pointwise asymptotic normality of the mean estimator, a result which permits the construction of honest confidence intervals for non-differentiable mean functions. The study could be extended to other types of dependence, aiming at proving uniform convergence for the mean and (auto)covariance functions, or permitting for informative design (see Weaver et al., 2023).

Such extensions are left for future work.

A Technical lemmas

A.1 $\mathbb{L}^p - m$ -approximability

Let us introduce some additional notations: $(f \otimes g)(s,t) = f(s)g(t), \forall s,t \in I \text{ and } \ell \in \mathbb{Z}$. Meanwhile, the tensor product \circ is defined as $(X_n \circ Y_n)(g) = \langle Y_n, g \rangle_{\mathcal{H}} X_n$, for all $X_n, Y_n, g \in \mathcal{C}$. Recall that $\mathcal{L} = \mathcal{L}(\mathcal{C}, \mathcal{C})$ is the space of bounded linear operators on $\mathcal{C}(I)$ equipped with the sup-norm. The proofs of the following lemmas are given in Maissoro et al. (2024).

Lemma 2. Let $\{X_n\}$, $\{Y_n\}$ be $\mathbb{L}^p_{\mathcal{C}}$ – m-approximable sequences, for some $p \geq 4$. Define:

- $Z_n^{(1)} = A(X_n)$, where $A \in \mathcal{L}$; and $Z_n^{(6)} = X_n \otimes X_{n+\ell}$, where here $\{X_n\}$ is $\mathbb{L}_{\mathcal{C}}^p m$ -approximable for some $p \geq 8$.
- $Z_n^{(2)} = X_n + Y_n$; $Z_n^{(3)} = X_n Y_n$; $Z_n^{(4)} = \langle X_n, Y_n \rangle_{\mathcal{H}} \in \mathbb{R}$; and $Z_n^{(5)} = X_n \circ Y_n \in \mathcal{L}$.

Then $\{Z_n^{(1)}\}$, $\{Z_n^{(2)}\}$ are $\mathbb{L}_{\mathcal{C}}^p - m$ -approximable in \mathcal{C} , $\{Z_n^{(6)}\}$ is $\mathbb{L}_{\mathcal{C}}^{p/2} - m$ -approximable in \mathcal{C} and its $\mathbb{L}_{\mathcal{C}}^{p/2} - m$ -approximation is $X_n^{(m)} \otimes X_{n+\ell}^{(m+\ell)}$. If X_n and Y_n are independent, then $\{Z_n^{(3)}\}$, $\{Z_n^{(4)}\}$ and $\{Z_n^{(5)}\}$ are $\mathbb{L}^p - m$ -approximable in their respective spaces.

Lemma 3. Let $\{X_n\}$ be a $\mathbb{L}^p_{\mathcal{C}}$ - m-approximable sequence. Let $s, t \in I$, $t \neq s$, and let c be a constant. Define $F_n = X_n(t)$ and $G_n = (X_n(s) - X_n(t))^2 + c$. Then $\{F_n\} \subset \mathbb{R}$ is $\mathbb{L}^p - m$ -approximable in \mathbb{L}^p and $\{G_n\} \subset \mathbb{R}$ is $\mathbb{L}^{p/2} - m$ -approximable in $\mathbb{L}^{p/2}$.

A.2 Study of $\widehat{\theta}(u, v)$

Below (H_t, L_t^2) is a short notation for $(H_{0,t}, L_{0,t}^2)$. The local regularity estimators are built as estimators of the proxy quantities \widetilde{H}_t and \widetilde{L}_t^2 . The concentration of our estimators will thus depend, on the one hand, on the accuracy of the proxies, and on the other hand, on the concentration of the proxies' estimators based on the quantities $\widehat{\theta}(u,v)$ defined in (10). We first investigate these aspects before proving Theorems 1 and 2.

Lemma 4 (Proxies accuracy). Let $t \in J$.

- 1. For any $\varphi \in (0,1)$ and $0 < \Delta \leq \Delta_{0,0}$ such that $4\Delta^{2\beta_0}S_0^2 < L_t^2\log(2)\varphi$, we have $|\widetilde{H}_t H_t| < \varphi/2$.
- 2. Let $H \in (0,1]$ such that $|H H_t| < \varphi < 1$. For any $\psi \in (0,1)$ and $0 < \Delta \le \Delta_{0,0}$ such that $S_0^2 \Delta^{2\beta_0 2\varphi} < \psi/3$, we have $\Delta^{-2H} |\theta(t_1, t_3) L_t \Delta^{2H_t}| < \psi/3$.

To study the properties of $\widehat{\theta}(u,v)$, we use the Nagaev-type inequality for sums of dependent random variables, see Liu et al. (2013). When dealing with real-valued variables, the dependence measure used under the \mathbb{L}^p-m -approximability assumption is slightly more restrictive that the functional dependence measure, as defined in Wu (2005, Definition 1). Lemma 5 below, a version of Liu et al. (2013, Theorem 2), states a Nagaev-type inequality as we will use for our study. The proof is provided in Maissoro et al. (2024). Let $\{U_n\}$ be a sequence of real-valued random variables, and let $S_N^* = \max\{|S_n|, n=1,\ldots,N\}$, where $S_n = U_1 + \cdots + U_n$.

Lemma 5 (Nagaev inequality). Let $\{U_n\} \subset \mathbb{R}$ be stationary, $\mathbb{L}^p - m$ -approximable,

$$\mathbb{E}(U_n) = 0, \quad and \ \ \upsilon := \sum_{m=1}^{\infty} \left(m^{p/2-1} \nu_{m,p}^p \right)^{1/(p+1)} < \infty \quad \text{where } \nu_{m,p} = \nu_p \left(U_m - U_m^{(m)} \right).$$

Then

$$\mathbb{P}\left(S_N^* \geq \varepsilon\right) \leq c_p \frac{N}{\varepsilon^p} \left(\upsilon^{p+1} + \|U_1\|_p^p \right) + c_p' \exp\left(-\frac{c_p \varepsilon^2}{N \upsilon^{2+2/p}} \right) + 2 \exp\left(-\frac{c_p \varepsilon^2}{N \|U_1\|_2^2} \right),$$

where $c_p = 29p/\log(p)$ and c'_p are two positives constants.

We now study the concentration of $\widehat{\theta}(u,v)$ and $\widehat{\theta}(u,v)/\theta(u,v)$.

Lemma 6. Assume the conditions of Theorem 1 hold true. Let $u, v \in J$, $u \le t \le v$, be such that $\Delta/2 \le |u-v| \le \Delta$ and let $\eta_0 = \eta_0(\lambda) = 8\left(2\sqrt{\overline{a_0}} + \sqrt{R_2(\lambda)}\right)\sqrt{R_2(\lambda)}$. For any $\kappa > 0$, define the probabilities

$$p_0^+(u,v;\kappa) = \mathbb{P}\left[\widehat{\theta}(u,v) > (1+\kappa)\theta(u,v)\right], \quad p_0^-(u,v;\kappa) = \mathbb{P}\left[\widehat{\theta}(u,v) < (1-\kappa)\theta(u,v)\right].$$

Then, for any η such that $\eta_0 < \eta < 1$,

$$\mathbb{P}\left(\left|\widehat{\theta}(u,v) - \theta(u,v)\right| > \eta\right) \leq \frac{\mathfrak{a}}{N\eta^2} + \mathfrak{b}\exp\left(-\mathfrak{e}N\eta^2\right),$$

where \mathfrak{b} is a universal constant, and \mathfrak{a} and \mathfrak{e} are constants depending on the dependence measure and the fourth-order moment of $\widetilde{X}(u)$. Moreover, for any κ such that $\eta_0 < \kappa \theta(u, v) < 1$,

$$\max\left[p_0^+(u,v;\kappa),p_0^-(u,v;\kappa)\right] \leq \frac{2^{2H_t+2}\mathfrak{a}}{N\kappa^2L_t^4\Delta^{4H_t}} + \mathfrak{b}\exp\left(-\frac{\mathfrak{e}}{2^{H_t+2}}N\kappa^2L_t^4\Delta^{4H_t}\right).$$

B Proofs of Theorems 1 and 2

Proof of Theorem 1. According to (12) and Lemma 4, we have that $|\widetilde{H}_t - H_t| \leq \varphi/2$. We then deduce

$$\mathbb{P}(|\widehat{H}_t - H_t| > \varphi) \leq \mathbb{P}\left(\left|\widehat{H}_t - \widetilde{H}_t\right| > \varphi/2\right) \leq \mathbb{P}\left(\left|\log \frac{\widehat{\theta}(t_1, t_3)}{\theta(t_1, t_3)} \frac{\theta(t_1, t_2)}{\widehat{\theta}(t_1, t_3)}\right| > \varphi\log(2)\right) \\
\leq \mathbb{P}\left(\frac{\widehat{\theta}(t_1, t_3)}{\theta(t_1, t_3)} \frac{\theta(t_1, t_2)}{\widehat{\theta}(t_1, t_2)} > 2^{-\varphi}\right) + \mathbb{P}\left(\frac{\widehat{\theta}(t_1, t_3)}{\theta(t_1, t_3)} \frac{\theta(t_1, t_2)}{\widehat{\theta}(t_1, t_2)} < 2^{-\varphi}\right).$$

By simple algebra and using the definition of the functions p_0^+ , p_0^- from Lemma 6, we get

$$\mathbb{P}(|\widehat{H}_t - H_t| > \varphi) \le p_0^+(t_1, t_3; 2^{\varphi/2} - 1) + p_0^-(t_1, t_3; 1 - 2^{-\varphi/2}) + p_0^+(t_1, t_2; 2^{\varphi/2} - 1) + p_0^-(t_1, t_2; 1 - 2^{-\varphi/2}),$$

provided that $\eta_0(\lambda) < |2^{\pm \varphi/2} - 1|\theta(u,v) < 1$. This is guaranteed by the condition (13) with $C = B^{-1/2}(2\sqrt{\overline{a_0}} + \sqrt{B})^{-1}\log(2)/2^{15/2}$. To see this, first note that for any $\varphi \in (0,1), |2^{\pm \varphi/2} - 1| \le \varphi \log(2)/2^{1/2}$. By (4) and (12), we thus have

$$|2^{\pm \varphi/2} - 1|\theta(u, v) \le \left(5\log(2)/2^{5/2}\right)\varphi L_t^2 \Delta^{2H_t} < 1$$
 as $\Delta \to 0$.

Second, by (H10), $\eta_0(\lambda) < 8\left(2\sqrt{\overline{a_0}} + \sqrt{B}\right)B^{1/2}\lambda^{-\tau/2}$. Gathering the two bounds, we get

$$\lambda^{-\tau/2} < \left(5B^{-1/2} \left(2\sqrt{\overline{a_0}} + \sqrt{B}\right)^{-1} \log(2)/2^{11/2}\right) \varphi L_t^2 \Delta^{2H_t},$$

which is condition (13). Now, with $t_k = t_2$ or $t_k = t_3$, we have

$$\begin{split} p_0^{\pm}(t_1,t_k;\pm(2^{\pm\varphi/2}-1)) &\leq \frac{2^{2H_t+2}\mathfrak{a}}{N(2^{\pm\varphi/2}-1)^2L_t^4\Delta^{4H_t}} + \mathfrak{b}\exp\!\left(\!-\frac{\mathfrak{e}(2^{\varphi/2}-1)^2}{2^{2H_t+2}}NL_t^4\Delta^{4H_t}\right) \\ &\leq \frac{2^{2H_0+4}\mathfrak{a}/\log(2)^2}{N\varphi^2L_t^4\Delta^{4H_0}} + \mathfrak{b}\exp\left(\!-\frac{\mathfrak{e}\log(2)^2}{2^{2H_0+4}}N\varphi^2L_t^4\Delta^{4H_0}\right) \\ &= \frac{\mathfrak{f}_0/4}{N\varphi^2\Delta^{4H_0}} + \mathfrak{b}\exp\left(-\mathfrak{g}_0N\varphi^2\Delta^{4H_0}\right), \end{split}$$

where $\mathfrak{f}_0=2^{2H_t+6}\mathfrak{a}/(\log(2)^2L_t^4)$ and $\mathfrak{g}_0=\mathfrak{e}L_t^4\log(2)^2/2^{2H_t+4}$. For the second inequality, use $\log^2(2)\varphi^2/4=\{\pm\log(2^{\pm\varphi/2})\}^2\leq\{\pm(2^{\pm\varphi/2}-1)\}^2$. The quantity $p_0^{\mp}(t_1,t_k;\mp(2^{\pm\varphi/2}-1))$ can be bounded similarly using $\log^2(2)\varphi^2/4\leq\{\mp(2^{\pm\varphi/2}-1)\}^2$. Gathering the four terms and changing $4\mathfrak{b}$ to \mathfrak{b} , we get the result.

Proof of Theorem 2. By definition and elementary algebra,

$$|\widehat{L}_{t}^{2} - L_{t}^{2}| \leq \frac{|\widehat{\theta}(t_{1}, t_{3}) - \theta(t_{1}, t_{3})|}{\Delta^{2\widehat{H}_{t}}} + \frac{|\theta(t_{1}, t_{3}) - L_{t}^{2}\Delta^{2H_{t}}|}{\Delta^{2\widehat{H}_{t}}} + L_{t}^{2}|1 - \Delta^{2H_{t} - 2\widehat{H}_{t}}|,$$

and thus

$$\mathbb{P}(|\widehat{L}_t^2 - L_t^2| > \psi) \le \mathbb{P}\left(\left|\widehat{H}_t - H_t\right| \le \varphi, |\widehat{L}_t^2 - L_t^2| > \psi\right) + \mathbb{P}\left(\left|\widehat{H}_t - H_t\right| > \varphi\right).$$

If $|\widehat{H}_t - H_t| \leq \varphi$, by condition (14) and Lemma 4, we get $\Delta^{-2\widehat{H}_t} |\theta(t_1, t_3) - L_t^2 \Delta^{2H_t}| \leq \psi/3$. Furthermore, since the function $x \to \Delta^{2x}$ is Lipschitz continuous over $[-\varphi, \varphi]$, we get

$$|L_t^2|1 - \Delta^{2H_t - 2\widehat{H}_t}| \le \psi/3,$$

provided $|\hat{H}_t - H_t| \leq \varphi$ and condition (15) holds true. We deduce that

$$\mathbb{P}(|\widehat{L}_t^2 - L_t^2| > \psi) \leq \mathbb{P}\left(|\widehat{H}_t - H_t| \leq \varphi, \left|\widehat{\theta}(t_1, t_3) - \theta(t_1, t_3)\right| > \Delta^{2\widehat{H}_t}\psi/3\right) \\
+ \mathbb{P}\left(|\widehat{H}_t - H_t| > \varphi\right) \leq \mathbb{P}\left(|\widehat{\theta}(t_1, t_3) - \theta(t_1, t_3)| > \Delta^{2H_t + 2\varphi}\psi/3\right) + \mathbb{P}\left(|\widehat{H}_t - H_t| > \varphi\right).$$

The second probability of the right-hand side of the last inequality can be bounded using Theorem 1 and the probability p_0^+ in Lemma 6, provided that $\eta_0(\lambda) < \Delta^{2H_t + 2\varphi} \psi/3 < 1$ which is guaranteed by condition (16) with $\widetilde{C} = B^{-1/2}(2\sqrt{\overline{a_0}} + \sqrt{B})^{-1}/(3 \times 2^3)$. In fact, note that Assumption (H10) implies $\eta_0(\lambda) \leq 8\left(2\sqrt{\overline{a_0}} + \sqrt{B}\right)B^{1/2}\lambda^{-\tau/2}$, hence

$$\lambda^{-\tau/2} < B^{-1/2} (2\sqrt{\overline{a_0}} + \sqrt{B})^{-1} / (3 \times 2^3) \Delta^{2\varphi} \psi \Delta^{2H_t} < 1$$
 as $\Delta \to 0$.

Then Theorem 2 follows.

C Adaptive estimation

C.1 Technical lemmas

Let X be a generic random function having the stationary distribution of $\{X_n\}$. Let $\mathbb{E}_n(\cdot) = \mathbb{E}(\cdot \mid M_n, \{T_{n,i}, 1 \leq i \leq M_n\}, X_n)$ and $\mathbb{E}_{M,T}(\cdot) = \mathbb{E}(\cdot \mid M_n, \{T_{n,i}, 1 \leq i \leq M_n\}, 1 \leq n \leq N)$. Below, 'wrt' is the abbreviation for 'with respect to'. We consider the decomposition $\widehat{X}_n(t;h) - X_n(t) = B_n(t;h) + V_n(t;h), t \in I$, into a bias term and a stochastic term, where

$$B_n(t;h) := \mathbb{E}_n \left[\widehat{X}_n(t;h) \right] - X_n(t) \quad \text{ and } \quad V_n(t;h) := \widehat{X}_n(t;h) - \mathbb{E}_n \left[\widehat{X}_n(t;h) \right].$$

By construction due to (H4) and (H5), $\forall n \neq n'$, $\mathbb{E}_{M,T}[V_n(t;h)] = 0$, $\mathbb{E}_{M,T}[V_n(t;h)V_{n'}(t;h)] = 0$, $\mathbb{E}_{M,T}[V_n(t;h)B_n(t;h)] = 0$ and $\mathbb{E}_{M,T}[V_n(t;h)B_{n'}(t;h)] = 0$. The following resultstudies $\{B_n(t;h)\}$ and $\{V_n(t;h)\}$. Here, $\{B_n(t;h)\}$ is a short notation for $\{B_n(t;h), 1 \leq n \leq N\}$, and the same rule is used for $\{V_n(t;h)\}$ and $\{M_n\}$, while $\{T_{n,i}\}$ means $\{T_{n,i}, 1 \leq n \leq N, 1 \leq i \leq M_n\}$. Below, $\mathcal{X}(H, \mathbf{L}; J)$ is the class from Definition 1, with $\delta = 0$.

Lemma 7. Assume that $X \in \mathcal{X}(H, \mathbf{L}; J)$ and let $t \in I$ and $\widehat{X}_n(t, h)$ be defined as in (17). Assume (H1) to (H6), (H11) and (H12). Then:

- 1. $\{B_n(t;h)\}$ and $\{V_n(t;h)\}$ are conditionally independent given $\{M_n\}$ and $\{T_{n,i}\}$;
- 2. $\{V_n(t;h)\}\$ are conditionally independent given $\{M_n\}$ and $\{T_{n,i}\}$;
- 3. $\mathbb{E}_{M,T}\big[V_n^2(t;h)\big] \leq \{1+o(1)\}\sigma^2(t) \max_{1\leq i\leq M_n} W_{n,i}(t;h), \text{ with } o(1) \text{ uniform wrt } h\in\mathcal{H}_N;$
- 4. $\mathbb{E}_{M,T}\left[B_n^2(t;h)\right] \leq L_t^2 h^{2H_t} b_n(t;h,2H_t) \{1+o(1)\}, \text{ with } o(1) \text{ uniform wrt } h \in \mathcal{H}_N.$

Lemma 8. Assume that the assumptions (H1) to (H5), and (H12) to (H14) hold true.

1. For all $t \in (0,1)$, and $h \in \mathcal{H}_N$

$$1 - \exp(-Mp(t;h)) \le \mathbb{E}[\pi(t;h)|M_1] \le 1 - \exp(-2Mp(t;h))$$
 a.s.

2. There exists two constants \underline{C}_{μ} and \overline{C}_{μ} such that for all $h \in \mathcal{H}_N$,

$$\underline{C}_{\mu}\{1+o(1)\} \le \frac{\mathbb{E}[P_N(t;h)]}{N\min(1,\lambda h)} \le \overline{C}_{\mu}\{1+o(1)\},$$

and $P_N(t;h) = \mathbb{E}[P_N(t;h)]\{1 + o_{\mathbb{P}}(1)\}$, with o(1) and $o_{\mathbb{P}}(1)$ uniform wrt $h \in \mathcal{H}_N$.

3. Moreover if (H16) holds, constants \underline{C}_{γ} and \overline{C}_{γ} exist such that $\forall h \in \mathcal{H}_N$,

$$\underline{C}_{\gamma}\{1 + o(1)\} \le \frac{\mathbb{E}[P_{N,\ell}(s,t;h)]}{(N-\ell)\min(1,(\lambda h)^2)} \le \overline{C}_{\gamma}\{1 + o(1)\},$$

and $P_{N,\ell}(s,t;h) = \mathbb{E}[P_{N,\ell}(s,t;h)]\{1+o_{\mathbb{P}}(1)\}$, with o(1) and $o_{\mathbb{P}}(1)$ uniform wrt $h \in \mathcal{H}_N$.

Lemma 9. If assumptions (H1) to (H7) and (H14) hold true, $\hat{\sigma}^2(t) = \sigma^2(t)\{1 + o_{\mathbb{P}}(1)\}$.

Lemma 10. Assume the assumptions (H1) to (H5), and (H11) to (H14) hold true. For each $N \ge 1$, we have

$$0 \le \max_{n,i} W_{n,i}(t;h) \le S_{n,W}(h) \min(1,(\lambda h)^{-1}), \quad 1 \le n \le N,$$

where $S_{n,W}(h) \ge 1$ is a random variable with the mean and the variance bounded by constants. Moreover, the variables $\{S_{n,W}(h), 1 \le n \le N\}$ are independent.

Lemma 11. Assume that the assumptions (H1) to (H5), (H7) for $p \geq 8$ and (H12) hold. For each $h \in \mathcal{H}_N$, let $\{\pi_n(h), n \geq 1\}$ be a sequence of i.i.d. Bernoulli random variables which is independent of $\{X_n, n \in \mathbb{Z}\}$. Then, for any $t \in I$, $N^{-1} \sum_{n=1}^N \pi_n(h) X_n^2(t) = \mathbb{E}\left[\pi_1(h) X_1^2(t)\right] \{1 + o_{\mathbb{P}}(1)\}$ uniformly wrt $h \in \mathcal{H}_N$.

C.2 Mean function: risk bound, rates of convergence, asymptotic normality

Lemma 12. Under the assumptions (H1) to (H7), (H11) and (H12), we have

$$\mathbb{E}_{M,T} \left[\left\{ \widehat{\mu}_N(t;h) - \mu(t) \right\}^2 \right] \le 2R_{\mu}(t;h) \{ 1 + o(1) \},$$

with o(1) uniform wrt $h \in \mathcal{H}_N$ and

$$R_{\mu}(t;h) = L_t^2 h^{2H_t} \mathbb{B}(t;h,2H_t) + \sigma^2(t) \mathbb{V}_{\mu}(t;h) + \mathbb{D}_{\mu}(t;h) / P_N(t;h).$$

Lemma 13. Assume the assumptions (H1) to (H7), (H12), (H14), (H15) hold true. Let

$$\widehat{R}_{\mu}(t;h) = \widehat{L}_t^2 h^{2\widehat{H}_t} \mathbb{B}(t;h,2\widehat{H}_t) + \widehat{\sigma}^2(t) \mathbb{V}_{\mu}(t;h) + \mathbb{D}_{\mu}(t;h) / P_N(t;h).$$

Then $\sup_{h \in \mathcal{H}_N} \widehat{R}_{\mu}(t;h) / R_{\mu}(t;h) = 1 + o_{\mathbb{P}}(1).$

Proof of Theorem 3: rates of convergence. We recall that

$$\widehat{R}_{\mu}(t;h) = \widehat{L}_t^2 h^{2\widehat{H}_t} \mathbb{B}(t;h,2\widehat{H}_t) + \widehat{\sigma}^2(t) \mathbb{V}_{\mu}(t;h) + \mathbb{D}_{\mu}(t;h) / P_N(t;h).$$

Let us define $\mathcal{H}_{1,N} = \{h \in \mathcal{H}_N, \lambda h \leq C\}$ and $\mathcal{H}_{2,N} = \{h \in \mathcal{H}_N, \lambda h > C\}$, for some $C \geq 1$. Thus, we have $\mathcal{H}_N = \mathcal{H}_{1,N} \cup \mathcal{H}_{2,N}$. Over the set $\mathcal{H}_{1,N}$, we simply recall $\max_{1 \leq i \leq M_n} W_{n,i}(t;h) \leq 1$, for any $h \in \mathcal{H}_{1,N}$. Over the set $\mathcal{H}_{2,N}$, Lemma 10 implies

$$\mathbb{V}_{\mu}(t;h) \leq \frac{\min\left(1,(\lambda h)^{-1}\right)}{P_{N}(t;h)} \times \frac{1}{P_{N}(t;h)} \sum_{n=1}^{N} \pi_{n}(t;h) S_{n,W}(h),$$

with
$$S_{n,W}(h) = \max\{1, (\lambda h)(\|K\|_{\infty}/\tau)s_{n,W}(h)\}, \quad s_{n,W}(h) = \frac{\mathbb{1}\{S(M_n, t, h) > 0\}}{S(M_n, t, h)},$$

and $S(M_n, t, h)$ the integer-valued variable, non-decreasing as function of h, which counts the number of points in [t - h, t + h]. Since, for $a \ge 0$ we have $\max\{1, a\} \le 1 + a$, we study

$$\sum_{n=1}^{N} \pi_n(t; h) s_{n,W}(h) = \sum_{n=1}^{N} s_{n,W}(h).$$

The equality is the consequence of the fact that, by definition, $\mathbb{1}\{S(M_n, t, h) > 0\}\pi_n(t; h) = \mathbb{1}\{S(M_n, t, h) > 0\}$. By the calculations provided in the proof of Lemma 10,

$$c_{1,W}/(\lambda h) \leq \mathbb{E}\left[s_{n,W}(h)\right] \leq c_{2,W}/(\lambda h)$$
 and $\operatorname{Var}(s_{n,W}(h)) \leq \mathbb{E}\left[s_{n,W}^2(h)\right] \leq c_{W}'/(\lambda h)^2$,

where $c_{1,W}, c_{2,W}$ and c_W' are positive constants depending only on C, \underline{c}_g , \overline{c}_g , \underline{c} and \overline{c} . Moreover, $\{s_{n,W}(h), n \geq 1\}$ is a sequence of independent variables, bounded by 1. Applying Bernstein's inequality (see Vershynin, 2018, Theorem 1.8.4) for each $h \in \mathcal{H}_{N,2}$, we deduce that $\forall \epsilon > 0$, a constant $C_{\epsilon} > 0$ exists, depending on ϵ , C, $c_{2,W}$ and c_W' , such that

$$\mathbb{P}\left(\frac{1}{N}\sum_{n=1}^{N}s_{n,W}(h) > \mathbb{E}\left[s_{n,W}(h)\right] + \epsilon\right) \leq \exp\left(-C_{\epsilon}N\right).$$

Using next Boole's (union bound) inequality, at the price of a logarithmic term in the exponential, we get a uniform over $\mathcal{H}_{2,N}$ exponential bound for the upper tail probability of $N^{-1} \sum_{n=1}^{N} s_{n,W}(h)$. By Lemma 8-(2) we deduce that a constant $\mathfrak{c} > 0$ exists such that

$$\sup_{h \in \mathcal{H}_{2,N}} \frac{1}{P_N(t;h)} \sum_{n=1}^N \pi_n(t;h) S_{n,W}(h) \le \mathfrak{c} + o_{\mathbb{P}}(1),$$

and thus

$$V_{\mu}(t;h) \le \min(1,(\lambda h)^{-1}) \times \{P_N(t;h)\}^{-1} \times \{\mathfrak{c} + o_{\mathbb{P}}(1)\},\tag{27}$$

uniformly over \mathcal{H}_N . According to (H15), $\widehat{L}_t^2 = L_t^2 \{1 + o_{\mathbb{P}}(1)\}$. Moreover, by Lemma 13, $h^{2\widehat{H}_t} = h^{2H_t} \{1 + o_{\mathbb{P}}(1)\}$ uniformly over the grid \mathcal{H}_N , and, by Lemma 9, $\widehat{\sigma}^2(t) = \sigma^2(t) \{1 + o_{\mathbb{P}}(1)\}$. From these, and simply bounding $\mathbb{B}(t; h, \alpha)$ by 1, we get

$$\widehat{R}_{\mu}(t;h) \leq L_{t}^{2} h^{2H_{t}} \{1 + o_{\mathbb{P}}(1)\} + \sigma^{2}(t) \{\mathfrak{c} + o_{\mathbb{P}}(1)\} \frac{\min\left(1, \ (\lambda h)^{-1}\right)}{P_{N}(t;h)} + \frac{\mathbb{D}_{\mu}(t;h)}{P_{N}(t;h)},$$

uniformly over \mathcal{H}_N . By Lemma 8, we have

$$\frac{1}{P_N(t;h)} \le \frac{\underline{C}_{\mu}^{-1}}{N \min(1, \lambda h)} \{ 1 + o_{\mathbb{P}}(1) \},$$

and

$$\frac{\min\left(1,\; (\lambda h)^{-1}\right)}{P_N(t;h)} \leq \underline{C}_{\mu}^{-1} \frac{\min\left(1,\; (\lambda h)^{-1}\right)}{N\min(1,\; \lambda h)} \{1 + o_{\mathbb{P}}(1)\} = \frac{\underline{C}_{\mu}^{-1}}{N\lambda h} \{1 + o_{\mathbb{P}}(1)\},$$

with the $o_{\mathbb{P}}(1)$ uniform with respect to $h \in \mathcal{H}_N$. Gathering facts, we get

$$\widehat{R}_{\mu}(t;h) = \mathcal{O}_{\mathbb{P}} \left\{ h^{2H_t} + (N\lambda h)^{-1} + N^{-1} \right\}.$$

The right-hand side is minimized by h with the rate $(N\lambda)^{-1/\{2H_t+1\}}$. The rate for convergence of $\widehat{\mu}_N^*(t) - \mu(t)$ is obtaining by replacing the optimal bandwidth in the risk bound. Indeed, in the case where $\lambda^{2H_t} \ll N$ (sparse case), we get $(N\lambda)^{-2H_t/\{2H_t+1\}} \gg N^{-1}$, and $\widehat{\mu}_N^*(t) - \mu(t)$ converges at the rate $O_{\mathbb{P}}((N\lambda)^{-H_t/\{2H_t+1\}})$, which is slower than $O_{\mathbb{P}}(N^{-1/2})$. Meanwhile, when $\lambda^{2H_t} \gg N$ (dense case), we have $(N\lambda)^{-2H_t/\{2H_t+1\}} \ll N^{-1}$, and the rate of convergence of $\widehat{\mu}_N^*(t) - \mu(t)$ is given by the square root of $\mathbb{D}_{\mu}(t;h)/P_N(t;h)$ which in this case leads to the parametric rate $O_{\mathbb{P}}(N^{-1/2})$.

Proof of the Theorem 4. Let $\widetilde{\mu}_N(t;h) = \{P_N(t;h)\}^{-1} \sum_{n=1}^N \pi_n(t;h) X_n(t)$. Then,

$$\widehat{\mu}_N(t;h) - \mu(t) = \{\widehat{\mu}_N(t;h) - \widetilde{\mu}_N(t;h)\} + \{\widetilde{\mu}_N(t;h) - \mu(t)\} =: G_{N1}(t;h) + G_{N2}(t;h).$$

Convergence of $G_{N2}(t;h)$. Given the indicators $\pi_n(t;h)$, $n \geq 1$, we use the CTL given in Wu (2011, Theorem 3) under predictive dependence. That result can be applied because, on the one hand, Wu (2005, Theorem 1) states that the functional (also called physical dependence) implies the predictive dependence, and, on the other hand, Chen and Song (2015, Lemma 1) show that the $\mathbb{L}^p - m$ -approximation implies the functional dependence. Then conditionally on $\mathcal{X}_N = \{M_n, T_{n,i}, 1 \leq i \leq M_n, 1 \leq n \leq N\}$ such that $P_N(t;h) \to \infty$ and

$$\mathbb{S}_{N,\mu}(t) := \text{Var}_{M,T} \left(\frac{1}{\sqrt{P_N(t;h)}} \sum_{n=1}^N \pi_n(t;h) \{ X_n(t) - \mu(t) \} \right),$$

has a limit in $(0, \infty)$, we have

$$\sqrt{P_N(t;h)/\mathbb{S}_{N,\mu}(t)} \ G_{N2}(t) \xrightarrow{d} \mathcal{N}(0,1).$$
 (28)

Convergence of $G_{N1}(t;h)$. Using (1) and (17), we consider the decomposition

$$G_{N1}(t;h) = \sum_{n=1}^{N} \frac{\pi_n(t;h)B_n(t;h)}{P_N(t;h)} + \sum_{n=1}^{N} \frac{\pi_n(t;h)V_n(t;h)}{P_N(t;h)} := \mathcal{B}_N(t;h) + \mathcal{V}_N(t;h),$$

where

$$B_n(t;h) = \sum_{i=1}^{M_n} W_{n,i}(t;h) \{ X_n(T_{n,i}) - X_n(t) \} \quad \text{and} \quad V_n(t;h) = \sum_{i=1}^{M_n} W_{n,i}(t;h) \sigma(T_{n,i}) \varepsilon_{n,i}.$$

We learn from the proof of Theorem 3 that any bandwidth sequence h_N with a faster decrease than $(N\lambda)^{-1/(2H_t+1)}$ makes \mathcal{B}_N negligible with respect to \mathcal{V}_N . This happens under the condition $h_N(N\lambda)^{1/(2H_t+1)} \to 0$. We thus only have to study $\mathcal{V}_N(t;h)$. We can write

$$\mathcal{V}_{N}(t;h) = \frac{\{1 + o(h)\}\sigma(t)}{P_{N}(t;h)} \sum_{n=1}^{N} \pi_{n}(t;h) \sum_{i=1}^{M_{n}} W_{n,i}(t;h)\varepsilon_{n,i} =: \frac{1 + o(h)}{\sqrt{P_{N}(t;h)}} \times \mathcal{U}_{N}(t;h).$$

By Lyapunov CLT for independent variables, conditionally given the M_n and $\{T_{n,i}, 1 \leq i \leq M_n\}$, $1 \leq n \leq N$, we have $A_N(t; h_N)^{-1/2} \mathcal{U}_N(h_N) \xrightarrow{d} N(0, 1)$ with

$$A_N(t;h_N) = \frac{\sigma^2(t)}{P_N(t;h_N)} \sum_{n=1}^N \pi_n(t;h_N) \sum_{i=1}^{M_n} W_{n,i}^2(t;h_N).$$

This implies that for any sequence $A_N(t;h_N)$ which convergences to $\Sigma(t)$, we get

$$\mathbb{E}_{M,T}\left[\exp\left\{-iu\sqrt{P_N(t;h_N)}\,\mathcal{V}_N(t;h_N)\right\}\right] \longrightarrow \exp(-u^2\Sigma(t)/2), \qquad \forall u \in \mathbb{R}. \tag{29}$$

Note that $\mathbb{E}_{M,T}[\cdots]$ on the left hand side is a bounded sequence of random variables. Since $A_N(t;h_N) - \Sigma(t) = o_{\mathbb{P}}(1)$, and the convergence in probability is characterized by the fact that every sub-sequence has a further sub-sequence which convergences almost surely, we deduce that the convergence in (29) holds in probability. By the Dominated Convergence Theorem for a sequence of bounded random variables convergent in probability, we get

$$\mathbb{E}\left[\exp\left\{-iu\sqrt{P_N(t;h_N)}\ \mathcal{V}_N(t;h_N)\right\}\right] \longrightarrow \exp(-u^2\Sigma(t)/2), \qquad \forall u \in \mathbb{R}$$

which means

$$\sqrt{P_N(t;h_N)} \, \mathcal{V}_N(t;h_N) \stackrel{d}{\longrightarrow} \mathcal{N}(0,\Sigma(t)).$$
 (30)

By (H5), $G_{N2}(t)$ and $\mathcal{V}_N(t;h_N)$ are independent. From this, (28) and (30), we get

$$\sqrt{P_N(t;h_N)} \left\{ \mathcal{V}_N(t;h_N) + G_{N2}(t) \right\} \stackrel{d}{\longrightarrow} \mathcal{N} \left(0, \Sigma(t) + \mathbb{S}_{\mu}(t) \right).$$

By Lemmas 7-(3) and 10, $\Sigma(t) = 0$ if $\lambda h_N \to \infty$, and $\Sigma(t) = \sigma^2(t)$ if $\lambda h_N \to 0$.

Let us note that,

$$\mathbb{S}_{N,\mu}(t) = \mathbb{E}\left[\left\{X_0(t) - \mu(t)\right\}^2\right] + 2\sum_{\ell=1}^{N-1} \mathbb{E}\left[\left\{X_0(t) - \mu(t)\right\}\left\{X_{\ell}(t) - \mu(t)\right\}\right] \frac{P_{N,\ell}(t,t;h)}{P_N(t;h)},$$

with $P_{N,\ell}(s,t;h)$ defined in (22). It is easy to show that the conditional distribution of $\pi_n(t;h)\pi_{n+\ell}(t;h)$ given $P_N(t;h)$ is the Bernoulli distribution of success probability parameter $P_N(t;h)(P_N(t;h)-1)\{N(N-1)\}^{-1}$. We then get

$$\mathbb{E}\left[\mathbb{S}_{N,\mu}(t) \mid P_N(t;h)\right] = \mathbb{E}\left[\left\{X_0(t) - \mu(t)\right\}^2\right] + 2\frac{P_N(t;h) - 1}{N - 1} \sum_{\ell=1}^{N-1} \mathbb{E}\left[\left\{X_0(t) - \mu(t)\right\}\left\{X_{\ell}(t) - \mu(t)\right\}\right] \frac{N - \ell}{N}.$$

Using the Dominated Convergence Theorem, we get $\mathbb{E}\left[\mathbb{S}_{N,\mu}(t) \mid P_N(t;h)\right] \to \mathbb{S}_{\mu}(t)$, in probability. Lemma 8 then implies that a constants $\underline{C}, \overline{C}$ exist such that

$$\begin{split} \mathbb{E}\big[\{X_0(t) - \mu(t)\}^2\big] + 2\underline{C} \min(1, \lambda h) \sum_{\ell \geq 1} \mathbb{E}[\{X_0(t) - \mu(t)\}\{X_\ell(t) - \mu(t)\}] &\leq \mathbb{S}_{\mu}(t) \\ &\leq \mathbb{E}\big[\{X_0(t) - \mu(t)\}^2\big] + 2\overline{C} \min(1, \lambda h) \sum_{\ell \geq 1} \mathbb{E}[\{X_0(t) - \mu(t)\}\{X_\ell(t) - \mu(t)\}] \,. \end{split}$$

In particular, this means $\mathbb{S}_{\mu}(t) = \text{Var}(X(t))$ provided $\lambda h_N \to 0$.

C.3 Autocovariance estimator: risk bounds and rates of convergence

Lemma 14. Under the assumptions (H1) to (H6), (H7) for $p \geq 8$, (H11) to (H14), and (H16) we have $\mathbb{E}_{M,T}\left[\left\{\widehat{\gamma}_{N,\ell}(s,t;h) - \gamma_{\ell}(s,t)\right\}^2\right] \leq 2R_{\gamma}(s,t;h)\left\{1 + o_{\mathbb{P}}(1)\right\}$, with $o_{\mathbb{P}}(1)$ uniform with respect to $h \in \mathcal{H}_N$ and $R_{\gamma}(s,t;h)$ defined in (25).

Proof of Theorem 5. By construction, $\mathbb{B}(t|s;h,\alpha,\ell') \leq 1$. Lemma 10 entails

$$\max \{ \mathbb{V}_{\gamma,0}(s,t;h), \mathbb{V}_{\gamma,\ell}(s,t;h) \} \le \{ 1 + o_{\mathbb{P}}(1) \} C_W \min \left(1, (\lambda h)^{-1} \right) / P_{N,\ell}(s,t;h),$$

with $o_{\mathbb{P}}(1)$ independent of h. See also the arguments used for (27). By similar arguments

$$\mathbb{V}_{\gamma}(s,t;h) \leq \{1 + o_{\mathbb{P}}(1)\} C_{W}^{2} \min(1,(\lambda h)^{-2}) / P_{N,\ell}(s,t;h),$$

uniformly with respect to h. Next, from Lemma 8, we get

$$\frac{\min\{1, (\lambda h)^{-1}\}}{P_{N,\ell}(s,t;h)} = \frac{\min\{1, (\lambda h)^{-1}\}}{\min\{1, (\lambda h)^{2}\}} \times \frac{\min\{1, (\lambda h)^{2}\}}{\mathbb{E}[P_{N,\ell}(s,t;h)]} \times \frac{\mathbb{E}[P_{N,\ell}(s,t;h)]}{P_{N,\ell}(s,t;h)} \\
\leq C_{\sim}^{-1} \times [N \min\{\lambda h, (\lambda h)^{2}\}]^{-1} \times \{1 + o_{\mathbb{P}}(1)\}.$$
(31)

By similar calculations,

$$\{P_{N,\ell}(s,t;h)\}^{-1} \times \min\{1,(\lambda h)^{-2}\} \le \underline{C}_{\gamma}^{-1} \times [N\min\{1,(\lambda h)^{2}\}]^{-1} \times \{1+o_{\mathbb{P}}(1)\},\tag{32}$$

with $o_{\mathbb{P}}(1)$ terms uniform with respect to $h \in \mathcal{H}_N$. Moreover, again using Lemma 8, we have

$$\{P_{N,\ell}(s,t;h)\}^{-1} \le \underline{C}_{\gamma}^{-1} [N \min\{1, (\lambda h)^2\}]^{-1} \times \{1 + o_{\mathbb{P}}(1)\}, \tag{33}$$

uniformly with respect to $h \in \mathcal{H}_N$.

Let us now recall that from (H15) we have $\widehat{L}_t^2 = L_t^2\{1 + o_{\mathbb{P}}(1)\}$, uniformly over $h \in \mathcal{H}_N$. Moreover, following the lines of the proof of Lemma 13 we have $h^{2\widehat{H}_t} = h^{2H_t}\{1 + o_{\mathbb{P}}(1)\}$ uniformly over the grid \mathcal{H}_N . Finally, Lemma 9 establishes that $\widehat{\sigma}^2(t) = \sigma^2(t)\{1 + o_{\mathbb{P}}(1)\}$ uniformly. Therefore, $\widehat{R}_{\gamma}(s,t;h) = R_{\gamma}(s,t;h)\{1 + o_{\mathbb{P}}(1)\}$, uniformly over $h \in \mathcal{H}_N$, with $R_{\gamma}(s,t;h)$ defined in (25). Gathering facts, and using equations (31), (32) and (33), we obtain

$$\widehat{R}_{\gamma}(s,t;h) = \mathcal{O}_{\mathbb{P}}(h^{2H(s,t)} + \{N\min(\lambda h, (\lambda h)^2)\}^{-1} + \{N\min(1, (\lambda h)^2)\}^{-1}), \tag{34}$$

where $H(s,t) = \min(H_s, H_t)$. The right-hand side of (34) is minimized by a bandwidth $h_{\gamma}^* \sim \max\{(N\lambda^2)^{-1/\{2H(s,t)+2\}}, (N\lambda)^{-1/\{2H(s,t)+2\}}\}$. Finally, by replacing this rate in the equation (34) we have the following rate of convergence

$$\widehat{\gamma}_{N,\ell}(s,t;h_{\gamma}^*) - \gamma_{\ell}(s,t) = \mathcal{O}_{\mathbb{P}}\left((N\lambda^2)^{-\frac{H(s,t)}{2\{H(s,t)+1\}}} + (N\lambda)^{-\frac{H(s,t)}{2H(s,t)+1}} + N^{-1/2} \right).$$

References

Aue, A., Norinho, D. D., and Hörmann, S. (2015). On the prediction of stationary functional time series. J. Amer. Statist. Assoc., 110(509):378–392.

Balança, P. (2015). Some sample path properties of multifractional Brownian motion. *Stochastic Process. Appl.*, 125(10):3823–3850.

Bibinger, M., Jirak, M., and Vetter, M. (2017). Nonparametric change-point analysis of volatility. *Ann. Statist.*, 45(4):1542–1578.

Bosq, D. (2000). Linear processes in function spaces, volume 149 of Lecture Notes in Statistics. Springer-Verlag, New York. Theory and applications.

Cai, T. T. and Yuan, M. (2011). Optimal estimation of the mean function based on discretely sampled functional data: phase transition. *Ann. Statist.*, 39(5):2330–2355.

Chen, M. and Song, Q. (2015). Simultaneous inference of the mean of functional time series. *Electron. J. Stat.*, 9(2):1779–1798.

Chen, Y., Koch, T., Lim, K. G., Xu, X., and Zakiyeva, N. (2021). A review study of functional autoregressive models with application to energy forecasting. Wiley Interdiscip. Rev. Comput. Stat., 13(3):Paper No. e1525, 23.

Golovkine, S., Klutchnikoff, N., and Patilea, V. (2022). Learning the smoothness of noisy curves with application to online curve estimation. *Electron. J. Stat.*, 16(1):1485–1560.

Golovkine, S., Klutchnikoff, N., and Patilea, V. (2023). Adaptive optimal estimation of irregular mean and covariance functions. arXiv preprint arXiv:2108.06507.

Hebrail, G. and Berard, A. (2012). Individual household electric power consumption. UCI Machine Learning Repository. DOI: https://doi.org/10.24432/C58K54.

Hörmann, S., Horváth, L., and Reeder, R. (2013). A functional version of the ARCH model. *Econometric Theory*, 29(2):267–288.

Hörmann, S. and Kokoszka, P. (2010). Weakly dependent functional data. *Ann. Statist.*, 38(3):1845–1884.

Hörmann, S. and Kokoszka, P. (2012). Functional time series. In *Handbook of Statistics*, volume 30, pages 157–186. Elsevier.

Horváth, L. and Kokoszka, P. (2012). *Inference for functional data with applications*. Springer Series in Statistics. Springer, New York.

Hsing, T., Brown, T., and Thelen, B. (2016). Local intrinsic stationarity and its inference. *Ann. Statist.*, 44(5):2058 – 2088.

Kokoszka, P. and Reimherr, M. (2017). *Introduction to functional data analysis*. Texts in Statistical Science Series. CRC Press, Boca Raton, FL.

Kokoszka, P., Rice, G., and Shang, H. L. (2017). Inference for the autocovariance of a functional time series under conditional heteroscedasticity. *J. Multivariate Anal.*, 162:32–50.

- Li, J. and Yang, L. (2023). Statistical inference for functional time series. Statist. Sinica, 33(1):519-549.
- Liu, W., Xiao, H., and Wu, W. B. (2013). Probability and moment inequalities under dependence. Statist. Sinica, 23(3):1257–1272.
- Maissoro, H., Patilea, V., and Vimond, M. (2024). Supplement to "Adaptive Estimation for Weakly Dependent Functional Times Series". [provided by typesetter].
- Martínez-Hernández, I. and Genton, M. G. (2021). Nonparametric trend estimation in functional time series with application to annual mortality rates. *Biometrics*, 77(3):866–878.
- Panaretos, V. M. and Tavakoli, S. (2013). Fourier analysis of stationary time series in function space. *Ann. Statist.*, 41(2):568–603.
- Revuz, D. and Yor, M. (1999). Continuous martingales and Brownian motion, volume 293 of Grundlehren der mathematischen Wissenschaften [Fundamental Principles of Mathematical Sciences]. Springer-Verlag, Berlin, 3rd edition.
- Rice, G. and Shum, M. (2019). Inference for the lagged cross-covariance operator between functional time series. *J. Time Series Anal.*, 40(5):665–692.
- Rubín, T. and Panaretos, V. M. (2020). Sparsely observed functional time series: estimation and prediction. *Electron. J. Stat.*, 14(1):1137–1210.
- Sabzikar, F. and Kokoszka, P. (2023). Tempered functional time series. *J. Time Series Anal.*, 44(3):280–293.
- Shen, J. and Hsing, T. (2020). Hurst function estimation. Ann. Statist., 48(2):838–862.
- Stoehr, C., Aston, J. A. D., and Kirch, C. (2021). Detecting changes in the covariance structure of functional time series with application to fMRI data. *Econom. Stat.*, 18:44–62.
- Tsybakov, A. B. (2009). *Introduction to nonparametric estimation*. Springer Series in Statistics. Springer, New York. Revised and extended from the 2004 French original, Translated by Vladimir Zaiats.
- Vershynin, R. (2018). *High-dimensional probability*, volume 47 of *Cambridge Series in Statistical and Probabilistic Mathematics*. Cambridge University Press, Cambridge.
- Weaver, C., Xiao, L., and Lu, W. (2023). Functional data analysis for longitudinal data with informative observation times. *Biometrics*, 79(2):722–733.
- Wei, S. W. G., Patilea, V., and Klutchnikoff, N. (2023). Adaptive functional principal components analysis. arXiv preprint arXiv:2306.16091.
- Wu, W. B. (2005). Nonlinear system theory: another look at dependence. *Proc. Natl. Acad. Sci. USA*, 102(40):14150–14154.
- Wu, W. B. (2011). Asymptotic theory for stationary processes. Stat. Interface, 4(2):207–226.
- Yao, F., Müller, H.-G., and Wang, J.-L. (2005). Functional data analysis for sparse longitudinal data. J. Amer. Statist. Assoc., 100(470):577–590.
- Zhang, X. and Wang, J.-L. (2016). From sparse to dense functional data and beyond. *Ann. Statist.*, 44(5):2281–2321.
- Zhong, C. and Yang, L. (2023). Statistical inference for functional time series: autocovariance function. *Statist. Sinica*, 33(4):2519–2543.