# Efficient k-step Weighted Reachability Query Processing Algorithms

Lian Chen<sup>1</sup>, Junfeng Zhou<sup>1\*</sup>, Ming Du<sup>1</sup>, Sheng Yu<sup>1</sup>, Xian Tang<sup>2</sup>, Ziyang Chen<sup>3</sup>

<sup>1</sup>School of Computer Science and Technology, Donghua University, Shanghai, 201620, China.

<sup>2</sup>School of Electronic and Electrical Engineering, Shanghai University of Engineering Science, Shanghai, 201620, China.

<sup>3</sup>Shanghai Lixin University of Accounting and Finance, Shanghai, 201620, China.

\*Corresponding author(s). E-mail(s): zhoujf@dhu.edu.cn;

#### Abstract

Given a data graph G, a source vertex u and a target vertex v of a reachability query, the reachability query is used to answer whether there exists a path from u to v in G. Reachability query processing is one of the fundamental operations in graph data management, which is widely used in biological networks, communication networks, and social networks to assist data analysis. The data graphs in practical applications usually contain information such as quantization weights associated with the structural relationships, in addition to the structural relationships between vertices. Thus, in addition to the traditional reachability relationships, users may want to further understand whether such reachability relationships satisfy specific constraints. In this paper, we study the problem of efficiently processing k-step reachability queries with weighted constraints in weighted graphs. The k-step weighted reachability query questions are used to answer the question of whether there exists a path from a source vertex u to a goal vertex v in a given weighted graph. If it exists, the path needs to satisfy 1) all edges in the path satisfy the given weight constraints, and 2) the length of the path does not exceed the given distance threshold k. To address the problem, firstly, WKRI index supporting k-step weighted reachability query processing and index construction methods based on efficient pruning strategies are proposed. Secondly, the idea of constructing index based on part of the vertexs is proposed to reduce the size of the index. We design and implement two optimized indexes GWKRI and LWKRI based on the vertex coverage set. Finally, experiments are conducted on several real datasets. The experimental results verify the efficiency of the method proposed in this paper in answering k-step weighted reachability queries.

Keywords: graph data management, reachability query processing, k-step reachability queries, weight-constrained reachability queries

#### 1 Introduction

Reachability query processing is one of the fundamental problems in graph data management [1–9] and is used to detect the existence of a connected path between two vertexs in a graph. Reachability query processing is widely used in application areas such as social networks [10], road networks [11], and PPI networks [12]. For example, in social networks, a reachability query can be used to determine whether there is a specific interaction between two given people; in road networks, a reachability query can answer whether there exists a route to reach B from A. In practical applications, in addition to reflecting the structural relationships between vertices, data graphs usually have information such as quantization weights related to the structural relationships. For example, in social networks, the edges representing user interaction relations usually contain information about the interaction time; in communication networks, the edges representing links are usually accompanied by information about the link bandwidth, and so on. Therefore, in addition to considering the graph structure, users usually pay more attention to reachability queries that satisfy specific constraints.

In existing work, literature [13–15] investigates weight-constrained reachability queries, which are used to determine whether there exists a connected path between two given vertexs, where the values of the attributes on each edge satisfy the given constraints. For example, in order to guarantee the end-to-end quality of service in a communication network, it is necessary to ensure that all links need to satisfy a minimum bandwidth requirement over the possible transmission paths [16]. In addition, k-step reachability queries with distance constraints have been studied in the literature [17–20]. For example, in a road network, a path with a distance less than a certain threshold between two places is recommended for a user when he or she is traveling. When using social networks to assist in infectious disease research, if there exists a path with a length less than a certain threshold between two people, i.e., the number of people in the transmission chain between two people is less than the threshold, then these two people may have a close or sub-close relationship.

In addition to the single-constraint reachability query problem studied in existing work, query requirements in real-world applications may require that both weight and distance constraints be considered. For example, in wireless or sensor networks, the probability of message reception decreases at an exponential rate with increasing transmission distance due to the fact that a message in transmission may be lost at any node [19]. Therefore, data transmission in wireless or sensor networks, in addition to the requirement that the link bandwidth is greater than a user-defined threshold, the path length of data transmission should also satisfy a threshold set in advance;

as another example, in the case of using social networks to assist in the study of infectious diseases, if there is a need to find the close and sub-close connections, in addition to the need to detect the number of people on the propagation chain, i.e., the propagation distance between two people, to see if it is less than a given threshold, it is also necessary to further test the time in the chain of transmission to see if it is close to the date of diagnosis of the infected person.

Existing methods cannot efficiently answer reachability queries when both weight and distance constraints are considered. The reason reflects in two aspects: on the one hand, the indexes used by the existing methods for weight constraints [13–15] cannot reflect the path length, and the existing methods supporting distance [17–20] do not contain information about the weights on the edges in the paths; on the other hand, the indexes of the two types of methods do not have specific data mapping relationships between them, and it is not possible to answer the queries that have both weight constraints and distance constraints by a simple combination of indexes of the query.

To solve these problems, this paper investigates Weight-Constraint with K-step Reachability (WCKR) query based on weight and distance constraints and its efficient processing. The basic idea is to design index structures that can cover the length and weight information of all the paths in the graph, based on which the results of WCKR queries are returned quickly. The specific contributions of this paper are as follows:

- (1) We propose an efficient index WKRI (Weighted k-step Reachability Index) and index construction algorithm for answering WCKR queries. The algorithm is based on two pruning strategies to construct an index that does not contain redundant information among all vertex pairs.
- (2) We propose global and local indexing strategies to reduce the index size and speed up the query efficiency. These two indexes are based on minimum vertex coverage to construct indexes for all vertices (global) or restricted to vertices in the minimum vertex coverage set (local), which are used to speed up query processing and reduce index size.
- (3) We conduct experiments based on several real datasets, and the experimental results verify the efficiency of the method in this paper from different angles.

The rest of this paper is organized as follows. Section 2 discusses the basics as well as related work, Section 3 proposes WKRI index for WCKR queries and gives the index construction and query processing methods, Section 4 proposes two optimized indexes GWKRI and LWKRI based on the idea of minimum vertex coverage. Finally, experimental results are shown in Section 5 and the full paper is summarized in Section 6.

### 2 Preliminaries

An undirected weighted graph G can be represented by a quaternion as  $G = (V, E, \Sigma, w)$  where the set of vertices of G is denoted by V, the set of edges is  $E = \{(u, v) \mid u, v \in V\}$ ,  $\Sigma$  denotes the set of weights on all the edges in E, and w is the mapping function of edges to weights, with w(e) denoting the weights on edge e. For any vertex  $u \in V$ , the set of neighboring vertices of u is denoted as  $N(u) = \{v | (u, v) \in E\}$ . Obviously, the degree of u d(u) = |N(u)|. Any path

P connecting two vertices u and v can be represented as a sequence of vertices  $(u=v_0, v_1, \ldots, v_i=v)$ , where  $(v_j, v_j+1) \in E$   $(0 \leq j \leq i-1)$ . The length of P is len(P)=i. Assuming that  $P_{min}$  denotes the shortest path among all the paths between u, v, the shortest distance between u, v can be represented by  $P_{min}$ , i.e.,  $dis(u, v) = len(P_{min})$ .

**Definition 1.** (Weight Constraint Reachability) Given a weight constraint c, any two vertices  $u, v \in V$ . The vertex u is said to be weight-constraint-reachable to v if there exists a path P from u to v, and the weights of all edges in P satisfy c.

**Definition 2.** (k-step Reachability) Given a distance threshold  $k, \forall u, v \in V$ . The vertex u is said to be k-step reachable to v if there exists a path P from u to v that satisfies len  $(P) \leq k$ .

**Problem Statement.** Given an undirected weighted graph G and a query Q(u, v, c, k), where u,v are the two vertices of the query, c is a constraint, which can be either a semi-bounded interval  $\leq x, \geq y$ , or a bounded interval [x, y], and k is a distance threshold. The weight-constrained k-step reachability query Q(u, v, c, k) is used to answer the question of whether there exists a path P between vertices u, v where the weights on all edges in P satisfy the weight constraints c and  $len(P) \leq k$ .

#### 2.1 Related Work

#### 2.1.1 Weight-Constrained Reachability Query Algorithm

Literature [13] studied Efficient processing of Span-Reachability queries on temporal graphs. Given a temporal graph G, two vertices u and v, and a time interval  $[t_s, t_e]$  as a constraint, a Span-Reachability query on the temporal graph is used to detect whether u can reach v through an edge whose moment value falls within the interval  $[t_s, t_e]$ . If the moment information on an edge is considered as a weight, this type of query processing problem belongs to the weight-constrained-reachability query problem. The authors propose a TILL index to support efficient processing of Span-Reachability queries on temporal graphs.

Literature [14] proposes a binary index tree based on edge weights, which is used to solve the weight-constrained-reachability (WCR) problem on ordinary graphs. Taking the constraint  $\leq y$  as an example, the construction process of the edge-indexed binary tree involves two steps: first, the input weighted graph is processed to construct a minimum spanning tree T, and then the edge-indexed binary tree is constructed based on T. Given the minimum spanning tree, the construction process of the edge-indexed binary tree is as follows: (1) Select the edge e with the largest weight value from T and use it as the root node of the edge-indexed binary tree. (2) Remove the edge e from T. This operation splits T into two subtrees  $T_1$  and  $T_2$ . The next operation is to repeat the above two steps until all vertices and edges in T are removed. Finally, all vertices in T are inserted into the appropriate places in the edge-indexed binary tree in a bottom-up manner. For a given query, a vertex u weight-constrainted-reachable to a vertex v if the weights corresponding to the lowest common ancestor of the two query vertexs u and v in the edge-indexed binary tree satisfy the constraint c.

The literature [15] studied the shortest distance query problem with quality constraints in large graphs. For real-life graphs, if the quality values on the edges (e.g.,

bandwidth in a routing network) are regarded as weights, when given a quality constraint, the edges that satisfy the constraint are valid edges. The article focuses on investigating whether it is possible to find a shortest path along a valid edge for two vertices s and t given in a graph. Although the problem is a shortest distance query problem, the core idea is still to construct a 2-hop index based on weights and perform a fast shortest distance query based on it, it is similar to the weight-constrained reachability problem.

The above mentioned literature [13, 15] constructed 2-hop indexes to answer the reachability as well as the shortest distance problem, while literature [14] utilized tree indexes to answer the reachability problem. However, none of these three methods are applicable to solve the WCKR problem because none of the indexes constructed by these three methods take into account the constraints of path length.

#### 2.1.2 K-step Reachability Query Algorithm

For the k-step reachability query problem, traditional solutions include the PLL [17] algorithm as well as the K-Reach [19] algorithm.

PLL can answer a k-step reachability query by comparing the length of the shortest path between two vertexs with a given distance threshold by recording the length of the shortest path in the index label entries. The index label of each vertex u in the PLL index can be expressed as  $L(u) = \{(hop_1, dis_1), (hop_2, dis_2), \ldots, (hop_l, dis_l)\}$ , where  $(hop_i, dis_i)$  denotes that the length of the shortest path from vertex u to vertex  $hop_i$  is  $dis_i(1 \le i \le l)$ . When processing the query Q(u, v, k), first determine whether there exists a common vertex  $hop_i$  in L(u) and L(v), and if so, further determine whether the sum of the shortest distance from u to  $hop_i$  and that from v to  $hop_i$  is  $\le k$ . If the condition is satisfied, then it means that u reaches the vertex v in step k. To build the index, a BFS traversal is required from each hop vertex  $hop_i$ . The PLL algorithm constructs indexes for the k-step reachability query problem on ordinary graphs. The indexes contain only the length information of the paths, and thus cannot answer the k-step reachability query with weight constraints.

K-Reach constructs a k-step passing closure covering all vertices in the set based on the minimum vertex cover and records the distance between each vertex and the vertices in its passing closure. When answering a k-step reachable query, the query vertices are processed separately based on whether they belong to the minimum vertex coverage or not. As the value of k increases, the size of the passing closure for each vertex rises exponentially, thus the algorithm has a large index size. On the other hand, the authors have also proposed an optimization method that trades time for space to reduce the index size. However, like PLL, K-Reach maintains distances in the index and has no information about the weights on the edges in the path, and thus cannot handle k-step reachable queries with weight constraints.

Literature [20] proposed a novel approach to answer the k-step reach problem with label constraints based on the above two algorithms. In this paper, the authors proposed a search algorithm based on upper and lower bounds to answer the K-Reach query problem. It is the first algorithm that uses 2-hop indexes as upper and lower bounds to answer K-Reach queries. Although the method combines the 2-hop index and the K-Reach algorithm, its main idea is to solve the label-constrained reachability

problem, and thus it cannot deal with weight-constrained k-step reachability queries, but the idea is still worthwhile.

#### 2.1.3 Other Reachability Query Algorithm

In addition to the above reachability query processing methods for weights constraints and k-steps constraints, researchers have also conducted in-depth studies on other types of reachability queries, including parallel processing methods for unconstrained reachability queries [21, 22], sink-graph reachability query processing methods based on graph parsimony [23], label-constrained reachability query processing methods based on dynamic graphs [24], and label-constrained reachability query processing methods based on distributed computing [25]. These methods effectively extend the application scope of reachability queries.

## 3 WKRI Algorithm

Given a weighted undirected graph  $G = (V, E, \Sigma, w)$  and a query Q(u, v, c, k), the most straightforward way to solve the WCKR query problem is to perform a BFS/DFS traversal [26, 27]. Specifically, for each query Q, we performed a BFS traversal from vertex u. In the traversal, only edges that satisfy the weight constraint c are traversed, and vertex u is reachable to vertex v if vertex v can be reached and the path length also satisfies the distance constraint k.

Although BFS or DFS traversal can solve the WCKR query problem, the query process may access all the vertices in the graph, and thus the query is inefficient and poorly scalable. In this section, we propose a novel algorithm——WKRI, which can efficiently solve the WCKR query problem.

#### 3.1 WKRI Index

The 2-hop index records the shortest path length, which is used to solve the shortest distance query problem and can also be used to answer the k-step reachability query problem. For example, for the weighted undirected graph G of Fig. 1, the corresponding 2-hop distance index is shown in Table 1. For each vertex u, each row in the table denotes the label L(u) of that vertex, and each item I=(w,k) in L(u) is a binary indicating that the shortest distance from vertex w to vertex u is k. Answering whether u can k-step-reachable to v based on this index can be described simply as follows: given a query Q=(u,v,k), if there exists  $(w_i,k_1)\in L(u), (w_j,k_2)\in L(v)$  that satisfies  $w_i=w_j$  and  $k_1+k_2\leq k$ , then the result of the query Q will be true, and false otherwise.

As can be seen from Table 1, the 2-hop distance index only retains information about the length of the shortest path between two vertexs. If the WCKR query is answered by adding the weights on the edges in the shortest paths to each item in this index, the information about the weights of the non-shortest paths will be missed, resulting in inaccurate query results. For example, a query through Table 1 shows that the path from a to c is only  $a \to c$ , which is also the shortest path from a to c. However, according to Fig. 1, it is known that there are other non-shortest paths

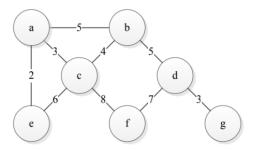


Fig. 1 Weighted undirected graph G

Table 1 2-hop distance index

ID	Label				
L(a)	(c,1)	(d,2)	(b,1)	(a,0)	
L(b)	(c,1)	(d,1)	(b,0)		
L(c)	(c,0)				
L(d)	(c,2)	(d,0)			
L(e)	(c,1)	(a,1)	(e,0)		
L(f)	(c,1)	(d,1)	(f,0)		
L(g)	(c,3)	(d,1)	(g,0)		

The vertex processing order is c, d, b, a, f, e, g.

from a to c, such as  $a \to e \to c$ ,  $a \to b \to c$ , and so on. If a given query needs to detect whether there exists a path between vertices a to c with a length not exceeding 2 and a weight between 4 and 6, it can be seen from Figure 1 that the path that satisfy the condition is  $a \to b \to c$ . However, only the information of the shortest paths is recorded in Table 1. For this query, the path that satisfies the condition is not recorded in Table 1. If weight information is added only to the index entries in Table 1 then weight information on non-shortest paths such as  $a \to e \to c$ ,  $a \to b \to c$ , etc., will be missed. Therefore the index used to answer the WCKR query needs to cover the weight information corresponding to all paths. Taking Fig. 1 as an example, BFS traversal is used to visit all the vertices, and all the paths traveled during the traversal and the weight information are recorded. Part of the constructed index(contains only three hop vertices a,b,c) is shown in Table 2. For each vertex u, each row in the table represents the path label L(u) of that vertex, where each label item  $I = (v, w_s, w_e, k)$ is a quaternion representing a path P from u to v, which has the range of the weights on the edges of the path P as  $[w_s, w_e]$ , and the distance of the path is k. Although this index can correctly answer the WCKR query, the index construction method based on BFS traversal has both time and space complexity as high as  $O(|V|^2)$ , which leads to a large index size and low query efficiency in practice. For this reason, efficient

redundant label identification methods need to be designed to compress the index size and improve the query efficiency.

**Definition 3.** (Path Tuple) For any vertex u, each label item  $I = (v, w_s, w_e, k)$  in L(u) denotes a reachable path P from u to v, which can be expressed in terms of a path tuple as  $T = (u, v, w_s, w_e, k)$ .

Each label item in the index can unidirectionally generate a path tuple, indicating that the path corresponding to the path tuple is reachable.

**Definition 4.** (Path Domination) Given two path tuples  $t_1 = (u, v, w_s, w_e, k)$  and  $t_2 = (u, v, w_s^1, w_e^1, k_1)$ , a path tuple  $t_1$  is said to dominate  $t_2$  if  $[w_s, w_e] \subseteq [w_s^1, w_e^1]$  and  $k \leq k_1$ .

For the path tuples  $t_1$  and  $t_2$  in Definition 4, we find that if  $t_1$  denotes that vertex u to vertex v is reachable in k steps within  $[w_s, w_e]$ , then when  $t_1$  and  $t_2$  satisfy the governing condition that  $[w_s, w_e] \subseteq [w_s^1, w_e^1]$  and  $k \le k_1$ , vertex u to vertex v must also be reachable in  $k_1$  steps within  $[w_s^1, w_e^1]$ , so the reachable path information represented by the tuple  $t_2$  is in fact redundant information, and when the path tuple is generated, we can express its reachable information with  $t_1$  instead, so  $t_2$  is in fact is a redundant tuple, and the label item that generates this tuple is also a redundant label item. That is, when the path tuple  $t_1$  dominates  $t_2$ ,  $t_2$  is a redundant path tuple, and its corresponding label item is also a redundant label item.

**Theorem 1.** If there is a label item  $I = (v, w_s, w_e, k)$  in the label L(u) of u,  $I_1$  is redundant when the label item  $I_1 = (v, w_s^1, w_e^1, k_1)$  satisfies  $[w_s, w_e] \subseteq [w_s^1, w_e^1]$  and  $k \leq k_1$ .

*Proof.* The label item  $I_1$  can be represented as the path tuple  $(u, v, w_s^1, w_e^1, k_1)$ , and the labeling item I can be represented as the path tuple  $(u, v, w_s, w_e, k)$ . According to the known conditions, we know that  $(u, v, w_s, w_e, k)$  dominates  $(u, v, w_s^1, w_e^1, k_1)$ . By inference from Definition 4,  $I_1$  is a redundant label item.

**Theorem 2.** Suppose that after the hop vertex x is processed, there exists a label item  $I_1 = (x, w_s^1, w_e^1, k_1)$  in the label L(u) of u, and a label item  $I_2 = (x, w_s^2, w_e^2, k_2)$  in the label L(v) of v. When dealing with hop vertex v, if the labeling term  $I_3 = (v, w_s^3, w_e^3, k_3)$  is generated at vertex u,  $I_3$  satisfies  $[\min(w_s^1, w_s^2), \max(w_e^1, w_e^2)] \subseteq [w_s^3, w_e^3]$  and  $k_1 + k_2 \leq k_3$ , then  $I_3$  is a redundant label item.

Proof. The positional relations of vertices u, v, x are shown in Fig.2.  $I_1$  can be represented as path tuple  $(u, x, w_s^1, w_e^1, k_1)$ ,  $I_2$  can be represented as path tuple  $(v, x, w_s^2, w_e^2, k_2)$ , and  $I_3$  can be represented as path tuple  $(u, v, w_s^3, w_e^3, k_3)$ . Since  $I_1$  and  $I_2$  represent the paths of  $u \to x$  and  $x \to v$ , respectively,  $I_1$  and  $I_2$  can be merged to represent the paths of  $u \to v$ . And the path tuples can be combined as  $(u, v, \min(w_s^1, w_s^2), \max(w_e^1, w_e^2), k_1 + k_2)$ . Since  $[\min(w_s^1, w_s^2), \max(w_e^1, w_e^2)] \subseteq [w_s^3, w_e^3]$  and  $k_1 + k_2 \le k_3$ ,  $(u, v, w_s^3, w_e^3, k_3)$  is dominated. It is a redundant path tuple, and its corresponding label,  $I_3$ , is redundant.

**Example 1.** Theorem 1 and Theorem 2 can be used to detect whether the labels in Table 2 are redundant or not, and then compress the index size by removing the redundant labels. For example, for L(d) of Table 2, since the reachable tuples corresponding to (c, 4, 5, 2) dominate the reachable tuples corresponding to (c, 3, 5, 3) and (c, 2, 6, 4, 5, 2)

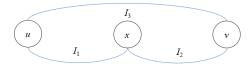


Fig. 2 The positional relationships between u, v and x

4), according to Theorem 1, (c, 3, 5, 3) and (c, 2, 6, 4) are redundant labels. Further, consider the label item (d, 4, 6, 3) in L(e). Since there are (c, 4, 5, 2) in L(d) and (c, 6, 6, 1) in L(e), and since  $[\min(4, 6), \max(5, 6)] \subseteq [4, 6]$  and  $2+1 \le 3$ , according to Theorem 2, (d, 4, 6, 3) in L(e) is a redundant labeling term. Similarly, Theorem 1 and Theorem 2 can be used to detect whether other label items are redundant, and finally the index without redundant label items is obtained.

Table 2 Part of index of all paths

Label	a	b	c
L(a)	(a,0,0,0)		
L(b)	(a,5,5,1) $(a,2,6,3)$ $(a,3,4,2)$ $(a,2,8,5)$ $(a,3,8,4)$	(b,0,0,0)	
L(c)	(a,3,3,1) $(a,5,8,4)$ $(a,2,6,2)$ $(a,4,5,2)$	(b,4,4,1)(b,2,6,3) (b,3,5,2) $(b,5,8,3)$	(c,0,0,0)
L(d)	(a,5,5,2) $(a,3,8,3)$ $(a,2,6,4)$ $(a,3,5,3)$ $(a,2,8,4)$	(b,5,5,1) $(b,3,8,4)$ $(b,4,8,3)$ $(b,2,8,5)$	(c,4,5,2) $(c,7,8,2)$ $(c,3,5,3)$ $(c,2,6,4)$
L(e)	(a,2,2,1) $(a,4,6,3)$ $(a,3,6,2)$ $(a,5,8,5)$	(b,2,5,2) $(b,3,6,3)$ $(b,2,8,5)$ $(b,4,6,2)$ $(b,5,8,4)$	(c,6,6,1) $(c,2,3,2)$ $(c,2,5,3)$ $(c,2,8,5)$
L(f)	(a,3,8,2) $(a,2,8,3)$ $(a,5,7,3)$ $(a,2,7,5)$ $(a,3,7,4)$ $(a,4,8,3)$	(b,3,8,3) $(b,4,8,2)$ $(b,2,8,4)$ $(b,5,7,2)$	(c,8,8,1) $(c,4,7,3)$ $(c,3,7,4)$ $(c,2,7,5)$
L(g)	(a,3,5,3) $(a,3,5,4)$ $(a,2,8,5)$ $(a,3,8,5)$ $(a,3,8,4)$ $(a,2,6,5)$	(b,3,5,2) $(b,3,8,4)$ $(b,2,8,6)$ $(b,3,8,5)$	(c,3,5,3) $(c,3,8,3)$ $(c,3,5,4)$ $(c,2,6,5)$

### 3.2 Index Construction

Based on Theorem 1 and Theorem 2, we propose the WKRI algorithm for constructing indexes without redundant labels to achieve efficient processing of k-step reachable queries on weighted graphs. The index construction process is as follows: first sort the vertices in descending order according to degree, then start from each vertex v, perform BFS traversal operation, and when traversing to the already processed hop vertices, end the traversal and perform pruning. At the same time, the redundancy detection rule based on Theorem 1 and Theorem 2 is used in the traversal process to prune the indexes containing weight intervals and path lengths. This pruning rule can be simply described as follows: during the traversal process starting from vertex v, if vertex u is encountered, the corresponding label item  $I = (v, w_s, w_e, k)$  is generated. If I is a redundant label item, the label item will be directly discarded, and the traversal

will stop at vertex u. If there are certain label items in the existing index, and these labeling items become redundant due to the existence of I, the redundant label items that have already been inserted will be replaced by I. The specific flow of the WKRI algorithm is shown in Algorithm 1.

#### Algorithm 1 WKRI Index Construction Algorithm

```
Input: G = (V, E, \Sigma, w)
Output: Index label L(u) for each vertex u
 1: Sort all vertices according to their degrees in descending order
    for each v \in V \operatorname{do}
        Perform BFS starting from v, and for each lower rank vertex u being visited:
 3:
        I \leftarrow (v, w_s, w_e, k)
 4:
        if isRedundant(I) = false then
 6:
            add I to L(u) and expand u in the BFS
        else Do not add I to L(u) nor expand u
 7:
        end if
 8:
 9:
    end for
10:
11: Function isRedundant(I)
    for each I_1 = (v, w_s^1, w_e^1, k_1) \in L(u) do
        if [w_s, w_e] \subseteq [w_s^1, w_e^1] \land k \le k_1 then
13:
            delete I_1
14:
        else if [w_s^1, w_e^1] \subseteq [ws, we] \land k1 \le k] then
15:
16:
            return true
        end if
17:
18: end for
    for each (x, w_s^2, w_e^2, k_2) \in L(u) and (y, w_s^3, w_e^3, k_3) \in L(v) do
19:
        if x = y \land [min(w_s^2, w_s^3), max(w_e^2, w_e^3)] \subseteq [w_s, w_e] \land k_2 + k_3 \le k then
20:
            return true
21:
        end if
22:
23: end for
24: return false
```

**Example 2.** Consider the undirected weighted graph G shown in Fig. 1, which is sorted according to degree and the vertex processing order is O=c, d, b, a, f, e, g. The construction processing of the index shown in Table 3 is as follows: first, a BFS traversal will be performed from c as the starting vertex, and a label item  $I=(c,w_s,w_e,k)$  will be firstly generated. Then the function isRedundant() is called to check whether I is redundant or not. If I is not a redundant label item, then I will be inserted into the index label of v. According to Fig. 1, there are multiple paths between c and b. Suppose that the label item (c,4,4,1) has already been deposited into L(b), and when the path  $c \to a \to b$  is accessed, its label term is (c,3,5,2). According to the pruning rule, this label term is a redundant label term and cannot be inserted into L(b), at the same time, it is no longer traversed outward from b. The other vertices

are treated similarly. Each row of Table 3 represents the label L(u) of vertex u, and each column corresponds to a vertex v, whose value represents the set of label items associated with v in L(u).

Table 3 WKRI index based on WKRI algorithm

Label	c	d	b	a	f	e	g
L(a)	(c,3,3,1) (c,4,5,2) (c,5,8,4)	(d,5,5,2)	(b,5,5,1)	(a,0,0,0)			
L(b)	(c,4,4,1) (c,5,8,3)	(d,5,5,1)	(b,0,0,0)				
L(c)	(c,0,0,0)						
L(d)	(c,4,5,2) (c,7,8,2)	(d,0,0,0)					
L(e)	(c,6,6,1) (c,2,3,2)	(d,2,5,3)	(b,2,5,2)	(a,2,2,1)		(e,0,0,0)	
L(f)	(c,8,8,1) (c,4,7,3)	(d,7,7,1)			(f,0,0,0)		
L(g)	(c,3,5,3)	(d,3,3,1)	-	-			(g,0,0,0)

**Theorem 3.** The WKRI algorithm constructs indexes that do not contain redundant path information.

Proof. For any vertex u, L(u) denotes the index labeling of  $u. I = (v, w_s, w_e, k) \in L(u)$  denotes the label itme. An index that does not contain redundant path information denotes that there must exist at least one query that cannot be answered by the index with the removal of any label item I. Assuming that a WCKR query between two vertexs can still be answered after removing  $I = (v, w_s, w_e, k) \in L(u)$ , then at least one of the following cases is satisfied: (1) There exists a label item  $(u, w_s^1, w_e^1, k_1) \in L(v)$  which satisfies  $[w_s^1, w_e^1] \subseteq [w_s, w_e], k_1 \le k$ . (2) There exist label items  $(x, w_s^1, w_e^1, k_1) \in L(u), (x, w_s^2, w_e^2, k_2) \in L(v)$  which satisfy  $[w_s^1, w_e^1] \subseteq [w_s, w_e], [w_s^2, w_e^2] \subseteq [w_s, w_e], k_1 + k_2 \le k$ . For case (1), according to the pruning rule, it is known that the post-processed vertices can not be inserted into the path labels of the first-processed vertices as hop-vertexs. For case (2), it does not hold according to Theorem 2. Therefore the WKRI algorithm constructs an index that does not contain redundant path information.

In Algorithm 1, assuming that the graph G contains |V| vertices and |E| edges, the time complexity of completing the BFS traversal of all vertices is O(|V|(|V|+|E|)). Assuming that the upper bound of the number of label items associated with each vertex is l, then during the traversal process, for each edge visited, the time complexity of determining whether the label item of a path containing the edge is redundant is O(l), and hence the time complexity of Algorithm 1 is O(l|V|(|V|+|E|)). Assuming that each vertex stores at most L labeled items, the space complexity of Algorithm 1 is O(L|V|).

#### 3.3 Query Processing

The query algorithm is processed based on the index labels, as shown in Algorithm 2. Given a query Q(u, v, c, k), where  $c = (w_s, w_e)$  is a weight constraint corresponding to three constraint forms. 1)It is corresponding to the constraint form of  $\leq w_e$  when  $w_s$  is equal to  $-\infty$ . 2) It is corresponding to the constraint form of  $\geq w_s$  when  $w_e$  is equal to  $+\infty$ . 3)It is corresponding to the constraint form of  $[w_s, w_e]$  otherwise. The specific process of querying can be described as follows: iteratively find whether there exists the same vertex in the index labels of u and v. If an identical vertex is found, the set of labels of the vertex will be examined to determine whether there exists a label item that satisfies the query condition. If it exists, the vertices u and v are reachable, otherwise the search for the next identical vertex continues.

#### **Algorithm 2** Query processing algorithm Query()

```
Input: Q(u, v, w_s, w_e, k)
Output: true/false
 1: for each I_1=(u_1,w_s^1,w_e^1,k_1)\in L(u) do 2: for each I_2=(u_2,w_s^2,w_e^2,k_2)\in L(v) do
              if u_1 = u_2 and k_1 + k_2 \le k then
 3:
                   if [min(w_s^1, w_s^2), max(w_e^1, w_e^2)] \subseteq [w_s, w_e] then
 4:
                        return true
 5:
                   end if
 6:
              end if
 7:
          end for
 8:
    end for
 9:
```

**Example 3.** Consider the indexes in Table 3. For the query (b, f, 5, 8, 3), we first find the same vertices c and d in the table by the index labels of b and f; then we proceed to detect whether there exists a label item in the table that satisfies the condition. Obviously, the label item of b (c, 4, 4, 1) and the label item of f (c, 8, 8, 1) can form the path  $b \to c \to f$ . The length of this path is 2, which satisfies the distance constraint (2; 3). However, the range of the weights of this path is [4, 8], which does not satisfy the weight constraint [5, 8]. Therefore, we continue to checking the relevant label item of the next vertex d. Since there are (d, 5, 5, 1) and (d, 7, 7, 1) in the label items of d, and the paths formed by them satisfy the weight and distance constraints of the query, it can be known that b and f are reachable. Next, consider the query (b, g, 4, 5, 1), the same hop vertexs are still c and d. However, none of the paths between b and q with c or d as intermediate vertexs satisfy the weight and distance constraints of this query, and the query result is unreachable. Finally, consider the query (f, q, 6, 8, 2), based on the indexes in Table 3, it is known that the same hop vertexs are c, d. Similar to the previous processing, Algorithm 2 first checks the related label items of c. Since none of the paths corresponding to the label items of c satisfy the weight and distance constraints of this query, it is necessary to continue to check the related label items of d. Since the paths consisting of label items (d, 7, 7, 1) and (d, 3, 3, 1)

satisfy the distance constraints of the query, but the weight range is [3, 7], which does not satisfy the weight constraints [6, 8], the final query result is unreachable.

The query algorithm mainly detects whether two query vertexs satisfy the constraints of the query by traversing the label sets of both query vertexs. In the worst case, the label sets of both query vertexs have to be traversed to give the query result. Since the first value of the indexed label item represents the hop vertex using the vertex processing order, and therefore the label items in the index are in ascending order. So the time complexity of Algorithm 2 is O(L), where L is the maximum value of the number of labeled items contained in all vertex index labels.

# 4 Optimization

Although the WKRI algorithm makes up for the shortcomings of the basic algorithm to a certain extent, since it needs to traverse from all vertices and build an index during the traversal process, the index construction time is still too long and the index size is still too large. For this reason, we further propose an index construction strategy based on minimum vertex coverage [28] to reduce the index size.

**Definition 5.** (Vertex Coverage Set) For any edge  $(u, v) \in E$ , a vertex set  $V^*$  is said to be a vertex coverage set of G if  $u, v \cap V^* \neq \emptyset$ . Among all the vertex covers of G, the one with the least number of vertices is called the minimal vertex cover.

The advantages of constructing an index based on a minimum vertex coverage set are manifold. First, constructing an index based on a vertex coverage set is essentially a compression operation on the index. The reason is that the vertex coverage set is generally smaller than the vertex set V of the graph G. Therefore, when constructing an index based on the vertex coverage set, the number of labeled items in the vertex labels can be reduced and thus reducing the index size. The smaller the size of the vertex coverage set, the smaller the size of the constructed index. Secondly, if a vertex does not belong to a vertex coverage set, all its neighbor vertices should belong to a vertex coverage set according to Definition 5. Therefore the shortest path information between any vertices in the graph will not be lost when constructing a index based on the vertices in the smallest vertex coverage set.

Sections 4.1 and 4.2 below discuss the two indexes GWKRI (Global WKRI) and LWKRI (Local WKRI) based on vertex coverage set respectively. Among them, GWKRI is a global index constructed by using the vertices in the minimum vertex coverage set as hop vertices, which has a smaller index size compared with WKRI indexe due to the compression of the number of vertices, and the query processing method is the same as that in Section 3.3. LWKRI also uses the vertices in the minimum vertex coverage set as hop vertices but only constructs indexes covering the vertices in the set, and thus has a smaller index size, but the querying process is relatively more complicated. It is a method of trading time for space.

#### 4.1 GWKRI Index Construction

The GWKRI index construction process can be divided into two steps: (1) solving for minimum vertex coverage (2) constructing the index based on the vertices in the minimum vertex coverage.

Since solving the minimum vertex coverage is an NP-hard problem[28], in order to solve it quickly, we take a step back and solve the approximate minimum vertex coverage. We apply the following method to obtain an approximate solution in linear time.

Given a vertex coverage set M with an initial value equal to the empty set and a sequence of vertices arranged in descending order of degree, the basic process of solving the approximate minimum vertex cover is to select the vertex u with the largest degree and add it to M, then delete u and its associated edges and update the degrees of vertices affected by u being deleted. This process is repeated until there are no edges in the graph, and the approximate minimum vertex coverage M can be obtained.

Repeatedly selecting the vertex with the largest degree needs to maintain the order of vertex degrees, and updating the degree of the affected vertex will change the original ordering of vertex degrees. If you simply re-sort the vertices using the sorting algorithm, it will take more time. In order to solve this problem, this paper proposes an approximate minimum vertex coverage solution method with linear time complexity. The core idea of this method is to record the position of the last vertex among the vertices corresponding to each degree value i in the sorted array, so that when updating the degree of any vertex, the adjustment of the vertex position can be completed in O(1) time. This ensures the correctness of sorting the vertices in the array in descending order of degree.

The process of solving the approximate minimum vertex cover is shown in Algorithm 3, in which 4 arrays are used, namely: (1) **node** array, the size of which is also equal to |V|, which stores vertices sorted in descending order of degree, (2)) reversal array, the size of the array is equal to |V|, the subscript corresponds to the vertex number, the element value represents the subscript of the vertex in the **node** array, this array is used to save the mapping relationship between the vertex number and the subscript position, (3) degree array, the size of this array is equal to |V|, which stores the degrees of all vertices, (4) end array, the size of this array is equal to the maximum value of the degrees of all vertices in the graph plus 1. The element value with subscript i is equal to the subscript of the last vertex with degree i in the **node** array. Lines 1-12 of Algorithm 3 initialize relevant variables. Lines 12-28 loop to solve the coverage set M. The condition of the loop is to determine whether there is an edge in the graph. If it exists, lines 14-15 will find the vertex with the largest degree and add it to the coverage set M. Lines 16-25 loop to process all the neighbors of u. The basic idea is to reduce the degree of the neighbor by one, which is equivalent to the operation of deleting u and its associated edges, and then place the neighbor with the degree reduced by one in the appropriate place in the **node** array, so that the vertices in the **node** array are still ordered in descending order of vertex degree.

Figure 3 shows the specific process of how index array end maintaining the sorted array. Observing Figure 3(a), we can see that vertex c is the vertex with the largest degree, so vertex c is first added to the coverage set, and the degrees of its neighbor vertices a, b, e, f are updated at the same time. For vertex a, its degree before updating is 3, so exchange a with vertex d whose subscript is equal to end[3] in the node array. After that, the degree of a is reduced by one, and the value of the element with subscript 3 in end is reduced by one, which means that there is one less vertex with

#### Algorithm 3 Minimum Vertex Coverage Set Construction

```
Input: G = (V, E, \Sigma, w)
Output: The minimum vertex coverage set M
 1: M \leftarrow \emptyset
 2: for each u \in V do
         end[degree[u]] = end[degree[u]] + 1
    end[d_{max}] = end[d_{max}] - 1
    for d \leftarrow d_{max} - 1 \ to \ 0 \ \mathbf{do}
         end[d] = end[d] + end[d+1]
    end for
 8:
    for i \leftarrow 0 to |V| do
 9:
         reversal[node[i]] = i
10:
11: end for
12: e \leftarrow |E|, i \leftarrow 0
    while e > 0 do
13:
         u = node[i]
14:
         M = M \cup u
15:
         for each v \in N(u) do
16:
17:
             d \leftarrow degree[v]
             temp \leftarrow node[end[d] - 1]
18:
             node[end[d] \ - \ 1] \leftarrow v
19:
             node[reversal[v]] \leftarrow temp
20:
             reversal[temp] \leftarrow reversal[v]
21:
22:
             reversal[v] \leftarrow end[d] - 1
             end[d] \leftarrow end[d] - 1
23
             degree[v] \leftarrow d - 1
24:
         end for
25:
         e = e - degree[u]
26:
         i = i + 1
27:
    end while
28:
29: return M
```

degree 3. The next vertex to be processed is b. Since its degree is 3, and the element with subscript 3 in the end array is 2, corresponding to the vertex with subscript 2 in the node array, it can be found that it is b itself, so there is no need to exchange. Then reduce the degree of b by one, and further reduce the value of the element with index 3 in the end array by one. Vertices e and f are then processed. The specific process is similar. The state after processing these four vertices is shown in Figure 3(b).

Algorithm 3 uses four one-dimensional arrays to cache intermediate results during operation, including **end**, **node**, **degree** and **reverse** arrays. The upper bound on the size of these four arrays is the number of vertices of the input data graph, so the space complexity of Algorithm 3 is O(|V|). The cost of the algorithm in the initialization phase is related to the number of vertices in the graph, so the cost of the initialization phase is O(|V|). In the coverage set solving phase, each edge needs to be visited once,

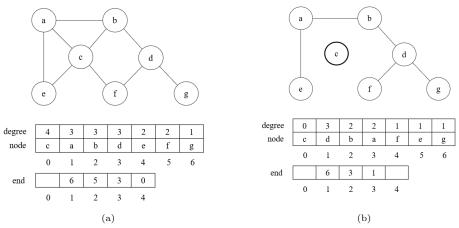


Fig. 3 Linear update method for vertex degree ordering of minimum coverage set

and the cost of processing a single edge at the same time is O(1), so the cost of this phase is O(|E|). In summary, the time complexity of Algorithm 3 is O(|V| + |E|).

For the vertices in the minimum vertex cover, the vertex processing order is obtained by arranging them in descending order according to their degree. Select vertices as hop vertexs according to the processing order for BFS traversal, and the index labels of all vertices can be established. The construction process is consistent with the WKRI algorithm. Example 4 details the process of constructing the GWKRI index using minimum vertex coverage.

#### 4.2 LWKRI Index Construction

In order to further reduce the index size, we propose the LWKRI index. Compared with GWKRI, the LWKRI index only builds index labels for the vertices in the coverage set. Therefore, based on GWKRI, it is necessary to determine whether the currently visited vertex belongs to the vertex in the coverage set. If it does, determine whether

Table 4 GWKRI index

Label	c	d	a
L(a)	(c,3,3,1) (c,4,5,2) (c,5,8,4)	(d,5,5,2)	(a,0,0,0)
L(b)	(c,4,4,1) (c,5,8,3)	(d,5,5,1)	(a,5,5,1)
L(c)	(c,0,0,0)		
L(d)	(c,4,5,2) (c,7,8,2)	(d,0,0,0)	
L(e)	(c,6,6,1) (c,2,3,2)	(d,2,5,3)	(a,2,2,1)
L(f)	(c,8,8,1) (c,4,7,3)	(d,7,7,1)	
L(g)	(c,3,5,3)	(d,3,3,1)	

the path is redundant and decide whether to insert the index, otherwise directly record the relevant information of the path and enter the next round of BFS traversal, as shown in Algorithm 4.

```
Algorithm 4 LWKRI Index Construction Algorithm
```

```
Input: G = (V, E, \Sigma, w), M
Output: Index label L(u) for each vertex u
 1: for each v \in M(\text{from higher order to lower}) do
       Perform BFS starting from v, and for each vertex u being visited:
       I \leftarrow (v, w_s, w_e, k)
 3:
 4:
       if v \in M then
           if isRedundant(I) = false then
 5:
              add I to L(u) and expand u in the BFS
 6:
 7:
           else Do not add I to L(u) nor expand u
           end if
 8:
       else continue
 9:
       end if
10:
11: end for
```

**Example 5.** Considering the undirected weighted graph G in Figure 1, the vertex processing order c, d, a in M is obtained by arranging it in descending order according to the degree value. When processing c, four vertices a, b, e, f need to be accessed. When a is encountered in the process of processing c, it will be judged whether the resulting path is redundant. If it is redundant, it will be discarded. Otherwise, the label item about c will be inserted into the index label of a. Since b, e, and f are not in the coverage set, no additional judgment is required when accessing b, e, and f. You can directly record the path information related to the path, and then continue traversing

in the same way. Other vertices are processed similarly, and the final LWKRI index is shown in Table 5.

Table 5 LWKRI index

Label	c	d	a
L(a)	(c,3,3,1) (c,4,5,2) (c,5,8,4)	(d,5,5,2)	(a,0,0,0)
L(c)	(c,0,0,0)		
L(d)	(c,4,5,2) (c,7,8,2)	(d,0,0,0)	

Table 5 gives the LWKRI index. Compared with the GWKRI index of Table 4, the size of the LWKRI index is significantly reduced. Assume that any hop vertex generates at most l label items for each other vertex. Since the LWKRI index only indexes vertices in the coverage set, the upper bound on the number of label items for each vertex is  $|M| \times l$ , so space complexity is  $O(l|M|^2)$ . The time complexity of Algorithm 4 for building the LWKRI index is consistent with the complexity of building the GWKRI index. The difference is that the LWKRI index only stores label items related to the vertices in the minimum vertex coverage set M.

#### 4.3 Query Processing

The query processing method based on the GWKRI index is the same as the query processing method based on the WKRI index. The query processing algorithm in this section mainly introduces the LWKRI index, which is divided into the following three situations: (1) Both vertices in the query belong to the minimum vertex coverage; (2) Only one of the two vertices belongs to the minimum vertex cover; (3) Neither of the two vertices belongs to the minimum vertex cover.

In order to handle these three situations uniformly, we take advantage of the following properties of the minimum vertex cover set M: if the vertex  $u \notin M$ , then all neighbors of u belong to M. This property can be simply proved by contradiction: if there is a neighbor  $v \notin M$  of u, then  $u, v \cap M = \emptyset$ , which violates the definition of a vertex coverage set.

Therefore, for the first case, it can be answered directly through the index, as shown in line 1-2 of Algorithm 5. The Query() function in the algorithm corresponds to the query algorithm in Algorithm 2. For the second case, as shown in lines 3-16 of Algorithm 5, the query can be transformed into a k-1 step reachable query for neighbor vertices of non-minimum vertex covering set vertices. The third case corresponds to lines 17-25 of Algorithm 5. First, find the neighbor vertices of vertices u and v in the coverage set, then change k in the query condition to k-2, we can process the reachability between the neighbors of the two query vertexs to answer the reachability between u and v. The specific process is shown in Algorithm 5.

#### Algorithm 5 Query processing algorithm of LWKRI

```
Input: Q(u, v, w_s, w_e, k)
Output: true/false
 1: if u \in M \land v \in M then
          return Query(Q)
 2:
     else if u \in M \land v \notin M then
          for each x \in N(v) do
 4:
               w_x \leftarrow w(e_{x \to v})
 5:
               if Query(u, x, w_s, w_e, k-1) \land w_x \in [w_s, w_e] then
 6:
 7:
                    return true
               end if
 8:
          end for
 9:
     else if u \notin M \land v \in M then
10:
          for each y \in N(u) do
11:
               w_y \leftarrow w(e_{y \to u})
12:
               if Query(y, v, w_s, w_e, k-1) \land w_y \in [w_s, w_e] then
13:
                   return true
14:
               end if
15:
          end for
16:
     else if u \notin M \land v \notin M then
17:
          for each y \in N(u) do
18:
               for each x \in N(v) do
19:
                   \begin{array}{l} w_x \leftarrow w(e_{x \rightarrow v}); \ w_y \leftarrow w(e_{y \rightarrow u}) \\ \text{if} \ Query (y, x, w_s, w_e, k-2) \ \land \ w_x, w_y \in [w_s, w_e] \ \text{then} \end{array}
20:
21:
                        return true
22:
                   end if
23
               end for
24:
          end for
25:
26: end if
27: return false
```

The worst-case time complexity of Algorithm 5 is mainly reflected in the third case, when answering a given query requires processing  $d(u) \times (d(v))$  queries based on the neighbors of the query vertex. Since the index label of a vertex contains at most |M| hop vertexs, the cost of finding common hop vertexs is O(|M|). In addition, the cost of judging k constraints is O(1), and the cost of judging weight constraints is  $O(|\Sigma|)$ , so the worst-case time complexity of Algorithm 5 is  $O(d(u) \times d(v) \times |M| \times |\Sigma|)$ .

Although the algorithm proposed in this article studies undirected weighted graphs, it can be extended to directed weighted graphs. In terms of algorithm design, the difference between undirected graphs and directed graphs is as follows: in terms of constructing a 2-hop index, there are two labels for each vertex v, one label contains the vertices that can be reached by v, and the other label contains the vertices that can reach v. An undirected graph contains only one index label. Therefore, when building an index, a directed graph only has one more round of reverse traversal than an undirected graph.

## 5 Experiment

#### 5.1 Experimental Setup

The experiment in this article is run on a large server with 20 cores, Intel Xeon Gold 5218R CPU clocked at 2.1GHz, and 1024G DDDR4 memory. The programming language is C++, the compilation environment is g++9.4.0, and the operating system is Ubuntu 20.04.

There are three indexes used for comparison in the experiment, including (1) WKRI index, (2) GWKRI index, and (3) LWKRI index. The main evaluation indicators of the experiment include index size, index construction time and query response time.

#### 5.2 Dataset

The 15 real data sets used in the experiments of this article include Email-EuAll, web-Google, soc-LiveJournall, WikiTalk, com-Orkut, cit-Patents<sup>1</sup>, uniprot22m, uniprot100m, uniprot150m, go-uniprot, 10go-uniprot<sup>2</sup>, dbpedia<sup>3</sup>, twitter<sup>4</sup>, Amazon and Web trackers<sup>5</sup>. Among them, com-Orkut and Web trackers contain more than 100 million edges. Table 6 shows the relevant information of these data sets, where the size of the graph is |V| + |E|, and the number of vertices |M| in the covering set is the number of vertices in the approximate minimum covering set calculated using the method introduced in Section 4.1.In addition, based on the above original dataset, this paper also changes the range of the weight set from  $|\Sigma| = 10$  to  $|\Sigma| = 100$ ,  $|\Sigma| = 200$ , and  $|\Sigma| = 500$  while keeping the number of vertices and edges unchanged, and it is used to test the effect of the change of the range of weights on the performance of this paper's algorithm.

#### 5.3 Performance Comparison and Analysis

Since this paper is the first to propose a simultaneous solution to the weight-based and distance-constrained reachability (WCKR) query problem, the comparative experiments constructed focus on online search-based methods such as BFS traversal. At the same time, a large number of experimental comparisons between the baseline method (WKRI) and the optimization methods (GWKRI, LWKRI) proposed in this paper are also carried out to analyze the index construction time, index size, and the corresponding query time of the different methods. The experimental results verify the high efficiency of the baseline method and the optimization method in this paper.

### 5.3.1 Index Size

Table 7 demonstrates the comparison of the three indexes in terms of index size. From Table 7, it can be seen that the size of the three indexes decreases gradually, and on some datasets, the LWKRI index is about 5 times smaller than the WKRI index and

<sup>&</sup>lt;sup>1</sup>http://snap.stanford.edu/

<sup>&</sup>lt;sup>2</sup>http://www.uniprot.org/

<sup>&</sup>lt;sup>3</sup>http://dbpedia.org/

<sup>4</sup>http://twitter.mpi-sws.org/

<sup>&</sup>lt;sup>5</sup>http://konect.cc/

**Table 6** Dataset statistics ( $|\Sigma| = 10$ )

Dataset	V	E	graph size	average degree	M
Email-EuAll	231,000	223,004	454,004	1.93	16,875
web-Google	371,753	517,805	889,558	2.79	106,481
soc-LiveJournall	971,232	1,024,140	1,995,372	2.12	85,476
uniprot22m	1,595,444	1,595,442	3,190,886	2.01	141,517
WikiTalk	2,281,879	2,311,570	4,593,449	2.03	167,440
dbpedia	3,365,623	7,989,191	11,354,814	4.75	403,874
uniprot100m	16,087,295	16,087,293	32,174,588	2.01	1,366,073
twitter	18,121,168	18,359,487	36,480,655	2.03	423,057
uniprot150m	25,037,600	25,037,598	50,075,198	2.01	2,148,371
10go-uniprot	469,526	3,476,397	3,945,923	15.03	161,038
cit-Patents	3,774,768	16,518,947	20,293,715	8.75	1,726,788
go-uniprot	6,967,956	34,769,339	41,737,295	10.12	20,155
Amazon	31,050,733	82,677,131	113,727,864	5.33	4,316,214
Web trackers	40,421,974	140,613,762	181,035,736	6.91	5,101,631
com-Orkut	3,072,441	117,185,083	120,257,524	18.42	463,214

about 2 times smaller than the GWKRI index, which indicates that the index size can be effectively reduced by using the index construction strategy based on the minimum vertex coverage.

#### 5.3.2 Index Construction Time

In this section, the construction times of the three indexes are compared, and the experimental results are shown in Table 8, where the GWKRI index and the LWKRI index include the computation time for the minimum vertex coverage set. From Table 8, it can be seen that the construction time of GWKRI index is about 4 times faster than WKRI index on sparse graph. The reason is that the WKRI index needs to perform traversal operations from each vertex in the graph during construction. In contrast, GWKRI only needs to perform traversal operations from the vertices in the minimum vertex cover. As the graph density increases, the number of vertices in the minimum vertex coverage set also increases. By the time the vertices in the minimum vertex coverage are processed, most of the labeled items have already been obtained, so it may not be necessary to perform traversal operations from other vertices when subsequent vertices are processed, in which case the index construction time of WKRI is approximate to that of GWKRI. It can also be seen from Table 8 that the construction time of the LWKRI index is approximate to that of the WKRI, mainly because although the LWKRI index only stores the index label entries related to the vertices in the minimum vertex coverage, it is not possible to perform effective pruning when encountering the vertices which are not in the vertex coverage set during the traversal process, and such a situation leads to the traversal overhead to increase.

Table 7 Index sizes (MB)

Dataset	WKRI	GWKRI	LWKRI
Email-EuAll	11.1	7.5	2.2
web-Google	26.8	20.8	8.1
soc-LiveJournall	41.4	25.9	10.6
uniprot22m	59.5	33.5	15.3
WikiTalk	86.8	49.1	22.3
dbpedia	584.6	295.5	143.7
uniprot100m	675.8	397.3	182.4
twitter	869.6	554.2	238.1
uniprot150m	1,136.6	671.2	305.8
10go-uniprot	2,703.3	1,662.4	658.1
cit-Patents	1,549.5	924.7	439.6
go-uniprot	4,123.7	3,214.6	1,297.3
Amazon	6,523.4	3,632.4	1,834.2
Web trackers	20,334.5	14,634.7	8,432.5
com-Orkut	9,354.6	6,347.3	3,145.8

This is the main reason why the time overhead increases instead when constructing the LWKRI index, despite processing fewer vertices. For the com-Orkut dataset, the index construction time is longer due to the high number of edges and denser graph.

#### 5.3.3 Query Response Time

For each dataset, a collection containing 1 million queries is randomly generated, which contains 500,000 each of reachable and unreachable queries. Table 9 shows the comparison of the query response times of the four algorithms. From Table 9, it can be seen that the BFS algorithm is far less efficient than the last three algorithms in terms of query time, and the query time may be more than 5000s when facing a large graph, which is denoted by "/" in Table 9, and thus is not discussed too much. Although the processing of the query processing algorithms based on WKRI index and GWKRI index are the same, the query performance based on GWKRI index is about 6 times faster than that of WKRI index in terms of response time, which is caused by the larger size of the index of WKRI, and thus the larger cost of traversing the index label items of the query vertex during query processing. For LWKRI index, its query efficiency is not as good as that of GWKRI, mainly due to the fact that when a query is performed based on GWKRI index, only one query needs to be processed, while when a query is performed based on LWKRI index, if the query vertex does not belong to the minimum vertex coverage, multiple queries need to be constructed and processed based on the neighboring vertices of the query vertex and hence the time overhead is also relatively large.

Table 8 Index construction time (s)

Dataset	WKRI	GWKRI	LWKRI
Email-EuAll	1.09	0.79	3.03
web-Google	3.98	3.41	5.84
soc-LiveJournall	3.44	2.11	4.38
uniprot22m	2.76	0.64	2.78
WikiTalk	4.14	1.08	5.11
dbpedia	41.26	28.64	43.56
uniprot100m	33.46	10.67	36.26
twitter	134.35	109.51	143.27
uniprot150m	56.99	20.89	56.71
10go-uniprot	1,228.13	964.24	1,334.26
cit-Patents	1,643.39	743.46	1,873.29
go-uniprot	3,294.63	1,774.23	3,362.39
Amazon	3.42h	2.34h	4.61h
Web trackers	21.42h	14.51h	24.53h
com-Orkut	7.31h	5.22h	9.54h

# 5.3.4 Comparison of Algorithm Efficiency under Different Weight Scales

In this paper, we conduct comparative experiments on index construction efficiency by varying the range of  $|\Sigma|$ . Specifically, there are four cases of  $|\Sigma|=10$ ,  $|\Sigma|=100, |\Sigma|=200$ , and  $|\Sigma|=500$ , in which the dataset of  $|\Sigma|=10$  is the original dataset. The latter three cases are to reassign the weights on each edge randomly from 0-X(X=100,200,500) while keeping the vertices and edges unchanged. The experimental results are shown in Figs. 4-6. We use four representative datasets (soc-Live-Journall, uniprot150m, cit-Patents, and 10go-uniprot) to compare the effect of the range of  $|\Sigma|$  on the index construction efficiency. Soc-Live-Journall and uniprot150m are sparser and the index building efficiency is less affected by the range of  $|\Sigma|$ , cit-Patents and 10go-uniprot are denser and the index building efficiency is more affected by the range of  $|\Sigma|$ .

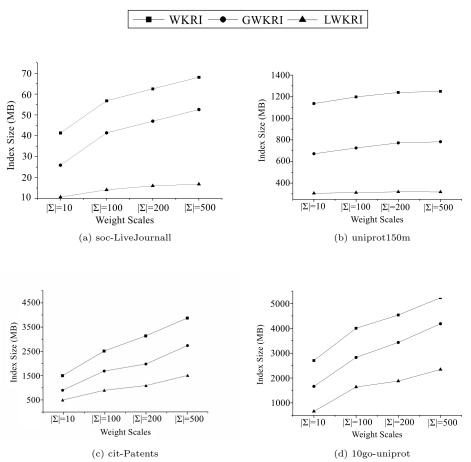
It can be seen from Figure 4, Figure 5 and Figure 6 that when the size of the weight set increases, the size of the index size and the construction time of the index generally show an increasing trend. This is because the weights are part of the index. When there are more weights, the index size will also increase accordingly. At the same time, since the number of index edges that need to be traversed also increases, the index construction time will also increase at any time. When the size of the weight set increases, the query time increases slightly, but the overall difference is not much, and the query time is relatively stable.

In addition, by comparing the three algorithms, it can be found that due to the introduction of coverage sets to reduce the number of hop vertexs, GWKRI and

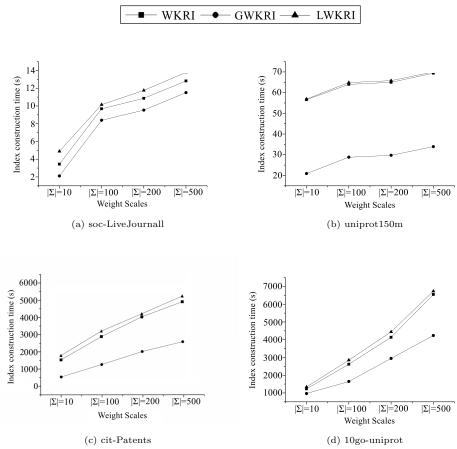
Table 9 Query time (s)

Dataset	BFS	WKRI	GWKRI	LWKRI
Email-EuAll	266.63	1.07	0.21	0.67
web-Google	629.57	1.39	0.2	0.58
soc-LiveJournall	1,468.54	1.12	0.21	0.68
uniprot22m	2,196.45	0.82	0.22	0.64
WikiTalk	2,568.94	0.8	0.18	0.54
dbpedia	3,643.97	0.92	0.28	0.66
uniprot100m	/	0.85	0.25	0.71
twitter	/	0.96	0.34	0.78
uniprot150m	/	0.85	0.26	0.73
10go-uniprot	1,597.85	1.12	0.32	0.89
cit-Patents	/	1.08	0.36	0.81
go-uniprot	/	1.17	0.39	0.86
Amazon	/	1.48	0.86	1.03
Web trackers	/	2.34	1.34	1.88
com-Orkut	/	1.76	0.99	1.15

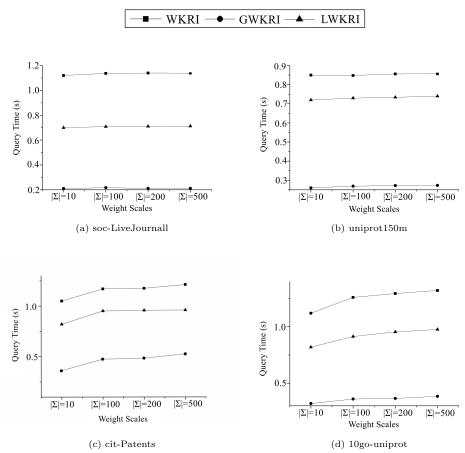
LWKRI have different optimization effects on the three indicators. LWKRI performs best if index size is considered, GWKRI performs best if index build time is considered, and GWKRI performs best if runtime is considered. The specific reasons have been explained in the previous experimental part and will not be repeated here.



 $\textbf{Fig. 4} \hspace{0.2cm} \textbf{Comparison of index size under different weight } \textbf{ranges}(\textbf{s})$ 



 ${\bf Fig.~5}~{\rm Comparison~of~index~construction~time~under~different~weight~ranges}(s)$ 



 ${\bf Fig.~6}~{\rm Comparison~of~query~time~under~different~weight~ranges}(s)$ 

## 6 Conclusion

Aiming at the k-step reachability query problem with weight constraints, we first propose the WKRI index and its construction algorithm. This algorithm builds a WKRI index containing path weight information and distance information based on the idea of 2-hop index. WKRI index improves the problems of low query efficiency and poor scalability of basic algorithms. Furthermore, in order to reduce the index size, we propose two optimized indexes GWKRI and LWKRI based on minimum coverage. Experimental results show that compared with the WKRI index, the construction efficiency of the GWKRI index is increased by 4 times, the index size is reduced by about 2 times, and the query efficiency is increased by about 6 times. The LWKRI index further reduces the index size by about 3 times based on the GWKRI index.

#### 7 Declarations

- Ethical Approval. This work is not applicable for human or animal studies.
- Competing interests. We declare that we do not have any commercial or associative interest that represents a conflict of interest in connection with the work submitted.
- Availability of data and materials. All datasets used in this study are publicly available and are discussed in Section 6. They are also available from the corresponding authors.
- Authors' contributions. All authors contributed equally to this work.
- Funding. This work was partly supported by grants from the Natural Science Foundation of China (No.: 62372101, 61873337, 62272097).

#### References

- [1] Duong, C.T., Hoang, T.D., Yin, H., Weidlich, M., Nguyen, Q.V.H., Aberer, K.: Efficient streaming subgraph isomorphism with graph neural networks. Proceedings of the VLDB Endowment 14(5), 730–742 (2021)
- [2] Sengupta, N., Bagchi, A., Ramanath, M., Bedathur, S.: Arrow: Approximating reachability using random walks over web-scale graphs. In: 2019 IEEE 35th International Conference on Data Engineering (ICDE), pp. 470–481 (2019). IEEE
- [3] Zhou, J., Zhou, S., Yu, J.X., Wei, H., Chen, Z., Tang, X.: Dag reduction: Fast answering reachability queries. In: Proceedings of the 2017 ACM International Conference on Management of Data, pp. 375–390 (2017)
- [4] Chen, Y., Chen, Y.: An efficient algorithm for answering graph reachability queries. In: 2008 IEEE 24th International Conference on Data Engineering, pp. 893–902 (2008). IEEE
- [5] Chen, Y., Chen, Y.: Decomposing dags into spanning trees: A new way to compress transitive closures. In: 2011 IEEE 27th International Conference on Data

- Engineering, pp. 1007–1018 (2011). IEEE
- [6] Trißl, S., Leser, U.: Fast and practical indexing and querying of very large graphs. In: Proceedings of the 2007 ACM SIGMOD International Conference on Management of Data, pp. 845–856 (2007)
- [7] Wang, H., He, H., Yang, J., Yu, P.S., Yu, J.X.: Dual labeling: Answering graph reachability queries in constant time. In: 22nd International Conference on Data Engineering (ICDE'06), pp. 75–75 (2006). IEEE
- [8] Peng, Y., Zhang, Y., Lin, X., Qin, L., Zhang, W.: Answering billion-scale label-constrained reachability queries within microsecond. Proceedings of the VLDB Endowment 13(6), 812–825 (2020)
- [9] Chen, X., Wang, K., Lin, X., Zhang, W., Qin, L., Zhang, Y.: Efficiently answering reachability and path queries on temporal bipartite graphs. Proceedings of the VLDB Endowment (2021)
- [10] Choudhary, P., Singh, U.: A survey on social network analysis for counterterrorism. International Journal of Computer Applications 112(9), 24–29 (2015)
- [11] Cheng, J., Ke, Y., Chu, S., Cheng, C.: Efficient processing of distance queries in large graphs: a vertex cover approach. In: Proceedings of the 2012 ACM SIGMOD International Conference on Management of Data, pp. 457–468 (2012)
- [12] Jin, R., Xiang, Y., Ruan, N., Wang, H.: Efficiently answering reachability queries on very large directed graphs. In: Proceedings of the 2008 ACM SIGMOD International Conference on Management of Data, pp. 595–608 (2008)
- [13] Wen, D., Huang, Y., Zhang, Y., Qin, L., Zhang, W., Lin, X.: Efficiently answering span-reachability queries in large temporal graphs. In: 2020 IEEE 36th International Conference on Data Engineering (ICDE), pp. 1153–1164 (2020). IEEE
- [14] Qiao, M., Cheng, H., Qin, L., Yu, J.X., Yu, P.S., Chang, L.: Computing weight constraint reachability in large networks. The VLDB journal 22(3), 275–294 (2013)
- [15] Peng, Y., Ma, Z., Zhang, W., Lin, X., Zhang, Y., Chen, X.: Efficiently answering quality constrained shortest distance queries in large graphs. In: 2023 IEEE 39th International Conference on Data Engineering (ICDE), pp. 856–868 (2023). IEEE
- [16] Gurukar, S., Ranu, S., Ravindran, B.: Commit: A scalable approach to mining communication motifs from dynamic networks. In: Proceedings of the 2015 ACM SIGMOD International Conference on Management of Data, pp. 475–489 (2015)
- [17] Yano, Y., Akiba, T., Iwata, Y., Yoshida, Y.: Fast and scalable reachability queries

- on graphs by pruned labeling with landmarks and paths. In: Proceedings of the 22nd ACM International Conference on Information & Knowledge Management, pp. 1601-1606 (2013)
- [18] Yildirim, H., Chaoji, V., Zaki, M.J.: Grail: Scalable reachability index for large graphs. Proceedings of the VLDB Endowment 3(1-2), 276–284 (2010)
- [19] Cheng, J., Shang, Z., Cheng, H., Wang, H., Yu, J.X.: K-reach: Who is in your small world. arXiv preprint arXiv:1208.0090 (2012)
- [20] Peng, Y., Lin, X., Zhang, Y., Zhang, W., Qin, L.: Answering reachability and k-reach queries on large graphs with label constraints. The VLDB Journal, 1–27 (2022)
- [21] Li, W., Qiao, M., Qin, L., Zhang, Y., Chang, L., Lin, X.: Scaling distance labeling on small-world networks. In: Proceedings of the 2019 International Conference on Management of Data, pp. 1060–1077 (2019)
- [22] Li, W., Qiao, M., Qin, L., Zhang, Y., Chang, L., Lin, X.: Scaling up distance labeling on graphs with core-periphery properties. In: Proceedings of the 2020 ACM SIGMOD International Conference on Management of Data, pp. 1367–1381 (2020)
- [23] Dietrich, J., Chang, L., Qian, L., Henry, L.M., McCartin, C., Scholz, B.: Efficient sink-reachability analysis via graph reduction. IEEE Transactions on Knowledge and Data Engineering **34**(11), 5321–5335 (2021)
- [24] Chen, X., Peng, Y., Wang, S., Yu, J.X.: Dlcr: efficient indexing for label-constrained reachability queries on large dynamic graphs. Proceedings of the VLDB Endowment 15(8), 1645–1657 (2022)
- [25] Zeng, Y., Yang, W., Zhou, X., Xiao, G., Gao, Y., Li, K.: Distributed set label-constrained reachability queries over billion-scale graphs. In: 2022 IEEE 38th International Conference on Data Engineering (ICDE), pp. 1969–1981 (2022). IEEE
- [26] Bundy, A.: Catalogue of artificial intelligence tools. In: Catalogue of Artificial Intelligence Tools, pp. 7–161 (1986). Springer
- [27] Veloso, R.R., Cerf, L., Meira Jr, W., Zaki, M.J.: Reachability queries in very large graphs: A fast refined online search approach. In: EDBT, pp. 511–522 (2014). Citeseer
- [28] Brešar, B., Kardoš, F., Katrenič, J., Semanišin, G.: Minimum k-path vertex cover. Discrete Applied Mathematics **159**(12), 1189–1195 (2011)