VL-ICL Bench: The Devil in the Details of Benchmarking Multimodal In-Context Learning

Yongshuo Zong*, Ondrej Bohdal*, Timothy Hospedales

School of Informatics
University of Edinburgh
{yongshuo.zong, ondrej.bohdal, t.hospedales}@ed.ac.uk

Abstract

Large language models (LLMs) famously exhibit emergent in-context learning (ICL) – the ability to rapidly adapt to new tasks using few-shot examples provided as a prompt, without updating the model's weights. Built on top of LLMs, vision large language models (VLLMs) have advanced significantly in areas such as recognition, reasoning, and grounding. However, investigations into multimodal ICL have predominantly focused on few-shot visual question answering (VQA), and image captioning, which we will show neither exploit the strengths of ICL, nor test its limitations. The broader capabilities and limitations of multimodal ICL remain under-explored. In this study, we introduce a comprehensive benchmark VL-ICL Bench for multimodal in-context learning, encompassing a broad spectrum of tasks that involve both images and text as inputs and outputs, and different types of challenges, from perception to reasoning and long context length. We evaluate the abilities of state-of-the-art VLLMs against this benchmark suite, revealing their diverse strengths and weaknesses, and showing that even the most advanced models, such as GPT-4, find the tasks challenging. By highlighting a range of new ICL tasks, and the associated strengths and limitations of existing models, we hope that our dataset will inspire future work on enhancing the in-context learning capabilities of VLLMs, as well as inspire new applications that leverage VLLM ICL. The code and dataset are available at https://github.com/ys-zong/VL-ICL.

1 Introduction

With the scaling of model size, large language models (LLMs) famously exhibit the emergent capability of in-context learning (ICL) [Brown et al., 2020, Dong et al., 2022]. This refers to the ability to learn from *analogy* within a single feed-forward pass – thus, enabling the model to learn completely new tasks using a few input-output examples, without requiring any updates to the model parameters. This training-free nature of ICL has led to its rapid and broad application across a wide range of scenarios and applications, as illustrated by benchmarks such as [Hendrycks et al., 2021, Zhong et al., 2023, Srivastava et al., 2023, Cobbe et al., 2021].

Vision large language models (VLLMs) are typically built on a base LLM, by augmenting it with a vision encoder and/or decoder connected by some stitching mechanism [Liu et al., 2023a,b, Bai et al., 2023, Li et al., 2023b, Alayrac et al., 2022, Koh et al., 2023, Ge et al., 2024]. These models have rapidly advanced alongside LLMs, and attracted significant attention for their remarkable multimodal capabilities in zero-shot recognition, reasoning, grounding, and visual question answering (VQA) among other capabilities. These capabilities have been thoroughly tested by a range of recent benchmark suites [Liu et al., 2023c, Fu et al., 2023, Li et al., 2023c, Yu et al., 2023]. Meanwhile, VLLMs are also widely presumed to inherit in-context learning (ICL) capabilities from their base

^{*}Co-first authors

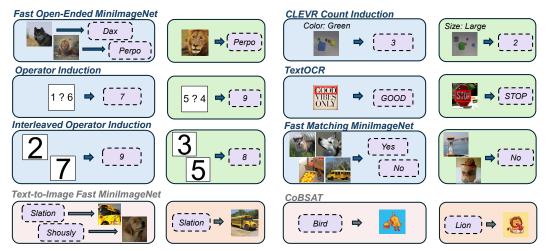


Figure 1: Illustration of the different tasks in VL-ICL Bench. Image-to-text tasks are in the first three rows, while text-to-image tasks are in the bottom row. Image-to-text tasks in the third row do reasoning on interleaved image-text inputs.

LLM. However, their abilities in this respect are poorly evaluated and poorly understood. Current VLLMs studies mainly report their zero-shot capabilities measured by the benchmarks above, while ICL is usually only evaluated qualitatively, or as a secondary consideration via few-shot visual question answering (VQA) or image captioning [Bai et al., 2023, Awadalla et al., 2023, Sun et al., 2023a, Laurençon et al., 2023], with a notable deficiency in quantitative assessment across a wider spectrum of ICL tasks. This is presumably due to the ready availability of VQA and captioning benchmarking infrastructure. However, we will show that captioning and VQA tasks are not ideal for ICL evaluation: They neither truly exploit the ability of ICL to improve performance from examples; nor they test the limits of what ICL can do, in order to motivate future VLLM research to better exploit and expose the underpinning LLM's ICL ability.

To enhance the understanding of multimodal ICL and assess the ICL capabilities of state-of-the-art VLLMs, we introduce a novel benchmark suite **VL-ICL Bench** (Figure 1), tailored for assessing VLLM in-context learning. Our benchmark suite incorporates both text-output and image-output tasks, and is designed to test various facets of VLLMs, including fine-grained perception, reasoning, rule induction, and context-length. We conduct comprehensive evaluations of state-of-the-art VLLMs that are capable of processing interleaved image-text as inputs on our benchmark. Results reveal that although certain models exhibit reasonable performance on specific tasks, none demonstrate uniform excellence across the entire spectrum of tasks, and some models perform near chance level on some tasks. We hope that this systematic study of different opportunities and challenges for multimodal ICL will support practitioners to know what is currently possible and impossible in terms of training-free learning of new multimodal tasks, and spur VLLM model developers to study how to expose as much as possible of the LLM's ICL ability to the multimodal world.

To summarise our contributions: (1) We demonstrate the limitations inherent in the common practice of quantitatively evaluating VLLM ICL via VQA and captioning. (2) We introduce the first thorough and integrated benchmark suite of ICL tasks covering diverse challenges including perception, reasoning, rule-induction, long context-length and text-to-image/image-to-text. (3) We rigorously evaluate a range of state-of-the-art VLLMs on our benchmark suite, and highlight their diverse strengths and weaknesses, as well the varying maturity of solutions to different ICL challenges.

2 Background and Motivation

2.1 The ICL Problem Setting

Given a pre-trained VLLM θ , an optional text instruction I, a context set $S = \{(x_i, y_i)\}$ of query example x and labels y, and a test example x^* , ICL models estimate

$$p_{\theta}(y^*|x^*, I, S) \tag{1}$$

with a feed-forward pass. For LLMs, x and y are typically text. For VLLMs, x can be text and/or images, and y can be text (image-to-text ICL) or images (text-to-image ICL).

This ICL setting is in contrast to the simpler zero-shot scenario, where pre-trained models estimate $p_{\theta}(y^*|x^*,I)$ purely based on the pre-learned knowledge in θ with no additional training data provided in S. The zero-shot scenario has been rigorously evaluated by diverse benchmarks [Liu et al., 2023c, Fu et al., 2023c, Yu et al., 2023], and in the following section we discuss the limitations of existing ICL evaluations that motivate our benchmark.

2.2 Common Practice in ICL Evaluation

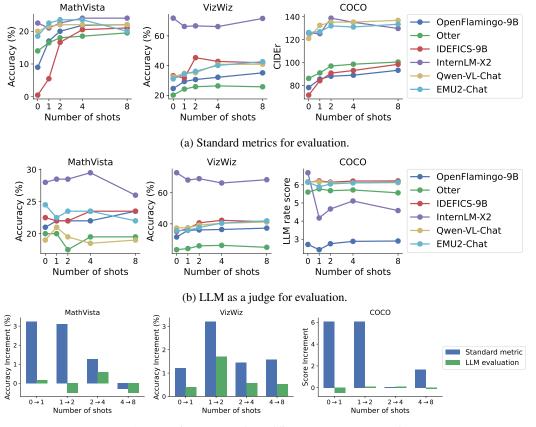
The benchmarks that have been most popular in prior attempts at quantitative evaluation of multimodal ICL are VQA and captioning. We focus our discussion in this section on image-to-text models [Alayrac et al., 2022, Bai et al., 2023, Li et al., 2023b, Laurençon et al., 2023, Awadalla et al., 2023], as in-context text-to-image models [Ge et al., 2024, Koh et al., 2023] are relatively less common and less mature, so there is no common evaluation practice yet. In the case of captioning, the context set S contains examples of images S and captions S0; while for VQA the context S0 contains image-question pairs S1 and answers S2.

Figure 2(a) plots the ICL performance of six state-of-the-art VLLMs on three popular benchmarks – MathVista VQA [Lu et al., 2024], VizWiz VQA [Gurari et al., 2018], and COCO captioning [Lin et al., 2014] for varying numbers of training examples (shots). While the performance of the different models varies, the key observation is that most of the lines shown are only weakly increasing. It means that for all models, there is limited improvement achieved by ICL (shots > 0) compared to the zero-shot case (shots = 0). This is because, while the context set S illustrates the notion of asking and answering a question or captioning images, the baseline VLLM θ is already quite good at VQA and captioning. The limiting factors in VLLM captioning and VQA are aspects such as detailed perception, common sense knowledge, etc. – all of which are fundamental challenges to the VLLM, and not aspects that can reasonably be taught by a few-shot support set.

Given the discussion above, it is unclear why performance should improve with shots at all? We conjectured that this is largely due to the VLLM learning about each dataset's preferred answer style, rather than learning to better solve multimodal inference tasks per-se. For example, in captioning zero-shot VLLMs tend to produce more verbose captions than the ground truth in COCO, and they learn to be more concise through ICL. Meanwhile, for VQA, there is a standard practice of evaluating based on string match between the ground-truth answer and the model-provided answer. For example, VizWiz has unanswerable questions, which some VLLMs answer with "I don't know" which would not be a string matched against a ground truth "Unanswerable". Some models thus learn about answer-formatting (e.g., preferred terminology; avoid using any preface or postface that may not satisfy a string match) from the context set. This is indeed a kind of ICL, but perhaps not what one expects to be learning in VQA. To validate this conjecture, we repeat the previous evaluation, but using soft matching to eliminate the impact of answer format learning. For VQA, we use a pretrained LLM to determine whether the prediction is semantically equivalent to the ground-truth while for captioning, we use an LLM to score the quality of the generated caption on a scale of score 1-10 (details in the Appendix). Fig. 2(b) shows that the curves have almost fully flattened out, with zero-shot performance having improved. Fig. 2(c) quantifies this difference by showing the average rate of improvement with shots for exact match and LLM match. The change to LLM validation almost completely eliminates any benefit of ICL over zero-shot.

In contrast to the above, popular LLM ICL benchmarks in the language domain *do* usually exhibit non-trivial ICL learning [Brown et al., 2020, Dong et al., 2022]. Figure 3 shows three state-of-the-art

²We use context set and support set interchangeably in this paper.



(c) Accuracy increments when adding more support examples.

Figure 2: VQA and captioning are poor benchmarks for image-to-text ICL. (a) Evaluating state-of-the-art VLLMs on representative examples of popular image-to-text ICL benchmarks – MathVista, VizWiz, and COCO – with standard evaluation protocol. Zero-shot performance is high, and ICL performance depends only weakly on shots, showing that ICL does not learn much. (b) Re-evaluation of VLLMs with LLM-based evaluation further reduces dependence on shots. (c) The impact of ICL on performance goes from small to negligible when moving from traditional to LLM-based evaluation. ICL on these benchmarks primarily learns answer style/format.

VLLMs along with their corresponding base LLMs, evaluated on three popular NLP tasks (AGNews [Zhang et al., 2015], MIT Movies [Ushio and Camacho-Collados, 2021] and TREC [Voorhees and Tice, 2000]). We can see that in contrast to the VQA/captioning benchmarks, models' zero-shot performance is often substantially improved by few-shot ICL. This result confirms that the LLM components in VLLMs do inherit the ICL ability of their base LLM. However, it raises the question of how we can meaningfully exploit and measure the ICL ability of VLLMs in the *multimodal* context. In the next section, we introduce our benchmark VL-ICL Bench, which does exactly this.

3 VL-ICL Bench

3.1 Main Multimodal Benchmark

Our VL-ICL Bench covers a number of tasks, which includes diverse ICL capabilities such as concept binding, reasoning or fine-grained perception. It covers both image-to-text and text-to-image generation. Our benchmark includes the following eight tasks: Fast Open MiniImageNet, CLEVR Count Induction, Operator Induction, Interleaved Operator Induction, TextOCR, Matching MiniImageNet, Text-to-image MiniImageNet and CoBSAT. We provide illustrations of the tasks in Figure 1, and summarise the diverse capabilities tested by each VL-ICL Bench task in Table 1. This table also summarises the dataset statistics, demonstrating that VL-ICL Bench is compact and




Figure 3: Evaluating state-of-the-art VLLM/LLM pairs on popular text-to-text ICL benchmarks. Few-shot ICL often substantially improves on zero-shot performance, indicating that meaningful in-context-learning is taking place, unlike for the popular image-to-text VLLM benchmarks in Fig. 2.

Table 1: VL-ICL Bench overview. It evaluates diverse capabilities and challenges of ICL with VLLMs. Meanwhile it is compact and easy to be used by researchers, without prohibitive resource requirements.

1				
Dataset	Capabilities Tested	Train Set	Test Set	Size (GB)
Fast Open MiniImageNet	I2T, Fast Binding	5,000	200	0.18
CLEVR Count Induction	I2T, Fine Grained Perception, Induction	800	200	0.18
Operator Induction	I2T, Induction, Reasoning	80	60	0.01
Interleaved Operator Induction	I2T, Induction, Reasoning, Interleaving, Long-Context	80	60	0.01
TextOCR	I2T, Fine Grained Perception, Induction	800	200	0.98
Matching MiniImageNet	I2T, Induction, Interleaving, Long-Context	1,600	400	0.11
Text-to-image MiniImageNet	T2I, Fast Binding	5,000	200	0.18
CoBSAT	T2I, Induction	800	200	0.07
Total	T2I, I2T, Binding, Perception, Long-Context, Interleaving, Induction, Reasoning	14,160	1,520	1.72

accessible. We follow the typical protocol of the ICL community [Dong et al., 2022, Tsimpoukelli et al., 2021, Min et al., 2022]³ and split each dataset into train and test splits. Few-shot in-context learning is then performed/evaluated by sampling the support/context set from the training split, and the test/query examples from the testing split. Final performance is the average of a number of such ICL episodes.

Fast Open MiniImageNet We use the variant of MiniImageNet few-shot object recognition [Vinyals et al., 2016] repurposed for ICL in [Tsimpoukelli et al., 2021]. In open-ended classification VLLMs must learn to open-endedly name an object based on a few examples, rather than simply classifying it into a pre-defined set of options. Thus the chance rate is effectively zero, rather than dependent on the number of categories. Fast-binding tasks test the ability of models to associate novel names or symbols to concepts, without relying on prior knowledge. Thus, [Tsimpoukelli et al., 2021] give synthetic names to object categories in the context/support set (e.g. dax or perpo), and the model must learn to associate the names with the illustrated visual concept in order to correctly name the test images. We use the two-way version.

CLEVR Count Induction In this dataset, models must learn to solve tasks of the type "How many red objects are there in the scene?". However, they must learn this from example rather than being explicitly prompted to do so. Specifically, we input x scene images from CLEVR [Johnson et al., 2017], along with an *attribute: value* pair that identifies a particular type of object within the scene. There are four types of attributes: size, shape, color, material. The required output y is the count of the objects in the image that meet the provided *attribute: value* criterion. To solve this task, the model has to provide fine-grained perception to support counting and differentiating object types, learn to ground the requested attribute in images, and importantly induce that the required operator mapping x to y is counting the specified object type⁴.

Operator Induction In this image-to-text task, models must solve tasks of the type 2? 7 = 9 given training examples like 1? 3 = 4. It means that besides parsing an image x to extract the numbers and the operator, models need to induce that the role of the unknown operator is addition, and then conduct simple arithmetic reasoning to apply the induced operator on the parsed test examples.

³This is different than the few-shot meta-learning community [Wang et al., 2020, Hospedales et al., 2021], which samples support/query sets from the same pool.

⁴This task could be performed zero-shot with a suitably detailed VQA prompt. However, the goal is to test whether models can learn the task from a few examples by ICL.

Available mathematical operations are plus, minus and times, and we only consider single digit numbers. We generate our own images for this task.

Interleaved Operator Induction This task tests the ability of models to reason over multiple images within x to produce a single answer y. In this variation of operator induction we give the model two query images as input containing each number in the expression, rather than a single image containing the whole expression, as above. Otherwise it is the same as the basic operator induction task. In one sense, separating the images makes the task easier, as it substantially simplifies the perception task of parsing the expression from a single image. However, it is also harder in that it requires the VLLM to perform induction and reasoning between two different images, when VLLM training (e.g., captioning) typically trains models to produce outputs that depend on a single image at a time. By introducing multiple images, it also introduces a greater number of tokens than basic operator induction, and thus stresses VLLMs' ability to use a larger context length.

TextOCR We repurpose the TextOCR dataset [Singh et al., 2021] to create a task where the model should learn to output the text shown in the red rectangle, as inspired by [Sun et al., 2023a]. Images x contain an image with a window of text highlighted, and outputs y are the OCR text. This task could be achieved by a suitably detailed zero-shot prompt, but unlike [Sun et al., 2023a] we focus on evaluating whether the task can be induced by way of example through ICL. Thus this task tests both fine-grained perception and induction capabilities.

Matching MiniImageNet This task is the simplest example of supervised learning of a relation between two images. For relation learning, inputs contain an image pair $x = \{x_1, x_2\}$, and output y indicates whether a specific relation r holds between them. VLLMs are required to learn the relation from examples where it does $(r(x_1, x_2) = true)$ and does not $(r(x_1, x_2) = false)$ hold. We re-use MiniImageNet [Tsimpoukelli et al., 2021, Vinyals et al., 2016] dataset and the relation to learn is whether the two images come from the same class or not [Sung et al., 2018], with disjoint sets of classes considered between training and testing. This task tests induction, the ability to process multiple interleaved images, and the ability to process larger context lengths.

Text-to-Image MiniImageNet This novel task tests fast concept binding in the text-to-image context. We introduce a further variation of MiniImageNet [Tsimpoukelli et al., 2021, Vinyals et al., 2016], which inputs synthetic category names x (for fast binding), and outputs images y. The model should learn from the context set to associate synthetic names with distributions over images, and thus learn to generate a new image of the corresponding category when prompted with the artificial category name (Figure 1). This task tests image generation and fast binding. LLaVA-Next-7B is used to assess generation correctness.

CoBSAT We finally also utilize a recent text-to-image CoBSAT [Zeng et al., 2024] benchmark as part of our larger VL-ICL Bench suite (Figure 1). This is a text-to-image task where the model must learn to synthesise images y of a specified text concept x (e.g., object category), but furthermore there is a latent variable common to the context set examples that must be induced and correctly rendered in novel testing images (e.g., common color of objects). This task tests image generation and latent variable induction.

Capability Summary The VL-ICL Bench suite described above goes far beyond any individual existing ICL benchmark to test diverse capabilities of multimodal ICL including (Table 1): Both *text-to-image* and *image-to-text* generation; *fast-binding* – the ability to rapidly ground new symbols to visual concepts and re-use those symbols in the context of new data; *fine-grained perception* – as required to count or read text; *interleaving* – the ability to reason over the content of multiple images when generating a single output; *rule induction* – inducing non-trivial concepts such as mathematical operators and latent variables from examples; simple *reasoning* such as arithmetic; and *long-context* – the ability of a VLLM to usefully exploit a large number of context tokens.

3.2 Text Variation

In order to compare the impact of multimodality, we also include text-version alternatives for our tasks. For datasets such as open-ended MiniImageNet, instead of images we provide image captions and use those for reasoning. For example, in CLEVR we provide enumerations of the objects in the scene, including their attributes. Note that text versions are not practical for all of the tasks, in particular, TextOCR is difficult to translate into a suitable text alternative.

4 Results

4.1 Experiment Setup

Models We evaluate a diverse family of state-of-the-art models with various sizes (ranging from 7B to 80B) and different LLM backbones on our benchmark. Specifically, for image-to-text VLLMs, we select Open Flamingo (9B) [Awadalla et al., 2023], IDEFICS (9B and 80B) [Laurençon et al., 2023], Otter (9B) [Li et al., 2023b], InterLM-XComposer2 (7B) [Zhang et al., 2023], LLaVA-Next (Vicuna-7B) [Liu et al., 2024a], Qwen-VL-Chat (9B) [Bai et al., 2023], and Emu2-Chat (34B) [Sun et al., 2023a]. For text-to-image VLLMs, we use GILL (7B) [Koh et al., 2023], SEED-LLaMA (8B, 14B) [Ge et al., 2024], Emu1 (14B) [Sun et al., 2023b], Emu2-Gen (34B) [Sun et al., 2023a]. We also evaluate GPT4V [OpenAI, 2023] on our benchmark. We use officially released model weights or GPT4 API and adopt greedy decoding for reproducibility. All experiments are conducted using three different random seeds and we report the average performance. A100-80GB GPUs are used for experiments.

Prompt For consistency, we employ the following prompt format for in-context learning. Additionally, we investigate the impact of various prompt formats, with detailed findings presented in the supplementary materials.

[Task Description]

Support Set: [Image][Question][Answer] (n-shot)

Query: [Image][Question] **Prediction**: [Answer]

4.2 Main Results

The main results for VL-ICL Bench are presented in Fig. 4 including a breakdown over shots, and summarised for the 2-shot case as a radar plot over tasks and capabilities in Fig. 5. We make the following observations: (1) VLLMs demonstrate non-trivial in-context learning on VL-ICL Bench tasks. Unlike the common VQA and captioning benchmarks (Fig. 2), our tasks have low zero-shot performance and in every task at least one model shows a clear improvement in performance with number of shots. Thus, ICL capability is now indeed being demonstrated and exploited. (2) VLLMs often struggle to make use of a larger number of ICL examples. For several tasks and models performance increases with the first few shots; but the increase is not monotonic. Performance often decreases again as we move to a larger number of shots (e.g., GPT4V CLEVR Count Induction; InternLM-XComposer2 Operator induction; IDEFICS-80B Interleaved operator induction). Models are eventually confused by this greater number of images and tokens, rather than exploiting them to learn the task at hand. This is exacerbated by the difficulty of extrapolation over context length and number of input images, which for higher-shot ICL becomes greater than the context length and image number used for VLLM training. This shows an important limit of the current state-of-the-art in ICL: Future models must support longer contexts and more images to benefit from larger support sets. (3) **GPT4V** is the best overall image-to-text model. Among all of the models GPT4V is the strongest all round (but surpassed by some such as OpenFlamingo in low-shot MiniImageNet). (4) Zero-shot performance is not strongly indicative of ICL ability. LLaVA-Next-7B [Liu et al., 2024a] is perhaps worst overall on VL-ICL Bench, which is surprising as it is a state-of-the-art open-source model in mainstream zero-shot benchmarks. This is due to point (2): Its training protocol uses one image at a time, and it uses a large number of tokens per image – thus ICL requires it to extrapolate substantially in input image number and token number, which it fails to do. (5) There is No clear winner among text-to-image models. However, text-to-image models have more consistent shot scaling than image-to-text models. This is due to training with more diverse interleaved datasets that provide multiple input images per instance, and using fewer tokens per image for better scaling.

4.3 Additional Analysis

We next use VL-ICL Bench to analyse the role of several challenges and factors influencing ICL performance.

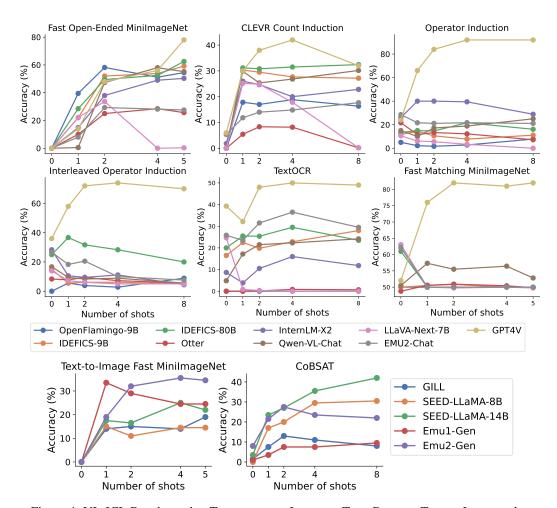


Figure 4: VL-ICL Bench results. Top two rows: Image-to-Text. Bottom: Text-to-Image tasks.

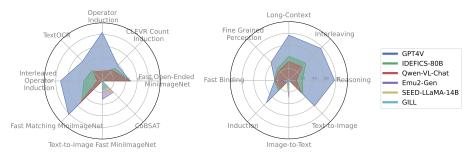


Figure 5: Illustration of how the best models perform on our benchmark. Left: By dataset separately. Right: By capability evaluated, averaging over datasets.

Fast Concept Binding In our open miniImageNet task, we follow [Tsimpoukelli et al., 2021] to require fast-binding of synthetic concept names so as to purely test models' ICL ability, without confounding by VLLMs' zero-shot ability to associate visual concepts with names. Fig. 6 compares the fast and real-world miniImageNet recognition, where we see the fast-binding case is more challenging.

Direct Comparison of Multimodal and Text ICL We can disentangle the role of text versus image inputs for some image-to-text VL-ICL Bench tasks, where we can easily provide a semantically equivalent text input describing the image, in place of image tokens. Fig. 7 shows a comparison between image-input vs text-input for count induction, operator induction, and interleaved operator

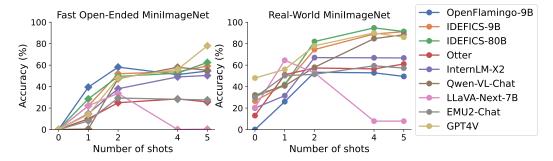


Figure 6: Comparison of fast binding vs real-names version of MiniImageNet. Fast-binding has zero accuracy for zero-shot inference, unlike the real-names version. It is thus *solely* dependent on ICL for success.

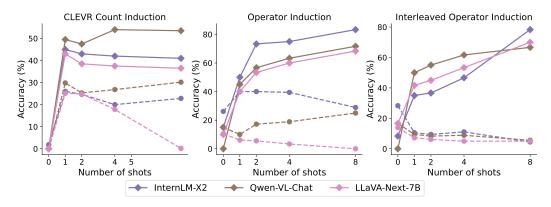


Figure 7: Comparison of multimodal (dashed line) and text (solid line) ICL. Performance increases more sharply and consistently with text inputs.

induction tasks. With text input, performance grows much more sharply and consistently with the number of shots. This is attributable to both (i) reduction of perception difficulty, and (ii) reduction in the total number of tokens compared to image input.

Scaling with Number of Shots As discussed in Sec. 4.2, the various models exhibit different scaling abilities with respect to number of shots. We summarise their scaling ability by aggregating over tasks and reporting the average accuracy increment in each shot increment Fig. 8. Evidently, VLLMs vary in their accuracy increment per shot, and how well they can extract knowledge from a growing number of shots.

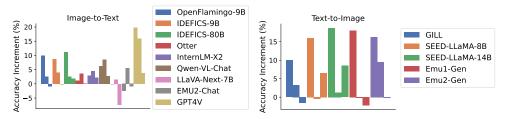


Figure 8: Aggregate analysis across datasets to find the average performance increments when more shots are added. The individual bars of one color correspond to improvements from $0\rightarrow 1$, $1\rightarrow 2$ and $2\rightarrow 4$.

4.4 Qualitative Analysis

We also include a qualitative analysis, where we analyse the impact of using more support examples on the quality of the output. We analyse text-to-image tasks in Fig. 9, using Emu2-Gen model. For text-to-image MiniImageNet the model should learn from the support examples that the artificial names *slation* and *shously* correspond to a lion and a school bus, respectively. Emu2-Gen is able to do it to a certain extent, but may get confused by additional support examples as more support examples are not necessarily helpful. In CoBSAT, the support set induces that the animal should have a glacier and desert background. With no support examples the model only displays the animal, but with more support examples it learns that it should use glacier background in the first example. In the second example, the model is able to capture that it should use desert background, but is less successful in showing the required animal – zebra. The quality of the generated images is not necessarily better with more support examples.



Figure 9: Qualitative analysis: Images generated by Emu2-Gen show the ability to learn the concept induced by the support examples.

For qualitative analysis of image-to-text tasks, we discuss some of the common mistakes that the models make for each task.

Open-Ended MiniImageNet It is relatively common for the models to predict the real-world class, even if it is asked to use the artificial names from the support set. With more support examples such mistakes are less likely to occur as the model learns to use the artificial names.

CLEVR Count Induction In many cases the model rephrases the question, while in others it says that e.g. the described object is present. Such behaviour is more common with fewer or no support examples. With more support examples the model learns to predict a count but gets incorrect answer. It can be because some objects are more difficult to recognize, e.g. if one partially covers another.

Operator Induction A very common mistake is to use a different operator than what would be induced from the support examples. For example, the model may guess it should add two numbers instead of multiplying them and vice versa.

Interleaved Operator Induction The model sometimes predicts the first displayed number or a direct combination of them, e.g. if the two numbers are 1 and 2, it returns 12. It is also relatively common to use an incorrect operator between the numbers.

TextOCR In many cases the model returns more words than are highlighted in the red box, but includes the highlighted word as one of them. It is also common that the model misses a letter in the text or returns a word that is similar but different from the correct answer. In some cases though the answer may be very different from what is highlighted, possibly returning a different word in the image.

Matching MiniImageNet The models often describe what is shown on one of the images. However, in many cases they simply return the wrong answer, saying no when it should be yes.

5 Related Work

VLLM Evaluation With the rapid development of VLLMs, researchers are creating evaluation benchmarks to thoroughly assess the capabilities of VLLMs from diverse perspectives. These evaluations range from zero-shot aggregated benchmarks such as MME [Fu et al., 2023], MMbench [Liu et al., 2023c], and MM-VET [Yu et al., 2023] to datasets designed for fine-tuning on specific aspects, such as visual reasoning [Hudson and Manning, 2019] and knowledge-grounded QA [Lu et al., 2022]. They predominantly focus on single-image scenarios, leaving in-context learning evaluation underexplored.

In-Context Learning Evaluation The term "in-context" has been used in a few ways, including to describe scenarios with interleaved inputs, such as multiple video frames or multi-turn conversations [Li et al., 2023a,b, Zhao et al., 2023, Ge et al., 2024]. Although the study of interleaved inputs presents an intriguing subject, it does not align with the core definition of in-context learning that we consider following [Brown et al., 2020, Dong et al., 2022, Min et al., 2022], which involves the emergent ability to learn a function from $x \to y$ from few-shot support input-output pairs. Prior evaluation of ICL [Awadalla et al., 2023, Bai et al., 2023, Laurençon et al., 2023, Sun et al., 2023a] in this sense is limited, and comes with serious drawbacks as discussed in Sec. 2.2. Concurrent to our work, CobSAT [Zeng et al., 2024] introduces a benchmark designed to evaluate in-context learning in text-to-image models, focusing particularly on latent variable induction capabilities. Our work expands upon this by encompassing tasks for both image-to-text and text-to-image generation, assessing a wider array of capabilities (Tab. 1). Additionally, we have incorporated CobSAT as a subset of our benchmark.

Visual In-Context Learning The term "in-context" has also been used in pure vision models, which aim to perform diverse image-to-image tasks without task-specific prediction heads [Bar et al., 2022, Wang et al., 2023a,b], such as semantic segmentation, depth estimation, object detection, etc. However, these models are explicitly trained on paired in-context input-output data to be able to perform visual ICL during inference. In this paper, we focus on multimodal vision-language ICL, which is based on the emergent ability of LLMs.

6 Conclusion

We have introduced the first comprehensive benchmark suite VL-ICL Bench for multimodal vision-and-language in-context learning with VLLMs. This benchmark suite avoids the issue with the existing mainstream but limited approach to evaluating image-to-text ICL – that ICL provides limited demonstrable benefit over zero-shot inference, and VLLMs learn answer formatting at best rather than any true multimodal capability. In contrast, VL-ICL Bench tests a wide variety of multimodal capabilities including both text-to-image and image-to-text generation, fine-grained perception, rule-induction, reasoning, image interleaving, fast concept binding, long context, and shot scaling. We hope this benchmark will inspire model developers to consider all these capabilities in VLLM development, and inform practitioners about the evolution of what VLLM ICL can and cannot do as the field develops. We also aim to expand our benchmark to incorporate more tasks and models in the future.

References

- Jean-Baptiste Alayrac, Jeff Donahue, Pauline Luc, Antoine Miech, Iain Barr, Yana Hasson, Karel Lenc, Arthur Mensch, Katherine Millican, Malcolm Reynolds, et al. Flamingo: a visual language model for few-shot learning. *NeurIPS*, 2022.
- Anas Awadalla, Irena Gao, Josh Gardner, Jack Hessel, Yusuf Hanafy, Wanrong Zhu, Kalyani Marathe, Yonatan Bitton, Samir Gadre, Shiori Sagawa, et al. Openflamingo: An open-source framework for training large autoregressive vision-language models. *arXiv preprint arXiv:2308.01390*, 2023.
- Jinze Bai, Shuai Bai, Shusheng Yang, Shijie Wang, Sinan Tan, Peng Wang, Junyang Lin, Chang Zhou, and Jingren Zhou. Qwen-vl: A frontier large vision-language model with versatile abilities. arXiv preprint arXiv:2308.12966, 2023.
- Amir Bar, Yossi Gandelsman, Trevor Darrell, Amir Globerson, and Alexei Efros. Visual prompting via image inpainting. *NeurIPS*, 2022.
- Tom Brown, Benjamin Mann, Nick Ryder, Melanie Subbiah, Jared D Kaplan, Prafulla Dhariwal, Arvind Neelakantan, Pranav Shyam, Girish Sastry, Amanda Askell, et al. Language models are few-shot learners. *NeurIPS*, 2020.
- Karl Cobbe, Vineet Kosaraju, Mohammad Bavarian, Mark Chen, Heewoo Jun, Lukasz Kaiser, Matthias Plappert, Jerry Tworek, Jacob Hilton, Reiichiro Nakano, et al. Training verifiers to solve math word problems. arXiv preprint arXiv:2110.14168, 2021.
- Qingxiu Dong, Lei Li, Damai Dai, Ce Zheng, Zhiyong Wu, Baobao Chang, Xu Sun, Jingjing Xu, and Zhifang Sui. A survey for in-context learning. *arXiv preprint arXiv:2301.00234*, 2022.
- Chaoyou Fu, Peixian Chen, Yunhang Shen, Yulei Qin, Mengdan Zhang, Xu Lin, Jinrui Yang, Xiawu Zheng, Ke Li, Xing Sun, et al. Mme: A comprehensive evaluation benchmark for multimodal large language models. *arXiv* preprint arXiv:2306.13394, 2023.
- Yuying Ge, Sijie Zhao, Ziyun Zeng, Yixiao Ge, Chen Li, Xintao Wang, and Ying Shan. Making llama see and draw with seed tokenizer. *ICLR*, 2024.
- Danna Gurari, Qing Li, Abigale J Stangl, Anhong Guo, Chi Lin, Kristen Grauman, Jiebo Luo, and Jeffrey P Bigham. Vizwiz grand challenge: Answering visual questions from blind people. In *CVPR*, pages 3608–3617, 2018.
- Dan Hendrycks, Collin Burns, Steven Basart, Andy Zou, Mantas Mazeika, Dawn Song, and Jacob Steinhardt. Measuring massive multitask language understanding. *ICLR*, 2021.
- Timothy M Hospedales, Antreas Antoniou, Paul Micaelli, and Amos J. Storkey. Meta-Learning in Neural Networks: A Survey. *IEEE Transactions on Pattern Analysis and Machine Intelligence*, 2021. doi: 10.1109/TPAMI.2021.3079209.
- Drew A Hudson and Christopher D Manning. Gqa: A new dataset for real-world visual reasoning and compositional question answering. In *CVPR*, 2019.
- Justin Johnson, Bharath Hariharan, Laurens Van Der Maaten, Li Fei-Fei, C Lawrence Zitnick, and Ross Girshick. Clevr: A diagnostic dataset for compositional language and elementary visual reasoning. In *CVPR*, 2017.
- Jing Yu Koh, Daniel Fried, and Russ R Salakhutdinov. Generating images with multimodal language models. NeurIPS, 2023.
- Hugo Laurençon, Lucile Saulnier, Léo Tronchon, Stas Bekman, Amanpreet Singh, Anton Lozhkov, Thomas Wang, Siddharth Karamcheti, Alexander Rush, Douwe Kiela, et al. Obelics: An open web-scale filtered dataset of interleaved image-text documents. *NeurIPS*, 36, 2023.
- Bo Li, Yuanhan Zhang, Liangyu Chen, Jinghao Wang, Fanyi Pu, Jingkang Yang, Chunyuan Li, and Ziwei Liu. Mimic-it: Multi-modal in-context instruction tuning. *arXiv preprint arXiv:2306.05425*, 2023a.

- Bo Li, Yuanhan Zhang, Liangyu Chen, Jinghao Wang, Jingkang Yang, and Ziwei Liu. Otter: A multi-modal model with in-context instruction tuning. *arXiv preprint arXiv:2305.03726*, 2023b.
- Bohao Li, Rui Wang, Guangzhi Wang, Yuying Ge, Yixiao Ge, and Ying Shan. Seed-bench: Benchmarking multimodal llms with generative comprehension. *arXiv preprint arXiv:2307.16125*, 2023c.
- Tsung-Yi Lin, Michael Maire, Serge Belongie, James Hays, Pietro Perona, Deva Ramanan, Piotr Dollár, and C Lawrence Zitnick. Microsoft coco: Common objects in context. In ECCV, 2014.
- Haotian Liu, Chunyuan Li, Yuheng Li, and Yong Jae Lee. Improved baselines with visual instruction tuning. *arXiv preprint arXiv:2310.03744*, 2023a.
- Haotian Liu, Chunyuan Li, Qingyang Wu, and Yong Jae Lee. Visual instruction tuning. *NeurIPS*, 2023b.
- Haotian Liu, Chunyuan Li, Yuheng Li, Bo Li, Yuanhan Zhang, Sheng Shen, and Yong Jae Lee. Llava-next: Improved reasoning, ocr, and world knowledge, January 2024a. URL https://llava-vl.github.io/blog/2024-01-30-llava-next/.
- Nelson F Liu, Kevin Lin, John Hewitt, Ashwin Paranjape, Michele Bevilacqua, Fabio Petroni, and Percy Liang. Lost in the middle: How language models use long contexts. *TACL*, 2024b.
- Yuan Liu, Haodong Duan, Yuanhan Zhang, Bo Li, Songyang Zhang, Wangbo Zhao, Yike Yuan, Jiaqi Wang, Conghui He, Ziwei Liu, et al. Mmbench: Is your multi-modal model an all-around player? arXiv preprint arXiv:2307.06281, 2023c.
- Pan Lu, Swaroop Mishra, Tony Xia, Liang Qiu, Kai-Wei Chang, Song-Chun Zhu, Oyvind Tafjord, Peter Clark, and Ashwin Kalyan. Learn to explain: Multimodal reasoning via thought chains for science question answering. In *NeurIPS*, 2022.
- Pan Lu, Hritik Bansal, Tony Xia, Jiacheng Liu, Chunyuan Li, Hannaneh Hajishirzi, Hao Cheng, Kai-Wei Chang, Michel Galley, and Jianfeng Gao. Mathvista: Evaluating mathematical reasoning of foundation models in visual contexts. In *International Conference on Learning Representations* (ICLR), 2024.
- Sewon Min, Mike Lewis, Luke Zettlemoyer, and Hannaneh Hajishirzi. Metaicl: Learning to learn in context. In *NACL*, 2022.
- R OpenAI. Gpt-4 technical report. arXiv, pages 2303-08774, 2023.
- Ofir Press, Noah Smith, and Mike Lewis. Train short, test long: Attention with linear biases enables input length extrapolation. In *ICLR*, 2022.
- Amanpreet Singh, Guan Pang, Mandy Toh, Jing Huang, Wojciech Galuba, and Tal Hassner. TextOCR: Towards large-scale end-to-end reasoning for arbitrary-shaped scene text. In *CVPR*, 2021.
- Aarohi Srivastava, Abhinav Rastogi, Abhishek Rao, Abu Awal Md Shoeb, Abubakar Abid, Adam Fisch, Adam R Brown, Adam Santoro, Aditya Gupta, Adrià Garriga-Alonso, et al. Beyond the imitation game: Quantifying and extrapolating the capabilities of language models. *TMLR*, 2023.
- Quan Sun, Yufeng Cui, Xiaosong Zhang, Fan Zhang, Qiying Yu, Zhengxiong Luo, Yueze Wang, Yongming Rao, Jingjing Liu, Tiejun Huang, et al. Generative multimodal models are in-context learners. *arXiv preprint arXiv:2312.13286*, 2023a.
- Quan Sun, Qiying Yu, Yufeng Cui, Fan Zhang, Xiaosong Zhang, Yueze Wang, Hongcheng Gao, Jingjing Liu, Tiejun Huang, and Xinlong Wang. Generative pretraining in multimodality. *arXiv* preprint arXiv:2307.05222, 2023b.
- Flood Sung, Yongxin Yang, Li Zhang, Tao Xiang, Philip H. S. Torr, and Timothy M. Hospedales. Learning to compare: Relation network for few-shot learning. In *CVPR*, 2018.
- Maria Tsimpoukelli, Jacob L Menick, Serkan Cabi, SM Eslami, Oriol Vinyals, and Felix Hill. Multimodal few-shot learning with frozen language models. In *NeurIPS*, 2021.

- Asahi Ushio and Jose Camacho-Collados. T-NER: An all-round python library for transformer-based named entity recognition. In *Proceedings of the 16th Conference of the European Chapter of the Association for Computational Linguistics: System Demonstrations*, 2021.
- Oriol Vinyals, Charles Blundell, Timothy Lillicrap, Daan Wierstra, et al. Matching networks for one shot learning. In NeurIPS, 2016.
- Ellen M Voorhees and Dawn M Tice. Building a question answering test collection. In SIGIR, 2000.
- Xinlong Wang, Wen Wang, Yue Cao, Chunhua Shen, and Tiejun Huang. Images speak in images: A generalist painter for in-context visual learning. In *CVPR*, 2023a.
- Xinlong Wang, Xiaosong Zhang, Yue Cao, Wen Wang, Chunhua Shen, and Tiejun Huang. Seggpt: Towards segmenting everything in context. In *ICCV*, 2023b.
- Yaqing Wang, Quanming Yao, James T. Kwok, and Lionel M. Ni. Generalizing from a few examples: A survey on few-shot learning. *ACM Comput. Surv.*, 53(3), June 2020. doi: 10.1145/3386252.
- Jason Wei, Xuezhi Wang, Dale Schuurmans, Maarten Bosma, Fei Xia, Ed Chi, Quoc V Le, Denny Zhou, et al. Chain-of-thought prompting elicits reasoning in large language models. *NeurIPS*, 2022.
- Weihao Yu, Zhengyuan Yang, Linjie Li, Jianfeng Wang, Kevin Lin, Zicheng Liu, Xinchao Wang, and Lijuan Wang. Mm-vet: Evaluating large multimodal models for integrated capabilities. arXiv preprint arXiv:2308.02490, 2023.
- Yuchen Zeng, Wonjun Kang, Yicong Chen, Hyung Il Koo, and Kangwook Lee. Can mllms perform text-to-image in-context learning? *arXiv preprint arXiv:2402.01293*, 2024.
- Pan Zhang, Xiaoyi Dong Bin Wang, Yuhang Cao, Chao Xu, Linke Ouyang, Zhiyuan Zhao, Shuangrui Ding, Songyang Zhang, Haodong Duan, Hang Yan, et al. Internlm-xcomposer: A vision-language large model for advanced text-image comprehension and composition. *arXiv preprint arXiv:2309.15112*, 2023.
- Xiang Zhang, Junbo Zhao, and Yann LeCun. Character-level convolutional networks for text classification. *NeurIPS*, 28, 2015.
- Haozhe Zhao, Zefan Cai, Shuzheng Si, Xiaojian Ma, Kaikai An, Liang Chen, Zixuan Liu, Sheng Wang, Wenjuan Han, and Baobao Chang. Mmicl: Empowering vision-language model with multi-modal in-context learning. *arXiv preprint arXiv:2309.07915*, 2023.
- Wanjun Zhong, Ruixiang Cui, Yiduo Guo, Yaobo Liang, Shuai Lu, Yanlin Wang, Amin Saied, Weizhu Chen, and Nan Duan. Agieval: A human-centric benchmark for evaluating foundation models. arXiv preprint arXiv:2304.06364, 2023.

Appendix

Table of Contents

- Section 1: Implementation and Evaluation Details
- Section 2: Further Experimental Analysis

Subsection 2.1: Results of Scaling to Many Shots (Figure 10).

Subsection 2.2: Results of Chain-of-Thought Prompting (Figure 11).

Subsection 2.3: Results of Repeating the Support Set (Figure 12).

Subsection 2.4: Influence of Instruction Fine-tuning to ICL (Figure 13).

Subsection 2.5: Different Levels of Task Descriptions (Figure 14).

• Section 3: Complete Results

Raw results of all figures in the main text and appendix from Table 3 to 50.

1 Implementation and Evaluation Details

VL-ICL Bench Evaluation Metrics We use accuracy as the metric across all subsets in our benchmark. For text-to-image generation tasks, we utilize the state-of-the-art VLLM LLaVA-Next [Liu et al., 2024a] as the judge model to decide whether the generated images contain the required object or attribute.

Models Configurations We additionally provide a summary of the configurations for the models benchmarked in our paper in Table 2, with a particular focus on the number of tokens per image and the context length. This information helps elucidate why some models exhibit poor scalability with increasing shots, as the total lengths exceed the maximum context window.

Table 2: Detailed configurations of the models used in our benchmark.

Model	Connection Module	Image Tokens	Context Length (Train)	Context Length (Test)
OpenFlamingo-9B	Perceiver	64	2048	2048
IDEFICS-9B	Perceiver	64	2048	2048
Otter	Perceiver	64	2048	2048
InternLM-XComposer2	Perceiver	64	2048	4096
Qwen-VL-Chat	Cross-Attention	256	2048	8192
LLaVA-Next	MLP	576	2048	4096
Emu1	C-Former	512	2048	2048
Emu2	Linear layers	64	2048	2048
GILL	Linear layers	4	2048	2048
SEED-LLaMA	Q-Former	32	2048	4096

Prompts We list specific prompts below that we use for specific experiments.

Prompt to judge image generation for Fast MiniImageNet and CobSAT dataset

User: Decide whether the image contains the following concept: {GT}. Answer with 'yes' or 'no'.

Prompt to judge the answer for Vizwiz VQA.

User: Based on the image and question, decide whether the predicted answer has the same meaning as the ground truth. Answer with 'yes' or 'no'. Question: {Question} Predicted answer: {Prediction} Ground Truth: {GT}

Prompt to rate the quality of COCO captioning (Main text, section 2.2)

User: Given the following image, you are to evaluate the provided generated caption based on its relevance, accuracy, completeness, and creativity in describing the image. Rate the caption on a scale from 1 to 10, where 10 represents an exceptional description that accurately and completely reflects the image's content, and 1 represents a poor description that does not accurately describe the image.

Generated Caption: {Prediction}
Ground Truth Caption: {GT}

Consider the following criteria for your rating:

- 1 (Very Poor): The caption does not correspond to the image's content, providing incorrect information or irrelevant descriptions. It misses essential elements and may introduce non-existent aspects.
- 3 (Poor): The caption only slightly relates to the image, missing significant details or containing inaccuracies. It acknowledges some elements of the image but overlooks key aspects.
- 5 (Fair): The caption provides a basic description of the image but lacks depth and detail. It captures main elements but misses subtleties and may lack creativity or precision.
- 7 (Good): The caption accurately describes the main elements of the image, with some attention to detail and creativity. Minor inaccuracies or omissions may be present, but the overall description is sound.
- 8 (Very Good): The caption provides a detailed and accurate description of the image, with good creativity and insight. It captures both essential and minor elements, offering a well-rounded depiction.
- 9 (Excellent): The caption delivers an accurate, detailed, and insightful description, demonstrating high creativity and a deep understanding of the image. It covers all relevant details, enhancing the viewer's perception.
- 10 (Exceptional): The caption offers a flawless description, providing comprehensive, accurate, and highly creative insights. It perfectly aligns with the image's content, capturing nuances and offering an enhanced perspective.

Please provide your rating. You should ONLY output the score number.

2 Further Analysis

2.1 Scaling to More Shots

To examine the maximum number of shots the models can handle and whether the model can still benefit from more shots, we further increase the support set size to 16, 32, and 64 shots. We choose three models for this experiment: OpenFlamingo 9B [Awadalla et al., 2023], IDEFICS-9B-Instruct [Laurençon et al., 2023], and InternLM-XComposer2 [Zhang et al., 2023]. These models were selected because each image they process translates to fewer tokens (Table 2), ensuring that they do not exceed the maximum context length when evaluated with 64 shots. IDEFICS-9B-Instruct demonstrates a better scaling capability compared to other models in most of the datasets. Besides, while InternLM-XComposer2 has strong performance in a low-shot regime, the performance quickly decreases with many shots. This may be due to the mismatch between training (4096) and testing (2048) context length (Table 2) where the extrapolation of context length has been a well-known challenging task [Press et al., 2022, Liu et al., 2024b].

2.2 Chain-of-Thought Prompting

To investigate whether there is any strategy that can enhance in-context learning, one straightforward method is Chain-of-Thought (CoT) prompting [Wei et al., 2022]. CoT prompts the model to articulate its reasoning process concerning latent variables from the support set, potentially improving its learning and inference capabilities. We experiment with Owen-VL-Chat [Bai et al., 2023] and

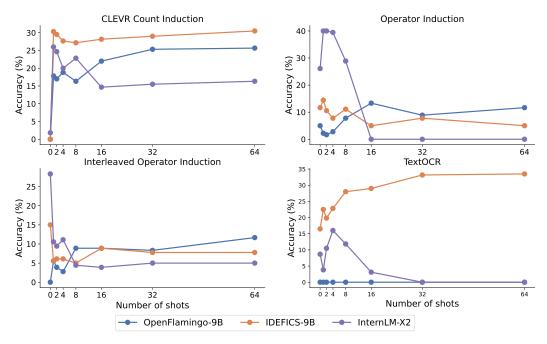


Figure 10: Results of scaling to many shots (Max 64). IDEFICS-9B-Instruct exhibits strong scaling capabilities across most datasets compared to other models. Additionally, while InternLM-XComposer2 shows strong performance in low-shot scenarios, its performance diminishes rapidly as the number of shots increases.

InternLM-XComposer2 [Zhang et al., 2023] that have state-of-the-art LLMs with strong reasoning ability. Below is the specific prompt we use.

[CoT Prompt]: Let's first think step by step and analyze the relationship between the given few-shot question-answer pairs. Give reasoning rationales.

User: [Task Description][Support Set][Query][CoT Prompt]

VLLMs: [Generated rationals]

User: [Task Description][Support Set][Query][Generated rationals]

VLLMs: Prediction

We do not observe a consistent improvement with chain-of-thought prompting: it benefits performance on some datasets while detracting from it on others. These findings underscore the complexity of in-context learning tasks, suggesting that fundamental advancements in model development are necessary. Such tasks cannot be readily addressed with simple prompting techniques like CoT.

2.3 Repeating Support Set

In this subsection, we experiment with an interesting setting: we duplicate the same support example multiple times to assess whether repetition enhances performance. We employ the Qwen-VL-Chat model for these experiments, with the results presented in Figure 12. We found that duplicating shots is particularly beneficial in the 1-shot scenario for Fast Open-Ended MiniImageNet, although this is not consistently observed across other datasets. The likely reason is that Fast Open-Ended MiniImageNet gains from the reinforcement of binding the concept through repeated examples, whereas for tasks like operator induction, diverse examples are necessary to facilitate the learning process.

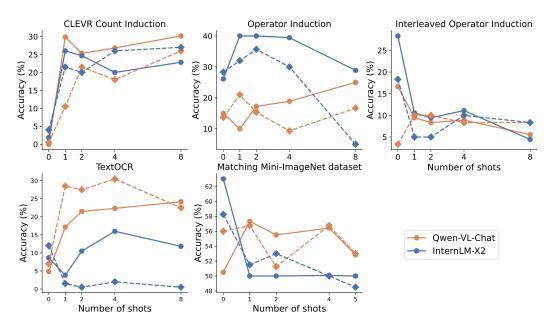


Figure 11: Comparison of Chain-of-Thought prompting (dashed line, diamond markers) with baseline results (solid line, circle markers) across a selection of datasets and models. Chain-of-thought prompting does not consistently improve performance across datasets, highlighting the complexity of in-context learning tasks and the need for fundamental model development beyond simple prompting techniques.

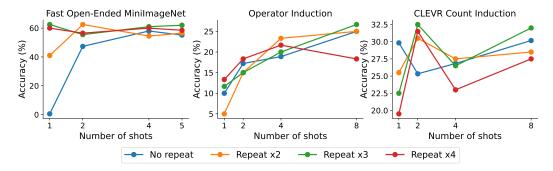


Figure 12: Investigation of the impact of repeating the in-context examples across a selection of datasets, using Qwen-VL-Chat model. The X-axis represents the number of unique shots, not the total number of shots. For example, *1-shot Repeat x2* means there is one unique shot and it is repeated twice.

2.4 Influence of Instruction Fine-tuning

We investigate how instruction-following fine-tuning affects in-context learning capabilities. We compare two model families, each with a pre-trained version and an instruction-following fine-tuned version: Qwen-VL versus Qwen-VL-Chat [Bai et al., 2023] and IDEFICS-9B versus IDEFICS-9B-Instruct [Laurençon et al., 2023]. Their performance differences are illustrated in Figure 13. Although the outcomes vary, models not fine-tuned with instructions exhibit marginally better scalability concerning the number of shots, as seen with the TextOCR dataset. Further studies are needed to understand whether instruction-following fine-tuning harm the in-context ability.

2.5 Different Levels of Task Description Details

We show the impact of different levels of details in the prompt description in Figure 14. The results show that generally the best results are obtained with the most detailed descriptions, but this is

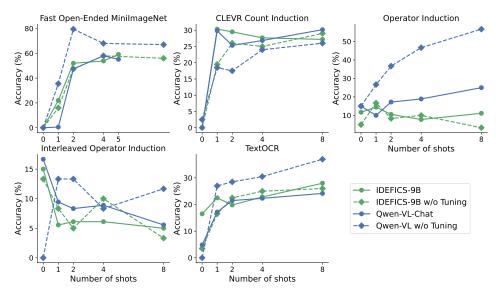


Figure 13: Comparison of using (solid line) and not using instruction tuning (dashed line). Although the outcomes vary, models not fine-tuned with instructions exhibit marginally better scalability with respect to the number of shots, as evidenced in datasets like TextOCR.

not necessarily the case in all settings and in some cases, even no descriptions can be better. The performance is often similar across different levels of details, but in some cases, it can be significantly worse, e.g. for TextOCR. We also provide tables with the full results. In our main experiments, we adopt detailed task descriptions for all datasets.

The task descriptions that we use for the different datasets are as follows:

Fast Open-Ended MiniImageNet

Detailed: Induce the concept from the in-context examples. Answer the question with a single word or phase.

Concise: Answer the question with a single word or phase.

CLEVR Count Induction

Detailed: The image contains objects of different shapes, colors, sizes and materials. The question describes the attribute and its value. You need to find all objects within the image that satisfy the condition. You should induce what operation to use according to the results of the in-context examples and then calculate the result.

Concise: Find objects of the given type, induce what operation to use and calculate the result.

Operator Induction

Detailed: The image contains two digit numbers and a ? representing the mathematical operator. Induce the mathematical operator (addition, multiplication, minus) according to the results of the in-context examples and calculate the result.

Concise: Induce the mathematical operator and calculate the result.

TextOCR

Detailed: An image will be provided where a red box is drawn around the text of interest. Answer with the text inside the red box. Ensure that the transcription is precise, reflecting the exact characters, including letters, numbers, symbols.

Concise: Answer with the text inside the red box.

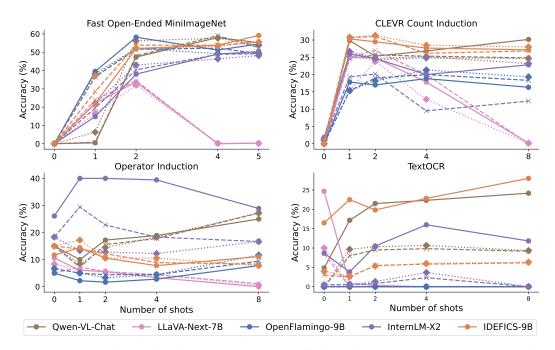


Figure 14: Comparison of detailed task description (solid line, circle markers), concise task description (dashed line, x markers) and no task description (dotted line, diamond markers) across a selection of datasets and models.

3 Complete Results

In this section, we show the raw results of the figures in the main text in Section 3.1 to 3.3, and results of supplementary materials in Section 3.4.

3.1 Initial Analysis of VQA and Image Captioning

Table 3: Results of MathVista using string match.

Model	0-Shot	1-Shot	2-Shot	4-Shot	8-Shot
OpenFlamingo-9B	9.00	17.00	20.00	21.80	22.00
Otter	14.00	16.50	18.00	18.50	19.50
IDEFICS-9B	0.50	5.50	16.60	20.50	21.00
InternLM-XComposer2	22.50	21.00	22.50	24.00	24.00
Qwen-VL-Chat	20.00	21.50	22.00	22.00	22.00
LLaVA-Next-Vicuna-7B	23.00	22.00	15.00	10.00	9.50
Emu2-Chat	18.50	22.50	23.50	23.50	20.00

Table 4: Results of MathVista using LLM for answer extraction.

Model	0-Shot	1-Shot	2-Shot	4-Shot	8-Shot
OpenFlamingo-9B	21.00	22.00	22.00	22.00	23.50
Otter	20.00	20.00	17.50	19.50	19.50
IDEFICS-9B	22.50	22.00	22.00	23.50	23.50
InternLM-XComposer2	28.00	28.50	28.50	29.50	26.00
Qwen-VL-Chat	19.00	21.00	19.50	18.50	19.00
LLaVA-Next-Vicuna-7B	23.00	25.00	18.00	15.00	10.50
Emu2-Chat	24.50	22.50	23.50	23.50	22.00

Table 5: Results of VizWiz using exact match.

Model	0-Shot	1-Shot	2-Shot	4-Shot	8-Shot
OpenFlamingo-9B	24.57	29.31	30.62	32.14	35.11
Otter	20.13	24.21	25.78	26.33	25.71
IDEFICS-9B	33.20	31.67	45.33	42.80	41.87
InternLM-X2	71.93	66.33	66.73	66.27	71.73
Qwen-VL-Chat	32.40	34.80	35.20	40.80	40.90
LLaVA-Next-Vicuna-7B	54.12	28.13	10.20	6.60	0.40
Emu2-Chat	31.06	34.20	36.13	40.12	42.66

3.2 Main Results

We present the main results from Table 12 to 24.

3.3 Additional Analysis

We present the results of the additional analysis in Table 25 to 34.

Table 6: Results of VizWiz using LLM as the judge.

Model	0-Shot	1-Shot	2-Shot	4-Shot	8-Shot
OpenFlamingo-9B	31.54	35.85	36.10	36.4	37.28
Otter	23.40	24.12	25.88	26.19	24.93
IDEFICS-9B	35.10	36.90	40.66	42.30	41.35
InternLM-XComposer2	72.90	68.20	69.10	66.30	68.42
Qwen-VL-Chat	37.40	37.53	39.22	40.38	41.20
LLaVA-Next-Vicuna-7B	55.26	26.08	11.38	8.72	2.50
Emu2-Chat	35.68	35.83	37.67	40.51	41.99

Table 7: Results of COCO captions (CIDEr).

Model	0-Shot	1-Shot	2-Shot	4-Shot	8-Shot
OpenFlamingo-9B	78.2	85.6	88.1	89.0	93.3
Otter	86.2	91.0	97.0	98.6	100.5
IDEFICS-9B	71.6	84.20	90.8	93.1	98.5
InternLM-XComposer2	125.74	125.26	138.82	135.22	129.8
Qwen-VL-Chat	121.10	132.6	135.3	135.4	136.9
LLaVA-Next-Vicuna-7B	131.24	81.75	40.49	34.47	26.26
Emu2-Chat	126.3	127.0	132.06	131.10	133.5

Table 8: Results of COCO captions. Scores are rated by LLaVA-Next from 1-10 (higher the better).

Model	0-Shot	1-Shot	2-Shot	4-Shot	8-Shot
OpenFlamingo-9B	2.71	2.42	2.75	2.88	2.90
Otter	5.60	5.78	5.68	5.72	5.56
IDEFICS-9B	6.15	6.22	6.15	6.21	6.22
InternLM-XComposer2	6.67	4.17	4.67	5.11	4.58
Qwen-VL-Chat	6.17	6.17	6.12	6.11	6.12
LLaVA-Next-Vicuna-7B	6.34	3.54	3.75	3.43	3.57
Emu2-Chat	6.15	5.89	6.05	6.11	6.15

Table 9: Comparisons of VLLMs and LLMs for text ICL on AGNews dataset (Accuracy %).

Model	0-Shot	1-Shot	2-Shot	4-Shot	8-Shot
LLaVA-Next-Vicuna-7B	74.66	81.16	81.61	84.05	85.38
Vicuna-7B	65.83	79.22	80.20	82.24	82.41
Qwen-VL-Chat	75.49	72.74	73.78	78.62	80.91
QwenLM-7B	54.80	59.51	67.53	72.80	74.64
InternLM-XComposer2	83.99	82.87	82.80	83.28	83.97
InternLM2-Chat-7B	81.89	84.11	84.25	84.32	84.33

Table 10: Comparisons of VLLMs and LLMs for text ICL on MIT Movies dataset (Accuracy %).

Model	0-Shot	1-Shot	2-Shot	4-Shot	8-Shot
LLaVA-Next-Vicuna-7B	47.47	29.88	59.04	85.06	89.16
Vicuna-7B	50.36	63.61	77.83	86.99	89.88
Qwen-VL-Chat	50.36	26.99	46.02	74.70	85.54
QwenLM-7B	66.27	46.99	64.10	85.30	92.53
InternLM-XComposer2	69.64	69.64	78.31	88.19	90.12
InternLM2-Chat-7B	61.45	63.61	73.98	87.71	94.46

Table 11: Comparisons of VLLMs and LLMs for text ICL on TREC dataset (Accuracy %).

Model	0-Shot	1-Shot	2-Shot	4-Shot	8-Shot
LLaVA-Next-Vicuna-7B	49.80	51.80	55.60	65.40	71.00
Vicuna-7B	46.20	55.00	63.60	64.20	70.40
Qwen-VL-Chat	43.60	51.00	55.40	61.20	72.60
QwenLM-7B	40.80	54.00	61.00	63.00	73.90
InternLM-XComposer2	59.00	71.20	75.00	81.80	82.80
InternLM2-Chat-7B	62.00	80.20	85.00	87.00	87.20

Table 12: Results of different models on Fast Open-Ended Mini-ImageNet (Accuracy %).

Model	0-Shot	1-Shot	2-Shot	4-Shot	5-Shot
OpenFlamingo-9B	0.00 ± 0.00	39.50 ± 1.22	58.17 ± 3.57	51.17 ± 0.85	54.50 ± 5.66
IDEFICS-9B	0.00 ± 0.00	22.00 ± 0.41	52.00 ± 2.94	53.83 ± 0.94	59.17 ± 6.20
IDEFICS-80B	0.00 ± 0.00	28.50 ± 0.27	49.50 ± 1.28	52.47 ± 3.25	62.50 ± 2.00
Otter	0.00 ± 0.00	10.00 ± 0.71	25.00 ± 1.22	28.50 ± 2.86	25.67 ± 2.25
InternLM-X2	0.00 ± 0.00	14.83 ± 1.03	38.00 ± 1.78	49.00 ± 1.78	50.33 ± 3.86
Qwen-VL-Chat	0.00 ± 0.00	0.50 ± 0.41	47.33 ± 2.49	58.00 ± 2.83	55.17 ± 2.25
LLaVA-Next-7B	0.00 ± 0.00	22.17 ± 4.03	33.67 ± 2.25	0.00 ± 0.00	0.33 ± 0.24
Emu2-Chat	0.00 ± 0.00	8.00 ± 1.87	29.33 ± 1.84	28.18 ± 4.26	27.54 ± 5.12
GPT4V	0.00	14.00	48.00	56.00	78.00

Table 13: Results of different models on Real-name Mini-ImageNet (Accuracy %).

Model	0-Shot	1-Shot	2-Shot	4-Shot	5-Shot
OpenFlamingo-9B	0.00 ± 0.00	26.00 ± 2.86	53.33 ± 3.27	52.83 ± 0.94	49.50 ± 1.22
IDEFICS-9B	26.50 ± 0.00	41.83 ± 2.25	74.50 ± 2.27	89.00 ± 0.41	91.17 ± 1.89
IDEFICS-80B	30.50 ± 0.00	41.83 ± 1.18	82.00 ± 2.68	94.67 ± 0.62	91.33 ± 1.43
Otter	13.00 ± 0.00	51.00 ± 2.16	57.33 ± 3.09	56.50 ± 1.08	61.00 ± 1.87
InternLM-X2	20.00 ± 0.00	31.50 ± 1.63	67.00 ± 1.47	66.83 ± 0.24	66.67 ± 1.89
Qwen-VL-Chat	32.17 ± 0.24	40.67 ± 1.03	58.00 ± 0.71	84.67 ± 1.03	88.33 ± 2.05
LLaVA-Next-7B	20.50 ± 0.00	64.50 ± 0.82	52.83 ± 1.25	7.83 ± 1.65	7.83 ± 1.55
Emu2-Chat	29.89 ± 0.00	50.17 ± 1.44	51.43 ± 1.52	59.38 ± 2.03	57.25 ± 3.06
GPT4V	48.00	56.00	78.00	90.00	86.00

Table 14: Results of different models on Operator Induction dataset (Accuracy %).

Model	0-Shot	1-Shot	2-Shot	4-Shot	8-Shot
OpenFlamingo-9B	5.00 ± 0.00	2.22 ± 3.14	1.67 ± 1.36	2.78 ± 0.79	7.78 ± 2.08
IDEFICS-9B	11.67 ± 0.00	14.44 ± 0.79	10.56 ± 2.08	7.78 ± 2.08	11.11 ± 1.57
IDEFICS-80B	13.33 ± 0.00	15.00 ± 2.72	14.67 ± 2.36	21.67 ± 1.36	16.11 ± 2.08
Otter	21.67 ± 0.00	11.67 ± 2.36	13.33 ± 1.36	12.22 ± 1.57	7.22 ± 1.57
InternLM-X2	26.11 ± 3.14	40.00 ± 10.80	40.00 ± 4.91	39.44 ± 7.49	28.89 ± 19.83
Qwen-VL-Chat	15.00 ± 0.00	10.00 ± 1.36	17.22 ± 3.14	18.89 ± 1.57	25.00 ± 2.72
LLaVA-Next-7B	10.56 ± 1.57	6.11 ± 1.57	5.56 ± 2.08	3.33 ± 2.72	0.00 ± 0.00
Emu2-Chat	28.56 ± 1.57	21.67 ± 5.93	21.11 ± 1.57	21.67 ± 0.00	21.11 ± 5.50
GPT4V	24.00	66.00	84.00	92.00	92.00

Table 15: Results of different models on TextOCR dataset (Accuracy %).

Model	0-Shot	1-Shot	2-Shot	4-Shot	8-Shot
OpenFlamingo-9B	0.00 ± 0.00				
IDEFICS-9B	16.50 ± 0.00	22.50 ± 1.08	19.83 ± 0.62	22.83 ± 1.31	28.00 ± 1.63
IDEFICS-80B	20.00 ± 0.00	25.50 ± 2.18	25.38 ± 2.78	29.50 ± 2.89	23.50 ± 3.47
Otter	0.00 ± 0.00	0.00 ± 0.00	0.17 ± 0.24	0.83 ± 0.47	0.67 ± 0.24
InternLM-X2	8.67 ± 4.01	3.83 ± 0.62	10.50 ± 0.71	16.00 ± 2.48	11.83 ± 2.95
Qwen-VL-Chat	4.83 ± 6.84	17.17 ± 1.43	21.50 ± 1.08	22.33 ± 1.31	24.17 ± 0.24
LLaVA-Next-7B	24.67 ± 2.25	0.83 ± 0.24	0.33 ± 0.24	0.00 ± 0.00	0.00 ± 0.00
Emu2-Chat	25.83 ± 0.24	23.50 ± 1.47	31.50 ± 1.87	36.50 ± 1.87	29.50 ± 1.78
GPT4V	39.29	32.14	48.00	50.00	49.00

Table 16: Results of different models on CLEVR dataset (Accuracy %).

Model	0-Shot	1-Shot	2-Shot	4-Shot	8-Shot
OpenFlamingo-9B	0.00 ± 0.00	17.83 ± 2.25	17.00 ± 2.27	18.83 ± 1.03	16.33 ± 1.43
IDEFICS-9B	0.00 ± 0.00	30.33 ± 2.25	29.50 ± 1.47	27.67 ± 2.05	27.17 ± 2.87
IDEFICS-80B	0.00 ± 0.00	31.16 ± 2.10	30.82 ± 1.59	31.50 ± 1.00	32.43 ± 3.62
Otter	0.00 ± 0.00	5.42 ± 1.06	8.33 ± 2.24	8.17 ± 1.44	0.17 ± 0.24
InternLM-X2	1.83 ± 0.24	26.00 ± 1.63	24.67 ± 5.25	20.00 ± 2.94	22.83 ± 0.85
Qwen-VL-Chat	0.00 ± 0.00	29.83 ± 4.55	25.33 ± 3.47	26.83 ± 3.06	30.17 ± 2.95
LLaVA-Next-7B	0.00 ± 0.00	25.17 ± 6.64	24.83 ± 4.90	17.83 ± 4.59	0.17 ± 0.24
Emu2-Chat	5.33 ± 0.24	11.83 ± 2.72	14.00 ± 3.49	14.83 ± 1.89	17.67 ± 1.03
GPT4V	6.00	30.00	38.00	42.00	32.00

Table 17: Results of different models on Interleaved Operator induction (Accuracy %).

Model	0-Shot	1-Shot	2-Shot	4-Shot	8-Shot
OpenFlamingo-9B	0.00 ± 0.00	5.56 ± 1.57	3.89 ± 2.83	2.78 ± 0.79	8.89 ± 3.42
IDEFICS-9B	15.00 ± 0.00	5.56 ± 2.08	6.11 ± 0.79	6.11 ± 1.57	5.00 ± 2.36
IDEFICS-80B	25.00 ± 0.00	36.67 ± 1.21	31.67 ± 2.46	28.33 ± 3.13	20.00 ± 2.77
Otter	8.33 ± 0.00	7.78 ± 1.57	9.44 ± 3.14	7.22 ± 2.83	5.56 ± 2.83
InternLM-X2	28.33 ± 0.00	10.56 ± 2.83	9.44 ± 2.83	11.11 ± 3.93	4.44 ± 2.83
Qwen-VL-Chat	16.67 ± 0.00	9.44 ± 0.79	8.33 ± 1.36	8.89 ± 2.83	5.56 ± 0.79
LLaVA-Next-7B	13.89 ± 1.57	7.22 ± 2.83	6.11 ± 3.14	5.00 ± 0.00	5.00 ± 2.72
Emu2-Chat	26.67 ± 0.00	18.33 ± 2.72	20.56 ± 3.42	10.00 ± 0.00	7.62 ± 1.83
GPT4V	36.00	58.00	72.00	74.00	70.00

Table 18: Results of different models on Matching MiniImageNet dataset (Accuracy %).

Model	0-Shot	1-Shot	2-Shot	4-Shot	5-Shot
OpenFlamingo-9B	50.00 ± 0.00				
IDEFICS-9B	50.00 ± 0.00	50.50 ± 0.35	50.83 ± 0.85	50.00 ± 0.20	49.92 ± 0.12
IDEFICS-80B	61.00 ± 0.00	50.00 ± 0.00	50.00 ± 0.00	50.00 ± 0.00	50.00 ± 0.00
Otter	48.75 ± 0.00	50.58 ± 0.31	50.92 ± 0.42	50.42 ± 0.12	49.83 ± 0.31
InternLM-XComposer2	63.00 ± 0.00	50.00 ± 0.00	50.00 ± 0.00	50.08 ± 1.65	50.00 ± 0.00
Qwen-VL-Chat	50.50 ± 0.50	57.32 ± 1.82	55.50 ± 1.50	56.43 ± 1.17	52.82 ± 0.49
LLaVA-Next-7B	63.00 ± 0.00	50.00 ± 0.00	49.75 ± 0.00	50.00 ± 0.00	49.75 ± 0.00
Emu2-Chat	62.15 ± 3.28	50.00 ± 0.00	50.00 ± 0.00	50.00 ± 0.00	50.00 ± 0.00
GPT4V	52.00	76.00	82.00	81.00	82.00

Table 19: Results of different models on CobSAT: Total accuracies (Accuracy %).

Model	0-Shot	1-Shot	2-Shot	4-Shot	8-Shot
GILL	2.67 ± 0.24	12.33 ± 1.31	9.33 ± 0.24	11.50 ± 1.47	8.00 ± 1.63
SEED-LLaMA-8B	0.50 ± 0.41	15.83 ± 1.65	21.83 ± 1.65	27.83 ± 2.36	33.67 ± 2.32
SEED-LLaMA-14B	5.50 ± 0.71	26.83 ± 1.65	33.33 ± 3.32	40.83 ± 1.65	43.83 ± 2.87
Emu1-Gen	0.33 ± 0.47	4.83 ± 0.47	6.17 ± 2.72	8.67 ± 1.18	9.67 ± 0.24
Emu2-Gen	8.67 ± 0.62	23.00 ± 3.24	28.67 ± 2.01	27.33 ± 2.72	20.83 ± 0.85

Table 20: Results of different models on CobSAT: Latent accuracies (Accuracy %).

Model	0-Shot	1-Shot	2-Shot	4-Shot	8-Shot
GILL	7.67 ± 0.24	47.67 ± 1.43	53.17 ± 1.65	67.33 ± 1.03	72.33 ± 0.85
SEED-LLaMA-8B	8.00 ± 0.41	38.50 ± 1.47	44.33 ± 0.62	49.50 ± 0.82	56.00 ± 1.41
SEED-LLaMA-14B	15.17 ± 0.62	41.50 ± 1.41	52.17 ± 2.09	53.67 ± 1.93	57.17 ± 1.84
Emu1-Gen	8.00 ± 0.41	55.50 ± 2.55	71.00 ± 0.71	77.00 ± 0.82	82.00 ± 0.00
Emu2-Gen	18.00 ± 1.63	43.83 ± 4.33	72.33 ± 1.25	81.50 ± 0.41	78.33 ± 1.25

Table 21: Results of different models on CobSAT: Non-latent accuracies (Accuracy %).

Model	0-Shot	1-Shot	2-Shot	4-Shot	8-Shot
GILL	19.33 ± 0.24	21.33 ± 1.65	16.17 ± 1.65	19.83 ± 2.01	15.83 ± 2.78
SEED-LLaMA-8B	12.33 ± 1.03	47.33 ± 4.03	52.00 ± 1.87	58.83 ± 1.93	63.33 ± 2.01
SEED-LLaMA-14B	82.67 ± 0.24	76.33 ± 0.94	75.83 ± 1.70	78.33 ± 0.85	80.83 ± 0.85
Emu1-Gen	26.50 ± 0.41	11.17 ± 0.47	13.33 ± 2.25	16.00 ± 0.71	17.00 ± 0.71
Emu2-Gen	62.00 ± 0.41	49.17 ± 4.29	42.33 ± 2.62	35.67 ± 2.05	29.33 ± 1.43

Table 22: Results of different models on Text-to-Image Fast Mini-ImageNet (Accuracy %)

Model	0-Shot	1-Shot	2-Shot	4-Shot	5-Shot
GILL	0.00 ± 0.00	16.00 ± 2.27	15.17 ± 2.72	14.83 ± 0.24	14.33 ± 2.25
SEED-LLaMA-8B	0.00 ± 0.00	15.00 ± 3.27	12.67 ± 1.18	16.00 ± 2.12	16.50 ± 1.87
SEED-LLaMA-14B	0.75 ± 0.25	17.25 ± 2.75	16.75 ± 1.75	21.25 ± 1.75	21.00 ± 3.00
Emu1-Gen	0.50 ± 0.41	31.50 ± 1.87	22.83 ± 2.72	25.00 ± 0.71	23.17 ± 1.03
Emu2-Gen	0.00 ± 0.00	24.33 ± 3.30	30.67 ± 1.31	37.00 ± 1.22	34.50 ± 0.00

Table 23: Results of different models on the Text version of Operator Induction (Accuracy %).

Model	0-Shot	1-Shot	2-Shot	4-Shot	8-Shot
InternLM-XComposer2	15.00	50.00	73.33	75.00	83.33
Qwen-VL-Chat	0.00	45.00	56.67	63.33	71.67
LLaVA-Next-Vicuna-7B	10.00	40.00	53.33	60.00	68.33

Table 24: Results of different models on the text version of Interleaved Operator Induction (Accuracy %).

Model	0-Shot	1-Shot	2-Shot	4-Shot	8-Shot
InternLM-XComposer2	8.33	35.00	36.67	46.67	78.33
Qwen-VL-Chat	0.00	50.00	55.00	61.67	66.67
LLaVA-Next-Vicuna-7B	16.67	41.67	45.00	53.33	70.00

Table 25: Results of different models on the text version of CLEVR dataset (Accuracy %).

Model	0-Shot	1-Shot	2-Shot	4-Shot	8-Shot
InternLM-XComposer2	0.00	45.00	43.00	42.00	41.00
Qwen-VL-Chat	0.00	49.50	47.50	54.00	53.50
LLaVA-Next-Vicuna-7B	0.00	43.00	38.50	37.50	36.50

Table 26: Results of different models on the text version of Text-to-Image Fast Mini-ImageNet (Accuracy %).

Model	0-Shot	1-Shot	2-Shot	4-Shot	5-Shot
GILL	0.00	18.50	20.00	20.50	18.50
SEED-LLaMA-8B	0.00	16.30	15.20	16.50	14.20
SEED-LLaMA-14B	1.50	23.00	20.00	22.50	15.50
Emu1-Gen	0.50	28.60	29.10	24.20	20.00
Emu2-Gen	0.20	32.40	38.80	40.50	42.10

Table 27: Results of different models on the text version of CobSAT: Total accuracies (%).

Model	0-Shot	1-Shot	2-Shot	4-Shot	8-Shot
GILL	6.00	13.00	20.50	22.50	23.50
SEED-LLaMA-8B	0.50	14.50	15.50	30.50	32.00
SEED-LLaMA-14B	6.00	13.50	28.00	34.00	40.50
Emu1-Gen	2.50	11.00	19.50	23.50	20.00
Emu2-Gen	7.50	19.50	32.50	46.50	45.00

Table 28: Results of different models on the text version of CobSAT: Latent accuracies (%).

Model	0-Shot	1-Shot	2-Shot	4-Shot	8-Shot
GILL	6.50	33.00	39.00	37.50	38.00
SEED-LLaMA-8B	4.00	17.50	18.50	35.00	46.00
SEED-LLaMA-14B	6.50	60.00	55.50	60.00	66.00
Emu1-Gen	6.00	24.00	31.50	43.50	42.00
Emu2-Gen	12.00	74.00	86.00	92.50	88.50

Table 29: Results of different models on the text version of CobSAT: Non-latent accuracies (%).

Model	0-Shot	1-Shot	2-Shot	4-Shot	8-Shot
GILL	86.00	44.50	62.50	67.00	71.50
SEED-LLaMA-8B	21.00	80.00	83.50	80.50	74.50
SEED-LLaMA-14B	90.00	21.50	56.50	63.00	67.50
Emu1-Gen	30.00	33.50	52.00	48.50	45.50
Emu2-Gen	68.50	22.50	37.50	50.50	49.00

Table 30: Comparisons of in-context learning ability with and without instruction-following fine-tuning on Fast Open-Ended MiniImageNet Dataset.

Model	0-Shot	1-Shot	2-Shot	4-Shot	8-Shot
IDEFICS-9B	0.00	16.00	47.50	58.00	56.00
IDEFICS-9B-Instruct		22.00	52.00	53.83	59.17
Qwen-VL	0.00	35.50	79.50	68.00	67.00
Qwen-VL-Chat		0.50	47.33	58.00	55.17

Table 31: Comparisons of in-context learning ability with and without instruction-following fine-tuning on TextOCR Dataset (Accuracy %).

Model	0-Shot	1-Shot	2-Shot	4-Shot	8-Shot
IDEFICS-9B	3.50	16.50	22.50	25.00	26.00
IDEFICS-9B-Instruct	16.50	22.50	19.83	22.83	28.00
Qwen-VL	0.00	27.00	28.50	30.50	37.00
Qwen-VL-Chat	4.83	17.17	21.50	22.33	24.17

Table 32: Comparisons of in-context learning ability with and without instruction-following fine-tuning on CLEVR Dataset (Accuracy %).

Model	0-Shot	1-Shot	2-Shot	4-Shot	8-Shot
IDEFICS-9B	0.00	19.50	26.00	25.00	29.00
IDEFICS-9B-Instruct		30.33	29.50	27.67	27.17
Qwen-VL	2.50	18.50	17.50	24.00	26.00
Qwen-VL-Chat	0.00	29.83	25.33	26.83	30.17

Table 33: Comparisons of in-context learning ability with and without instruction-following fine-tuning on Operator Induction Dataset (Accuracy %).

Model	0-Shot	1-Shot	2-Shot	4-Shot	8-Shot
IDEFICS-9B	5.00	16.67	8.33	10.00	3.33
IDEFICS-9B-Instruct	11.67	14.44	10.56	7.78	11.11
Qwen-VL	15.00	26.67	36.67	46.67	56.67
Qwen-VL-Chat	15.00	10.00	17.22	18.89	25.00

Table 34: Comparisons of in-context learning ability with and without instruction-following fine-tuning on Interleaved Operator Induction Dataset (Accuracy %).

Model	0-Shot	1-Shot	2-Shot	4-Shot	8-Shot
IDEFICS-9B	13.33	8.33	5.00	10.00	3.33
IDEFICS-9B-Instruct	15.00	5.56	6.11	6.11	5.00
Qwen-VL	0.00	13.33	13.33	8.33	11.67
Qwen-VL-Chat	16.67	9.44	8.33	8.89	5.56

3.4 Supplementary Results

Below we present the raw results of the figures in the appendix.

3.4.1 Scaling to Many Shots

Table 35 to 38

3.4.2 Chain-of-Thought Prompting

Table 39 to 43

3.4.3 Repeating Support Set

Table 44 to 46.

3.4.4 Different Levels of Task Descriptions

Table 47 to 50.

Table 35: Results of many shots on CLEVR dataset.

Model	16-Shot	32-Shot	64-Shot
OpenFlamingo-9B	22.00 ± 1.47	25.33 ± 1.65	25.67 ± 2.39
IDEFICS-9B-Instruct	28.17 ± 2.66	29.00 ± 1.08	30.50 ± 1.78
InternLM-X2	14.67 ± 1.70	15.50 ± 1.08	16.33 ± 1.03

Table 36: Results of many shots on Operator Induction dataset.

Model	16-Shot	32-Shot	64-Shot
OpenFlamingo-9B IDEFICS-9B-Instruct InternLM-X2	$13.33 \pm 3.60 \\ 5.00 \pm 3.60 \\ 0.00 \pm 0.00$	8.89 ± 1.57 7.78 ± 1.57 0.00 ± 0.00	$11.67 \pm 1.36 5.00 \pm 1.36 0.00 \pm 0.00$

Table 37: Results of many shots on Interleaved Operator Induction dataset.

Model	16-Shot	32-Shot	64-Shot
OpenFlamingo-9B	8.89 ± 3.42	8.33 ± 3.60	11.67 ± 3.60
IDEFICS-9B-Instruct	8.89 ± 2.08	7.78 ± 2.08	7.78 ± 2.83
InternLM-X2	3.89 ± 0.79	5.00 ± 1.36	5.00 ± 1.36

Table 38: Results of many shots on TextOCR dataset.

Model	16-Shot	32-Shot	64-Shot
OpenFlamingo-9B	0.00 ± 0.00	0.00 ± 0.00	0.00 ± 0.00
IDEFICS-9B-Instruct	29.00 ± 1.22	33.17 ± 0.85	33.50 ± 1.47
InternLM-X2	3.11 ± 0.58	0.00 ± 0.00	0.00 ± 0.00

Table 39: Results with Chain-of-Thought prompting on Operator Induction dataset.

Model	0-shot	1-shot	2-Shot	4-Shot	8-Shot
Qwen-VL-Chat	13.67	21.00	15.33	9.33	16.67
InternLM-X2	28.33	32.00	35.67	30.00	5.00

Table 40: Results with Chain-of-Thought prompting on Interleaved Operator Induction dataset.

Model	0-shot	1-shot	2-Shot	4-Shot	8-Shot
Qwen-VL-Chat		10.00	10.00	8.33	8.33
InternLM-X2	18.33	5.00	5.00	10.00	8.33

Table 41: Results with Chain-of-Thought prompting on TextOCR dataset.

Model	0-shot	1-shot	2-Shot	4-Shot	8-Shot
Qwen-VL-Chat	7.00	28.50	27.50	30.50	22.50
InternLM-X2	12.00	1.50	0.50	2.00	0.50

Table 42: Results with Chain-of-Thought prompting on CLEVR dataset.

Model	0-shot	1-shot	2-Shot	4-Shot	8-Shot
Qwen-VL-Chat	0.50	10.50	21.50	18.00	26.00
InternLM-X2	4.00	21.50	20.00	26.00	27.00

Table 43: Results with Chain-of-Thought prompting on Matching Mini-ImageNet dataset.

Model	0-shot	1-shot	2-Shot	4-Shot	5-Shot
Qwen-VL-Chat	56.00	56.75	51.25	56.75	53.00
InternLM-X2	58.25	51.50	53.00	50.00	48.50

Table 44: Result of Qwen-VL-Chat on Fast Open-Ended MiniImageNet dataset with repeated in-context examples.

Model	1-shot	2-Shot	4-Shot	5-Shot
No Repeat	0.50	47.33	58.00	55.17
Repeat x2	41.00	62.50	54.50	56.50
Repeat x3	62.50	55.50	61.00	62.00
Repeat x4	60.00	56.50	60.00	58.50

Table 45: Result of Qwen-VL-Chat on Operator Induction dataset with repeated in-context examples.

Model	1-shot	2-Shot	4-Shot	8-Shot
No repeat	10.00	17.22	18.89	25.00
Repeat x2	5.00	15.00	23.33	25.00
Repeat x3	11.67	15.00	20.00	26.67
Repeat x4	13.33	18.33	21.67	18.33

Table 46: Result of Qwen-VL-Chat on CLEVR dataset with repeated in-context examples.

Model	1-shot	2-Shot	4-Shot	8-Shot
No Repeat	29.83	25.33	26.83	30.17
Repeat x2	25.50	30.50	27.50	28.50
Repeat x3	22.50	32.50	26.50	32.00
Repeat x4	19.50	31.50	23.00	27.50

Table 47: Results of different models on Fast Open-Ended MiniImageNet dataset (Accuracy %).

Model	0-Shot	1-Shot	2-Shot	4-Shot	5-Shot
Qwen-VL-Chat – Detailed	0.00 ± 0.00	0.50 ± 0.41	47.33 ± 2.49	58.00 ± 2.83	55.17 ± 2.25
Qwen-VL-Chat – Concise	0.00 ± 0.00	0.83 ± 0.62	48.00 ± 2.45	59.00 ± 0.41	52.50 ± 2.68
Qwen-VL-Chat – None	0.00 ± 0.00	6.33 ± 0.47	56.17 ± 1.65	57.67 ± 0.85	53.83 ± 2.78
LLaVA-Next-7B – Detailed	$\begin{array}{c} 0.00 \pm 0.00 \\ 0.00 \pm 0.00 \\ 0.00 \pm 0.00 \end{array}$	22.17 ± 4.03	33.67 ± 2.25	0.00 ± 0.00	0.33 ± 0.24
LLaVA-Next-7B – Concise		24.00 ± 0.71	34.50 ± 2.68	0.00 ± 0.00	0.33 ± 0.24
LLaVA-Next-7B – None		16.67 ± 2.01	32.00 ± 2.55	0.33 ± 0.24	0.17 ± 0.24
OpenFlamingo-9B – Detailed	$\begin{array}{c} 0.00 \pm 0.00 \\ 0.00 \pm 0.00 \\ 0.00 \pm 0.00 \end{array}$	39.50 ± 1.22	58.17 ± 3.57	51.17 ± 0.85	54.50 ± 5.66
OpenFlamingo-9B – Concise		36.50 ± 0.41	51.67 ± 2.78	52.17 ± 0.62	49.33 ± 1.25
OpenFlamingo-9B – None		38.17 ± 1.03	52.17 ± 2.46	49.17 ± 0.85	49.33 ± 1.25
InternLM-X2 – Detailed	0.00 ± 0.00	14.83 ± 1.03 19.50 ± 1.47 22.00 ± 2.04	38.00 ± 1.78	49.00 ± 1.78	50.33 ± 3.86
InternLM-X2 – Concise	0.00 ± 0.00		40.33 ± 1.89	48.83 ± 0.85	49.17 ± 1.93
InternLM-X2 – None	0.00 ± 0.00		43.00 ± 2.16	46.33 ± 3.06	48.17 ± 0.62
IDEFICS-9B – Detailed	0.00 ± 0.00	22.00 ± 0.41	52.00 ± 2.94	53.83 ± 0.94	59.17 ± 6.20
IDEFICS-9B – Concise	0.00 ± 0.00	28.50 ± 1.78	53.83 ± 4.09	53.83 ± 0.94	55.67 ± 2.09
IDEFICS-9B – None	0.00 ± 0.00	37.17 ± 4.29	52.17 ± 4.48	53.17 ± 1.25	55.50 ± 1.47

Table 48: Results of different models on CLEVR Count Induction dataset using different levels of task description (Accuracy %).

Model	0-Shot	1-Shot	2-Shot	4-Shot	8-Shot
Qwen-VL-Chat – Detailed	0.00 ± 0.00	29.83 ± 4.55	25.33 ± 3.47	26.83 ± 3.06	30.17 ± 2.95 24.83 ± 2.32 24.67 ± 2.36
Qwen-VL-Chat – Concise	0.00 ± 0.00	24.67 ± 2.32	25.67 ± 0.85	25.33 ± 1.65	
Qwen-VL-Chat – None	1.00 ± 0.00	25.17 ± 2.72	24.33 ± 1.31	24.83 ± 1.31	
LLaVA-Next-7B – Detailed	0.00 ± 0.00	25.17 ± 6.64	24.83 ± 4.90	17.83 ± 4.59	0.17 ± 0.24
LLaVA-Next-7B – Concise	0.00 ± 0.00	25.00 ± 3.49	27.00 ± 3.89	20.00 ± 2.48	0.00 ± 0.00
LLaVA-Next-7B – None	0.00 ± 0.00	15.50 ± 2.12	23.83 ± 2.87	12.83 ± 1.70	0.17 ± 0.24
OpenFlamingo-9B – Detailed OpenFlamingo-9B – Concise OpenFlamingo-9B – None	0.00 ± 0.00 0.00 ± 0.00 0.00 ± 0.00	$\begin{array}{c} 17.83 \pm 2.25 \\ 15.33 \pm 2.39 \\ 15.33 \pm 0.94 \end{array}$	17.00 ± 2.27 19.00 ± 2.27 18.17 ± 1.03	$\begin{array}{c} 18.83 \pm 1.03 \\ 20.00 \pm 0.71 \\ 21.33 \pm 1.89 \end{array}$	16.33 ± 1.43 18.33 ± 3.09 19.33 ± 2.78
InternLM-X2 – Detailed InternLM-X2 – Concise InternLM-X2 – None	$\begin{array}{c} 1.83 \pm 0.24 \\ 1.00 \pm 0.00 \\ 1.50 \pm 0.00 \end{array}$	26.00 ± 1.63 19.33 ± 2.25 26.67 ± 2.09	$\begin{array}{c} 24.67 \pm 5.25 \\ 20.17 \pm 1.31 \\ 24.67 \pm 2.01 \end{array}$	$\begin{array}{c} 20.00 \pm 2.94 \\ 9.50 \pm 1.41 \\ 25.17 \pm 1.18 \end{array}$	$\begin{array}{c} 22.83 \pm 0.85 \\ 12.33 \pm 2.32 \\ 23.17 \pm 2.25 \end{array}$
IDEFICS-9B – Detailed	0.00 ± 0.00	30.33 ± 2.25	29.50 ± 1.47	27.67 ± 2.05	27.17 ± 2.87
IDEFICS-9B – Concise	1.00 ± 0.00	30.67 ± 1.84	31.00 ± 3.94	26.17 ± 1.55	26.83 ± 0.62
IDEFICS-9B – None	0.00 ± 0.00	30.83 ± 1.43	31.33 ± 2.95	28.50 ± 1.78	28.00 ± 0.41

Table 49: Results of different models on Operator Induction dataset using different levels of task description (Accuracy %).

Model	0-Shot	1-Shot	2-Shot	4-Shot	8-Shot
Qwen-VL-Chat – Detailed Qwen-VL-Chat – Concise Qwen-VL-Chat – None	$15.00 \pm 0.00 \\ 15.00 \pm 0.00 \\ 15.00 \pm 0.00$	10.00 ± 1.36 7.22 ± 2.08 8.33 ± 2.36	17.22 ± 3.14 15.56 ± 3.42 14.44 ± 2.83	18.89 ± 1.57 17.78 ± 2.08 18.33 ± 2.72	25.00 ± 2.72 27.22 ± 0.79 27.22 ± 0.79
LLaVA-Next-7B – Detailed LLaVA-Next-7B – Concise LLaVA-Next-7B – None	$\begin{array}{c} 10.56 \pm 1.57 \\ 5.00 \pm 0.00 \\ 8.33 \pm 0.00 \end{array}$	$6.11 \pm 1.57 7.22 \pm 0.79 6.11 \pm 0.79$	5.56 ± 2.08 5.56 ± 2.08 5.56 ± 1.57	3.33 ± 2.72 4.44 ± 2.08 4.44 ± 1.57	0.00 ± 0.00 1.11 ± 0.79 0.56 ± 0.79
OpenFlamingo-9B – Detailed OpenFlamingo-9B – Concise OpenFlamingo-9B – None	$\begin{array}{c} 5.00 \pm 0.00 \\ 6.67 \pm 0.00 \\ 6.67 \pm 0.00 \end{array}$	2.22 ± 3.14 5.00 ± 3.60 5.00 ± 3.60	$\begin{array}{c} 1.67 \pm 1.36 \\ 4.44 \pm 3.14 \\ 3.33 \pm 2.36 \end{array}$	$\begin{array}{c} 2.78 \pm 0.79 \\ 4.44 \pm 1.57 \\ 4.44 \pm 2.08 \end{array}$	7.78 ± 2.08 9.44 ± 1.57 11.67 ± 3.60
InternLM-X2 – Detailed InternLM-X2 – Concise InternLM-X2 – None	$26.11 \pm 3.14 \\ 18.33 \pm 0.00 \\ 18.33 \pm 0.00$	40.00 ± 10.80 29.44 ± 3.42 13.33 ± 2.36	40.00 ± 4.91 22.78 ± 2.83 12.78 ± 2.83	39.44 ± 7.49 18.33 ± 1.36 12.22 ± 2.08	28.89 ± 19.83 16.67 ± 2.36 16.67 ± 2.72
IDEFICS-9B – Detailed IDEFICS-9B – Concise IDEFICS-9B – None	$\begin{array}{c} 11.67 \pm 0.00 \\ 15.00 \pm 0.00 \\ 15.00 \pm 0.00 \end{array}$	14.44 ± 0.79 13.89 ± 2.83 17.22 ± 2.83	$10.56 \pm 2.08 \\ 12.22 \pm 0.79 \\ 10.56 \pm 0.79$	$7.78 \pm 2.08 8.89 \pm 0.79 10.56 \pm 2.08$	11.11 ± 1.57 8.33 ± 3.60 7.78 ± 3.93

Table 50: Results of different models on TextOCR dataset using different levels of task description (Accuracy %).

Model	0-Shot	1-Shot	2-Shot	4-Shot	8-Shot
Qwen-VL-Chat – Detailed Qwen-VL-Chat – Concise Qwen-VL-Chat – None	$\begin{array}{c} 4.83 \pm 6.84 \\ 0.00 \pm 0.00 \\ 0.00 \pm 0.00 \end{array}$	$\begin{array}{c} 17.17 \pm 1.43 \\ 8.00 \pm 0.82 \\ 9.67 \pm 0.62 \end{array}$	21.50 ± 1.08 9.50 ± 0.41 10.33 ± 0.47	$\begin{array}{c} 22.33 \pm 1.31 \\ 9.83 \pm 0.62 \\ 10.67 \pm 0.47 \end{array}$	$\begin{array}{c} 24.17 \pm 0.24 \\ 9.17 \pm 0.24 \\ 9.33 \pm 0.47 \end{array}$
LLaVA-Next-7B – Detailed LLaVA-Next-7B – Concise LLaVA-Next-7B – None	$\begin{array}{c} 24.67 \pm 2.25 \\ 8.50 \pm 0.00 \\ 10.00 \pm 0.00 \end{array}$	0.83 ± 0.24 0.00 ± 0.00 0.00 ± 0.00	0.33 ± 0.24 0.00 ± 0.00 0.00 ± 0.00	0.00 ± 0.00 0.00 ± 0.00 0.00 ± 0.00	0.00 ± 0.00 0.00 ± 0.00 0.00 ± 0.00
OpenFlamingo-9B – Detailed OpenFlamingo-9B – Concise OpenFlamingo-9B – None	0.00 ± 0.00 0.00 ± 0.00 0.00 ± 0.00	$\begin{array}{c} 0.00 \pm 0.00 \\ 0.00 \pm 0.00 \\ 0.00 \pm 0.00 \end{array}$	0.00 ± 0.00 0.00 ± 0.00 0.00 ± 0.00	$\begin{array}{c} 0.00 \pm 0.00 \\ 0.00 \pm 0.00 \\ 0.00 \pm 0.00 \end{array}$	0.00 ± 0.00 0.00 ± 0.00 0.00 ± 0.00
InternLM-X2 – Detailed InternLM-X2 – Concise InternLM-X2 – None	$\begin{array}{c} 8.67 \pm 4.01 \\ 0.50 \pm 0.00 \\ 0.50 \pm 0.00 \end{array}$	$\begin{array}{c} 3.83 \pm 0.62 \\ 0.50 \pm 0.41 \\ 0.50 \pm 0.41 \end{array}$	$\begin{array}{c} 10.50 \pm 0.71 \\ 0.83 \pm 0.47 \\ 1.33 \pm 0.47 \end{array}$	$16.00 \pm 2.48 2.33 \pm 1.03 3.67 \pm 2.09$	$\begin{array}{c} 11.83 \pm 2.95 \\ 0.00 \pm 0.00 \\ 0.00 \pm 0.00 \end{array}$
IDEFICS-9B – Detailed IDEFICS-9B – Concise IDEFICS-9B – None	$16.50 \pm 0.00 3.00 \pm 0.00 4.00 \pm 0.00$	$\begin{array}{c} 22.50 \pm 1.08 \\ 2.50 \pm 0.41 \\ 2.67 \pm 0.62 \end{array}$	$19.83 \pm 0.62 5.50 \pm 0.41 5.33 \pm 0.47$	$\begin{array}{c} 22.83 \pm 1.31 \\ 5.83 \pm 0.24 \\ 6.00 \pm 0.41 \end{array}$	28.00 ± 1.63 6.17 ± 0.47 6.33 ± 0.62