

Out-of-equilibrium scaling of the energy density along the critical relaxational flow after a quench of the temperature

Haralambos Panagopoulos¹ and Ettore Vicari²

¹*Department of Physics, University of Cyprus, P.O. Box 20537, 1678 Nicosia, Cyprus*

²*Dipartimento di Fisica dell'Università di Pisa, Largo Pontecorvo 3, I-56127 Pisa, Italy*

(Dated: March 19, 2024)

We study the out-of-equilibrium behavior of statistical systems along critical relaxational flows arising from instantaneous quenches of the temperature T to the critical point T_c , starting from equilibrium conditions at time $t = 0$. In the case of soft quenches, i.e. when the initial temperature T is assumed sufficiently close to T_c (to keep the system within the critical regime), the critical modes develop an out-of-equilibrium finite-size scaling (FSS) behavior in terms of the rescaled time variable $\Theta = t/L^z$, where t is the time interval after quenching, L is the size of the system, and z is the dynamic exponent associated with the dynamics. However, the realization of this picture is less clear when considering the energy density, whose equilibrium scaling behavior (corresponding to the starting point of the relaxational flow) is generally dominated by a temperature-dependent regular background term or mixing with the identity operator. These issues are investigated by numerical analyses within the three-dimensional lattice N -vector models, for $N = 3$ and $N = 4$, which provide examples of critical behaviors with negative values of the specific-heat critical exponent α , implying that also the critical behavior of the specific heat gets hidden by the background term. The results show that, after subtraction of its asymptotic critical value at T_c , the energy density develops an asymptotic out-of-equilibrium FSS in terms of Θ as well, whose scaling function appears singular in the small- Θ limit.

I. INTRODUCTION

Various intriguing out-of-equilibrium phenomena are observed in many-body systems when they are close to a phase transition, where large-scale modes equilibrate slowly. We mention hysteresis, ageing, out-of-equilibrium scaling behavior, defect production, etc., which have been addressed both theoretically and experimentally, at classical and quantum phase transitions (see, e.g., Refs. [1–11] and references therein). Understanding the universal features of the out-of-equilibrium scaling properties at phase transitions is a great challenge within statistical mechanics and condensed matter physics. They are often studied considering dynamic protocols based on instantaneous quenches of the model parameters, see e.g. Refs. [5, 11–16], or protocols entailing slow changes of the model parameters like those associated with the so-called Kibble-Zurek problem, see e.g. Refs. [1, 4, 8, 9, 11, 17, 18].

In this paper we study some aspects of the out-of-equilibrium dynamics arising from instantaneous changes (quenches) of the temperature to the critical point of continuous phase transitions. Analogous protocols have been considered to investigate some interesting out-of-equilibrium phenomena related to the critical relaxation from high-temperature conditions, such as ageing, short-time critical dynamics, etc., see, e.g., Refs. [5, 19–26]. Here, we focus on soft quenches, for which the temperature variation associated with the quench is sufficiently small to maintain the system close to criticality along the whole post-quench out-of-equilibrium dynamics, giving rise to a critical relaxational flow. We address the behavior of the energy density along the critical relaxational flow at thermal transitions.

In statistical systems with short-ranged interactions and of finite-size L , the critical relaxational flow of the critical large-distance modes is expected to be described by an extension of the equilibrium finite-size scaling (FSS) behaviors, by simply adding a further dependence of the scaling functions on the time t after quench, through an appropriate time scaling variable t/L^z , where z is the universal dynamic exponent associated with the type of dynamics considered [27–29]. In particular, this is expected to work for observables that have a well-defined asymptotic equilibrium FSS behavior, such as the two-point function of the order-parameter field. See e.g. Refs. [11, 15] for an analysis of analogous behaviors at quantum transitions.

However, the situation becomes less clear in the case of thermodynamic quantities whose equilibrium behavior at the transition is dominated by a regular background term, which can be also interpreted as a mixing with the identity operator in statistical field theory, see e.g. Refs. [30, 31] and references therein, such as the energy density at classical transitions driven by temperature variations. In these cases the singular scaling behavior is only subleading at criticality, thus hidden by the dominant regular contributions. For example, we mention the cases of the superfluid transition in ^4He and the Curie transition in isotropic ferromagnets [27, 30], where also the specific heat (temperature derivative of the energy density) is dominated by the regular term, due to the fact that their critical specific-heat exponent is negative. Therefore, the energy density and the specific heat do not generally show an asymptotic equilibrium scaling behavior, unless quite complicated subtractions of the leading regular terms are performed. This may be related to the fact that they are essentially dominated

by short-ranged fluctuations, which are weakly coupled to the long-range critical modes. Therefore the study of their out-of-equilibrium behavior along critical relaxational flows may provide interesting information on the interplay between the dynamics of short and long-ranged critical modes at continuous phase transitions.

We address this issue by analyzing the out-of-equilibrium behavior of the energy density arising from instantaneous quenches of the temperature in statistical systems close to a finite-temperature criticality. As paradigmatic models we consider the three-dimensional (3D) lattice N -vector models, and present numerical analyses for $N = 3$ and $N = 4$, which provide examples of critical behaviors with negative values of the specific-heat critical exponent α . We study the out-of-equilibrium behavior along critical relaxational flows arising from instantaneous quench of the temperature T at a time $t = 0$, from $T > T_c$ to the critical point T_c , starting from equilibrium conditions. Our numerical analyses are performed within dynamic FSS frameworks. They show that the energy density also develops a peculiar out-of-equilibrium FSS, after subtraction of its asymptotic critical value at T_c . However, unlike other observables closely related to the critical modes, such as the two-point function of the order-parameter field, the out-of-equilibrium FSS of the energy density presents peculiar singularities. Indeed the corresponding out-of-equilibrium scaling functions turn out to be singular in the small rescaled time limit after quenching.

It is worth mentioning that the critical relaxational flow at finite-temperature transitions is similar to the so-called gradient flow that is often exploited in four-dimensional lattice quantum chromodynamics (QCD) that is the theory of strong interactions [32, 33], to define a running coupling from the lattice energy density, see e.g. Refs. [34–36]. Indeed, since the continuum limit of the lattice QCD is realized in the zero-coupling (zero-temperature) limit where the lattice length scale diverges exponentially, the critical (fixed-point) relaxational flow becomes a simple deterministic gradient flow at vanishing bare gauge coupling (corresponding to zero temperature), which is equivalent to a Langevin equation without stochastic term [27]. In this case, perturbative arguments suggest that the energy density along the gradient flow develops an out-of-equilibrium scaling behavior leading to a scaling running coupling in the continuum limit. Analogous behaviors have been put forward for the two-dimensional N -vector models with $N \geq 3$ [37, 38], whose critical behavior occurs in the zero-temperature limit like lattice QCD. Our study within critical relaxational flows at finite-temperature transitions may help to clarify some of the basic assumptions of the applications of the gradient flow in lattice QCD, and in particular the possibility of extracting a well defined running coupling constant from the energy density under the gradient flow, beyond perturbation theory.

The paper is organized as follows. In Sec. II we introduce the lattice N -vector models that we consider in

this study, mentioning some of their critical features, and outline the dynamic protocol to study the critical relaxational flows. In Sec. III we address the out-of-equilibrium scaling behavior associated with a soft quench of the temperature to the critical point, within a FSS framework that extends the renormalization-group (RG) theory at equilibrium, and we discuss the problematic case of the energy density. In Sec. IV we present numerical FSS analyses of Monte Carlo (MC) simulations for the $N = 3$ and $N = 4$ vector models, paying particular attention to the behavior of the energy density, which shows a nontrivial out-of-equilibrium FSS. Finally, in Sec. V we summarize and draw our conclusions.

II. MODELS AND DYNAMIC PROTOCOLS

A. The lattice N -vector models

As paradigmatic statistical models undergoing continuous transitions, we consider 3D N -vector models defined on cubic lattices with real-valued N -component site variables \mathbf{s}_x of unit length ($\mathbf{s}_x \cdot \mathbf{s}_x = 1$), whose Hamiltonian reads

$$H = -JN \sum_{x,\mu} \mathbf{s}_x \cdot \mathbf{s}_{x+\hat{\mu}} + \sum_x \mathbf{h} \cdot \mathbf{s}_x. \quad (1)$$

The equilibrium thermodynamic properties are determined by the partition function

$$Z = \sum_{\{\mathbf{s}_x\}} e^{-\beta H}, \quad \beta = 1/T. \quad (2)$$

We set $J = 1$ in the following, which implies that the energy scales are quantified in units of J . For simplicity, we assume systems with periodic boundary conditions, thus preserving translational invariance.

The continuous transitions of 3D N -vector models are controlled by two relevant parameters: the inverse-temperature deviation

$$r \equiv \beta_c - \beta, \quad (3)$$

where β_c is the transition point, and the homogeneous external field $\mathbf{h} \equiv h\hat{n}$ where \hat{n} is a generic direction of the $O(N)$ symmetry group. The phase transition separates a paramagnetic phase with $r > 0$ from a ferromagnetic phase with $r < 0$. When approaching the critical point, the length scale ξ of the critical modes diverges as $\xi \sim |r|^{-1/y_r}$ for $h = 0$, and as $\xi \sim |h|^{-1/y_h}$ for $r = 0$, where y_r and y_h are the RG dimensions of the parameters r and h , respectively (see e.g. Refs. [30, 39]). The universal critical exponents, y_r and y_h , appearing in these power laws, can be related to the correlation-length exponent $\nu \equiv 1/y_r$, and to the exponent η associated with the power-law decay of the two-point function $G(\mathbf{x})$ of the order-parameter field at the critical point, i.e. $G(\mathbf{x}) \approx 1/|\mathbf{x}|^{d-2+\eta}$, related to y_h by $y_h = (d + 2 - \eta)/2$.

Other exponents describe the critical power laws of other observables at equilibrium, but they can be related to ν and η by scaling and hyperscaling relations.

Several accurate results are known for the critical behaviors of N -vector models. We mention that the 3D Ising ($N = 1$) model develops a continuous transition at $\beta_c = 0.221654626(5)$ [40], whose critical exponents are known very accurately, see, e.g., Refs. [30, 40–45]; in particular we report the estimates [44] $\nu = 0.629971(4)$ and $\eta = 0.036298(2)$, and $\omega = 0.8297(2)$ for the leading scaling-correction exponent, see Sec. III A. The Heisenberg ($N = 3$) model undergoes a continuous transition at $\beta_c = 0.2310010(7)$ [46, 47]. Accurate estimates of the critical exponents and other universal features can be found in Refs. [48–51]. In particular, we mention the accurate estimates: $\nu = 0.71164(10)$, $\eta = 0.03784(5)$, and the leading scaling-correction exponent $\omega = 0.759(2)$ obtained in Ref. [48]. The $N = 4$ model is known to undergo a continuous transition at [52] $\beta_c = 0.23396363(6)$, with critical exponents $\nu = 0.74817(20)$, $\eta = 0.03624(8)$, and $\omega = 0.755(5)$.

The dynamics of many-body systems at continuous transitions is generally affected by critical slowing down. Indeed the time scale of the critical modes tend to diverge as well, as $\tau \sim \xi^z$ where z is an independent dynamic exponent, whose value also depends on the type of dynamics [28, 29]. The simplest example is provided by the purely relaxational dynamics associated with a stochastic Langevin equation where only dissipative couplings are present, with no conservation laws, usually called dynamic model A. Due to the critical slowing down, the thermalization process tends to slow down when approaching the critical point.

To estimate the purely relaxational dynamic exponent z of the $N = 3$ and $N = 4$ vector models, we use the field theoretical ε -expansion result [28, 29, 53–55]

$$z = 2 + c\eta, \quad c = 0.726 - 0.137\varepsilon + O(\varepsilon^2), \quad (4)$$

where the constant c has been estimated by three-loop computations within the $\varepsilon = 4 - d$ expansion framework, and it turns out to be independent of N to the known $O(\varepsilon)$ order. Therefore, using the above-reported estimates of the critical exponent η , and setting $\varepsilon = 1$, we estimate $z = 2.022(5)$ and $z = 2.021(5)$ respectively for the $N = 3$ and $N = 4$ vector models [where, as estimate of the uncertainty, we take the contribution coming from the $O(\varepsilon)$ term of c]. An analogous procedure would give $z = 2.021(5)$ for $N = 1$, in agreement with the more accurate estimate $z = 2.0245(15)$ for the 3D Ising universality class, obtained by numerical analyses in Ref. [56].

In numerical analyses of the equilibrium properties, and in particular in those based on FSS techniques, one considers a number of observables, whose asymptotic FSS behavior is described by RG scaling equations, see next section. The energy density E and specific heat C_V are

defined as

$$E = -\frac{1}{L^d} \frac{\partial \ln Z}{\partial \beta} = \frac{1}{L^d} \langle H \rangle, \quad (5)$$

$$C_V = \frac{1}{L^d} \frac{\partial^2 \ln Z}{\partial \beta^2} = \frac{1}{L^d} (\langle H^2 \rangle - \langle H \rangle^2). \quad (6)$$

We also consider the two-point spin function

$$G(\mathbf{x} - \mathbf{y}) = \langle \mathbf{s}_{\mathbf{x}} \cdot \mathbf{s}_{\mathbf{y}} \rangle, \quad (7)$$

from which one can extract the susceptibility χ and second-moment correlation length ξ , defined as

$$\chi \equiv \tilde{G}(\mathbf{0}), \quad \xi^2 \equiv \frac{1}{4 \sin^2(\pi/L)} \frac{\tilde{G}(\mathbf{0}) - \tilde{G}(\mathbf{p}_m)}{\tilde{G}(\mathbf{p}_m)}, \quad (8)$$

where $\tilde{G}(\mathbf{p}) = \sum_{\mathbf{x}} e^{i\mathbf{p} \cdot \mathbf{x}} G(\mathbf{x})$ and $\mathbf{p}_m = (2\pi/L, 0, \dots)$ is the smallest lattice momentum taking the minimal value $2\pi/L$ along one direction only. In FSS studies of critical behaviors, one may also consider RG invariant quantities whose scaling behavior does not depend on any nonuniversal normalization, such as the ratio

$$R \equiv \xi/L, \quad (9)$$

and the Binder parameter defined as

$$U \equiv \frac{\langle m_2^2 \rangle}{\langle m_2 \rangle^2}, \quad m_2 \equiv \frac{1}{L^d} \sum_{\mathbf{x}, \mathbf{y}} \mathbf{s}_{\mathbf{x}} \cdot \mathbf{s}_{\mathbf{y}}. \quad (10)$$

B. Protocol to study the critical relaxational flow

We want to study the dynamic scaling behavior under an out-of-equilibrium critical relaxational flow. For simplicity, we assume that the external field \mathbf{h} vanishes (the results of our analyses can be straightforwardly extended to allow for a nonzero \mathbf{h}). We study the out-of-equilibrium relaxational flow arising from an instantaneous quench of the inverse temperature, from $\beta < \beta_c$ to β_c . In practice, we consider the following protocol:

(i) We start from a Gibbs ensemble of equilibrium configurations, equilibrated at an inverse temperature $\beta < \beta_c$, which can be easily obtained by standard MC techniques at equilibrium.

(ii) These configurations are the starting point for an out-of-equilibrium critical relaxational flow at the critical point β_c , starting at $t = 0$. This is achieved by making the system evolve using a purely critical relaxational dynamics at fixed β_c , such as that arising from a purely relaxational Langevin equation or upgradings based on Metropolis and heat-bath algorithms in lattice systems, without any conservation law (model A of the dynamics [28]).

The out-of-equilibrium dynamics arising from this quench protocol can be monitored using the quantities analogous to those introduced in Sec. II A, by computing them at fixed time t , such as the instantaneous energy

density E defined from the expectation value of H , the susceptibility χ , the correlation length ξ , ratio $R = \xi/L$ and Binder parameter U . They are obtained by averaging over the ensemble of configurations at the time t of the critical relaxational flow.

The above dynamic protocol allows us to study the critical relaxational flow in out-of-equilibrium conditions, arising from an initial sudden quench from $\beta < \beta_c$ to β_c , i.e., from $r = \beta_c - \beta > 0$ to $r = 0$. Analogous protocols have been often considered to investigate ageing phenomena, see e.g. Ref. [5]. In this paper we consider soft quenches, i.e. when starting from initial conditions close to the critical point, i.e. for small values of the inverse-temperature deviation r , so that the system stays always within the critical regime during the relaxational flow. Of course, for finite-size systems the equilibrium is eventually recovered for large times, which tend to be larger and larger with increasing L .

As previously mentioned, the above protocol, monitoring the behavior of the system along a purely relaxational flow, is the analog of the so-called gradient flow widely used in lattice QCD to define scaling observables, and in particular to define a scaling coupling constant from the energy density [34–38]. In lattice QCD one performs a quench from a finite bare coupling g_0 to the critical value $g_0 = 0$, thus corresponding to a simple gradient flow without requiring stochastic terms, unlike the relaxational flow at the finite critical temperature. As we shall see, finite-temperature transitions show a more complex scenario, related to the fact that the critical relaxational flow is driven by a stochastic dynamics tending to thermalize the system at a critical finite temperature, asymptotically in the large-time limit.

III. OUT-OF-EQUILIBRIUM SCALING ALONG THE CRITICAL RELAXATIONAL FLOW

In this section we discuss the out-of-equilibrium scaling behavior associated with the protocol outlined in Sec. IIB, within an out-of-equilibrium FSS framework. For simplicity we assume finite-size systems of size L without boundaries, thus preserving translational invariance, such as those subject to periodic boundary conditions.

We recall that FSS describes the critical behavior when the correlation length ξ of the critical modes becomes comparable to the size L of the system. The FSS limit can be defined as the large- L limit, keeping the ratio ξ/L fixed. This regime presents universal features, shared by all systems whose transition belongs to the same universality class, see e.g. Refs. [11, 30, 57–61]. FSS can be also extended to dynamic phenomena, by also performing an appropriate rescaling of the time, i.e. supplementing the equilibrium FSS with the further condition of keeping the ratio t/L^z fixed, where z is an universal dynamic exponent, see, e.g., Refs. [5, 11, 15, 19–26, 30].

A. Equilibrium finite-size scaling

Before discussing the out-of-equilibrium scaling flow associated with the protocol outlined in Sec. IIB, we briefly recall the main features of the equilibrium FSS holding in particular for the initial equilibrium state before quenching, and in the large-time limit after the quench (at finite volume). The free-energy density can be written as [11, 30, 62–64]

$$F(r, h, L) = F_{\text{reg}}(r, h^2) + F_{\text{sing}}(L, u_r, u_h, \{v_i\}), \quad (11)$$

where $r \equiv \beta_c - \beta$, and $F_{\text{reg}}(r, h^2)$ is a nonuniversal regular function (we neglect its weak dependence on L , which is conjectured to be exponentially suppressed in the large- L limit [30, 59, 61, 65]), and F_{sing} bears the nonanalyticity of the critical behavior. The scaling fields u_r and u_h are analytic functions associated with the parameters r and h , so that $u_r = r + c_r r^2 + O(r^3, h^2 r)$ and $u_h = h + c_h r h + O(h^3, r^2 h)$, where c_r and c_h are nonuniversal constants. Besides the relevant scaling fields u_r and u_h , there is also an infinite number of irrelevant scaling fields $\{v_i\}$ (that are also analytic functions of the system parameters) with RG dimensions $y_i < 0$, giving rise to power-law $O(L^{y_i})$ scaling corrections to the asymptotic critical behavior. Using standard notation, and assuming that they are ordered so that $|y_1| \leq |y_2| \leq \dots$, we define the leading scaling-correction exponent as $\omega = -y_1$. The singular part of the equilibrium free energy show the asymptotic FSS behavior

$$F_{\text{sing}} \approx L^{-d} \left[\mathcal{F}(\Upsilon, \Gamma) + O(L^{-\omega}) \right], \quad (12)$$

$$\Upsilon = L^{y_r} r, \quad y_r = 1/\nu, \quad \Gamma = L^{y_h} h.$$

Analogous scaling behaviors for the energy density E and specific heat C_V can be straightforwardly obtained by taking appropriate derivatives of the free-energy density, cf. Eqs. (5) and (6).

Assuming that the external symmetry-breaking field vanishes, i.e. $h = 0$, the equilibrium energy density $E_e \sim \partial F / \partial r$ is expected to behave as

$$E_e(r, L) \approx E_{\text{reg}}(r) + L^{-(d-y_r)} \mathcal{E}_e(\Upsilon). \quad (13)$$

The scaling function $\mathcal{E}_e(Y)$ is expected to be universal apart from a multiplicative constant and trivial normalizations of the scaling argument Y . Note, however, that the scaling term turns out to be subleading with respect to the regular one, due to the fact that $d - y_r > 0$ at continuous transitions ($y_r < d$ otherwise the singularity becomes inconsistent with a continuous transition). Therefore, the behavior of the energy density is dominated by the analytical background, which can be identified as a mixing with the identity operator. The specific heat is also dominated by the analytical background when the corresponding critical exponent $\alpha = 2 - d\nu$ is negative [30].

To investigate the out-of-equilibrium behavior of the energy density under the critical relaxational flow associated with the protocol outlined in Sec. II B, and in particular its approach to the equilibrium critical value at $r = 0$, we focus on a subtracted energy density

$$E_{se}(r, L) \equiv E_e(r, L) - E_c, \quad (14)$$

$$E_c \equiv E_e(r = 0, L \rightarrow \infty) = E_{\text{reg}}(0). \quad (15)$$

Therefore $E_{se}(r = 0, L \rightarrow \infty) = 0$ by definition. The scaling behavior of the subtracted energy E_{se} is trivially obtained from Eq. (13),

$$E_{se}(r, L) \approx \Delta E_{\text{reg}}(r) + L^{-(d-y_r)} \mathcal{E}_e(\Upsilon), \quad (16)$$

$$\Delta E_{\text{reg}}(r) \equiv E_{\text{reg}}(r) - E_{\text{reg}}(0) = b_1 r + O(r^2), \quad (17)$$

for generic systems (b_1 is a nonuniversal constant). Note that in the FSS limit, where $r \sim L^{-y_r}$, the regular term of the subtracted energy density $E_{se}(r, L)$ is subleading if

$$2y_r - d = \frac{2 - d\nu}{\nu} = \frac{\alpha}{\nu} > 0, \quad (18)$$

where α is the specific-heat exponent. Therefore, for the 3D Ising models it is subleading, giving only rise to slowly decaying $O(L^{-\alpha/\nu})$ scaling corrections. When $\alpha < 0$, such as the case of the N -vector models for $N \geq 2$, the regular term is still dominant, affecting the asymptotic FSS limit which is expressed as $O(L^{-\alpha/\nu})$. For example, $\alpha/\nu = -0.1896(4)$ for $N = 3$ and $\alpha/\nu = -0.3268(7)$ for $N = 4$.

The analytical background does not affect the leading FSS of the other observables introduced in Sec. II A. In particular, the equilibrium two-point spin correlation $G(\mathbf{x})$ for $h = 0$ behaves as

$$G_e(\mathbf{x}, r, L) \approx L^{-2y_\phi} \mathcal{G}_e(\mathbf{X}, \Upsilon), \quad \mathbf{X} = \mathbf{x}/L, \quad (19)$$

where $y_\phi = d - y_h = (d - 2 + \eta)/2$ is the RG dimension of the order-parameter field, and $\mathcal{G}_e(\mathbf{X}, \Upsilon)$ is a corresponding scaling function. Dimensionless RG invariant quantities, such as $R_e \equiv \xi/L$ and the equilibrium Binder parameter U_e , defined as in Eq. (9) and (10), are particularly useful quantities in FSS analyses. Indeed, their equilibrium scaling behaviors does not entail power-law prefactors, i.e.

$$R_e(r, L) \approx \mathcal{R}_e(\Upsilon), \quad U_e(r, L) \approx \mathcal{U}_e(\Upsilon), \quad (20)$$

where the scaling functions \mathcal{R}_e and \mathcal{U}_e are universal apart from a normalization of the argument Υ (however, we recall that they depend on the type of boundary conditions and aspect ratio of the finite-size lattice). Scaling corrections are generally $O(L^{-\omega})$ where ω is the leading scaling-correction exponent.

B. Out-of-equilibrium scaling

The dynamics of many-body systems at continuous transitions is generally affected by critical slowing down.

In the FSS framework this is related to the power-law increase of the time scale τ of the equilibrium and out-of-equilibrium evolutions of the critical long-range modes, as $\tau \sim L^z$ where z is a universal dynamic exponent associated with the dynamics considered. Critical dynamic phenomena crucially depend on the type of dynamics that drives the many-body system. We consider a purely relaxational dynamics (also known as model A of critical dynamics [27–29]), which can be realized by stochastic Langevin equations, or just Metropolis or heat-bath updates in MC simulations, see e.g. Refs. [31–33]. Within RG frameworks, the time dependence of correlation functions at different times can be generally described by adding a further dependence on the scaling variable $\xi^{-z}t$, or $L^{-z}t$ within FSS.

Concerning the post-quench out-of-equilibrium critical relaxational flow arising from the protocol outlined in Sec. II B, the observables related to the critical modes are expected to develop an out-of-equilibrium scaling behavior, whose description is achieved by adding a further dependence on the time scaling variable

$$\Theta = L^{-z}t \sim t/\tau, \quad (21)$$

similarly to the scaling ansatz for the equilibrium critical dynamics, see also Refs. [5, 19–26, 30]. Analogous scaling arguments have been conjectured to describe the out-of-equilibrium behaviors after a quench at quantum transitions [11, 15].

This idea can be straightforwardly applied to the fixed-time two-point function $G(t, \mathbf{x}, r, L)$ obtained by averages over ensembles at fixed t along the relaxational flow starting from the equilibrium configurations at an initial $r \equiv \beta_c - \beta > 0$. According to the above out-of-equilibrium scaling hypothesis, its out-of-equilibrium FSS behavior is simply obtained by adding a further dependence on Θ to the scaling function \mathcal{G} entering the equilibrium FSS reported in Eq. (19). Therefore, we expect that

$$G(t, \mathbf{x}, r, L) \approx L^{-2y_\phi} \mathcal{G}(\mathbf{X}, \Upsilon, \Theta), \quad (22)$$

asymptotically in the out-of-equilibrium FSS limit, i.e. the large- L and large- t limits keeping the scaling variables \mathbf{X} , Υ and Θ fixed. Analogous behaviors are expected for the RG invariant quantities $R(t, r, L)$ and $U(t, r, L)$, defined as in Eqs. (9) and (10) and measured along the relaxational flow:

$$R(t, r, L) \approx \mathcal{R}(\Upsilon, \Theta), \quad U(t, r, L) \approx \mathcal{U}(\Upsilon, \Theta). \quad (23)$$

Since both R and U show already a scaling behavior at $t = 0$, cf. Eq. (19), we may expect a nonsingular $\Theta \rightarrow 0$ limit, i.e.

$$\mathcal{R}(\Upsilon, \Theta \rightarrow 0) = \mathcal{R}_e(\Upsilon), \quad \mathcal{U}(\Upsilon, \Theta \rightarrow 0) = \mathcal{U}_e(\Upsilon), \quad (24)$$

where \mathcal{R}_e and \mathcal{U}_e are the corresponding equilibrium scaling functions. Moreover, due to the large-time thermalization at fixed L , we expect that

$$\mathcal{R}(\Upsilon, \Theta \rightarrow \infty) \rightarrow \mathcal{R}_e(0), \quad \mathcal{U}(\Upsilon, \Theta \rightarrow \infty) \rightarrow \mathcal{U}_e(0). \quad (25)$$

Note that the dependence on Υ is essentially related to the initial condition of the quench protocol, while no scaling variable is associated with the post-quench value of r because it is always set to zero (otherwise a further scaling variable should have been added, such as $\Upsilon_f \equiv r_f L^{y_r}$ where r_f is the post-quench value of r). The asymptotic out-of-equilibrium FSS is expected to be approached with power-law scaling corrections, like at equilibrium. Actually, one may guess that they get generally suppressed as $L^{-\omega}$, like the leading scaling corrections at equilibrium.

The scaling functions \mathcal{R} and \mathcal{U} are expected to be universal, apart from trivial normalizations of the scaling variables Θ and Υ . This implies that, for two different systems belonging to the same universality class, with the same boundary conditions, and driven by analogous dynamic types, the corresponding scaling functions must be related as

$$\begin{aligned}\mathcal{R}(\Upsilon, \Theta)^{(1)} &= \mathcal{R}(c_y \Upsilon, c_\theta \Theta)^{(2)}, \\ \mathcal{U}(\Upsilon, \Theta)^{(1)} &= \mathcal{U}(c_y \Upsilon, c_\theta \Theta)^{(2)},\end{aligned}\quad (26)$$

where $\mathcal{R}(\Upsilon, \Theta)^{(a)}$ and $\mathcal{U}(\Upsilon, \Theta)^{(a)}$ are the scaling functions associated with the model (a). The nonuniversal rescaling coefficients c_θ and c_y do not depend on the particular observable considered, thus they can be obtained by straightforward matching of the data of R and U . Given that such rescaling coefficients are unique, i.e. they must be the same for any observable, one may first obtain c_y by matching equilibrium data at $t = 0$, and then determine c_θ by matching the out-of-equilibrium data at fixed Υ .

We finally mention that analogous scaling ansatzes have been already put forward, and verified numerically, at quantum transitions [11, 15, 66]. At quantum transitions, the equilibrium universality class of the quantum critical behavior can be inferred using the quantum-to-classical mapping [11, 67], while the dynamic exponent z is associated with the unitary quantum dynamics.

C. The relaxational flow of the energy density

The out-of-equilibrium FSS behavior outlined in Sec. IIIB, for the RG invariant quantities R and U and the two-point function $G(\mathbf{x})$, are obtained by a natural extension of their equilibrium scaling behaviors, adding a time dependence through the time scaling variable Θ . However, it is not clear whether, and how, this picture can be extended to the time dependence of quantities whose equilibrium behavior is affected by analytical backgrounds, such as the energy density. As discussed in Sec. IIIA, the scaling term of the equilibrium energy density is generally suppressed with respect to the analytical background, cf. Eq. (13). Moreover, when the specific-heat exponent α is negative, the subtraction of the critical value, cf. Eq. (14), is not sufficient to make the scaling term dominant.

Concerning the out-of-equilibrium behavior along the critical relaxational flow, the question is whether the analytical background shares the same time scale $\tau \sim L^z$ of the critical modes, or their time scale τ_I is significantly shorter, as may be suggested by the fact they are expected to arise from short-ranged fluctuations. If the ratio τ_I/τ vanishes in the large- L limit, then the out-of-equilibrium energy density may develop an out-of-equilibrium scaling behavior characterized by the same power law of the scaling term of the equilibrium energy density, cf. Eq. (13).

To investigate the out-of-equilibrium behavior of the energy density under critical relaxational flow, we consider the subtracted post-quench energy density

$$E_s(t, r, L) \equiv E(t, r, L) - E_c, \quad (27)$$

where E_c is the critical value of the energy density in the thermodynamic limit. Asymptotically, due to the thermalization at the critical point (guaranteed by the relaxational flow for sufficiently large times at finite volume), it is suppressed as $E_s(t \rightarrow \infty) \sim L^{-(d-y_r)}$, according to Eq. (16).

When the specific-heat exponent α is positive, the $O(L^{y_r-d})$ scaling term is already dominant at the equilibrium starting point ($t = 0$). Therefore, a natural hypothesis is that the scaling behavior persists along the relaxational flow, i.e.

$$E_s(t, r, L) \approx L^{-(d-y_r)} \mathcal{E}_s(\Upsilon, \Theta), \quad (28)$$

arising smoothly from the equilibrium scaling term in Eq. (16), i.e. $\mathcal{E}_s(\Upsilon, \Theta \rightarrow 0) \rightarrow \mathcal{E}_e(\Upsilon)$, like the RG invariant quantities R and U , cf. Eq. (23). The situation appears much less clear in case the specific-heat exponent α is negative, when at the starting equilibrium condition the dominant contribution comes from the regular term. Therefore, we may have that there is no longer a leading out-of-equilibrium scaling such as Eq. (28), or it is somehow recovered for dynamic reasons.

If the time scales of the thermalization of the different equilibrium contributions differ substantially, then the time evolution along the critical relaxational flow may disentangle the scaling contribution from the terms arising from the mixing with the identity. In other words, if the time scale τ_I of the mixings with the identity is significantly shorter than $\tau \sim L^z$, so that $\tau_I/\tau \rightarrow 0$ in the large- L limit, then the modes contributing to the regular part should thermalize much earlier than the critical modes. This may allow the subtracted energy density $E_s(t, r, L)$ to develop an out-of-equilibrium scaling along the critical relaxational flow even in the case of negative specific-heat exponent. More precisely, its post-quench out-of-equilibrium scaling behavior may be still written in terms of the scaling variables Υ and Θ , as in Eq. (28).

We remark that the fast thermalization of the regular part of the energy is a reasonable hypothesis, due to the fact that the mixing with the identity operator is generally expected to arise from short-ranged modes.

However, even this quite simple scenario may not be so straightforward. In particular, a potential singularity of the scaling function $\mathcal{E}_s(\Upsilon, \Theta)$ can be expected in the $\Theta \rightarrow 0$ limit. Therefore it is not smoothly related to the equilibrium scaling function $\mathcal{E}_e(\Upsilon)$ entering Eq. (16), due to the fact that it does not provide the leading behavior at equilibrium when $\alpha < 0$.

We finally note that if the energy density shows an out-of-equilibrium scaling behavior, its scaling function \mathcal{E}_s is expected to be a universal function, apart from a multiplicative factor, and from the nonuniversal normalizations of the scaling variables Θ and Υ , which can be determined by the matching procedure defined by Eq. (26).

In the following section we numerically check these out-of-equilibrium scaling behaviors within the 3D N -vector model with $N = 3$ and $N = 4$, which provide examples of equilibrium critical behaviors where the subtracted energy density E_s is dominated by the analytical background, due to the fact that their specific-heat critical exponent α is negative. As we shall see, the numerical results show the emergence of an out-of-equilibrium scaling behavior even in these cases, such as the one in Eq. (28), showing also a singular diverging behavior of the scaling function \mathcal{E}_s in the $\Theta \rightarrow 0$ limit.

IV. NUMERICAL RESULTS

A. MC simulations

To investigate the out-of-equilibrium behavior of spin systems arising from the quench protocol outlined in Sec. (IIB), we present FSS analyses of MC simulations for the $N = 3$ and $N = 4$ vector models defined by the Hamiltonian Eq. (1).

We generate an ensemble of equilibrium configurations for $\beta < \beta_c$, obtained by standard MC simulations using overrelaxed algorithms, see e.g. Ref. [52], constructed by mixing heat-bath and microcanonical upgradings (usually mixed with a probability 1:9). With intervals sufficiently large to achieve a substantial decorrelation of the equilibrium configurations, we start MC simulations at β_c to generate a corresponding ensemble of critical relaxational flows, where we use the heat-bath algorithm only (we use a checkerboard upgrading scheme, where we separately upgrade the odd and even spin sites). The resulting evolution corresponds to a purely relaxational dynamics (model A). The time unit $t = 1$ corresponds to a complete checkerboard passage, where all sites are visited. The fixed-time observables that we consider are measured along the relaxational flow at fixed time, and averaged over the ensemble of relaxational flows.

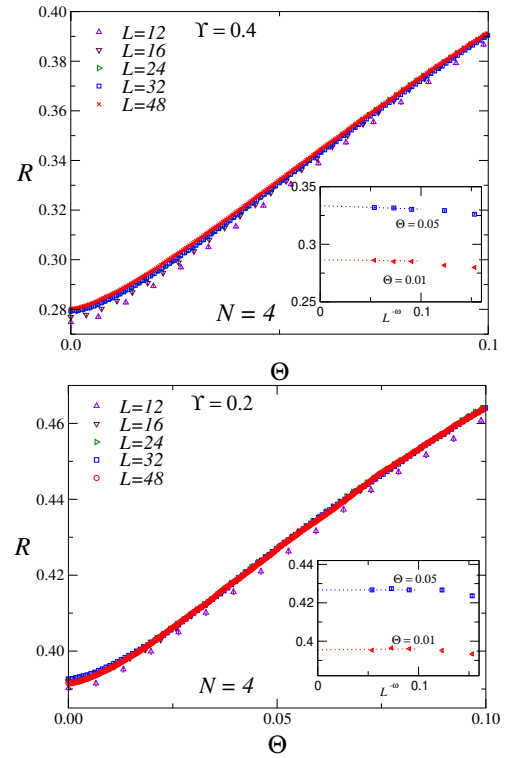


FIG. 1: The ratio $R \equiv \xi/L$ along the critical relaxational flow versus $\Theta \equiv t/L^z$ for $N = 4$, at fixed $\Upsilon = 0.2$ (bottom) and $\Upsilon = 0.4$ (top). The insets show the large- L convergence for some fixed values of Θ , plotting the corresponding data versus $L^{-\omega}$, which is the expected behavior of the scaling corrections.

B. Out-of-equilibrium FSS of the RG invariant observables

We first show results for the RG invariant quantity $R \equiv \xi/L$ along the critical relaxational flow, arising from the protocol outlined in Sec. IIB. Analogous results are obtained for the Binder parameter U , therefore we do not show them because they do not add further relevant information.

In Figs. 1 and 2 we report results for the ratio $R \equiv \xi/L$ at fixed values of $\Upsilon \equiv rL^{y_r}$ (where $y_r = 1/\nu$) respectively for the $N = 4$ and $N = 3$ vector models. Their plots versus the time scaling variable $\Theta = t/L^z$ fully confirm the out-of-equilibrium FSS behavior reported in Eq. (23). Indeed, the data appear to approach an asymptotic scaling curve, in the large- L and large- t limit keeping Υ and Θ constant. The scaling corrections appear quite small; their suppression is consistent with the $O(L^{-\omega})$ behavior already present at equilibrium.

The asymptotic scaling curve starts from the equilibrium value $\mathcal{R}(\Upsilon, \Theta = 0) = \mathcal{R}_e(\Upsilon)$ and appears to approach the asymptotic large-time behavior $\mathcal{R}(\Upsilon, \Theta \rightarrow \infty) = \mathcal{R}_e(0)$, whose value is known with great accuracy, i.e. [48] $\mathcal{R}_e(0) = 0.56404(2)$ for $N = 3$ and [52] $\mathcal{R}_e(0) = 0.547296(26)$ for $N = 4$. Some results for the large time approach are shown in the inset of the top

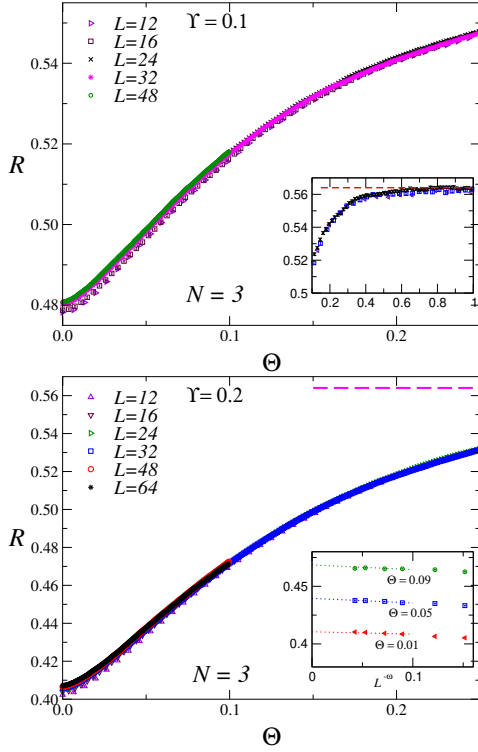


FIG. 2: The ratio $R \equiv \xi/L$ along the critical relaxational flow versus $\Theta \equiv t/L^z$ for $N = 3$, at fixed $\Upsilon = 0.2$ (bottom) and $\Upsilon = 0.1$ (top). The inset of the bottom figure shows the large- L convergence for some fixed values of Θ , versus their expected leading $O(L^{-\omega})$ suppression. The inset of the top figure shows the data up to a relatively large value $\Theta = 1$, for lattice sizes up to $L = 24$, demonstrating the large time convergence to the corresponding equilibrium value at the critical point, which, in turn, converges to the critical value [48] $R^* = 0.56404(2)$ in the large- L limit (indicated by the dashed line)

Fig. 2 for the lattice size up to $L = 24$, showing clearly the convergence to the corresponding equilibrium value. Analogous results (not reported) are obtained for the Binder parameter U , cf. Eq. (10).

C. Out-of-equilibrium scaling of the energy density

To investigate the out-of-equilibrium scaling behavior of the subtracted energy density E_s , cf. Eq. (27), we first need to obtain accurate estimates of the energy density E_c at the critical point in the infinite volume limit. By standard MC simulations at the critical point, up to $L = 128$, we obtain the quite accurate estimates $E_c = 0.989498(7)$ for $N = 3$, and $E_c = 0.991708(3)$ for $N = 4$. They are obtained by fitting the data to the expected large- L behavior: $E(\beta_c, L) = E_c + bL^{-(3-y_r)}$, and also $E(\beta_c, L) = E_c + bL^{-(3-y_r)}(1 + cL^{-\omega})$ to include the leading scaling correction term.

We now analyze the behavior of the subtracted energy density along the critical relaxational flow arising from

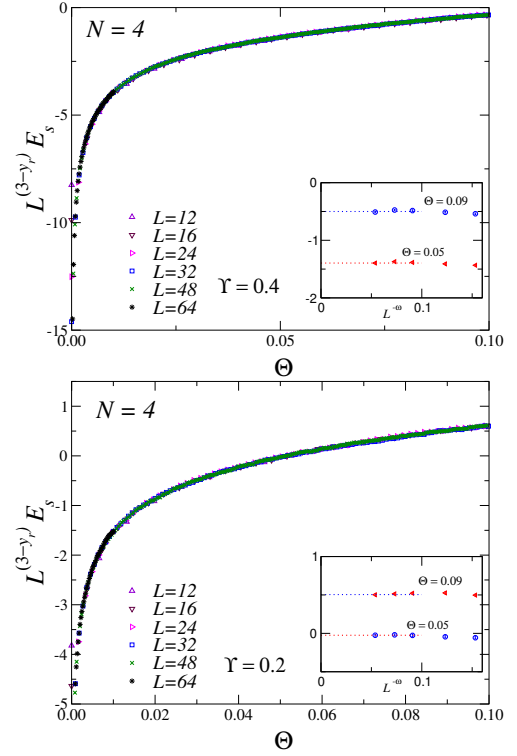


FIG. 3: Out-of-equilibrium FSS of the subtracted energy density E_s along the critical relaxational flow for $N = 4$, at fixed $\Upsilon = 0.2$ (bottom) and $\Upsilon = 0.4$ (top). The insets show the large- L convergence for some fixed values of Θ , indicating that the scaling corrections are small, and consistent with $O(L^{-\omega})$. Note that the data at $t = 0$ do not scale, see Fig. 5.

the protocol outlined in Sec. II B. In Figs. 3 and 4 we show the results for the $N = 4$ and $N = 3$ vector models, respectively, for some fixed values of Υ , up to quite large lattice sizes. They clearly support the asymptotic FSS behavior proposed in Eq. (28), in the large- L and large- t limit keeping Υ and Θ constant. Indeed, the plots of the the product $L^{d-y_r} E_s(t, r, L)$ versus Θ , at fixed Υ , clearly approach a scaling curve $\mathcal{E}_s(\Upsilon, \Theta)$ when increasing L . Again the scaling corrections to the asymptotic behavior appear small and consistent with an $O(L^{-\omega})$ approach.

Of course, the data at $t = 0$, corresponding to the initial equilibrium conditions, do not appear to scale in the plots shown in Fig. 3 and 4, because they are expected to behave as $E_{se} \sim L^{-y_r}$, cf. Eqs. (16) and (17), due to the fact that the leading contribution comes from the regular term $\Delta E_{\text{reg}} \sim r$, and $r \sim L^{-y_r}$ when keeping Υ fixed. This is clearly shown by the plots in Fig. 5 of the $t = 0$ data for $N = 4$ and fixed Υ , which confirm that

$$E_s(t = 0, r, L) = b_1 \Upsilon L^{-y_r} [1 + O(L^{2y_r-d})], \quad (29)$$

where $2y_r - d = \alpha/\nu < 0$. Therefore, the quantity plotted in Figs. 3 and 4 diverges as $L^{d-y_r} E_s \sim L^{-\alpha/\nu}$ at $t = 0$.

Nevertheless, we note that the out-of-equilibrium FSS is nicely observed at very small values of Θ already. It

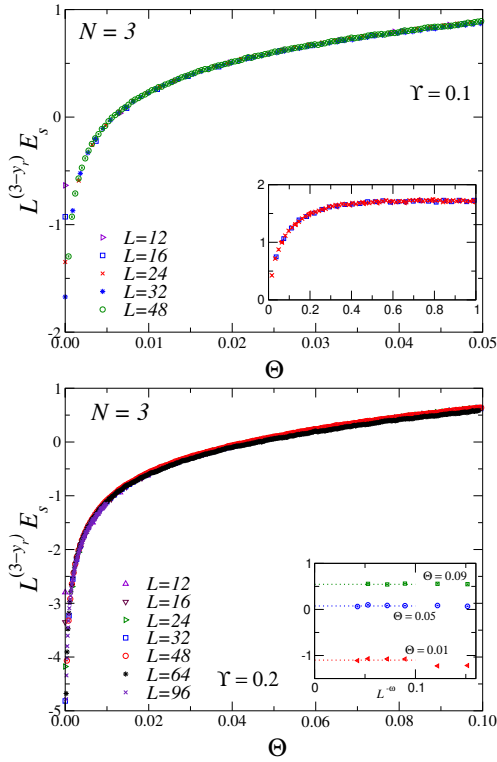


FIG. 4: Out-of-equilibrium FSS of the $N = 3$ subtracted energy density E_s along the critical relaxational flow, at fixed $\Upsilon = 0.2$ (bottom) and $\Upsilon = 0.1$ (top). The inset of the bottom figure shows the large- L convergence for some fixed values of Θ . The inset of the top figure shows the data up to a relatively large value of Θ , i.e. $\Theta = 1$, at fixed $\Upsilon = 0.1$ and for lattice sizes up to $L = 24$, demonstrating the large time convergence to the corresponding equilibrium value at the critical point. Note that the data at $t = 0$ do not scale, see Fig. 5.

is important to observe that a closer analysis of the data in Figs. 3 and 4 at small values of Θ suggest a singular diverging behavior of the scaling functions. In Fig. 6 we illustrate the behavior at small Θ by log-log plots. As already anticipated in Sec. III C, the limit $\Theta \rightarrow 0$ appears to be singular, essentially because we do not expect a smooth approach to the equilibrium behavior, where its scaling behavior gets suppressed with respect to the leading regular term, cf. Eq. (16). The data seem to confirm a singular diverging behavior for $\Theta \rightarrow 0$, likely as $\mathcal{E}_s(\Upsilon, \Theta \rightarrow 0) \sim \Theta^{-\kappa}$. The value of κ may be predicted by matching the lattice-size power law in the $\Theta \rightarrow 0$ limit with the leading $O(L^{-y_r})$ term at $t = 0$, obtaining

$$\kappa = -\frac{\alpha}{z\nu} > 0. \quad (30)$$

As shown in Fig. 6, this power-law behavior is confirmed by the fitting the data of $L^{d-y_r} E_s$ at small Θ , i.e. $\Theta \lesssim 0.002$, to the asymptotic $\Theta \rightarrow 0$ behavior

$$\mathcal{E}_s(\Theta, \Upsilon) \approx A(\Upsilon)\Theta^{-\kappa} + B(\Upsilon). \quad (31)$$

For example, for the data at $\Upsilon = 0.2$ shown in Fig. 6, we

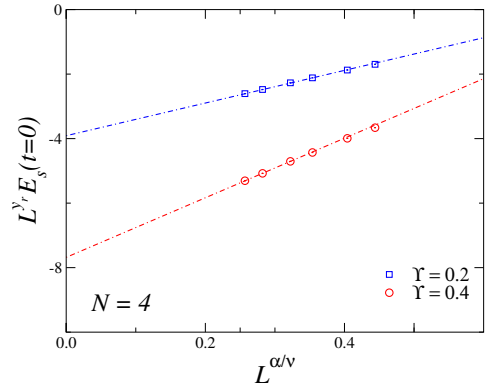


FIG. 5: The subtracted energy E_s at $t = 0$ for $N = 4$ and some values of Υ . The error of the data are practically invisible in the plot. To evidenciate the expected equilibrium behavior reported in Eqs. (16) and (17), we plot $L^{\Upsilon} E_s(t = 0)$ versus $L^{\alpha/\nu}$ with $\alpha/\nu = 2/\nu - d \approx -0.19$, which is the relative power law of the scaling term with respect to the background contribution at equilibrium. The data show the behavior reported in Eq. (29). The lines show linear fits of the data for the larger lattices, which have acceptable χ^2 . We stress that this scaling behavior does not match that observed at fixed $\Theta > 0$. Analogous power-law behaviors are observed for $N = 3$.

obtain $A \approx -3.1$ and $B \approx 5.1$ for $N = 4$, and $A \approx -5.4$ and $B \approx 7.2$ for $N = 3$.

On the other hand, the approach to the $\Theta \rightarrow \infty$ limit appears smooth, as shown by the inset of the top Fig. 4 where we show extended data for $N = 3$ up to larger times, i.e. $\Theta = 1$. This demonstrates the regular convergence to the asymptotic critical equilibrium scaling behavior, where the subtracted energy density is expected to scale as $E_s(t \rightarrow \infty) \sim L^{-(d-y_r)}$ due the subtraction of the large- L critical-point value E_c .

V. CONCLUSIONS

We have addressed the out-of-equilibrium critical behavior of statistical systems subject to a quenching protocol of the temperature, giving rise to a critical relaxational flow at the critical point, starting from equilibrium conditions outside criticality, as outlined in Sec. II B. We focus on the out-of-equilibrium scaling behaviors emerging in soft temperature quenches, i.e. when the temperature variation associated with the quench is sufficiently small to maintain the system close to criticality along the whole post-quench out-of-equilibrium dynamics [11].

The out-of-equilibrium scaling behaviors associated with soft-quench protocols can be described by extensions of the equilibrium scaling predicted by the RG theory, obtained by adding a further dependence of the scaling functions on the time after quench, through an appropriate time scaling variable $\Theta \equiv t/L^z$, where z is the universal dynamic exponent associated with the type of

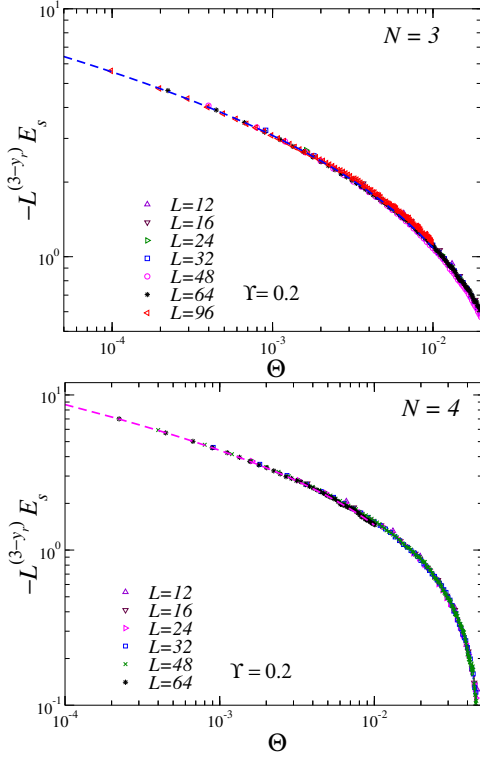


FIG. 6: We show a log-log plot of data of the subtracted energy density to make evident the behavior at small Θ , for $N = 3$ (top) and $N = 4$ (bottom), at $\Upsilon = 0.2$. The dashed lines show linear fits of the data of $L^{d-\gamma_r} E_s$ at small Θ , i.e. $\Theta \lesssim 0.002$, to the asymptotic $\Theta \rightarrow 0$ behavior $A\Theta^{-\kappa} + B$ with $\kappa = -\alpha/(z\nu)$. Analogous results are obtained for other values of Y , such as $Y = 0.4$ for $N = 4$ and $Y = 0.1$ for $N = 3$.

dynamics considered. As discussed in the paper, this extension appears quite natural for observables that have already a well-defined leading equilibrium FSS behavior, such as the two-point function of the order-parameter field. In this case one also expects that both equilibrium limits $\Theta \rightarrow 0$ and $\Theta \rightarrow \infty$ of their out-of-equilibrium FSS are regular.

The problem gets more complicated in the case of observables whose equilibrium behavior at the transition is dominated by a regular background term [30], or mixing with the identity operator, so that the singular scaling behavior is only subleading at criticality, thus hidden by the dominant regular contributions. We argue that, if the time scales of the thermalization of the different equilibrium contributions differ substantially, then the time evolution along the critical relaxational flow may somehow disentangle the scaling contribution from the terms arising from the mixing with the identity, due to the fact that the modes contributing to the regular part should thermalize much earlier than the critical modes. This may allow the subtracted energy density, cf. Eq. (27), to develop an out-of-equilibrium scaling along the critical relaxational flow even in the case of negative specific-

heat exponent, i.e. when the equilibrium scaling behavior is still dominated by the regular background. However, the equilibrium $\Theta \rightarrow 0$ limit of the corresponding out-of-equilibrium scaling functions may develop a singular (diverging) behavior.

We have numerically investigated this out-of-equilibrium scenario within the 3D lattice N -vector models for $N = 3$ and $N = 4$, which provide examples of critical behaviors with negative specific-heat exponents. We analyze the out-of-equilibrium behavior along critical relaxational flows arising from instantaneous quench of the temperature T at a time $t = 0$, from $T > T_c$ to the critical point T_c , starting from equilibrium conditions. Our numerical analyses within dynamic FSS frameworks show that the energy density also develops an out-of-equilibrium FSS, after subtraction of its asymptotic critical value at T_c . Moreover, the numerical results hint at a (likely power-law) diverging $\Theta \rightarrow 0$ behavior of the out-of-equilibrium scaling functions of the subtracted energy density, unlike other observables closely related to the critical modes such as the two-point function of the order-parameter field.

It would be important to further confirm this scenario by considering other models within the same universality classes and type of dynamics, to check the universality of the out-of-equilibrium FSS of the energy density during the critical relaxational flow. Moreover, results for other systems within other universality classes may also turn out to be very useful to clarify the nature of the $\Theta \rightarrow 0$ singularities of the out-of-equilibrium FSS functions of the subtracted energy density. Likely, large- N frameworks may provide an analytical tool to investigate this issue within 3D systems (we recall that $\alpha = -1$ in the large- N limit of 3D N -vector models). One may also study issues related to the out-of-equilibrium behavior of the energy density within other dynamic protocols, such as protocols entailing slow changes of the temperature, analogous to those employed to investigate the so-called out-of-equilibrium Kibble-Zurek problem [1, 4, 17].

We mention that analogous studies may turn out to be interesting also at quantum transitions, in the zero-temperature limit of quantum many-body systems [67], which also show physically relevant observables dominated by regular background terms, such as the transverse magnetization (or equivalently the fermionic particle density) in quantum Ising models [11]. In this respect, we recall that quantum systems are subjected to a unitary energy-conserving dynamics, unlike the relaxational dynamics of classical systems.

As already mentioned, the critical relaxational flow is somehow analogous to the so-called gradient flow widely used in lattice QCD to define scaling observables, and in particular to define a scaling coupling constant from the energy density [34–38]. The scaling behavior of the energy density along the gradient flow was conceived within perturbative approaches [34, 35], and then verified numerically. Our results on the critical relaxational flow within the more general context of critical phenomena

may help to clarify some of the basic assumptions of the applications of the gradient flow in lattice QCD, and in particular the possibility of extracting a well defined running coupling constant from the energy density under the gradient flow, beyond perturbation theory.

Acknowledgments

We thank Claudio Bonati for interesting and useful discussions. H.P. acknowledges financial support from

the Cyprus Research and Innovation Foundation under contract number EXCELLENCE/0421/0025.

-
- [1] T. W. B. Kibble, Some implications of a cosmological phase transition, *Phys. Rep.* **67**, 183 (1980).
 - [2] K. Binder, Theory of first-order phase transitions, *Rep. Prog. Phys.* **50**, 783 (1987).
 - [3] A. J. Bray, Theory of phase-ordering kinetics, *Adv. Phys.* **43**, 357 (1994).
 - [4] W. H. Zurek, Cosmological experiments in condensed matter systems, *Phys. Rep.* **276**, 177 (1996).
 - [5] P. Calabrese and A. Gambassi, Ageing properties of critical systems, *J. Phys. A: Math. Gen.* **38**, R133 (2005).
 - [6] D. Boyanovsky, H. J. de Vega, and D. J. Schwarz, Phase transitions in the early and the present universe, *Annu. Rev. Nucl. Part. Sci.* **56**, 441 (2006).
 - [7] J. Dziarmaga, Dynamics of a quantum phase transition and relaxation to a steady state, *Adv. Phys.* **59**, 1063 (2010).
 - [8] A. Polkovnikov, K. Sengupta, A. Silva, and M. Vengalattore, Colloquium: Nonequilibrium dynamics of closed interacting quantum systems, *Rev. Mod. Phys.* **83**, 863 (2011).
 - [9] G. Biroli, Slow relaxations and nonequilibrium dynamics in classical and quantum systems, in *Strongly interacting quantum systems out of equilibrium: Lecture notes of the Les Houches Summer School*, Aug. 2012, (Oxford University Press, 2016).
 - [10] A. Pelissetto and E. Vicari, Dynamic off-equilibrium transition in systems slowly driven across thermal first-order transitions, *Phys. Rev. Lett.* **118**, 030602 (2017).
 - [11] D. Rossini and E. Vicari, Coherent and dissipative dynamics at quantum phase transitions, *Phys. Rep.* **936**, 1 (2021).
 - [12] P. Calabrese, F. H. L. Essler, and M. Fagotti, Quantum quench in the transverse field Ising chain: I. Time evolution of order parameter correlators, *J. Stat. Mech.* (2012) P07016.
 - [13] A. Gambassi and A. Silva, Large deviations and universality in quantum quenches, *Phys. Rev. Lett.* **109**, 250602 (2012).
 - [14] P. Calabrese and J. Cardy, Quantum quenches in 1+1 dimensional conformal field theories, *J. Stat. Mech.* (2016) 064003.
 - [15] A. Pelissetto, D. Rossini, and E. Vicari, Dynamic finite-size scaling after a quench at quantum transitions, *Phys. Rev. E* **97**, 052148 (2018).
 - [16] D. Rossini and E. Vicari, Dynamics after quenches in one-dimensional quantum Ising-like systems, *Phys. Rev. B* **102**, 054444 (2020).
 - [17] A. Chandran, A. Erez, S. S. Gubser, and S. L. Sondhi, Kibble-Zurek problem: Universality and the scaling limit, *Phys. Rev. B* **86**, 064304 (2012).
 - [18] F. De Franco and E. Vicari, Out-of-equilibrium finite-size scaling in generalized Kibble-Zurek protocols crossing quantum phase transitions in the presence of symmetry-breaking perturbations, *Phys. Rev. B* **107**, 115175 (2023).
 - [19] M. Suzuki, Non-equilibrium critical relaxation of the three-dimensional Ising model, *Phys. Lett. A* **58**, 435 (1976).
 - [20] M. Suzuki, Static and dynamic finite-size scaling theory based on the renormalization group approach, *Prog. Theor. Phys.* **58**, 1142 (1977).
 - [21] H. K. Janssen, B. Schaub, and B. Schmittmann, New universal short-time scaling behaviour of critical relaxation processes, *Z. Phys. B* **73**, 539 (1989).
 - [22] K. Oerding K and H. K. Janssen, Nonequilibrium critical relaxation in dilute Ising systems, *J. Phys. A: Math. Gen.* **28**, 4271 (1995).
 - [23] Z.B. Li, L. Schülke, and B. Zheng, Dynamic Monte Carlo measurement of critical exponents, *Phys. Rev. Lett.* **74**, 3396 (1995).
 - [24] M. Hasenbusch, A. Pelissetto and E. Vicari, Relaxational dynamics in 3D randomly diluted Ising models, *J. Stat. Mech.* P11009 (2007).
 - [25] Y. Ozeki and N. Ito, Nonequilibrium relaxation method, *J. Phys. A: Math. Gen.* **40**, R149 (2007).
 - [26] M. Collura, Off-equilibrium relaxational dynamics with improved Ising Hamiltonian, *J. Stat. Mech.* (2010) P12036.
 - [27] S.-k. Ma, *Modern theory of critical phenomena*, Routledge Editor (New York, 2001).
 - [28] P. C. Hohenberg and B. I. Halperin, Theory of dynamic critical phenomena, *Rev. Mod. Phys.* **49**, 435 (1977).
 - [29] R. Folk and G. Moser, Critical dynamics: A field-theoretical approach, *J. Phys. A: Math. Gen.* **39**, R207 (2006).
 - [30] A. Pelissetto and E. Vicari, Critical phenomena and renormalization group theory, *Phys. Rep.* **368**, 549 (2002).
 - [31] C. Itzykson and J.-M. Drouffe, *Statistical Field Theory*, (Cambridge University Press, 1991).
 - [32] M. Creutz, *Quarks, Gluons and Lattices*, (Cambridge University Press, 1983).
 - [33] I. Montvay and G. Munster, *Quantum Fields on a Lattice*, (Cambridge University Press, 1994).
 - [34] M. Lüscher, Properties and uses of the Wilson flow in

- lattice QCD, JHEP 08 (2010) 071.
- [35] M. Lüscher and P. Weisz, Perturbative analysis of the gradient flow in non-abelian gauge theories, JHEP 02 (2011) 051.
 - [36] R. V. Harlander and T. Neumann, The perturbative QCD gradient flow to three loops, JHEP 06, 161 (2016).
 - [37] H. Makino and H. Suzuki, Renormalizability of the gradient flow in the 2D $O(N)$ non-linear sigma model, Prog. Theor. Exp. Phys. **3**, 033B08 (2015).
 - [38] H. Makino, F. Sugino, and H. Suzuki, Large- N limit of the gradient flow in the 2D $O(N)$ nonlinear sigma model, Prog. Theor. Exp. Phys. **4**, 043B07 (2015).
 - [39] J. Zinn-Justin, *Quantum Field Theory and Critical Phenomena* (Clarendon Press, 2002).
 - [40] A. M. Ferrenberg, J. Xu, and D. P. Landau, Pushing the limits of Monte Carlo simulations for the three-dimensional Ising model, Phys. Rev. E **97**, 043301 (2018).
 - [41] R. Guida and J. Zinn-Justin, Critical exponents of the N -vector model, J. Phys. A **31**, 8103 (1998).
 - [42] M. Campostrini, A. Pelissetto, P. Rossi, and E. Vicari, 25th-order high-temperature expansion results for three-dimensional Ising-like systems on the simple-cubic lattice Phys. Rev. E **65**, 066127 (2002).
 - [43] M. Hasenbusch, A finite size scaling study of lattice models in the three-dimensional Ising universality class, Phys. Rev. B **82**, 174433 (2010).
 - [44] F. Kos, D. Poland, D. Simmons-Duffin, and A. Vichi, Precision islands in the Ising and $O(N)$ models, J. High Energy Phys. **08**, 036 (2016).
 - [45] M. V. Kompaniets and E. Panzer, Minimally subtracted six-loop renormalization of $O(n)$ -symmetric φ^4 theory and critical exponents, Phys. Rev. D **96**, 036016 (2017).
 - [46] Y. Deng, H. W. J. Blöte, and M. P. Nightingale, Surface and bulk transitions in three-dimensional $O(n)$ models, Phys. Rev. E **72**, 016128 (2005).
 - [47] H. G. Ballesteros, L. A. Fernandez, V. Martin-Mayor, and A. Munoz Sudupe, Finite size effects on measures of critical exponents in $d = 3$ $O(N)$ models, Phys. Lett. B **387**, 125 (1996).
 - [48] M. Hasenbusch, Monte Carlo study of a generalized icosahedral model on the simple cubic lattice, Phys. Rev. B **102**, 024406 (2020).
 - [49] S. M. Chester, W. Landry, J. Liu, D. Poland, D. Simmons-Duffin, N. Su, and A. Vichi, Bootstrapping Heisenberg magnets and their cubic instability, Phys. Rev. D **104**, 105013 (2021).
 - [50] M. Hasenbusch and E. Vicari, Anisotropic perturbations in 3D $O(N)$ vector models, Phys. Rev. B **84**, 125136 (2011).
 - [51] M. Campostrini, M. Hasenbusch, A. Pelissetto, P. Rossi, and E. Vicari, Critical exponents and equation of state of the three-dimensional Heisenberg universality class, Phys. Rev. B **65**, 144520 (2002).
 - [52] M. Hasenbusch, Three-dimensional $O(N)$ -invariant φ^4 models at criticality for $N \geq 4$, Phys. Rev. B **105**, 054428 (2022).
 - [53] N. V. Antonov and A. N. Vasilev, Critical dynamics as a field theory, Theor. Math. Phys. **60**, 671 (1984).
 - [54] P. C. Hohenberg, B. I. Halperin, and S.-K. Ma, Calculation of Dynamic Critical Properties using Wilson's Expansion Methods, Phys. Rev. Lett. **29**, 1548 (1972).
 - [55] A. Pelissetto and E. Vicari, Off-equilibrium scaling behaviors driven by time-dependent external fields in three-dimensional $O(N)$ vector models, Phys. Rev. E **93**, 032141 (2016).
 - [56] M. Hasenbusch, The dynamic critical exponent z of the three-dimensional Ising universality class: Monte Carlo simulations of the improved Blume-Capel model, Phys. Rev. E **101**, 022126 (2020).
 - [57] M. E. Fisher and M. N. Barber, Scaling theory for finite-size effects in the critical region, Phys. Rev. Lett. **28**, 1516 (1972).
 - [58] M. N. Barber, Finite-size scaling, in *Phase transitions and critical phenomena*, vol. 8, p. 145, edited by C. Domb and J. L. Lebowitz (Academic Press, London, 1983).
 - [59] V. Privman (Ed.), *Finite size scaling and numerical simulation of statistical systems* (World Scientific, Singapore, 1990).
 - [60] J. Cardy (Ed.) *Finite-size scaling* (North Holland, Amsterdam, 1988).
 - [61] M. Campostrini, A. Pelissetto, and E. Vicari, Finite-size scaling at quantum transitions, Phys. Rev. B **89**, 094516 (2014).
 - [62] K. G. Wilson and J. Kogut, The renormalization group and the ϵ expansion, Phys. Rep. **12**, 75 (1974).
 - [63] M. E. Fisher, The renormalization group in the theory of critical behavior, Rev. Mod. Phys. **46**, 597 (1974).
 - [64] F. J. Wegner, The critical state, general aspects, in *Phase transitions and critical phenomena*, C. Domb and J. L. Lebowitz, (Academic Press, 1976, London).
 - [65] J. Salas and A.D. Sokal, Universal amplitude ratios in the critical two-dimensional Ising model on a torus, J. Stat. Phys. **98**, 551 (2000).
 - [66] F. Tarantelli and E. Vicari, Out-of-equilibrium dynamics arising from slow round-trip variations of Hamiltonian parameters across quantum and classical critical points, Phys. Rev. B **105**, 235124 (2022).
 - [67] S. Sachdev, *Quantum Phase Transitions*, (Cambridge University, Cambridge, England, 1999).