X-LLaVA: Optimizing Bilingual Large Vision-Language Alignment

Dongjae Shin[‡]*, Hyeonseok Lim^{*}, Inho Won[‡], Changsu Choi, Minjun Kim, Seungwoo Song, Hangyeol Yoo, Sangmin Kim, Kyungtae Lim[†] Seoul National University of Science and Technology

[‡]Teddysum

{dylan1998,gustjrantk,wih1226,choics2623,mjkmain}@seoultech.ac.kr {sswoo,21102372,sangmin6600,ktlim}@seoultech.ac.kr

Abstract

The impressive development of large language models (LLMs) is expanding into the realm of large multimodal models (LMMs), which incorporate multiple types of data beyond text. However, the nature of multimodal models leads to significant expenses in the creation of training data. Furthermore, constructing multilingual data for LMMs presents its own set of challenges due to language diversity and complexity. Therefore, in this study, we propose two cost-effective methods to solve this problem: (1) vocabulary expansion and pretraining of multilingual LLM for specific languages, and (2) automatic and elaborate construction of multimodal datasets using GPT4-V. Based on these methods, we constructed a 91K English-Korean-Chinese multilingual, multimodal training dataset. Additionally, we developed a bilingual multimodal model that exhibits excellent performance in both Korean and English, surpassing existing approaches.

1 Introduction

Recently, large multimodal models (LMMs) have evolved to respond in alignment with human intent through visual instruction-following (VIF) (Liu et al., 2023a; Dai et al., 2023; Bai et al., 2023; Chen et al., 2023a; OpenAI, 2023). In LLaVA1.0 (Liu et al., 2023b), a method was proposed to automatically construct a VIF dataset using GPT4, which demonstrated excellent performance in visual question answering (VQA). However, there are two main limitations to the data generated in LLaVA1.0: first, it was constructed using a textonly version of GPT4, which does not accept images as input; and second, it targeted only English.

Subsequently, LLaVA1.5 (Liu et al., 2023a) incorporated the multilingual instruction dataset ShareGPT (sha), demonstrating its potential in

multilingual processing. However, ShareGPT uses an instruction following (IF) (Chen et al., 2023a) dataset for LLMs, still suffers from a lack of vision information. To address this issue, ShareGPT4V (Chen et al., 2023b), a VIF dataset created using GPT4-V, which accepts image information as input, was released. ShareGPT4V is also limited because it consists only of English questionanswering, posing a constraint in aligning multiple languages to acquire multilingual information.

In this context, we propose constructing a multilingual VIF dataset based on object relational information and a multilingual LMM that efficiently utilizes this dataset. The proposed multilingual VIF dataset was composed of 23,496 question-andanswer pairs centered around objects, locations, atmospheres, and conversations to ensure the diversity of expressions. The target languages were selected considering linguistic diversity by choosing English, Chinese, and Korean, which belong to different language families (FitzGerald et al., 2023; Park et al., 2021).

We also propose the development of a multilingual LMM, X-LLaVA, utilizing the proposed data. X-LLaVA is a model that enhances LLaVA1.5, by applying the following three enhancement methods: (1) **vocabulary expansion** for target language, (2) pretraining for **connecting knowledge** across multiple languages, and (3) **multilingual VIF**. First, bilingual-based vocabulary expansion involves adding words to a pretrained language model to strengthen the relatively limited vocabulary of Korean compared to English (Lu et al., 2023; Cui et al., 2023). Second, additional pretraining was conducted to link the English and Korean knowledge. Third, we conducted multilingual training using the proposed VIF dataset.

Experimental results showed that the X-LLaVA model demonstrated an average improvement of approximately 5.2% in three Korean quantitative evaluations compared to the previously proposed

^{*}These authors contributed equally.

[†]Corresponding author.

Table 1: Summary of multi-modal instruction tuning datasets. 'Visible' refers to the including of images in the data generation process. The availability of a 'Parallel' pertains to whether the dataset can be used translation task.

Dataset	Domain	Data Type	# of Words	Visible	Captioned by	# of Instances	Multilingual	Parallel	Open
MiniGPT4	Daily life	Description, Discourse	$80 \sim$	×	Template-based	5K	×	X	1
MultiInstruct	General	Description, Reasoning	~ 100	X	Template-based	$\sim 235 \mathrm{K}$	×	×	X
InstructBLIP	Daily life	Description, Reasoning, Discourse	~ 200	X	Template-based	$\sim 1.6 M$	×	×	X
LLaVA	Daily life	Description, Reasoning, Discourse	~ 200	X	GPT-based	1.15M	×	×	1
MultiModalGPT	General	Description, Discourse	~ 200	X	GPT-based	6K	×	X	X
SharedGPT4V	General	Description, Reasoning, Discourse	~ 200	1	GPT-based	100K	×	X	1
LVIS-INSTRUCT	Daily life	Description	~ 100	1	GPT-based	220K	×	X	1
M ³ IT	General	Description, Reasoning	~ 200	×	GPT-based	2.4M	1	X	1
Ours	Daily life	Description, Discourse	~ 200	1	GPT-based	91K	1	1	1

KoLLaVA model. In addition, it achieved the highest performance in two out of five English quantitative evaluations. In qualitative evaluations, preference assessments using GPT4-V demonstrated that our model generated responses in both English and Korean that were 19-93% superior to existing models. Through qualitative analysis, we highlighted that the proposed bilingual training enhanced specific language vocabulary, leading to better performance in writing evaluations. The contributions of this study can be summarized as follows:

- We propose a training framework of multilingual LMM for enriching a specific language availability
- We have constructed multilingual VIF dataset based on different task-oriented types
- Through an in-depth analysis, we demonstrate the real-world effectiveness of the multilingual approach employed in our dataset.

Finally, we emphasize that the 91K datasets and models constructed in this study can be implemented with relatively small resources, costing approximately \$3,200 and utilizing an A6000 GPU.

2 Related Work

2.1 Vision-Language Models

With the advancement of LLMs, proposals have been made to extend LLMs to include additional modalities (Zhang et al., 2023). The primary idea was to focus on aligning information between vision and language (Alayrac et al., 2022). A prime example of this is CLIP (Radford et al., 2021) and ALBEF (Li et al., 2021), which integrated representations of images and text using contrastive learning (Chen et al., 2020; Lee et al., 2022) to unify distinct types of information. Subsequent enhancements, as observed in BLIP (Li et al., 2022) and BLIP-2 (Li et al., 2023b), utilized assorted data and Q-Former's trainable query vectors to strengthen this alignment. Most recently, MiniGPT4 (Zhu et al., 2023) proposed a fine-tuning method to generate responses that are more aligned with the user intent, demonstrating the potential for conversational image-text models. Concurrently, InstructionBLIP (Dai et al., 2023), LLaVA1.0 (Liu et al., 2023b), and LLaVA1.5 (Liu et al., 2023a) have advanced our understanding of complex prompts through more sophisticated visual instruction finetuning (VIT) (Liu et al., 2023b).

2.2 Visual Instruction Following Datasets

In LLMs, IF is used to ensure that the language model generates responses that align with user objectives. Recently, there has been a proposal for research to create a VIF dataset that includes image data in the IF. The construction of a VIF dataset is costly and time-consuming because it requires the simultaneous consideration of images, queries, and answers. Therefore, automatic generation methods are commonly used, with two primary approaches: one using GPT for data generation and the other using a template-based method that transforms existing data using predefined templates.

Table 1 presents a comparison of the representative VIF datasets. The initial versions of the VIF dataset were constructed using template-based models. Multi-Instruct (Li et al., 2023a) and InstructBLIP, which fall under this category, are fast and cost-effective as they involve rule-based transformation of existing data. However, they have the limitation of being oriented towards specific tasks such as image captioning or classification.

In contrast to template-based construction, LLaVA introduces a more flexible generative data construction method that utilizes the GPT. Using object location and caption information from COCO (Lin et al., 2014), LLaVA constructed 158K diverse VIF datasets with three different styles: detailed description, complex reason-




Figure 1: An example of prompt and result using data construction.

ing, and conversational. However, because these datasets do not use images in their generation, SharedGPT4V (Chen et al., 2023b), and LVIS-INSTRUCT4V (Wang et al., 2023), which include images in their construction, were proposed. However, these datasets are predominantly written in a single language. To address the need for multilingual capabilities, the M³IT dataset was released (Li et al., 2023c). M³IT is an instruction-tuning dataset comprising 40 tasks translated into 80 languages that offers broad accessibility.

3 Data Generation

In this study, we were inspired by the VIF data generation method using the GPT of LLaVA and have built upon it. However, to minimize the loss of information from the images and include more detailed information, we directly input the image and object information into the GPT4-V model to construct our data. We constructed four types of multilingual VIF datasets (mvif) for three languages (English, Korean, and Chinese): (1) Object-centric, (2) Location-centric, (3) Atmosphere-centric, and (4) Conversation.

3.1 The Focus of Data Building

The mvif data proposed in this research concentrate on the relational factual information between objects. This focus diverges from the description and reasoning-centered question-answering proposed by LLaVA, leading to minimal information redundancy between the two datasets. Although LLaVA's data are commendable, we assessed whether data designed for reasoning purposes might incorporate subjective viewpoints, thereby potentially introducing bias toward certain objects. Therefore, our study aims to develop a functional-relationshipbased multilingual VIF dataset that, deliberately avoids overlap with LLaVA. The target languages selected were English, Chinese, and Korean, each belonging to a distinct language family. This choice was intended to evaluate how multilingual training affects the languages of different cultures and character systems.

3.2 Image Selection Criteria

To construct the mvif dataset, 23,496 images from the visual Genome (Krishna et al., 2017) were used. A challenge was encountered when generating data using GPT4: if an image contained fewer than three major objects, the constrained context could limit the diversity of question answers. However, answering questions generated using images with over ten objects often results in a focus on objects that are either exceedingly small or insignificant. Consequently, we speculate that images selected from the visual Genome, where the number of main objects corresponds to $3 \le m \le 10$.

3.3 Proposed VIF Dataset

Figure 1 shows an example of the method used to construct the proposed mvif dataset. As illustrated, an image and a prompt, which are metadata for question generation, were fed into GPT4-V. Subsequently, GPT4-V was designed to generate questions and answers in three languages. For conversation data, we designed a prompt to produce eight pairs of dialogues for each image in a multi-turn format. For the dataset construction, we provided two seed examples to GPT4-V to guide the construction of data suitable for the purpose through in-context learning. A total of \$3,200 was used to generate 91K data points. Detailed prompts used in data construction; the four types of generated data samples and inspection procedure can be found in the Appendix G.

(1) Object-centric image description.

Object-centric data focuses on providing detailed description of objects in an image, comprising questions and answers that include the shape, condition, and characteristics of the objects. The aim of constructing these data was to facilitate the learning of the intimate details of images by focusing on the specific attributes of the objects as they appear. Additionally, as shown in the "Main objects" section of Figure 1, a list of main objects was inputted into the GPT4-V prompt to prevent errors in object specification that might occur during question generation.

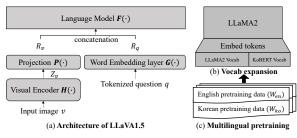


Figure 2: (a) Architecture of LLaVA1.5 & (b,c) The proposed language model pretraining

(2) Location-centric image description. Locationcentric data is a type of question-answering data that focuses on describing the relative positions of objects within an image. However, when the same object appears multiple times in an image, this perspective can alter the location information. To address this effectively, we enabled GPT4-V to autonomously generate a relationship graph that served as the basis for answering the question. Consequently, when GPT4-V receives an image and a list of objects, it first generates a scene graph and then produces locational questions and answers regarding the image.

(3) Atmosphere-centric image description.

Atmosphere-centric data include descriptions that focus more on the overall ambiance of an image than on individual objects. It encompasses a holistic depiction of the complex interplay among multiple objects.

(4) Conversational question and answering Conversational data is structured as an 8-turn Q&A dataset to incorporate more in-depth and extensive information regarding the images. Unlike other datasets, this dataset is designed to infer human emotions or include subjective information about the mood of the image.

4 Proposed Multilingual Model

In this section, we introduce the proposed X-LLaVA model, an effective approach for multilingual processing through multilingual VIT (Liu et al., 2023b). X-LLaVA applies the following three enhancement methods to the same model structure as LLaVA1.5: (1) vocabulary expansion for the target language, (2) pretraining for multilingual knowledge association, and (3) multilingual VIT. Figure 2 demonstrates the three proposed methods and the structure of LLaVA1.5.

4.1 Recap of LLaVA1.5

Figure 2 (a) shows the basic structure of the LLaVA1.5 model. LLaVA1.5 basically consists of a visual encoder and an LLM for natural language generation. The visual encoder utilizes a pretrained CLIP's Vision Transformer (Yuan et al., 2021) $H(\cdot)$, and the LLM $F(\cdot)$ utilized the pretrained LLaMA2-based models (Touvron et al., 2023; Peng et al., 2023). LLaVA uses image v and query q as inputs. In the case of image v, the output representation from the visual encoder, $H(v) = Z_v \in \mathbb{R}^{576 \times 1024}$, is converted into a vision-language representation $R_v \in \mathbb{R}^{576 \times 5120}$ through a projection layer $P(\cdot) : \mathbb{R}^{1024} \to \mathbb{R}^{5120}$. For text q, it passes through the embedding layer $G(\cdot)$ of LLaMA to generate the text representation $G(q) = R_q \in \mathbb{R}^{(\overline{q}|,5120)}$. R_q and R_v , generate through these two processes are concatenated and then passed through the entire layer of the LLaMA2 to produce a response. In this context, the projection layer serves the function of transforms image representation Z_v into a word embedding format that can be understood using the LLaMA2.

To achieve image-language alignment, we train the process to connect the two representations, which LLaVA does in two steps. The first is imagetext alignment through image captioning, and the second is VIT. X-LLaVA is trained in the same manner, and the details of the two phases are described in Section 4.3.

4.2 Enriching the LLM Vocabulary

In the LLaVA model, when querying in Korean for the LLaMA2-13B language model, issues arise, such as responses in English or English-Korean code-switching. This stems from a problem with the tokenizer, where 89.7% is in Latin script, while Korean only constitutes 0.37%, leading to insufficient Korean expressiveness and biases in the pre-training data owing to lexical bias. To address these issues, we expanded the Korean vocabulary in the LLaMA2 and conducted additional pretraining for knowledge infusion. (Figure 2 (b), (c))

Vocabulary expansion involves adding 7,478 words from the KoBERT¹ vocabulary to the LLaMA2 tokenizer. And we randomly initialize embeddings for these newly added words. Ultimately, the proposed tokenizer possessed a dictionary of 39,478 entries. As a subsequent step, the model was further enhanced with knowledge infor-

¹https://github.com/SKTBrain/KoBERT

mation using English Wikipedia data W_{en} and Korean Wikipedia data W_{ko} . Through this process, our model learns representations for the newly added vocabulary. If the pretraining dataset (7.8GB) is defined as $D_{pt} = \{W_{en}, W_{ko}\}$, then the loss function $\mathcal{L}_{PT}(\cdot)$ is expressed as follows.

$$\mathcal{L}_{PT}(\theta) = -\sum_{i}^{|D_{pt}|} \sum_{j}^{|x_i|} \log P(x_{i,j}|x_{i,$$

Here, $|D_{pt}|$ is the size of D_{pt} , $|x_i|$ denotes the number of tokens in *i*-th data sample x_i . $x_{i,j}$ represents *j*-th token of sequence x_i , and $x_{i,<j}$ represents the sequence of tokens before the *j*-th token. In this context, $\mathcal{L}_{PT}(\theta)$ is the causal language modeling loss function, where θ denotes the model parameters.

4.3 X-LLaVA

In this section, we describe the method for training X-LLaVA using the LLaMA2 model, which has proceeded word expansion and bilingual dictionary pretraining, as previously introduced X-LLaVA, like LLaVA, is trained in two stages: image-language connection via captioning and multilingual VIT. However, unlike LLaVA1.5, to efficiently conduct multilingual training, we follow the cross-lingual language model pretraining method (Conneau and Lample, 2019), simultaneously utilizing a mix of English and Korean for training.

In the first stage, we train only the projection layer $P(\cdot)$ using the image-caption datasets LLaVA-CC3M (Liu et al., 2023b) (C_{en}) and its machine-translated Korean counterpart, LLaVA-KoCC3M (C_{ko}) . This stage involves representation learning in which image representations are converted into word embeddings that are comprehensible to the LLaMA2. During this process, both Korean and English are learned concurrently while simultaneously aligning [image-English-Korean]. We define the dataset for Stage-1 as $D_{s1} = \{C_{en}, C_{ko}\}$.

In the second stage, we conducted VIT on X-LLaVA to enhance its capabilities as a multilingual visual assistant. For VIT as described in (Liu et al., 2023b), we use the LLaVA instruct dataset (158K, L_{en}), its machine-translated counterpart (158K, L_{ko}), and the mvif dataset (91K, L_{our}) generated in Section 3. In this stage, unlike the first stage, we train the projection layer and language model simultaneously. Define the dataset for Stage-2 training as $D_{s2} = \{L_{en}, L_{ko}, L_{our}\}$. The formula for training the Stage-2 can be expressed as follows:

$$\mathcal{L}_{s}(\theta) = -\sum_{i}^{|D_{s}|} \sum_{t}^{T} \sum_{j}^{|a_{i}^{(t)}|} \log P(a_{i,j}^{(t)}|X_{i,$$

Where $X_{i,<j}^{(t)} = \{v_i, q_i^{(1)}, a_i^{(1)}, \cdots, q_i^{(t)}, a_{i,<j}^{(t)}\}, T$ represents the total number of conversation turns. In Stage 1, T = 1 because the dataset D_{s1} is composed of a single turn. In Stage 2, T = 1 is also true in all case, except for multi-turn conversations.

In the dataset D_s , which can be either D_{s1} or D_{s2} depending on the stage, v_i , $q_i^{(t)}$, and $a_i^{(t)}$ denote the *i*-th component of the image, the question (instruction) in turn *t*, and the answer in turn *t*, respectively.

5 Quantitative Evaluation

In this section, we describe the quantitative evaluation methods and criteria for the proposed X-LLaVA. Through these comparisons, we aim to address the three research questions proposed in Section 1: (1) What impact does vocabulary expansion, intended to enhance multilinguality, have on vision-language models? and (2) How does bilingual training affect the relationship between these two languages? and (3) Which aspects of the model were strengthened by utilizing our proposed mvif data?

5.1 Experiment Environments

To ensure a fair comparison of LMMs, we must define task selection for evaluation and specify the LMM model used for evaluation. Below are the benchmark datasets used for evaluation, with the following characteristics for each benchmark:

- (English) VQA2.0: A dataset containing open-ended questions about images (Goyal et al., 2017), GQA: A VQA-format dataset considered Scene Graph (Hudson and Manning, 2019), LV (LLaVA^w from (Liu et al., 2023b)) and POPE (Yifan Li and Wen, 2023)
- (Korean) KoViz: A VQA-format dataset and KoLiv: A VQA-format dataset considered Korean culture and daily life (Kim et al.)
- (English-Korean) BVQA (Kim et al., 2024): A VQA dataset considering Bilingual Outside Knowledge

Model	VIF	BVQA ^k	$BVQA^e$	GQA
XLLaVA(-V,-P)	+ O	51.5 51.9	33.0 36.0	62.3 61.9
XLLaVA(-P)	+ O	56.4 56.6	32.0 32.3	62.1 62.5
XLLaVA	+0	57.6 57.9	33.5 34.3	63.3 64.0

Table 2: Intrinsic evaluation. Where (-V) represents without vocabulary expansion, and (-P) denotes without multilingual pretraining step. Metric is Accuracy(%).

For our experiments, we converted the VQA2.0 and BVQA (Kim et al., 2024) datasets into the VIF format using the VQA-to-VIF data transformation method proposed in LLaVA1.5. Following this conversion, we proceeded with VIT over all the training sets from the proposed benchmark in only one epoch. The evaluation methodology and prompts were adopted directly as proposed in LLaVA1.5 (See Appendix C). Experimental environments and answers generated for each model were made publicly accessible² to ensure reproducibility and facilitate comparison of the models.

5.2 Intrinsic Evaluation of X-LLaVA

An intrinsic evaluation was conducted to explore the three research questions we proposed. To achieve this, we train the three models under different conditions. Table 2 lists the training environments and performances of the three models. X-LLaVA refers to the model that underwent both vocabulary expansion and knowledge enhancement (4.2) as well as the VIT (4.3) proposed in Section 4. X-LLaVA(-P) is a model created to compare the effects of pretraining methods on Koreans and English data proposed in Section 4.2. This model is a version of X-LLaVA that does not utilize Wiki for pretraining during its training phase. X-LLaVA(-V,-P) represents a model that neither underwent vocabulary expansion nor used Wiki for pretraining, essentially using pure LLaMA2. Finally, to assess the impact of the mvif data proposed in Section 3, we compared the results of each model with and without the addition of mvif.

The influence of Enriching Vocabulary.

Comparing the X-LLaVA and X-LLaVA(-V,-P) models in Table 2, we observe an average of 6.1 points for Korean and 0.8 points for English.

Therefore, the vocabulary expansion and pretraining proposed in Section 4.2 not only significantly improves the Korean performance of the model with expanded vocabulary but also enhances the performance of the existing English model.

The influence of Pretraining. A comparison between the X-LLaVA and X-LLaVA(-P) models showed that additional pretraining using Wikipedia uniformly enhanced the performance in both Korean and English, with a particularly notable improvement in Korean. Therefore, the effectiveness of pretraining in Korean and English using Wikipedia was evident.

The influence of VIT using mvif. When models were tuned with the proposed dataset (+O), a performance improvement ranging from 0.2 to 3 was observed across almost models for the target language. Although the extent of improvement is modest, it is noteworthy that despite the grammatical differences between Korean and English, where knowledge loss might be anticipated, there was an observable enhancement in the English performance. This indicates that multilingual VIF can be expected to improve performance in both less- and high-resource languages.

5.3 Extrinsic Evaluation of X-LLaVA

We conducted a comparative evaluation of the performance of our X-LLaVA model in Korean and English against other LMMs. The models compared were BLIP-2, InstructBLIP, LLaVA1.5, and KoLLaVA, and the distinctive features of each model are presented in Table 3.

Overall. In the Korean evaluation (BVQA^k,Koviz, and KoLiv) presented in Table 3, X-LLaVA demonstrated significantly higher performance, scoring on average 57.0 points. Interestingly, in the case of English (VQA, GQA, BVQA^e, LV, POPE), X-LLaVA also showed the highest performance in BVQA^e and GQA.

The effect of multilingual training.

Typically, when training languages with different character systems, the performance of a relatively highly resourced language may deteriorate (Pires et al., 2019). However, when the multilingual training methods and data (mvif) we proposed, no decrease in performance was observed. When comparing the English BVQA^e

²github.com/AnonymousMercy/NACCL_submit

LMM	LLM	#PT	#VIT	BVQA ^k	KoViz	KoLiv	BVQA ^e	VQA	GQA	LV	POPE
BLIP-2	Vicuna13B	129M	-	-	-	-	-	41	41	-	85.3
InstructBLIP	Vicuna7B	129M	1.2M	-	-	-	-	-	49.2	-	-
InstructBLIP	Vicuna13B	129M	1.2M	-	-	-	-	-	49.5	-	78.9
LLaVA1.5	Vicuna7B	558K	665K	16.2	33.9	44.9	25.1	78.5	62.0	64.7	85.9
LLaVA1.5	Vicuna13B	558K	665K	27.9	24.4	33.4	26.1	80.0	63.3	65.7	85.9
LLaVA1.5(O)	Vicuna13B	558K	756K	32.6	24.6	23.2	29.1	78.1	45.3	70.4	85.8
LLaVA1.5(B)	Vicuna13B	558K	857K	54.5	50.3	52.1	33.5	76.4	63.0	22.8	85.8
KoLLaVA	Synatra7B	595K	612k	45.3	55.9	54.2	5.5	-	-	-	-
X-LLaVA	Ours	1.2M	407K	57.9	51.3	61.7	34.3	75.5	64.0	57.5	85.5

Table 3: Extrinsic evaluation results. Where (O), (B) represents training with mvif and BVQA dataset, #PT is the number of pretraining data, #VIT is the number of VIT data. POPE is a benchmark for evaluation of hallucination.

and GQA scores of LLaVA1.5 and X-LLaVA, they showed 8.2 and 0.7 points higher performance, respectively. However, for VQA2.0, LLaVA1.5's performance was 4.5 points higher. During analysis, we observed that X-LLaVA generally performed better on GQA and BVQA, which asked about relationships and knowledge.

Comparison of X-LLaVA with KoLLaVA. KoLLaVA³ is the Korean version of LLaVA1.5, a model trained after automatically translating CC3M, VQA2.0, GQA, and Visual Genome data used in LLaVA1.5. Additionally, it was trained using the Korean version of the BVQA. However, as only the 7B model is currently publicly available, it may be challenging were used to evaluate the same levels. However, the published LLaVA1.5 13B model shows an average of 0.96 points higher in english than that of the 7B model, X-LLaVA demonstrates a 5.2 point higher result in korean than KoLLaVA.

Comparison X-LLaVA with LLaVA1.5(O or B). LLaVA1.5 was trained on about 1.5 times more data (665K VIFs) then X-LLaVA. Nevertheless, BVQA data has never been utilized for training, which may be disadvantageous for the BVQA evaluation. We trained LLaVA1.5 on Korean and English data for three 3 epochs to tune the BVQA for a fair evaluation. LLaVA1.5(B) in Table 3 shows the results of the model tuned using the BVQA data. The results show a significant improvement in Korean performance on the BVQA. On the other hand, this model, being biased towards VQA data, showed lower performance in the writing evaluation (LV). Conversely, LLaVA1.5(O) in Table 3, a model trained on the LLaVA1.5 with mvif data, exhibited the highest performance on LV.

6 Qualitative Evaluation

In this section, we describe the qualitative evaluation methods and the results for X-LLaVA. In contrast to quantitative evaluations, which are similar to classification assessments, qualitative evaluations, such as writing evaluations, differ significantly. Although human evaluation may be the fairest approach to qualitative assessments, it is practically challenging. Therefore, in LIMA (Zhou et al., 2023), a GPT preference evaluation method that closely resembles human evaluation results was proposed.

In our study, we directly employed the GPT preference evaluation method. The process is as follows: First, we input an image and a question into two models being compared to obtain answers A and B. Then, we provided GPT4 with the image, question, and both answers to receive feedback such as 'Answer A is better', 'Answer B is better', or 'Both answers are similar', and measured the proportions. To compare the standing and generation abilities of recent LMMs in vision language, we used the GPT evaluation dataset proposed by LLaVA⁴. However, because this dataset is in English, we translated it into Korean, followed by a review from five annotators to ensure data quality. Afterward, we proceeded with the evaluations.

6.1 Preference Evaluation using GPT4-V Comparing X-LLaVA with others in Korean. Figure 3 presents the results of the GPT preference evaluation for each model. The X-LLaVA model outperformed all other models, except for the GPT4-V model. Notably, it obtained a 19% higher preference rate than the KoLLaVA, indicating the exceptional effectiveness of the proposed methods

³github.com/tabtoyou/KoLLaVA

⁴ qa90_gpt4_answer' at github.com/haotian-liu/LLaVA

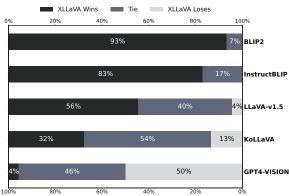


Figure 3: Korean Preference evaluation results by GPT4-V

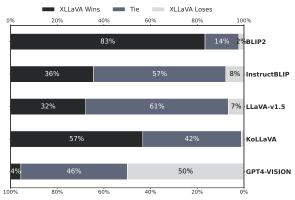


Figure 4: English Preference evaluation results by GPT4-V

and datasets in enhancing Korean writing skills.

Comparing X-LLaVA with Others in English. Figure 4 shows the results of English GPT preference evaluations. Interestingly, similar to Korean, the X-LLaVA received approximately 25% higher preference scores for English than LLaVA1.5. This indicates that pretraining of our proposed LLM and mvif datasets can also enhance English writing abilities.

X-LLaVA vs GPT4-V. Therefore, does evaluator GPT4-V generate better answers than X-LLaVA? We conducted the evaluations by comparing the GPT4-V and X-LLaVA models. Experimental results show that for both languages, GPT4-V's answers are preferred over those of X-LLaVA, with a significant performance difference. However, these results stem from GPT4-V generating answers that are more than 30% longer and more verbose compared to LLaVA-based models. This may also be because the GPT rates its own generated content more favorably as it becomes more familiar with it. To mitigate this, in experiments where the answers were limited to 30 words, the results changed significantly, with GPT scoring 42 compared to 17 for

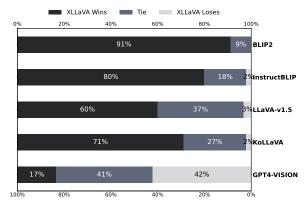


Figure 5: Korean Preference evaluation results by GPT4-V when limited to 30 Words.

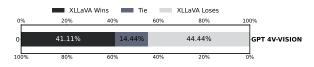


Figure 6: Preference evaluation results by human

X-LLaVA. Detailed statistical analysis related to this can be found in Figure 5 and Appendix E.

6.2 Human-assisted Preference Evaluation

As previously described, the performance of GPT preference evaluation may vary according to the number of words. Consequently, a question arises: Can LIMA's assertion that GPT evaluations are akin to human assessments be extended to the vision-language model proposed in this study? We conducted a human preference evaluation using three human annotators. Figure 6 presents the results of the human evaluation for GPT4-V and X-LLaVA in the comparative assessment, with the response length restricted to 30 words. Although GPT maintained a slight advantage, the preference scores were nearly identical. However, we observed that GPT evaluations resulted in ties 2.9 times more frequently than human evaluations. This observation can be interpreted to suggest that GPT tends to avoid ambiguous decisions compared to humans, who possess relatively clear criteria. Thus, the vision-language model can be considered as augmenting rather than substituting human evaluations. Details supporting this, along with comprehensive human evaluation results and analyses for the entire model, are available in Appendix F.

7 Conclusion

In this study, we propose a framework for constructing data and training models for the efficient multilingual expansion of LMM. For data construction, we suggested a method to easily build multilingual VIF dataset based on the relational metadata between images and objects using GPT4-V. We also demonstrated a framework for efficient multilingual learning, which includes vocabulary enhancement, knowledge reinforcement based on pretraining, and a multilingual VIT framework. The experimental results confirmed that the proposed X-LLaVA model exhibited similar or superior performance compared to existing models that primarily focused on Korean and English as single languages. Finally, our proposed multilingual expansion framework can be trained in 7.5 days with a single A6000 GPU, and the 91K training data can be managed with relatively minimal resources, costing around \$3,200.

Limitations

The ultimate goal of this research is to create a multilingual Large Multimodal Model (LMM). However, in this study, we first conducted pretraining in Korean-English and then proceeded with multilingual visual instruction following in Korean-English-Chinese. Consequently, as the Chinese component of the model did not undergo word expansion, it more closely resembles a Korean-English bilingual enhanced model. Therefore, there is a need for further investigation and research into models that have undergone vocabulary enhancement and knowledge connection for more than three languages. An additional factor was the difficulty in finding publicly available Chinese VQA evaluation data, which hindered diverse assessments.

Acknowledgements

This research was supported by the National Research Foundation of Korea (2021R1F1A1063474) for KyungTae Lim and Institute of Information & communications Technology Planning & Evaluation (IITP) by the Korea government(MSIT) (2022-0-00078, Explainable Logical Reasoning for Medical Knowledge Generation). This research used datasets from The Open AI Dataset Project (AI-Hub) (No. 2022-데이터-위41, 2023-지능데이터-위93).

References

Sharegpt. https://sharegpt.com/%7D%7D,year=
{2023}.

- Jean-Baptiste Alayrac, Jeff Donahue, Pauline Luc, Antoine Miech, Iain Barr, Yana Hasson, Karel Lenc, Arthur Mensch, Katherine Millican, Malcolm Reynolds, Roman Ring, Eliza Rutherford, Serkan Cabi, Tengda Han, Zhitao Gong, Sina Samangooei, Marianne Monteiro, Jacob L Menick, Sebastian Borgeaud, Andy Brock, Aida Nematzadeh, Sahand Sharifzadeh, Mikoł aj Bińkowski, Ricardo Barreira, Oriol Vinyals, Andrew Zisserman, and Karén Simonyan. 2022. Flamingo: a visual language model for few-shot learning. In Advances in Neural Information Processing Systems, volume 35, pages 23716– 23736. Curran Associates, Inc.
- Jinze Bai, Shuai Bai, Shusheng Yang, Shijie Wang, Sinan Tan, Peng Wang, Junyang Lin, Chang Zhou, and Jingren Zhou. 2023. Qwen-vl: A versatile vision-language model for understanding, localization, text reading, and beyond. *arXiv preprint arXiv:2308.12966*.
- Delong Chen, Jianfeng Liu, Wenliang Dai, and Baoyuan Wang. 2023a. Visual instruction tuning with polite flamingo.
- Lin Chen, Jinsong Li, Xiaoyi Dong, Pan Zhang, Conghui He, Jiaqi Wang, Feng Zhao, and Dahua Lin. 2023b. Sharegpt4v: Improving large multi-modal models with better captions.
- Ting Chen, Simon Kornblith, Mohammad Norouzi, and Geoffrey Hinton. 2020. A simple framework for contrastive learning of visual representations. In *Proceedings of the 37th International Conference on Machine Learning*, volume 119 of *Proceedings of Machine Learning Research*, pages 1597–1607. PMLR.
- Alexis Conneau and Guillaume Lample. 2019. Crosslingual language model pretraining. *Advances in neural information processing systems*, 32.
- Yiming Cui, Ziqing Yang, and Xin Yao. 2023. Efficient and effective text encoding for chinese llama and alpaca.
- Wenliang Dai, Junnan Li, Dongxu Li, Anthony Tiong, Junqi Zhao, Weisheng Wang, Boyang Li, Pascale Fung, and Steven Hoi. 2023. InstructBLIP: Towards general-purpose vision-language models with instruction tuning. In *Thirty-seventh Conference on Neural Information Processing Systems*.
- Jack FitzGerald, Christopher Hench, Charith Peris, Scott Mackie, Kay Rottmann, Ana Sanchez, Aaron Nash, Liam Urbach, Vishesh Kakarala, Richa Singh, Swetha Ranganath, Laurie Crist, Misha Britan, Wouter Leeuwis, Gokhan Tur, and Prem Natarajan. 2023. MASSIVE: A 1M-example multilingual natural language understanding dataset with 51 typologically-diverse languages. In Proceedings of the 61st Annual Meeting of the Association for Computational Linguistics (Volume 1: Long Papers), pages 4277–4302, Toronto, Canada. Association for Computational Linguistics.

- Yash Goyal, Tejas Khot, Douglas Summers-Stay, Dhruv Batra, and Devi Parikh. 2017. Making the v in vqa matter: Elevating the role of image understanding in visual question answering. In *Proceedings of the IEEE conference on computer vision and pattern recognition*, pages 6904–6913.
- Edward J Hu, Phillip Wallis, Zeyuan Allen-Zhu, Yuanzhi Li, Shean Wang, Lu Wang, Weizhu Chen, et al. 2021. Lora: Low-rank adaptation of large language models. In *International Conference on Learning Representations*.
- Drew A Hudson and Christopher D Manning. 2019. Gqa: A new dataset for real-world visual reasoning and compositional question answering. In *Proceedings of the IEEE/CVF conference on computer vision and pattern recognition*, pages 6700–6709.
- Jin-Hwa Kim, Soohyun Lim, Jaesun Park, and Hansu Cho. Korean localization of visual question answering for blind people.
- Minjun Kim, Seungwoo Song, Youhan Lee, Haneol Jang, and Kyungtae Lim. 2024. Bok-vqa: Bilingual outside knowledge-based visual question answering via graph representation pretraining. *arXiv preprint arXiv:2401.06443*.
- Ranjay Krishna, Yuke Zhu, Oliver Groth, Justin Johnson, Kenji Hata, Joshua Kravitz, Stephanie Chen, Yannis Kalantidis, Li-Jia Li, David A Shamma, et al. 2017. Visual genome: Connecting language and vision using crowdsourced dense image annotations. *International journal of computer vision*, 123:32–73.
- Youhan Lee, KyungTae Lim, Woonhyuk Baek, Byungseok Roh, and Saehoon Kim. 2022. Efficient multilingual multi-modal pre-training through triple contrastive loss. In Proceedings of the 29th International Conference on Computational Linguistics, pages 5730–5744, Gyeongju, Republic of Korea. International Committee on Computational Linguistics.
- Bo Li, Yuanhan Zhang, Liangyu Chen, Jinghao Wang, Jingkang Yang, and Ziwei Liu. 2023a. Otter: A multimodal model with in-context instruction tuning.
- Junnan Li, Dongxu Li, Silvio Savarese, and Steven C. H. Hoi. 2023b. Blip-2: Bootstrapping language-image pre-training with frozen image encoders and large language models. In *International Conference on Machine Learning*.
- Junnan Li, Dongxu Li, Caiming Xiong, and Steven Hoi. 2022. Blip: Bootstrapping language-image pretraining for unified vision-language understanding and generation. In *ICML*.
- Junnan Li, Ramprasaath R. Selvaraju, Akhilesh Deepak Gotmare, Shafiq Joty, Caiming Xiong, and Steven Hoi. 2021. Align before fuse: Vision and language representation learning with momentum distillation. In *NeurIPS*.

- Lei Li, Yuwei Yin, Shicheng Li, Liang Chen, Peiyi Wang, Shuhuai Ren, Mukai Li, Yazheng Yang, Jingjing Xu, Xu Sun, Lingpeng Kong, and Qi Liu. 2023c. M³it: A large-scale dataset towards multi-modal multilingual instruction tuning. *arXiv preprint arXiv:2306.04387*.
- Tsung-Yi Lin, Michael Maire, Serge Belongie, James Hays, Pietro Perona, Deva Ramanan, Piotr Dollár, and C. Lawrence Zitnick. 2014. Microsoft coco: Common objects in context. In *Computer Vision – ECCV 2014*, pages 740–755, Cham. Springer International Publishing.
- Haotian Liu, Chunyuan Li, Yuheng Li, and Yong Jae Lee. 2023a. Improved baselines with visual instruction tuning. *arXiv preprint arXiv:2310.03744*.
- Haotian Liu, Chunyuan Li, Qingyang Wu, and Yong Jae Lee. 2023b. Visual instruction tuning. In *NeurIPS*.
- Junyu Lu, Dixiang Zhang, Xiaojun Wu, Xinyu Gao, Ruyi Gan, Jiaxing Zhang, Yan Song, and Pingjian Zhang. 2023. Ziya-visual: Bilingual large visionlanguage model via multi-task instruction tuning.

OpenAI. 2023. Gpt-4 technical report.

- Sungjoon Park, Jihyung Moon, Sungdong Kim, Won Ik Cho, Jiyoon Han, Jangwon Park, Chisung Song, Junseong Kim, Yongsook Song, Taehwan Oh, et al. 2021. Klue: Korean language understanding evaluation. arXiv preprint arXiv:2105.09680.
- Baolin Peng, Chunyuan Li, Pengcheng He, Michel Galley, and Jianfeng Gao. 2023. Instruction tuning with gpt-4. arXiv preprint arXiv:2304.03277.
- Telmo Pires, Eva Schlinger, and Dan Garrette. 2019. How multilingual is multilingual BERT? In *Proceedings of the 57th Annual Meeting of the Association for Computational Linguistics*, pages 4996–5001, Florence, Italy. Association for Computational Linguistics.
- Alec Radford, Jong Wook Kim, Chris Hallacy, Aditya Ramesh, Gabriel Goh, Sandhini Agarwal, Girish Sastry, Amanda Askell, Pamela Mishkin, Jack Clark, et al. 2021. Learning transferable visual models from natural language supervision. In *International conference on machine learning*, pages 8748–8763. PMLR.
- Hugo Touvron, Louis Martin, Kevin Stone, Peter Albert, Amjad Almahairi, Yasmine Babaei, Nikolay Bashlykov, Soumya Batra, Prajjwal Bhargava, Shruti Bhosale, et al. 2023. Llama 2: Open foundation and fine-tuned chat models. *arXiv preprint arXiv:2307.09288*.
- Junke Wang, Lingchen Meng, Zejia Weng, Bo He, Zuxuan Wu, and Yu-Gang Jiang. 2023. To see is to believe: Prompting gpt-4v for better visual instruction tuning. *arXiv preprint arXiv:2311.07574*.

- Kun Zhou Jinpeng Wang Wayne Xin Zhao Yifan Li, Yifan Du and Ji-Rong Wen. 2023. Evaluating object hallucination in large vision-language models. In *The* 2023 Conference on Empirical Methods in Natural Language Processing.
- Li Yuan, Yunpeng Chen, Tao Wang, Weihao Yu, Yujun Shi, Zihang Jiang, Francis EH Tay, Jiashi Feng, and Shuicheng Yan. 2021. Tokens-to-token vit: Training vision transformers from scratch on imagenet. In 2021 IEEE/CVF International Conference on Computer Vision (ICCV), pages 538–547. IEEE.
- Jingyi Zhang, Jiaxing Huang, Sheng Jin, and Shijian Lu. 2023. Vision-language models for vision tasks: A survey. *arXiv preprint arXiv:2304.00685*.
- Chunting Zhou, Pengfei Liu, Puxin Xu, Srini Iyer, Jiao Sun, Yuning Mao, Xuezhe Ma, Avia Efrat, Ping Yu, Lili Yu, et al. 2023. Lima: Less is more for alignment. *arXiv preprint arXiv:2305.11206*.
- Deyao Zhu, Jun Chen, Xiaoqian Shen, Xiang Li, and Mohamed Elhoseiny. 2023. Minigpt-4: Enhancing vision-language understanding with advanced large language models. *arXiv preprint arXiv:2304.10592*.

A Data Generation Example



Figure 7: Example for Query Generation. An input image, system message, and main objects are given as inputs, and as output, four different query-response samples are generated. EN : English, KO : Korean, CN : Chinese.

B Data Statistics

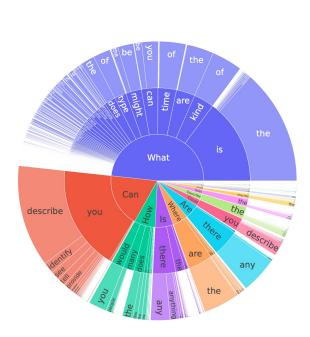


Figure 8: This chart displays the frequency of words found in the mvif questions, organized according to their syntactic order.

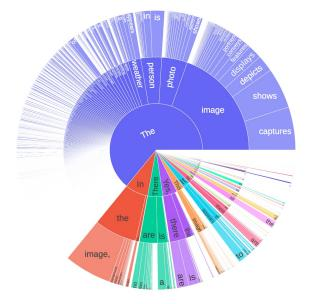


Figure 9: This chart displays the frequency of words found in the mvif answers, organized according to their syntactic order.

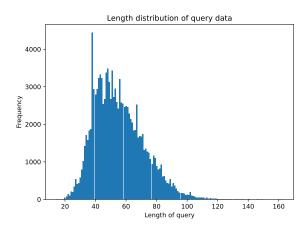


Figure 10: This graph represents the word length distribution of questions in the mvif.

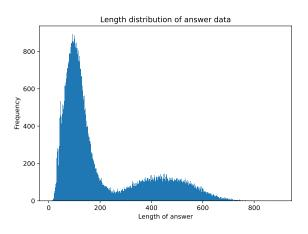


Figure 11: This graph represents the word length distribution of answers in the mvif.

In this section, we present a detailed analysis of the dataset. Figure 8 and Figure 9 visualize the frequency distribution of words contained in English questions and answers within the dataset. These graphs follow the order of words in sentences, starting from the center and progressing outward. In other words, the center represents the first word of the sentence, and each subsequent word is represented outwardly based on its position within the sentence.

Figure 10 and Figure 11 depict the word lengths of English queries and responses in the context of mvif, providing an overview of the dataset's distribution.

C Training Details and Hyperparameters

Training details. Like LLaVA1.5, we applied Low-Rank Adaptation (LoRA) (Hu et al., 2021) for visual instruction-following. All the used hyperparameters are identical. Furthermore, we also utilized LoRA in the Korean-English pretraining phase of LLaMA2 to reduce GPU memory usage. The LoRA parameters applied during the pretraining phase were taken directly from the parameter settings suggested in Chinese Alpaca (Cui et al., 2023).

Training order for VIF data. We observed significant performance variations depending on the order of the data during the training with VIF data. Therefore, during the visual instruction tuning phase, all data were shuffled and trained together.

Evaluation Metric for Korean and Chinese. In this study, the Korean (BVQA, KoLiv, KoViz) and Chinese (VQA-ch) data used differ from English VQA in that they only have one answer per data point. Consequently, answers like "Yes", "네 (yes)", and "예(yes)" all have the same meaning, but there is an issue where only "네" is counted as the correct answer. Therefore, we conducted post-processing to treat all three responses as correct. We applied the same performance evaluation method across all models. The detailed evaluation script is in our repository: https: //github.com/AnonymousMercy/NACCL_submit

Hyperparameters. We employed the same hyperparameter settings as LLaVA1.5.

aammanant	value
component	
Dropout	0.05
Learning rate	5e-5
Optimizer	AdamW
β_1, β_2	0.9, 0.99
Epoch for VQA	1
Batch size (VQA)	8
Low-rank size	8
ora_alpha	32
lora_trainable	q,v,k,o,gate,down,up_proj
LoRA layer,	q, k, v
Random Seed	42

Table 4: Applied hyperparameters.

GPU	Training Phase	Duration
A6000x1	CC3M	96.6h
A6000x1	Wiki-Pretraining(ko)	28.4h
A6000x1	VIF	64.1h
Total		182.1h

Table 5: Duration of Each Training Phase. It took a total of approximately 7.5 days to train the proposed enhanced model using the A6000 GPU.

D Generated Data Samples



Question : Describe what is interesting about this image.

X-LLaVA

The image captures a unique and somewhat humorous scene of a man ironing clothes on top of a moving taxi. This is an unusual sight, as one would typically expect to see a person ironing in a more private and stationary setting, such as a home or a laundromat. The contrast between the urban backdrop of the taxi and the domestic activity of ironing creates a juxtaposition that is both unexpected and intriguing. The motion blur of the taxi adds a dynamic element to the scene, suggesting movement and haste, which is further emphasized by the bright yellow taxi and the urban environment.


LLaVA 1.5

The interesting aspect of this image is the man ironing clothes while standing on the back of a moving car. This is an unusual and potentially dangerous situation, as ironing clothes typically requires a stable surface and proper safety measures. The man's ability to perform this task while the car is in motion showcases his skill and adaptability in an unconventional setting. The scene also includes a taxi and a truck, adding to the urban environment and the overall uniqueness of the situation.

GPT4-V

This image captures a highly unusual and interesting scene. It features a man ironing clothes on an ironing board that is set up on the roof of a moving yellow taxi in the middle of a busy city street. The man appears focused on his task despite the unconventional setting and the motion of the vehicle. The juxtaposition of a mundane household chore being performed in such an unexpected and public setting creates a humorous and surreal effect. Additionally, the image raises questions about the story behind this scenario and the man's reasons for ironing in such an extraordinary manner. The setting suggests it might be in a city known for yellow taxis, like New York, adding to the image's urban vibe.

Figure 12: Example of each model's answer to "Describe what is interesting about the image"



Ouestion : Please explain the atmosphere you feel when vou see the image

X-LLaVA

The image captures a breathtaking aerial view of a volcanic island, with a dramatic contrast between the rugged terrain and the lush greenery. The island's steep cliffs and volcanic peaks stand out against the clear blue sky, conveying a sense of awe and grandeur. The coastline with its sandy beaches and the calm sea in the foreground add to the island's natural beauty. The overall atmosphere is one of majestic isolation and the raw power of nature, inviting contemplation and admiration for the island's unique geological features.

LLaVA

The image of a large mountain with a lush green forest on top, surrounded by a beautiful blue ocean, creates a serene and tranquil atmosphere. The combination of the majestic mountain, the vibrant greenery, and the vast expanse of the ocean evokes a sense of awe and appreciation for the natural world. The scene also invokes feelings of peace and relaxation, as it showcases the harmony between the land and the sea. This picturesque landscape can inspire a sense of wonder and appreciation for the beauty of our planet.

GPT-4V

The image depicts a vibrant and dynamic landscape, offering a breathtaking view from an aerial perspective. The atmosphere conveyed is one of awe and majesty, as the vastness of nature's beauty is on full display. The contrast between the rugged, textured terrain of the mountain and the smooth, serene expanse of the ocean evokes a sense of harmony and balance. The verdant land stretching into the distance under a clear sky suggests tranquility and a touch of adventure. It's a scene that might inspire a feeling of escape from the daily grind, inviting thoughts of exploration and the great outdoors. The clear skies and sunlight bathing the landscape in warm light would likely instill a feeling of optimism and vitality.

KoLLaVA

이 이미지는 멋진 산맥이 있는 아름다운 풍경을 보여주며, 산맥이 눈에 띄게 보입니다. 이 장면은 높은 고도에서 촬영한 것으로 보이며, 아래 지형의 광활함과 아름다음을 강조합니다. 이 이미지는 자연의 경이로움과 웅장함을 불러일으키며 시청자가 자연 환경의 아름다움을 감상하도록 유도합니다. Turn = 2

Question : Please translate your answer into Korean.

X-LLaVA

이 이미지는 섬의 웅장한 자연 경관을 담고 있으며, 험준한 산과 맑은 푸른 하늘이 돋보입니다. 섬의 험준한 지형과 맑은 바다의 대조는 섬의 고립과 지연의 원시적인 아름다움을 강조합니다. 이 장면은 자연의 위엄과 그것이 제공하는 평화로움을 동시에 전달하며, 관람객들이 자연의 장엄한 규모에 대해 깊이 생각하게 합니다.

LLaVA

이 이미지는 높은 산과 푸른 바다, 그리고 초록색의 산림이 있는 아름다운 경치를 보여줍니다. 이 장엄한 산, 생생한 초록색 숲, 그리고 넓은 바다의 푸른 물은 자연의 아름다움에 대한 경외감과 감사를 불러일으키며, 평화와 휴식을 불러일으키는 분위기를 전달합니다. 이 아름다운 경치는 지구의 아름다움에 대한 감동과 감사를 불러일으키며, 지구의 아름다움에 대한 경외감을 불러일으키는 것입니다.

GPT-4V

이 이미지는 생동감 넘치고 아름다운 경관을 하늘에서 내려다보는 듯한 시각으로 보여줍니다. 이 경관에서 느껴지는 분위기는 경외와 웅장함입니다. 자연의 아름다움이 그대로 펼쳐져 있으며, 산의 거친 질감과 바다의 부드러운 넓이가 조화와 균형의 느낌을 자아냅니다. 푸르른 땅이 맑은 하늘 아래로 멀리 펼쳐져 있어 평온함과 모험의 기운을 불러일으킵니다. 이러한 광경은 일상에서 벗어나 탐험하고 싶은 욕구를 자극하며, 야외 활동에 대한 심상을 하게 만들 수 있습니다. 맑은 하늘과 햇빛이 자연 경관을 따뜻한 빛으로 채우면서 낙관적이고 생기 넘치는 느낌을 줍니다.

KoLLaVA

산맥이 눈에 띄게 보이는 이 이미지는 높은 고도에서 촬영한 것으로 보이며, 아래 지형의 광활함과 아름다움을 강조합니다. 이 장면은 자연의 경이로움과 웅장함을 불러일으키며 시청자가 자연 환경의 아름다움을 감상하도록 유도합니다.

Figure 13: The results of multi-turn conversations across various models.

E Statistical Analysis of Responses in the Qualitative Evaluation Experiment



English Question : What is the position of the skateboard in the image?

X-LLaVA

The skateboard is positioned on the ground, with the wheels touching the ground. The skateboarder's feet are on top of the skateboard, and the person is standing on the skateboard. The skateboarder is wearing shorts and shoes.

LLaVA1.5

The skateboard is positioned on the ground in the image.

GPT4-V

The skateboard in the image is positioned with its deck on the ground and wheels facing upwards. It appears to be resting against a ramp or some kind of inclined surface at a skate park, with a person standing directly behind it, possibly preparing for a trick or a ride down the ramp.

Korean Question : 이미지에서 스케이트보드의 위치는 어디인가요?

X-LLaVA 스케이트보드는 이미지의 전경에 있으며, 바닥에 놓여 있고, 한 사람이 스케이트보드 위에 서 있습니다. 스케이트보드는 콘크리트 벽 앞에 위치해 있습니다. KoLLaVA 스케이트보드는 이미지에서 옆으로 세워져 있습니다. GPT4-V 스케이트보드는 이미지에서 바닥에 놓여 있습니다. 스케이트보드는 한 쪽 끝이 램프나 경사진 바닥 부분에 걸쳐져 있고, 다른 쪽 끝은 땅에

닿아 있습니다. 또한 바닥에 놓여 있는 스케이트보드 위에 사람의 발이

올라가 있는 것을 볼 수 있습니다.

Figure 14: Examples of answers from 'X-LLaVA', 'LLaVA', 'KoLLaVA', and 'GPT4-V' models to English and Korean qualitative evaluations.

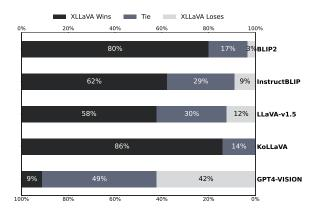


Figure 15: Results of GPT preference evaluation for English when limited to 30 words.

POS	X-LL	aVA	KoLl	LaVA	GPT	4-V
Duplicate	1	X	1	X	1	X
Noun	899	414	266	133	879	455
Verb	247	59	39	19	251	74
Modifier	67	14	30	10	64	19
Indep.	2	2	10	2	4	2
Relational	533	23	89	15	498	27
Ending	366	21	51	16	370	29
Affix	49	4	6	4	61	7
Symbols	138	3	106	5	142	2
F.L.	2	1	35	1	0	0
Total	2303	541	632	205	2269	615

Table 6: It is to compare the number of parts of speech based on the Korean answers to the qualitative evaluation that limited 30 words, and 'Duplicate' means whether or not words are duplicated. In the following table, 'Part Of Speech' is specified as 'POS', 'Independent' is specified as 'Indep.', and 'Foreign Language' is specified as 'F.L.'

Analysis of Qualitative Evaluation Figure 14 shows examples of responses from each model in the qualitative evaluation. When examining the responses of X-LLaVA, it is noticeable that there is a tendency to focus on the positions of objects. This indicates that X-LLaVA has been trained on the mvif dataset, which includes a variety of tasks involving Objects and Locations. Additionally, as observed in Figure 15, X-LLaVA outperformed all other models except for the GPT4-V model in the evaluations. Particularly, as shown in Table 6, X-LLaVA used a more diverse and extensive range of expressions compared to KoLLaVA, which likely had a significant impact on the comparisons in Figure 15. This suggests that the LLM vocab expansion technique employed in training X-LLaVA contributed to its effectiveness. However, despite using a variety of expressions similar to GPT4-V, X-LLaVA was outperformed by GPT4-V by a margin of 33%, implying that GPT4-V likely used more implicit and advanced vocabulary within shorter sentences.

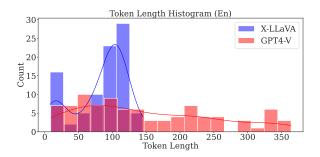


Figure 16: This graph shows a histogram comparing the token lengths of English answers for 'X-LLaVA' and 'GPT4-V'.

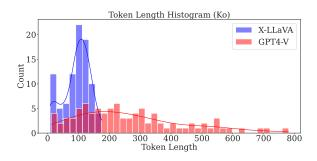


Figure 17: This graph shows a histogram comparing the token lengths of Korean answers for 'X-LLaVA' and 'GPT4-V'.

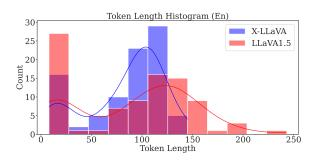


Figure 18: This graph shows a histogram comparing the token lengths of English answers for 'X-LLaVA' and 'LLaVA1.5'.

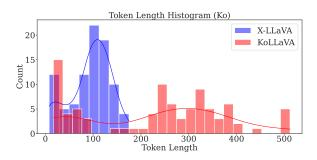


Figure 19: This graph shows a histogram comparing the token lengths of Korean answers for 'X-LLaVA' and 'KoLLaVA'.

Figure $16 \sim 19$ visualize the distribution of token lengths In this study, the model proposed,

Evaluator	XLLaVA Wins	Tie	XLLaVA Loses
GPT4-V(G) Human(H)	15 37	37 14	38 39
$G\cap H$	12	10	32

Table 7: It displays the number of samples chosen by GPT4-V and Human Evaluators for 'XLLaVA Wins', 'Tie', and 'XLLaVA Loses', respectively in Figure 5 and 6. 'G \cap H' signifies instances where both evaluators (Human, GPT4-V) indicate the same outcome for each of the 90 samples.

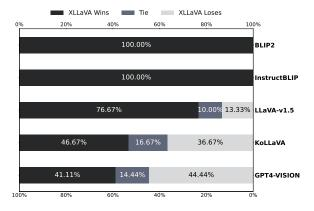


Figure 20: Preference evaluation by human in comparison with other models

X-LLaVA, tends to produce relatively shorter responses. When contrasted with the results of the GPT4-V qualitative evaluation, Figure 18 shows that LLaVA1.5, while having a distribution of response lengths similar to other models, has a lower win rate than X-LLaVA, suggesting that the X-LLaVA model generally produces higher quality English responses than the LLaVA1.5 model. Additionally, Figure 19 shows that KoLLaVA, despite generally having longer responses than X-LLaVA, has a relatively lower win rate. This indicates a tendency of the X-LLaVA model to generate higher quality Korean responses relative to the same response length.

F Human Preference Evaluation Details

The Human Preference Evaluation shown in Figure 6 was carried out with three evaluators using the following criteria: For a result to be classified as 'XLLaVA Wins,' either all three evaluators needed to select it or at least two did. A 'Tie' was determined either when all evaluators agreed on it or when their selections were evenly split across 'XLLaVA Wins,' 'Tie,' and 'XLLaVA Loses.' Similarly, 'XLLaVA Loses' was classified when all three agreed on it or at least two of the three chose it. Table 7 presents the numerical results corresponding to those depicted in Figure 6. The evaluation results between Human and GPT4-V show an 80%(12/15) agreement rate for 'XLLaVA Wins' and approximately an 82%(32/38) agreement rate for 'XLLaVA Loses (GPT4-V Wins)'. However, for the 'Tie' category, the GPT4-V Evaluation only shows about a 27% agreement rate with human evaluations, indicating a significant difference compared to the results of Human Preference Evaluation. Therefore, at this stage, it is challenging for GPT preference evaluations to serve as a complete substitute for human assessments. Nonetheless, the overarching trends observed in these preference evaluations bear some resemblance to those in human assessments, suggesting that they constitute a meaningful metric for consideration.

We also extended our evaluations to include models other than X-LLaVA, employing the same human evaluation protocol. Figure 20 displays the human evaluation results in Korean for all models examined in this study. Consistent with previous discussions, while the overall trend in GPT and human evaluations across different models was generally similar, GPT was more prone to result in ties in preference assessments.

A notable aspect of this experiment is that, in contrast to the GPT evaluations, X-LLaVA achieved a complete win in all trials against BLIP2 and InstructBLIP2, models that lack proficiency in Korean. Conversely, the GPT evaluations depicted in Figure 5 resulted in a "Tie" for 7 to 17% of the cases involving these two models, which also do not understand Korean. This pattern indicates that GPT adopts a highly conservative approach in its evaluations, potentially due to its methodology or criteria for determining outcomes, emphasizing caution and possibly erring towards neutrality when faced with ambiguous cases.

G Inspection Procedure Details

We have employed two annotators, one native English-Korean speaker and one native English-Chinese speaker, to inspect the generated data for 24,000 images. To facilitate efficient data inspection, we utilized a WebUI-based data inspection platform (LabelOn), where annotations can be verified through Figure 21 and 22. Each annotator received parallel sets of English-Chinese or English-Korean datasets to review for Pass/Error statuses. Both annotators inspected the data over the course of one month. As a result, 504 data points were removed. The two main issues with the removed data were identified as (1) proper noun objects and (2) cultural differences. Below are examples:

(1) For the issue of proper noun objects:

- Question: Describe the scene in the image
- Answer: "..north ridge of Mount Stuart.."

In cases like the above, GPT4-V labeled the location with the proper noun "Mount Stuart" based on its own knowledge despite it being difficult to specify the place from the input image. Such data were problematic and, therefore, deleted.

(2) For the issue of cultural differences: We found that GPT4-V is also biased towards English-speaking cultures. For example,

- Question: Describe the scene in the image
- Answer: ".... creepy food"

'Creepy food' is usually associated with Halloween foods and was translated into Korean and Chinese as "소름끼치는 음식 (scared food)" and "悚食物 (thriller food)", respectively. This is not only a rarely used expression in Korea and China but also has the potential for mistranslation. In this paper, we removed the 504 training data with the issues mentioned above and shared both the original 24K dataset and the post-processed (final) dataset of 23.4K.

а н	labelon.kr/job/j									= £∣∎
										» C 외
ELON										(2)
범수리스트	작업	내역보기								
·Nat	tive End	lish-Korean S	neaker	Inspection		Passod	Error			
		glish-Korean S glish-Chinese S		Inspection Samples		Passed Data	Error Data			
					검수대기			불가	2차점수 대기건	
: Nat	tive Eng	lish-Chinese S	Speaker	Samples	경수대기 0	Data	Data	불가 0	2차검수 대기건 0	이동
::Nat ^{번호}	tive Eng ভল্ল	ylish-Chinese S 애름	Speaker	Samples 전체건수		Data କ୍ୟ	Data ⊎ਥ			이동 이동

Figure 21: This figure represents the worker status board on the LabelON data review platform. Information about the annotators is shown in purple, the work target samples in blue, Passed Data in green, and Error Data in red.

e Libeon x +	•
← → C S labelon.kr/ob/gog/reviewer?datasetid=502&annotatorid=2810870	🏚 🔳 🖄 🖬 🕢
	> C: 또한 MOHE
LABEL	©
② 작업자	» 작업현황
Annotator_EK	작업가이드보기
(6,356) / 24,000	1. 질문 세트
	WE Question
	Can you describe the contents and details of the image? 질문 선택
	이미지의 내용과 세부 사항을 설명해 주실 수 있나요? 답변 Answer
	The image displays various further analysed in boxes at a market. There are boxes filled with another source and the source of t
	2. 질문 세트
	질문
	지문 작업 가능여부 🌘 가능 📄 불가능
	제작업 필요함목 🔄 없음 🗸 🗸
	Pass Fail
	승인 반려

(a) English-Chinese dataset inspection procedure

📧 Libelin x 🕂	•
← → C 1: labelon.kr/job/jgqa/revlewer?datasetid=502&annotatorid=2810870	😒 🖬 🖸 🛛 🗃 🗄
	>> C 오픈 백이크
LABEL	۲
③ 작업자	» 작염현황
Annotator_EC	작업가이드보기
(6,356) / 24,000	1. 질문 세트
	are Question
	Can you describe the contents and details of the image? 질문 선택
	你能描述一下图片的内容和细节吗?
Apples	당면 Answer The image displays various fruits arranged in boxes at a market. There are
	hows filled with oranges, and one box contains green apples. A pole with a sign is inserted among the fruits, indicating the price of apples at "£1.50/kg." The sign is handwritten on a small chalkboard. The oranges are bright
	The sign is handwritten on a small chalkboard. The oranges are bright orange, while the apples are a vibrant green. There is a sticker visible on one of the apples, but he text on the sticker is not legible in the image.
	of the apples, but the text on the sticker is not legible in the image. 图片展示了市场上摆放在箱子里的各种水果。
	有装满橙子的箱子还有一个箱子里装着绿苹果。 一个带有标志的杆子插在水果中间,上面写着苹果的价格"E1.50/kg"。
	价格标签是手写在一个小黑板上的。橙子是鲜艳的橘色,而苹果则是鲜亮的绿色。 图片中可以看到一个苹果上有一个贴纸,但贴纸上的文字在图片中不清晰。
	장면그래프
	2. 질문 세트
	2. 글도 세드 질문
	지문 작업 가능여부 • 가능 불가능
	제작업 필요함목 🔄 없음 🗸 🗸
	Pass Fail
	승인 반려

(b) English-Korean dataset inspection procedure

Figure 22: It shows the workflow on the LabelON data review platform. Information about annotators is displayed in purple, Questions in sky blue, Answers in orange, Passed annotations in green, and Errors in red.