Online Concurrent Multi-Robot Coverage Path Planning

Ratijit Mitra¹ and Indranil Saha²

Abstract-Recently, centralized receding horizon online multi-robot coverage path planning algorithms have shown remarkable scalability in thoroughly exploring large, complex, unknown workspaces with many robots. In a horizon, the path planning and the path execution interleave, meaning when the path planning occurs for robots with no paths, the robots with outstanding paths do not execute, and subsequently, when the robots with new or outstanding paths execute to reach respective goals, path planning does not occur for those robots yet to get new paths, leading to wastage of both the robotic and the computation resources. As a remedy, we propose a centralized algorithm that is not horizon-based. It plans paths at any time for a subset of robots with no paths, i.e., who have reached their previously assigned goals, while the rest execute their outstanding paths, thereby enabling concurrent planning and execution. We formally prove that the proposed algorithm ensures complete coverage of an unknown workspace and analyze its time complexity. To demonstrate scalability, we evaluate our algorithm to cover eight large 2D grid benchmark workspaces with up to 512 aerial and ground robots, respectively. A comparison with a state-of-the-art horizon-based algorithm shows its superiority in completing the coverage with up to $1.6 \times$ speedup. For validation, we perform ROS + Gazebo simulations in six 2D grid benchmark workspaces with 10 Quadcopters and TurtleBots, respectively. We also successfully conducted one outdoor experiment with three quadcopters and one indoor with two TurtleBots.

I. INTRODUCTION

Coverage Path Planning (CPP) determines conflict-free paths for a group of mobile robots so they can visit obstaclefree sections of a particular workspace to perform a given task. It has many indoor (e.g., cleaning[1] and industrial inspection[2]) and outdoor (e.g., precision agriculture[3], surveying[4], and disaster management[5]) applications. A CPP algorithm is also known as a Coverage Planner (CP), and its primary objective is to ensure *complete* coverage, meaning the robots visit the entire obstacle-free section of the workspace. While a single robot (e.g., [6], [7], [8]) can cover a small workspace, it may take too long to cover a large workspace. Multiple robots (e.g., [9], [10], [11], [12], [13], [14]) can cover a large workspace faster if the CP distributes the workload fairly among the robots. However, designing a CP that can supervise many robots efficiently is challenging.

We call a CP *offline* if the workspace is *known*, i.e., the CP knows the obstacle placements beforehand (e.g., [15], [16], [17]). So, it finds the robots' paths all at once. In contrast, we call a CP *online* if the workspace is *unknown*, i.e., the CP has no prior knowledge about the obstacle placements (e.g., [18], [19], [20], [21]). So, it runs numerous iterations

to cover the workspace gradually. The robots send sensed data, acquired through attached sensors, about the explored workspace sections to the CP in each iteration, and the CP finds subpaths that the robots follow to visit obstacle-free sections not visited so far and explore more of the workspace.

We classify a CP as *centralized* (e.g., [18], [6], [7], [22], [8]), which runs in a server and solely obtains all the robots' paths, or *distributed* (e.g., [19], [23]), which runs in each robot as a local instance. These local instances *collaborate* among themselves to obtain individual paths. Recently, for large unknown workspaces, centralized *horizon*-based (e.g., [24], [22]) algorithm GAMRCPP [25] has shown its *scalability* in finding shorter length paths for many robots (up to 128) by exploiting the global state space, thereby completing the coverage faster than distributed algorithm BoB [23].

Centralized online multi-robot horizon-based CPs, like [22], [25], [26], in each horizon, attempts to plan paths for either all the robots (e.g., [22] and [25]) or a subset of robots (e.g., [26]), called *the participants*, who have entirely traversed their last planned paths. Therefore, the participants do not have any remaining paths to follow, demanding new paths from the CP. The rest (if any), called the nonparticipants, are yet to finish following their last planned paths, so they have remaining paths left to follow. Due to the interleaving of path planning (by the CP) and subsequently path following (by the robots) in each horizon of these CPs, they suffer from the wastage of robotic resources in two ways. When the CP replans the participants, the nonparticipants wait until the planning ends. Another, while the active participants (the participants for whom the CP has found the paths) and the non-participants of the current horizon follow their paths, the *inactive participants* wait for reconsideration by the CP in the next horizon till the path following is over. The latter is also a waste of computation resources.

In this paper, we design a centralized online multi-robot non-horizon-based CP, where planning and execution of paths happen in *parallel*. It makes the CP design extremely challenging because while planning the participants' conflictfree paths on demand, it must accurately infer the remaining paths of the non-participants. The proposed CP *timestamps* the active participants' paths with a *discrete global clock* value, meaning the active participants must follow respective paths from that time point. Hence, path execution happens in *sync* with the global clock. However, path planning happens anytime if there is a participant. Thus, the CP enables overlapping path planning with path execution, significantly reducing the time required to complete the coverage with hundreds of robots.

¹Ratijit Mitra and ²Indranil Saha are with the Department of Computer Science and Engineering, Indian Institute of Technology Kanpur, Uttar Pradesh - 208016, India {ratijit, isaha}@iitk.ac.in

We formally prove that our CP ensures complete coverage of an unknown workspace and then analyze its time complexity. We evaluate our CP on eight large 2D grid benchmark workspaces with up to 512 aerial and ground robots, respectively. The results justify its scalability by outperforming the state-of-the-art OnDemCPP, which previously outperformed GAMRCPP, completing the coverage of large unknown workspaces faster with hundreds of robots. We validate the CP through ROS + Gazebo simulations on six 2D grid benchmark workspaces with 10 aerial and ground robots, respectively. Moreover, we perform two experiments with real robots - One outdoor experiment with three quadcopters and another indoor with two TurtleBots.

II. PROBLEM

A. Preliminaries

Let \mathbb{R} and \mathbb{N} denote the set of real numbers and natural numbers, respectively, and \mathbb{N}_0 denotes the set $\mathbb{N} \cup \{0\}$. Also, for $m \in \mathbb{N}$, $[m] = \{n \in \mathbb{N} \mid n \le m\}$ and $[m]_0 = [m] \cup \{0\}$. The size of the countable set S is denoted by $|S| \in \mathbb{N}_0$. Furthermore, we denote the Boolean values $\{0, 1\}$ by \mathbb{B} .

1) Workspace: We consider an unknown 2D grid workspace W of size $X \times Y$, where $X, Y \in \mathbb{N}$ are its size along the x and the y axes, respectively. So, Wconsists of square-shaped equal-sized non-overlapping cells $\{(x, y) \mid x \in [X] \land y \in [Y]\}$. Some of these cells are obstaclefree (denoted by W_{free}), hence traversable. The rest are *fully* occupied with *static* obstacles (denoted by W_{obs}), hence not traversable. Note that W_{free} and W_{obs} are unknown initially, and $W = W_{free} \cup W_{obs}$ and $W_{free} \cap W_{obs} = \emptyset$. We assume that W_{free} is strongly connected.

2) Robots and their States: We employ a team of $R \in \mathbb{N}$ homogeneous failure-free robots, where each robot fits entirely within a cell. We denote the $i \in [R]$ -th robot by r^i and assume that the robots are *location-aware*. So, we denote the state of r^i at the $j \in \mathbb{N}_0$ -th discrete time step by s_0^i , which is a tuple of its location and possibly orientation in W. We define a function \mathcal{L} , which takes a state s as input and returns the corresponding location $\mathcal{L}(s) \in W$ as a tuple. Initially, the robots get randomly deployed at different cells in W_{free} , comprising the set of start states $S = \{s_0^i \mid i \in$ $[R] \wedge \mathcal{L}(s_0^i) \in W_{free} \wedge \forall j \neq i) \in [R] \ \mathcal{L}(s_0^i) \neq \mathcal{L}(s_0^j) \}.$ We also assume that each r^i is fitted with four rangefinders on all four sides to detect obstacles in those neighboring cells.

3) Motions and generated Paths: The robots have a set of motion primitives M to change their states in each time step. It contains a unique motion primitive Halt(H) to keep a state unchanged in the next step. Each motion primitive $\mu \in M$ is associated with some cost $cost(\mu) \in \mathbb{R}$ (e.g., distance traversed, energy consumed, etc.), but we assume that they all take the same $\tau \in \mathbb{R}$ amount of time for execution.

Initially, the path π^i of robot r^i contains its start state s_0^i . So, the *length* of π^i , denoted by $|\pi^i|$, is 0. When a sequence of motion primitives $(\mu_j \in M)_{j \in [\Lambda]}$ of length $\Lambda \in \mathbb{N}$ gets applied on s_0^i , it results in a Λ -length path π^i , i.e., $|\pi^i| = \Lambda$. Therefore, π^i contains a sequence of states of r^i s.t. $s^i_{i-1} \xrightarrow{\mu_j} s^i_i, \forall j \in [\Lambda]$. Note that we can make all the path lengths equal to Λ by suitably applying H motions at their ends. The resultant set of paths is $\Pi = \{\pi^i \mid i \in [R] \land |\pi^i| = \Lambda\}, \text{ where each } \pi^i \text{ satisfies the}$ following three conditions:

- 1) $\forall j \in [\Lambda]_0 \mathcal{L}(s_i^i) \in W_{free},$ [Avoid obstacles] 2) $\forall j \in [\Lambda]_0 \ \forall k \in [R] \setminus \{i\}$
- $\mathcal{L}(s_i^i) \neq \mathcal{L}(s_i^k),$ [Avert same cell collisions] 3) $\forall j \in [\Lambda] \ \forall k \in [R] \setminus \{i\}$ $\neg((\mathcal{L}(s_{j-1}^i) = \mathcal{L}(s_j^k)) \land (\mathcal{L}(s_j^i) = \mathcal{L}(s_{j-1}^k))).$

[Avert head-on collisions]

Further, we define the cost of a path π^i , denoted by $\texttt{cost}(\pi^i) \in \mathbb{R}, \text{ as the sum of its motions' costs, i.e.,}$ $\begin{array}{l} \cos \mathtt{t}(\pi^i) = \sum_{j \in [\Lambda]} \mathtt{cost}(\mu_j). \\ \textit{Example 1: To} \quad \text{illustrate using an example,} \end{array}$

we consider TurtleBot [27], which rotates around its axis and drives forward. So, the state of a TurtleBot is $= (x, y, \theta)$, where $(x, y) \in W$ is its location and S_i^i $\{East(E), West(W), North(N), South(S)\}$ is its θ \in orientation in W. The motions of a TurtleBot are M ={Halt(H), TurnRight(TR), TurnLeft(TL), MoveNext(MN)}, where TR and TL rotate a TurtleBot 90° clockwise and counterclockwise, respectively, and MN moves it to the next cell pointed by its orientation θ .

B. Problem Definition

Problem 1 (Complete Coverage Path Planning Problem): Formally, it is defined as a problem \mathcal{P}_{CPP} , which takes an unknown workspace W, a team of R robots with their start states S and motions M, and generates their obstacle avoiding and inter-robot collision averting paths Π to ensure each obstacle-free cell gets visited by at least one robot:

 $\Pi = \mathcal{P}_{CPP}(W, R, S, M) \text{ s.t. } \cup_{i \in [R]} \cup_{j \in [\Lambda]_0} \mathcal{L}(s_j^i) = W_{free}.$

III. CONCURRENT CPP FRAMEWORK

This section presents the proposed centralized concurrent CPP framework that makes a team of mobile robots cover an unknown workspace completely, whose size and boundary are only known to the CP and the robots.

To ensure space-time consistency of the robots' paths, the CP runs a global discrete clock $CLK \in \mathbb{N}_0$ that increments after each τ s (the motion primitive execution time) and the clocks at the robots are in sync with it using a clock synchronization protocol [28]. Each robot has its initial perception of the workspace, called *local view*, as the fitted rangefinders are range-limited. Initially, all the robots participate in planning, so they send their local views to the CP through *request* messages for paths. When the CP receives any request, it immediately updates the global view of the workspace using the local view. After receiving the intended number of requests, the CP uses the global view to generate paths, possibly of different lengths, for the participants. The participants for which the CP has found paths are said to be active while the rest are said to be inactive. The CP, while generating the paths, timestamps them with a particular CLK value, signifying the active participants must follow their respective path from that specified CLK value. Now, the CP simultaneously sends paths to those active participants

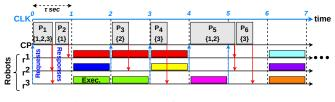


Fig. 1: Overview of concurrent CPP

through response messages. The robots that receive responses follow their respective paths from the timestamped CLK and update their local views accordingly. As a robot finishes following its path, it sends its updated local view to the CP. Upon receiving, first, the CP updates the global view, and then it begins the next planning round if some preset conditions are satisfied. At the end of any current planning round, the CP checks the preset conditions to begin the next planning round for inactive participants, new participants, or both. Thus, the path planning is on-demand, where the CP replans for the participants who have entirely traversed their previously planned paths but without modifying the non-participants' existing paths. And, the path following is synchronous w.r.t. CLK. Moreover, path planning for the participants can happen in *parallel* with the path execution by the non-participants, hence concurrent CPP. Note that the CP allows only one instance of planning round at a time, which can begin or end at any time.

Example 2: In Figure 1, we show a schematic diagram of the overall concurrent CPP framework for three robots in an arbitrary workspace. In the initial planning round P₁, the CP finds paths timestamped with 1 for participants r^2 and r^3 only. So, it begins P₂ for the inactive participant r^1 of P₁, whose path gets timestamped with 1 as well. When the CP replans r^2 in P₃, non-participants r^1 and r^3 follow their existing paths in parallel. The new path of r^2 (observe the new color) gets timestamped with 3. Similarly, it replans r^3 in P₄, whose path gets timestamped with 4. However, in P₅, by the time it ends replanning r^1 and r^2 , whose paths get timestamped with 6, it receives a new request from r^3 . So, it replans for r^3 in P₆, whose path gets timestamped with 6 also.

A. Data structures at CP

Let $I_{par} \subseteq [R]$ be the set of IDs of the robots participating in the coming planning round, and S be the set of their corresponding states. Also, let $\eta \in [R]_0$ be the number of participants needed to begin the coming planning round, which the CP sets *dynamically* after each planning round to replan for inactive participants or new participants. By T_{stop} , we denote an array of size R, where $T_{stop}[i] \in \mathbb{N}_0$ denotes the CLK value when r^i finishes following its latest path.

B. Overall Concurrent Coverage Path Planning

In this section, we explain the overall concurrent CPP in detail with the help of Algorithms 1 and 2. First, we explain Algorithm 1, which runs at each robot r^i . At the beginning, r^i initializes its local view $W^i = \langle W^i_u, W^i_o, W^i_a, W^i_c \rangle$ (line

// Create M _{req}
// Update M_{req}

1), where W_u^i , W_o^i , W_q^i , and W_c^i are the set of *unexplored* cells, obstacles (explored cells that are obstacle-occupied), goals (explored cells that are obstacle-free and yet to get visited), and covered (explored cells that are obstacle-free and have already been visited) cells, respectively. Next, it creates a request message M_{req} , containing its id *i*, current state s_0^i , and local view W^i (line 2). Then, it sends the M_{req} to the CP (line 4) and waits for the response message M_{res} to arrive (line 5). Upon arrival, it extracts its path σ^i and associated timestamp $T_{start} \in \mathbb{N}$ from the M_{res}, and starts following σ^i from T_{start} (line 6). While following, it uses its rangefinders to explore previously unexplored workspace cells and updates W^i accordingly. Finally, it reaches its goal $\mathcal{L}(s^i_{|\sigma^i|})$ corresponding to the state $s^i_{|\sigma^i|}$ when CLK becomes $T_{start} + |\sigma^i|$. So, it updates the M_{req} with $s^i_{|\sigma^i|}$ and W^i (line 7) and sends it to the CP in a while loop (lines 3-7).

Now, we explain ConCPP (Algorithm 2), which stands for **Con**current **CPP**. After initializing the required data structures (lines 1-4), the CP starts a *service* (lines 5-9) to receive requests from the robots in a *mutually exclusive* manner. When it receives a request M_{req} from r^i , it adds r^i 's ID *i* to I_{par} (line 6), current state s_0^i to *S* (line 7), and updates the global view *W* with r^i 's local view W^i (line 8) [26]. Thus, r^i becomes a participant in the coming planning round. Then, it invokes check_CPP_criteria (line 9) to check whether it can start a planning round.

In check_CPP_criteria (lines 10-23), the CP decides not only whether to start or skip a planning round but also whether to stop itself based on the current information about the workspace and the robots. First, the CP checks whether there are η participants, i.e., $|I_{par}| = \eta$ (line 11). If yes, it finds the goals W_q already assigned to the non-participants $[R] \setminus I_{par}$ (denoted by $\overline{I_{par}}$) in previous rounds (line 12). Formally, $W_g = \{\mathcal{L}(s^i_{|\pi^i|}) \mid i \in \overline{I_{par}} \land |\pi^i| > 0\}$, i.e., W_a contains the goals corresponding to the non-participants' last states in their full paths. Recall that the first state in a full path is the start state of the corresponding robot, which is not a goal by definition (line 2). As the CP cannot assign the participants to W_g , it checks whether there are unassigned goals, i.e., $W_g \setminus \widetilde{W_g}$ left in the workspace (line 13). If yes, it starts a planning round (lines 14-19). So, it takes a snapshot of the current information (lines 14-16) and invokes ConCPP_Round with the snapshot (line 19), which generates timestamped paths for the participants, leading to some unassigned goals. Notice that the CP invokes ConCPP_Round using a thread THD to simultaneously

Algorithm 2: ConCPP(R, S)

2 3	$\eta \leftarrow R$ // Intended number of participants $\Pi \leftarrow \{\pi^i \mid i \in [R]\}$ where $\pi^i \leftarrow s_0^i$		Function increment_eta (I): $T_{min} \leftarrow \min\{T_{stop}[i] \mid i \in I \land T_{stop}[i] > CLK\}$ for $i \in I$ do if $T_{stop}[i] = T_{min}$ then
	FLI / LI	28	$\eta \leftarrow \eta + 1$ // New participant to be
6		29	Function ConCPP_Round $(W^*, \widetilde{W_g}, I^*_{par}, S^*)$:
7	$S \leftarrow S \cup \{\texttt{M}_{\texttt{req}}.\texttt{state}\}$	30	$\langle \Sigma, T_{start} \rangle \leftarrow \texttt{ConCPPForPar}(W^*, \widetilde{W_g}, I_{par}^*, S^*, M, R, \Pi)$
8	$W \leftarrow \texttt{update_globalview}(\texttt{M}_{\texttt{req}}.\texttt{view})$	31	for $i \in I_{mar}^*$ do
9	check_CPP_criteria()	32	if $ \sigma^i > 0$ then // Active
10		33	$\zeta \leftarrow \texttt{dummy_path}(s_0^i, T_{start} - T_{stop}[i] - 1)$
11		34	$\pi^i \leftarrow \pi^i : \zeta : \sigma^i$ // Concatenation
12	$W_g \leftarrow \texttt{get_reserved_goals}(\overline{I_{par}}, \Pi)$	35	$T_{stop}[i] \leftarrow T_{start} + \sigma^i $
13	if $(W_g \setminus W_g) \neq \emptyset$ then // Start	36	else // Inactive
14	$W^* \leftarrow W$ // Take snapshot	37	$I_{par} \leftarrow I_{par} \cup \{i\}$
15	-par -par	38	$S \leftarrow S \cup \{s_0^i\}$
16		39	$\underline{\eta} \leftarrow \eta + 1$
17	P=r r, r	40	for $j\in\overline{I_{par}^{*}}$ do
18	$\eta \leftarrow 0$ \sim	41	if $T_{stop}[j] \leq CLK$ then
19	ind.concristound (VV, Vg, Ipar, S)	42	$\eta \leftarrow \eta + 1$ // New participant
20	else if $ I_{par} = R$ then // Stop (Coverage Complete)	43	if $\eta = 0$ then
21	exit ()	44	increment_eta ([R])
22	else // Skip		$\texttt{send_paths_to_active_participants}(I^*_{par}, \Sigma, T_{start})$
23	increment_eta (I_{par})	46	check_CPP_criteria()

receive new requests from some non-participants when the current planning round goes on for the participants. So, it resets I_{par} and S (line 17) to receive new requests and subsequently η (line 18) to prevent another planning round from starting until the current planning round ends. Otherwise, i.e., when there are no unassigned goals, the CP cannot plan for the participants. So, it checks whether all the robots are participants, i.e., $|I_{par}| = R$ (line 20). If yes, the CP stops (line 21) as it indicates complete coverage (proved in Theorem 1). Otherwise, the CP skips planning (lines 22-23) due to the unavailability of goals. Nevertheless, new goals (if any) get added to W_g when some non-participants send their requests after reaching their goals, thereby becoming participants. So, the CP needs to increment η for those non-participants by invoking increment_eta (line 23).

In increment_eta (lines 24-28), $T_{min} \in \mathbb{N}_0$ denotes the *CLK* when at least one non-participant becomes a participant (line 25). So, the **for** loop (lines 26-28) increments η by the number of non-participants that become participants at T_{min} , enabling the **if** condition (line 11) to get satisfied.

Example 3: In Figure 2, we show an example where the CP skips replanning a participant due to the unavailability of goals. Initially, all three robots r^1, r^2 , and r^3 participate. As there are no non-participants, $\widetilde{W}_g = \emptyset$. Moreover, $W_g \setminus \widetilde{W}_g \neq \emptyset$. So, the first round P₁ begins, where the CP finds paths, timestamped with 1, of lengths 3, 1, and 2, respectively. So, it updates T_{stop} accordingly and sets $\eta = 1$ because r^2 reaches its goal at CLK = 2, which is the earliest. When r^2 sends its updated request, the CP cannot start another round because the non-participants' reserved goals $\widetilde{W}_g = \{(1,2), (3,2)\}$ make $W_g \setminus \widetilde{W}_g = \emptyset$. So, the CP skips replanning r^2 (line 22 of Algorithm 2) and increments η to 2 because r^3 's request arrives at CLK = 3, which is now the earliest. When r^3 sends its updated request, a goal becomes available as $\widetilde{W}_g =$

$\{(1,2)\}$ make $W_g \setminus \widetilde{W_g} \neq \emptyset$. So, P₂ begins for r^2 and r^3 .

C. Coverage Path Planning in the current round

ConCPP_Round (lines 29-46) performs two tasks, viz., replanning the participants of the current round (line 30) and dynamically setting η for the next round (lines 31-44). First, the CP invokes ConCPPForPar (Algorithm 3, discussed in section III-D), which finds the paths $\Sigma = \{\sigma^i \mid i \in I_{par}^*\}$ timestamped with T_{start} for the participants I_{par}^* . These paths Σ must be collision-free w.r.t. the existing paths of the non-participants $\overline{I_{par}^*}$, which the CP checks from Π .

Next, the CP examines Σ (lines 31-39) to determine which participants are active (lines 32-35) and which are not (lines 36-39). If a participant r^i , where $i \in I_{par}^*$, is found active (i.e., $|\sigma^i| > 0$), the CP creates a *dummy* path ζ , containing $T_{start} - T_{stop}[i] - 1$ many s_0^i state (line 33) because r^i halts at s_0^i for $CLK \in \{(T_{stop}[i] + 1), \cdots, (T_{start} - 1)\}$ before starting to follow σ^i from T_{start} . Then, it updates r^i 's full path π^i with ζ and σ^i (line 34). It also updates $T_{stop}[i]$ (line 35) because after following σ^i from T_{start} , r^i reaches its goal at $T_{start} + |\sigma^i|$ and sends its updated request. In contrast, if r^i is found inactive, the CP adds r^i 's ID *i* to I_{par} , its state s_0^i to S, and increments η by 1 (lines 37-39) as it reattempts to find a path for r^i in the next round. Thus, inactive participants of the current round become participants in the next round.

As the current round goes on, a non-participant r^j , where $j \in \overline{I_{par}^*}$, sends its request to the CP if it reaches its goal recently, i.e., $T_{stop}[j] \leq CLK$. So, the CP increases η for planning their paths in the next round (lines 40-42). At this point (line 43), η remains 0 if all the participants I_{par}^* are found active (lines 32-35) and all the non-participants $\overline{I_{par}^*}$ (if any) are yet to reach their goals (the implicit **else** part of the **if** statement in line 41). So, the CP invokes increment_eta for all the robots (lines

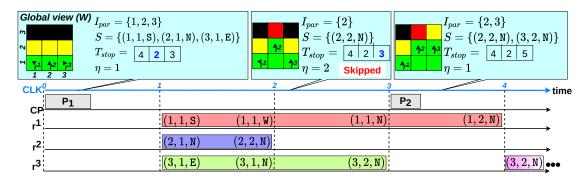


Fig. 2: Skip replanning the participants

1	Algorithm 3: ConCPPForPar $(W^*, \widetilde{W_g}, I^*_{par}, S^*, M, R, \Pi)$									
	Result: Participants' paths Σ with timestamp T_{start}									
1	$\langle \Gamma, \Phi \rangle \leftarrow \texttt{COPForPar}(W^*, \widetilde{W_g}, I^*_{par}, S^*, M)$									
2	$la \leftarrow 1$ // Number of $CL\dot{K}$ values to look-ahead									
3	while true do									
4	$t_{cur}^{start} \leftarrow \texttt{read_current_time}()$									
5	$T_{start} \leftarrow CLK + la$									
6	$\Sigma_{rem} \leftarrow \texttt{get_remaining_paths}(\overline{I_{par}^*}, \Pi, T_{start})$									
7	$\Sigma \leftarrow \texttt{CFPForPar}(\Gamma, \Phi, I^*_{par}, R, \Sigma_{rem})$									
8	if $CLK < T_{start}$ then break // Success									
9	else // Failure! So, Reattempt									
10	$t_{cur}^{end} \gets \texttt{read_current_time}()$									
11	$la \leftarrow 1 + \left[\left\lfloor \left\{ t_{cur}^{end} + \left(t_{cur}^{end} - t_{cur}^{start} \right) \right\} / \tau \right\rfloor - CLK \right]$									

44 and 24-28), which first determines T_{min} (line 25), the earliest CLK value when it will receive new requests, and subsequently sets η to the number of requests arriving at T_{min} (lines 26-28). In the penultimate step, the CP invokes send_paths_to_active_participants (line 45) that creates a response message M_{res} containing path σ^i and timestamp T_{start} for each active participant r^i , and subsequently sends that M_{res} to r^i .

Finally, the CP concludes the current round by invoking check_CPP_criteria (line 46), which checks whether it can start the next round to plan paths for the inactive participants of the current round (lines 36-39), the new participants (lines 40-42), or both. Lines 31-46 constitute a critical section as the CP updates I_{par} , S, and η .

Example 4: In Example 2, the CP calls increment_eta (line 44 of Algorithm 2) in $P_{2-4, 6}$ but not in P_1 and P_5 . In P_1 , the CP finds participant r^1 inactive (line 39) and during P_5 it receives a request from non-participant r^3 (line 42).

D. Coverage Path Planning for the Participants

ConCPPForPar (Algorithm 3) finds the participants' paths Σ with timestamp T_{start} in two steps, viz., *cost-optimal path* finding (line 1) and *collision-free path* finding (lines 2-11). It is based on Algorithm 3 of [26], which finds only Σ while keeping the non-participants' existing paths **intact**.

1) Cost-optimal Paths: In the current round, let R^* be the number of participants, i.e., $R^* = |I_{par}^*| = |S^*|$ and G^* be the number of unassigned goals, i.e., $G^* = |W_g^* \setminus \widetilde{W_g}|$. So, the CP finds an assignment Γ using the Hungarian algorithm [29] to cost-optimally assign the participants I_{par}^* to the unassigned goals having IDs $[G^*]$. Formally, $\Gamma: I_{par}^* \to [G^*] \cup \{\text{NULL}\}$, where $\Gamma[i]$ denotes the goal ID assigned to a participant r^i . Note that $\Gamma[i]$ can be NULL, e.g., when $R^* > G^*$. Such a participant is said to be *inactive*, whose optimal path φ^i only contains its current state s_0^i . Otherwise, it is said to be *active*. Therefore, its optimal path φ^i leads r^i from its current state s_0^i to the goal having id $\Gamma[i]$ using motions M. Such a path φ^i passes through some cells in $W_c^* \cup W_g^*$ but avoids cells in $W_o^* \cup W_u^*$. We denote the set of participants' optimal paths by $\Phi = \{\varphi^i \mid i \in I_{par}^*\}$.

2) Collision-free Paths: The participants' optimal paths in Φ are not necessarily collision-free, meaning a participant r^i , where $i \in I_{par}^*$, may collide with another participant r^j , $j \neq i \in I_{par}^*$ or a non-participant r^k , where $k \in \overline{I_{par}^*}$. So, the CP must make the participants' paths collision-free. Moreover, it must find the timestamp T_{start} of those collision-free paths. So, first, the CP sets T_{start} (line 5) to be the next CLK value using a look-ahead $la \in \mathbb{N}$ (line 2).

Next, the CP precisely computes the remaining paths $\Sigma_{rem} = \{\sigma_{rem}^k \mid k \in \overline{I_{par}^*}\}$ of the non-participants starting from T_{start} (line 6) using the following Equation 1.

$$\sigma_{rem}^{k} = \begin{cases} s_{|\pi^{k}|}^{k}, & \text{if } |\pi^{k}| \leq T_{start} \\ s_{T_{start}}^{k} & \cdots & s_{|\pi^{k}|}^{k}, & \text{otherwise.} \end{cases}$$
(1)

The remaining path σ_{rem}^k of a non-participant r^k , where $k \in \overline{I_{par}^*}$, contains the last state of r^k in its full path π^k if r^k reaches its goal by T_{start} . Otherwise, σ_{rem}^k contains the remaining part of π^k , which r^k is yet to traverse from T_{start} .

Now, the CP invokes CFPForPar, which uses the idea of *Prioritized Planning* to generate the collision-free paths Σ for the participants I_{par}^* without altering the remaining paths Σ_{rem} for the non-participants $\overline{I_{par}^*}$. It is a two-step procedure. In the first step, it *dynamically* prioritizes the participants based on their movement constraints in Φ . For example, if the start location $\mathcal{L}(s_0^i)$ of a participant r^i is on the path φ^j of another participant r^j , then r^i must depart from its start location before r^j gets past that location. Similarly, if the goal location $\mathcal{L}(s_{|\varphi^i|}^i)$ of r^i is on φ^j of r^j , then r^j must get past that goal location before r^i arrives at that location. The non-participants implicitly have higher priorities than the participants, as the CP does not change Σ_{rem} . In the last step, it *offsets* the participants' paths by prefixing them with Halt(H) moves in order of their priority to avoid collision with higher priority robots. When a collision between a participant and a non-participant becomes inevitable, it inactivates the participant and returns to the first step. Otherwise, the offsetting step succeeds, and the participants' paths Σ become collision-free. In the worst case, all the participants may get inactivated to avoid collisions with the non-participants during offsetting (see Example 5).

Example 5: Figure 3 shows an example where only robots r^1 and r^2 participate in the planning round P₂. So, the CP finds their optimal paths φ^1 and φ^2 , leading them to goals g^1 and g^2 , respectively. Participant r^2 has higher priority than r^1 as r^2 's start location is on φ^1 , meaning r^2 must leave its start location before r^1 passes through that location. During offsetting, first, the CP inactivates r^2 because non-participant r^3 's remaining path σ^3_{rem} blocks φ^2 . Subsequently, the CP inactivates r^1 now blocks φ^1 .

As the CP timestamps Σ with T_{start} , an active participant r^i must start following its path σ^i from T_{start} . Put differently, r^i must receive σ^i from the CP before CLK becomes T_{start} (line 8). Otherwise, the CP reactively updates la (lines 4 and 9-11) to reattempt with a new T_{start} (line 5).

Example 6: In Figure 4, we show an example where the CP sets T_{start} to 2 at the beginning of the collision-free pathfinding. As it finishes the computation, CLK is already 2. Hence, the participants' paths Σ become space-time inconsistent, which the CP cannot send to the participants. So, it updates la to 3, sets T_{start} to 5, and reattempts. Now, the CP succeeds in finishing the computation on time.

IV. THEORETICAL ANALYSIS

In this section, first, we formally prove that ConCPP guarantees complete coverage of the unknown workspace W. Then, we analyze its time complexity.

A. Proof of Complete Coverage

First, we give the outline of the proof. Horizon-based CP [25], in each horizon, replans all the robots and guarantees that at least one robot remains active to visit its goal, which we mention in Lemma 1. Another horizon-based CP [26], in each horizon, replans for only a subset of robots (the participants) on demand. Therefore, in a horizon, if all the robots are participants, i.e., $R^* = R$, the latter idea becomes equivalent to the former, which we acknowledge in Lemma 2. As our CP builds upon the on-demand replanning approach of [26], in Lemma 3, we establish the fact that in a round, if all the robots are participants, there is at least one active participant to visit its goal. To prove incremental coverage, in Lemma 4, we establish that rounds where all the robots are participants occur always eventually. Finally, in Theorem 1, we prove that the incremental coverage eventually leads to complete coverage of W when ConCPP terminates.

Lemma 1 (Lemma 4.3 in [25]): GAMRCPP_Horizon ensures that at least one goal gets visited in each horizon.

Lemma 2 (Lemma 2 in [26]): CPPForPar GAMRCPP_Horizon if $R^* = R$.

Lemma 3: In a round, ConCPPForPar \equiv CPPForPar if all the robots are participants.

Proof: The difference between ConCPPForPar (Algorithm 3) and CPPForPar (Algorithm 3 in [26]) is that in ConCPPForPar, CFPForPar (line 7) is in a while loop (lines 3-11). In a round, no non-participants exist if all the robots are participants, i.e., $R^* = R$. So, the non-participants' remaining paths $\Sigma_{rem} = \emptyset$ (line 6). As explained in Section III-D.2, this while loop iterates at most twice to find the participants' collision-free paths Σ , additionally the timestamp T_{start} (lines 7-8). Thus, ConCPPForPar outputs the same Σ as CPPForPar does if $R^* = R$. Hence, ConCPPForPar \equiv CPPForPar if all the robots are participants.

Lemma 4: Always eventually, there will be a round with all the robots as participants.

Proof: Initially, the number of intended participants $\eta = R$ (line 2 in Algorithm 2). So, in the initial round, all the robots are participants, i.e., $R^* = R$ trivially (line 11). Before the CP invokes ConCPP_Round (line 19), the CP resets η (line 18) to reinitialize it at the end of the planning round for replanning inactive participants in the next planning round (line 39). In the worst case, by Lemma 3, 2, and 1, ConCPPForPar finds exactly one participant active in Σ (line 30), thereby reinitializing $\eta = R - 1$ (line 39) for replanning R-1 inactive participants in the next planning round (lines 46 and 11). Moreover, in the worst case, due to the unavailability of unassigned goals, i.e., $W_q \setminus W_q = \emptyset$ (line 13), the CP skips replanning R-1 participants, invoking increment_eta (line 23) and making $\eta = R$ again, thereby, the only active participant of the previous round also becomes a participant after reaching its goal and sending its updated Mreq (lines 5-9). Thus, all the robots become participants again, making $R^* = R$ (line 11). Hence, always eventually, there will be a round with all the robots as participants.

Theorem 1: ConCPP eventually stops, and when it stops, it ensures complete coverage of W.

Proof: All the robots are initially participants, i.e., $R^* = R$ (lines 2 and 11 in Algorithm 2). So, there are no non-participants, thereby their assigned goals $W_q = \emptyset$ (line 12). Now, if there are no goals, i.e., $W_q = \emptyset$, it falsifies the if condition in line 13 and satisfies the if condition in line 20; hence the CP stops. Otherwise, the CP invokes ConCPP_Round (line 19), which by Lemma 3, 2, and 1, finds at least one participant active in Σ (line 30). So, while following its path, an active participant explores the unexplored cells W_{μ} into either obstacles W_{ρ} or goals W_{q} (if any) as W_{free} is strongly connected, eventually covering its goal into W_c . Thus, W_c increases. By Lemma 4, always eventually, this planning round keeps occurring, where all the robots are participants, meaning $R^* = R$ and $W_q = \emptyset$. Now, if $W_q = \emptyset$, the CP stops, which entails $W_c = W_{free}$. Otherwise, the CP invokes ConCPP_Round.

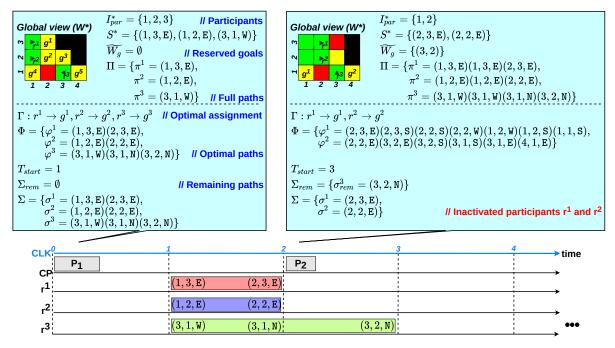


Fig. 3: Generating collision-free paths

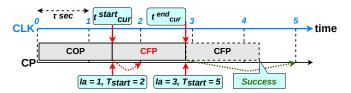


Fig. 4: Reattempt to find the participants' collision-free paths

B. Time Complexity Analysis

We now analyze the time complexity of ConCPP.

Lemma 5 (Lemma 4 of [26]): The function CFPForPar takes $\mathcal{O}(R^3)$.

Lemma 6: The function COPForPar takes $\mathcal{O}(|W|^3)$.

Proof: Please refer to Lemma 5 of [26]. *Lemma 7:* The function ConCPPForPar takes $\mathcal{O}(|W|^3)$.

Proof: Finding the remaining paths Σ_{rem} of the nonparticipants $\overline{I_{par}^*}$ from Π (line 6 in Algorithm 3) takes $\mathcal{O}(R - R^*)$. By Lemma 5, CFPForPar (line 7) takes $\mathcal{O}(R^3)$. The rest of the body of the **while** loop (lines 3-11) takes $\mathcal{O}(1)$. Furthermore, this loop iterates at most twice, as explained in Section III-D.2. So, this loop takes total $\mathcal{O}(2 \cdot ((R - R^*) + R^3 + 1))$, which is $\mathcal{O}(R^3)$ as $R^* = \mathcal{O}(R)$. Now, by Lemma 6, COPForPar (line 1) takes $\mathcal{O}(|W|^3)$. Also, initialization of la (line 2) takes $\mathcal{O}(1)$. Hence, ConCPPForPar total takes $\mathcal{O}(|W|^3 + 1 + R^3)$, which is $\mathcal{O}(|W|^3)$ as $R = \mathcal{O}(|W|)$.

Lemma 8: The function increment_eta takes $\mathcal{O}(R)$.

Proof: The body of the **for** loop (lines 26-28 in Algorithm 2) takes $\mathcal{O}(1)$ and the loop iterates at most |I| times. So, this loop total takes $\mathcal{O}(|I|)$. Similarly, determining T_{min} (line 25) takes $\mathcal{O}(|I|)$. So, increment_eta total

takes $\mathcal{O}(|I|)$, which is $\mathcal{O}(R)$ as $|I| = \mathcal{O}(R)$. *Lemma 9:* The function check_CPP_criteria takes $\mathcal{O}(|W|)$.

Proof: By Lemma 8, increment_eta (line 23 in Algorithm 2) takes $\mathcal{O}(R)$. Likewise, checking whether all the robots are participants (line 20) takes $\mathcal{O}(R^*)$. So, the **if-else** block (lines 20-23) takes $\mathcal{O}(R^* + (1+R))$, which is $\mathcal{O}(R)$ as $R^* = \mathcal{O}(R)$. Now, taking a snapshot of W (line 14) takes $\mathcal{O}(|W|)$. Also, taking snapshots of I_{par} and S (lines 15-16) take $\mathcal{O}(R^*)$ each. The rest of the body of the **if** block (lines 14-19) takes $\mathcal{O}(1)$. So, the body of this block total takes $\mathcal{O}(|W| + R^* + 1)$. Next, checking whether there exists any unassigned goal (line 13) takes $\mathcal{O}(|W|)$. Therefore, the **if-else if-else** block (lines 13-23) total takes $O(|W| + ((|W| + R^* + 1) + R))$, which is $\mathcal{O}(|W|+R)$. Next, computing the reserved goals W_q for the non-participants $\overline{I_{par}}$ from Π (line 12) takes $\mathcal{O}(R-R^*)$ and checking whether there are η participants (line 11) takes $\mathcal{O}(R^*)$. Hence, check_CPP_criteria total takes $O(R^* + ((R - R^*) + (|W| + R)))$, which is O(|W|). Lemma 10: The function ConCPP_Round takes $\mathcal{O}(|W|^3).$

Proof: By Lemma 7, ConCPPForPar (line 30) takes $\mathcal{O}(|W|^3)$. The body of the first **for** loop (lines 31-39) takes $\mathcal{O}(1)$, and it iterates R^* times. So, this loop total takes $\mathcal{O}(R^*)$. Similarly, the body of the second **for** loop (lines 40-42) takes $\mathcal{O}(1)$, and it iterates $R - R^*$ times. So, this loop total takes $\mathcal{O}(R)$, and it iterates $R - R^*$ times. So, this loop total takes $\mathcal{O}(R)$. Next, parallelly sending timestamped paths to the active participants (line 45) takes $\mathcal{O}(1)$. Finally, by Lemma 9, check_CPP_criteria (line 46) takes $\mathcal{O}(|W|)$. Hence, ConCPP_Round total takes $\mathcal{O}(|W|)^3 + R^* + (R - R^*) + R + (R - R^*) + (R - R^*)$

1 + |W|, which is $O(|W|^3)$.

Lemma 11: The function receive_localview takes $\mathcal{O}(|W|^2)$.

Proof: Adding a participant's id to I_{par} (line 6 in Algorithm 2) and state to S (line 7) take $\mathcal{O}(1)$ each. Also, updating the global view W with the participant's local view W^i (line 8) takes $\mathcal{O}(|W|^2)$ (please refer to Theorem 2 of [26]). By Lemma 9, check_CPP_criteria (line 9) takes $\mathcal{O}(|W|)$. Hence, receive_localview total takes $\mathcal{O}(1 + |W|^2 + |W|)$, which is $\mathcal{O}(|W|^2)$.

Theorem 2: Time complexity of ConCPP is $\mathcal{O}(|W|^4)$.

Proof: The initialization block (lines 1-4 in Algorithm 2) takes $\mathcal{O}(R)$. In the worst case, by Lemma 4, a planning round where all the robots participate keeps exactly one participant active and the rest inactive. So, that active participant follows its path, reaches its goal, and then sends its updated request to receive_localview (line 5), which by Lemma 11, takes $\mathcal{O}(|W|^2)$. Additionally, ConCPP_Round gets invoked (line 19), which by Lemma 10, takes $\mathcal{O}(|W|^3)$. Overall it needs $\mathcal{O}(|W_g|)$ such rounds, amounting to total $\mathcal{O}(R + (|W_g| \cdot (|W|^2 + |W|^3)))$, which is $\mathcal{O}(|W|^4)$ as $|W_g| = \mathcal{O}(|W|)$.

V. EVALUATION

A. Implementation and Experimental Setup

We implement Robot (Algorithm 1) and ConCPP (Algorithm 2) in a common ROS [30] C++ package, which runs in a workstation having Intel[®] Xeon[®] Gold 6226R Processor and 48 GB of RAM, and running Ubuntu 22.04.4 LTS OS.

1) Workspaces for experimentation: We consider eight large 2D grid benchmark workspaces of varying size and *obstacle density* from [31].

2) *Robots for experimentation:* We consider multiple TurtleBots [27] (introduced before) to cover four of the workspaces and Quadcopters (introduced below) for the rest.

Example 7: The state of a quadcopter is $s_j^i = (x, y) \in W$, which is its location in W. So, its set of motions is $M = \{ \texttt{Halt}(\texttt{H}), \texttt{MoveEast}(\texttt{ME}), \texttt{MoveNorth}(\texttt{MN}), \texttt{MoveWest}(\texttt{MW}), \texttt{MoveSouth}(\texttt{MS}) \}$, where ME moves it to the neighboring cell east of the current cell. Likewise, we define MN, MW and MS.

For each experiment, we *incrementally* deploy $R \in \{128, 256, 512\}$ robots and repeat 10 times with different random initial deployments to report their mean in performance metrics. We take a robot's path cost as the number of moves performed, where each takes $\tau = 1$ s for execution.

3) Performance metrics: We consider the mission time (T_m) as the performance metric to compare proposed ConCPP with OnDemCPP, which is horizon-based, i.e., in each horizon, the path planning and the path following interleave. So, in OnDemCPP, $T_m = T_c + T_p$, where T_c and T_p are the total computation time and the total path following time, respectively, across all horizons. Note that $T_p = \Lambda \times \tau$, where Λ is the path length, which is equal for all the robots. However, both can overlap in an interval (duration between consecutive CLK values) in ConCPP. Hence, in ConCPP, T_m is the duration from the beginning till complete coverage gets attained, where T_c is the total computation time across

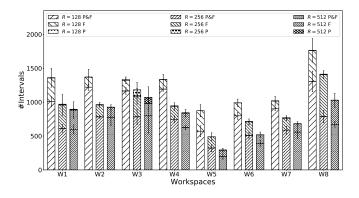


Fig. 5: Decomposition of #Intervals

all rounds and Λ is the final CLK value when the coverage gets completed.

B. Results and Analysis

We show the experimental results in Table I, where we list the workspaces in increasing order of *the number of obstaclefree cells* ($|W_{free}|$) for each type of robot.

1) Achievement in parallelizing path planning and path following: In Figure 5, we show the decomposition of the number of intervals (i.e., the final CLK value) needed to attain the complete coverage into the number of intervals where both path planning and path following happened, only path following happened, and only path planning happened, which we abbreviate as **P&F**, **F**, and **P**, respectively. It shows the power of the proposed approach, parallelizing the path planning with the path following in 55-89% of the intervals. Further, it shows that #Intervals decreases as the number of robots (*R*) increases, completing the coverage faster.

2) Performance of ConCPPForPar (Algorithm 3): The CP invokes ConCPPForPar in each round (line 30 in Algorithm 2) to find the participants' timestamped paths. As R increases, both the number of participants per round R^* (fourth column in Table I) and the number of nonparticipants per round $R - R^*$ increase. So, Figure 6 shows that the mean computation time per round (μ_c), comprising of the mean cost-optimal path finding time (μ_{COP}) and the mean collision-free path finding time (μ_{CFP}), also increases. Recall that the CP spends μ_{COP} in COPForPar and μ_{CFP} in CFPForPar (lines 1 and 7, respectively, in Algorithm 3). Moreover, COPForPar is independent of the timestamp T_{start} but CFPForPar is not as the nonparticipants remaining paths Σ_{rem} depend on T_{start} (line 6). As μ_{CFP} increases with R, Figure 7 shows that CFPForPar fails to find the participants' collision-free paths Σ on time in merely 0 - 8% of the rounds (line 9). Therefore, the CP reattempts to find Σ in the second iteration of the while loop (lines 3-11). Note that #Rounds decreases with R as more robots complete the coverage faster. Also, the CP runs these rounds in P&F and P intervals. Moreover, #Rounds can be greater than #Intervals as the CP can sequentially run multiple rounds on demand in an interval, as explained in Example 2.

TABLE I: Experimental results

				R^*		T_c (s)		T_c^{ol} (s)	s) T_p (s)		T_p (s)		T_p (s)		$T_{non-Halt}$ (s)		T_m (s)		Mission
M	Workspace		R	OnDemCPP	ConCPP	OnDemCPP	ConCPP	ConCPP	OnDemCPP	ConCPP	OnDemCPP	ConCPP	OnDemCPP	ConCPP	Speed Up				
Quadcopter	W1: w_woundedcoast $578 \times 642 (34, 020)$	Ç.	128 256 512	$\begin{array}{c} 80.4 \pm 3.8 \\ 170.7 \pm 5.7 \\ 361.5 \pm 9.7 \end{array}$	$\begin{array}{rrrr} 33.8 \pm & 3.0 \\ 82.6 \pm & 5.3 \\ 233.9 \pm 13.2 \end{array}$	$\begin{array}{rrr} 410.1 \pm & 58.4 \\ 579.2 \pm 150.2 \\ 639.5 \pm 168.6 \end{array}$	$\begin{array}{c} 265.3 \pm 40.6 \\ 344.2 \pm 53.7 \\ 512.8 \pm 61.2 \end{array}$	$\begin{array}{c} 264.4 \pm 40.6 \\ 340.9 \pm 54.0 \\ 506.1 \pm 60.8 \end{array}$	$\begin{array}{c} 1042.0\pm149.5\\ 804.2\pm250.9\\ 557.2\pm138.9 \end{array}$	$\begin{array}{r} 1358.0\pm135.2\\ 962.0\pm197.7\\ 891.0\pm183.1 \end{array}$	$\begin{array}{r} 554.5 \pm 46.3 \\ 291.9 \pm 52.1 \\ 153.0 \pm 19.8 \end{array}$	$\begin{array}{c} 610.5 \pm 56.6 \\ 310.9 \pm 31.5 \\ 206.2 \pm 33.3 \end{array}$	$\begin{array}{c} 1452.1 \pm 167.1 \\ 1383.4 \pm 383.0 \\ 1196.7 \pm 255.4 \end{array}$	$\begin{array}{c} 1358.2\pm135.2\\ 962.1\pm197.7\\ 891.0\pm183.1 \end{array}$	1.1 1.4 1.3				
	W2: Paris_1_256 256 × 256 (47, 240)		128 256 512	$\begin{array}{c} 81.3\pm2.6\\ 157.2\pm3.7\\ 335.6\pm7.0 \end{array}$	$\begin{array}{rrrr} 30.3 \pm & 1.8 \\ 62.6 \pm & 1.7 \\ 194.4 \pm & 13.4 \end{array}$	$\begin{array}{rrrr} 332.5 \pm & 37.8 \\ 618.5 \pm & 79.6 \\ 992.2 \pm 113.6 \end{array}$	$\begin{array}{rrrr} 222.3 \pm & 23.7 \\ 363.3 \pm & 15.3 \\ 658.0 \pm & 139.1 \end{array}$	$\begin{array}{r} 222.2 \pm \ 23.7 \\ 362.9 \pm \ 15.5 \\ 657.2 \pm \ 139.3 \end{array}$	$\begin{array}{rrr} 962.6\pm100.8\\ 656.2\pm49.4\\ 455.7\pm50.1\end{array}$	$\begin{array}{r} 1371.6 \pm 149.4 \\ 965.8 \pm 24.9 \\ 929.0 \pm 146.5 \end{array}$	$\begin{array}{r} 664.3 \pm 41.0 \\ 383.1 \pm 8.7 \\ 208.5 \pm 13.1 \end{array}$	$\begin{array}{r} 696.5 \pm 39.6 \\ 399.5 \pm 3.2 \\ 258.3 \pm 18.0 \end{array}$	$\begin{array}{c} 1295.1 \pm 118.8 \\ 1274.7 \pm 110.8 \\ 1447.9 \pm 117.1 \end{array}$	$\begin{array}{r} 1371.7 \pm 149.4 \\ 965.9 \pm 24.9 \\ 929.1 \pm 146.6 \end{array}$	0.9 1.3 1.6				
	W3: Berlin_1_256 256 × 256 (47, 540)		128 256 512	$\begin{array}{r} 83.2 \pm \ 2.5 \\ 167.4 \pm 12.1 \\ 365.2 \pm 34.5 \end{array}$	$\begin{array}{r} 31.9\pm1.7\\ 80.8\pm23.1\\ 259.8\pm87.4 \end{array}$	$\begin{array}{rrrr} 296.2 \pm & 17.2 \\ 598.9 \pm & 69.8 \\ 947.8 \pm & 115.1 \end{array}$	$\begin{array}{r} 225.4 \pm \ 12.1 \\ 417.9 \pm \ 96.2 \\ 713.8 \pm \ 280.3 \end{array}$	$\begin{array}{rrrr} 224.0 \pm & 13.1 \\ 371.1 \pm & 35.8 \\ 637.5 \pm & 159.5 \end{array}$	$\begin{array}{rrrr} 898.2 \pm & 63.9 \\ 669.6 \pm & 48.9 \\ 524.9 \pm 140.0 \end{array}$	$\begin{array}{rrr} 1334.0 \pm & 49.1 \\ 1186.8 \pm 275.0 \\ 1075.6 \pm 381.5 \end{array}$	$\begin{array}{r} 625.2\pm25.1\\ 368.5\pm13.3\\ 200.0\pm7.2 \end{array}$	$\begin{array}{c} 658.4 \pm 30.3 \\ 389.1 \pm 19.1 \\ 232.7 \pm 13.1 \end{array}$	$\begin{array}{r} 1194.4 \pm \ \ 65.0 \\ 1268.5 \pm 103.3 \\ 1472.7 \pm 238.9 \end{array}$	$\begin{array}{rrr} 1334.1 \pm & 49.1 \\ 1186.9 \pm 275.0 \\ 1075.7 \pm 381.5 \end{array}$	0.9 1.1 1.4				
	W4: Boston_0_256 256 × 256 (47, 768)	W	128 256 512	$\begin{array}{c} 79.6 \pm 4.5 \\ 157.8 \pm 9.3 \\ 345.3 \pm 7.7 \end{array}$	$\begin{array}{rrrr} 30.8 \pm & 0.8 \\ 66.9 \pm & 4.3 \\ 187.0 \pm & 10.2 \end{array}$	$\begin{array}{rrrr} 313.3 \pm & 30.1 \\ 531.7 \pm & 61.2 \\ 718.1 \pm & 119.3 \end{array}$	$\begin{array}{c} 217.8\pm12.4\\ 339.8\pm37.9\\ 501.8\pm34.1 \end{array}$	$\begin{array}{c} 217.6 \pm 12.4 \\ 338.2 \pm 38.4 \\ 499.0 \pm 34.6 \end{array}$	$\begin{array}{rrrr} 928.0\pm100.6\\ 625.9\pm46.9\\ 428.7\pm69.2 \end{array}$	$\begin{array}{rrrr} 1334.8\pm102.1\\ 949.8\pm29.7\\ 847.6\pm58.4\end{array}$	$\begin{array}{c} 665.3 \pm 47.8 \\ 373.8 \pm 29.9 \\ 191.9 \pm 15.7 \end{array}$	$\begin{array}{r} 681.8 \pm 34.0 \\ 382.1 \pm 30.7 \\ 222.4 \pm 8.2 \end{array}$	$\begin{array}{c} 1241.3 \pm 116.3 \\ 1157.6 \pm 92.4 \\ 1146.8 \pm 182.2 \end{array}$	$\begin{array}{rrrr} 1334.9\pm102.1\\ 949.9\pm29.7\\ 847.7\pm58.4\end{array}$	0.9 1.2 1.4				
TurtleBot	W5: maze-128-128-2 128 × 128 (10, 858)		128 256 512	$\begin{array}{c} 75.5\pm7.4\\ 174.7\pm7.5\\ 378.4\pm6.8 \end{array}$	$\begin{array}{rrr} 47.8 \pm & 8.6 \\ 111.6 \pm 14.7 \\ 301.8 \pm 35.8 \end{array}$	$\begin{array}{c} 76.8 \pm 19.8 \\ 97.5 \pm 16.9 \\ 155.5 \pm 23.9 \end{array}$	$\begin{array}{c} 50.1 \pm 12.2 \\ 85.4 \pm 24.5 \\ 156.1 \pm 40.4 \end{array}$	$\begin{array}{c} 50.0 \pm 12.2 \\ 85.3 \pm 24.5 \\ 155.5 \pm 40.3 \end{array}$	$\begin{array}{r} 791.5 \pm 202.1 \\ 417.6 \pm 97.4 \\ 224.3 \pm 32.1 \end{array}$	$\begin{array}{r} 874.6 \pm 89.7 \\ 489.8 \pm 71.4 \\ 293.4 \pm 55.7 \end{array}$	$\begin{array}{r} 281.6 \pm 46.7 \\ 122.7 \pm 16.4 \\ 58.3 \pm 3.3 \end{array}$	$\begin{array}{r} 294.8 \pm 14.0 \\ 144.8 \pm \ 9.8 \\ 65.2 \pm \ 5.5 \end{array}$	$\begin{array}{r} 868.3 \pm 217.7 \\ 515.1 \pm 113.7 \\ 379.8 \pm 54.1 \end{array}$	$\begin{array}{r} 874.7 \pm 89.7 \\ 489.9 \pm 71.4 \\ 293.5 \pm 55.7 \end{array}$	0.9 1.1 1.3				
	W6: den520d 257 × 256 (28, 178)		128 256 512	$\begin{array}{c} 71.9 \pm 3.2 \\ 153.8 \pm 3.7 \\ 331.1 \pm 6.6 \end{array}$	$\begin{array}{rrrr} 31.4 \pm & 2.6 \\ 68.0 \pm & 2.2 \\ 200.4 \pm 18.9 \end{array}$	$\begin{array}{c} 191.5 \pm 17.7 \\ 307.6 \pm 63.1 \\ 384.9 \pm 29.2 \end{array}$	$\begin{array}{c} 133.6 \pm 24.8 \\ 217.0 \pm 36.2 \\ 292.7 \pm 39.5 \end{array}$	$\begin{array}{c} 133.6 \pm 24.8 \\ 216.4 \pm 36.3 \\ 292.2 \pm 39.4 \end{array}$	$\begin{array}{r} 773.1 \pm 106.9 \\ 506.4 \pm 57.4 \\ 398.6 \pm 37.9 \end{array}$	$\begin{array}{r} 991.0 \pm 96.4 \\ 715.8 \pm 37.9 \\ 519.4 \pm 40.9 \end{array}$	$\begin{array}{r} 486.9 \pm 36.6 \\ 259.3 \pm 11.3 \\ 145.6 \pm \ 6.1 \end{array}$	$\begin{array}{r} 494.6 \pm 42.2 \\ 291.0 \pm 25.4 \\ 167.0 \pm 8.4 \end{array}$	$\begin{array}{r} 964.6 \pm 117.7 \\ 814.0 \pm 103.4 \\ 783.5 \pm 51.7 \end{array}$	$\begin{array}{r} 991.1 \pm 96.4 \\ 715.9 \pm 37.9 \\ 519.5 \pm 40.9 \end{array}$	0.9 1.1 1.5				
	W7: warehouse-20-40-10-2-2 164 × 340 (38, 756)		128 256 512	$\begin{array}{c} 81.2\pm2.6\\ 149.3\pm8.1\\ 335.5\pm7.2 \end{array}$	$\begin{array}{rrrr} 27.4 \pm & 1.5 \\ 57.1 \pm & 6.6 \\ 216.2 \pm & 16.1 \end{array}$	$\begin{array}{c} 260.7 \pm 22.2 \\ 401.5 \pm 31.2 \\ 473.7 \pm 36.6 \end{array}$	$\begin{array}{c} 151.2 \pm 12.4 \\ 250.4 \pm 55.6 \\ 440.4 \pm 82.3 \end{array}$	$\begin{array}{c} 151.1 \pm 12.4 \\ 249.3 \pm 55.4 \\ 439.6 \pm 82.3 \end{array}$	$\begin{array}{rrrr} 707.6 \pm & 82.5 \\ 502.5 \pm & 78.2 \\ 375.2 \pm & 29.5 \end{array}$	$\begin{array}{rrrr} 1018.8 \pm & 59.8 \\ 772.2 \pm & 63.4 \\ 684.0 \pm 111.9 \end{array}$	$\begin{array}{r} 520.3 \pm 25.6 \\ 319.6 \pm 14.7 \\ 170.3 \pm 9.3 \end{array}$	$\begin{array}{c} 544.5 \pm 13.2 \\ 337.7 \pm 35.4 \\ 199.3 \pm 26.6 \end{array}$	$\begin{array}{rrr} 968.3 \pm & 98.3 \\ 904.0 \pm 100.4 \\ 848.9 \pm & 54.7 \end{array}$	$\begin{array}{rrr} 1018.9 \pm & 59.8 \\ 772.3 \pm & 63.4 \\ 684.1 \pm 111.9 \end{array}$	0.9 1.2 1.2				
	W8: brc202d 481 × 530 (43, 151)	T A	128 256 512	$\begin{array}{c} 65.1 \pm 3.5 \\ 142.0 \pm 8.7 \\ 309.6 \pm 9.5 \end{array}$	$\begin{array}{rrrr} 25.9 \pm & 2.3 \\ 56.1 \pm & 6.8 \\ 215.7 \pm 16.6 \end{array}$	$\begin{array}{rrr} 467.7 \pm & 70.7 \\ 790.1 \pm & 152.3 \\ 818.2 \pm & 112.5 \end{array}$	$\begin{array}{c} 288.4 \pm 53.2 \\ 398.1 \pm 80.3 \\ 546.3 \pm 43.0 \end{array}$	$\begin{array}{c} 288.1 \pm 53.2 \\ 396.1 \pm 80.3 \\ 544.8 \pm 42.9 \end{array}$	$\begin{array}{r} 1444.9 \pm 232.0 \\ 972.5 \pm 147.1 \\ 780.9 \pm 98.5 \end{array}$	$\begin{array}{r} 1764.2 \pm 241.4 \\ 1413.2 \pm 91.9 \\ 1030.2 \pm 119.8 \end{array}$	$\begin{array}{c} 857.4 \pm 78.1 \\ 461.5 \pm 62.3 \\ 266.2 \pm 29.8 \end{array}$	$\begin{array}{rrrr} 917.7 \pm 162.8 \\ 565.7 \pm 29.6 \\ 297.3 \pm 22.6 \end{array}$	$\begin{array}{c} 1912.6 \pm 273.6 \\ 1762.6 \pm 230.3 \\ 1599.1 \pm 163.1 \end{array}$	$\begin{array}{r} 1764.3 \pm 241.4 \\ 1413.3 \pm 91.9 \\ 1030.3 \pm 119.8 \end{array}$	1.1 1.2 1.6				

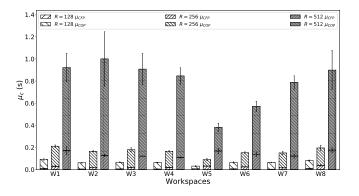


Fig. 6: Decomposition of μ_c

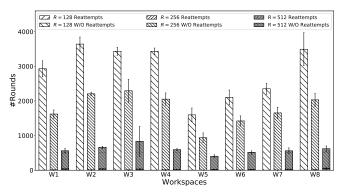


Fig. 7: Decomposition of #Rounds

3) Comparison of Mission Time in Table I: First, the number of participants per planning round R^* increases with R as more robots become participants. In OnDemCPP, inactive participants of the current horizon participate again in the next horizon with the new participants, who reach their goals in the current horizon. However, in ConCPP, the next planning round starts instantly even if I_{par} contains only one participant, which could be an inactive participant of the current round or a new participant (lines 36-39 or 40-42 in Algorithm 2). So, R^* is lesser in ConCPP.

Next, the total computation time T_c increases with R

because in each round, finding cost-optimal paths and subsequently collision-free paths for R^* participants while respecting $R - R^*$ non-participants' paths become intensive as Figure 6 shows. As R^* is lesser in ConCPP. T_c is also lesser in ConCPP. Out of T_c , the total computation time that overlaps with the path following in **P&F** intervals is denoted by T_c^{ol} , which is 81 - 99% of T_c . The results indicate that almost all the computations have happened in parallel, with at least one robot following its path. It strongly establishes the strength of the concurrent CPP framework.

Now, the total path following time T_p decreases with R as more robots complete the coverage faster. In a horizon of OnDemCPP, active robots that do not reach their goals but only progress also send their updated local views to the CP, making the global view more information-rich. So, in the next horizon, the CP finds a superior goal assignment for the participants. In contrast, in ConCPP, active robots send their updated local views to the CP after reaching their goals, keeping the global view less information-rich. It results in inferior goal assignment, leading the participants to distant unassigned goals, making Λ relatively longer and so T_p .

ConCPP gains in terms of T_c but losses in terms of T_p . Despite that, efficient overlapping of path plannings with executions makes ConCPP take shorter *mission time* T_m than OnDemCPP, thereby achieving a *speedup* of up to $1.6 \times$.

4) Significance in Energy Consumption: A quadcopter remains airborne during the entire T_m and keeps consuming energy. As ConCPP completes the mission up to $1.6 \times$ faster than OnDemCPP, it requires the quadcopters to spend significantly less energy during the mission. Out of T_p , the TurtleBots spent $T_{non-Halt}$ time (eighth column in Table I) in executing non-Halt moves while the rest are spent on Halt moves, which get prefixed to the paths during collision avoidance. In OnDemCPP, a TurtlBot stays *idle* during $T_{Halt} + T_c$ and saves energy. $T_{non-Halt}$ is larger in ConCPP than in OnDemCPP by 1 - 22%. So, the TurtleBots spent more energy in ConCPP. Generally, the energy consumption is less severe an issue for the ground robots than the Quadcopters.





(a) 10×10 outdoor workspace [cell size = 5m]

(b) 5×10 indoor workspace [cell size = 0.61m]



C. Simulations and Real Experiments

For validation, we perform Gazebo [32] simulations on six 2D benchmark workspaces from [31] with 10 IRIS quadcopters and 10 TurtleBot3 robots, respectively. We also demonstrate two real experiments (see Figure 8) - one outdoor with three quadcopters and one indoor with two TurtleBot2 robots. We equip each quadcopter with a Cube Orange for autopilot, a Here3 GPS for localization, and a HereLink Air Unit for communication with the Remote Controller. We equip each TurtleBot2 robot with 4 HC SR04 ultrasonic sound sensor for obstacle detection in the Vicon [33]-enabled indoor workspace for localization. These experimental videos are available as supplementary material.

VI. CONCLUSION

We have proposed a non-horizon-based centralized online multi-robot CP, where path planning and path execution happen concurrently. This overlapping saves significant time in completing coverage of large workspaces with hundreds of robots, thereby achieving a speedup of up to $1.6 \times$ compared to its horizon-based counterpart. We have also validated the CP by performing simulations and real experiments.

REFERENCES

- R. Bormann, F. Jordan, J. Hampp, and M. Hägele, "Indoor coverage path planning: Survey, implementation, analysis," in *ICRA*, 2018, pp. 1718–1725.
- [2] W. Jing, J. Polden, C. F. Goh, M. Rajaraman, W. Lin, and K. Shimada, "Sampling-based coverage motion planning for industrial inspection application with redundant robotic system," in *IROS*, 2017, pp. 5211– 5218.
- [3] A. Barrientos, J. Colorado, J. del Cerro, A. Martinez, C. Rossi, D. Sanz, and J. Valente, "Aerial remote sensing in agriculture: A practical approach to area coverage and path planning for fleets of mini aerial robots," *J. Field Robotics*, vol. 28, no. 5, pp. 667–689, 2011.
- [4] N. Karapetyan, J. Moulton, J. S. Lewis, A. Q. Li, J. M. O'Kane, and I. M. Rekleitis, "Multi-robot dubins coverage with autonomous surface vehicles," in *ICRA*, 2018, pp. 2373–2379.
- [5] T. M. Cabreira, L. B. Brisolara, and P. R. F. Jr., "Survey on coverage path planning with unmanned aerial vehicles," *Drones*, vol. 3, no. 1, p. 4, 2019.
- [6] Y. Gabriely and E. Rimon, "Spanning-tree based coverage of continuous areas by a mobile robot," in *ICRA*, 2001, pp. 1927–1933.
- [7] A. Kleiner, R. Baravalle, A. Kolling, P. Pilotti, and M. Munich, "A solution to room-by-room coverage for autonomous cleaning robots," in *IROS*, 2017, pp. 5346–5352.
- [8] G. Sharma, A. Dutta, and J. Kim, "Optimal online coverage path planning with energy constraints," in AAMAS, 2019, pp. 1189–1197.

- [9] J. Modares, F. Ghanei, N. Mastronarde, and K. Dantu, "UB-ANC planner: Energy efficient coverage path planning with multiple drones," in *ICRA*, 2017, pp. 6182–6189.
- [10] N. Karapetyan, K. Benson, C. McKinney, P. Taslakian, and I. M. Rekleitis, "Efficient multi-robot coverage of a known environment," in *IROS*, 2017, pp. 1846–1852.
- [11] I. Vandermeulen, R. Groß, and A. Kolling, "Turn-minimizing multirobot coverage," in *ICRA*, 2019, pp. 1014–1020.
- [12] G. Hardouin, J. Moras, F. Morbidi, J. Marzat, and E. M. Mouaddib, "Next-best-view planning for surface reconstruction of large-scale 3D environments with multiple uavs," in *IROS*, 2020, pp. 1567–1574.
- [13] L. Collins, P. Ghassemi, E. T. Esfahani, D. S. Doermann, K. Dantu, and S. Chowdhury, "Scalable coverage path planning of multi-robot teams for monitoring non-convex areas," in *ICRA*, 2021, pp. 7393– 7399.
- [14] J. Tang, C. Sun, and X. Zhang, "Mstc*: Multi-robot coverage path planning under physical constrain," in *ICRA*, 2021, pp. 2518–2524.
- [15] E. Galceran and M. Carreras, "A survey on coverage path planning for robotics," *Robotics and Autonomous Systems*, vol. 61, no. 12, pp. 1258–1276, 2013.
- [16] Y. Bouzid, Y. Bestaoui, and H. Siguerdidjane, "Quadrotor-uav optimal coverage path planning in cluttered environment with a limited onboard energy," in *IROS*, 2017, pp. 979–984.
- [17] X. Chen, T. M. Tucker, T. R. Kurfess, and R. W. Vuduc, "Adaptive deep path: Efficient coverage of a known environment under various configurations," in *IROS*, 2019, pp. 3549–3556.
- [18] B. Yamauchi, "Frontier-based exploration using multiple robots," in AGENTS, K. P. Sycara and M. J. Wooldridge, Eds., 1998, pp. 47–53.
- [19] N. Hazon, F. Mieli, and G. A. Kaminka, "Towards robust on-line multirobot coverage," in *ICRA*, 2006, pp. 1710–1715.
- [20] A. Özdemir, M. Gauci, A. Kolling, M. D. Hall, and R. Groß, "Spatial coverage without computation," in *ICRA*, 2019, pp. 9674–9680.
- [21] M. Dharmadhikari, T. Dang, L. Solanka, J. Loje, H. Nguyen, N. Khedekar, and K. Alexis, "Motion primitives-based path planning for fast and agile exploration using aerial robots," in *ICRA*, 2020, pp. 179–185.
- [22] S. N. Das and I. Saha, "Rhocop: Receding horizon multi-robot coverage," in *ICCPS*, 2018.
- [23] H. H. Viet, V. Dang, S. Y. Choi, and T. Chung, "BoB: an online coverage approach for multi-robot systems," *Appl. Intell.*, vol. 42, no. 2, pp. 157–173, 2015.
- [24] A. Bircher, M. Kamel, K. Alexis, H. Oleynikova, and R. Siegwart, "Receding horizon "next-best-view" planner for 3D exploration," in *ICRA*, 2016, pp. 1462–1468.
- [25] R. Mitra and I. Saha, "Scalable online coverage path planning for multi-robot systems," in *IROS*, 2022, pp. 10102–10109.
- [26] —, "Online on-demand multi-robot coverage path planning," *CoRR*, vol. abs/2303.00047, 2023, accepted at ICRA 2024. [Online]. Available: https://arxiv.org/abs/2303.00047
- [27] TurtleBot. [Online]. Available: https://www.turtlebot.com/
- [28] J. Eidson, IEEE 1588-2019 IEEE Standard for a Precision Clock Synchronization Protocol for Networked Measurement and Control Systems, IEEE SA Std., 2020.
- [29] H. W. Kuhn, "The hungarian method for the assignment problem," *Nav. Res. Logist.*, vol. 2, no. 1-2, pp. 83–97, 1955.
- [30] Robot Operating System. [Online]. Available: https://www.ros.org/
- [31] R. Stern, N. R. Sturtevant, A. Felner, S. Koenig, H. Ma, T. T. Walker, J. Li, D. Atzmon, L. Cohen, T. K. S. Kumar, E. Boyarski, and R. Bartak, "Multi-agent pathfinding: Definitions, variants, and benchmarks," *Symposium on Combinatorial Search (SoCS)*, pp. 151–158, 2019.
- [32] Gazebo. [Online]. Available: https://www.gazebosim.org/
- [33] Vicon Motion Capture Systems. [Online]. Available: https://www.vicon.com/