

# Explainable Machine Learning-Based Security and Privacy Protection Framework for Internet of Medical Things Systems

Si-ahmed Ayoub<sup>1</sup>, Al-Garadi Mohammed Ali<sup>2</sup>, and Boustia Narhimene<sup>3</sup>

<sup>1</sup> Laboratoire LRDSI/SIIR, Blida 1 University, PROXYLAN SPA/Subsidiary of CERIST, Algeria  
si\_ahmed.ayoub@etu.univ-blida.dz

<sup>2</sup> Emory University, Atlanta, USA m.a.al-garadi@emory.edu

<sup>3</sup> Laboratoire LRDSI/SIIR, Blida 1 University, Algeria nboustia@gmail.com

**Abstract.** The Internet of Medical Things (IoMT) transcends traditional medical boundaries, enabling a transition from reactive treatment to proactive prevention. This innovative method revolutionizes healthcare by facilitating early disease detection and tailored care, particularly in chronic disease management, where IoMT automates treatments based on real-time health data collection. Nonetheless, its benefits are countered by significant security challenges that endanger the lives of its users due to the sensitivity and value of the processed data, thereby attracting malicious interests. Moreover, the utilization of wireless communication for data transmission exposes medical data to interception and tampering by cybercriminals. Additionally, anomalies may arise due to human errors, network interference, or hardware malfunctions. In this context, anomaly detection based on Machine Learning (ML) is an interesting solution, but it comes up against obstacles in terms of explicability and protection of privacy. To address these challenges, a new framework for Intrusion Detection Systems (IDS) is introduced, leveraging Artificial Neural Networks (ANN) for intrusion detection while utilizing Federated Learning (FL) for privacy preservation. Additionally, eXplainable Artificial Intelligence (XAI) methods are incorporated to enhance model explanation and interpretation. The efficacy of the proposed framework is evaluated and compared with centralized approaches using multiple datasets containing network and medical data, simulating various attack types impacting the confidentiality, integrity, and availability of medical and physiological data. The results obtained offer compelling evidence that the FL method performs comparably to the centralized method, demonstrating high performance. Additionally, it affords the dual advantage of safeguarding privacy and providing model explanation.

**Keywords:** Internet of Medical Things · Intrusion Detection System · Machine Learning · Federated Learning · explainable AI · Security · Privacy.

## 1 INTRODUCTION

Internet of Things is a technology revolutionizing the field of information science by incorporating sensors associated with objects to collect data. Its ability to obtain information anywhere and anytime has led to its integration into various sectors, including the healthcare domain known as IoMT. Equipped with sensors and actuators, medical devices facilitate continuous, remote, and real-time collection of physiological data, such as glucose levels, body temperature, and heart rate, enabling constant health monitoring. The augmentation in both quantity and quality of amassed data serves to optimize treatment efficacy, mitigate medical inaccuracies, and expedite early disease

detection. This transformation means a transition from curative to preventive healthcare, which considerably increases patients' chances of recovery.

Moreover, leveraging the gathered health data, automatic treatments can be administered to patients with chronic conditions through actuators. For example, diabetic patients can receive automated insulin injections based on their blood glucose levels. Similarly, individuals with irregular heart rhythms can be administered electrical shocks through pacemakers, while those with neurological disorders can benefit from simulated brain activity via Deep Brain Implants, enhancing the overall well-being and quality of life for patients with chronic illnesses. The collected health information can be stored on cloud servers or hospital databases for in-depth analysis, harnessing the power of AI-assisted healthcare under the supervision of healthcare professionals, often referred to as Healthcare 4.0.

Notwithstanding the myriad benefits offered by IoMT, it faces significant security and privacy challenges, as evidenced by the alarming statistic indicating a 77% rise in malware attacks on IoT devices in the first six months of 2022 [1]. The utilization of wireless communication for transmitting data exposes it to man-in-the-middle attacks. Furthermore, other sources of anomalies may affect the integrity of data caused by human errors during data processing, network interference during transmission, or malfunctions occurring at the medical equipment level [2]. These anomalies can compromise the integrity, confidentiality, and availability of crucial medical data. Such anomalies could lead to misdiagnoses and errors in treatment, potentially resulting in tragic consequences.

To mitigate these concerns regarding anomalies, ML has been proposed as a solution. Considering that IoMT systems generate large amounts of data, they can help ML models to distinguish between normal and abnormal behaviour. This capability facilitates the detection of anomalies and is effective against zero-day and new attacks. These detection systems can operate in real-time, and with advancements in Deep Learning (DL), the process of attribute selection contributing to detection becomes automated.

Despite the potential benefits, ML-based security solutions face several challenges. A significant limitation is the integration of IDS-based ML into a centralized architecture, which raises concerns about data privacy. Sharing sensitive information in this manner may violate user privacy, and the central node's compromise poses a single point of failure risk for the entire system. Moreover, the centralized architecture is susceptible to latency issues as all data must be transmitted to the central node. This limitation can hinder network expansion and potentially lead to a lack of computational capacity for training the model. Additionally, ML encounters the challenge of explaining its outcomes. The reliance on "black-box" models, where the decision-making process is opaque, makes it difficult to analyze. This issue is particularly relevant in the healthcare domain, where international organizations such as Health Insurance Portability and Accountability Act (HIPAA) mandate demands for explainability and transparency. Meeting these requirements is crucial for stakeholders to comprehend and interpret model predictions, thereby reinforcing trust in the obtained results.

This article aims to introduce a framework to enhance the security of IoMT systems through the design of an IDS based on ML. The proposed solution involves the utilization of FL as a training methodology, allowing the sharing of locally trained model weights on end-devices instead of raw data. This preserves data privacy in alignment with regulations, and the distributed nature of FL mitigates the single point of failure associated with a centralized structure. By opting for the sharing of model weights rather than raw data, numerous key challenges are addressed. This not only diminishes bandwidth consumption but also alleviates network congestion, thereby facilitating system scalability. Adopting FL enhances data confidentiality, reduces the potential risks associated

with a centralized model, and increases overall system efficiency and robustness. Furthermore, exploration is undertaken into the utilization of XAI for model explanation and interpretability. This approach seeks to enhance the comprehensibility of AI models for all stakeholders, including patients, model designers, and regulators. Through transparent explanations and a proven track record of reliable performance, this framework cultivates trust among users, facilitating confidence in the predictive capabilities of the system.

The proposed solution's contributions can be summarized as follows:

1. Proposal of an efficient IDS based on DL for intrusion detection.
2. The proposed architecture is constructed on optimized FL, ensuring privacy preservation throughout the training process. It avoids single points of failure and facilitates the scalability of the system.
3. The integration of XAI methods enables the explanation and interpretation of the proposed ML models for both patients and model designers. This not only enhances transparency but also ensures compliance with regulatory requirements and healthcare legislation.
4. The proposed solution's performance was thoroughly evaluated and compared with the centralized method, demonstrating its effectiveness.
5. The evaluation of the solution proposed has been conducted on four distinct datasets containing network and medical data, further validating its applicability and robustness.

The article is structured as follows: Section 2 provides background and related work. Section 3 outlines the methodology for proposed IDS model. In Section 4, the experimental setup and results are described. Section 5 includes a discussion of the contribution. Finally, Section 6 draws conclusions from the method and presents future perspectives for the work.

## 2 BACKGROUND AND RELATED WORK

In this section, the fundamental concepts of IDS, ML, FL, and XAI are expounded upon, providing a comprehensive background. These concepts are visually represented in Figure 1. Subsequently, the following section examines pertinent security solutions based on ML for anomaly detection within IoMT systems. The objective is to compare methods and identify the gaps upon which the proposed research is built. A detailed summary of all reviewed solutions is encapsulated in Table 1.

### 2.1 Background

In the context of automating the surveillance and analysis of events within an information system, the IDS plays a pivotal role. Categorized based on the source of information they rely on, Network-based IDS (NIDS) focuses on monitoring network traffic, while Host-based IDS (HIDS) centers its analysis on activities occurring on individual hosts. The methods of analysis employed by IDS vary, with Misuse Detection generating alerts when an event matches a predefined signature, and Anomaly Detection utilizing ML to learn normal behavior and triggering alerts upon detecting deviations [3].

Shifting to ML, which can be categorized into supervised, unsupervised, and semi-supervised learning paradigms. Supervised ML involves training models on labeled data for classification or regression tasks, capturing relationships between inputs and output data [4]. Unsupervised learning explores patterns in unlabeled data [5], while semi-supervised learning leverages both labeled and

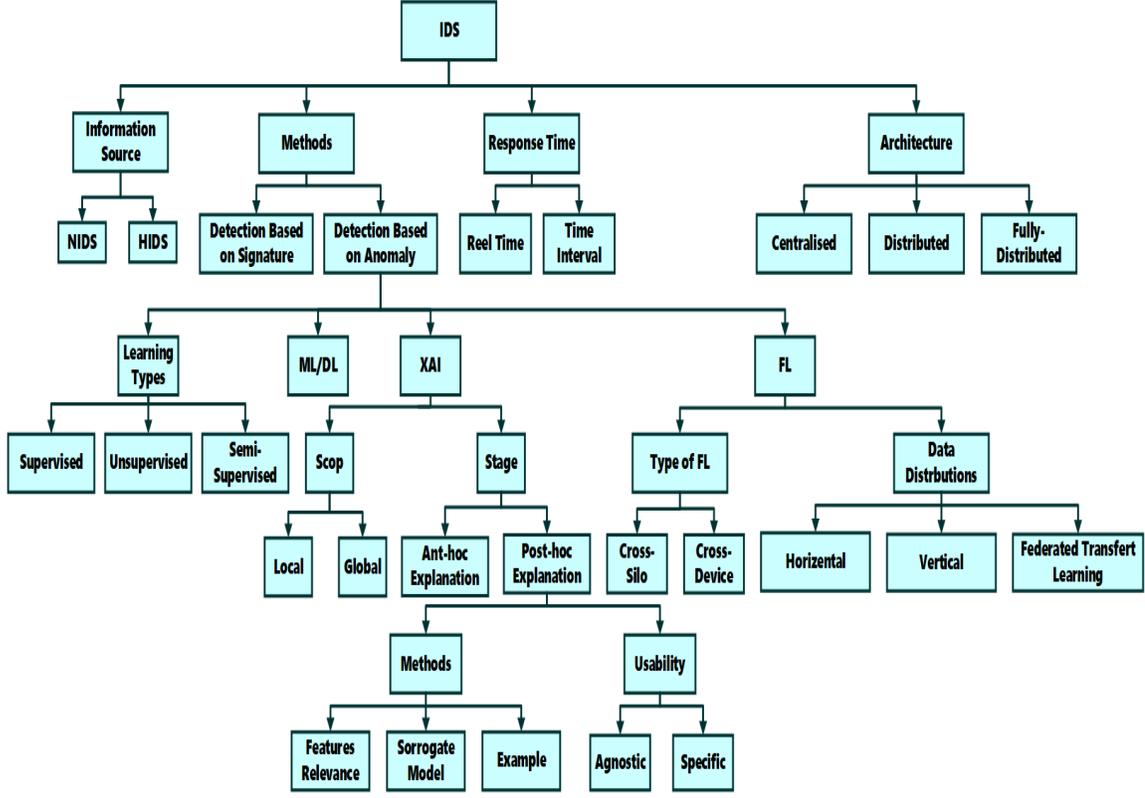


Fig. 1: Flowchart Illustrating Fundamental Concepts Reviewed in Background.

unlabeled datasets to improve model performance and generalization [6]. The response time of an IDS spans the spectrum from real-time detection to a predefined time interval. Upon the detection of an attack, the system initiates a response, which may be passive, involving the notification of the administrator regarding the presence of an attack, or active, entailing actions like communication blockage. The architecture can take different forms, such as Centralized, Fully-Distributed, and Partially Distributed IDS with hierarchical reporting mechanisms.

Introducing FL, a distributed ML approach preserving privacy by transmitting models instead of rows data. In FL, a global model is constructed by leveraging the participation of multiple devices over communication rounds. A subset of clients is chosen at the beginning of each round, updating the model independently using locally stored data. The server aggregates these models to create an enhanced global model, iterating until convergence. Two types of FL emerge: Cross-Silo FL, involving distributed data centers, and Cross-Device FL, encompassing mobile devices and IoT equipment [7]. FL encompasses various categorizations depending on the data distribution characteristics. These include Horizontal FL, where data across multiple devices share identical features but possess distinct samples; Vertical FL, where data across diverse entities exhibit differing features but may share common identifiers; and Federated Transfer Learning, which extends conventional

Transfer Learning to the federated setting, allowing the transfer of knowledge across distributed data sources. [8], each contributing to data privacy and learning process improvement.

However, ML models are often considered black-box. To address this, Van Lent introduced XAI in 2004 [9]. XAI comprises methodologies aiding researchers in comprehending and gaining trust in ML model outcomes. A comprehensive AI model can be characterized with a three-dimensional description [10]. Explainability refers to the capacity to articulate the learning model's processes, interpretability provides insight into the model's operation, and transparency denotes inherent understandability without user intervention. In the domain of explainability, transparent models, like Decision Tree (DT), embody ante-hoc explainability, while opaque models, like Deep Neural Networks (DNN), require post-hoc explainability. Nevertheless, there are scenarios where even transparent models with seemingly straightforward rules require post-hoc elucidation. Despite the complexity of opaque models, they often outperform transparent ones, leading to a trade-off between performance and explainability. Post-hoc methods operate on both local and global scop, employing techniques such as feature relevance analysis, which assesses the significance of each input feature in the model's predictions. Surrogate models contribute to interpretability by simplifying the primary model through methods like probing with local changes or utilizing its structure. Additionally, representative examples, drawn from the model's training set, showcasing significant levels of confidence in their classification towards a particular class [11].

## 2.2 Related Work

Initially, centralized IDS solutions utilizing ML for anomaly detection are reviewed. Subsequently, an examination is conducted on solutions employing FL for intrusion detection. Finally, systems of detection based on ML, incorporating XAI, are explored.

Within the domain of IDS-based ML featuring centralized architectures, notable instances include a security solution proposed by the authors of the study [12] for detecting malware within health app platforms. Their method involves combining Particle Swarm Optimization (PSO) to select features with the most impact on classification, and AdaBoost for attack detection, termed PSO-AdaBoost. To assess their solution, tests were conducted using the NSL-KDD dataset [13], comparing it against K-Nearest Neighbors (KNN) and Naive Bayes (NB) based on metrics such as precision, accuracy, and recall. The results demonstrated the superior performance of their solution over the baseline methods, highlighting its efficacy in outperforming established benchmarks.

The research presented by [14] present a methodology aimed at detecting anomalies and cyberattacks within healthcare systems. Their approach involves optimal feature selection using Recursive Feature Elimination (RFE), a process that iteratively eliminates the least relevant features using Logistic Regression (LR) or XGB Regressor methods. Subsequently, they employ Multi-layer Perceptron (MLP) with parameter optimization for attack detection. Before applying their method, they conducted data preprocessing, replacing NaN values with column means and utilizing label encoding to transform categorical values into numerical ones. Performance evaluation was conducted using various metrics including accuracy, precision, recall, and f1-score. Their methods were applied to IoMT datasets such as WUSTL-EHMS [15], ECU-IoHT [16], Intensive care unit (ICU) [17], and ToN-IoT [18]. Furthermore, they compared their results with previous studies. The findings demonstrate that the combination of XGB Regressor for feature selection and optimized parameter settings for MLP yielded the most promising results among the tested methodologies.

In the work by [19] have introduced an IDS designed specifically for connected healthcare systems. Their proposed methodology involves the utilization of Stacked Sparse Autoencoder (sSAE) to

reduce dimensionality and the memory required for computing the covariance matrix. Subsequently, they employ the Sliced Gated Recurrent Unit (SGRU), a parallelized version of the RNN, achieved through processing segmentation. To measure the performance of their solution, the authors employed the AWID dataset [20]. However, recognizing the imbalance in the dataset, they solved this problem by applying the Synthetic Minority Oversampling Technique (SMOTE) to augment the original dataset with synthetic data. In their comparative analysis, the authors benchmarked their solution against Deep Neural Network (DNN), Random Forest (RF), Long Short Term Memory (LSTM), LA-SMOTE-GRU [21], Auto Encoder (AE), XGBoost hybrid model, and LSTM hybrid model. Notably, their results demonstrate that their proposed solution outperforms these existing models, achieving superior performance metrics while simultaneously reducing model size and processing time.

The NIDS proposed by [22] is designed for smart healthcare enterprises. The proposed approach involves utilizing a Multidimensional DL Model. This model encompasses feature extraction utilizing Convolutional Neural Network (CNN), bidirectional LSTM, and CNN-LSTM models, each extracting 100 features. These features are then concatenated and passed through fully connected layers to facilitate intrusion detection. Moreover, the authors incorporated the visualization of learning features using t-SNE to offer insights into the data's intrinsic structure. To evaluate the efficacy of their solution, they conducted tests on various datasets, including KISTI enterprise network payload, KDDCup-99 [23], CICIDS2017 [24], and WSN-DS [25], as well as UNSW-NB15 [26]. The criteria for evaluation employed in this study included accuracy, recall, f1-score, and precision. In comparison to LR, NB, KNN, DT, RF, Support Vector Machine (SVM), and previous solutions proposed for the KISTI dataset, their solution exhibited superior performance specifically within the KISTI dataset. However, it achieved similar performance levels to other solutions across the remaining datasets.

The authors of [27] have introduced an IDS tailored for the IoMT. Their innovative methodology incorporates PSO for feature selection followed by Deep Neural Network (DNN) utilization for intrusion detection within their proposed system. In their evaluation, the authors tested their solution on a dataset encompassing both network and medical features. To comprehensively assess their approach, they compared the results of their PSO-DNN solution with various ML and DL models, including LR, KNN, DT, RF, SVM, CNN, and LSTM on WUSTL-EHMS datasets [15]. For this comparative analysis, accuracy, precision, recall, and f1-score were utilized as evaluation metrics. Their findings revealed that the DL models surpassed the performance of traditional ML models. Furthermore, their PSO-DNN solution not only outperformed the ML models but also surpassed the state-of-the-art approaches in intrusion detection within the IoMT domain.

In [28], a method for feature selection in IDS within the context of the IoMT is presented. Their proposed approach integrates the Logistic Redundancy Coefficient Upweighting (LRGU) technique into the Mutual Information Feature Selection (MIFS). This integration helps estimate feature redundancy within MIFS, allowing the selection of relevant features regardless of data distribution. Termed LRGU-MIFS. Subsequently, the selected relevant features are utilized in ML models for intrusion detection. Their methodology was evaluated using the WUSTL-EHMS dataset [15]. Performance comparisons were made among SVM, LR, RF, DT, and LSTM based on accuracy metrics. Tests were conducted by incrementally increasing the number of features involved in intrusion detection, comparing the outcomes across various ML models tested. The study's outcomes revealed that the optimal results were achieved using the top 10 features out of the 45 identified by DT. Moreover, their approach demonstrated superior performance compared to previous studies utilizing different techniques for relevant feature selection.

The work made in [29] propose utilizing DNN for cyberattack detection within the context of IoMT. To achieve this, they have suggested employing PCA followed by Grey wolf optimization (GWO) to minimize the feature set used by the DNN in detecting attacks. In their study, they compared their solution against other prominent ML algorithms, namely SVM, RF, NB, and KNN, using the benchmark intrusion detection dataset. Their investigation revealed that their proposed solution outperforms these algorithms, demonstrating superior results while also reducing learning time.

In [30], a fog-cloud architecture is proposed for intrusion detection within IoMT, utilizing ensemble learning with NB, DT, RF, and XGBoost. Tests conducted on the ToN-IoT dataset [18], compared with prior studies, demonstrate the superiority of their solution.

The IDS proposed in [31] is tailored for detecting data flow modifications within multi-cloud healthcare systems, comprising gateways, edge cloud, and a core cloud. Their proposed approach involves leveraging Deep Hierarchical Stacked Neural Networks. This methodology entails reusing layers trained at the edge cloud level and merging them at the core cloud level to create a pre-trained model. To validate their solution, they conducted testing on UNSW-BOT-IoT [32] and UNSW-NB15 datasets [26], including one generated by the authors. A comparative analysis was performed between their model, which incorporates reusing the trained layers, and a model that does not. Their findings indicate that their solution enhances accuracy while reducing training time.

Finally, the comparative study by [33] emphasizes the impact of combining network and medical attributes for intrusion detection in IoMT. Initially, they undertook the creation and collection of both medical and network data, along with simulating a man-in-the-middle attack. Subsequently, they tested various ML algorithms, including ANN, RF, KNN, and SVM, based on metrics such as AUC, accuracy, and execution time. The results indicate that the performance of ML algorithms utilizing the combination of network and medical attributes yields superior results compared to using them separately.

Continuing our exploration, attention now turns towards IDS solutions harnessing the power of FL. A noteworthy example is found in the work of [34], where the authors present a framework for storing and privacy protection of data used to detect cyber-attacks within IoMT systems. Their approach involves distributing heterogeneous data across distributed cloud nodes with privacy protection measures. They further suggested merging data from diverse sources using the differential privacy contractive deep autoencoder. This technique facilitates data fusion while reducing dimensions and safeguarding privacy during the learning process. These processed data sets serve as inputs for cyber-attack detection, employing the quantum deep neural network method. Their solution underwent testing on two datasets, namely the WUSTL-EHMS [15] and ICU datasets [17], achieving an accuracy and detection rate exceeding 99%. Remarkably, their solution surpasses the outcomes of prior research efforts in this field.

In addition, there have been proposals for IDS solutions that utilize a FL approach to strengthen privacy in the medical field. For instance, the authors of [35] suggest implementing an IDS to improve the security of the IoMT. The authors suggest implementing federated transfer learning, which utilizes DNN, in order to facilitate collaborative training of the cloud and edge models. The CICIDS2017 dataset is employed for the purpose of conducting experiments [24]. A multitude of metrics are employed in the performance evaluation process, encompassing accuracy, precision, detection rate, F1-score, training time, and testing time. The proposed model is evaluated in comparison to centralized learning approaches, including Stochastic Gradient Descent (SGD), Deep Belief Network, and Support Vector Machine (SVM), in order to establish a benchmark. The obtained results indicate the effectiveness of the proposed model in terms of its ability to generalize and learn

incrementally, outperforming the performance of other baseline ML/DL algorithms commonly used in traditional centralized learning approaches.

Addressing the security of Medical Cyber-Physical Systems (MCPS), a critical domain storing sensitive data, the study conducted by the authors of [36] propose an IDS based on ML and employing FL to provide a robust security solution safeguarding data privacy. Their approach involves creating clusters based on historical health data, with each cluster participating in the FL process to generate a global model collaboratively. To minimize communication overhead, the authors have allocated two modes for the end devices participating in the FL process: learning mode and testing mode. The testing mode restricts the transmission of the model, effectively reducing communication overhead. The evaluation was performed on the MIMIC dataset obtained from physionet [36], incorporating simulated attacks like Denial of Service (DoS), data modification, and injection attacks. The results demonstrate a high accuracy rate and a low False Positive Rate, indicating the effectiveness of their IDS solution. Moreover, the authors showed that an increase in the number of clients did not impact training time, implying that more data can further enhance the performance of their solution.

In a different approach, the authors of [37] proposed Hierarchical FL (HFL) based on hierarchical long-term memory. Their approach involves creating local models at the level of dew-servers, utilizing data collected from various end devices within the healthcare institution. These local models are then aggregated at the cloud level to create a global model. To evaluate their solution, the authors conducted tests on two datasets: ToN-IoT [18] and NSL-KDD [13]. Prior to analysis, they applied dataset preprocessing and reduced dimensionality using Principal Component Analysis (PCA). The results demonstrate the superiority of their solution compared to Long Short-Term Memory (LSTM), RNN, and Gated Recurrent Unit (GRU) models in terms of F1-score, accuracy, and precision.

In the realm of IDS-based ML incorporating XAI, a noteworthy instance is evident in the work presented in [38], the authors proposed the use of bidirectional SRU (Simple Recurrent Unit) with skip connections as a method for detecting attacks within IoMT networks. This approach effectively mitigates issues related to vanishing gradients, enhancing both training time and performance in attack detection. They compared the results achieved using two recurrent model variants, LSTM and GRU, leveraging the ToN-IoT dataset [18]. Furthermore, they compared their findings with prior studies and discovered that their solution outperformed in terms of accuracy, precision, recall, and F-score. Additionally, they conducted an analysis of important features using an XAI (Explainable AI) technique called Local Interpretable Model-Agnostic Explanations (LIME).

Examining the reviewed solutions reveals a absence of an integrated approach leveraging the advantages of ML for intrusion detection, FL for privacy protection, and XAI for interpretation and explanation within the IoMT. The proposed solution in this article stands out as the initial effort to combine these diverse technologies for IoMT systems security.

### 3 METHODOLOGY FOR PROPOSED IDS MODEL

In this section, the IoMT system under consideration for the proposed framework is explored, followed by an outline of the FL process, which involves local training at the end device level and aggregation processes at the server level. Subsequently, the employed XAI method is detailed. The objective of this framework is to ensure that the collection, transfer, and processing of patient data are conducted securely, respecting their privacy and aligning with international standards in the medical domain.

Ref	Methods	Datasets	Learning approach	use of the XAI	Optimizing FL parameter
[34]	differential privacy contractive deep autoencoder for data fusion and quantum deep neural network method for ID	WUSTL-EHMS [15] and ICU [17]	Cent	No	No
[35]	DNN	CICIDS2017 [24]	FL	No	No
[36]	NN	MIMIC [36]	FL	No	No
[37]	hierarchical long-term memory	ToN-IoT and NSL-KDD [13]	FL	No	Yes except for learning strategies
[38]	bidirectional SRU with skip connections and LIME for XAI	ToN-IoT	cent	Yes	Non
[12]	PSO for features selections and AdaBoost for ID	NSL-KDD [13]	cent	No	No
[14]	RFE for features selections then MLP for AD	WUSTL-EHMS [15], ECU-IoHT [16], ICU [17], and ToN-IoT	Cent	No	No
[19]	sSAE for dimensionality reduction then SGRU for ID	AWID [20]	Cent	No	No
[22]	multidimensional DL model for features selection based on CNN, CNN-LSTM, and bidirectional LSTM then fully connected layers for ID	KISTI, KDDCup-99 [23], CICIDS2017 [24], and WSN-DS [25], as well as UNSW-NB15 [26]	Cent	No	No
[27]	PSO for features selections then DNN for ID	WUSTL-EHMS [15]	Cent	No	No
[28]	integrates the LRGU technique into the MIFS. for features selection then ML for ID	WUSTL-EHMS [15]	Cent	No	No
[29]	PCA then GWO to minimize features then DNN for AD	Kaggle intrusion data samples	Cent	No	No
[30]	ensemble learning that include NB, DT and RF	ToN-IoT	fog-cloud	No	No
[31]	Deep Hierarchical Stacked Neural Networks	UNSW-BOT-IoT and UNSW-NB15 [26]	multi-cloud	No	No
[33]	ANN, RF, KNN, and SVM	WUSTL-EHMS [15]	Cent	No	No

Table 1: Summary of research into anomaly detection in the context of the IoMT

### 3.1 IoMT Systems

The considered IoMT architecture is a comprehensive framework consisting of three distinct layers: the Data Acquisition Layer, the Personal Server Layer, and the Medical Server Layer, all operating within a client-server topology [2].

In layer 1, various types of medical devices equipped with sensors and actuators are employed to collect vital information and administer medications to patients that suffer from chronic disease and also it can be used for fall detection for elderly persons or measuring the performance of athletes. These devices can be categorized into four types [39, 40]: implanted devices within the body, wearable devices, ambient devices capturing environmental data, and stationary devices found within hospitals. Given the energy limitations, wireless connections are established between these medical devices and mobile devices using low, or ultra-low-power wireless communication technologies such as Bluetooth, Zigbee, or NFC, thereby overcoming communication constraints [41].

Moving to layer 2, the physiological data acquired by medical devices is transmitted to personal servers such as smartphones, laptops, or gateways [42]. These servers remotely process, store, and enhance patient data by adding contextual information, compressing it, and encrypt it. After processing the data meticulously, it is sent to the hospital’s server using standardized formatting and long-range communication protocols like Wi-Fi, GSM or Ethernets [43]. This approach supports diverse communication capabilities and node mobility while enabling data resending in the event of network interruptions [44, 45].

Finally, in layer 3, the centralized medical server takes charge of handling messages transmitted from the mobile devices and relaying them back to the patients. The server must be equipped with high computational capacity to effectively handle incoming and outgoing communications as well as perform in-depth analysis of the received data using AI methods. Additionally, it features a cloud server for intelligent decision-making, aggregating and storing additional patient medical data. The collected data is accessible to doctors, patients, and the pharmacy department through an online interface or smartphone. Integration with Electronic Health Record (EHR) and Electronic Medical Record (EMR) systems ensures easy access to information and provides notifications for uploaded or received health data. The figure 2 provides an overview of the described system [46].

### 3.2 Local Training Process

Utilizing DL facilitates the detection of new and zero-day attacks, a capability lacking in signature-based methods. Furthermore, DL demonstrates the ability to identify complex patterns, thereby enhancing detection capabilities compared to traditional ML approaches. Additionally, the significant feature selection process occurs automatically [47].

In this context, the inclination is towards employing supervised learning in DL for IDS, leveraging ANN for real-time anomaly detection. This architecture, simpler and less intricate than alternative models, not only enables adaptability and maintainability but also delivers outstanding performance. Its capability to conduct real-time detection, as showcased in section 4, underscores its efficiency. Furthermore, the model’s straightforward design not only helps in curbing energy consumption within personal devices but also contributes to reducing communication costs within the FL environment, which occur due to exchanging model weights during the FL process instead of raw data. There are three types of neural layer in an ANN: an input layer, one or more hidden layers and an output layer. Each neuron contains a threshold and connections to other neurons with weighted connections. Neurons get activated if their cumulative weight surpasses the threshold, transmitting signals to the subsequent layer [48].

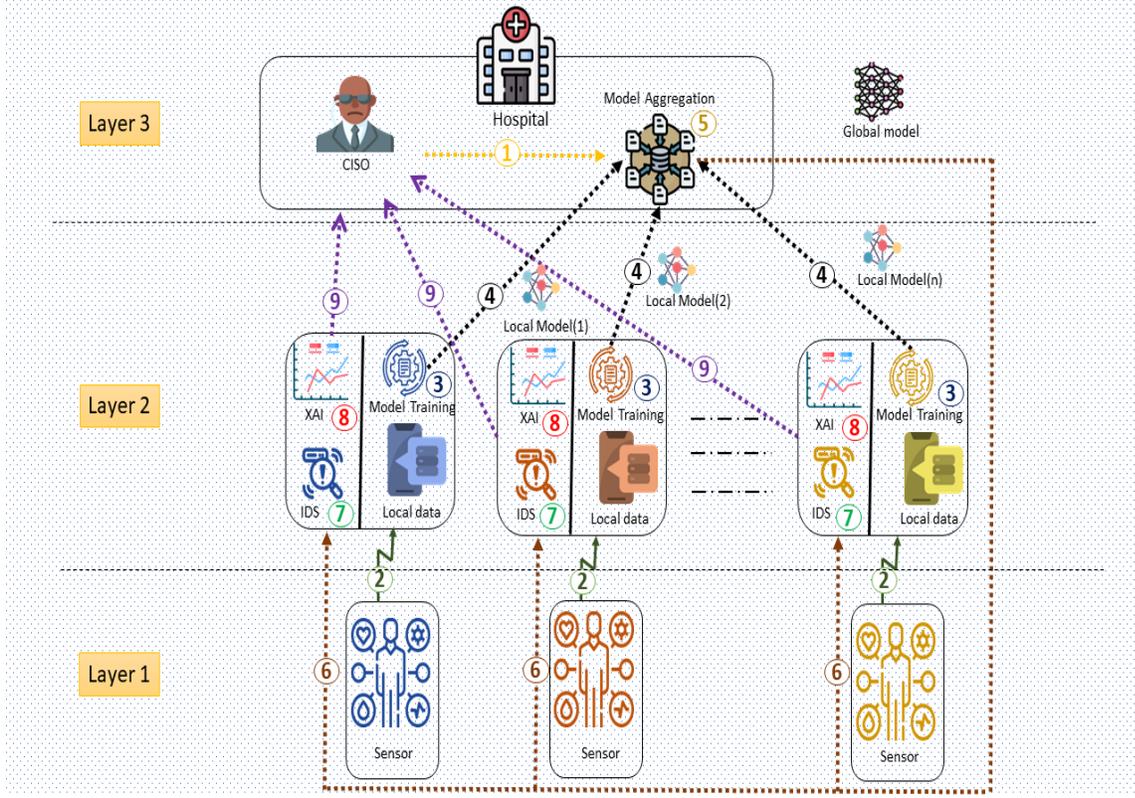


Fig. 2: Comprehensive FL Architecture Implementation in IoMT

The rectified linear unit introduced in [49] serves as the activation function for the hidden layer due to its use of the MAX function (1), enabling faster computation and helping prevent overfitting, thus enhancing performance.

$$f(x) = \max(0, x) \tag{1}$$

The He-Initializer presented in [50] was preferred as it works well with the ReLu activation function (2).

$$\text{He-Initialization} = \mathcal{N}\left(0, \sqrt{\frac{2}{n}}\right) \tag{2}$$

Where:

$N$  : Denotes the normal (Gaussian) distribution.

$\sqrt{\frac{2}{n}}$  : Indicates the square root of the fraction  $\frac{2}{n}$ , where  $n$  is the number of inputs in the layer.

For the output layer, the sigmoid activation function was utilized (3), which is suitable for binary classification tasks.

$$\sigma(x) = \frac{1}{1 + e^{-x}} \quad (3)$$

Where  $x$  represent the input to the sigmoid function. It can be the weighted sum of the inputs from the previous layer.

In compiling the model, cross-entropy was employed as the loss function (4) and Adam described in [51] as the optimizer (5).

$$H(y, p) = - \sum_i y_i \cdot \log(p_i) \quad (4)$$

where  $y_i$  is the  $i$ -th element of the true distribution, and  $p_i$  is the  $i$ -th element of the predicted distribution.

$$\begin{aligned} m_t &= \beta_1 \cdot m_{t-1} + (1 - \beta_1) \cdot g_t \\ v_t &= \beta_2 \cdot v_{t-1} + (1 - \beta_2) \cdot (g_t)^2 \\ \hat{m}_t &= \frac{m_t}{1 - \beta_1^t} \\ \hat{v}_t &= \frac{v_t}{1 - \beta_2^t} \\ \theta_t &= \theta_{t-1} - \alpha \cdot \frac{\hat{m}_t}{\sqrt{\hat{v}_t} + \epsilon} \end{aligned} \quad (5)$$

Where  $g_t$  is the gradient,  $\alpha$  is the learning rate,  $\beta_1$  and  $\beta_2$  are the moment parameters, and  $\epsilon$  is a small constant to avoid division by zero.

Adam's advantage lies in its low memory requirement, making it suitable for large-scale data or parameter-heavy problems. This method combines the strengths of two popular optimization techniques: adagrad, effective in handling sparse gradients, and RMSProp, known for its efficacy in dealing with non-stationary objectives [51].

### 3.3 FL Porcess

Improving the security of the IoMT is crucial, and FL emerges as a pivotal solution. FL facilitates model training by allowing the exchange of locally trained model weights among end-devices, avoiding the transmission of raw data. This innovative approach upholds data privacy standards, aligning seamlessly with regulations such as HIPAA, and its decentralized nature mitigates the vulnerability of a centralized structure.

By transmitting model weights instead of raw data, FL significantly reduces bandwidth usage, alleviates network congestion, and enhances system scalability. This strategy fortifies data privacy and reinforces the system's resilience, mitigating potential pitfalls associated with a centralized model. This refined methodology substantially elevates overall system efficiency and robustness in the context of a Cross-Device environment, where data partitioning occurs horizontally among clients with independent and identically distributed datasets.

Within the proposed framework, the Chief Information Security Officer (CISO) oversees the design, initialization, deployment, and maintenance of the AI model. The CISO ensures the random

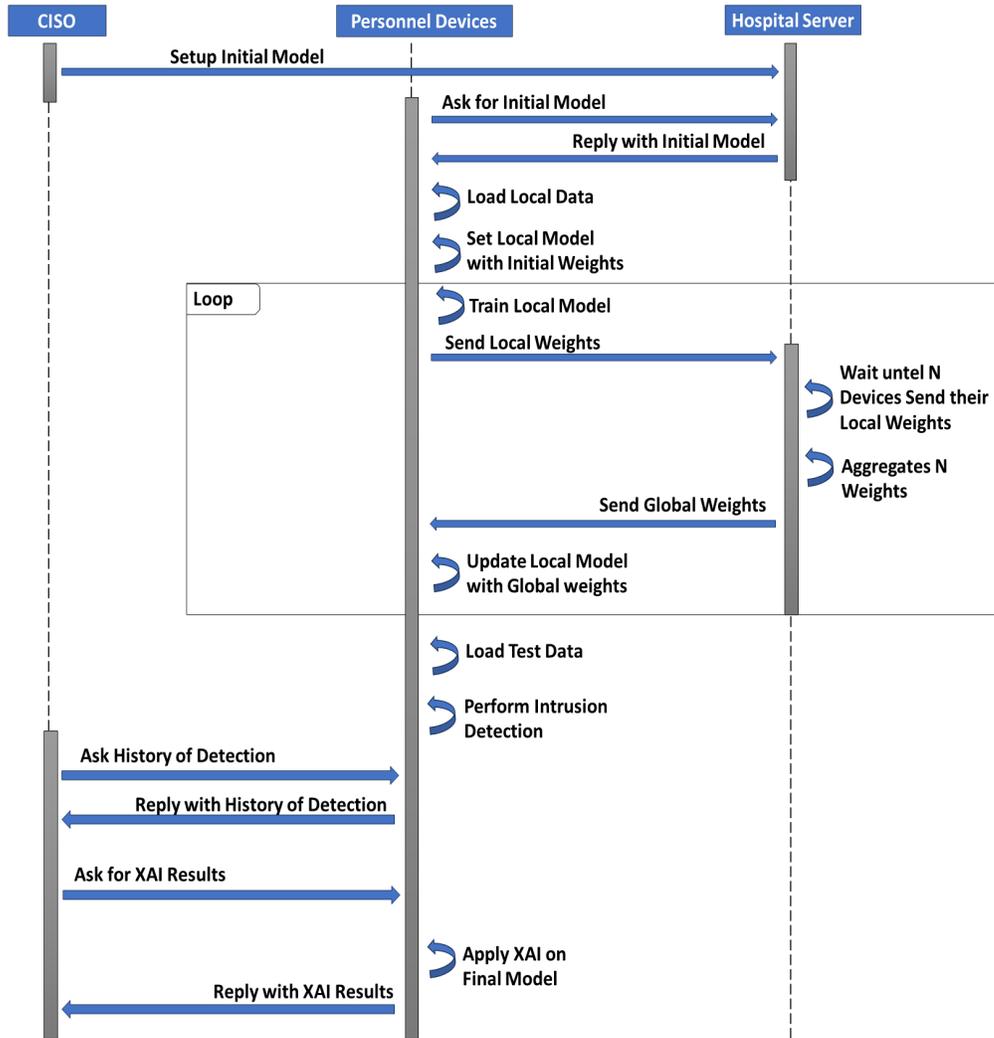


Fig. 3: Flowchart depicting the operation of the proposed solutions.

initialization of model weights and oversees its deployment at the server level. Additionally, the CISO is responsible for model maintenance. The hospital server, equipped with substantial computing and storage capabilities, orchestrates the development of the global model for all participating nodes. Responsibilities include registering personal devices, managing the global model, disseminating it, and selecting a subset of devices for FL participation, as outlined in Algorithm 1.

---

**Algorithm 1** Hospital Server Update
 

---

▷ run on server

**Require:** initialize model  $w_0$  with he initializer  
 $R \leftarrow$  Number of Round of communication  
 $E \leftarrow$  Number of local epoch  
 $Fr \leftarrow$  Fraction fit  
 $M \leftarrow$  Number of Patient  
 $\eta \leftarrow$  learning rate  
**for**  $R = 1, 2, 3 \dots$  **do**  
 $C \leftarrow$  Random Set of  $M \times Fr$  clients  
**for** patient  $k \in C$  in parallel **do**  
 $w_{(t+1)}^k \leftarrow$  Patient Client Update ( $k, w_t, E$ )  
**end for**  
 $w_{(t+1)} \leftarrow \sum_{k+1}^k \frac{\eta_k}{\eta} w_{(t+1)}^k$   
**end for**

---



---

**Algorithm 2** Patient Client Update ( $k, w_t, E$ )
 

---

▷ run on client

**for**  $e = 0$  to  $e = E - 1$  **do**  
 $w \leftarrow$  use Adam optimizer to update  $w$  to minimize the binary cross-entropy loss function  
**end for**  
**return**  $w$  to server

---

Personal devices, assumed to be smartphones with sufficient memory capacity to store medical data from associated medical equipment and enough computational power to update ML models, participate in data communication with the server and medical equipment. This involvement is illustrated in Figure 2 and detailed in the flowchart in Figure 3, where the proposed framework comprises nine steps.

In Step 1, the security administrator initializes the global model with random weights at the hospital server. Personal devices selected for FL download the initial weights to initialize their local models. In Step 2, medical sensors send captured data to paired personal devices using short-range wireless communication. In Step 3, the local model undergoes training to update weights, utilizing a specified number of epochs as outlined in Algorithm 2, once personal devices have accumulated a sufficient amount of data. This strategy is designed to minimize the number of communication rounds needed for model convergence, thereby reducing communication costs through the optimization of bandwidth usage. In Step 4, updated weights of local models are sent to the hospital server via HTTPS communication. Step 5 sees the hospital server aggregating these weights to update the

global model by summing the received weights and dividing by the number of selected participants in a communication round, thereby creating the global model as depicted in formula (6). Step 6 involves the global server sending updated weights to personal devices, and Steps 2-6 are repeated until the weight modifications become insignificant or the model converges. Once the model achieves the desired performance in Step 7, it is deployed for intrusion detection. Step 8 involves periodic activation of XAI. Finally, in Step 9, results of XAI and intrusion detection are sent to the CISO to enhance and debug the ML model for intrusion detection. Such a process is well-suited for the IoMT system since it continuously generates data, which enriches the ML used for IDS.

$$W_{\text{new}} = \frac{1}{N} \sum_{i=1}^N w_i \quad (6)$$

where:

- $W_{\text{new}}$  : The new global model after aggregation.
- $w_i$  : The local model update from client  $i$ .
- $N$  : The total number of participating clients.

### 3.4 XAI Porcess

ML has demonstrated its effectiveness in anomaly detection, particularly in identifying zero-day attacks and new vulnerabilities. This makes ML more advantageous compared to signature-based methods. However, non-transparent ML models, such as ANN, operate as black boxes, making it challenging to explain the reasoning behind the classification of instances, such as identifying an attack. This results in time consumption and ambiguity in analyzing predictions generated by these models. Explainable AI provides a solution by assisting model designers in specifying the impact of each attribute on the classification process. This proves beneficial for model designers, aiding in debugging, enhancing the ML model, gaining insights into its decision-making process, and fostering increased trust in the model.

The implementation of ANN involves deploying a non-transparent model, necessitating post-hoc explanation. Consequently, the feature relevance method was employed, as it aligns well with the framework. Among the various methodologies for determining feature relevance, Shapley Additive Explanations (SHAP) stands out as a widely utilized and agnostic method, introduced by Lundberg and Lee [52]. Rooted in cooperative game theory, SHAP relies on Shapley values, offering both local and global scopes of explanation. Within the proposed framework, the global scope explanation has been applied.

The fundamental principle of SHAP involves attributing a value that represents a median marginal contribution to the prediction across all possible feature combinations, calculated by comparing model performances with and without specific attributes. Mathematically, the Shapley value can be defined as follows (7):

$$\phi_i(v) = \sum_{S \subseteq N \setminus \{i\}} \frac{|S|!(|N| - |S| - 1)!}{|N|!} [v(S \cup \{i\}) - v(S)] \quad (7)$$

where:

$\phi_i(v)$  : Shapley value for player (feature)  $i$  in the cooperative game  $v$ .

$N$  : The set of all players (features).

$S$  : A coalition of players excluding player  $i$ .

$v(S \cup \{i\})$  : The value of the coalition  $S$  extended by adding player  $i$ .

$v(S)$  : The value of the coalition  $S$ .

The SHAP method presented in this framework serves to enhance the trust of model designers in the predictions made by their models. Additionally, it provides regulators with a means to verify the conformity of the framework with international standards concerning the explainability of decision-making, especially in critical sectors such as healthcare. However, for end-users lacking in-depth knowledge of AI and facing challenges in explaining and interpreting SHAP results, a historical record of predictions made by the framework is sufficient to demonstrate its effectiveness in intrusion detection. This, in turn, increases the trust of such users in the proposed framework.

## 4 EXPERIMENT SETUP AND RESULTS

In this section, evaluation of the proposed framework is conducted from various perspectives, utilizing a range of datasets [53]. Initially, the impact of FL parameter modifications on performance is analyzed. Subsequently, the parameters yielding the best results are selected for comparison with the centralized approach. SHAP results are then employed to explain and interpret the outcomes of the proposed framework. Furthermore, a comprehensive discussion of the obtained results is presented, offering valuable insights and interpretations.

### 4.1 Hardware Description

The experimentation was conducted utilizing Google Colab Pro as the designated testing environment. This cloud-based platform, constructed upon the foundation of Jupyter Notebook, offers collaborative access and augmented computational capabilities through GPU-equipped virtual machines. The specific environment, operating on the Linux operating system, was endowed with 12.7 GB of RAM and a storage capacity of 166.8 GB, facilitating the efficient management of data and computations.

To support the research endeavor, an array of essential packages was employed, encompassing TensorFlow, Pandas, NumPy, scikit-learn, SHAP for XAI, and Flower—a Framework for FL. The latter holds the advantage of executing on a large-scale FL [54] and can be employed to compare the outcomes of this study with those utilizing the same package. These packages assumed a pivotal role in the implementation and analysis of the experiments, furnishing a diverse range of tools and functionalities.

### 4.2 Dataset Description

Experiments were carried out on four distinct datasets containing attacks that could potentially impact the availability, confidentiality, and integrity of IoMT systems. These datasets include NSL-KDD, UNSW-NB15, and ToN-IoT, all comprising network data, and WUSTL-EHMS, which encompasses both network and medical data. Each dataset is described in detail as follows:

- **NSL-KDD** : The KDD99 and NSL-KDD datasets [13] were created by the IST division at the Lincoln Laboratories of the Massachusetts Institute of Technology. To generate the DARPA 98 dataset from raw packets, they developed a simulation testbed within the U.S. Air Force LAN system that included both normal and attack scenario traffic. Subsequently, this dataset was renamed KDD99 and included data characteristics derived from packets. The NSL-KDD dataset, an improved version of KDD99, was later developed to address limitations of the original dataset, such as removing redundant data and achieving a better balance between samples in the training and testing sets. The NSL-KDD dataset encompasses various attack categories, including Probing, Remote to Local (R2L), DoS, and User to Root (U2R), alongside a "Normal" class representing legitimate network traffic. Comprising 41 features, the dataset includes network connection attributes such as protocol type, service, source and destination IP addresses, and source and destination ports, among others.
- **UNSW-NB15** : The UNSW-NB15 dataset was officially released in 2015 by the Cyber Range Lab [26], which operates under the auspices of the prestigious Australian Center for Cyber Security. Due to its remarkable utility, the dataset has become a common choice for researchers within the cyber security domain, particularly among the research community affiliated with the Australian Centre for Cyber Security (ACCS). In the case of the UNSW-NB15 dataset, the authors opted to utilize unprocessed network packets, which were generated using the highly regarded IXIA Perfectstorm program. As part of the dataset evaluation, a comprehensive range of nine attack scenarios were meticulously implemented, encompassing diverse types such as DoS, fuzzes, analysis, backdoor, generic, reconnaissance, shellcode, exploits, and worms. To provide a holistic representation of network traffic, the dataset also includes a dedicated "Normal" class, specifically designed to capture legitimate network activity. Notably, a total of 49 network traffic features were meticulously extracted from the dataset, employing the robust Argus and Bro-IDS programs as essential analytical tools.
- **ToN-IoT** : The ToN-IoT dataset [18], released by the IoT Lab of UNSW Canberra Cyber, addresses the limitations of existing datasets by collecting heterogeneous data from IoT and IIoT sources. It includes telemetry data, system logs, and system network traffic, providing a realistic representation of IoT networks. The dataset enables the evaluation of AI-based cybersecurity applications and features diverse attack scenarios such as XSS, DDoS, DoS, password cracking, reconnaissance, MITM, ransomware, backdoors, and injection attacks. Represented in CSV format, the dataset includes categorized columns for attack or normal behavior, facilitating analysis. The ToN-IoT dataset is a valuable resource for assessing the effectiveness of AI-enabled cybersecurity applications across IoT, network traffic, and operating systems.
- **WUSTL-EHMS** : Using a real-time Enhanced Healthcare Monitoring System (EHMS) testbed, the WUSTL-EHMS dataset was generated [15]. Due to the limited availability of a dataset that integrates these biometrics, this testbed accrues both the network flow metrics and patients' biometrics. This dataset comprises man-in-the-middle attacks, spoofing and data injection. The spoofing attack merely sniffs the protocols passing through the gateway and the server, thus infringing upon the confidentiality of the patient's data. The data injection attack is employed to dynamically modify the packets, thereby infringing upon the integrity of the data.

### 4.3 Data preprocessing

During the data preprocessing phase, a diverse array of methods was employed to optimize the dataset for analysis. To begin, a mapping function was utilized to assign binary values, effectively

distinguishing instances representing attacks from those that did not, thereby enabling a clear classification of the data. The transformation of Boolean values into binary further streamlined the dataset’s representation. For categorical features, the ordinal and OneHotEncoder techniques were applied, ensuring their proper handling in the subsequent analysis. In order to maintain an unbiased approach, certain features primarily used for dataset labeling were meticulously removed. Additionally, features that held a single value, bearing no meaningful information for the model’s learning process, were excluded from the dataset. Subsequently, numerical features underwent standardization using the StandardScaler method, optimizing their scale and improving their compatibility with the model.

Ultimately, the dataset was partitioned into an 80% training set and a 20% testing set. In the context of FL, the 80% of the training data are independently and identically distributed among clients, while the remaining 20% of the test set is utilized for evaluating the global model. This division facilitated the model’s learning process on the training set, while the testing set provided an independent evaluation of the model’s performance. These preprocessing steps were essential in preparing the data for effective model training and evaluation.

#### 4.4 ML Algorithm

The construction of various ANN models tailored to specific datasets involved distinctive configurations. For the UNSW-NB15 dataset, ANNs were constructed with seven hidden layers, each comprising a different number of units: 150, 120, 90, 60, 30, 20, and 10 units, respectively. Conversely, the ToN-IoT dataset utilized an ANN model with five hidden layers, incorporating 60, 40, 30, 20, and 10 units, respectively. In the case of the NSL-KDD dataset, a five-layered ANN model was established, featuring 80, 40, 30, 20, and 10 units. An ANN model was constructed for the WUSTL-EHMS dataset, comprising three hidden layers that were specified to contain 10, 20, and 40 units, respectively.

#### 4.5 Evaluation metrics

In the following formulas, True Positive (TP) denotes instances that were correctly identified as positive, False Negative (FN) represents instances that were incorrectly classified as negative, False Positive (FP) stands for instances incorrectly classified as positive, and True Negative (TN) corresponds to instances correctly classified as negative. These measures are indispensable for assessing the overall performance of a classification model [55].

- **Confusion matrix** : The confusion matrix is a tabular representation that provides a summary of the performance of a classification model through the counts of TP, TN, FP and FN [55].
- **Recall** : is a performance metric that quantifies the accurate identification of positive instances by a model or system, relative to the overall count of positive instances. To calculate it, the quantity of TP is divided by the sum of TP and FN. Recall is mathematically represented as [56] :

$$Recall = \frac{TP}{TP+FN}$$

- **F1-score** : It enables the assessment of the accuracy of a model and integrates precision and recall metrics. A high F1 score signifies small FP and FN [57] :

$$F1 - score = 2 \times \frac{Precision \times Recall}{Precision + Recall}$$

- **Precision :** is a performance metric that quantifies the accuracy of positive identifications made by a model or system. It measures the ratio of TP to the sum of TP and FP. In other words, precision determines the proportion of positive identifications that are actually correct [56]. Mathematically, precision can be represented as:

$$Precision = \frac{TP}{TP + FP}$$

- **Accuracy :** represents the proportion of the entire sample set that the model accurately predicts [58]:

$$Accuracy = \frac{TP + TN}{TP + TN + FP + FN}$$

- **Loss :** is a mathematical function used to quantify the disparity between the anticipated output of a ML model and the factual target value associated with a certain input [59].

## 4.6 Experiment Results

The testing methodology encompassed a meticulous examination of several crucial elements. First and foremost, an emphasis was placed on the selection of optimal parameters within the FL process. This involved a systematic exploration to attain peak performance, with a focus on achieving high rates for each tested metric while concurrently reducing the number of communication rounds. Key aspects considered in this optimization process included increasing the number of participating clients, elevating the fraction of clients engaged in each FL round, and boosting the local epochs executed by participating clients.

Furthermore, the study involved a meticulous comparison between the results derived from the optimized FL approach, showcasing superior performance, and those obtained from a centralized IDS. This comparative analysis aimed to provide valuable insights into the efficacy of the FL model in relation to the traditional centralized approach.

To enhance the interpretability and understanding of the different models under examination, the SHAPE method was applied. This post-analysis method allowed for the interpretation and explanation of the top-performing models across various datasets. The incorporation of SHAPE into the evaluation process aimed to offer a deeper understanding of the intricacies and decision-making processes within the models that demonstrated exceptional performance across diverse testing scenarios.

metric / clients number	2	4	8
accuracy	0.9807	0.9808	0.9804
precision	0.9647	0.9618	0.9633
recall	0.9807	0.9841	0.9814
f1-score	0.9726	0.9728	0.9723
TP	31614	31724	31635
TN	58816	58712	58769
FP	1157	1261	1204
FN	622	512	601
loss	0.0521	0.0543	0.0524
auc	0.9978	0.9977	0.9976
communication rounds	52	56	48

(a) ToN-IoT dataset.

metric / clients number	2	4	8
accuracy	0.9881	0.9883	0.9881
precision	0.9431	0.9424	0.9511
recall	0.9482	0.9508	0.9392
f1-score	0.9456	0.9466	0.9451
TP	1061	1064	1051
TN	9083	9082	9093
FP	64	65	54
FN	58	55	68
loss	0.1009	0.0346	0.0542
auc	0.9982	0.9984	0.9983
communication rounds	80	33	37

(b) UNSW\_NB15 dataset

metric / clients number	2	4	8
accuracy	0.9856	0.9904	0.9905
precision	0.9883	0.99	0.9904
recall	0.9817	0.99	0.9898
f1-score	0.985	0.99	0.99
TP	13990	14108	14106
TN	15286	15309	15315
FP	166	143	137
FN	261	143	145
loss	0.237	0.0822	0.0652
auc	0.9846	0.9958	0.9973
communication rounds	50	27	18

(c) NSL-KDD dataset.

metric / clients number	2	4	8
accuracy	0.9378	0.9381	0.9381
precision	0.9339	0.9381	0.9626
recall	0.53	0.53	0.515
f1-score	0.6762	0.6773	0.671
TP	212	212	206
TN	2849	2850	2856
FP	15	14	8
FN	188	188	194
loss	0.1973	0.2	0.1904
auc	0.8927	0.8996	0.8997
communication rounds	15	16	24

(d) WUSTL-EHMS dataset.

Table 2: Results of the Number of Clients Test on FL Performances Using Different Datasets

metric / clients fractions	0.1	0.5	1
accuracy	0.9813	0.9805	0.9804
precision	0.9621	0.9622	0.9633
recall	0.9853	0.9828	0.9814
f1-score	0.9735	0.9622	0.9723
TP	31761	31683	31635
TN	58721	58729	58769
FP	1252	1244	1204
FN	475	553	601
loss	0.049	0.0507	0.0524
auc	0.998	0.9979	0.9976
communication rounds	52	60	48

(a) Ton\_Iot dataset.

metric / clients fractions	0.1	0.5	1
accuracy	0.9882	0.9882	0.9881
precision	0.9471	0.944	0.9511
recall	0.9446	0.9482	0.9392
f1-score	0.9459	0.9461	0.9451
TP	1057	1061	1051
TN	9088	9084	9093
FP	59	63	54
FN	62	58	68
loss	0.1697	0.208	0.0542
auc	0.9982	0.9982	0.9983
communication rounds	73	83	37

(b) UNSW\_NB15 dataset.

metric / clients fractions	0.1	0.5	1
accuracy	0.9863	0.9863	0.9905
precision	0.9891	0.9881	0.9904
recall	0.9823	0.9834	0.9898
f1-score	0.9857	0.9857	0.99
TP	13999	14014	14106
TN	15298	15283	15315
FP	154	169	137
FN	252	237	145
loss	0.1766	0.2055	0.0652
auc	0.9888	0.9869	0.9973
communication rounds	50	50	18

(c) NSL-KDD dataset.

metric / clients fractions	0.1	0.5	1
accuracy	0.9384	0.939	0.9381
precision	0.9061	0.9313	0.9626
recall	0.555	0.5425	0.515
f1-score	0.6884	0.6856	0.671
TP	222	217	206
TN	2841	2848	2856
FP	23	16	8
FN	178	183	194
loss	0.1807	0.2107	0.1904
auc	0.917	0.8956	0.8997
communication rounds	30	17	24

(d) WUSTL-EHMS dataset.

Table 3: Results of the Fractions of Clients Test on FL Performances Using Different Datasets

metric / local epochs number	1	2	5	8
accuracy	0.98	0.9806	0.9809	0.9801
precision	0.961	0.9628	0.9634	0.9625
recall	0.9827	0.9825	0.9828	0.9814
f1-score	0.97	0.973	0.973	0.972
TP	31678	31671	31680	31636
TN	58689	58749	58770	58740
FP	1284	1224	1203	1233
FN	558	565	556	600
loss	0.0538	0.0538	0.0497	0.0546
auc	0.9977	0.9977	0.9979	0.9977
communication rounds	35	15	11	6

(a) ton\_iot dataset.

metric / local epochs number	1	2	5	8
accuracy	0.9887	0.9888	0.989	0.9886
precision	0.9448	0.9354	0.9498	0.953
recall	0.95	0.9618	0.9472	0.9399
f1-score	0.9474	0.9484	0.9485	0.9464
TP	1044	1057	1041	1033
TN	9106	9094	9112	9116
FP	61	73	55	51
FN	55	42	58	66
loss	0.0393	0.0261	0.0251	0.0281
auc	0.9989	0.999	0.999	0.999
communication rounds	30	12	5	2

(b) UNSW\_NB15 dataset.

metric / local epochs number	1	2	5	8
accuracy	0.9869	0.9858	0.9865	0.9866
precision	0.993	0.9925	0.9953	0.9899
recall	0.9793	0.9775	0.9762	0.9818
f1-score	0.9861	0.985	0.986	0.9859
TP	13841	13815	13797	13876
TN	15472	15465	15505	15429
FP	98	105	65	141
FN	292	318	336	257
loss	0.0704	0.0726	0.0598	0.1652
auc	0.997	0.9971	0.9974	0.9897
communication rounds	14	7	12	10

(c) NSL-KDD dataset.

metric / local epochs number	1	2	5	8
accuracy	0.9308	0.9286	0.9286	0.9326
precision	0.918	0.9367	0.96	0.9074
recall	0.5341	0.5045	0.4909	0.5568
f1-score	0.6753	0.6558	0.65	0.69
TP	235	222	216	245
TN	2803	2809	2815	2799
FP	21	15	9	25
FN	205	218	224	195
loss	0.2222	0.2219	0.2247	0.2098
auc	0.8841	0.8766	0.8799	0.901
communication rounds	18	7	3	3

(d) WUSTL-EHMS dataset.

Table 4: Results of the Number of Local Epochs Test on FL Performances Using Different Datasets

**FL Parameters Selections** The exploration of the dynamics of FL involved a meticulous analysis of various parameters that could impact performance and the number of communication cycles. These parameters include the number of patients, the fraction fit, and the number of local epochs.

To initially assess the impact of increasing the number of patients and participants in the FL process on performance and the number of communication cycles, the local epochs were set to 1, the fraction fit to 1, and the number of clients was varied to 2, 4, and 8.

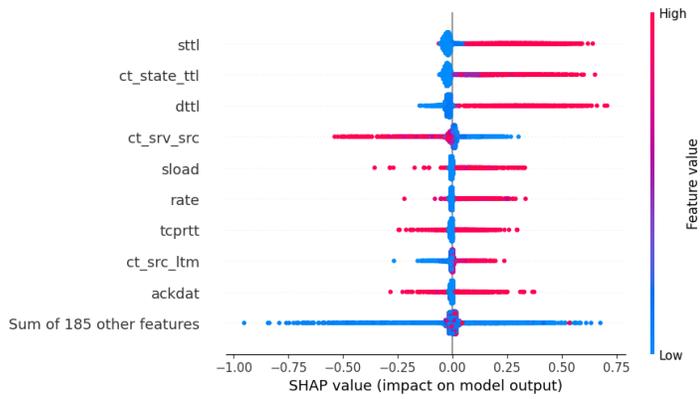
The increase in the number of clients led to a noticeable reduction in communication cycles to achieve the desired performance levels. This trend was observed in the `ton_iot` and `NSL-KDD` datasets, achieving the lowest number of communication cycles with 8 clients compared to other tests, as shown in Figures 2a and 2c respectively. However, with the `UNSW_NB15` dataset, the lowest number of communication cycles to achieve the desired performance was reached with 4 clients, close to that obtained with 8 clients but reducing more than half the number of communication cycles compared to using only 2 clients, as observed in Figure 2b, confirming the trend observed with the other datasets, `ton_iot` and `NSL-KDD`. However, in the context of the `WUSTL-EHMS` dataset, an opposite trend is observed where increasing the number of clients implies an increase in the number of communication rounds to achieve the desired performance, as shown in Figure 2d. This can be explained by the low number of samples in the dataset, leading to a limited availability of samples between clients, requiring more communication rounds to generalize.

Next, the examination shifts to the test of fraction fit and its impact on performance and the number of communication cycles. For this purpose, local epochs are set to 1, and the number of clients is fixed at 8, as demonstrated previously to reduce the number of communication rounds. Subsequently, the fraction fit percentage is varied to 0.1, 0.5, and 1.

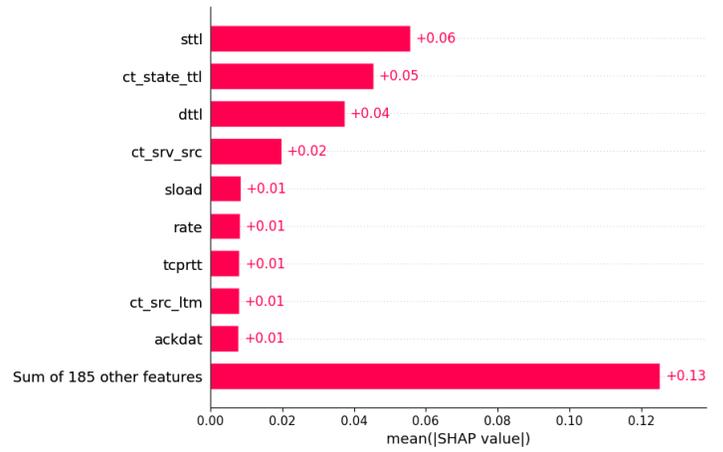
Moreover, increasing the adjustment of the fit fractions proved effective in reducing the number of communication cycles while achieving the desired results. This is observed in the `ton_iot`, `UNSW_NB15`, and `NSL-KDD` datasets, illustrated in Figures 3a, 3b, and 3c respectively. However, for the `WUSTL-EHMS` dataset, the lowest number of communication rounds to achieve the desired performance is reached with a fraction fit of 0.5, slightly increasing in the case of fraction fit = 1, confirming the trend observed with the other datasets.

Finally, the examination focuses on the test of the number of local epochs and its influence on performance and the number of communication cycles. For this analysis, fraction fit is set to 1, and the number of clients is fixed at 8, given that these parameters have been demonstrated previously to reduce the number of communication rounds. Subsequently, the number of local epochs is varied to 1, 2, 5, and 8.

A remarkable observation was made regarding the increase in the number of local epochs, revealing a consistent reduction in communication cycles while achieving commendable performance. This observed trend was consistent for all tested datasets, as shown in Figures 4a, 4b, and 4d, except for the `NSL-KDD` dataset where the best number of communication rounds is achieved with only 2 epochs, as shown in Figure 4c, although it remains close to that obtained with 8 epochs, confirming the downward trend of increasing the number of local epochs on the number of communication rounds.

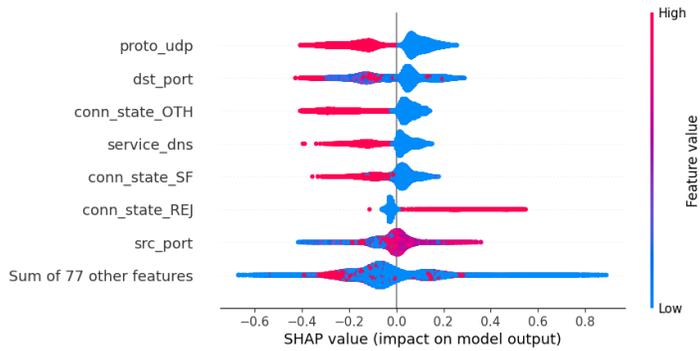


(a) Beeswarm Plot.

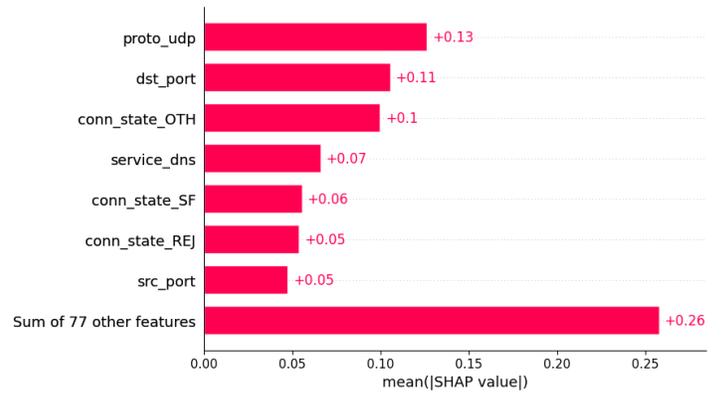


(b) Bar Plot.

Fig. 4: XAI Results for UNSW-NB15 Dataset.

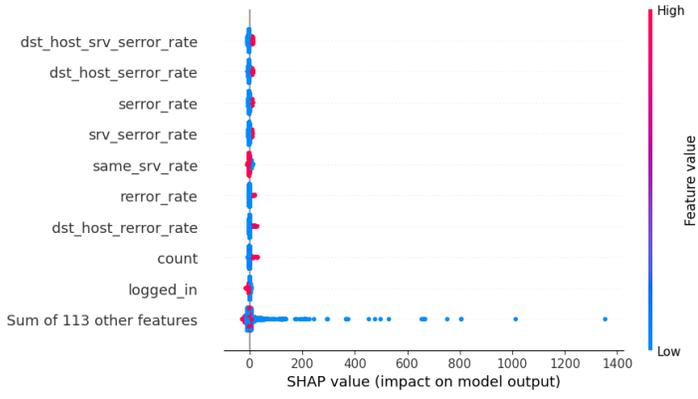


(a) Beeswarm Plot.

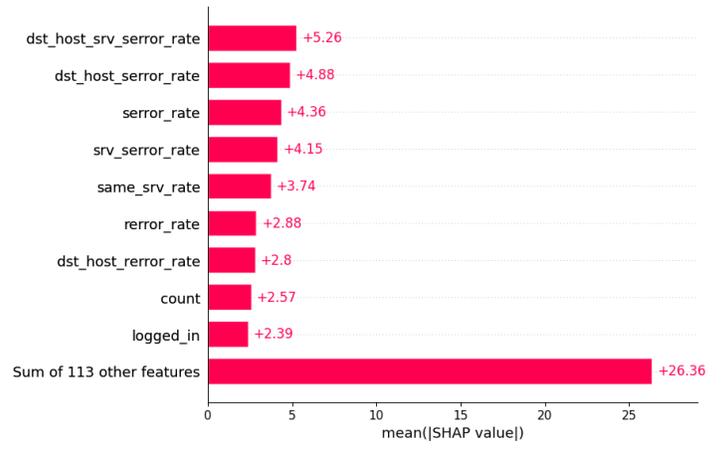


(b) Bar Plot.

Fig. 5: XAI Results for ToN-IoT Dataset.

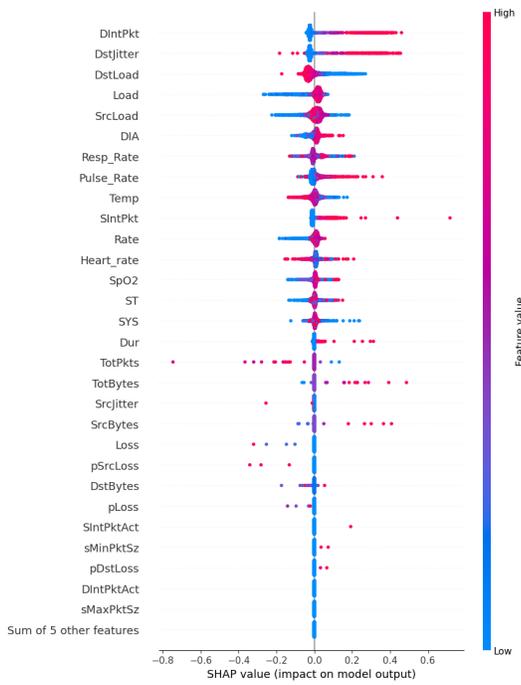


(a) Beeswarm Plot.

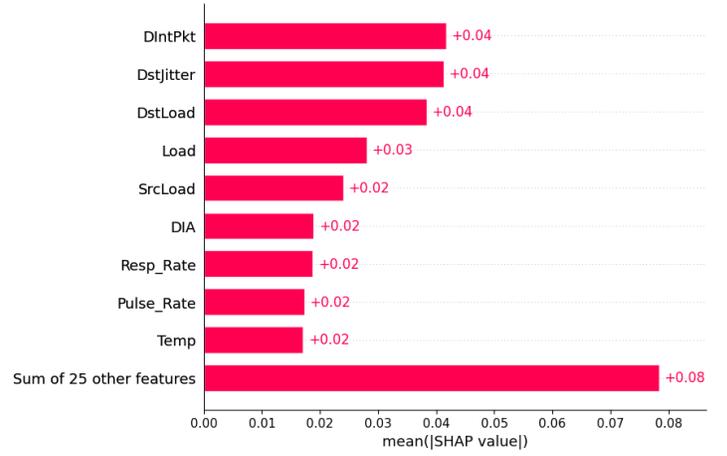


(b) Bar Plot.

Fig. 6: XAI Results for NSL-KDD Dataset.



(a) Beeswarm Plot.



(b) Bar Plot.

Fig. 7: XAI Results for WUSTL-EHMS Dataset.

**XAI results** The majority of research conducted in the field of IDS-based ML focuses on performance aspects, neglecting the explanatory side of ML/DL models, which lack transparency and trust. XAI provides a solution to explain complex models, enabling the identification of issues and validating the accuracy of ML models for threat detection. This helps administrators and security analysts gain a better understanding of the model’s reasoning.

Previous test results demonstrate the IDS system’s commendable performance in anomaly detection. However, an investigation into why the proposed solution predicts as it does is imperative. To address this concern, the SHAP method was employed, enabling the identification of feature relevance in anomaly detection. The outcomes of SHAP method can be depicted graphically, utilizing variable-length bars and color coding called beeswarm plot. This visualization effectively demonstrates how each level or range of values of a particular feature positively or negatively influences the classification result. Each point on the graph represents a feature value. Red points denote higher feature values, while blue points indicate lower feature values. Values on the left side of the x-axis tend toward the normal class, whereas those on the right side tend toward the anomaly class [60]. There is also other types of graphs, such as bar plots. In these plots, the x-axis represents the Shapley value, and the y-axis represents the feature names. Features with the most significant impact are positioned at the top of the graph, while those with the least impact are at the bottom [61].

In this approach, the SHAP value is applied to the final FL model, achieving the best performance using the test dataset. This process produced two types of graphics: beeswarm plots and bar plots.

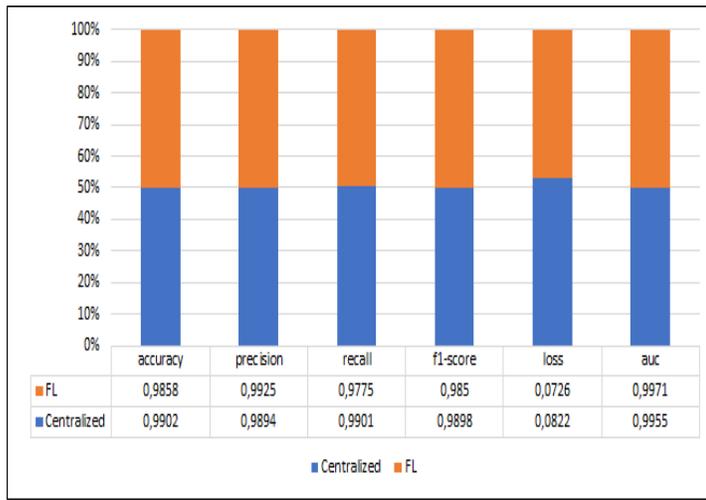
The SHAP results for the UNSW-NB15 dataset are depicted in Figure 4, while the key features exerting the most significant impact on the anomaly detection classification process, as shown in Figure 4b, include `sttl` (Time to live from the source to the destination), `ct_state_ttl` (Connection state value of time to live), and `dttl` (Time to live from the destination to the source). Notably, high values of these features, all linked to Time To Live (TTL), play a pivotal role in anomaly detection, visually represented in the accompanying figures 4a. Prominent patterns emerge, underscoring that elevated values in `sttl`, `ct_state_ttl`, and `dttl` serve as indicators of anomalies, especially concerning TTL. Under normal circumstances, TTL values tend to exhibit stability or fall within specific ranges. However, higher values may signify abnormal extensions of connections, potentially employed to circumvent temporary security mechanisms. It is essential to note that certain attacks comprise very few samples, posing a challenge for ML in discerning crucial features for the detection of such anomalies.

In the ToN-IoT dataset, as illustrated in Figure 5, the features wielding the most significant impact on anomaly detection classification include `proto_udp` (indicating the use of UDP), `dst_port` (representing destination ports), `conn_state_oth` (denoting other unspecified connection states), `service_dns` (reflecting the use of DNS services), `conn_state_SF` (indicating an established connection with successful data exchange), `conn_state_rej` (signifying connection rejection or inability to establish), and `src_port` (depicting source ports from the endpoint’s TCP/UDP ports), as shown in Figure 5b. The absence of UDP protocol usage, as demonstrated in Figure 5a, is pivotal in detecting anomalies, emphasizing its role in discerning abnormal network behavior. Notably, lower destination port numbers indicate ongoing attacks, with attackers often targeting well-known services associated with such ports (e.g., FTP=21, SSH=22, or HTTP=80). Correlated attributes, namely `conn_state_oth`, `conn_state_SF`, and `conn_state_rej`, play a critical role in attack detection. The absence of a specific connection state in `conn_state_oth`, as depicted in Figure 5a, suggests potential interception or falsification of traffic, while `conn_state_SF` points to established connections without data exchange, possibly indicating suspicious activities. Simultaneously, `conn_state_rej` highlights

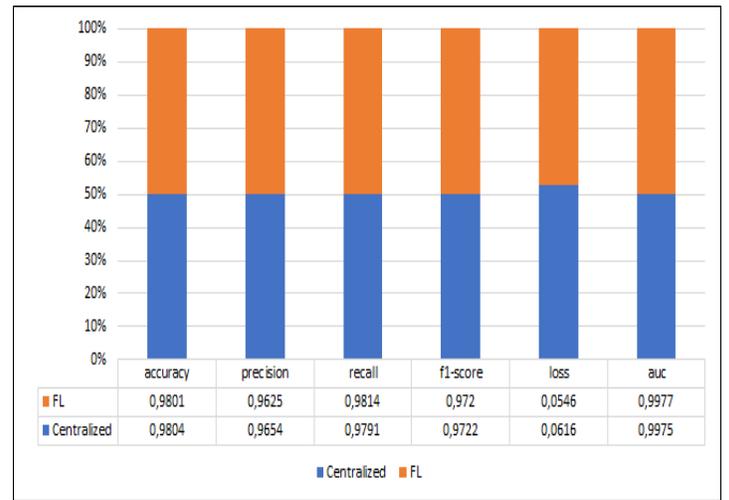
repeated or massive attempts to establish rejected connections, hinting at DDoS attacks or vulnerability exploitation. The absence of DNS port usage, as shown in Figure 5a, indicates a potential attack, as attackers may manipulate DNS requests to mask their activities. Additionally, elevated values of the source port attribute enhance attack detection, as attackers often initiate attacks from dynamic ports not assigned to well-known services like FTP.

For the NSL-KDD dataset, SHAP results are illustrated in Figure 6. The crucial features dictating the anomaly detection classification process include `dst_host_srv_error_rate`, `dst_host_error_rate`, `error_rate`, and `srv_error_rate` as demonstrated in Figure 6b. These features bear unique significance, delineating various aspects of connection behavior. Notably, `dst_host_srv_error_rate` quantifies the percentage of connections activating specific flags among those aggregated in `dst_host_srv_count`, while `dst_host_error_rate` gauges the same metric within `dst_host_count`. Similarly, `error_rate` represents the percentage of connections with specific flags activated among those aggregated in `count`, and `srv_error_rate` measures the percentage of connections featuring SYN errors. A comprehensive analysis of Figure 6a reveals a compelling trend where elevated values of `dst_host_srv_error_rate`, `dst_host_error_rate`, `error_rate`, and `srv_error_rate` significantly contribute to the detection of attacks. These features act as key indicators of anomalies, signaling a substantial increase in errors or failures within connections. This heightened activity may indicate attacks aiming to overwhelm target system resources, potentially rendering them unavailable. Furthermore, these anomalies could signify unauthorized access attempts, exploitation of known vulnerabilities, or even reconnaissance and probing of the network. It's noteworthy that while these features prove highly relevant for various attack types, they exhibit comparatively less relevance for U2R-type attacks. This observation can be attributed to the limited number of samples available for such attacks.

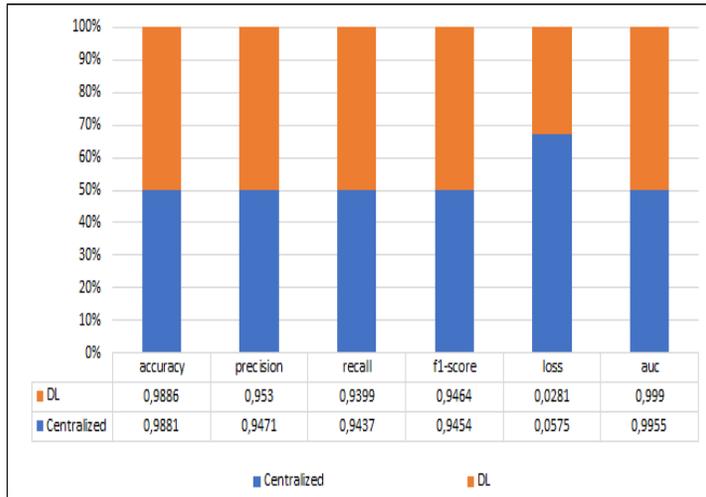
The SHAP results for the WUSTL-EHMS dataset, as illustrated in Figure 7, highlight features influencing the classification process in anomaly detection. These features, outlined in Figure 7b, include `Dintpkt` (Destination Inter Packet), `dstjitter` (Destination Jitter), `dstload` (Destination Load), `load`, and `srcload` (Source Load). Each of these features holds distinct relevance for understanding and characterizing network behavior, especially in the context of health-related host data. Significantly, features associated with health data have a profound impact on detecting attacks, particularly those related to data injection. Anomalies in health-related metrics can be identified by values deviating from typical ranges. For example, elevated `pulse_rate` or unusually low temperatures, as depicted in Figures 7a, can signal abnormal conditions. Elevated values of `Dintpkt` or `dstjitter`, which are correlated features, may indicate unusual intervals or abnormal temporal variations between packets or data received by the destination. In the context of spoofing, such variations could signal an attempt to manipulate network traffic, concealing or altering the true origin of packets. This observation aligns with the understanding that packets in spoofing scenarios are often manually modified by attackers, sent individually with extended time intervals between them, rather than in an organized flow. Low values of `dstload`, `load`, and `srcload` also play a significant role in anomaly detection. A destination with low load may be unusual in a normal context, potentially indicating an attacker not targeting system availability but engaging in other types of attacks, such as injection or scanning attacks. This behavior might be explained by the attacker's intent to remain inconspicuous and avoid detection, highlighting the multifaceted role these features play in discerning anomalies within network behavior.



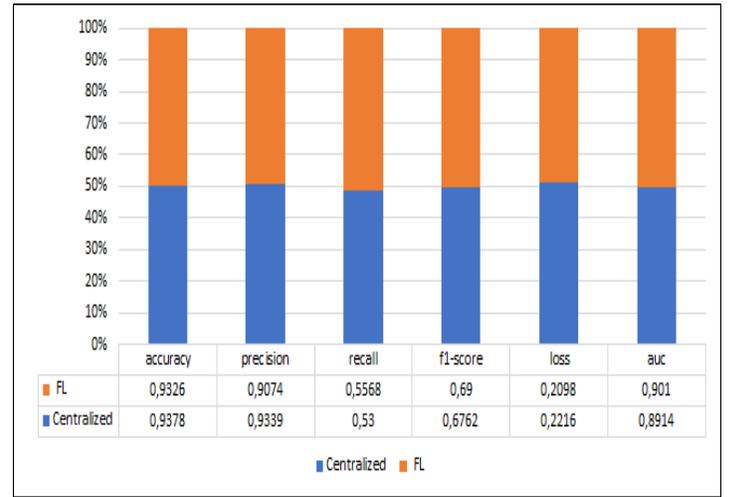
(a) NSL-KDD dataset



(b) TON\_IOT dataset



(c) UNSW\_NB15 dataset



(d) WUSTL-EHMS dataset

Fig. 8: Centralized and FL Performances

**Centralized vs FL :** In the context of comparing the centralized and federated approaches, we meticulously selected parameters conducive to achieving optimal performance for FL and juxtaposed these outcomes with those of the centralized approach. Comparative tests were conducted on diverse datasets, relying on metrics such as accuracy, precision, recall, F1 score, and AUC.

The results were consolidated into stacked bar plots, as depicted in Figure 8, where FL results are represented in orange, and centralized results are represented in blue. It is observed that the outcomes on the NSL-KDD, TON\_IOT, UNSW\_NB15, and WUSTL-EHMS datasets, presented in Figures 8a, 8b, 8c, and 8d respectively, show bars being halved, indicating comparable results between FL and centralized approaches. Consequently, training models on separate data partitions generalizes as effectively as training a global model on the entire dataset. This dual advantage of achieving comparable detection outcomes while preserving data privacy highlights the efficacy and privacy-centric nature of the FL-based IDS, positioning it as a robust and privacy-aware solution for intrusion detection.

## 5 DISCUSSION

The proposed framework for intrusion detection in the IoMT system based on DL for anomaly detection, FL for model training and privacy protection, and XAI for enhanced interpretability and explainability. This distinctive approach, in contrast to existing literature, sets our work apart. The introduction of an IDS based on DL underscores its real-time efficiency in swiftly identifying network or host-based attacks that could compromise the integrity, confidentiality, and availability of the IoMT system. By leveraging DL as a ML method, our framework enables the automatic selection of pertinent features, offering an end-to-end solution that operates seamlessly without relying on third-party interventions. This streamlined approach enhances the robustness and autonomy of the intrusion detection process within the IoMT system.

The proposed solution places a paramount emphasis on safeguarding patient privacy by employing FL, which involves sharing model weights instead of actual patient data. By optimizing FL parameters, the communication rounds was significantly reduced, thereby minimizing bandwidth consumption, preventing network congestion, and ensuring the scalability of the system. The distributed nature of FL proves instrumental in positioning the IDS in close proximity to potential attack sources. This proximity enhances the system’s agility, allowing for rapid and effective detection and response to security threats. This decentralized approach not only bolsters the overall security posture but also contributes to the expeditious identification and mitigation of potential risks to patient data within the IoMT ecosystem.

The proposed system delivers an explanation and interpretation of the ML model for anomaly detection, thereby enhancing trust in the capability of the proposed DL-based IDS for anomaly detection. Concurrently, it assists regulators seeking to verify compliance with international standards. For users of the proposed framework, such as patients, trust can be reinforced by presenting a performance history achieved by the system. This historical record serves to strengthen trust in the reliable execution of the system. Moreover, the proposed IDS functions as a valuable decision aid, empowering Chief Information Security Officers (CISOs) to intervene promptly in case of anomaly detection. Whether triggered by communication issues, medical emergencies, or security attacks, this intervention capability ensures a proactive response to safeguard the integrity and security of the IoMT system.

Demonstrating high performance across a spectrum of tests involving diverse datasets, encompassing both network and medical data, serves as compelling evidence of the effectiveness and

robustness of the proposed solution. A comparative analysis between the centralized approach and FL underscores that FL attains comparable results. Notably, FL achieves this parity while prioritizing privacy, steering clear of network congestion, and mitigating the risks associated with single points of failure. This comparison highlights the solution’s ability to deliver equivalent outcomes without compromising on crucial aspects such as data privacy and system reliability.

Yet, a significant challenge emerges due to the scarcity of datasets explicitly tailored for IoMT systems, featuring diverse attacks and balanced class instances. This scarcity impedes the validation of security solutions and the comparative analysis of distinct contributions to IoMT system security.

## 6 CONCLUSION

In conclusion, this study introduces a framework for an IDS based on an ANN enriched with FL and XAI methods. The synergistic integration of these components enhances robust attack detection in the context of the IoMT, emphasizing data privacy and ensuring model explainability and interpretability. The IDS architecture capitalizes on FL, fostering collaborative model training while upholding the confidentiality of sensitive data, thereby addressing privacy concerns prevalent in healthcare. Additionally, the incorporation of XAI bolsters transparency, ensuring compliance with regulatory requirements and healthcare legislation. This, in turn, cultivates greater trust in the decision-making process of the system among stakeholders. A comprehensive evaluation across diverse datasets containing both network and medical data underscores the applicability and resilience of the proposed solution. Particularly noteworthy are the results showcasing the efficacy of the optimized FL method, achieving an accuracy surpassing 98%, comparable to traditional centralized approaches. Furthermore, the provision of explanations and result interpretations using XAI adds an extra layer of assurance, reinforcing trust for ML model designers, regulators, and users of IoMT systems within the proposed framework.

Future perspectives involve strengthening the solution against poisoning attacks, refining the FL model by improving client selection and dataset partitioning. Additionally, the solution will undergo rigorous testing with newly curated datasets.

## References

1. CompTIA. Top internet of things stats and facts, 2023. <https://connect.comptia.org/blog/top-internet-of-things-stats-facts>, last accessed 2023-07-23.
2. Ayoub Si-Ahmed, Mohammed Ali Al-Garadi, and Narhimene Boustia. Survey of machine learning based intrusion detection methods for internet of medical things. *Applied Soft Computing*, page 110227, 2023.
3. Rebecca Bace and Peter Mell. Nist special publication on intrusion detection systems. Technical report, Booz-allen and Hamilton Inc MCLEAN VA, 2001.
4. James Franklin. The elements of statistical learning: data mining, inference and prediction. *The Mathematical Intelligencer*, 27(2):83–85, 2005.
5. Aurélien Géron. Hands-on machine learning with scikit-learn and tensorflow: Concepts. *Tools, and Techniques to build intelligent systems*, 2017.
6. Nitin Namdeo Pise and Parag Kulkarni. A survey of semi-supervised learning methods. In *2008 International conference on computational intelligence and security*, volume 2, pages 30–34. IEEE, 2008.
7. Peter Kairouz, H Brendan McMahan, Brendan Avent, Aurélien Bellet, Mehdi Bennis, Arjun Nitin Bhagoji, Kallista Bonawitz, Zachary Charles, Graham Cormode, Rachel Cummings, et al. Advances and open problems in federated learning. *Foundations and Trends® in Machine Learning*, 14(1–2):1–210, 2021.

8. Qiang Yang, Yang Liu, Tianjian Chen, and Yongxin Tong. Federated machine learning: Concept and applications. *ACM Transactions on Intelligent Systems and Technology (TIST)*, 10(2):1–19, 2019.
9. Michael Van Lent, William Fisher, and Michael Mancuso. An explainable artificial intelligence system for small-unit tactical behavior. In *Proceedings of the national conference on artificial intelligence*, pages 900–907. Citeseer, 2004.
10. Sheikh Rabiul Islam, William Eberle, Sid Bundy, and Sheikh Khaled Ghafoor. Infusing domain knowledge in ai-based” black box” models for better explainability with application in bankruptcy prediction. *arXiv preprint arXiv:1905.11474*, 2019.
11. Timo Speith. A review of taxonomies of explainable artificial intelligence (xai) methods. In *Proceedings of the 2022 ACM Conference on Fairness, Accountability, and Transparency*, pages 2239–2250, 2022.
12. Zhenyang Sun, Gangyi An, Yixuan Yang, and Yasong Liu. Optimized machine learning enabled intrusion detection 2 system for internet of medical things. *Franklin Open*, 6:100056, 2024.
13. L Dhanabal and SP Shantharajah. A study on nsl-kdd dataset for intrusion detection system based on classification algorithms. *International journal of advanced research in computer and communication engineering*, 4(6):446–452, 2015.
14. Ilhan Firat Kilincer, Fatih Ertam, Abdulkadir Sengur, Ru-San Tan, and U Rajendra Acharya. Automated detection of cybersecurity attacks in healthcare systems with recursive feature elimination and multilayer perceptron optimization. *Biocybernetics and Biomedical Engineering*, 43(1):30–41, 2023.
15. D. Unal A. A. Hady, A. Ghubaish, T. Salman and R. Jain. WUSTL EHMS 2020 Dataset for Internet of Medical Things (IoMT) Cybersecurity Research, 2019. <https://www.cse.wustl.edu/~jain/ehms/index.html>, last accessed 2021-12-29.
16. Mohiuddin Ahmed, Surender Byreddy, Anush Nutakki, Leslie F Sikos, and Paul Haskell-Dowland. Ecuioht: A dataset for analyzing cyberattacks in internet of health things. *Ad Hoc Networks*, 122:102621, 2021.
17. Hai Tao, Md Zakirul Alam Bhuiyan, Ahmed N Abdalla, Mohammad Mehedi Hassan, Jasni Mohamad Zain, and Thaier Hayajneh. Secured data collection with hardware-based ciphers for iot-based healthcare. *IEEE Internet of Things Journal*, 6(1):410–420, 2018.
18. Nour Moustafa. A new distributed architecture for evaluating ai-based security systems at the edge: Network ton\_iiot datasets. *Sustainable Cities and Society*, 72:102994, 2021.
19. Zhaoyang Gu, Liangliang Wang, Jinguo Li, Mi Wen, and Yuping Liu. Intrusion detection method based on stacked sparse autoencoder and sliced gru for connected healthcare systems. *Arabian Journal for Science and Engineering*, 48(2):2061–2074, 2023.
20. Constantinos Koliass, Georgios Kambourakis, Angelos Stavrou, and Stefanos Gritzalis. Intrusion detection in 802.11 networks: Empirical evaluation of threats and a public dataset. *IEEE Communications Surveys & Tutorials*, 18(1):184–208, 2015.
21. Binghao Yan and Guodong Han. La-gru: Building combined intrusion detection model based on imbalanced learning and gated recurrent unit neural network. *security and communication networks*, 2018, 2018.
22. Vinayakumar Ravi. Deep learning-based network intrusion detection in smart healthcare enterprise systems. *Multimedia Tools and Applications*, pages 1–19, 2023.
23. Irvine University of California. Kdd cup 1999 data, 1999. <http://kdd.ics.uci.edu/databases/kddcup99/kddcup99.html>, last accessed 202-01-19.
24. Iman Sharafaldin, Arash Habibi Lashkari, and Ali A Ghorbani. Toward generating a new intrusion detection dataset and intrusion traffic characterization. *ICISSp*, 1:108–116, 2018.
25. Iman Almomani, Bassam Al-Kasasbeh, Mousa Al-Akhras, et al. Wsn-ds: A dataset for intrusion detection systems in wireless sensor networks. *Journal of Sensors*, 2016, 2016.
26. Nour Moustafa and Jill Slay. The evaluation of network anomaly detection systems: Statistical analysis of the unsw-nb15 data set and the comparison with the kdd99 data set. *Information Security Journal: A Global Perspective*, 25(1-3):18–31, 2016.
27. Rajasekhar Chaganti, Azroul Mourade, Vinayakumar Ravi, Naga Vemprala, Amit Dua, and Bharat Bhushan. A particle swarm optimization and deep learning approach for intrusion detection system in internet of medical things. *Sustainability*, 14(19):12828, 2022.

28. Mousa Alalhareth and Sung-Chul Hong. An improved mutual information feature selection technique for intrusion detection systems in the internet of medical things. *Sensors*, 23(10):4971, 2023.
29. Swarna Priya RM, Praveen Kumar Reddy Maddikunta, M Parimala, Srinivas Koppu, Thippa Reddy Gadekallu, Chiranjil Lal Chowdhary, and Mamoun Alazab. An effective feature engineering for dnn using hybrid pca-gwo for intrusion detection in iomt architecture. *Computer Communications*, 160:139–149, 2020.
30. Prabhat Kumar, Govind P Gupta, and Rakesh Tripathi. An ensemble learning and fog-cloud architecture-driven cyber-attack detection framework for iomt networks. *Computer Communications*, 166:110–124, 2021.
31. Lav Gupta, Tara Salman, Ali Ghubaish, Devrim Unal, Abdulla Khalid Al-Ali, and Raj Jain. Cybersecurity of multi-cloud healthcare systems: A hierarchical deep learning approach. *Applied Soft Computing*, 118:108439, 2022.
32. Nickolaos Koroniotis, Nour Moustafa, Elena Sitnikova, and Benjamin Turnbull. Towards the development of realistic botnet dataset in the internet of things for network forensic analytics: Bot-iot dataset. *Future Generation Computer Systems*, 100:779–796, 2019.
33. Anar A Hady, Ali Ghubaish, Tara Salman, Devrim Unal, and Raj Jain. Intrusion detection system for healthcare systems using medical and network data: A comparison study. *IEEE Access*, 8:106576–106584, 2020.
34. Muna Al-Hawawreh and M Shamim Hossain. A privacy-aware framework for detecting cyber attacks on internet of medical things systems using data fusion and quantum deep learning. *Information Fusion*, page 101889, 2023.
35. Yazan Otoum, Yue Wan, and Amiya Nayak. Federated transfer learning-based ids for the internet of medical things (iomt). In *2021 IEEE Globecom Workshops (GC Wkshps)*, pages 1–6. IEEE, 2021.
36. William Schneble and Geethapriya Thamilarasu. Attack detection using federated learning in medical cyber-physical systems. In *Proc. 28th Int. Conf. Comput. Commun. Netw.(ICCCN)*, volume 29, pages 1–8, 2019.
37. Parminder Singh, Gurjot Singh Gaba, Avinash Kaur, Mustapha Hedabou, and Andrei Gurtov. Dew-cloud-based hierarchical federated learning for intrusion detection in iomt. *IEEE journal of biomedical and health informatics*, 27(2):722–731, 2022.
38. Izhar Ahmed Khan, Nour Moustafa, Imran Razzak, Muhammad Tanveer, Dechang Pi, Yue Pan, and Bakht Sher Ali. Xsru-iomt: Explainable simple recurrent units for threat detection in internet of medical things networks. *Future generation computer systems*, 127:181–193, 2022.
39. Mohammed Irfan and Naim Ahmad. Internet of medical things: Architectural model, motivational factors and impediments. In *2018 15th learning and technology conference (L&T)*, pages 6–13. IEEE, 2018.
40. Rafiullah Khan, Sarmad Ullah Khan, Rifaqat Zaheer, and Shahid Khan. Future internet: the internet of things architecture, possible applications and key challenges. In *2012 10th international conference on frontiers of information technology*, pages 257–260. IEEE, 2012.
41. Kuan Zhang, Kan Yang, Xiaohui Liang, Zhou Su, Xuemin Shen, and Henry H Luo. Security and privacy for mobile healthcare networks: from a quality of protection perspective. *IEEE Wireless Communications*, 22(4):104–112, 2015.
42. Yingnan Sun, Frank P-W Lo, and Benny Lo. Security and privacy for the internet of medical things enabled healthcare systems: A survey. *IEEE Access*, 7:183339–183355, 2019.
43. Munir Hussain, Amjad Mehmood, Shafiullah Khan, M Altaf Khan, and Zeeshan Iqbal. Authentication techniques and methodologies used in wireless body area networks. *Journal of Systems Architecture*, 101:101655, 2019.
44. KV Arya and Rajasi Gore. Data security for wban in e-health iot applications. In *Intelligent Data Security Solutions for e-Health Applications*, pages 205–218. Elsevier, 2020.
45. Mohammad Wazid, Ashok Kumar Das, Joel JPC Rodrigues, Sachin Shetty, and Youngho Park. Iomt malware detection approaches: analysis and research challenges. *IEEE Access*, 7:182459–182476, 2019.

46. Jigna J Hathaliya and Sudeep Tanwar. An exhaustive survey on security and privacy issues in healthcare 4.0. *Computer Communications*, 153:311–335, 2020.
47. Niall McLaughlin, Jesus Martinez del Rincon, BooJoong Kang, Suleiman Yerima, Paul Miller, Sakir Sezer, Yeganeh Safaei, Erik Trickle, Ziming Zhao, Adam Doupé, et al. Deep android malware detection. In *Proceedings of the seventh ACM on conference on data and application security and privacy*, pages 301–308, 2017.
48. S Agatonovic-Kustrin and Rosemary Beresford. Basic concepts of artificial neural network (ann) modeling and its application in pharmaceutical research. *Journal of pharmaceutical and biomedical analysis*, 22(5):717–727, 2000.
49. Xavier Glorot, Antoine Bordes, and Yoshua Bengio. Deep sparse rectifier neural networks. In *Proceedings of the fourteenth international conference on artificial intelligence and statistics*, pages 315–323. JMLR Workshop and Conference Proceedings, 2011.
50. Kaiming He, Xiangyu Zhang, Shaoqing Ren, and Jian Sun. Delving deep into rectifiers: Surpassing human-level performance on imagenet classification. In *Proceedings of the IEEE international conference on computer vision*, pages 1026–1034, 2015.
51. Diederik P Kingma and Jimmy Ba. Adam: A method for stochastic optimization. *arXiv preprint arXiv:1412.6980*, 2014.
52. Scott M Lundberg and Su-In Lee. A unified approach to interpreting model predictions. *Advances in neural information processing systems*, 30, 2017.
53. SI-AHMED Ayoub. Source code for explainable machine learning-based security and privacy protection framework for internet of medical things systems. <https://github.com/ayoub1609/bispap>, 2024. Accessed: 12-03-2024.
54. Daniel J Beutel, Taner Topal, Akhil Mathur, Xinchu Qiu, Javier Fernandez-Marques, Yan Gao, Lorenzo Sani, Kwing Hei Li, Titouan Parcollet, Pedro Porto Buarque de Gusmão, et al. Flower: A friendly federated learning framework. 2022.
55. Confusion matrix — Wikipedia, the free encyclopedia. [https://en.wikipedia.org/wiki/Confusion\\_matrix](https://en.wikipedia.org/wiki/Confusion_matrix). "https://en.wikipedia.org/wiki/Confusion\_matrix, last accessed 24-07-2023".
56. Google Developers. Classification: Accuracy — Machine Learning Crash Course — Google Developers. <https://developers.google.com/machine-learning/crash-course/classification/precision-and-recall>, last accessed 2023-07-23.
57. Wikipedia. F-score - Wikipedia. <https://en.wikipedia.org/wiki/F-score>, last accessed 2021-12-29.
58. Google Developers. Classification: Accuracy — Machine Learning Crash Course — Google Developers. <https://developers.google.com/machine-learning/crashcourse/classification/accuracy>, last accessed 2023-07-23.
59. Loss function — Wikipedia, the free encyclopedia. [https://en.wikipedia.org/wiki/Loss\\_function](https://en.wikipedia.org/wiki/Loss_function). [https://en.wikipedia.org/wiki/Loss\\_function](https://en.wikipedia.org/wiki/Loss_function), last accessed 2023-07-23.
60. Ece Gürbüz, Özlem Turgut, and İbrahim Kök. Explainable ai-based malicious traffic detection and monitoring system in next-gen iot healthcare. In *2023 International Conference on Smart Applications, Communications and Networking (SmartNets)*, pages 1–6. IEEE, 2023.
61. Ahamed Aljuhani, Abdulelah Alamri, Prabhat Kumar, and Alireza Jolfaei. An intelligent and explainable saas-based intrusion detection system for resource-constrained iomt. *IEEE Internet of Things Journal*, 2023.