SMART: Submodular Data Mixture Strategy for Instruction Tuning

H S V N S Kowndinya Renduchintala

Media and Data Science Research Adobe Inc., India rharisrikowndinya333@gmail.com

Sumit Bhatia

Media and Data Science Research Adobe Inc., India sumit.bhatia@adobe.com

Ganesh Ramakrishnan

Dept. of Computer Science & Engineering Indian Institute of Technology Bombay ganesh@cse.iitb.ac.in

Abstract

Instruction Tuning involves finetuning a language model on a collection of instructionformatted datasets in order to enhance the generalizability of the model to unseen tasks. Studies have shown the importance of balancing different task proportions during finetuning, but finding the right balance remains challenging. Unfortunately, there's currently no systematic method beyond manual tuning or relying on practitioners' intuition. In this paper, we introduce SMART (Submodular data Mixture strAtegy for instRuction Tuning) a novel data mixture strategy which makes use of a submodular function to assign importance scores to tasks which are then used to determine the mixture weights. Given a fine-tuning budget, SMART redistributes the budget among tasks and selects non-redundant samples from each task. Experimental results demonstrate that SMART significantly outperforms traditional methods such as examples proportional mixing and equal mixing. Furthermore, SMART facilitates the creation of data mixtures based on a few representative subsets of tasks alone and through task pruning analysis, we reveal that in a limited budget setting, allocating budget among a subset of representative tasks yields superior performance compared to distributing the budget among all tasks. The code for reproducing our results is open-sourced at https://github.com/kowndinyarenduchintala/SMART.

1 Introduction

"Your ability to juggle many tasks will take you far."

One of the main goals of artificial intelligence(AI) research is to build machines that can *communicate* (Turing, 1950), and an essential part of communication is to understand and follow *instructions*. Large Language Models (LLMs), which are pre-trained over massive text corpora on *nexttoken-prediction* objective, can perform a wide range of NLP tasks via "*prompting*" (Brown et al., 2020; Kojima et al., 2022; Almazrouei et al., 2023; Liu et al., 2023; Touvron et al., 2023).

Instruction Tuning (Wei et al., 2021; Sanh et al., 2021; Chung et al., 2022) is an approach that further enhances the instruction-following ability and generalizability of pre-trained LLMs to unseen tasks. It involves fine-tuning an LLM on a collection of instruction-formatted instances (encompassing multiple tasks) - each consisting of an instruction (or task description), an optional input, the corresponding output (the ground truth) and optionally a few demonstrations/examples. It is a special case of multitask learning where the LLM is finetuned on a collection of instruction-formatted multitask datasets (Chung et al., 2022). Finetuning on multiple tasks simultaneously, allows the model to share and transfer information across tasks, resulting in a better common internal representation that is preferred by all tasks while suppressing taskdependent noise (Caruana, 1997). Consequently, the model learns to generalize to unseen tasks by discerning helpful cues from both implicitly and explicitly related tasks that it has previously seen.

The performance enhancement from instruction tuning is heavily contingent on data quality, data quantity, and task composition (Wang et al., 2023b). Studies by Iyer et al. (2022) and Longpre et al. (2023) have shown that while scaling the number of tasks is important, the relative proportion of various tasks (mixture weighting) merits as much attention for optimal instruction tuning. Intuitively, we want the model to see enough data for a given task that it can perform well on it, but not to see so much data that it memorizes the training set (Raffel et al., 2020). Iver et al. (2022) performed manual tuning of various benchmark proportions and decided on a final mixture, whereas Longpre et al. (2023) studied the impact of removing each benchmark from the finetuning mixture and relied on their practioners' intuition from there on, to decide

on the exact proportions of benchmarks. In this work, we would like to explore a more systematic approach to mixture weighting. Specifically, we are motivated by the fact that in a large multitask dataset like FLAN 2022 (Longpre et al., 2023), which has 1840 tasks, there will likely be many similar tasks leading to redundancies and not all of them may require sampling in equal proportions. For instance, there might be many tasks of the type Natural Language Inference (NLI), and it might be enough to sample relatively more instances from a few representative NLI tasks and less from the others. Furthermore, which samples we select from each task is also crucial because the samples should faithfully represent the task at hand. A random subset may fail to do this as it can miss out on essential corner cases.

With this context, we focus on the following two fundamental research questions (**RQ**s) that form the basis for our subsequent inquiry:

- (**RQ1**) Given a *huge* multitask instructiontuning dataset and a limited fine-tuning budget which is defined by the total number of (*prompt*, *response*) instances that can be used for fine-tuning, how do we divide this budget among thousands of tasks present in the dataset? i.e., *how many* instances to sample from each task? and *which* instances to sample from each task?
- (**RQ2**) Can we go a step further and strategically prune some tasks altogether and only finetune on a small subset of representative tasks without hurting the performance? If yes, what is the nature of this subset?

To the best of our knowledge, there's currently no principled approach to determining task compositions for instruction tuning, other than *manual tuning* and/or *practioners' intuition*.

As a first step towards addressing both of the above **RQ**s, we first define a common subset selection problem (more formally stated in Section 3) as follows - Given a *huge* collection of M instruction-formatted task datasets, a task budget $M' \leq M$ and a total budget (N') of (prompt, response) pairs, which M' tasks to select, how many instances to select from each of these M' tasks and which instances to select? Note that **RQ1** is an instance of this problem where M' = M.

Constrained Submodular Maximization (Section 2) proves to be a good model for discovering representative subsets (or *coresets*) of a massive training dataset (or *ground set*) that acts as surrogate (i.e., achieves similar performance) and are much better than uniformly-at-random subsets. Intuitively, this is because submodular functions model *information* in subsets, and hence maximizing a submodular function subject to a constraint yields non-redundant subsets of the ground set. An essential feature of this model is that it returns weighted subsets, i.e., each sample in the coreset comes with an associated score, which indicates how important the sample is.

Inspired by submodular functions, we propose our solution (Section 3) to the above subset selection problem for instruction tuning that works in two stages. In the first stage, we select a weighted subset of tasks from the full dataset where the weights will determine how many samples to select from each task. In the next stage, we select samples from each task based on the assigned task budgets. Note that the submodular functions used in each stage are not necessarily identical (Section 4.7).

The *main contributions* of our work can be summarized as follows:

- We introduce SMART a novel data mixture strategy for instruction tuning that models the data mixture problem (defined in Section 3) as a sequence of two cardinalityconstrained submodular maximization problems (Section 3) and offer empirical evidence that it outperforms both examples proportional and equal mixing baselines (Section 4).
- Existing works (Iyer et al., 2022; Longpre et al., 2023) have reported a continuous increase in performance upon increasing the number of tasks (though the gains themselves may be diminishing). However, we posit that this depends on the order in which new tasks are incorporated and show empirically that in the case of SMART mixtures, a performance peak is observed with an initial addition of few representative tasks and upon adding more tasks, the performance is not sustained (Section 4.6).
- We find that the nature of instances that should be selected in each task (i.e, whether a representative or diverse subset) also depends on the total task budget, M' (Section 4.7). for higher M's, each task on average gets the relatively low budget and selecting representative samples is more important; however for lower M's, when there is sufficient enough budget for each task, the need for diversity dominates that of representation.

2 Background: Submodularity

Notations. Let $f : 2^{\mathcal{V}} \to \mathbb{R}$ be a set function that assigns a value to every subset of the ground set \mathcal{V} . We use the notation f(v|X) as a shorthand for $f(X \cup \{v\}) - f(X)$ i.e., the incremental value gain of v in the context of X.

Definition 1. (Submodular Function) A given set function $f : 2^{\mathcal{V}} \to \mathbb{R}$ is submodular if for all $X, Y \subseteq \mathcal{V}$, where $X \subseteq Y$ and for all $v \notin Y$, the following inequality holds true:

 $f(v|X) \ge f(v|Y)$ (diminishing gains property)

Intuitively, the definition states that — Adding an element to a smaller set X yields more value gain than adding the same element to a superset Y of X. Table 1 contains examples of three submodular functions — Facility Location (models representation), Log Determinant (models diversity), and Graph Cut (models a trade-off between representation and diversity controlled by the parameter λ).

Submodular Function	f(X)
Facility Location	$\sum_{i \in \mathcal{V}} \max_{j \in X} s_{ij}$
Graph Cut	$\sum_{i \in \mathcal{V}, j \in X} \sum_{i,j \in X} s_{ij} - \lambda \sum_{i,j \in X} s_{ij}$
Log Determinant	$\log \det(\mathcal{S}_X)$

Table 1: Examples of Submodular Functions. \mathcal{V} is the ground set and $X \subseteq \mathcal{V}$. s_{ij} is the similarity between two elements *i* and *j* of the ground set. \mathcal{S}_X is the similarity matrix between the items in *X*. Facility Location models representation; Log Determinant models diversity and Graph Cut models a trade-off between representation and diversity (governed by the parameter λ).

Definition 2. (*Cardinality Constrained Submodular Maximization*) Given a submodular function $f : 2^{\mathcal{V}} \to \mathbb{R}$ defined over the subsets of the ground set \mathcal{V} , the constrained submodular maximization problem involves finding S^* such that

$$\mathcal{S}^* = \underset{\substack{X \subseteq \mathcal{V} \\ |X| \le N'}}{\arg\max f(X)}$$

The above cardinality-constrained submodular maximization problem is NP-complete (Feige, 1998). However, if f is monotone submodular (i.e., $f(X) \leq f(Y)$ whenever $X \subseteq Y$), Nemhauser et al., 1978; Fisher et al., 1978 show that a simple greedy algorithm described in Algorithm 1 can be

used to find an approximate solution (S^{greedy}) with a guarantee that $f(S^{greedy}) \ge (1 - 1/e)f(S^*)$.¹

Algorithm 1 The Naïve Greedy

Input: Ground Set (\mathcal{V}) , Budget (N')				
$X_0 \leftarrow \emptyset;$				
$\mathcal{S} \leftarrow [];$				
$Gains \leftarrow [\];$				
for $i = 0$ to $(N' - 1)$ do				
$e^* = \arg\max f(v X_i);$				
$v \in \mathcal{V} ackslash X_i$				
$g_{i+1} = f(e^* X_i);$				
$X_{i+1} = X_i \cup \{e^*\};$				
$\mathcal{S}.append(e^*);$				
$Gains.append(g_{i+1});$				
end for				
return $S, Gains;$				

Remark. The algorithm produces a weighted subset where the value gains themselves are the weights (i.e., $\max_{v \in \mathcal{V} \setminus X_i} f(v|X_i)$ is the weight of $\arg \max f(v|X_i)$). $v \in \mathcal{V} \setminus X_i$

Algorithm 1 (also known as Naïve Greedy) requires $\mathcal{O}(N'.|\mathcal{V}|)$ function evaluations which is costly in practice. Accelerated Greedy (Minoux, 2005), also known as Lazy Greedy, can be used instead, which leverages submodularity and offers a more efficient heap-based implementation of the same algorithm.

3 Approach

Inspired by submodularity(Section 2), in this section, we introduce a novel data mixture strategy, SMART, as a technique to solve the following subset selection problem introduced in Section 1:

Consider a collection $\mathcal{D} = \{\mathcal{T}_1, \ldots, \mathcal{T}_M\}$ of M instruction-formatted task datasets where each $\mathcal{T}_i = \{(prompt_{ij}, response_{ij})\}_{j=1}^{N_{\mathcal{T}_i}}$ consists of $N_{\mathcal{T}_i} (prompt, response)$ pairs. Let $\sum_{i=1}^M N_{\mathcal{T}_i} =$ N. Given an $M' \leq M$ and an $N' \leq N$, how do we select a subset of tasks $\mathcal{D}' = \{\mathcal{T}'_1, \ldots, \mathcal{T}'_{M'}\}$ (where $\mathcal{D}' \subseteq \mathcal{D}$), and subsequently $\mathcal{S} = \{\mathcal{S}_1, \ldots, \mathcal{S}_{M'}\}$ (where $\mathcal{S}_j \subseteq \mathcal{T}'_j$) and $\sum_{j=1}^{M'} |\mathcal{S}_j| = N'$) such that efficiently fine-tuning on the subset \mathcal{S} alone is (nearly) as effective as fine-tuning on the entire collection \mathcal{D} ?

SMART models the above problem as a sequence of two cardinality-constrained submodular

¹Assuming $P \neq NP$, this is the best approximation ratio that can be achieved by any polynomial time algorithm.

maximization problems. The first one is to select a weighted subset of M' tasks and the second one is to select instances a total of N' instances from these tasks. The weights obtained in the first stage will be used to determine how many instances we sample from each task.

3.1 The Algorithm

We now give a detailed description of the two stages of SMART (summarized in Algorithm 2):

3.1.1 Stage-1: Weighted Task Subset Selection

In this first stage, given the instruction-tuning dataset $\mathcal{D} = \{\mathcal{T}_1, \ldots, \mathcal{T}_M\}$, our goal is to find $\mathcal{D}' = \{\mathcal{T}'_1, \ldots, \mathcal{T}'_{M'}\}(\mathcal{D}' \subseteq \mathcal{D})$, along with the instance budgets, $\{N'_1, \ldots, N'_{M'}\}$, such that $\sum_{j=1}^{M'} |N'_j| = N'$.

If f_1 is the submodular function that we use in this stage, \mathcal{D}' is given by:

$$\mathcal{D}' = \underset{\substack{X \subseteq \mathcal{D} \\ |X| \le M'}}{\operatorname{arg\,max}} f_1(X)$$

To find the instance budgets $(N'_j s)$, we use the second-order Taylor-softmax operation (De Brebisson and Vincent, 2015) on the value gains obtained from the greedy algorithm, to compute a probability distribution which determines the probability with which instances will be sampled from a given task i.e., if $\{g_1, \ldots, g_{M'}\}$ are the value gains returned by the greedy algorithm, corresponding to the tasks $\{\mathcal{T}'_1, \ldots, \mathcal{T}'_{M'}\}$, the instance budgets are given by

$$N'_{j} = \frac{(1+g_{j}+0.5g_{j}^{2})}{\sum_{k=1}^{M'}(1+g_{k}+0.5g_{k}^{2})} \times N'$$

3.1.2 Stage-2: Instance Subset Selection

In this stage, given the subset of tasks, $\{\mathcal{T}'_1, \ldots, \mathcal{T}'_{M'}\}\)$, and the instance budgets $\{N'_1, \ldots, N'_{M'}\}\)$ from the first stage, the goal is to actually select those many samples from each task. If f_2 is the submodular function used, the final subset S is given by

$$\mathcal{S} = \bigcup_{j=1}^{M'} \operatorname*{arg\,max}_{X_j \subseteq \mathcal{T}'_j} f_2(X_j)$$
$$\underset{|X_j| \le N'_j}{|X_j| \le N'_j}$$

Algorithm 2 The SMART Data Mixture Strategy

Input: Task datasets $\mathcal{D} = \{\mathcal{T}_1, \ldots, \mathcal{T}_M\}$, Task Budget (M'), Instance Budget (N'), f_1 , f_2 # Each $\mathcal{T}_i = \{(prompt_{ij}, response_{ij})\}_{j=1}^{r \in T_i}$ $encoder \leftarrow SentenceEncoder()$ $prompt_embeddings \leftarrow dict()$ $task_embeddings \leftarrow dict()$ for i = 1 to M do $\mathbf{V} \leftarrow []$ for j = 1 to $N_{\mathcal{T}_i}$ do $\mathbf{v} \leftarrow encoder.encode(prompt_{ij})$ V.append(v)end for $prompt_embeddings[\mathcal{T}_i] = \mathbf{V}$ $task_embeddings[\mathcal{T}_i] = \frac{1}{N_{\mathcal{T}_i}} \sum_{j=0}^{N_{\mathcal{T}_i}-1} \mathbf{V}[j]$ end for $\mathcal{K}_{task} = cos_sim(task_embeddings)$ $\mathcal{D}', gains = \text{Greedy}(f_1, \mathcal{D}, \mathcal{K}_{task}, M')$ $\# \mathcal{D}' = \{\mathcal{T}'_1, \dots \mathcal{T}'_{M'}\}$ $probs \leftarrow Taylor_Softmax(gains)$ $\mathcal{S}' \leftarrow []$ for j = 1 to M' do
$$\begin{split} \tilde{N'_j} &= probs[j] \times N' \\ \mathcal{K}_{\mathcal{T'_j}} &= cos_sim(prompt_embeddings[\mathcal{T'_j}]) \end{split}$$
 $\mathcal{S}_{\mathcal{T}'_j}, gains = \text{Greedy}(f_2, \mathcal{T}'_j, \mathcal{K}_{\mathcal{T}'_j}, N'_j)$ \mathcal{S}' .append $(\mathcal{S}_{\mathcal{T}'_i})$ end for $\mathcal{S} = \bigcup_{j=1}^{M'} \mathcal{S}'[j]$ return S

3.2 Obtaining Similarity Measures

In Table 1, the three submodular functions require similarity measures (s_{ij}) between items in the ground set. For instance subset selection, cosine similarity between prompt embeddings is used. For weighted task subset selection, cosine similarity between task embeddings is calculated, where the task embeddings are computed as the average prompt embeddings, following Vu et al. (2020). Although there are other sophisticated methods (Achille et al., 2019; Zhou et al., 2022; Xi et al., 2023; Vu et al., 2021) for obtaining task embeddings, most of them depend on the LLM at hand.

3.3 Choosing f_1 and f_2

Each submodular function in Table 1 serves a different purpose: facility location emphasizes representation, graph cut balances representation and diversity, and logDeterminant prioritizes diversity. We treat f_1 and f_2 as hyperparameters in our grid search in Section 4.7, exploring three options for each function. Determining the optimal f_1 and f_2 is part of our research question (**RQ2**). In Section 4.9, we discuss the grid search findings and their qualitative implications for instruction tuning.

4 **Experiments**

4.1 Finetuning Data

In all the experiments, the underlying ground set(D) is FLAN 2022 (Longpre et al., 2023; Chung et al., 2022). The collection consists of the following five sub mixtures adding up to a total of 1840 tasks and 17,591,640 (~17.5M) instruction-formatted (*prompt*, *response*) pairs:

- FLAN 2021 (Wei et al., 2021)
- T0 (Sanh et al., 2021)
- NIV2 (Wang et al., 2022)
- CoT (several chain-of-thought datasets)
- Dialog (a few dialog datasets)

Each of the tasks comes in a variety of templates zeroshot with and without answer options, fewshot with and without answer options.

SMART Data Mixture Creation We encode prompts in the collection with GTE-large (Li et al., 2023b), a light-weight (340M parameters) BERT-based effective (Muennighoff et al., 2022) sentence encoder for semantic textual similarity. Task embeddings are obtained by averaging the prompt embeddings (Section 3.2). We use SUBMOD-LIB (Kaushal et al., 2022), which has the necessary algorithms implemented, to obtain the weighted task subsets (Section 3.1.1) and the instances (Section 3.1.2). We distribute the instance budgets equally among task templates based on findings by Longpre et al. (2023) which showed that an equal number of zero-shot and few-shot templates yield the best performance on held-out tasks.

4.2 Finetuning Procedure

We evaluate SMART on three 7B parameter LLMs: Llama-2 (Touvron et al., 2023), Falcon (Almazrouei et al., 2023), and Mistral (Jiang et al., 2023). We fine-tune each model for 1 epoch on a given data mixture with a learning rate of 2e - 5 for Llama-2 and Falcon, and 5e - 6 for Mistral. A batch size of 64, weight decay of 0.01, and cosine learning rate decay with a linear warmup for the initial 1% training steps are employed. The experiments run on 8 NVIDIA A100-SXM4-80GB GPUs, utilizing Flash Attention (Dao, 2023) for memory efficiency and speeding up finetuning. Our code is open-sourced here

4.3 Baselines

We compare SMART with two baseline mixture strategies: Examples Proportional Mixture and Equal Mixture (Raffel et al., 2020)

Examples Proportional Mixture (Baseline-1) Instances are sampled in proportion to the size of each task's dataset. This is equivalent to randomly sampling from the combined datasets.

Equal Mixture (Baseline-2) Instances are sampled from each task with equal probability *i.e.*, by dividing the total budget equally among tasks, and then uniformly sampling from each task.

4.4 Evaluation Protocol

We evaluate the finetuned models on two benchmark datasets: MMLU (Hendrycks et al., 2020) with 57 tasks assessing world knowledge and problem-solving, and BBH (Suzgun et al., 2022) with 23 challenging tasks from Big-Bench (Srivastava et al., 2022). MMLU covers STEM, Humanities, Social Sciences, and Other (business, medical, and misc.) categories, while BBH includes NLP and Algorithmic tasks². Evaluation involves prompting the LLM directly and using Exact Match as the scoring metric. Responses undergo basic post-processing steps (removing punctuation and lowercasing) and are generated using Greedy Decoding. For baseline data mixtures, 3 mixtures with different random seeds are created and the mean exact match of the 3 finetuning runs is reported.

4.5 Addressing RQ1 (M' = M)

RQ1 is an instance of the subset selection problem from Section 3, where M' = M, allowing all tasks for finetuning; however we still have a constraint (N') on total number of (prompt, response) pairs. We use Graph-Cut and Facility Location functions from Table 1 in Stage-1 (Section 3.1.1) and Stage-2 (Section 3.1.2) of SMART respectively. This choice of f_1 and f_2 is determined via grid search discussed in Section 4.7. Table 2 compares SMART with baselines (on evaluation benchmarks

²The *Algorithmic* subcategory is so named because these tasks (e.g., 2-digit arithmetic) do not require an LLM to be solved.

		MMLU-ZeroShot (Exact Match)				BBH-Zeroshot (Exact Match)			MMLU + BBH	
N'	Data Mix.	STEM	Humanities	Social Sciences	Other	MMLU FULL	NLP	Algorithmic	BBH FULL	(Weighted Avg.)
25000	EPM (Baseline-1)	30.82	46	46.71	43.05	40.63	40.59	25.5	31.67	38.05
	EM (Baseline-2)	30.33	44.99	43.81	40.55	39.02	40.08	20.29	29.46	36.27
	SMART (Ours)	32.22	50.41	50.14	46.85	43.73	38.85	24.16	30.05	39.8
50000	EPM (Baseline-1)	31.59	47.62	47.18	44.68	41.74	41.25	26.49	32.64	39.13
	EM (Baseline-2)	35.22	49.58	51.01	48.13	44.99	41.96	22.83	31.24	41.04
	SMART (Ours)	36.51	52.85	54.49	50.79	47.53	46.73	20.1	31.75	42.99
	EPM (Baseline-1)	32.66	50.45	51.36	47.18	44.22	43.33	26.36	33.46	41.13
100000	EM (Baseline-2)	36.03	50.69	52.53	47.1	45.57	44.4	25.18	33.55	42.11
	SMART (Ours)	37.36	55.38	55.46	52.95	49.11	47.17	24.22	34.62	44.94
	EPM (Baseline-1)	34.88	53.85	54.31	50.18	47.06	43.56	26.56	33.81	43.25
200000	EM (Baseline-2)	38.6	53.58	54.72	51.47	48.57	40.51	24.75	31.93	43.79
	SMART (Ours)	39.2	57.29	58.71	55.01	51.32	44.87	24.33	33.92	46.32
400000	EPM (Baseline-1)	38.16	56.46	56.99	52.56	49.84	47.74	26.02	36.08	45.88
	EM (Baseline-2)	39.43	55.85	57.59	53.65	50.49	46.61	24.49	34.89	46
	SMART (Ours)	39.77	57.18	60.17	54.79	51.72	46.43	26.35	36.27	47.28
17,591,640	Full FLAN 2022	42.44	59.1	61.82	55.1	53.43	47.16	27.6	36.64	48.6

Table 2: Comparison of SMART with baselines on MMLU-zeroshot and BBH-zeroshot. EPM (Baseline-1) denotes Examples Proportional Mixture and EM (Baseline-2) denotes Equal Mixture. All the metrics are Exact Matches.

described in Section 4.4) by finetuning Llama-2-7b, on data mixtures generated by varying N' in {25000, 50000, 100000, 200000, 400000}. As can be inferred from the table, SMART consistently performs better than traditional mixtures and also performs close to finetuning on full collection.

4.6 Addressing RQ2 (M' < M)

To study the effect of pruning some tasks altogether, on both model and the baselines (**RQ2**), we finetune on both the baseline and SMART data mixtures by varying the number of tasks (M') in {8, 16, 32, 64, 128, 256, 512, 1024, 1840} and the total number of instances (N') in {25000, 50000, 100000, 200000, 400000}. Figure 2 shows task-scaling plots for each N'. Baselines' performance steadily improves with more tasks (even though the gains are diminishing after a point), but SMART shows an optimal performance at a certain in-between point which isn't maintained consistently upon adding more tasks,

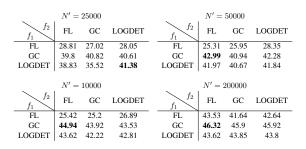


Table 3: Grid Search on submodular functions f_1 and f_2 . FL denotes Facility Location, GC denotes Graph Cut and LOGDET denotes Log-Determinant

suggesting that rather than increasing tasks, focusing on representative ones and sampling more instances from these might be more beneficial in low-budget scenarios. Even with an ample budget, scaling tasks should be judicious, as close to 97% of performance achievable by using the entire FLAN collection can be attained with a subset of 16 representative tasks alone with N' = 200000.

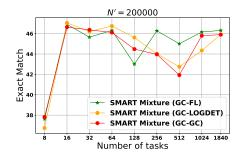


Figure 1: Varying f_2 when f_1 is Graph Cut

4.7 Ablation Study: Submodular Function

Both stages of SMART require selecting submodular functions (f_1, f_2) , treated as hyperparameters due to uncertainty about suitable functions for instruction tuning (Section 3.3). We conduct a grid search on f_1 and f_2 using three functions from Table 1, by setting M' = M and varying N'in {25000, 50000, 100000, 200000}. In this work, we use $\lambda = 0.4$ for Graph-Cut. Results in Table 3 indicate Graph Cut is optimal for task subset selection, while Facility Location is best for instance selection when M' = M. The task scaling curves for each combination of f_1 and f_2 (for different

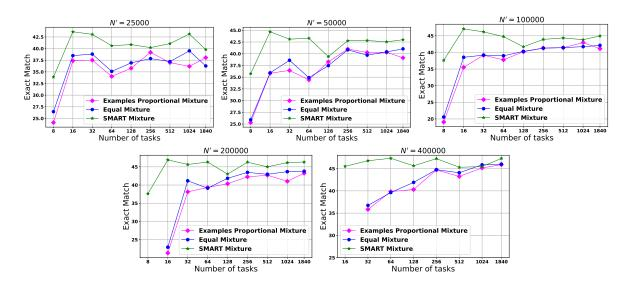


Figure 2: Task-Scaling Curves for Llama-2 (Y-axis is the weighted average of Exact Matches on MMLU and BBH)

N's) are in Appendix B. However, here we highlight the case where f_1 is Graph Cut. We find that optimal f_2 in this case also depends on M'. For instance, in Figure 1 where N' = 200000, Facility Location performs best at higher M', indicating the importance of representation, while Graph Cut and Log Determinant show better performance at lower M', suggesting the importance of diversity. We hypothesize this is because for higher M's, each task on average gets a relatively low budget and the need for representation dominates the need for diversity; however when there is sufficient enough budget for each task, i.e., for lower M's, the need for diversity takes over.

4.8 Ablation Study: LLM

We also test the effectiveness of SMART strategy on two other LLMs - Falcon-7B and Mistral-7B. Table 4 presents a comparison of SMART mixture with the baseline mixtures for Falcon and Mistral when M' = M. For Falcon, we only report MMLU-zero-shot since Falcon gets an exact match of 0.0 for BBH-zero-shot even after finetuning. The task-scaling curves for these models are present in Appendix C.

4.9 Discussion

In Section 4.7, we saw that Graph Cut proves to be the most effective for selecting the weighted task subsets. Figures 6, 7, 8 of Appendix D contain t-SNE visualizations for task subsets selected by the three submodular functions in Table 1. Facility Location being a sum-max formulation, a single point is sufficient to represent a cluster and hence it gives more weightage to cluster centers and very less weightage to others. Log Determinant on the other hand predominantly selects diverse points not taking representation into account. Graph Cut, which models both, hence performs better than Facility Location and Log Determinant.

Further, in Figure 2 of Section 4.6, we saw that, at around 16 tasks, there is a peak in performance, after which there is a slight decline. To facilitate more investigation into what tasks are assigned more weightage, Table 5 and Table 6 list down the top-128 and last-128 tasks in the submodular ordering obtained using graph cut. While the former set contains more traditional NLP tasks like Natural Language Inference, Next Sentence Prediction, Question Answering, Summarization, *etc.*, the latter set mostly consists of tasks like Program Execution.

N'	Data Mix.	Mistral	Falcon*	
	EPM(Baseline-1)	52.69	23.08	
25000	EM(Baseline-2)	51.65	21.1	
	SMART	53.33	22.71	
50000	EPM(Baseline-1)	53.75	19.85	
	EM(Baseline-2)	53.16	22.95	
	SMART	53.8	26.31	
	EPM(Baseline-1)	54.21	20.86	
100000	EM(Baseline-2)	54.55	24.84	
	SMART	53.72	27.22	
	EPM(Baseline-1)	55.08	24.69	
200000	EM(Baseline-2)	54.7	24.38	
	SMART	55.17	30.95	

Table 4: Comparison of SMART with baselines forMistral and Falcon.

5 Related Work

5.1 Data for Instruction Tuning

Following Wang et al. (2023b), we summarize the related work in three categories — data quality, data quantity, and task composition.

Data Quantity Research diverges on scaling instruction data quantity, with some advocating for limited data(Zhou et al., 2023; Chen et al., 2023a) to expose pretraining knowledge, while others argue for scaling up(Wei et al., 2021; Sanh et al., 2021). According to Ji et al. (2023); Dong et al. (2023); Yuan et al. (2023); Song et al. (2023), the impact of scaling varies across tasks and model abilities.

Data Quality High-quality data is crucial in instruction tuning(Chia et al., 2023; Ding et al., 2023; Zhou et al., 2023). Wang et al. (2023a) use perplexity to select suitable instructions generated by models, while Li et al. (2023a) employ the language model itself to augment and curate high-quality training examples to improve its performance. Cao et al. (2023) propose InstructionMining, utilizing natural language indicators to predict inference loss as a proxy for data quality without human intervention and select the best subset based on this. Chen et al. (2023b) introduce AlpaGasus, which uses a strong LLM to select high-quality subsets. Attendu and Corbeil (2023) employs dynamic data subset selection by filtering out unimportant samples during finetuning, based on an extended EL2N metric(Paul et al., 2021; Fayyaz et al., 2022). Taori et al. (2023) propose #InsTag to assess instruction diversity in SFT datasets using ChatGPT. Additionally, Wan et al. (2023) propose Explore-Instruct, utilizing LLMs to actively explore domain-specific spaces and gather diverse instruction-tuning data. Wu et al. (2023) select new data points that are distinct from existing ones in the model embedding space, augmenting the training dataset iteratively to enhance diversity within subsets.

Task Composition Many previous works show the benefit of scaling the number of tasks (Wei et al., 2021; Chung et al., 2022; Wang et al., 2022; Sanh et al., 2021). However, works like Iyer et al. (2022); Longpre et al. (2023) have also acknowledged that task balancing is also very important for effective instruction tuning. Dong et al. (2023) explore data composition across GSM8k, Code Alpaca, and ShareGPT datasets, finding differential impacts of data scaling on performance across abilities and propose a Dual-stage mixed fine-tuning strategy as a promising solution to activate multiple abilities efficiently. Ivison et al. (2022) identifies relevant multitask subsets based on the similarity between the pre-trained model's representations, using a small amount of target task data. Yin et al. (2023) uses instruction representations for task selection, acting as a replay strategy to mitigate catastrophic forgetting and improve generalization in continual learning. Lou et al. (2023); Zhang et al. (2023) provide a survey of instruction tuning in general and Wang et al. (2023b) provide a detailed survey of data management for instruction tuning. Yue et al. (2023) construct math generalist models via instruction tuning on hybrid of chain-of-thought and program-of-thought rationales in math.

5.2 Submodularity for Subset Selection

Submodularity (Fujishige, 2005) has a long history in combinatorial optimization, game theory, economics etc (Edmonds, 1970; Lovász, 1983; Carter, 2001; Topkis, 1998). It has recently gained traction in machine learning where it has been used for data subset selection for machine translation (Kirchhoff and Bilmes, 2014), speech recognition (Wei et al., 2014; Mittal et al., 2022; Kothawade et al., 2023), pre-training of LLMs (Renduchintala et al., 2023), active learning (Wei et al., 2015; Kothawade et al., 2021), hyperparameter tuning (Killamsetty et al., 2022), domain adaptation (Karanam et al., 2022), computer vision (Kaushal et al., 2019), continual learning (Tiwari et al., 2022) etc. For a more detailed review of submodularity and its applications, please refer to the survey by Bilmes (2022).

6 Conclusion & Future Work

This paper introduces a novel data mixture strategy for instruction tuning that utilizes a submodular function to assign importance scores to tasks, determine the mixture weights, and also select nonredundant samples from each task. Further, we reveal that in a low-budget setting, splitting the budget among a small subset of representative tasks yields superior performance when compared to dividing it among all tasks, which suggests that task scaling should be done more judiciously. Future work could explore making this method more model-specific (*e.g.*, modify task embedding computation), modify approach for targeted instructiondata selection for creating expert LLMs.

7 Limitations

While the approach has its own advantages of computing the data mixture only once for a given dataset and using it for as many LLMs as one may wish, the approach might benefit from taking inputs from the language model as well and perform model specific instruction tuning. Secondly, SMART shows that there is an optimal number of tasks at which there is peak in performance observed. However, it doesn't say anything on how to find the optimal point as it may depend on language model, the total budget and most importantly the underlying dataset.

8 Ethical Considerations

While instruction tuning leverages pretrained language models and encompasses similar considerations, we anticipate that this approach will predominantly yield positive outcomes. It offers an enhanced methodology for task balancing, potentially allowing for more cost-effective fine-tuning of large language models compared to conventional data mixture strategies.

Acknowledgements

The authors acknowledge the use of ChatGPT³ for solely paraphrasing and summarizing some parts of the paper and declare that *none* of the generated content is presented in the paper without rigorous manual checking.

References

- Alessandro Achille, Michael Lam, Rahul Tewari, Avinash Ravichandran, Subhransu Maji, Charless C Fowlkes, Stefano Soatto, and Pietro Perona. 2019. Task2vec: Task embedding for meta-learning. In Proceedings of the IEEE/CVF international conference on computer vision, pages 6430–6439.
- Ebtesam Almazrouei, Hamza Alobeidli, Abdulaziz Alshamsi, Alessandro Cappelli, Ruxandra Cojocaru, Mérouane Debbah, Étienne Goffinet, Daniel Hesslow, Julien Launay, Quentin Malartic, et al. 2023. The falcon series of open language models. *arXiv preprint arXiv:2311.16867*.
- Jean-Michel Attendu and Jean-Philippe Corbeil. 2023. Nlu on data diets: Dynamic data subset selection for nlp classification tasks. *arXiv preprint arXiv*:2306.03208.

- Jeff Bilmes. 2022. Submodularity in machine learning and artificial intelligence. *arXiv preprint arXiv:2202.00132*.
- Tom Brown, Benjamin Mann, Nick Ryder, Melanie Subbiah, Jared D Kaplan, Prafulla Dhariwal, Arvind Neelakantan, Pranav Shyam, Girish Sastry, Amanda Askell, et al. 2020. Language models are few-shot learners. *Advances in neural information processing systems*, 33:1877–1901.
- Yihan Cao, Yanbin Kang, and Lichao Sun. 2023. Instruction mining: High-quality instruction data selection for large language models. *arXiv preprint arXiv:2307.06290*.
- Michael Carter. 2001. Foundations of mathematical economics. MIT press.
- Rich Caruana. 1997. Multitask learning. *Machine learning*, 28:41–75.
- Hao Chen, Yiming Zhang, Qi Zhang, Hantao Yang, Xiaomeng Hu, Xuetao Ma, Yifan Yanggong, and Junbo Zhao. 2023a. Maybe only 0.5% data is needed: A preliminary exploration of low training data instruction tuning. arXiv preprint arXiv:2305.09246.
- Lichang Chen, Shiyang Li, Jun Yan, Hai Wang, Kalpa Gunaratna, Vikas Yadav, Zheng Tang, Vijay Srinivasan, Tianyi Zhou, Heng Huang, et al. 2023b. Alpagasus: Training a better alpaca with fewer data. *arXiv preprint arXiv:2307.08701*.
- Yew Ken Chia, Pengfei Hong, Lidong Bing, and Soujanya Poria. 2023. Instructeval: Towards holistic evaluation of instruction-tuned large language models. *arXiv preprint arXiv:2306.04757*.
- Hyung Won Chung, Le Hou, Shayne Longpre, Barret Zoph, Yi Tay, William Fedus, Yunxuan Li, Xuezhi Wang, Mostafa Dehghani, Siddhartha Brahma, et al. 2022. Scaling instruction-finetuned language models. *arXiv preprint arXiv:2210.11416*.
- Tri Dao. 2023. FlashAttention-2: Faster attention with better parallelism and work partitioning.
- Alexandre De Brebisson and Pascal Vincent. 2015. An exploration of softmax alternatives belonging to the spherical loss family. *arXiv preprint arXiv:1511.05042*.
- Ning Ding, Yulin Chen, Bokai Xu, Yujia Qin, Zhi Zheng, Shengding Hu, Zhiyuan Liu, Maosong Sun, and Bowen Zhou. 2023. Enhancing chat language models by scaling high-quality instructional conversations. *arXiv preprint arXiv:2305.14233*.
- Guanting Dong, Hongyi Yuan, Keming Lu, Chengpeng Li, Mingfeng Xue, Dayiheng Liu, Wei Wang, Zheng Yuan, Chang Zhou, and Jingren Zhou. 2023. How abilities in large language models are affected by supervised fine-tuning data composition. *arXiv preprint arXiv:2310.05492*.

³https://chat.openai.com/

- Jack Edmonds. 1970. Matroids, submodular functions and certain polyhedra. *Combinatorial Structures and Their Applications*, pages 69–87.
- Mohsen Fayyaz, Ehsan Aghazadeh, Ali Modarressi, Mohammad Taher Pilehvar, Yadollah Yaghoobzadeh, and Samira Ebrahimi Kahou. 2022. Bert on a data diet: Finding important examples by gradient-based pruning. *arXiv preprint arXiv:2211.05610*.
- Uriel Feige. 1998. A threshold of ln n for approximating set cover. *Journal of the ACM (JACM)*, 45(4):634–652.
- Marshall L Fisher, George L Nemhauser, and Laurence A Wolsey. 1978. An analysis of approximations for maximizing submodular set functions—II. Springer.
- Satoru Fujishige. 2005. Submodular functions and optimization. Elsevier.
- Dan Hendrycks, Collin Burns, Steven Basart, Andy Zou, Mantas Mazeika, Dawn Song, and Jacob Steinhardt. 2020. Measuring massive multitask language understanding. arXiv preprint arXiv:2009.03300.
- Hamish Ivison, Noah A Smith, Hannaneh Hajishirzi, and Pradeep Dasigi. 2022. Data-efficient finetuning using cross-task nearest neighbors. *arXiv preprint arXiv:2212.00196*.
- Srinivasan Iyer, Xi Victoria Lin, Ramakanth Pasunuru, Todor Mihaylov, Daniel Simig, Ping Yu, Kurt Shuster, Tianlu Wang, Qing Liu, Punit Singh Koura, et al. 2022. Opt-iml: Scaling language model instruction meta learning through the lens of generalization. arXiv preprint arXiv:2212.12017.
- Yunjie Ji, Yong Deng, Yan Gong, Yiping Peng, Qiang Niu, Lei Zhang, Baochang Ma, and Xiangang Li. 2023. Exploring the impact of instruction data scaling on large language models: An empirical study on real-world use cases. arXiv preprint arXiv:2303.14742.
- Albert Q Jiang, Alexandre Sablayrolles, Arthur Mensch, Chris Bamford, Devendra Singh Chaplot, Diego de las Casas, Florian Bressand, Gianna Lengyel, Guillaume Lample, Lucile Saulnier, et al. 2023. Mistral 7b. arXiv preprint arXiv:2310.06825.
- Athresh Karanam, Krishnateja Killamsetty, Harsha Kokel, and Rishabh Iyer. 2022. Orient: Submodular mutual information measures for data subset selection under distribution shift. *Advances in neural information processing systems*, 35:31796–31808.
- Vishal Kaushal, Rishabh Iyer, Suraj Kothawade, Rohan Mahadev, Khoshrav Doctor, and Ganesh Ramakrishnan. 2019. Learning from less data: A unified data subset selection and active learning framework for computer vision. In 2019 IEEE Winter Conference on Applications of Computer Vision (WACV), pages 1289–1299. IEEE.

- Vishal Kaushal, Ganesh Ramakrishnan, and Rishabh Iyer. 2022. Submodlib: A submodular optimization library. *arXiv preprint arXiv:2202.10680*.
- Krishnateja Killamsetty, Guttu Sai Abhishek, Aakriti Lnu, Ganesh Ramakrishnan, Alexandre Evfimievski, Lucian Popa, and Rishabh Iyer. 2022. Automata: Gradient based data subset selection for computeefficient hyper-parameter tuning. *Advances in Neural Information Processing Systems*, 35:28721–28733.
- Katrin Kirchhoff and Jeff Bilmes. 2014. Submodularity for data selection in machine translation. In *Proceedings of the 2014 Conference on Empirical Methods in Natural Language Processing (EMNLP)*, pages 131–141.
- Takeshi Kojima, Shixiang Shane Gu, Machel Reid, Yutaka Matsuo, and Yusuke Iwasawa. 2022. Large language models are zero-shot reasoners. *Advances in neural information processing systems*, 35:22199– 22213.
- Suraj Kothawade, Nathan Beck, Krishnateja Killamsetty, and Rishabh Iyer. 2021. Similar: Submodular information measures based active learning in realistic scenarios. *Advances in Neural Information Processing Systems*, 34:18685–18697.
- Suraj Kothawade, Anmol Mekala, D Chandra Sekhara Hetha Havya, Mayank Kothyari, Rishabh Iyer, Ganesh Ramakrishnan, and Preethi Jyothi. 2023. Ditto: Data-efficient and fair targeted subset selection for asr accent adaptation. In *Proceedings of the 61st Annual Meeting of the Association for Computational Linguistics (Volume 1: Long Papers)*, pages 5810–5822.
- Xian Li, Ping Yu, Chunting Zhou, Timo Schick, Luke Zettlemoyer, Omer Levy, Jason Weston, and Mike Lewis. 2023a. Self-alignment with instruction backtranslation. *arXiv preprint arXiv:2308.06259*.
- Zehan Li, Xin Zhang, Yanzhao Zhang, Dingkun Long, Pengjun Xie, and Meishan Zhang. 2023b. Towards general text embeddings with multi-stage contrastive learning. *arXiv preprint arXiv:2308.03281*.
- Pengfei Liu, Weizhe Yuan, Jinlan Fu, Zhengbao Jiang, Hiroaki Hayashi, and Graham Neubig. 2023. Pretrain, prompt, and predict: A systematic survey of prompting methods in natural language processing. ACM Computing Surveys, 55(9):1–35.
- Shayne Longpre, Le Hou, Tu Vu, Albert Webson, Hyung Won Chung, Yi Tay, Denny Zhou, Quoc V Le, Barret Zoph, Jason Wei, et al. 2023. The flan collection: Designing data and methods for effective instruction tuning. *arXiv preprint arXiv:2301.13688*.
- Renze Lou, Kai Zhang, and Wenpeng Yin. 2023. Is prompt all you need? no. a comprehensive and broader view of instruction learning. *arXiv preprint arXiv:2303.10475*.

- László Lovász. 1983. Submodular functions and convexity. *Mathematical Programming The State of the Art: Bonn 1982*, pages 235–257.
- Michel Minoux. 2005. Accelerated greedy algorithms for maximizing submodular set functions. In Optimization Techniques: Proceedings of the 8th IFIP Conference on Optimization Techniques Würzburg, September 5–9, 1977, pages 234–243. Springer.
- Ashish Mittal, Durga Sivasubramanian, Rishabh Iyer, Preethi Jyothi, and Ganesh Ramakrishnan. 2022. Partitioned gradient matching-based data subset selection for compute-efficient robust asr training. *arXiv preprint arXiv:2210.16892*.
- Niklas Muennighoff, Nouamane Tazi, Loïc Magne, and Nils Reimers. 2022. Mteb: Massive text embedding benchmark. arXiv preprint arXiv:2210.07316.
- George L Nemhauser, Laurence A Wolsey, and Marshall L Fisher. 1978. An analysis of approximations for maximizing submodular set functions—i. *Mathematical programming*, 14:265–294.
- Mansheej Paul, Surya Ganguli, and Gintare Karolina Dziugaite. 2021. Deep learning on a data diet: Finding important examples early in training. *Advances in Neural Information Processing Systems*, 34:20596– 20607.
- Colin Raffel, Noam Shazeer, Adam Roberts, Katherine Lee, Sharan Narang, Michael Matena, Yanqi Zhou, Wei Li, and Peter J Liu. 2020. Exploring the limits of transfer learning with a unified text-to-text transformer. *The Journal of Machine Learning Research*, 21(1):5485–5551.
- H. S. V. N. S. Kowndinya Renduchintala, Krishnateja Killamsetty, Sumit Bhatia, Milan Aggarwal, Ganesh Ramakrishnan, Rishabh K. Iyer, and Balaji Krishnamurthy. 2023. INGENIOUS: using informative data subsets for efficient pre-training of language models. In Findings of the Association for Computational Linguistics: EMNLP 2023, Singapore, December 6-10, 2023, pages 6690–6705. Association for Computational Linguistics.
- Victor Sanh, Albert Webson, Colin Raffel, Stephen H Bach, Lintang Sutawika, Zaid Alyafeai, Antoine Chaffin, Arnaud Stiegler, Teven Le Scao, Arun Raja, et al. 2021. Multitask prompted training enables zero-shot task generalization. *arXiv preprint arXiv:2110.08207*.
- Chiyu Song, Zhanchao Zhou, Jianhao Yan, Yuejiao Fei, Zhenzhong Lan, and Yue Zhang. 2023. Dynamics of instruction tuning: Each ability of large language models has its own growth pace. *arXiv preprint arXiv:2310.19651*.
- Aarohi Srivastava, Abhinav Rastogi, Abhishek Rao, Abu Awal Md Shoeb, Abubakar Abid, Adam Fisch, Adam R Brown, Adam Santoro, Aditya Gupta, Adrià Garriga-Alonso, et al. 2022. Beyond the imitation game: Quantifying and extrapolating the

capabilities of language models. *arXiv preprint arXiv:2206.04615*.

- Mirac Suzgun, Nathan Scales, Nathanael Schärli, Sebastian Gehrmann, Yi Tay, Hyung Won Chung, Aakanksha Chowdhery, Quoc V Le, Ed H Chi, Denny Zhou, et al. 2022. Challenging big-bench tasks and whether chain-of-thought can solve them. *arXiv preprint arXiv:2210.09261*.
- Rohan Taori, Ishaan Gulrajani, Tianyi Zhang, Yann Dubois, Xuechen Li, Carlos Guestrin, Percy Liang, and Tatsunori B Hashimoto. 2023. Stanford alpaca: An instruction-following llama model.
- Rishabh Tiwari, Krishnateja Killamsetty, Rishabh Iyer, and Pradeep Shenoy. 2022. Gcr: Gradient coreset based replay buffer selection for continual learning. In Proceedings of the IEEE/CVF Conference on Computer Vision and Pattern Recognition, pages 99–108.
- Donald M Topkis. 1998. Supermodularity and complementarity. Princeton university press.
- Hugo Touvron, Thibaut Lavril, Gautier Izacard, Xavier Martinet, Marie-Anne Lachaux, Timothée Lacroix, Baptiste Rozière, Naman Goyal, Eric Hambro, Faisal Azhar, et al. 2023. Llama: Open and efficient foundation language models. *arXiv preprint arXiv:2302.13971*.
- Alan M. Turing. 1950. Computing Machinery and Intelligence. *Mind*, 59(October):433–60. Publisher: Oxford University Press.
- Tu Vu, Brian Lester, Noah Constant, Rami Al-Rfou, and Daniel Cer. 2021. Spot: Better frozen model adaptation through soft prompt transfer. *arXiv preprint arXiv:2110.07904*.
- Tu Vu, Tong Wang, Tsendsuren Munkhdalai, Alessandro Sordoni, Adam Trischler, Andrew Mattarella-Micke, Subhransu Maji, and Mohit Iyyer. 2020. Exploring and predicting transferability across nlp tasks. arXiv preprint arXiv:2005.00770.
- Fanqi Wan, Xinting Huang, Tao Yang, Xiaojun Quan, Wei Bi, and Shuming Shi. 2023. Exploreinstruct: Enhancing domain-specific instruction coverage through active exploration. *arXiv preprint arXiv:2310.09168*.
- Yizhong Wang, Swaroop Mishra, Pegah Alipoormolabashi, Yeganeh Kordi, Amirreza Mirzaei, Anjana Arunkumar, Arjun Ashok, Arut Selvan Dhanasekaran, Atharva Naik, David Stap, et al. 2022. Super-naturalinstructions: Generalization via declarative instructions on 1600+ nlp tasks. arXiv preprint arXiv:2204.07705.
- Yue Wang, Xinrui Wang, Juntao Li, Jinxiong Chang, Qishen Zhang, Zhongyi Liu, Guannan Zhang, and Min Zhang. 2023a. Harnessing the power of david against goliath: Exploring instruction data generation without using closed-source models. *arXiv preprint arXiv:2308.12711*.

- Zige Wang, Wanjun Zhong, Yufei Wang, Qi Zhu, Fei Mi, Baojun Wang, Lifeng Shang, Xin Jiang, and Qun Liu. 2023b. Data management for large language models: A survey. *arXiv preprint arXiv:2312.01700*.
- Jason Wei, Maarten Bosma, Vincent Y Zhao, Kelvin Guu, Adams Wei Yu, Brian Lester, Nan Du, Andrew M Dai, and Quoc V Le. 2021. Finetuned language models are zero-shot learners. *arXiv preprint arXiv:2109.01652*.
- Kai Wei, Rishabh Iyer, and Jeff Bilmes. 2015. Submodularity in data subset selection and active learning. In *International conference on machine learning*, pages 1954–1963. PMLR.
- Kai Wei, Yuzong Liu, Katrin Kirchhoff, and Jeff Bilmes. 2014. Unsupervised submodular subset selection for speech data. In 2014 IEEE International Conference on Acoustics, Speech and Signal Processing (ICASSP), pages 4107–4111. IEEE.
- Shengguang Wu, Keming Lu, Benfeng Xu, Junyang Lin, Qi Su, and Chang Zhou. 2023. Self-evolved diverse data sampling for efficient instruction tuning. *arXiv preprint arXiv:2311.08182*.
- Zhiheng Xi, Rui Zheng, Yuansen Zhang, Xuan-Jing Huang, Zhongyu Wei, Minlong Peng, Mingming Sun, Qi Zhang, and Tao Gui. 2023. Connectivity patterns are task embeddings. In *Findings of the Association for Computational Linguistics: ACL 2023*, pages 11993–12013.
- Da Yin, Xiao Liu, Fan Yin, Ming Zhong, Hritik Bansal, Jiawei Han, and Kai-Wei Chang. 2023. Dynosaur: A dynamic growth paradigm for instruction-tuning data curation. *arXiv preprint arXiv:2305.14327*.
- Zheng Yuan, Hongyi Yuan, Chengpeng Li, Guanting Dong, Chuanqi Tan, and Chang Zhou. 2023. Scaling relationship on learning mathematical reasoning with large language models. *arXiv preprint arXiv:2308.01825*.
- Xiang Yue, Xingwei Qu, Ge Zhang, Yao Fu, Wenhao Huang, Huan Sun, Yu Su, and Wenhu Chen. 2023. Mammoth: Building math generalist models through hybrid instruction tuning. *arXiv preprint arXiv:2309.05653*.
- Shengyu Zhang, Linfeng Dong, Xiaoya Li, Sen Zhang, Xiaofei Sun, Shuhe Wang, Jiwei Li, Runyi Hu, Tianwei Zhang, Fei Wu, et al. 2023. Instruction tuning for large language models: A survey. *arXiv preprint arXiv:2308.10792*.
- Chunting Zhou, Pengfei Liu, Puxin Xu, Srini Iyer, Jiao Sun, Yuning Mao, Xuezhe Ma, Avia Efrat, Ping Yu, Lili Yu, et al. 2023. Lima: Less is more for alignment. *arXiv preprint arXiv:2305.11206*.
- Wangchunshu Zhou, Canwen Xu, and Julian McAuley. 2022. Efficiently tuned parameters are task embeddings. arXiv preprint arXiv:2210.11705.

APPENDIX

A Code and Data

Our code for creating data mixtures is opensourced at https://github.com/kowndinyarenduchintala/SMART. The code development utilized open-source tools, primarily relying on the HuggingFace library for model training with PyTorch as the underlying framework. Both PyTorch and HuggingFace are licensed under permissive licenses, with PyTorch under the BSD license and HuggingFace under the Apache 2.0 license. Additionally, submodular optimization was performed using SUBMODLIB, which is an openly accessible library on GitHub at https: //github.com/decile-team/submodlib under the MIT license.

B Task Scaling Curves: Varying f_1 and f_2

Figure 3 consists of task scaling curves for the 9 possible combinations (Section 4.7) of f_1 and f_2 .

C Task Scaling Curves: Mistral, Falcon

Figure 4 and Figure 5 consist of task scaling curves for Mistral-7B and Falcon-7B respectively (Section 4.8).

D Visualization of Task Subsets

As pointed out in Section 2, the three submodular functions in Table 1 are different. Facility Location predominantly models representation; Graph Cut models a trade-off between representation and diversity; Log Determinant predominantly models diversity. To better visualize this, we present t-SNE plots of 1840 tasks present in the FLAN 2022 collection (Longpre et al., 2023) and highlight the tasks selected by these functions for different values of M'. Figure 6, Figure 7 and Figure 8 respectively contains the visualizations for Facility Location, Graph Cut and Log Determinant.

Rank 1	Task anli/r3:0.1.0	Rank 65	Task task303_record_incorrect_
2	hellaswag:1.1.0	66	gem/web_nlg_en:1.1.0
3	task1392_superglue_multirc_answer_verification	67	task768_qed_text_span_se
4	task955_wiki_auto_style_transfer	68	adversarial_qa_dbert_ansv
5	task381_boolq_question_generation	69	task1389_hellaswag_com
6	task1291_multi_news_summarization	70	task1294_wiki_qa_answei
7	task1295_adversarial_qa_question_answering	71	wiki_qa_Topic_Prediction
8	task519_aquamuse_question_generation	72	task596_mocha_question_
9	anli/r2:0.1.0	73	task871_msmarco_question
10	anli/r1:0.1.0	74	task1564_triviaqa_answer
11	race_high_Select_the_best_answer_no_instructions_	75	task1344_glue_entailment
12	cot_ecqa_ii	76	cosmos_qa:1.0.0
13	super_glue/rte:1.0.2	77	task1555_scitail_answer_
14	task1660_super_glue_question_generation	78	task1557_jfleg_answer_ge
15	task339_record_answer_generation	79	gem/common_gen:1.1.0
16	task302_record_classification	80	task238_iirc_answer_from
17	stream_qed_ii	81	task233_iirc_link_exists_o
18	task870_msmarco_answer_generation	82	super_glue/wic:1.0.2
19	paws_wiki:1.1.0	83	task1345_glue_qqp_quest
20	super_glue/multirc:1.0.2	84	glue/qqp:2.0.0
21	task603_wikitext-103_fill_in_the_blank	85	glue/stsb:2.0.0
22	task887_quail_answer_generation	86	task595_mocha_answer_g
23	stream_qed	87	task460_qasper_answer_g
24	task380_boolq_yes_no_question	88	glue/mnli:2.0.0
25	coqa:1.0.0	89	task051_multirc_correct_a
26	task1412_web_questions_question_answering	90	adversarial_qa_droberta_t
27	super_glue/cb:1.0.2	91 02	task547_alt_translation_er
28	task1293_kilt_tasks_hotpotqa_question_answering	92 02	quail_no_prompt_id
29	quail_context_question_description_answer_text	93 94	task311_race_question_ge
30	fix_punct	94 95	cot_sensemaking_ii
31 32	true_case	93 96	gem/dart:1.1.0
33	winogrande:1.1.0 glue/wnli:2.0.0	90 97	wiki_qa_Jeopardy_style adversarial_qa_dbidaf_tel
33	super_glue/record:1.0.2	98	task1593_yahoo_answers
35	cot_ecqa	99 99	quail_context_question_ai
36	quail_context_question_description_answer_id	100	cot_creak_ii
37	task919_coqa_incorrect_answer_generation	100	definite_pronoun_resolution
38	task520_aquamuse_answer_given_in_passage	101	gigaword:1.2.0
39	task1290_xsum_summarization	102	super_glue/wsc.fixed:1.0.2
40	task1609_xquad_en_question_generation	104	task234_iirc_passage_line
41	squad/v1.1:3.0.0	105	task556_alt_translation_er
42	task231_iirc_link_classification	106	task604_flores_translation
43	task349_squad2.0_answerable_unanswerable_question_classification	107	adversarial_qa_dbert_tell_
44	wiki_dialog_ii	108	task310_race_classificatio
45	task1661_super_glue_classification	109	task1594_yahoo_answers
46	quail_context_description_question_text	110	story_cloze/2016:1.0.0
47	adversarial_qa_droberta_answer_the_following_q	111	task933_wiki_auto_style_
48	task644_refresd_translation	112	gem/wiki_lingua_english_
49	bool_q:1.0.0	113	task1382_quarel_write_co
50	task470_mrqa_question_generation	114	task1296_wiki_hop_quest
51	race_middle_Select_the_best_answer_no_instructions_	115	quail_context_description
52	task770_pawsx_english_text_modification	116	glue/cola:2.0.0
53	adversarial_qa_dbidaf_answer_the_following_q	117	cot_strategyqa_ii
54	glue/qnli:2.0.0	118	task1553_cnn_dailymail_
55	task1558_jfleg_incorrect_answer_generation	119	openbookqa:0.1.0
56	task344_hybridqa_answer_generation	120	task054_multirc_write_co
57	quoref_Guess_Title_For_Context	121	task1218_ted_translation_
58	super_glue/copa:1.0.2	122	quail_no_prompt_text
59 60	word_segment	123	quail_context_question_d

60 task1340_msr_text_compression_compression

61 wiki_dialog

- 62 squad/v2.0:3.0.0
- task1530_scitail1.1_sentence_generation 63
- 64 $task 225_english_language_answer_generation$

- ct_answer_generation selection swer_the_following_q npletion ver_verification on_Answer_Only n_generation ion_generation er_generation nt_classification _generation generation m_passage_answer_generation classification stion_paraprashing generation generation _answer_single_sentence _tell_what_it_is entk_en generation ell_what_it_is s_topics_classification answer_description_text tion:1.1.0).2 ne_answer_generation en_ja on_entosn l_what_it_is ion s_topics_question_generation _transfer h_en:1.1.0 correct_answer stion_answering n_question_answer_text _summarization
- - correct_answer _en_ja
 - description_text
 - 124 task550_discofuse_sentence_generation
 - 125 quail_context_question_answer_description_id
 - task1608_xquad_en_answer_generation 126
 - 127 task1520_qa_srl_answer_generation
 - 128
 - $cos_e_v1.11_generate_explanation_given_text$

Table 5: List of 128 most representative tasks in FLAN-2022 collection as ordered by the Graph Cut

- task360_spolin_yesand_response_generation task148_afs_argument_quality_gay_marriage task499_extract_and_add_all_numbers_from_list 1719 task176_break_decompose_questions task085_unnatural_addsub_arithmetic 1720 1721 task108_contextualabusedetection_classification task472_haspart_classification 1722 1723 1724 task856_conv_ai_2_classification task600_find_the_longest_common_substring_in_two_strings task150_afs_argument_quality_gun_control 1725 1726 1727 task1508 wordnet antonyms task183_rhyme_generation 1728 task488 extract all alphabetical elements from list in order 1729 1730 task682_online_privacy_policy_text_classification task1425_country_iso_numeric task756_find_longert_substring_and_return_all_unique_alphabets_in_it 1731 1732 1733 task1585_root09_hypernym_generation task958_e2e_nlg_text_generation_parse 1734 task584_udeps_eng_fine_pos_tagging task1319_country_by_barcode_prefix 1735 1736 task1507_boolean_temporal_reasoning task509_collate_of_all_alphabetical_and_numerical_elements_in_list_separately 1737 1738 1739 task064_all_elements_except_first_i task130_scan_structured_text_generation_command_action_long 1740 1741 task365_synthetic_remove_vowels task149_afs_argument_quality_death_penalty 1742 task210_logic2text_structured_text_generation task1495_adverse_drug_event_classification 1743 1744 1745 1746 task684_online_privacy_policy_text_information_type_generation task1426 country independence year task126_scan_structured_text_generation_command_action_all task605_find_the_longest_common_subsequence_in_two_lists 1747 1748 1749 1750 task128_scan_structured_text_generation_command_action_short task960_ancora-ca-ner_named_entity_recognition 1751 task078_all_elements_except_last_i task1427_country_region_in_world task063_first_i_elements task956_leetcode_420_strong_password_check 1752 1753 1754 1755 task683_online_privacy_policy_text_purpose_answer_generation 1756 task091_all_elements_from_index_i_to_j 1757 task1542_every_ith_element_from_starting task1506_celebrity_minimal_dob_span task245_check_presence_in_set_intersection 1758 1759 1760 task497 extract all numbers from list in order
- task1428_country_surface_area 1761
- 1762
- 1763

Rank Task

1713

1714

1715 1716

1717

1718

task261_spl_translation_es_en

task1384_deal_or_no_dialog_classification task854_hippocorpus_classification

task110_logic2text_sentence_generation

- 1764
- 1765
- task1092_check_prime_classification task1088_array_of_products task1332_check_leap_year task127_scan_long_text_generation_action_command_all 1766
- task129_scan_long_text_generation_action_command_short task1322_country_government_type 1767
- 1768
- task1331_reverse_array task131_scan_long_text_generation_action_command_long 1769
- 1770 task371_synthetic_product_of_list task1189_check_char_in_string
- 1771
- 1772
- task208_combinations_of_list task211_logic2text_classification
- 1773
- task1551_every_ith_element_from_kth_element task1194_kth_largest_element 1774
- 1775
- task101_reverse_and_concatenate_all_elements_from_index_i_to_j 1776
- task369_synthetic_remove_odds task093_conala_normalize_lists 1830
- 1832
- 1833

- 1837
- 1838

Table 6: List of 128 least representative tasks in FLAN-2022 collection as ordered by the Graph Cut

Rank Task

1777

1778

1779

1780

1781 1782 1783

1784

1785

1786 1787

1788

1789

1790

1791

1792

1793

1794

1795

1796

1797

1798

1799

1800

1801

1802

1803

1804

1805

1806

1807

1808

1809 1810

1811

1812

1813

1814

1815

1816

1817 1818

1819

1820

1821

1822

1823

1824

1825

task1404_date_conversion

task1405_find_median

task207_max_element_lists task1443_string_to_number

task1188_count_max_freq_char

task124_conala_pair_averages

task1148 maximum ascii value

task373_synthetic_round_tens_place task367_synthetic_remove_floats

task244_count_elements_in_set_union task205_remove_even_elements

task122_conala_list_index_addition task076_splash_correcting_sql_mistake

task1403_check_validity_date_mmddyyyy task1315_find_range_array

task094_conala_calculate_mean task507_position_of_all_numerical_elements_in_list

task1320_country_domain_tld task123_conala_sort_dictionary

task098_conala_list_intersection task1087_two_number_sum

task095_conala_max_absolute_value task1089_check_monotonic_array

task077_splash_explanation_to_sql

task097 conala remove duplicates

task368_synthetic_even_or_odd_calculation

task852_synthetic_multiply_odds task606_sum_of_all_numbers_in_list_between_positions_i_and_j

task125_conala_pair_differences

task1406_kth_smallest_element task1333_check_validity_date_ddmmyyyy

task504_count_all_alphabetical_elements_in_list task087_new_operator_addsub_arithmetic

task099 reverse elements between index i and i

task267_concatenate_and_reverse_all_elements_from_index_i_to_j

task1150_delete_max_min task755_find_longest_substring_and_replace_its_sorted_lowercase_version_in_both_lists

task206_collatz_conjecture task505_count_all_numerical_elements_in_list

task212_logic2text_classification task374_synthetic_pos_or_neg_calculation

task1190_add_integer_to_list task243_count_elements_in_set_intersection

task636 extract and sort unique alphabets in a list

task100_concatenate_all_elements_from_index_i_to_j task372_synthetic_palindrome_numbers

task506_position_of_all_alphabetical_elements_in_list

task850_synthetic_longest_palindrome

- task370_synthetic_remove_divisible_by_3 task851_synthetic_multiply_evens
- 1834

- task869_cfq_mcd1_sql_to_explanation task1445_closest_integers 1836
- task1444_round_power_of_two
- task366_synthetic_return_primes 1839
- 1840 task107_splash_question_to_sql
- task637_extract_and_sort_unique_digits_in_a_list task1498_24hour_to_12hour_clock 1835

- 1831

- 1829

- 1828
- task096_conala_list_index_subtraction task868_cfq_mcd1_explanation_to_sql
- task090_equation_learner_algebra task1446_farthest_integers 1826 1827

task1151_swap_max_min

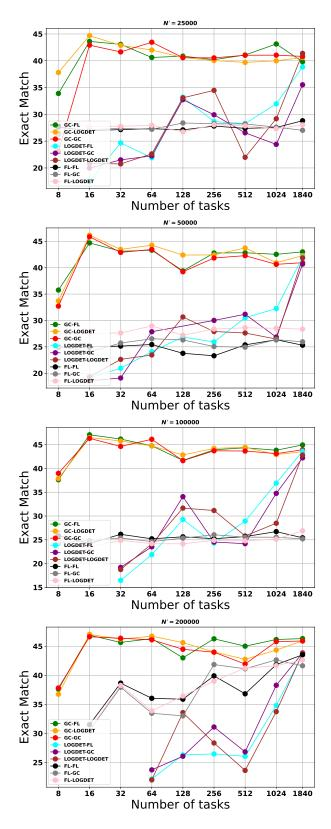


Figure 3: Task Scaling Curves for various f_1 and f_2 combinations

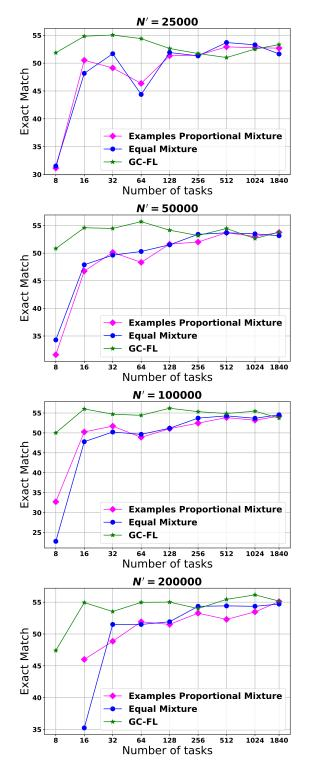


Figure 4: Task Scaling Curves for Mistral-7B

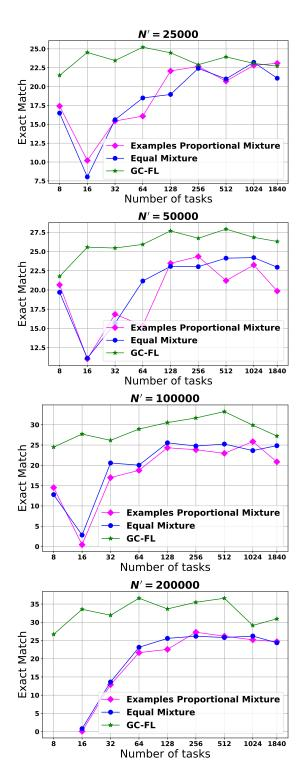


Figure 5: Task Scaling Curves for falcon-7B



Figure 6: t-SNE visualizations for task subsets of various sizes (M') selected by Facility Location



Figure 7: t-SNE visualizations for task subsets of various sizes (M') selected by Graph Cut

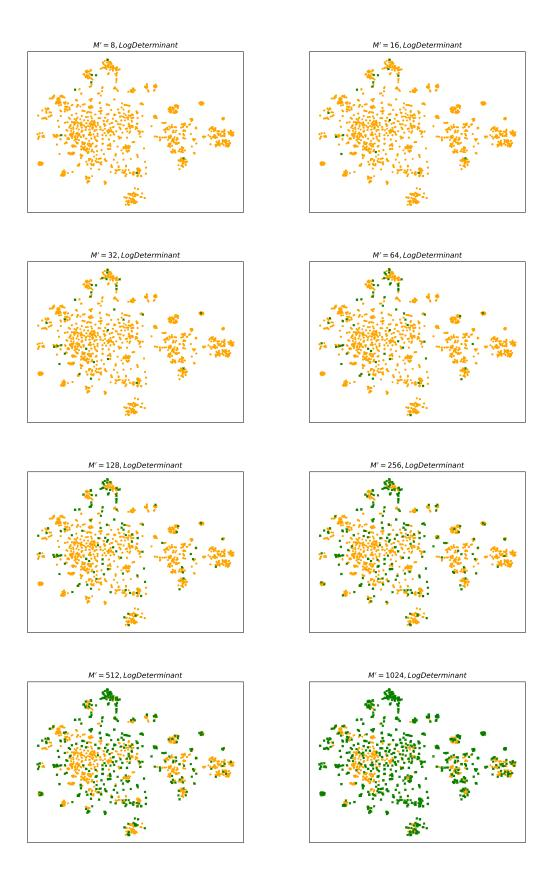


Figure 8: t-SNE visualizations for task subsets of various sizes (M^\prime) selected by Log Determinant