# The Cram Method for Efficient Simultaneous Learning and Evaluation\*

Zeyang Jia<sup>†</sup>

Kosuke Imai<sup>‡</sup>

Michael Lingzhi Li§

March 13, 2024

#### Abstract

We introduce the 'cram' method, a general and efficient approach to simultaneous learning and evaluation using a generic machine learning (ML) algorithm. In a single pass of batched data, the proposed method repeatedly trains an ML algorithm and tests its empirical performance. Because it utilizes the entire sample for both learning and evaluation, cramming is significantly more data-efficient than sample-splitting. The cram method also naturally accommodates online learning algorithms, making its implementation computationally efficient. To demonstrate the power of the cram method, we consider the standard policy learning setting where cramming is applied to the same data to both develop an individualized treatment rule (ITR) and estimate the average outcome that would result if the learned ITR were to be deployed. We show that under a minimal set of assumptions, the resulting crammed evaluation estimator is consistent and asymptotically normal. While our asymptotic results require a relatively weak stabilization condition of ML algorithm, we develop a simple, generic method that can be used with any policy learning algorithm to satisfy this condition. Our extensive simulation studies show that, when compared to sample-splitting, cramming reduces the evaluation standard error by more than 40% while improving the performance of learned policy. We also apply the cram method to a randomized clinical trial to demonstrate its applicability to real-world problems. Finally, we briefly discuss future extensions of the cram method to other learning and evaluation settings.

**Key Words:** causal inference, policy learning, policy evaluation, machine learning, sample splitting

<sup>\*</sup>The proposed methodology will be implemented through an open-source Python package, CRAM.

 $<sup>^\</sup>dagger PhD$ Student, Department of Statistics, Harvard University, Cambridge, MA, 02138. Email: zeyangjia@g.harvard.edu

<sup>&</sup>lt;sup>‡</sup>Professor, Department of Government and Department of Statistics, Harvard University, Cambridge, MA 02138. Phone: 617–384–6778, Email: Imai@Harvard.Edu, URL: https://imai.fas.harvard.edu

<sup>§</sup>Assistant Professor, Technology and Operations Management, Harvard Business School, Boston, MA 02163. Email: mili@hbs.edu, URL: https://www.michaellz.com

#### 1 Introduction

In recent years, with the growing availability of granular data, there has been an explosion of interest in developing and utilizing data-driven algorithms. Applications range from the use of classical machine learning (ML) algorithms for prediction and decision-making to the deployment of generative artificial intelligence (AI) tools for creation of high-quality text and image outputs. Although much of scholarly efforts have focused upon the development of such data-driven algorithms, it is essential to empirically evaluate the performance of learned prediction and decision rules before implementing them in the real world.

This paper presents the 'cram' method, a general and efficient approach that enables analysts to simultaneously learn a prediction or decision rule and assess its effectiveness. The name cram is inspired by an intensive learning approach often used by cram schools, where students iterate a process of learning new materials and taking practice tests to prepare for a final exam. The proposed method uses the same idea by repeatedly training an ML algorithm and testing its performance in a single pass of batched data. Because cramming uses the entire sample, it leads to more data-efficient learning and evaluation than traditional sample-splitting methods.

The sequential nature of cramming naturally accommodates an online learning setting, as algorithms are trained by using an additional batch of data at each step. This feature also enables the use of online algorithms in offline settings, leading to a substantial gain in computational efficiency. Importantly, the cram method evaluates the performance of a *specific* rule learned during a training process while taking into account statistical uncertainty due to both training and evaluation. This contrasts with cross-validation and other resampling techniques that are used to evaluate the *average* performance of an ML algorithm across training data sets rather than that of a learned rule based on the single training data set at hand.

Figure 1 presents a schematic illustration of the cram method while we provide its formal definition in Section 2. A cramming process begins by randomly dividing a dataset into a total of T batches, and defining a baseline rule, which is denoted by Rule 0 in the figure. We first train an ML algorithm using the first batch of data, yielding an updated rule Rule 1. We then evaluate the performance difference between these two rules, i.e.,  $\Delta(\text{Rule 1, Rule 0})$ , using the remaining T-1 batches. We repeat this train-and-test process at each iteration t; using the first t batches to generate Rule t, and evaluating the performance improvement over Rule t-1, i.e.,  $\Delta(\text{Rule }t, \text{Rule }t-1)$ , based on the remaining T-t batches. Repeating this process T-1 times

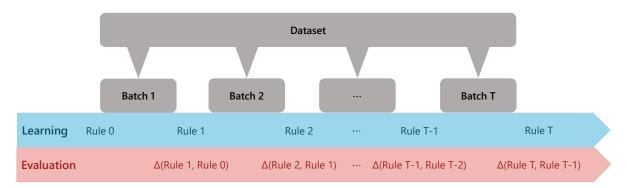


Figure 1: A schematic Illustration of the cram method. We begin a cramming process by randomly dividing a dataset into T batches, and defining a baseline rule, Rule 0. The method then learns an updated rule, Rule 1, using the first batch of data, Batch 1, and evaluates the difference in performance between these two consecutive rules,  $\Delta(\text{Rule 1, Rule 0})$ , using the remaining T-1 batches. Repeating this train-and-test process leads to the final learned rule, Rule T, and the evaluation of performance improvement  $\Delta(\text{Rule }T, \text{Rule }T-1)$ . Finally, aggregating these performance differences yields the evaluation of the final rule.

yields the final learned rule, Rule T. Finally, we assess the performance of Rule T by simply summing all the performance improvements, i.e.,  $\sum_{t=1}^{T-1} \Delta(\text{Rule } t, \text{Rule } t-1)$ , with the exception of the last improvement  $\Delta(\text{Rule } T, \text{Rule } T-1)$ , which has no available samples for evaluation.

Cramming has clear advantages over sample-splitting. First, the cram method utilizes the entire sample for learning while sample-splitting must set aside a test set of sufficiently large size for evaluation, which cannot be used for learning. Second, cramming method also uses the entire sample for evaluation. In particular, a greater subset of data is used for performance evaluation at early stages of learning when learned rules are likely to be substantially changing. Cramming, therefore, is much more data-efficient than sample-splitting. Finally, as mentioned earlier, the cram method can accommodate online learning algorithms, which are available for many popular ML methods. This means that in many cases, cramming does not lead to a substantial increase in computational cost relative to relative to sample-splitting even though it repeatedly trains ML algorithms.

We demonstrate the power of cramming by applying it to the standard offline policy learning setting where researchers use an ML algorithm to learn an individualized treatment rule (ITR) and evaluate its empirical performance by estimating the average outcome that would result if the learned ITR were to be deployed. In Section 3, we show that our crammed evaluation estimator is  $L_1$  consistent and asymptotically normal under a minimal set of assumptions. While our asymptotic results require learned ITRs to stabilize at a relatively slow rate as more batches of data are used,

we also provide a simple and general method, which can be used with any ML algorithm to ensure that this stabilization condition is satisfied.

In Section 4, we conduct extensive simulations by utilizing a wide array of 77 different data generating processes taken from the 2016 Atlantic Causal Inference Conference (ACIC) data challenge (Dorie et al., 2019). We find that, in comparison to sample-splitting, cramming leads to the improved performance of learned ITRs across these diverse settings. Importantly, cramming reduces the evaluation standard error by more than 40% across all data generating processes and a broad spectrum of policy learning algorithms — regression, tree-based methods, and neural networks. The magnitude of this precision improvement is similar to the one obtained by tripling the test size under sample-splitting. Finally, we find that the bias of the cram method is negligible and its confidence intervals have a good empirical coverage even when the sample size is relatively small.

In Section 5, we demonstrate the applicability of the cram method using a well-known randomized clinical trial described by Byar and Green (1980). This trial examines the effect of administering diethylstilbestrol, a type of synthetic estrogen, to prolong total survival in late-stage prostate cancer patients. We compare the learning and evaluation results from cramming with those based on sample-splitting. We find that the cram method produces a performance estimate similar to sample-splitting, but with a much smaller estimated standard error.

In this paper, we focus on the application of cramming to offline and off-policy learning and evaluation, where data acquisition is not affected by changing learned policies. The cram method can also be applied to online and on-policy learning and evaluation, where data are adaptively collected according to learned policies. In Section 6, we briefly discuss this and other potential extensions of the cram method.

Related literature. The existing evaluation methods can largely be categorized into two groups: sample-splitting and resampling methods (see e.g., Raschka, 2018, for a detailed review). Sample-splitting involves training an ML algorithm on a randomly selected subset of dataset to learn a prediction or decision rule while evaluating the performance of this learned rule on the remaining held-out data. This strategy, while intuitive and easy to implement, does not utilize data efficiently. The proposed cram method overcomes this limitation.

In contrast, resampling methods, which include bootstrap (e.g., Efron, 1992; Efron and Tibshirani, 1997) and cross-validation (e.g., Stone, 1974; Blum et al., 1999), make more efficient use of data. These methods, however, estimate the average algorithmic performance over multiple

training data sets, thus assessing the efficacy of an ML algorithm rather than that of a specific learned rule (e.g., Zhang, 1993; Austern and Zhou, 2020; Bayle et al., 2020; Imai and Li, 2023a; Bates et al., 2023). In contrast, the cram method is designed to yield a single learned rule and evaluate its empirical performance using the same data set. Moreover, these resampling methods may not be applicable to computationally intensive learning algorithms, such as large-scale neural networks, because it requires repeated model fitting. The cram method addresses this computational challenge by admitting online learning algorithms.

There exists a growing body of work that estimates a fixed population-level parameter based on sequentially collected data. This includes the use of reinforcement learning to estimate model parameters (e.g., Hadad et al., 2021; Dimakopoulou et al., 2021; Zhan et al., 2021; Zhang et al., 2021; Chen et al., 2021) and the analysis of online experimentation to ascertain average treatment effects over time (e.g., Johari et al., 2015; Howard et al., 2021; Ham et al., 2023). Our problem is fundamentally different from the one studied in this literature. Using sequentially ordered data, the cram method simultaneously learns a prediction or decision rule and evaluates the performance of a learned rule itself rather than estimating a fixed parameter of interest. Because the learned rule and hence its performance change as a function of data in a cramming process, our theoretical results require different technical tools than those used in this literature.

In this paper, we consider a specific application of the cram method, the use of cramming for simultaneous policy learning and evaluation. In the relevant literature, a number of scholars have proposed evaluation estimators that are consistent for the value of a fixed policy (e.g., Dudík et al., 2011; Jiang and Li, 2016; Kallus, 2018; Yadlowsky et al., 2021; Li and Imai, 2023). Most of these methods assume that a policy to be evaluated is given, and does not allow for it to be learned using the same data. One exception is Imai and Li (2023a) who use cross-validation to simultaneously learn multiple ITRs and evaluate their performance (see also Chernozhukov et al., 2019; Imai and Li, 2023b, for a similar approach to the evaluation of estimated heterogeneous effects). As discussed above, however, their method assesses the average performance of learning algorithm over multiple training data sets rather than that of one specific rule learned from the entire data.

## 2 Cramming for simultaneous policy learning and evaluation

In this section, we formally introduce the cram method in the specific context of simultaneous policy learning and evaluation. We begin by describing the goal of cramming and then provide a formal definition of the cram method.

#### 2.1 Setup

Our goal is to efficiently learn a data-driven policy and evaluate the performance of learned policy at the same time. Suppose we have a dataset of n independent and identically distributed samples, denoted by  $\mathcal{D}_n = \{(X_i, D_i, Y_i)\}_{i=1}^n$  where for each observation  $i, X_i \in \mathcal{X}$  represent a vector of p pretreatment covariates whose support is  $\mathcal{X} \subset \mathbb{R}^p$ , and  $D_i \in \{0,1\}$  is the observed binary treatment, and  $Y_i \in \mathcal{Y}$  is the observed outcome where  $\mathcal{Y} \subset \mathbb{R}$  is the support of the outcome variable. We use  $Y_i(d) \in \mathcal{Y}$  to denote a potential outcome under the treatment condition  $d \in \{0,1\}$  where the observed outcome is given by  $Y_i = Y_i(D_i)$ .

The above potential outcome notation implicitly assumes no interference between units and consistency (Rubin, 1990). In addition, we assume that the treatment assignment is unconfounded and satisfies the overlap condition. We formally state this strong ignorability assumption (Rosenbaum and Rubin, 1983).

Assumption 1 (Strong ignorability of treatment assignment) The treatment assignment mechanism satisfies the following conditions:

1. (Unconfoundedness) The treatment assignment is conditionally independent of potential outcomes given the observed pre-treatment covariates:

$$\{Y(0), Y(1)\} \perp \!\!\! \perp D \mid X$$

2. (Overlap) The propensity score  $e(\mathbf{x}) := \mathbb{P}(D=1 \mid \mathbf{X} = \mathbf{x})$  is bounded away from 0 and 1. That is, there exists a constant c > 0 such that

$$c \le e(\boldsymbol{x}) \le 1 - c,$$

holds for all  $x \in \mathcal{X}$ .

We define a policy or an individualized treatment rule (ITR) as a function that maps an individual's covariates  $x \in \mathcal{X}$  to the probability of receiving the treatment:  $\pi : \mathcal{X} \to [0, 1]$ . That is, under this policy, we have,

$$\pi(\boldsymbol{x}) = \mathbb{P}(D=1 \mid \boldsymbol{X} = \boldsymbol{x}).$$

Thus, the cram method allows for both deterministic and stochastic treatment policies.

In the standard policy learning settings, the most commonly used evaluation metric is the value of policy  $\pi$  defined as the expected outcome that would be realized if the treatment is assigned according to the policy (e.g., Kitagawa and Tetenov, 2018; Athey and Wager, 2021):

$$V(\pi) := \mathbb{E}_{D \sim \pi} [Y(D)] = \mathbb{E} [Y(1)\pi(\mathbf{X}) + Y(0)(1 - \pi(\mathbf{X}))]. \tag{1}$$

For notational simplicity, we will instead consider the value difference between a specific policy of interest  $\pi$  and a baseline policy  $\pi_0$ , which can be any fixed and known policy:

$$\Delta(\pi; \pi_0) := V(\pi) - V(\pi_0) = \mathbb{E}[(Y(1) - Y(0))(\pi(X) - \pi_0(X))].$$

We emphasize that we use this alternative evaluation metric solely for the purpose of simplifying our exposition. In Appendix S1, we explain why it is sufficient to consider this policy value difference even when the evaluation metric of interest is the value of a learned policy defined in Equation (1). We also note that in some cases, the policy value difference with respect to some baseline policy (e.g., a status-quo policy) is of interest in itself (e.g., Ben-Michael et al., 2021; Zhang et al., 2022; Kallus, 2022; Jia et al., 2023).

Given the above setup, we consider the problem of how to *simultaneously* learn a policy and evaluate the performance of a final learned policy. Our goal is two-fold. First, we wish to use the observed data to learn a desirable policy, according to some criteria, that maps an individual's covariates to treatment probability. To ensure that the cram method is widely applicable, we remain agnostic about a specific criteria and ML algorithm used to obtain a learned policy. For example, we neither require the use of any specific ML algorithms, nor assume that a learned policy is optimal according to some criteria (even theoretically). We also accommodate any policy class, to which learned policies belong, thereby allowing for a wide range of stochastic and deterministic policies.

Our second goal is to estimate the value of a learned policy based on the *same* observed data used for policy learning. Specifically, we wish to obtain a valid point estimate and confidence interval for the value difference between a final learned policy and a baseline policy (or the value of the learned policy itself). The cram method achieves these two goals in a data-efficient manner, utilizing the entire data to learn a policy and evaluate its performance at the same time. We now formally introduce this proposed methodology.

#### 2.2 The cram method

Algorithm 1 outlines a cramming process for simultaneous policy learning and evaluation while Figure 2 provides its schematic illustration. Cramming begins by randomly splitting the data into T batches and defining a baseline policy  $\pi_0$ . Although, for notational simplicity, we consider batches of equal size, cramming works with unequally sized batches as well. The key idea of cramming in this offline policy learning setting is to create a sequential structure to the i.i.d. dataset so that one can repeat train-and-test steps.

#### Algorithm 1: Cramming for simultaneous policy learning and evaluation

**Data:**  $\mathcal{D}_n = \{X_i, D_i, Y_i\}_{i=1}^n$ 

**Input:** policy learning algorithm  $\mathcal{A}$ , baseline policy  $\pi_0$ , number of batches T

**Output:** estimated value difference between the learned and baseline policies  $\widehat{\Delta}(\mathcal{A}(\mathcal{D}); \pi_0)$ 

- 1 Randomly partition the dataset  $\mathcal{D}_n$  into T batches  $\mathcal{B}_1, \mathcal{B}_2, ..., \mathcal{B}_T$ ;
- **2** Set  $\hat{\pi}_0 = \pi_0$ ;
- 3 for t=1 to T-1 do
  - 1. Learn a policy using the first t batches  $\hat{\pi}_t := \mathcal{A}(\bigcup_{j=1}^t \mathcal{B}_j);$
  - 2. Evaluate the policy value difference between  $\hat{\pi}_t$  and  $\hat{\pi}_{t-1}$  using the remaining batches  $\bigcup_{j=t+1}^T \mathcal{B}_j$  and store the resulting estimate as  $\hat{\Delta}(\hat{\pi}_t; \hat{\pi}_{t-1})$ ;
- 4 Evaluate the value difference between the final learned policy  $\hat{\pi}_T := \mathcal{A}(\mathcal{D}_n)$  and the baseline policy  $\pi_0$  as:

$$\widehat{\Delta}(\widehat{\pi}_T; \pi_0) := \sum_{t=1}^{T-1} \widehat{\Delta}(\widehat{\pi}_t; \widehat{\pi}_{t-1}).$$

Specifically, for each iteration  $t=1,2,\ldots,T-1$ , we apply a policy learning algorithm,  $\mathcal{A}:$   $\mathcal{D} \to \Pi$  (a function that maps the space of a training data set  $\mathcal{D}$  to any deterministic or stochastic policy class  $\Pi$ ), to the first t batches to learn a policy  $\hat{\pi}_t := \mathcal{A}(\bigcup_{j=1}^t \mathcal{B}_j)$ . We use the "hat" notation to emphasize that  $\hat{\pi}_t$  is a function of the observed data and hence is a random variable. We then evaluate the performance of the learned policy using the remaining T-t batches and estimate the policy value difference between the updated policy and the previously learned policy  $\hat{\Delta}(\hat{\pi}_t; \hat{\pi}_{t-1})$  where  $\hat{\pi}_0 = \pi_0$ .

After T-1 iterations, we estimate the policy value difference between the final learned policy  $\hat{\pi}_T := \mathcal{A}(\mathcal{D}_n)$  and the baseline policy  $\pi_0$  using the following decomposition:

$$\Delta(\hat{\pi}_T; \pi_0) = \sum_{t=1}^T \Delta(\hat{\pi}_t; \hat{\pi}_{t-1}) \approx \sum_{t=1}^{T-1} \Delta(\hat{\pi}_t; \hat{\pi}_{t-1}), \tag{2}$$

where we omit the final policy difference, i.e.,  $\Delta(\hat{\pi}_t; \hat{\pi}_{t-1})$  as there are no available samples to estimate the final policy change. In the next section, we impose a relatively weak stability condition on the learning algorithm so that this final difference term is indeed theoretically negligible. In Section 3, we provide a simple and general algorithm that can be combined with any learning algorithm to provably satisfy this weak stability condition in practice. Finally, in Section 4, we demonstrate that many common learning algorithms empirically satisfy the stability condition without modification.

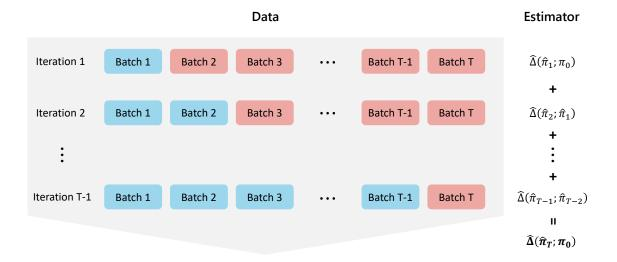


Figure 2: A schematic illustration of cramming for simultaneous policy learning and evaluation as defined in Algorithm 1. At the t-th iteration, we use the first t batches (blue boxes) to learn a policy  $\hat{\pi}_t$  and use the remaining T-t batches (red boxes) to estimate the policy value difference between  $\hat{\pi}_t$  and  $\hat{\pi}_{t-1}$ , i.e.,  $\hat{\Delta}(\hat{\pi}_t, \hat{\pi}_0)$ . After repeating this train-and-test process T-1 times, the estimated policy value differences from all iterations are summed together to obtain an estimate of the value difference between the final learned policy and the baseline policy, i.e.,  $\hat{\Delta}(\hat{\pi}_T; \pi_0)$ .

In practical implementation, we recommend requiring the first and last batches of the data, i.e.,  $\mathcal{B}_1$  and  $\mathcal{B}_T$ , which we refer to as 'burn-in' and 'burn-out' sets, respectively, to be not too small ( $\gtrsim 10$ ). The goal of the burn-in set is to properly train policy learning algorithms without numerical issues. The burn-out set is used to ensure that we have enough treated and control samples for stable evaluation.

We emphasize that sample-splitting is a special case of cramming with only two batches and hence has no iterative train-and-test process. Intuitively, cramming can significantly improve sample-splitting if a learning algorithm  $\mathcal{A}$  stabilizes earlier in the process. The reason is that the cram method uses more data for evaluation at an earlier stage when learned policies are changing substantially and the policy value difference is relatively large. Cramming allocates less data to evaluation at a later stage when the learning algorithm is more stable and the policy value difference is smaller. This adaptive sample allocation leads to efficiency gain in policy evaluation.

Finally, although cramming requires learning of T policies, its sequential nature enables the use of efficient online learning algorithms so that additional computational costs are minimized. For example, we can use popular online algorithms such as (kernel) recursive least squares (Engel et al., 2004) and stochastic gradient descent (Amari, 1993). These online algorithms are widely used

to train a variety of ML algorithms including neural networks and gradient boosted trees. This represents a major advantage over resampling methods such as bootstrap and cross-validation where it may be difficult to apply such online learning algorithms.

### 3 Statistical inference after cramming

In this section, we show how to conduct statistical inference after cramming. Specifically, we formally introduce the policy value difference estimator  $\widehat{\Delta}(\widehat{\pi}_T; \pi_0)$  under cramming and derive its asymptotic properties. We show that under a minimal set of regularity conditions, the proposed estimator is  $L_1$  consistent and asymptotically normal so long as the policy learning algorithm  $\mathcal{A}$  satisfies a stabilization condition. While our stabilization condition is relatively weak, it may be difficult to verify that any given learning algorithm satisfies this condition. To address this practical challenge, we also propose a simple, generic algorithm that can ensure any learning algorithm satisfies the required stabilization condition.

#### 3.1 A crammed policy evaluation estimator

We now introduce a crammed policy evaluation estimator where, for simplicity, we assume the propensity score e(x) is known. An extension to observational studies, where the propensity score is unknown and estimated, is also possible but is not considered in this paper.

The proposed estimator applies the inverse probability weighting (IPW) estimator  $\hat{\Gamma}_{tj}$  to each batch  $\mathcal{B}_j$ , yielding a batch-specific estimate of the policy value difference between two consecutive policies, i.e.,  $\Delta(\hat{\pi}_t, \hat{\pi}_{t-1})$ . The formal definition of this estimator is given here.

DEFINITION 1 (THE CRAMMED IPW POLICY EVALUATION ESTIMATOR) The crammed policy evaluation estimator of  $\Delta(\hat{\pi}_T; \pi_0)$  is given by,

$$\widehat{\Delta}(\widehat{\pi}_T; \pi_0) := \sum_{t=1}^{T-1} \widehat{\Delta}(\widehat{\pi}_t; \widehat{\pi}_{t-1})$$

where  $\hat{\pi}_0 = \pi_0$ ,

$$\widehat{\Delta}(\widehat{\pi}_t; \widehat{\pi}_{t-1}) := \frac{1}{T-t} \sum_{j=t+1}^T \widehat{\Gamma}_{tj}, \text{ and } \widehat{\Gamma}_{tj} := \frac{1}{B} \sum_{i \in \mathcal{B}_j} \left\{ \frac{Y_i D_i}{e(\boldsymbol{X}_i)} - \frac{Y_i (1 - D_i)}{1 - e(\boldsymbol{X}_i)} \right\} (\widehat{\pi}_t(\boldsymbol{X}_i) - \widehat{\pi}_{t-1}(\boldsymbol{X}_i)),$$

for 
$$t = 1, 2, ..., T - 1$$
 and  $j = t + 1, t + 2, ..., T$ .

We emphasize that all of our results in this paper hold if this IPW estimator is replaced with another unbiased estimator such as a doubly robust estimator. The proposed crammed IPW estimator, however, is attractive due to its simplicity and computational efficiency.

Definition 1 formalizes an intuitive interpretation of the cram method given earlier. That is, at each iteration t of a cramming process, we learn policy  $\hat{\pi}_t$  using the first t batches. We then estimate the policy value difference between  $\hat{\pi}_t$  and  $\hat{\pi}_{t-1}$  in each of the remaining T-t batches by averaging this IPW estimator,  $\hat{\Gamma}_{tj}$ , over the remaining batches  $\bigcup \mathcal{B}_{j=t+1}^T$ . We add these estimated policy value differences to arrive at the final crammed estimator,  $\hat{\Delta}(\hat{\pi}_T; \pi_0)$ .

Despite its interpretability, Definition 1 does not directly exploit the sequential structure of cramming. This makes it difficult to analyze the asymptotic behavior of the proposed crammed policy evaluation estimator. Thus, we consider the following alternative but equivalent formulation of the estimator:

$$\widehat{\Delta}(\widehat{\pi}_T; \pi_0) = \sum_{j=2}^T \widehat{\Gamma}_j(T) \text{ where } \widehat{\Gamma}_j(T) := \sum_{t=1}^{j-1} \frac{1}{T-t} \widehat{\Gamma}_{tj}.$$

This expression show that, for each batch j, we estimate all the policy value differences based on the policies learned up to the previous batch, i.e.,  $\Delta(\hat{\pi}_1; \pi_0), \Delta(\hat{\pi}_2; \hat{\pi}_1), \ldots, \Delta(\hat{\pi}_{j-1}; \hat{\pi}_{j-2})$ , and sum these estimates, i.e.,  $\hat{\Gamma}_{1j}, \hat{\Gamma}_{2j}, \ldots, \hat{\Gamma}_{j-1,j}$ , up while giving greater weights to those obtained earlier in the cramming process. Since the remaining batches are not used at each step, this representation of the crammed policy evaluation estimator preserves the sequential nature of cramming. We will use this alternative expression in proving our theoretical results.

#### 3.2 Assumptions on policy learning algorithm

To derive the asymptotic properties of the crammed policy evaluation estimator introduced in Definition 1, we impose two assumptions on policy learning algorithm. The first is the key assumption of the cram method that requires a policy learning algorithm to stabilize at a certain rate as more data are used for learning.

Assumption 2 (Stabilization condition) Define the  $L_1$  distance between two consecutive learned policies at iteration t of a cramming process as follows:

$$Q_t := \mathbb{E}_{\boldsymbol{X}} \left[ |\hat{\pi}_t(\boldsymbol{X}) - \hat{\pi}_{t-1}(\boldsymbol{X})| \right] = \int_{\boldsymbol{x} \in \mathcal{X}} |\hat{\pi}_t(\boldsymbol{x}) - \hat{\pi}_{t-1}(\boldsymbol{x})| dF_{\boldsymbol{X}}(\boldsymbol{x})$$

where t = 1, 2, ..., T,  $\hat{\pi}_0 = \pi_0$ , and  $F_{\mathbf{X}}$  denotes the cumulative distribution function of the pretreatment covariates  $\mathbf{X}$ . The learning algorithm must satisfy the following stabilization rate condition;  $\exists \delta > 0, R_1 > 0, K_0 > 0$ , such that for all  $t \geq R_1$ ,

$$t^{1+\delta}Q_t \leq K_0$$
 holds almost surely.

We emphasize that  $Q_t$  defined above is a random variable because the learned policies,  $\hat{\pi}_t$  and  $\hat{\pi}_{t-1}$ , depend on the data and the expectation is taken only with respect to the distribution of X (i.e., a new sample of X rather than the sample used for learning and evaluation).

This  $t^{1+\delta}$  stabilization condition arises naturally from the fact that for every iteration in the cram method, we are losing B evaluation samples, and thus the policy differences must decrease faster than linearly to allow the estimator to converge asymptotically. In particular, if a learning algorithm satisfies the stabilization condition given in Assumption 2, it yields a learned policy sequence  $\{\hat{\pi}_t\}_{t=1}^{\infty}$  that has a limit in the  $L_1$  metric almost surely. We call this a limit policy of the learned policy sequence and denote it by  $\hat{\pi}_{\infty}$ . The next proposition establishes the existence and uniqueness of limit policy.

PROPOSITION 1 (LIMIT POLICY) Under Assumption 2, for any learned policy sequence  $\{\hat{\pi}_t\}_{t=1}^{\infty}$ , there exists a unique limit policy  $\hat{\pi}_{\infty}: \mathcal{X} \to [0,1]$  such that with probability 1 the following equality holds,

$$\lim_{t\to\infty} \mathbb{E}_{\boldsymbol{X}}[|\hat{\pi}_{\infty}(\boldsymbol{X}) - \hat{\pi}_{t}(\boldsymbol{X})|] = 0.$$

Proof of the proposition is given in Appendix S4. Proposition 1 shows that Assumption 2 is the weakest possible in the sense that if  $\delta = 0$ , the learned policy sequence  $\{\hat{\pi}_t\}_{t=1}^{\infty}$  may not have a limit in the  $L_1$  metric, making meaningful asymptotic analysis difficult. We stress that  $\hat{\pi}_{\infty}$  is almost surely defined for every realization of learned policy sequence  $\{\hat{\pi}_t\}_{t=1}^{\infty}$ , which depends on the data and is not a population-level fixed quantity. Furthermore, we do not assume that the learned policy sequence  $\{\hat{\pi}_t\}_{t=1}^{\infty}$  converges to an optimal oracle policy or any policy that is constant across data sets.

Finally, we require that the limit policy differs from the baseline policy. In other words, if a learning algorithm cannot learn anything, then cramming will not be helpful.

Assumption 3 (Limit policy differs from the baseline policy) The limit policy  $\hat{\pi}_{\infty}$  of a learned policy sequence  $\{\hat{\pi}_t\}_{t=1}^{\infty}$  differs from the baseline policy  $\pi_0$  in the  $L_1$  distance almost surely. That is, there exists  $M_1 > 0$  such that,

$$\mathbb{E}_{\boldsymbol{X}}[|\pi_0(\boldsymbol{X}) - \hat{\pi}_{\infty}(\boldsymbol{X})|] > M_1$$
 almost surely.

This assumption is necessary to avoid the degenerate case where there is no policy value difference to evaluate at the end of cramming process.

#### 3.3 Guaranteed stable cramming with a generic policy learning algorithm

Given the trivial nature of Assumption 3, the only substantial restriction the cram method imposes on learning algorithms is the stability condition given in Assumption 2. Although many learning algorithms appear to satisfy this condition in practice (see Section 4), in general it is difficult to theoretically verify this stabilization condition for a given learning algorithm.

#### **Algorithm 2:** Stable cramming with a generic policy learning algorithm

**Data:** a sequence of batches from cramming,  $\mathcal{B}_1, \mathcal{B}_2, \dots, \mathcal{B}_t, \dots$ 

**Input:** a policy learning algorithm  $\mathcal{A}$ , a baseline policy  $\pi_0$ , constants  $\delta > 0$  and C > 0 **Result:** a sequence of learned policies  $\hat{\pi}_1, \hat{\pi}_2, \ldots$  satisfying the stabilization condition of Assumption 2.

- 1 Set  $\hat{\pi}_0 = \pi_0$ ;
- 2 for  $t \ge 1$  do
- 3 Obtain a candidate policy  $\tilde{\pi}_t := \mathcal{A}(\bigcup_{j=1}^t \mathcal{B}_j)$  by applying the algorithm  $\mathcal{A}$  to the first t batches
- 4 Compute the acceptance probability  $p_t := \min\{Ct^{-1-\delta}, 1\}$
- **5** Generate a learned policy as  $\hat{\pi}_t(x) := p_t \tilde{\pi}_t(x) + (1 p_t) \hat{\pi}_{t-1}(x)$

We develop a simple, generic algorithm (Algorithm 2) that converts any policy learning algorithm to the one which satisfies Assumption 2. The key idea is to control the stability of learned policies over iterations in a cramming process by using an accept-and-reject algorithm where the acceptance probability matches the required stabilization rate. In particular, so long as one choose a sufficiently large value of C and a sufficiently small value of  $\delta$ , the algorithm will be able to learn well at an early stage of cramming process.

Algorithm 2 is conservative in a sense that it can make any policy learning algorithm satisfy Assumption 2. This means that there are likely to exist a better algorithm applicable to specific cases. In practice, most commonly used policy learning algorithms are already quite stable. Therefore, for practitioners, we recommend choosing a C and  $\delta$  such that the policy learning algorithm can learn, without modification, for at least 80% of the data.

The following proposition formally establishes that this approach yields a sequence of learned policies that satisfy the stabilization condition.

PROPOSITION 2 (STABILIZATION GUARANTEE) The output sequence of learned policies  $\{\hat{\pi}_t\}_{t=1}^{\infty}$  from Algorithm 2 satisfies the stabilization condition of Assumption 2.

This result immediately follows from the definition of Algorithm 2:

$$\mathbb{E}_{\boldsymbol{X}} \left[ |\hat{\pi}_t(\boldsymbol{X}) - \hat{\pi}_{t-1}(\boldsymbol{X})| \right] = p_t \mathbb{E}_{\boldsymbol{X}} \left[ |\tilde{\pi}_t(\boldsymbol{X}) - \hat{\pi}_{t-1}(\boldsymbol{X})| \right] \leq p_t \leq Ct^{-1-\delta}.$$

#### 3.4 Consistency and asymptotic normality

We now establish the  $L_1$  consistency and asymptotic normality of the crammed policy evaluation estimator introduced in Definition 1. We require the following two mild regularity conditions about potential outcomes.

ASSUMPTION 4 (BOUNDED CONDITIONAL EXPECTATION AND CONDITIONAL VARIANCE) Both the conditional expectation and conditional variance of the potential outcome, i.e.,  $\mu_d(\mathbf{x}) := \mathbb{E}[Y(d) \mid \mathbf{X} = \mathbf{x}]$  and  $\sigma_d^2(\mathbf{x}) := \mathbb{V}(Y(d) \mid \mathbf{X} = \mathbf{x})$  for d = 0, 1, respectively, are uniformly bounded on the covariate space  $\mathcal{X}$ :

$$\sup_{\boldsymbol{x} \in \mathcal{X}} \mu_d(\boldsymbol{x}) < \infty, \quad 0 < \inf_{\boldsymbol{x} \in \mathcal{X}} \sigma_d^2(\boldsymbol{x}) \le \sup_{\boldsymbol{x} \in \mathcal{X}} \sigma_d^2(\boldsymbol{x}) < \infty, \quad \text{for } d = 0, 1.$$

Assumption 5 (Moment condition) The potential outcomes have finite fourth moments:

$$\exists K_4 > 0, s.t. \ \mathbb{E}[Y(d)^4] \le K_4, \quad for \ d = 0, 1.$$

We emphasize that these regularity conditions are quite weak and are expected to be satisfied in most settings.

We now present the theorems that establish our asymptotic results as the sample size n goes to infinity or equivalently the number of batches T tends to infinity with a fixed batch size of B. First, we show that the proposed crammed estimator is consistent.

THEOREM 1 ( $L_1$  CONSISTENCY) Suppose that a sequence of learned policies  $\{\hat{\pi}_t\}_{t=1}^T$  satisfies Assumption 2. Then, under Assumptions 1, 4, and 5, we have,

$$\mathbb{E}\left[\left|\widehat{\Delta}(\widehat{\pi}_T;\pi_0) - \Delta(\widehat{\pi}_T;\pi_0)\right|\right] \to 0 \quad as \quad T \to \infty.$$

Proof is given in Appendix S2. The theorem implies that the bias of our estimator goes to 0 as  $T \to \infty$ , despite the fact that we are not able to estimate the final policy value difference  $\hat{\Delta}(\hat{\pi}_T, \hat{\pi}_{T-1})$ . This is because Assumption 2 guarantees that  $\hat{\Delta}(\hat{\pi}_T, \hat{\pi}_{T-1})$  is negligible as  $T \to \infty$ .

The next theorem further establishes the asymptotic normality.

THEOREM 2 (ASYMPTOTIC NORMALITY) Suppose that a sequence of learned policies  $\{\hat{\pi}_t\}_{t=1}^T$  satisfies Assumptions 2 and 3. Then, under Assumptions 1, 4, and 5, we have,

$$\sqrt{T} \cdot \frac{\widehat{\Delta}(\widehat{\pi}_T; \pi_0) - \Delta(\widehat{\pi}_T; \pi_0)}{v_T} \xrightarrow{d} N(0, 1).$$

The asymptotic variance is given by,

$$v_T^2 := T \sum_{j=2}^T \mathbb{V}(\widehat{\Gamma}_j(T) \mid \mathcal{H}_{j-1}),$$

where  $\mathcal{H}_j := \bigcup_{t=1}^j \mathcal{B}_t$ .

Proof is given in Appendix S3. Unlike the standard central limit theorem, both the estimand  $\Delta(\hat{\pi}_T; \pi_0)$  and the asymptotic variance  $v_T$  are random variables that are functions of the observed data. Since a primary goal of cramming is to evaluate a specific learned policy obtained from the

data, the difficulty of evaluation, which is represented by the asymptotic variance, also depends on this learned policy. Proving Theorem 2, therefore, requires a careful control of all data generating sequences.

We further note that we are able to prove asymptotic normality with only an  $L_1$  assumption on the stability of policy learning algorithm. This is surprising because the asymptotic variance  $v_T^2$  naturally contains  $L_2$  expressions of the policy differences. This is mainly due to the cancellation of the policy differences that occur in cramming as we sum over the T-1 iterations to arrive at the final crammed evaluation estimator.

Next, we introduce the crammed variance estimator, which is consistent for the asymptotic variance  $v_T^2$  of the crammed policy evaluation estimator. We begin by defining the following IPW estimator for the jth batch:

$$\hat{g}_{Tj}(\mathbf{Z}) := \left\{ \frac{YD}{e(\mathbf{X})} - \frac{Y(1-D)}{1-e(\mathbf{X})} \right\} \sum_{t=1}^{j-1} \frac{\hat{\pi}_t(\mathbf{X}) - \hat{\pi}_{t-1}(\mathbf{X})}{T-t},$$

where  $\mathbf{Z} = \{\mathbf{X}, D, Y\}$ . Using this estimator, we can construct the crammed variance estimator.

DEFINITION 2 (THE CRAMMED VARIANCE ESTIMATOR) The crammed variance estimator is defined as:

$$\hat{v}_T^2 := \frac{T}{B} \sum_{j=2}^T \widehat{\mathbb{V}}(\hat{g}_{Tj}),$$

where B is the batch size and

$$\widehat{\mathbb{V}}(\hat{g}_{Tj}) := \frac{1}{B(T-j+1)-1} \sum_{k=j}^{T} \sum_{i \in \mathcal{B}_k} (\hat{g}_{Tj}(\mathbf{Z}_i) - \bar{g}_{Tj})^2, \quad \bar{g}_{Tj} := \frac{1}{B(T-j+1)} \sum_{k=j}^{T} \sum_{i \in \mathcal{B}_k} \hat{g}_{Tj}(\mathbf{Z}_i).$$

If 
$$B = 1$$
 and  $j = T$ , we define  $\widehat{\mathbb{V}}(\hat{g}_{TT}) = 0$ .

Note that if the batch size is one, then we cannot compute the variance for the evaluation of the final policy value difference. In that case, we set the variance to zero.

Finally, the next theorem shows that this crammed variance estimator is consistent.

Theorem 3 (Consistency of the crammed variance estimator.) Suppose that the conditions of Theorem 2 hold. Then, as  $T \to \infty$ , we have:

$$|\hat{v}_T^2 - v_T^2| \stackrel{p}{\longrightarrow} 0.$$

Proof is given in Appendix S5. Theorem 3 permits the construction of an asymptotically valid confidence interval. This result is stated as the following corollary.

COROLLARY 1 (ASYMPTOTIC CONFIDENCE INTERVALS) Suppose that the conditions of Theorem 2 hold. Then, as  $T \to \infty$ , we have:

$$\sqrt{T} \cdot \frac{\widehat{\Delta}(\widehat{\pi}_T; \pi_0) - \Delta(\widehat{\pi}_T; \pi_0)}{\widehat{v}_T} \stackrel{d}{\longrightarrow} \mathcal{N}(0, 1).$$

Proof is given in Appendix S6.

#### 4 Simulation studies

In this section, we illustrate the power of cramming through an extensive set of simulations. We find that across a total of 77 settings, the cram method outperforms sample-splitting for both policy learning and evaluation.

#### 4.1 Setup

We utilize the ACIC 2016 dataset (Dorie et al., 2019) that consists of 77 different data generating processes (DGPs) for the conditional average treatment effect (CATE) estimation. These DGPs include a wide range of simulation scenarios in terms of functional form and signal-noise ratio. In all the setups, there are 58 numerical and categorical covariates, one binary treatment, and one continuous outcome (Dorie et al., 2019).

Under each simulation setup, we synthetically create randomized experiments by randomly assigning each observation to the treatment condition with probability 1/2. We then compute the potential outcomes based on a known data generating process and generate the observed outcome according to the realized treatment variable. Appendix S8.1 provides additional details of the simulation setups.

We consider several policy learning algorithms, which first estimate the CATE and assign the treatment if the estimated CATE is positive. The following policy learning algorithms differ in the ways in which they estimate the CATE.

- S-learner (Lipkovich et al., 2011; Qian and Murphy, 2011) estimates the CATE by modeling the conditional expectation of the outcome given the treatment, covariates, and their interactions.
- M-learner (Tian et al., 2014; Athey and Imbens, 2016; Powers et al., 2018) estimates the CATE by directly modeling the following transformed outcome whose conditional expectation equals the CATE:  $Y^* := YD/e(\mathbf{X}) Y(1-D)/(1-e(\mathbf{X}))$ .

• Causal Forest (Wager and Athey, 2018; Athey and Wager, 2019) uses a random-forest type algorithm to estimate the CATE.

For S-learner and M-learner, we employ Linear Regression (LR) with a ridge penalty and Feedforward Neural Networks (FNN). This yields a total of five policy learning algorithms. Appendix S8.1 provides the implementation details of these algorithms.

For cramming, we use the policy evaluation estimator given in Definition 1 and the asymptotic confidence interval presented in Corollary 1. For sample-splitting, we consider two scenarios. The first scenario uses 80% of the data to learn a policy and the remaining 20% to evaluate the learned policy. These results are shown in Section 4.2 below. The second scenario uses 60% of the data to learn a policy and the remaining 40% to evaluate the learned policy. The results of this 60-40% case are presented in Appendix S8.3.

We assess the performance of cramming and sample-splitting in terms of both policy learning and evaluation. When evaluating learned policies, we directly compare the value of a learned policy. When assessing the performance of policy evaluation, we estimate the policy value difference  $\Delta(\hat{\pi}_T; \pi_0)$  and compute the bias, standard error, and empirical coverage of confidence intervals.

Finally, under each simulation setting, we generate a dataset of sample size varying from 300 to 1500. We fix the batch-size of cramming to 5% of the sample size, resulting in 20 batches. We repeat the data generation 3,000 times to summarize the average value of the learned policy, and the bias, standard error, and empirical coverage of the confidence intervals.

#### 4.2 Results

We first summarize the results of all the 77 simulation settings based on the S-learner with a ridge regression and sample size of 1,000, and then present the specific results of particular settings using all five learning algorithms.

Figures 3a and 3b demonstrate that when compared to the 80–20 sample-splitting, cramming improves policy learning by increasing the value of learned policies. The cram method also yields more accurate policy evaluation by lowering the standard error of estimated policy values. Like sample-splitting, the bias of cramming is small and the empirical coverage of confidence intervals is accurate (see Figures 3c and 3d).

In these cases, cramming does have a small negative bias (see Figure 3c). As briefly mentioned in Section 2.2, this is because there is no samples to be used for evaluating the value difference between  $\hat{\pi}_T$  and  $\hat{\pi}_{T-1}$ . In many of these simulation settings with the moderate sample size of 1000,

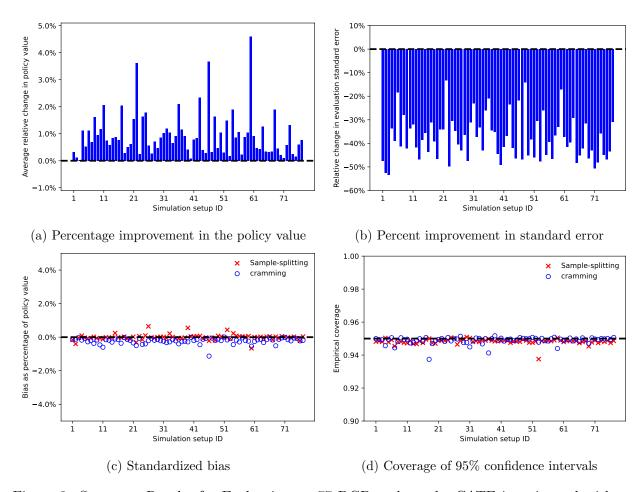
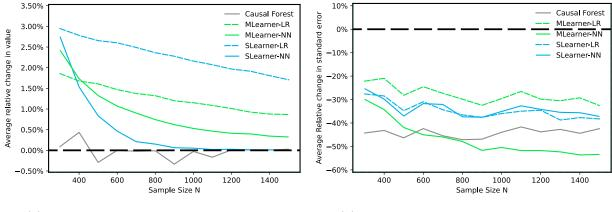


Figure 3: Summary Results for Evaluation on 77 DGPs, where the CATE is estimated with an S-learner using ridge regression.

the learned policy is still changing slightly at the final step. Appendix S8.2 shows that this bias is eliminated once we use  $\hat{\pi}_{T-1}$  (rather than  $\hat{\pi}_T$ ) as the final learned policy. Then, we can use the final batch to evaluate the policy value difference between  $\hat{\pi}_{T-1}$  and  $\hat{\pi}_{T-2}$ .

To further understand the performance difference between CRAM and sample-splitting, we focus on one DGP (DGP#4 of the ACIC 2016 dataset) as an example. Specifically, this DGP utilizes a polynomial CATE function with strong treatment effect heterogeneity. We compare the performance of the cram method with that of the sample-splitting method under different sample sizes.

Figure 4 demonstrates the performance improvement of cramming relative to 80–20% sample-splitting. Appendix S8.3 presents the results compared to 60–40% sample-splitting. We find that cramming is able to consistently achieve a higher policy value and yield substantially smaller standard error than sample-splitting, across sample sizes and different policy learning methods.



- (a) Percentage improvement in policy value
- (b) Percent improvement in standard error

Figure 4: Percent improvement of cramming over sample-splitting in terms of policy value and standard error under DGP#4 across varying sample sizes. The batch size is set to 5% of the sample size, which ranges from 300 to 1500 with an increment of 100. The plots show the percent improvement of cramming over sample-splitting in terms of policy value (left) and standard error (right). "LR" stands for linear regression with a ridge penalty while "NN" represents neural networks.

When compared to linear regression (LR), the relative advantage of cramming over sample-splitting is reduced for neural networks (NN) and Causal Forest. This is because it is easier to learn with more expressive ML models. While not shown here, we find that the bias and coverage of confidence intervals are comparable between cramming and sample-splitting across methods and sample sizes. Finally, these findings are not sensitive to the choice of batch size.

## 5 Empirical application

We now apply the cram method to an empirical example to illustrate the use of cramming in a real-world application setting.

#### 5.1 Setup

We analyze the data from a randomized clinical trial that examines the treatment effect of diethylstibestrol (a type of estrogen) on the survival of cancer patients (Byar and Green, 1980). The original dataset contains 502 patients who have a stage 3 or 4 prostate cancer. These patients are randomized into four different treatment conditions: placebo and three estrogen dose levels (0.2 mg, 1 mg, and 5 mg). For each patient, the trial recorded their baseline health characteristics, common laboratory measurements, prior disease history, and detailed information about the current prostate cancer. The primary outcome Y is the number of months of survival at the end of follow-up, which may have occurred at either death or the trial completion.

	cramming	sample-splitting
Estimated proportion treated	57.76%	56.94%
Estimated value	7.77	3.90
Estimated standard error	4.42	6.65
90% confidence interval	[0.50, 15.04]	[-7.03, 14.84]

Table 1: Policy evaluation under cramming and sample-splitting based on the estrogen randomized controlled trial data. The estimated policy value under cramming is greater than that under sample-splitting. In addition, cramming yields a much smaller standard error than sample-splitting.

In our analysis, given a limited sample size of this study, we will combine the three treatment groups together and compare them with the placebo group. Therefore, the binary treatment variable  $D \in \{0,1\}$  indicates whether or not a patient receives any amount of estrogen (375 patients) or a placebo (127 patients). The average treatment effect is estimated to be 1.1 months, but this estimate was not statistically significant. That is, on average, the estrogen treatment may not improve the survival outcome.

The goal of our analysis is, therefore, to learn a policy that identifies a subgroup of patients who significantly benefit from the treatment despite the statistically insignificant average treatment effect. We utilize a total of 13 pre-treatment covariates  $\boldsymbol{X}$ , including age, weight, blood pressure, tumor size and stage, ECG diagnosis, and blood measurements.

We apply the cram method as well as sample-splitting. For cramming, we use a batch size equal to 5% of the sample size. For sample-splitting, we use 80% of the sample for policy learning, and the remaining 20% for policy evaluation.

To estimate CATE, we fit a ridge regression using the 13 pre-treatment covariates and their interactions with the binary treatment. A learned policy is obtained by giving the treatment to those whose CATE is estimated to be positive. For policy evaluation, we use the standard IPW estimator introduced in this paper, and compare the value of the learned policy with the baseline policy of always giving the placebo.

#### 5.2 Results

Table 1 presents the policy evaluation results for cramming and sample-splitting. Although they treat a similar proportion of patients, the estimated value is greater for the crammed policy. Consistent with our simulation results, the cram method also has a smaller estimated standard error and therefore a shorter confidence interval. With the 90% confidence level, the crammed policy has a significant positive policy value while the sample-splitting policy does not.

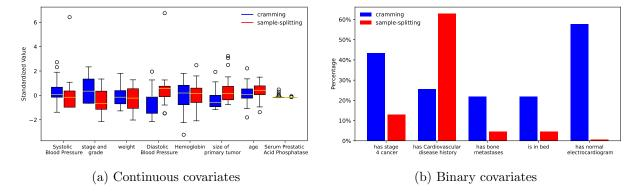


Figure 5: Covariate distributions of individuals for whom the learned policies under cramming and sample-splitting disagree. The left plot shows the distributions of standardized continuous covariates while the right plot represents those of binary covariates. The blue boxplots / bars indicate the covariate distributs for those who would receive the treatment under the crammed policy but not under the sample-split policy. The red boxplots / bars represent the opposite disagreement cases.

Figure 5 shows the difference in the covariate distribution of patients for whom the crammed and sample-split policies give the opposite treatment. The blue boxplots and bars represent the covariate distributions for those whom the crammed policy gives the treatment but the sample-split policy gives the placebo. The red boxes and bars represent the opposite disagreement cases where the sample-split policy gives the treatment but the crammed policy does not.

We use boxplots to show the distributions of eight continuous pre-treatment covariates after standardization (Figure 5a): Systolic blood pressure, age, weight, diastolic blood pressure, Serum Hemoglobin, size of the primary tumor, index of stage and history grade, and Serum Prostatic Acid Phosphatase. For the five binary variables (a patient has stage 4 cancer, has cardiovascular disease history, has bone metastases, is in bed, and has normal electrocardiogram), we use the barplot to show their distributions (Figure 5b).

Compared to the sample-split policy, the crammed policy tends to give more treatments to individuals who have the stage four cancer and a normal electrocardiogram and give more placebos to those with a cardiovascular disease history and relatively high diastolic blood pressure. Taken together, the significant treatment effect under the crammed policy suggests that ethylstibestrol might be more effective for patients with severe conditions.

#### 6 Future extensions

The use of algorithmic decisions and recommendations is rapidly becoming ubiquitous in today's society. Safe deployment of such algorithms, however, requires rigorous statistical evaluation of

their empirical performance by properly incorporating statistical uncertainty that arises from both learning and evaluation. In this paper, we introduced the cram method, a general and efficient approach to simultaneous learning and evaluation. The proposed methodology enables analysts to use the same data for learning data-driven prediction or decision rules and for evaluating the performance of learned rules. We illustrated the potential power of cramming by applying it to the standard offline policy learning and evaluation settings.

Given that the cram method provides a general framework for simultaneous learning and evaluation, a number of future extensions are possible. Although we have studied off-policy learning and evaluation in this paper, the sequential nature of cramming is well suited for online and on-policy learning and evaluation of bandit and other related algorithms. Furthermore, it is of interest to extend cramming to active learning where data-efficient algorithms play an important role. Finally, we also plan to investigate the application of cramming to general prediction and regression problems.

#### References

- Amari, S.-i. (1993). Backpropagation and stochastic gradient descent method. *Neurocomputing*, 5(4-5):185–196.
- Athey, S. and Imbens, G. (2016). Recursive partitioning for heterogeneous causal effects. *Proceedings of the National Academy of Sciences*, 113(27):7353–7360.
- Athey, S. and Wager, S. (2019). Estimating treatment effects with causal forests: An application.

  Observational studies, 5(2):37–51.
- Athey, S. and Wager, S. (2021). Policy learning with observational data. *Econometrica*, 89(1):133–161.
- Austern, M. and Zhou, W. (2020). Asymptotics of cross-validation. arXiv preprint arXiv:2001.11111.
- Bates, S., Hastie, T., and Tibshirani, R. (2023). Cross-validation: What does it estimate and how well does it do it? *Journal of the American Statistical Association*.
- Bayle, P., Bayle, A., Janson, L., and Mackey, L. (2020). Cross-validation confidence intervals for test error. In Larochelle, H., Ranzato, M., Hadsell, R., Balcan, M., and Lin, H., editors, Advances in Neural Information Processing Systems, volume 33, pages 16339–16350. Curran Associates, Inc.
- Ben-Michael, E., Greiner, D. J., Imai, K., and Jiang, Z. (2021). Safe policy learning through extrapolation: Application to pre-trial risk assessment. arXiv preprint arXiv:2109.11679.
- Blum, A., Kalai, A., and Langford, J. (1999). Beating the hold-out: bounds for k-fold and progressive cross-validation. In *Proceedings of the Twelfth Annual Conference on Computational Learning Theory*, COLT '99, page 203–208, New York, NY, USA. Association for Computing Machinery.
- Byar, D. P. and Green, S. B. (1980). The choice of treatment for cancer patients based on covariate information. *Bulletin du cancer*, 67(4):477–490.
- Chen, H., Lu, W., and Song, R. (2021). Statistical inference for online decision making via stochastic gradient descent. *Journal of the American Statistical Association*, 116(534):708–719.

- Chernozhukov, V., Demirer, M., Duflo, E., and Fernandez-Val, I. (2019). Generic machine learning inference on heterogeneous treatment effects in randomized experiments. Technical report, arXiv:1712.04802.
- Dimakopoulou, M., Ren, Z., and Zhou, Z. (2021). Online multi-armed bandits with adaptive inference. Advances in Neural Information Processing Systems, 34:1939–1951.
- Dorie, V., Hill, J., Shalit, U., Scott, M., and Cervone, D. (2019). Automated versus do-it-yourself methods for causal inference: Lessons learned from a data analysis competition. *Statistical Science*, 34(1):43–68.
- Dudík, M., Langford, J., and Li, L. (2011). Doubly robust policy evaluation and learning. arXiv preprint arXiv:1103.4601.
- Efron, B. (1992). Bootstrap methods: another look at the jackknife. In *Breakthroughs in statistics: Methodology and distribution*, pages 569–593. Springer.
- Efron, B. and Tibshirani, R. (1997). Improvements on cross-validation: the 632+ bootstrap method. *Journal of the American Statistical Association*, 92(438):548–560.
- Engel, Y., Mannor, S., and Meir, R. (2004). The kernel recursive least-squares algorithm. *IEEE Transactions on signal processing*, 52(8):2275–2285.
- Hadad, V., Hirshberg, D. A., Zhan, R., Wager, S., and Athey, S. (2021). Confidence intervals for policy evaluation in adaptive experiments. *Proceedings of the national academy of sciences*, 118(15):e2014602118.
- Ham, D. W., Lindon, M., Tingley, M., and Bojinov, I. (2023). Design-based confidence sequences: A general approach to risk mitigation in online experimentation. *Harvard Business School Technology & Operations Mgt. Unit Working Paper*, (23-070).
- Howard, S. R., Ramdas, A., McAuliffe, J., and Sekhon, J. (2021). Time-uniform, nonparametric, nonasymptotic confidence sequences. *Annals of Statistics*, 49(2):1050–1080.
- Imai, K. and Li, M. L. (2023a). Experimental evaluation of individualized treatment rules. Journal of the American Statistical Association, 118(541):242–256.
- Imai, K. and Li, M. L. (2023b). Statistical inference for heterogeneous treatment effects discovered by generic machine learning in randomized experiments.

- Jia, Z., Ben-Michael, E., and Imai, K. (2023). Bayesian safe policy learning with chance constrained optimization: Application to military security assessment during the vietnam war. arXiv preprint arXiv:2307.08840.
- Jiang, N. and Li, L. (2016). Doubly robust off-policy value evaluation for reinforcement learning. In *International Conference on Machine Learning*, pages 652–661. PMLR.
- Johari, R., Pekelis, L., and Walsh, D. J. (2015). Always valid inference: Bringing sequential analysis to a/b testing. arXiv preprint arXiv:1512.04922.
- Kallus, N. (2018). Balanced policy evaluation and learning. Advances in neural information processing systems, 31.
- Kallus, N. (2022). What's the harm? sharp bounds on the fraction negatively affected by treatment. arXiv preprint arXiv:2205.10327.
- Kitagawa, T. and Tetenov, A. (2018). Who should be treated? empirical welfare maximization methods for treatment choice. *Econometrica*, 86(2):591–616.
- Li, M. L. and Imai, K. (2023). Statistical performance guarantee for subgroup identification with generic machine learning.
- Lipkovich, I., Dmitrienko, A., Denne, J., and Enas, G. (2011). Subgroup identification based on differential effect search—a recursive partitioning method for establishing response to treatment in patient subpopulations. *Statistics in medicine*, 30(21):2601–2621.
- Powers, S., Qian, J., Jung, K., Schuler, A., Shah, N. H., Hastie, T., and Tibshirani, R. (2018).
  Some methods for heterogeneous treatment effect estimation in high dimensions. Statistics in medicine, 37(11):1767–1787.
- Qian, M. and Murphy, S. A. (2011). Performance guarantees for individualized treatment rules. Annals of statistics, 39(2):1180.
- Raschka, S. (2018). Model evaluation, model selection, and algorithm selection in machine learning. arXiv preprint arXiv:1811.12808.
- Rosenbaum, P. R. and Rubin, D. B. (1983). The central role of the propensity score in observational studies for causal effects. *Biometrika*, 70(1):41–55.

- Rubin, D. B. (1990). Comments on "On the application of probability theory to agricultural experiments. Essay on principles. Section 9" by J. Splawa-Neyman translated from the Polish and edited by D. M. Dabrowska and T. P. Speed. *Statistical Science*, 5:472–480.
- Stone, M. (1974). Cross-validatory choice and assessment of statistical predictions. *Journal of the Royal Statistical Society. Series B (Methodological)*, 36(2):111–147.
- Tian, L., Alizadeh, A. A., Gentles, A. J., and Tibshirani, R. (2014). A simple method for estimating interactions between a treatment and a large number of covariates. *Journal of the American* Statistical Association, 109(508):1517–1532.
- Wager, S. and Athey, S. (2018). Estimation and inference of heterogeneous treatment effects using random forests. *Journal of the American Statistical Association*, 113(523):1228–1242.
- Yadlowsky, S., Fleming, S., Shah, N., Brunskill, E., and Wager, S. (2021). Evaluating treatment prioritization rules via rank-weighted average treatment effects. arXiv preprint 2111.07966.
- Zhan, R., Hadad, V., Hirshberg, D. A., and Athey, S. (2021). Off-policy evaluation via adaptive weighting with data from contextual bandits. In *Proceedings of the 27th ACM SIGKDD Conference on Knowledge Discovery & Data Mining*, pages 2125–2135.
- Zhang, K., Janson, L., and Murphy, S. (2021). Statistical inference with m-estimators on adaptively collected data. *Advances in neural information processing systems*, 34:7460–7471.
- Zhang, P. (1993). Model Selection Via Multifold Cross Validation. *The Annals of Statistics*, 21(1):299 313.
- Zhang, Y., Ben-Michael, E., and Imai, K. (2022). Safe policy learning under regression discontinuity designs. arXiv 2208.13323.

# Supplementary Appendix

## S1 Estimating the policy value under cramming

In the main text, we focus on estimating the policy value difference between a learned policy and a baseline policy,  $\Delta(\hat{\pi}_T; \pi_0) := V(\hat{\pi}_T) - V(\pi_0)$ . Here, we show that it is also possible to estimate the value of a learned policy,  $V(\hat{\pi}_T)$ . To do this, for a given baseline policy, define the following IPW estimator of its policy value using batch j:

$$\hat{\eta}_j := \frac{1}{B} \sum_{i \in \mathcal{B}_i} \left\{ \frac{Y_i D_i}{e(\mathbf{X}_i)} \pi_0(\mathbf{X}_i) + \frac{Y_i (1 - D_i)}{1 - e(\mathbf{X}_i)} (1 - \pi_0(\mathbf{X}_i)) \right\}.$$

Next, define the sample average of  $\hat{\eta}_j$  over all batches:

$$\hat{\eta}(T) = \frac{1}{T} \sum_{j=1}^{T} \hat{\eta}_j.$$

It is easy to see that this converges to the value of the baseline policy  $V(\pi_0)$  as  $T \to \infty$ , i.e.,

$$\mathbb{E}\left[|\hat{\eta}(T) - V(\pi_0)|\right] \to 0.$$

Thus, we can adjust the crammed policy evaluation estimator introduced in Definition 1 as follows:

$$\widehat{\Psi}(T) := \sum_{j=1}^t \widehat{\Psi}_j(T) \quad \text{where} \quad \widehat{\Psi}_j(T) := \begin{cases} \widehat{\Gamma}_j(T) + \frac{1}{T}\widehat{\eta}_j, & j \geq 2\\ \frac{1}{T}\widehat{\eta}_j, & j = 1 \end{cases}$$

To establish the consistency of this crammed policy evaluation estimator, we apply the triangle inequality and Theorem 1:

$$\lim_{T \to \infty} \mathbb{E}\left[\left|\widehat{\Psi}(T) - V(\widehat{\pi}_T)\right|\right] \leq \lim_{T \to \infty} \left(\mathbb{E}\left[\left|\widehat{\Delta}(\widehat{\pi}_T; \pi_0) - \Delta(\widehat{\pi}_T; \pi_0)\right|\right] + \mathbb{E}\left[\left|\widehat{\Psi}(T) - V(\pi_0)\right|\right]\right) = 0.$$

To prove the asymptotic normality, notice that for  $j \geq 2$ , we have:

$$\mathbb{V}(\widehat{\Psi}_{j}(T) \mid \mathcal{H}_{j-1}) = \mathbb{V}(\widehat{\Gamma}_{j}(T) \mid \mathcal{H}_{j-1}) + \frac{1}{T^{2}} \mathbb{V}(\widehat{\eta}_{j} \mid \mathcal{H}_{j-1}) + \frac{2}{T} \operatorname{Cov}(\widehat{\Gamma}_{j}(T), \widehat{\eta}_{j} \mid \mathcal{H}_{j-1}).$$

It is easy to see that the conditional variance of  $\hat{\eta}_j$  does not depend on the data:

$$\mathbb{V}(\hat{\eta}_j \mid \mathcal{H}_{j-1}) = \frac{1}{B} \mathbb{E} \left[ \frac{\mu_1(\boldsymbol{X})^2 + \sigma_1^2(\boldsymbol{X})}{e(\boldsymbol{X})} \cdot \pi_0(\boldsymbol{X})^2 + \frac{\mu_0(\boldsymbol{X})^2 + \sigma_0^2(\boldsymbol{X})}{1 - e(\boldsymbol{X})} \cdot (1 - \pi_0(\boldsymbol{X}))^2 \right]$$

$$- \frac{1}{B} \mathbb{E} \left[ \mu_0(\boldsymbol{X}) + \pi_0(\boldsymbol{X}) \tau(\boldsymbol{X}) \right]^2$$

$$= \mathbb{V}(\hat{\eta}).$$

For the covariance term, notice:

$$\operatorname{Cov}(\widehat{\Gamma}_{i}(T), \hat{\eta}_{i} \mid \mathcal{H}_{i-1})$$

$$= \frac{1}{B} \mathbb{E}_{\boldsymbol{X}} \left[ \left( \sum_{t=1}^{j-1} \frac{\hat{\pi}_{t}(\boldsymbol{X}) - \hat{\pi}_{t-1}(\boldsymbol{X})}{T - t} \right) \left\{ \frac{\mu_{1}(\boldsymbol{X})^{2} + \sigma_{1}^{2}(\boldsymbol{X})}{e(\boldsymbol{X})} \cdot \pi_{0}(\boldsymbol{X}) + \frac{\mu_{0}(\boldsymbol{X})^{2} + \sigma_{0}^{2}(\boldsymbol{X})}{1 - e(\boldsymbol{X})} \cdot (1 - \pi_{0}(\boldsymbol{X})) \right\} \right] \\
- \frac{1}{B} \mathbb{E}_{\boldsymbol{X}} \left[ \tau(\boldsymbol{X}) \sum_{t=1}^{j-1} \frac{\hat{\pi}_{t}(\boldsymbol{X}) - \hat{\pi}_{t-1}(\boldsymbol{X})}{T - t} \right] \mathbb{E} \left[ \mu_{0}(\boldsymbol{X}) + \pi_{0}(\boldsymbol{X}) \tau(\boldsymbol{X}) \right] \\
= \sum_{t=1}^{j-1} \frac{C_{t}}{T - t} - V(\pi_{0}) \sum_{t=1}^{j-1} \frac{B_{t}}{T - t},$$

where the definition of  $B_t$  is given in Lemma 5 of Appendix S7.5 and  $C_t$  is defined:

$$C_t := \frac{1}{B} \mathbb{E}_{\boldsymbol{X}} \left[ (\hat{\pi}_t(\boldsymbol{X}) - \hat{\pi}_{t-1}(\boldsymbol{X})) \left\{ \frac{\mu_1(\boldsymbol{X})^2 + \sigma_1^2(\boldsymbol{X})}{e(\boldsymbol{X})} \cdot \pi_0(\boldsymbol{X}) + \frac{\mu_0(\boldsymbol{X})^2 + \sigma_0^2(\boldsymbol{X})}{1 - e(\boldsymbol{X})} \cdot (1 - \pi_0(\boldsymbol{X})) \right\} \right].$$

Thus, the variance of the crammed policy evaluation estimator for the policy value can be written as:

$$\mathbb{V}(\widehat{\Psi}_{j}(T) \mid \mathcal{H}_{j-1}) \\
= \mathbb{V}(\widehat{\Gamma}_{j}(T) \mid \mathcal{H}_{j-1}) + \frac{\mathbb{V}(\widehat{\eta})}{T^{2}} + \frac{2}{T} \sum_{t=1}^{j-1} \frac{C_{t}}{T - t} - \frac{V(\pi_{0})}{T} \sum_{t=1}^{j-1} \frac{B_{t}}{T - t} \\
= \frac{1}{B} \sum_{t_{1}=1}^{j-1} \sum_{t_{2}=1}^{j-1} \frac{1}{(T - t_{1})(T - t_{2})} A_{t_{1}t_{2}} - \frac{1}{B} \left( \sum_{t=1}^{j-1} \frac{B_{t}}{T - t} \right)^{2} + \frac{\mathbb{V}(\widehat{\eta})}{T^{2}} + \frac{2}{T} \sum_{t=1}^{j-1} \frac{C_{t}}{T - t} - \frac{V(\pi_{0})}{T} \sum_{t=1}^{j-1} \frac{B_{t}}{T - t},$$

where the second equality follows from Lemma 5 where  $A_{t_1t_2}$  is also defined.

Finally, define the following quantity:

$$w_T^2 := T \cdot \sum_{j=1}^T \mathbb{V}(\widehat{\Psi}_j(T) \mid \mathcal{H}_{j-1}) = v_T^2 + \mathbb{V}(\widehat{\eta}) + 2 \sum_{j=2}^T \sum_{t=1}^{j-1} \frac{C_t}{T-t}.$$

Then, following the proof of Theorem 2, we can show:

$$\sqrt{T} \frac{\widehat{\Psi}(T) - V(\pi)}{w_T} \stackrel{d}{\longrightarrow} \mathcal{N}(0,1).$$

#### S2 Proof of Theorem 1

**Proof** First, the triangle inequality and the Jensen's inequality imply:

$$\begin{split} \mathbb{E}\left[\left|\widehat{\Delta}(\widehat{\pi}_{T};\pi_{0}) - \Delta(\widehat{\pi}_{T};\pi_{0})\right|\right] &\leq \mathbb{E}\left[\left|\Delta(\widehat{\pi}_{T};\widehat{\pi}_{T-1})\right|\right] + \mathbb{E}\left[\left|\widehat{\Delta}(\widehat{\pi}_{T};\pi_{0}) - \Delta(\widehat{\pi}_{T-1};\pi_{0})\right|\right] \\ &\leq \mathbb{E}\left[\left|\Delta(\widehat{\pi}_{T};\widehat{\pi}_{T-1})\right|\right] + \sqrt{\mathbb{E}\left[\left(\widehat{\Delta}(\widehat{\pi}_{T};\pi_{0}) - \Delta(\widehat{\pi}_{T-1};\pi_{0})\right)^{2}\right]} \end{split}$$

Therefore, to prove  $\lim_{B\to\infty} \mathbb{E}\left[\left|\widehat{\Delta}(\hat{\pi}_T;\pi_0) - \Delta(\hat{\pi}_T;\pi_0)\right|\right] = 0$ , it is suffice to show:

$$\lim_{T \to \infty} \mathbb{E}\left[\left|\Delta(\hat{\pi}_T; \hat{\pi}_{T-1})\right|\right] = 0, \quad \text{and} \quad \lim_{T \to \infty} \mathbb{E}\left[\left(\widehat{\Delta}(\hat{\pi}_T; \pi_0) - \Delta(\hat{\pi}_{T-1}; \pi_0)\right)^2\right] = 0.$$

We will show a stronger result:

$$\lim_{T \to \infty} T^{1+\delta/2} \mathbb{E}\left[ \left| \Delta(\hat{\pi}_T; \hat{\pi}_{T-1}) \right| \right] = 0.$$

By the definition of the policy value difference, we have:  $\Delta(\hat{\pi}_T; \hat{\pi}_{T-1}) = \mathbb{E}_{\boldsymbol{X}} [(\hat{\pi}_T(\boldsymbol{X}) - \hat{\pi}_{T-1}(\boldsymbol{X}))\tau(\boldsymbol{X})]$ . Because of the bounded conditional expectation (Assumption 4), the CATE is also bounded, i.e.,

$$\sup_{\boldsymbol{x}\in\mathcal{X}} |\tau(\boldsymbol{x})| = \sup_{\boldsymbol{x}\in\mathcal{X}} |\mu_1(\boldsymbol{x}) - \mu_0(\boldsymbol{x})| \le \sup_{\boldsymbol{x}\in\mathcal{X}} \mu_1(\boldsymbol{x}) + \sup_{\boldsymbol{x}\in\mathcal{X}} \mu_0(\boldsymbol{x}) < \infty.$$

Therefore,

$$\left| \mathbb{E}_{\boldsymbol{X}} \left[ (\hat{\pi}_T(\boldsymbol{X}) - \hat{\pi}_{T-1}(\boldsymbol{X})) \tau(\boldsymbol{X}) \right] \right| \leq \sup_{\boldsymbol{x} \in \mathcal{X}} |\tau(\boldsymbol{x})| \cdot \mathbb{E}_{\boldsymbol{X}} \left[ |\hat{\pi}_T(\boldsymbol{X}) - \hat{\pi}_{T-1}(\boldsymbol{X})| \right].$$

Applying Lemma 1, we obtain:

$$0 \leq \lim_{T \to \infty} T^{1+\delta/2} \mathbb{E}\left[\left|\Delta(\hat{\pi}_T; \hat{\pi}_{T-1})\right|\right] \leq \sup_{\boldsymbol{x} \in \mathcal{X}} |\tau(\boldsymbol{x})| \cdot \lim_{T \to \infty} \mathbb{E}\left[T^{1+\delta/2} \mathbb{E}_{\boldsymbol{X}}\left[|\hat{\pi}_T(\boldsymbol{X}) - \hat{\pi}_{T-1}(\boldsymbol{X})|\right]\right] = 0,$$

implying the desired result, i.e.,  $\lim_{T\to\infty} T^{1+\delta/2} \mathbb{E}\left[\left|\Delta(\hat{\pi}_T; \hat{\pi}_{T-1})\right|\right] = 0.$ 

Next, we use Lemma 5 to show:

$$\sum_{j=2}^{T} \mathbb{E}\left[\widehat{\Gamma}_{j}(T) \mid \mathcal{H}_{j-1}\right] = \sum_{j=2}^{T} \sum_{t=1}^{j-1} \frac{\Delta(\widehat{\pi}_{t}; \widehat{\pi}_{t-1})}{T-t} = \Delta(\widehat{\pi}_{T-1}; \pi_{0}).$$

Therefore,

$$\mathbb{E}\left[\left(\widehat{\Delta}(\widehat{\pi}_{T};\pi_{0}) - \Delta(\widehat{\pi}_{T-1};\pi_{0})\right)^{2}\right] = \mathbb{E}\left[\left(\sum_{j=2}^{T} \left\{\widehat{\Gamma}_{j}(T) - \mathbb{E}\left[\widehat{\Gamma}_{j}(T) \mid \mathcal{H}_{j-1}\right]\right\}\right)^{2}\right]$$

$$= \sum_{j=2}^{T} \mathbb{E}\left[\left(\widehat{\Gamma}_{j}(T) - \mathbb{E}\left[\widehat{\Gamma}_{j}(T) \mid \mathcal{H}_{j-1}\right]\right)^{2}\right]$$

$$= \sum_{j=2}^{T} \mathbb{E}\left[\mathbb{E}\left[\left(\widehat{\Gamma}_{j}(T) - \mathbb{E}\left[\widehat{\Gamma}_{j}(T) \mid \mathcal{H}_{j-1}\right]\right)^{2} \mid \mathcal{H}_{j-1}\right]\right]$$

$$= \sum_{j=2}^{T} \mathbb{E}\left[\mathbb{V}\left(\widehat{\Gamma}_{j}(T) \mid \mathcal{H}_{j-1}\right)\right].$$

Again, Lemma 5 implies:

$$\mathbb{V}\left(\widehat{\Gamma}_{j}(T) \mid \mathcal{H}_{j-1}\right) = \frac{1}{B} \sum_{t_{1}=1}^{j-1} \sum_{t_{2}=1}^{j-1} \frac{A_{t_{1}t_{2}}}{(T-t_{1})(T-t_{2})} - \frac{1}{B} \left(\sum_{t=1}^{j-1} \frac{B_{t}}{T-t}\right)^{2}$$

$$= \frac{1}{B} \sum_{t_{1}=1}^{j-1} \sum_{t_{2}=1}^{j-1} \frac{A_{t_{1}t_{2}} - B_{t_{1}}B_{t_{2}}}{(T-t_{1})(T-t_{2})}$$

Therefore,

$$\sum_{j=2}^{T} \mathbb{V}\left(\widehat{\Gamma}_{j}(T) \mid \mathcal{H}_{j-1}\right) = \frac{1}{B} \sum_{j=2}^{T} \sum_{t_{1}=1}^{j-1} \sum_{t_{2}=1}^{j-1} \frac{A_{t_{1}t_{2}} - B_{t_{1}} B_{t_{2}}}{(T - t_{1})(T - t_{2})}$$

$$= \frac{1}{B} \sum_{j=2}^{T} \sum_{t=1}^{j-1} \frac{A_{tt} - B_{t}^{2}}{(T - t)^{2}} + \frac{2}{B} \sum_{j=2}^{T} \sum_{1 \leq t_{1} < t_{2} \leq j-1} \frac{A_{t_{1}t_{2}} - B_{t_{1}} B_{t_{2}}}{(T - t_{1})(T - t_{2})}$$

$$= \frac{1}{B} \sum_{t=1}^{T-1} \frac{A_{tt} - B_{t}^{2}}{T - t} + \frac{2}{B} \sum_{1 \leq t_{1} < t_{2} \leq T-1} \frac{A_{t_{1}t_{2}} - B_{t_{1}} B_{t_{2}}}{T - t_{1}}$$

$$= \frac{1}{B} \sum_{t=1}^{T-1} \frac{A_{tt} - B_{t}^{2}}{T - t} + \frac{2}{B} \sum_{1 \leq t_{1} < T-2} \frac{1}{T - t_{1}} \sum_{t_{2} = t_{1}+1}^{T-1} A_{t_{1}t_{2}} - B_{t_{1}} B_{t_{2}}.$$

We will use the following two inequalities:

$$|A_{tt} - B_t^2| \le |A_{tt}| + |B_t|^2,$$

$$\left| \sum_{t_2 = t_1 + 1}^{T - 1} A_{t_1 t_2} - B_{t_1} B_{t_2} \right| \le \sup_{t_1 < T} \left| \sum_{t_2 = t_1 + 1}^{T - 1} A_{t_1 t_2} \right| + |B_{t_1}| \sum_{t_2 = t_1 + 1}^{T - 1} |B_{t_2}|.$$

Applying Lemma 6, we have, almost surely:

$$\sup_{t_1 < T} \left| \sum_{t_2 = t_1 + 1}^{T - 1} A_{t_1 t_2} \right| + |B_{t_1}| \sum_{t_2 = t_1 + 1}^{T - 1} |B_{t_2}| \le K_A t^{-1 - \delta} + K_B^2 t^{-2 - 2\delta} \le (K_A + K_B^2) t^{-1 - \delta} \\
\le \left( K_A + K_B^2 \sum_{t_2 = t_1 + 1}^{T - 1} t_2^{-1 - \delta} \right) t_1^{-1 - \delta} \\
\le \left( K_A + K_B^2 \sum_{k=0}^{\infty} k^{-1 - \delta} \right) t_1^{-1 - \delta}$$

Therefore,

$$\sum_{j=2}^{T} \mathbb{E}\left[\mathbb{V}\left(\widehat{\Gamma}_{j}(T) \mid \mathcal{H}_{j-1}\right)\right]$$

$$= \frac{1}{B} \sum_{t=1}^{T-1} \frac{\mathbb{E}\left[t^{1+\delta}\left(A_{tt} - B_{t}^{2}\right)\right]}{(T-t)t^{1+\delta}} + \frac{2}{B} \sum_{1 \leq t_{1} \leq T-2} \frac{1}{(T-t_{1})t_{1}^{1+\delta}} \mathbb{E}\left[t_{1}^{1+\delta} \sum_{t_{2}=t_{1}+1}^{T-1} A_{t_{1}t_{2}} - B_{t_{1}}B_{t_{2}}\right]$$

$$\leq \text{Constant} \cdot \sum_{t=1}^{T-1} \frac{1}{(T-t)t^{1+\delta}} + \text{Constant} \cdot \sum_{1 \leq t_{1} \leq T-2} \frac{1}{(T-t_{1})t_{1}^{1+\delta}} \text{ almost surely}$$

$$\leq \text{Constant} \cdot \sum_{t=1}^{T-1} \frac{1}{(T-t)t^{1+\delta}} \text{ almost surely}, \tag{S1}$$

where the constant does not involve T. Because of Lemma 3,

$$\lim_{T \to \infty} \sum_{t=1}^{T-1} \frac{1}{(T-t)t^{1+\delta}} = 0$$

implying,  $\lim_{T\to\infty} \sum_{j=2}^T \mathbb{E}\left[\mathbb{V}\left(\widehat{\Gamma}_j(T)\mid \mathcal{H}_{j-1}\right)\right] = 0$ . Finally, combining the above results, we have shown the desired  $L_1$  convergence.

#### S3 Proof of Theorem 2

In this section, we prove the asymptotic normality of the crammed policy evaluation estimator introduced in Definition 1. We first explain our overall proof strategy and then formalize the argument.

To prove this theorem, we consider the conditional distribution of  $\widehat{\Delta}(\widehat{\pi}_T; \pi_0)$  given the first f(T) observations. Here, we choose  $f(T) := \lfloor T^{1/5} \rfloor$ , which is equal to the greatest integer that is no greater than  $T^{1/5}$ . The choice of this specific rate is not important so long as  $\lfloor T^{1/5} \rfloor$  goes to infinity (as  $T \to \infty$ ) at a slower rate than T. We will bound the distance between this conditional distribution and the normal distribution, and then show that the marginal distribution of  $\widehat{\Delta}(\widehat{\pi}_T; \pi_0)$  converge to normal after appropriate scaling.

Policy difference	1	2	3		f(T)	f(T)+1	f(T) + 2		T-1	T
$\hat{\pi}_1 - \pi_0$	<b>√</b>	$\frac{\widehat{\Gamma}_{1,2}}{T-1}$	$\frac{\widehat{\Gamma}_{1,3}}{T-1}$		$\frac{\widehat{\Gamma}_{1,f(T)}}{T-1}$	$\frac{\widehat{\Gamma}_{1,f(T)+1}}{\widehat{T}-1}$	$\frac{\widehat{\Gamma}_{1,f(T)+2}}{\widehat{T}-1}$		$\frac{\widehat{\Gamma}_{1,T-1}}{T-1}$	$\frac{\widehat{\Gamma}_{1,T}}{\widehat{T}-1}$
$\hat{\pi}_2 - \hat{\pi}_1$	✓	$\checkmark$	$\frac{\widehat{\Gamma}_{2,3}}{T-2}$		$\frac{\Gamma_{2,f(T)}}{T-2}$	$\frac{\Gamma_{2,f(T)+1}}{T-2}$	$\frac{\Gamma_{2,f(T)+2}}{T-2}$		$\frac{\Gamma_{2,T-1}}{T-2}$	$rac{\widehat{\Gamma}_{2,T}}{T-2}$
$\hat{\pi}_3 - \hat{\pi}_2$	✓	$\checkmark$	$\checkmark$		$\frac{\Gamma_{3,f(T)}}{T-3}$	$\frac{\widetilde{\Gamma}_{3,f(T)+1}}{T-3}$	$\frac{\widehat{\Gamma}_{3,f(T)+2}}{T-3}$		$\frac{\widehat{\Gamma}_{3,T-1}}{T-3}$	$\frac{\widehat{\Gamma}_{3,T}}{T-3}$
:	:	÷	:	٠	•	:	:	٠.	:	:
$\hat{\pi}_{f(T)} - \hat{\pi}_{f(T)-1}$	<b>√</b>	<b>√</b>	<b>√</b>		<b>√</b>	$\frac{\widehat{\Gamma}_{f(T),f(T)+1}}{T-f(T)}$	$\frac{\widehat{\Gamma}_{f(T),f(T)+2}}{T-f(T)}$	···	$ \underbrace{\frac{\widehat{\Gamma}_{f(T),T-1}}{T-f(T)}}_{} $	$\frac{\widehat{\Gamma}_{f(T),T}}{T-f(T)}$
$\hat{\pi}_{f(T)+1} - \hat{\pi}_{f(T)}$	✓	$\checkmark$	$\checkmark$	• • •	$\checkmark$	 	$\frac{\widehat{\Gamma}_{f(T)+1,f(T)+2}}{T-f(T)-1}$		$\frac{\widehat{\Gamma}_{f(T)+1,T-1}}{T-f(T)-1}$	$\frac{\widehat{\Gamma}_{f(T)+1,T}}{\widehat{T}-f(T)-1}$
$\hat{\pi}_{f(T)+2} - \hat{\pi}_{f(T)+1}$	✓	$\checkmark$	$\checkmark$	• • •	$\checkmark$	<b>√</b>	$\checkmark$		$\frac{\Gamma_{f(T)+2,T-1}}{T-f(T)-2}$	$\frac{\Gamma_{f(T)+2,T}}{T-f(T)-2}$
÷.	:	÷	:	٠.	÷	:	:	٠.	:	:
$\hat{\pi}_{T-1} - \hat{\pi}_{T-2}$	<b>√</b>	$\checkmark$	$\checkmark$		$\checkmark$	. ✓	$\checkmark$		$\checkmark$	$\frac{\widehat{\Gamma}_{T-1,T}}{T-T+1}$
$\hat{\pi}_T - \hat{\pi}_{T-1}$	✓	$\checkmark$	$\checkmark$		$\checkmark$	✓	$\checkmark$		$\checkmark$	√

Table S1: Illustration of the proof strategy for Theorem 2. The (t, j)-th cell of this matrix represents the estimator of the policy value difference between  $\hat{\pi}_t$  and  $\hat{\pi}_{t-1}$  using the jth batch for j > t. Summing these cells leads to the crammed policy evaluation estimator. The cells with  $\checkmark$  are used to denote the fact that these batches (i.e.,  $t \geq j$ ) are not used to evaluate the policy value difference between  $\hat{\pi}_t$  and  $\hat{\pi}_{t-1}$ . Our proof strategy is to show that the upper-left and lower-right blocks are small, while the upper-right block is asymptotically normal.

We begin by decomposing the crammed policy evaluation estimator as follows:

$$\widehat{\Delta}(\widehat{\pi}_{T}; \pi_{0}) = \sum_{t=1}^{T-1} \sum_{j=t+1}^{T} \frac{1}{T-t} \widehat{\Gamma}_{t,j}$$

$$= \underbrace{\sum_{t=1}^{f(T)} \sum_{j=t+1}^{f(T)} \frac{1}{T-t} \widehat{\Gamma}_{t,j}}_{=\zeta_{T}^{(1)}} + \underbrace{\sum_{t=f(T)+1}^{T-1} \sum_{j=t+1}^{T} \frac{1}{T-t} \widehat{\Gamma}_{t,j}}_{=\zeta_{T}^{(2)}} + \underbrace{\sum_{t=1}^{f(T)} \sum_{j=f(T)+1}^{T} \frac{1}{T-t} \widehat{\Gamma}_{t,j}}_{=\zeta_{T}^{(3)}}. \quad (S2)$$

Table S1 illustrates this decomposition where  $\zeta_T^{(1)}$ ,  $\zeta_T^{(1)}$ , and  $\zeta_T^{(1)}$  correspond to the upper-left block, lower-right block, and upper-right block, respectively. Our proof strategy is to show that  $\zeta_T^{(1)}$  and  $\zeta_T^{(2)}$  are negligible while  $\zeta_T^{(3)}$  is asymptotically normal after proper centering and scaling. In particular, we first define the following conditional standard deviation:

$$\xi(T) := \sqrt{\mathbb{V}\left(\sum_{t=1}^{f(T)} \widehat{\Gamma}_{t,f(T)+1} \mid \mathcal{H}_{f(T)}\right)}.$$

We then prove a total of five conditions, which together establish the asymptotic normality result. We state these conditions here:

1.  $\xi(T)$  is lower bounded by a constant as  $T \to \infty$ . That is, there exists a constant  $c_0$ , and  $R_3 > 0$ , such that  $\forall T > R_3$  the following inequality holds almost surely:

$$\xi(T) \ge c_0 \tag{C1}$$

2.  $\xi(T)$  converges to  $v_T$  with probability 1:

$$\frac{\xi(T)}{v_T} \stackrel{p}{\longrightarrow} 1. \tag{C2}$$

3.  $\zeta_T^{(1)}$  is negligibly small:

$$\sqrt{T} \cdot \zeta_T^{(1)} \stackrel{p}{\longrightarrow} 0. \tag{C3}$$

4.  $\zeta_T^{(2)}$  is negligibly small:

$$\sqrt{T} \left( \zeta_T^{(2)} - \Delta(\hat{\pi}_T; \hat{\pi}_{f(T)}) \right) \xrightarrow{p} 0. \tag{C4}$$

5. Appropriately normalized  $\zeta_T^{(3)}$  converges to the standard normal distribution:

$$\sqrt{T} \cdot \frac{\zeta_T^{(3)} - \Delta(\hat{\pi}_{f(T)}; \pi_0)}{\xi(T)} \xrightarrow{d} N(0, 1). \tag{C5}$$

Under these conditions, we can prove the following proposition:

PROPOSITION 3 Assume that Conditions (C1))-(C5) are satisfied. Then:

$$\sqrt{T} \cdot \frac{\widehat{\Delta}(\widehat{\pi}_T; \pi_0) - \Delta(\widehat{\pi}_T; \pi_0)}{v_T} \xrightarrow{d} N(0, 1)$$

Proof

$$\sqrt{T} \cdot \frac{\widehat{\Delta}(\widehat{\pi}_{T}; \pi_{0}) - \Delta(\widehat{\pi}_{T}; \pi_{0})}{v_{T}} \\
= \sqrt{T} \cdot \frac{\zeta_{T}^{(1)} + \left(\zeta_{T}^{(2)} - \Delta(\widehat{\pi}_{T}; \widehat{\pi}_{f(T)})\right) + \left(\zeta_{T}^{(3)} - \Delta(\widehat{\pi}_{f(T)}; \pi_{0})\right)}{v_{T}} \\
= \sqrt{T} \cdot \frac{\zeta_{T}^{(1)}}{v_{T}} + \sqrt{T} \cdot \frac{\zeta_{T}^{(2)} - \Delta(\widehat{\pi}_{T}; \widehat{\pi}_{f(T)})}{v_{T}} + \sqrt{T} \cdot \frac{\zeta_{T}^{(3)} - \Delta(\widehat{\pi}_{f(T)}; \pi_{0})}{v_{T}} \\
= \underbrace{\underbrace{\xi(T)}_{v_{T}}}_{v_{T}} \left( \underbrace{\underbrace{\sqrt{T}\zeta_{T}^{(1)}}_{\xi(T)}}_{v_{T}} + \underbrace{\underbrace{\sqrt{T}\left(\zeta_{T}^{(2)} - \Delta(\widehat{\pi}_{T}; \widehat{\pi}_{f(T)})\right)}_{\xi(T)}}_{v_{T}} + \underbrace{\underbrace{\sqrt{T}\left(\zeta_{T}^{(3)} - \Delta(\widehat{\pi}_{f(T)}; \pi_{0})\right)}_{\xi(T)}}_{\xi(T)} + \underbrace{\underbrace{\frac{\sqrt{T}\left(\zeta_{T}^{(2)} - \Delta(\widehat{\pi}_{T}; \widehat{\pi}_{f(T)})\right)}_{v_{T}}}_{v_{T}} + \underbrace{\underbrace{\frac{\sqrt{T}\left(\zeta_{T}^{(3)} - \Delta(\widehat{\pi}_{f(T)}; \pi_{0})\right)}_{\xi(T)}}_{\xi(T)} + \underbrace{\underbrace{\frac{\sqrt{T}\left(\zeta_{T}^{(3)} - \Delta(\widehat{\pi}_{f(T)}; \pi_{0})\right)}_{\xi(T)}}_{v_{T}} + \underbrace{\underbrace{\frac{\sqrt{T}\left(\zeta_{T}^{(3)} - \Delta(\widehat{\pi}_{f(T)}; \pi_{0})\right)}_{\xi(T)}}_{\xi(T)} + \underbrace{\underbrace{\frac{\sqrt{T}\left(\zeta_{T}^{(3)} - \Delta(\widehat{\pi}_{f(T)}; \pi_{0})\right)}_{\xi(T)}}_{v_{T}} + \underbrace{\underbrace{\frac{\sqrt{T}\left(\zeta_{T}^{(3)} - \Delta(\widehat{\pi}_{f(T)}; \pi_{0})\right)}_{\xi(T)}}_{\xi(T)} + \underbrace{\underbrace{\frac{\sqrt{T}\left(\zeta_{T}^{(3)} - \Delta(\widehat{\pi}_{f(T)}; \pi_{0})\right)}_{\xi(T)}}_{v_{T}} + \underbrace{\frac{\sqrt{T}\left(\zeta_{T}^{(3)} - \Delta(\widehat{\pi}_{f(T)}; \pi_{0})\right)}_{\xi(T)}}_{\xi(T)} + \underbrace{\underbrace{\frac{\sqrt{T}\left(\zeta_{T}^{(3)} - \Delta(\widehat{\pi}_{f(T)}; \pi_{0})\right)}_{\xi(T)}}_{\xi(T)} + \underbrace{\underbrace{\frac{$$

We now present a formal proof of Theorem 2. Figure S1 presents the proof structure as a directed acyclic graph. Given this structure, we prove the five conditions in the order of their numbering (i.e., from C1 to C5).

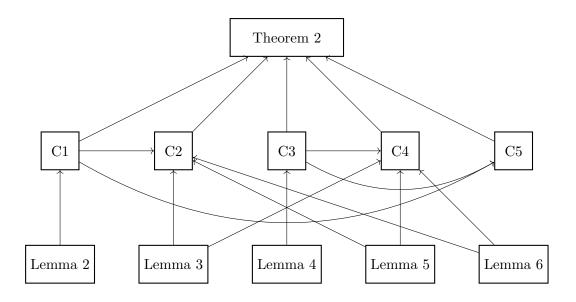


Figure S1: A directed acyclic graph of the proof structure for Theorem 2.

#### S3.1 Proof of Condition C1

**Proof** We can further rewrite  $\xi(T)$  using the definition of  $\widehat{\Gamma}_{tj}$  as follows:

$$\xi(T)^{2} = \mathbb{V}\left(\sum_{t=1}^{f(T)} \widehat{\Gamma}_{t,f(T)+1} \middle| \mathcal{H}_{f(T)}\right)$$

$$= \frac{1}{B} \mathbb{V}_{\mathbf{Z}}\left(\left\{\frac{YD}{e(\mathbf{X})} - \frac{Y(1-D)}{1-e(\mathbf{X})}\right\} \left(\widehat{\pi}_{f(T)}(\mathbf{X}) - \pi_{0}(\mathbf{X})\right)\right)$$

$$= \frac{1}{B} \mathbb{V}_{\mathbf{X}}\left(\tau(\mathbf{X}) \left(\widehat{\pi}_{f(T)}(\mathbf{X}) - \pi_{0}(\mathbf{X})\right)\right)$$

$$+ \frac{1}{B} \mathbb{E}_{\mathbf{X}}\left[\left(\frac{\mu_{1}(\mathbf{X})^{2} + \sigma_{1}^{2}(\mathbf{X})}{e(\mathbf{X})} + \frac{\mu_{0}(\mathbf{X})^{2} + \sigma_{0}^{2}(\mathbf{X})}{1-e(\mathbf{X})} - \tau(\mathbf{X})^{2}\right) \left(\widehat{\pi}_{f(T)}(\mathbf{X}) - \pi_{0}(\mathbf{X})\right)^{2}\right]$$

$$\geq \frac{1}{B} \mathbb{E}_{\mathbf{X}}\left[\left(\frac{\mu_{1}(\mathbf{X})^{2} + \sigma_{1}^{2}(\mathbf{X})}{e(\mathbf{X})} + \frac{\mu_{0}(\mathbf{X})^{2} + \sigma_{0}^{2}(\mathbf{X})}{1-e(\mathbf{X})} - \tau(\mathbf{X})^{2}\right) \left(\widehat{\pi}_{f(T)}(\mathbf{X}) - \pi_{0}(\mathbf{X})\right)^{2}\right],$$

where  $\mathbf{Z} = \{\mathbf{X}, D, Y\}$ . We next bound  $\tau(\mathbf{X})^2 = (\mu_1(\mathbf{X}) - \mu_0(\mathbf{X}))^2$ .

$$\tau(\mathbf{X})^{2} \leq (|\mu_{1}(\mathbf{X})| + |\mu_{0}(\mathbf{X})|)^{2} 
= \left(\frac{|\mu_{1}(\mathbf{X})|}{\sqrt{e(\mathbf{X})}} \cdot \sqrt{e(\mathbf{X})} + \frac{|\mu_{0}(\mathbf{X})|}{\sqrt{1 - e(\mathbf{X})}} \cdot \sqrt{1 - e(\mathbf{X})}\right)^{2} 
\leq \left(\frac{\mu_{1}(\mathbf{X})^{2}}{e(\mathbf{X})} + \frac{\mu_{0}(\mathbf{X})^{2}}{1 - e(\mathbf{X})}\right) (e(\mathbf{X}) + 1 - e(\mathbf{X})) 
\leq \frac{\mu_{1}(\mathbf{X})^{2}}{e(\mathbf{X})} + \frac{\mu_{0}(\mathbf{X})^{2}}{1 - e(\mathbf{X})},$$

where the second inequality follows from the Cauchy-Schwarz's inequality. Putting these results together, we have:

$$\xi(T)^2 \ge \frac{1}{B} \mathbb{E}_{\boldsymbol{X}} \left[ \left( \frac{\sigma_1^2(\boldsymbol{X})}{e(\boldsymbol{X})} + \frac{\sigma_0^2(\boldsymbol{X})}{1 - e(\boldsymbol{X})} \right) \left( \hat{\pi}_{f(T)}(\boldsymbol{X}) - \pi_0(\boldsymbol{X}) \right)^2 \right].$$

Assumption 4 implies the existence of a uniform lower bound  $\sigma_L^2$  such that  $\inf_{\mathbf{x} \in \mathcal{X}} \sigma_d^2(\mathbf{x}) \geq \sigma_L^2$  for d = 0, 1. Combining this fact with the overlap assumption (Assumption 1), we apply Jensen's inequality and obtain:

$$\xi(T)^{2} \geq \frac{2\sigma_{L}^{2}}{Bc} \mathbb{E}_{\boldsymbol{X}} \left[ \left( \hat{\pi}_{f(T)}(\boldsymbol{X}) - \pi_{0}(\boldsymbol{X}) \right)^{2} \right]$$
$$\geq \frac{2\sigma_{L}^{2}}{Bc} \mathbb{E}_{\boldsymbol{X}} \left[ \left| \hat{\pi}_{f(T)}(\boldsymbol{X}) - \pi_{0}(\boldsymbol{X}) \right| \right]^{2}.$$

Because of Lemma 2, there exists a constant  $R_2 > 0$  such that for all  $t \geq R_2$ ,

$$\mathbb{E}_{\boldsymbol{X}}\left[|\hat{\pi}_t(\boldsymbol{X}) - \pi_0(\boldsymbol{X})|\right] \ge \frac{M_1}{2}$$
 almost surely.

Therefore, let  $R_3 = (R_2 + 1)^5$ , then  $T > R_3$  implies  $f(T) = \lfloor T^{1/5} \rfloor \ge R_2$ . For any  $T > R_3$ ,

$$\xi(T)^2 \ge \frac{2\sigma_L^2}{Bc} \mathbb{E}_{\boldsymbol{X}} \left[ |\hat{\pi}_{f(T)}(\boldsymbol{X}) - \pi_0(\boldsymbol{X})| \right]^2 \ge \frac{\sigma_L^2 M_1^2}{2Bc} \text{ almost surely.}$$

S3.2 Proof of Condition C2

**Proof** To prove this condition, it suffices to show:

$$\frac{\xi(T)^2}{v_T^2} \xrightarrow{p} 1,$$

because both  $\xi(T)$  and  $v_T$  are non-negative. First, we show that  $v_T^2$  and  $\xi(T)^2$  have a vanishing difference as  $T \to \infty$ . By definition of  $v_T^2$  given in Theorem 2 and utilizing Lemma 5, we have:

$$v_{T}^{2} = T \sum_{j=2}^{T} \mathbb{V} \left( \widehat{\Gamma}_{j}(T) \mid \mathcal{H}_{j-1} \right)$$

$$= \frac{T}{B} \sum_{j=2}^{T} \left[ \sum_{t_{1}=1}^{j-1} \sum_{t_{2}=1}^{j-1} \frac{A_{t_{1}t_{2}}}{(T-t_{1})(T-t_{2})} - \left( \sum_{t=1}^{j-1} \frac{B_{t}}{T-t} \right)^{2} \right]$$

$$= \frac{T}{B} \sum_{j=2}^{T} \left[ \sum_{t=1}^{j-1} \frac{A_{tt} - B_{t}^{2}}{(T-t)^{2}} + \sum_{1 \leq t_{1} < t_{2} \leq j-1} \frac{2A_{t_{1}t_{2}} - 2B_{t_{1}}B_{t_{2}}}{(T-t_{1})(T-t_{2})} \right]$$

$$= \frac{T}{B} \sum_{t=1}^{T-1} \frac{A_{tt} - B_{t}^{2}}{T-t} + \frac{2T}{B} \sum_{1 \leq t_{1} < t_{2} \leq T-1} \frac{A_{t_{1}t_{2}} - B_{t_{1}}B_{t_{2}}}{T-t_{1}}$$

$$= \frac{T}{B} \sum_{t=1}^{T-1} \frac{A_{tt} - B_{t}^{2}}{T-t} + \frac{2T}{B} \sum_{1 \leq t_{1} \leq T-2} \frac{1}{T-t_{1}} \sum_{t_{2}=t_{1}+1}^{T-1} (A_{t_{1}t_{2}} - B_{t_{1}}B_{t_{2}}),$$

where  $A_{t_1,t_2}$  and  $B_t$  are defined in Lemma 5.

Similarly, we obtain:

$$\xi(T)^{2} = \mathbb{V}\left(\sum_{t=1}^{f(T)} \widehat{\Gamma}_{t,f(T)+1} \mid \mathcal{H}_{f(T)}\right)$$

$$= \frac{1}{B} \mathbb{V}_{Z}\left(\left(\frac{YD}{e(X)} - \frac{Y(1-D)}{1-e(X)}\right) \left(\widehat{\pi}_{f(T)}(X) - \pi_{0}(X)\right)\right)$$

$$= \frac{1}{B} \mathbb{V}_{X}\left(\tau(X)(\widehat{\pi}_{f(T)}(X) - \pi_{0}(X)\right)$$

$$+ \frac{1}{B} \mathbb{E}_{X}\left[\left(\frac{\mu_{1}(X)^{2} + \sigma_{1}^{2}(X)}{e(X)} + \frac{\mu_{0}(X)^{2} + \sigma_{0}^{2}(X)}{1-e(X)} - \tau(X)^{2}\right) \left(\widehat{\pi}_{f(T)}(X) - \pi_{0}(X)\right)^{2}\right]$$

$$= \frac{1}{B} \mathbb{E}_{X}\left[\left(\frac{\mu_{1}(X)^{2} + \sigma_{1}^{2}(X)}{e(X)} + \frac{\mu_{0}(X)^{2} + \sigma_{0}^{2}(X)}{1-e(X)}\right) \left(\widehat{\pi}_{f(T)}(X) - \pi_{0}(X)\right)^{2}\right]$$

$$- \frac{1}{B} \mathbb{E}_{X}\left[\tau(X)(\widehat{\pi}_{f(T)}(X) - \pi_{0}(X))\right]^{2}$$

$$= \frac{1}{B} \sum_{t=1}^{f(T)} \sum_{t=1}^{f(T)} \left(A_{t_{1}t_{2}} - B_{t_{1}}B_{t_{2}}\right)$$

$$= \frac{1}{B} \sum_{t=1}^{f(T)} \left(A_{t_{1}t_{2}} - B_{t_{1}}B_{t_{2}}\right)$$

$$= \frac{1}{B} \sum_{t=1}^{f(T)} \left(A_{t_{1}t_{2}} - B_{t_{1}}B_{t_{2}}\right).$$

Therefore, we have:

$$v_T^2 - \xi(T)^2 = \frac{T}{B} \sum_{t=1}^{T-1} \frac{A_{tt} - B_t^2}{T - t} + \frac{2T}{B} \sum_{t_1=1}^{T-2} \frac{1}{T - t_1} \sum_{t_2=t_1+1}^{T-1} (A_{t_1t_2} - B_{t_1}B_{t_2})$$

$$- \frac{1}{B} \sum_{t=1}^{f(T)} (A_{tt} - B_t^2) - \frac{2}{B} \sum_{1 \le t_1 < t_2 \le f(T)} (A_{t_1t_2} - B_{t_1}B_{t_2})$$

$$= \frac{1}{B} \sum_{t=1}^{f(T)} \frac{t(A_{tt} - B_t^2)}{T - t} + \frac{T}{B} \sum_{t=f(T)+1}^{T-1} \frac{A_{tt} - B_t^2}{T - t}$$

$$+ \frac{2}{B} \sum_{1 \le t_1 \le f(T)-1} \frac{t_1}{T - t_1} \sum_{t_2=t_1+1}^{f(T)} (A_{t_1t_2} - B_{t_1}B_{t_2})$$

$$+ \frac{2T}{B} \sum_{t_1=1}^{T-2} \frac{1}{T - t_1} \sum_{t_2=\max\{f(T),t_1\}+1}^{T-1} (A_{t_1t_2} - B_{t_1}B_{t_2}). \tag{S3}$$

Now, we analyze each term of the above expression of  $v_T^2 - \xi(T)^2$  and show that it goes to zero in probability as  $T \to \infty$ . We begin with the first term, which can be bounded as follows:

$$\frac{1}{B} \left| \sum_{t=1}^{f(T)} \frac{t(A_{tt} - B_t^2)}{T - t} \right| \le \frac{f(T)}{B(T - f(T))} \sum_{t=1}^{f(T)} |A_{tt} - B_t^2| \le \frac{f(T)^2}{T - f(T)} \cdot \frac{K_A + K_B^2}{B},$$

where the second inequality follows from Lemma 6 and  $K_A$  and  $K_B$  are the constants defined in the same lemma as well. Since  $f(T) = \lfloor T^{1/5} \rfloor$  and  $\lim_{T \to \infty} f(T)^2/(T - f(T)) = 0$ , the first term

of Equation (S3) goes to zero as  $T \to \infty$ , i.e.,

$$\frac{1}{B} \left| \sum_{t=1}^{f(T)} \frac{t(A_{tt} - B_t^2)}{T - t} \right| \stackrel{p}{\longrightarrow} 0.$$

For the second term of Equation (S3), Lemma 6 implies,  $|A_{tt} - B_t^2| \le |A_{tt}| + |B_t|^2 \le (K_A + K_B^2)t^{-1-\delta}$  almost surely. Therefore, we have:

$$\left| \frac{T}{B} \sum_{t=f(T)+1}^{T-1} \frac{A_{tt} - B_t^2}{T - t} \right| \le \frac{K_A + K_B^2}{B} \sum_{t=f(T)+1}^{T-1} \frac{T}{(T - t)t^{1 + \delta}} \text{ almost surely.}$$

By Lemma 3.

$$0 \leq \lim_{T \to \infty} \sum_{t=f(T)+1}^{T-1} \frac{T}{(T-t)t^{1+\delta}} = \lim_{T \to \infty} \sum_{t=f(T)+1}^{T-1} \frac{1}{t^{\delta}(T-t)} + \frac{1}{t^{1+\delta}} \leq \lim_{T \to \infty} \sum_{t=1}^{T-1} \frac{1}{t^{\delta}(T-t)} + \frac{1}{t^{1+\delta}} \ = \ 0.$$

Thus,

$$\left| \frac{T}{B} \sum_{t=f(T)+1}^{T-1} \frac{A_{tt} - B_t^2}{T - t} \right| \to 0 \text{ almost surely.}$$

To show that the third term of Equation (S3) goes to zero, we take a similar strategy and show:

$$\left| \frac{2}{B} \sum_{1 \le t_1 \le f(T) - 1} \frac{t_1}{T - t_1} \sum_{t_2 = t_1 + 1}^{f(T)} \left( A_{t_1 t_2} - B_{t_1} B_{t_2} \right) \right| \le \frac{2(K_A + K_B^2)}{B} \sum_{1 \le t_1 \le f(T) - 1} \frac{t_1(f(T) - t_1)}{T - t_1}$$

$$\le \frac{2(K_A + K_B^2)}{B} \cdot \frac{f(T)^3}{T - f(T)} \text{ almost surely.}$$

Because  $\lim_{T\to\infty} f(T)^3/(T-f(T))=0$  when  $f(T)=\lfloor T^{1/5}\rfloor$ , the third term of Equation (S3) also goes to zero almost surely.

Finally, we consider the fourth term of of Equation (S3), which can be rewritten as:

$$\frac{2T}{B} \sum_{t_1=1}^{T-2} \frac{1}{T-t_1} \sum_{t_2=\max\{f(T),t_1\}+1}^{T-1} \left(A_{t_1t_2} - B_{t_1}B_{t_2}\right) = \frac{2T}{B} \sum_{t_2=f(T)+1}^{T-1} \sum_{t_1=1}^{t_2-1} \frac{A_{t_1t_2} - B_{t_1}B_{t_2}}{T-t_1}.$$

To bound this quantity, we can show:

$$\begin{split} &\sum_{t_{1}=1}^{t_{2}-1} \frac{A_{t_{1}t_{2}}}{T-t_{1}} \\ &= \mathbb{E}_{\boldsymbol{X}} \left[ \left( \frac{\mu_{1}(\boldsymbol{X})^{2} + \sigma_{1}^{2}(\boldsymbol{X})}{e(\boldsymbol{X})} + \frac{\mu_{0}(\boldsymbol{X})^{2} + \sigma_{0}^{2}(\boldsymbol{X})}{1-e(\boldsymbol{X})} \right) (\hat{\pi}_{t_{2}}(\boldsymbol{X}) - \hat{\pi}_{t_{2}-1}(\boldsymbol{X})) \sum_{t_{1}=1}^{t_{2}-1} \frac{\hat{\pi}_{t_{1}}(\boldsymbol{X}) - \hat{\pi}_{t_{1}-1}(\boldsymbol{X})}{T-t_{1}} \right] \\ &\leq \left| \sum_{t_{1}=1}^{t_{2}-1} \frac{\hat{\pi}_{t_{1}}(\boldsymbol{X}) - \hat{\pi}_{t_{1}-1}(\boldsymbol{X})}{T-t_{1}} \right| \cdot \mathbb{E}_{\boldsymbol{X}} \left[ \left( \frac{\mu_{1}(\boldsymbol{X})^{2} + \sigma_{1}^{2}(\boldsymbol{X})}{e(\boldsymbol{X})} + \frac{\mu_{0}(\boldsymbol{X})^{2} + \sigma_{0}^{2}(\boldsymbol{X})}{1-e(\boldsymbol{X})} \right) |\hat{\pi}_{t_{2}}(\boldsymbol{X}) - \hat{\pi}_{t_{2}-1}(\boldsymbol{X})| \right] \\ &\leq \left| \sum_{t_{1}=1}^{t_{2}-1} \frac{\hat{\pi}_{t_{1}}(\boldsymbol{X}) - \hat{\pi}_{t_{1}-1}(\boldsymbol{X})}{T-t_{1}} \right| \cdot \sup_{\boldsymbol{x} \in \mathcal{X}} \left( \frac{\mu_{1}(\boldsymbol{x})^{2} + \sigma_{1}^{2}(\boldsymbol{x})}{e(\boldsymbol{x})} + \frac{\mu_{0}(\boldsymbol{x})^{2} + \sigma_{0}^{2}(\boldsymbol{x})}{1-e(\boldsymbol{x})} \right) \cdot \mathbb{E}_{\boldsymbol{X}} \left[ |\hat{\pi}_{t_{2}}(\boldsymbol{X}) - \hat{\pi}_{t_{2}-1}(\boldsymbol{X})| \right]. \end{split}$$

Lemma 4 implies:

$$\left| \sum_{t_1=1}^{t_2-1} \frac{\hat{\pi}_{t_1}(\boldsymbol{X}) - \hat{\pi}_{t_1-1}(\boldsymbol{X})}{T - t_1} \right| \le \frac{1}{T - t_2 + 1}.$$

In addition, Assumptions 1 and 4 imply:

$$\sup_{\boldsymbol{x}\in\mathcal{X}}\left(\frac{\mu_1(\boldsymbol{x})^2+\sigma_1^2(\boldsymbol{x})}{e(\boldsymbol{x})}+\frac{\mu_0(\boldsymbol{x})^2+\sigma_0^2(\boldsymbol{x})}{1-e(\boldsymbol{x})}\right)\leq K_A<\infty,$$

where  $K_A$  is a constant defined in Lemma 5. Furthermore, Assumption 2 implies that there exist  $K_0, R_1, \delta > 0$  such that for all  $t_2 > R_1$ ,

$$\left| \sum_{t_1=1}^{t_2-1} \frac{A_{t_1 t_2}}{T - t_1} \right| \le \frac{K_A K_0}{T - t_2 + 1} t_2^{-1 - \delta}.$$

Similarly, it is also straightforward to show:

$$\left| \sum_{t_1=1}^{t_2-1} \frac{B_{t_1}}{T-t_1} \right| \leq \sup_{\boldsymbol{x} \in \mathcal{X}} |\tau(\boldsymbol{x})| \cdot \frac{1}{T-t_2+1}.$$

By Lemma 6, we have:

$$|B_{t_2}| \sum_{t_1=1}^{t_2-1} \frac{|B_{t_1}|}{T-t_1} \le \sup_{\boldsymbol{x} \in \mathcal{X}} |\tau(\boldsymbol{x})| \cdot \frac{1}{T-t_2+1} |B_{t_1}| \le \frac{K_B \sup_{\boldsymbol{x} \in \mathcal{X}} |\tau(\boldsymbol{x})|}{(T-t_2+1)t_2^{1+\delta}} \text{ almost surely.}$$

Therefore, for  $t_2 > R_1$ ,

$$\left| \sum_{t_1=1}^{t_2-1} \frac{A_{t_1 t_2} - B_{t_1} B_{t_2}}{T - t_1} \right| \le \frac{K_B \sup_{\boldsymbol{x} \in \mathcal{X}} |\tau(\boldsymbol{x})| + K_A K_0}{(T - t_2 + 1) t_2^{1+\delta}} \quad \text{almost surely,}$$
 (S4)

and

$$\left| \frac{2T}{B} \sum_{t_2 = f(T) + 1}^{T-1} \sum_{t_1 = 1}^{t_2 - 1} \frac{A_{t_1 t_2} - B_{t_1} B_{t_2}}{T - t_1} \right| \le \frac{2T}{B} \sum_{t_2 = f(T) + 1}^{T-1} \frac{K_B \sup_{\boldsymbol{x} \in \mathcal{X}} |\tau(\boldsymbol{x})| + K_A K_0}{(T - t_2 + 1)t_2^{1 + \delta}} \text{ almost surely.}$$

Utilizing Lemma 3, we can show:

$$\lim_{T \to \infty} \sum_{t_2 = f(T) + 1}^{T - 1} \frac{T}{(T - t_2 + 1)t_2^{1 + \delta}} = 0.$$

We therefore have the fourth term of Equation (S3) converges to zero almost surely as T goes to infinity.

$$\frac{2T}{B} \sum_{t_1=1}^{T-2} \frac{1}{T-t_1} \sum_{t_2=\max\{f(T),t_1\}+1}^{T-1} (A_{t_1t_2} - B_{t_1}B_{t_2}) \to 0 \text{ almost surely.}$$

Combining the above results yields:

$$|v_T^2 - \xi(T)^2| \stackrel{p}{\longrightarrow} 0.$$

Using Condition C1, we can show:

$$\lim_{T \to \infty} \mathbb{P}\left(v_T^2 < \frac{c_0}{2}\right) \le \lim_{T \to \infty} \mathbb{P}\left(|\xi(T)^2 - v_T^2| > \frac{c_0}{2}\right) + \mathbb{P}\left(\xi(T)^2 < c_0\right) = 0 \tag{S5}$$

So for all  $\epsilon > 0$ , we have:

$$\begin{split} \lim_{T \to \infty} \mathbb{P}\left(\left|\frac{\xi(T)^2}{v_T^2} - 1\right| > \epsilon\right) &\leq \lim_{T \to \infty} \mathbb{P}\left(v_T^2 < \frac{c_0}{2}\right) + \mathbb{P}\left(\left|\frac{\xi(T)^2}{v_T^2} - 1\right| > \epsilon, v_T^2 \geq \frac{c_0}{2}\right) \\ &\leq \lim_{T \to \infty} \mathbb{P}\left(v_T^2 < \frac{c_0}{2}\right) + \mathbb{P}\left(|\xi(T)^2 - v_T^2| > \frac{c_0\epsilon}{2}\right) = 0 \end{split}$$

## S3.3 Proof of Condition C3

**Proof** For the first term  $\zeta_T^{(1)}$  of Equation (S2), recall:

$$\sum_{t=1}^{j-1} \frac{1}{T-t} \widehat{\Gamma}_{t,j} = \left[ \frac{1}{B} \sum_{i \in \mathcal{B}_j} \frac{Y_i D_i}{e(\mathbf{X}_i)} - \frac{Y_i (1-D_i)}{1-e(\mathbf{X}_i)} \right] \cdot \sum_{t=1}^{j-1} \frac{\widehat{\pi}_t(\mathbf{X}_i) - \widehat{\pi}_{t-1}(\mathbf{X}_i)}{T-t}.$$

Applying Lemma 4 to the second term in this equation yields:

$$\left| \sum_{t=1}^{j-1} \frac{1}{T-t} \widehat{\Gamma}_{t,j} \right| \leq \left| \frac{1}{B} \sum_{i \in \mathcal{B}_j} \frac{Y_i D_i}{e(\boldsymbol{X}_i)} - \frac{Y_i (1-D_i)}{1-e(\boldsymbol{X}_i)} \right| \cdot \frac{1}{T-j+1}.$$

Therefore,

$$|\zeta_{T}^{(1)}| = \left| \sum_{j=2}^{f(T)} \sum_{t=1}^{j-1} \frac{1}{T-t} \widehat{\Gamma}_{t,j} \right|$$

$$\leq \sum_{j=2}^{f(T)} \frac{1}{T-j+1} \left| \frac{1}{B} \sum_{i \in \mathcal{B}_{j}} \frac{Y_{i}D_{i}}{e(\mathbf{X}_{i})} - \frac{Y_{i}(1-D_{i})}{1-e(\mathbf{X}_{i})} \right|$$

$$\leq \frac{1}{T-f(T)} \sum_{j=2}^{f(T)} \left| \frac{1}{B} \sum_{i \in \mathcal{B}_{j}} \frac{Y_{i}D_{i}}{e(\mathbf{X}_{i})} - \frac{Y_{i}(1-D_{i})}{1-e(\mathbf{X}_{i})} \right|$$

By the positivity assumption (Assumption 1),  $c \le e(x) \le 1 - c$  for any  $x \in \mathcal{X}$ . Therefore,

$$\left| \sqrt{T} \zeta_T^{(1)} \right| \le \frac{\sqrt{T}}{T - f(T)} \sum_{j=2}^{f(T)} \left| \frac{1}{B} \sum_{i \in \mathcal{B}_j} \frac{Y_i D_i}{e(\boldsymbol{X}_i)} - \frac{Y_i (1 - D_i)}{1 - e(\boldsymbol{X}_i)} \right|$$

$$\le \frac{\sqrt{T}}{(T - f(T))B} \sum_{j=2}^{f(T)} \sum_{i \in \mathcal{B}_j} \frac{2}{c} |Y_i|.$$

By Chebyshev's inequality, we have

$$\mathbb{P}\left(\left|\sqrt{T}\zeta_T^{(1)}\right| > \epsilon\right) \leq \frac{1}{\epsilon}\mathbb{E}\left[\left|\sqrt{T}\zeta_T^{(1)}\right|\right] \leq \frac{2\sqrt{T}}{\epsilon Bc(T - f(T))}\mathbb{E}\left[\sum_{j=2}^{f(T)} \sum_{i \in \mathcal{B}_j} \left|Y_i\right|\right] \leq \frac{2\sqrt{T}f(T)}{\epsilon c(T - f(T))}\mathbb{E}\left[\left|Y\right|\right].$$

Assumption 5 and Jensen's inequality imply,  $\mathbb{E}[|Y|] \leq (\mathbb{E}[|Y|^4])^{1/4} \leq K_4^{1/4}$ . Therefore,  $\forall \epsilon > 0$ ,

$$0 \leq \lim_{T \to \infty} \mathbb{P}\left(\left|\sqrt{T}\zeta_T^{(1)}\right| > \epsilon\right) \leq \lim_{T \to \infty} \frac{2\sqrt{T}f(T)K_4^{\frac{1}{4}}}{\epsilon c(T - f(T))} = \lim_{T \to \infty} \frac{2T^{7/10}K_4^{1/4}}{\epsilon c(T - T^{1/5})} = 0.$$

Then, as  $T \to \infty$ , we have  $\sqrt{T}\zeta_T^{(1)} \stackrel{p}{\longrightarrow} 0$  as desired.

## S3.4 Proof of Condition C4

**Proof** To show that  $\zeta_T^{(2)}$  of Equation (S2) is negligibly small, notice

$$\zeta_{T}^{(2)} - \Delta(\hat{\pi}_{T}; \hat{\pi}_{f(T)}) = \sum_{t=f(T)+1}^{T-1} \sum_{j=t+1}^{T} \left( \frac{1}{T-t} \widehat{\Gamma}_{tj} - \Delta(\hat{\pi}_{t}; \hat{\pi}_{t-1}) \right) - \Delta(\hat{\pi}_{T}; \hat{\pi}_{T-1}) 
= \sum_{t=f(T)+1}^{T-1} \left( \sum_{j=t+1}^{T} \frac{1}{T-t} \left( \widehat{\Gamma}_{tj} - \mathbb{E}\left[ \widehat{\Gamma}_{tj} \mid \mathcal{H}_{t} \right] \right) \right) - \Delta(\hat{\pi}_{T}; \hat{\pi}_{T-1})$$
(S6)

where the second equality follows from Lemma 5. In the first step of the proof of Theorem 1, we have shown  $\lim_{T\to\infty} T^{1+\delta/2}\mathbb{E}\left[|\Delta(\hat{\pi}_T;\hat{\pi}_{T-1})|\right] = 0$ . This directly implies as  $T\to\infty$ ,  $\sqrt{T}\Delta(\hat{\pi}_T;\hat{\pi}_{T-1}) \xrightarrow{p} 0$ .

Therefore, we only need to deal with the first term of Equation (S6). Applying Chebyshev's inequality yields:

$$\mathbb{P}\left(\sqrt{T}\left|\sum_{t=f(T)+1}^{T-1}\left(\sum_{j=t+1}^{T}\frac{1}{T-t}\left(\widehat{\Gamma}_{tj}-\mathbb{E}\left[\widehat{\Gamma}_{tj}\mid\mathcal{H}_{t}\right]\right)\right)\right|\geq\epsilon\right)$$

$$\leq \frac{T}{\epsilon^{2}}\mathbb{E}\left[\left\{\sum_{t=f(T)+1}^{T-1}\left(\sum_{j=t+1}^{T}\frac{1}{T-t}\left(\widehat{\Gamma}_{tj}-\mathbb{E}\left[\widehat{\Gamma}_{tj}\mid\mathcal{H}_{t}\right]\right)\right)\right\}^{2}\right],$$
(S7)

for any  $\epsilon > 0$ . We can rewrite the expectation of Equation (S7) as:

$$\mathbb{E}\left[\left\{\sum_{t=f(T)+1}^{T-1}\sum_{j=t+1}^{T}M_{tj}(T)\right\}^{2}\right] \quad \text{where} \quad M_{tj}(T) = \frac{1}{T-t}\left(\widehat{\Gamma}_{tj} - \mathbb{E}\left[\widehat{\Gamma}_{tj} \mid \mathcal{H}_{t}\right]\right).$$

Arrange these terms first by t and then by j, (e.g.,  $M_{f(T)+1,f(T)+2}(T), M_{f(T)+1,f(T)+3}(T), \cdots, M_{f(T)+1,T}(T), M_{f(T)+2,f(T)+3}(T), \cdots, M_{f(T)+2,T}(T), \cdots, M_{T-1,T}(T))$ , where the filtration of  $M_{tj}(T)$  is  $\mathcal{H}_t$ . By construction, we obtain a martingale difference sequence:

$$\mathbb{E}\left[\left\{\sum_{t=f(T)+1}^{T-1}\sum_{j=t+1}^{T}M_{tj}(T)\right\}^{2}\right] = \mathbb{E}\left[\sum_{t=f(T)+1}^{T-1}\sum_{j=t+1}^{T}\mathbb{E}\left[M_{tj}(T)^{2}\mid\mathcal{H}_{t}\right]\right]$$
$$= \mathbb{E}\left[\sum_{t=f(T)+1}^{T-1}\sum_{j=t+1}^{T}\frac{\mathbb{V}(\widehat{\Gamma}_{tj}\mid\mathcal{H}_{t})}{(T-t)^{2}}\right].$$

The application of Lemma 5 yields:

$$\sum_{t=f(T)+1}^{T-1} \sum_{j=t+1}^{T} \mathbb{E}\left[M_{tj}(T)^2 \mid \mathcal{H}_t\right] = \sum_{t=f(T)+1}^{T-1} \frac{A_{tt} - B_t^2}{B(T-t)}.$$

Using Lemma 6, we can obtain a upper bound:

$$\left| \mathbb{E} \left[ \left\{ \sum_{t=f(T)+1}^{T-1} \sum_{j=t+1}^{T} M_{tj}(T) \right\}^{2} \right] \right| = \left| \sum_{t=f(T)+1}^{T-1} \frac{\mathbb{E} \left[ A_{tt} - B_{t}^{2} \right]}{B(T-t)} \right|$$

$$\leq \sum_{t=f(T)+1}^{T-1} \frac{\mathbb{E} \left[ |A_{tt}| + |B_{t}|^{2} \right]}{B(T-t)}$$

$$\leq \sum_{t=f(T)+1}^{T-1} \frac{K_{A} + K_{B}^{2}}{B(T-t)t^{1+\delta}} \text{ almost surely.}$$

Therefore,  $\forall \epsilon > 0$ ,

$$\lim_{T \to \infty} \frac{T}{\epsilon^{2}} \mathbb{E} \left[ \left\{ \sum_{t=f(T)+1}^{T-1} \sum_{j=t+1}^{T} M_{t,j}(T) \right\}^{2} \right] \\
\leq \lim_{T \to \infty} \frac{T}{\epsilon^{2}} \cdot \frac{K_{A} + K_{B}^{2}}{B} \cdot \frac{1}{T} \left( \sum_{t=f(T)+1}^{T-1} \frac{1}{t^{1+\delta}} + \sum_{t=f(T)+1}^{T-1} \frac{1}{t^{\delta}(T-t)} \right) \\
\leq \frac{K_{A} + K_{B}^{2}}{\epsilon^{2}B} \lim_{T \to \infty} \left( \sum_{t=f(T)+1}^{T-1} \frac{1}{t^{1+\delta}} + \sum_{t=f(T)+1}^{T-1} \frac{1}{t^{\delta}(T-t)} \right). \tag{S8}$$

Since  $f(T) = \lfloor T^{1/5} \rfloor$ , we have  $\lim_{T \to \infty} \sum_{t=f(T)+1}^{T-1} t^{-1-\delta} = 0$ . Applying Lemma 3, we have

$$0 \le \lim_{T \to \infty} \sum_{t=f(T)+1}^{T-1} \frac{1}{t^{\delta}(T-t)} \le \lim_{T \to \infty} \sum_{t=1}^{T-1} \frac{1}{t^{\delta}(T-t)} = 0.$$

Therefore, as  $T \to \infty$ , the right-hand-side of Equation (S8) goes to 0. Proof is complete.

## S3.5 Proof of Condition C5

**Proof** We will show that the final term  $\zeta_T^{(3)}$  of Equation (S2) is asymptotically normal. We first decompose the error of this term into two parts:

$$\zeta_{T}^{(3)} - \Delta(\hat{\pi}_{f(T)}; \pi_{0}) 
= \left(\sum_{t=1}^{f(T)} \sum_{j=f(T)+1}^{T} \frac{\widehat{\Gamma}_{tj}}{T-t}\right) - \Delta(\hat{\pi}_{f(T)}; \pi_{0}) 
= \sum_{j=f(T)+1}^{T} \left(\sum_{t=1}^{f(T)} \frac{\widehat{\Gamma}_{tj}}{T-t}\right) - \Delta(\hat{\pi}_{f(T)}; \pi_{0}) 
= \underbrace{\frac{1}{T-f(T)} \sum_{j=f(T)+1}^{T} \left[\left(\sum_{t=1}^{f(T)} \widehat{\Gamma}_{tj}\right) - \Delta(\hat{\pi}_{f(T)}; \pi_{0})\right]}_{major\ part} + \underbrace{\sum_{j=f(T)+1}^{T} \sum_{t=1}^{f(T)} \left(\frac{1}{T-t} - \frac{1}{T-f(T)}\right) \widehat{\Gamma}_{tj}}_{minor\ part} (S9)$$

We will show that the major part in Equation (S9) is asymptotically normal while the minor part is negligible after proper scaling. More concretely, we will show:

$$\sqrt{T} \cdot \frac{\frac{1}{T - f(T)} \sum_{j=f(T)+1}^{T} \left[ \sum_{t=1}^{f(T)} \widehat{\Gamma}_{tj} - \Delta(\widehat{\pi}_{f(T)}; \pi_0) \right]}{\xi(T)} \xrightarrow{d} N(0, 1). \tag{S10}$$

$$\sqrt{T} \cdot \frac{\sum_{j=f(T)+1}^{T} \sum_{t=1}^{f(T)} \left(\frac{1}{T-t} - \frac{1}{T-f(T)}\right) \widehat{\Gamma}_{tj}}{\xi(T)} \xrightarrow{p} 0$$
 (S11)

**Proof of Equation** (S10). Notice that  $\left\{\sum_{t=1}^{f(T)} \widehat{\Gamma}_{tj}\right\}_{j=f(T)+1}^{T}$  are i.i.d. random variables, conditional on  $\mathcal{H}_{f(T)}$ . We derive the mean and variance of this conditional distribution:

$$\mu(T) := \mathbb{E}\left[\sum_{t=1}^{f(T)} \widehat{\Gamma}_{tj} \mid \mathcal{H}_{f(T)}\right]$$

$$= \mathbb{E}\left[\frac{1}{B} \sum_{i \in \mathcal{B}_j} \left(\frac{Y_i D_i}{e(\boldsymbol{X}_i)} - \frac{Y_i (1 - D_i)}{1 - e(\boldsymbol{X}_i)}\right) \left(\widehat{\pi}_{f(T)}(\boldsymbol{X}_i) - \pi_0(\boldsymbol{X}_i)\right) \mid \mathcal{H}_{f(T)}\right]$$

$$= \mathbb{E}_{\boldsymbol{X}}\left[\tau(\boldsymbol{X}) (\widehat{\pi}_{f(T)}(\boldsymbol{X}) - \pi_0(\boldsymbol{X}))\right] = \Delta(\widehat{\pi}_{f(T)}; \pi_0),$$

$$\mathbb{V}\left(\sum_{t=1}^{f(T)} \widehat{\Gamma}_{tj} \mid \mathcal{H}_{f(T)}\right) = \xi(T)^2.$$

Furthermore, we define  $\rho(T)$  as:

$$\rho(T) := \mathbb{E}\left[\left|\sum_{t=1}^{f(T)} \widehat{\Gamma}_{tj} - \mu(T)\right|^{3} \mid \mathcal{H}_{f(T)}\right],$$

For any T, we can uniformly bound  $\rho(T)$  as follows:

$$\rho(T) = \mathbb{E}\left[\left|\frac{1}{B}\sum_{i\in\mathcal{B}_{j}}\left(\frac{Y_{i}D_{i}}{e(\mathbf{X}_{i})} - \frac{Y_{i}(1-D_{i})}{1-e(\mathbf{X}_{i})}\right)\left(\hat{\pi}_{f(T)}(\mathbf{X}_{i}) - \pi_{0}(\mathbf{X}_{i})\right) - \mu(T)\right|^{3} \mid \mathcal{H}_{f(T)}\right] \\
\leq 8\mathbb{E}\left[\left|\frac{1}{B}\sum_{i\in\mathcal{B}_{j}}\left(\frac{Y_{i}D_{i}}{e(\mathbf{X}_{i})} - \frac{Y_{i}(1-D_{i})}{1-e(\mathbf{X}_{i})}\right)\left(\hat{\pi}_{f(T)}(\mathbf{X}_{i}) - \pi_{0}(\mathbf{X}_{i})\right)\right|^{3} \mid \mathcal{H}_{f(T)}\right] \\
\leq 8\mathbb{E}_{\mathbf{Z}}\left[\left|\left(\frac{YD}{e(\mathbf{X})} - \frac{Y(1-D)}{1-e(\mathbf{X})}\right)\left(\hat{\pi}_{f(T)}(\mathbf{X}) - \pi_{0}(\mathbf{X})\right)\right|^{3}\right] \\
\leq 8\mathbb{E}_{\mathbf{Z}}\left[\left|\frac{YD}{e(\mathbf{X})} - \frac{Y(1-D)}{1-e(\mathbf{X})}\right|^{3}\right] \\
\leq 8\mathbb{E}\left[\left|\frac{1}{c}\{|Y(0)'| + |Y(1)'|\}\right|^{3}\right] \\
\leq 8\mathbb{E}\left[\left|\frac{1}{c}\{|Y(0)'|^{4}\}^{3/4} + \mathbb{E}\left[|Y(1)'|^{4}\}^{3/4}\right) < \infty. \tag{S14}$$

where Equation (S12) follows from the fact that for any random variable X, we have:

$$\mathbb{E}[|X - \mathbb{E}[X]|^3] = \mathbb{E}[(|X| + |\mathbb{E}[X]|)^3] \le \mathbb{E}[(2|X|)^3] = \mathbb{E}[8|X|^3]$$

Equation (S13) follows from the overlap assumption (Assumption 1), and Equation (S14) utilizes the Norm inequality and the moment condition (Assumption 5).

We characterize the behavior of the sample mean of  $\left\{\sum_{t=1}^{f(T)} \widehat{\Gamma}_{tj}\right\}_{j=f(T)+1}^{T}$ , conditional on the first f(T) observations, i.e.,  $\mathcal{H}_{f(T)}$ . Specifically, denote  $F_{T,\mathcal{H}_{f(T)}}$  as the conditional CDF of the following random variable:

$$\sqrt{T - f(T)} \cdot \frac{\frac{1}{T - f(T)} \sum_{j=f(T)+1}^{T} \left( \sum_{t=1}^{f(T)} \widehat{\Gamma}_{tj} - \mu(T) \right)}{\xi(T)}, \tag{S15}$$

given  $\mathcal{H}_{f(T)}$ . Then, by the Berry-Esseen Theorem, there exists a positive constant C such that the following inequality holds:

$$\sup_{w} \left| F_{T, \mathcal{H}_{f(T)}}(w) - \Phi(w) \right| \le \frac{C \cdot \rho(T)}{\xi(T)^3 \cdot \sqrt{T - f(T)}}.$$

where  $\Phi(\cdot)$  is the CDF of the standard normal random variable. Since by Condition C1, there exists  $R_3 > 0$  such that for any  $T \geq R_3$ ,  $\xi(T)^2 \geq c_0^2$  almost surely. Also as  $\rho(T)$  is uniformly bounded, we have  $\forall T \geq R_3$ , there exists a positive constant  $c_1$  such that

$$\sup_{w} \left| F_{T, \mathcal{H}_{f(T)}}(w) - \Phi(w) \right| \le \frac{C \cdot \rho(T)}{\xi(T)^3 \cdot \sqrt{T - f(T)}} \le \frac{c_1}{\sqrt{T - f(T)}} \text{ almost surely.}$$

Denote  $F_T$  as the (unconditional) CDF of the random variable given in Equation (S15). Then, when  $T \geq R_3$ , we have:

$$\sup_{w} |F_{T}(w) - \Phi(q)| = \sup_{w} \left| \int F_{T, \mathcal{H}_{f(T)}}(w) d\mathbb{P}(\mathcal{H}_{f(T)}) - \Phi(w) \right|$$

$$\leq \sup_{w} \int \left| F_{T, \mathcal{H}_{f(T)}}(w) - \Phi(w) \right| d\mathbb{P}(\mathcal{H}_{f(T)})$$

$$\leq \frac{c_{1}}{\sqrt{T - f(T)}} \text{ almost surely.}$$

Since  $f(T) = \lfloor T^{1/5} \rfloor$  implies  $\lim_{T \to \infty} T - f(T) = \infty$ , we have,  $\lim_{T \to \infty} \sup_{w} |F_T(w) - \Phi(w)| = 0$ . Therefore,

$$\sqrt{T - f(T)} \cdot \frac{\frac{1}{T - f(T)} \sum_{j=f(T)+1}^{T} \left( \sum_{t=1}^{f(T)} \widehat{\Gamma}_{tj} - \mu(T) \right)}{\xi(T)} \xrightarrow{d} N(0, 1).$$

Since

$$\lim_{T \to \infty} \frac{\sqrt{T}}{\sqrt{T - f(T)}} = \lim_{T \to \infty} \sqrt{\frac{T}{T - \lfloor T^{1/5} \rfloor}} = 1,$$

we have proven Equation (S10).

**Proof of Equation** (S11). By Condition C1,  $\xi(T)$  is bounded from below. Therefore, it suffices to show as  $T \to \infty$ ,

$$\sqrt{T} \sum_{j=f(T)+1}^{T} \sum_{t=1}^{f(T)} \left( \frac{1}{T-t} - \frac{1}{T-f(T)} \right) \widehat{\Gamma}_{tj} \xrightarrow{p} 0.$$
 (S16)

To show this, notice

$$\left| \sum_{j=f(T)+1}^{T} \sum_{t=1}^{f(T)} \left( \frac{1}{T-t} - \frac{1}{T-f(T)} \right) \widehat{\Gamma}_{tj} \right| = \left| \sum_{j=f(T)+1}^{T} \sum_{t=1}^{f(T)} \left( \frac{t-f(T)}{\{T-f(T)\}(T-t)} \right) \widehat{\Gamma}_{t,j} \right|$$

$$\leq \sum_{j=f(T)+1}^{T} \sum_{t=1}^{f(T)} \left| \frac{t-f(T)}{\{T-f(T)\}(T-t)} \right| \cdot \left| \widehat{\Gamma}_{tj} \right|$$

$$\leq \frac{f(T)}{\{T-f(T)\}^{2}} \sum_{j=f(T)+1}^{T} \sum_{t=1}^{f(T)} \left| \widehat{\Gamma}_{tj} \right|.$$

By the definition of  $\widehat{\Gamma}_{t,j}$  and the overlap assumption (Assumption 1), we have:

$$\left| \widehat{\Gamma}_{tj} \right| = \frac{1}{B} \left| \sum_{i \in \mathcal{B}_j} \left( \frac{Y_i D_i}{e(\boldsymbol{X}_i)} - \frac{Y_i (1 - D_i)}{1 - e(\boldsymbol{X}_i)} \right) (\widehat{\pi}_t(\boldsymbol{X}_i) - \widehat{\pi}_{t-1}(\boldsymbol{X}_i)) \right|$$

$$\leq \frac{1}{B} \left| \sum_{i \in \mathcal{B}_j} \left( \frac{Y_i D_i}{e(\boldsymbol{X}_i)} - \frac{Y_i (1 - D_i)}{1 - e(\boldsymbol{X}_i)} \right) \right|$$

$$\leq \frac{2}{Bc} \sum_{i \in \mathcal{B}_j} |Y_i|,$$

where c is defined in Assumption 1. Putting all together:

$$\left| \sum_{j=f(T)+1}^{T} \sum_{t=1}^{f(T)} \left( \frac{1}{T-t} - \frac{1}{T-f(T)} \right) \widehat{\Gamma}_{tj} \right| \le \frac{2}{Bc} \cdot \frac{f(T)}{\{T-f(T)\}^2} \cdot f(T) \sum_{j=f(T)+1}^{T} \sum_{i \in \mathcal{B}_j} |Y_i|.$$

By Chebyshev's inequality, for any  $\epsilon > 0$ ,

$$\mathbb{P}\left(\sqrt{T}\left|\sum_{j=f(T)+1}^{T}\sum_{t=1}^{f(T)}\left(\frac{1}{T-t}-\frac{1}{T-f(T)}\right)\widehat{\Gamma}_{tj}\right| > \epsilon\right)$$

$$\leq \frac{\sqrt{T}}{\epsilon}\mathbb{E}\left[\left|\sum_{j=f(T)+1}^{T}\sum_{t=1}^{f(T)}\left(\frac{1}{T-t}-\frac{1}{T-f(T)}\right)\widehat{\Gamma}_{tj}\right|\right]$$

$$\leq \frac{2}{Bc\epsilon}\cdot\frac{\sqrt{T}f(T)^{2}}{\{T-f(T)\}^{2}}\mathbb{E}\left[\sum_{j=f(T)+1}^{T}\sum_{i\in\mathcal{B}_{j}}|Y_{i}|\right]$$

$$\leq \frac{2}{c\epsilon}\cdot\frac{\sqrt{T}f(T)^{2}}{T-f(T)}\mathbb{E}\left[|Y|\right].$$

Assumption 5 and Jensen's inequality imply that there exists  $K_4 > 0$  such that  $\mathbb{E}[|Y|] \leq \sqrt[4]{\mathbb{E}[|Y|^4]} \leq K_4^{1/4} < \infty$ . Therefore, utilizing  $f(T) = \lfloor T^{1/5} \rfloor$ , we have:

$$\lim_{T \to \infty} \mathbb{P}\left(\sqrt{T} \left| \sum_{j=f(T)+1}^{T} \sum_{t=1}^{f(T)} \left( \frac{1}{T-t} - \frac{1}{T-f(T)} \right) \widehat{\Gamma}_{tj} \right| > \epsilon \right) \le \frac{2B}{c\epsilon} \cdot \lim_{T \to \infty} \frac{T^{9/10}}{T - \lfloor T^{1/5} \rfloor} = 0.$$

This completes proof.

# S4 Proof of Proposition 1

**Proof** Under Assumption 2,  $\forall t \geq R_1, j > 0$ , we have:

$$\mathbb{E}_{\boldsymbol{X}}\left[|\hat{\pi}_{t+j}(\boldsymbol{X}) - \hat{\pi}_{t}(\boldsymbol{X})|\right] \leq \sum_{k=1}^{j} \mathbb{E}_{\boldsymbol{X}}\left[|\hat{\pi}_{t+k}(\boldsymbol{X}) - \hat{\pi}_{t+k-1}(\boldsymbol{X})|\right] \leq \sum_{k=1}^{j} \frac{K_{0}}{(t+k)^{1+\delta}} \text{ almost surely.}$$

Since

$$\sum_{k=1}^{j} \frac{K_0}{(t+k)^{1+\delta}} \le \sum_{k=1}^{\infty} \frac{K_0}{(t+k)^{1+\delta}}, \quad \text{and} \quad \lim_{t \to \infty} \sum_{k=1}^{\infty} \frac{K_0}{(t+k)^{1+\delta}} = 0,$$

we have

$$\lim_{t\to\infty} \sup_{j>0} \mathbb{E}_{\boldsymbol{X}} \left[ |\hat{\pi}_{t+j}(\boldsymbol{X}) - \hat{\pi}_{t}(\boldsymbol{X})| \right] = 0 \text{ almost surely.}$$

Therefore, with probability 1, the policy sequence  $\{\hat{\pi}_t\}_{t=1}^{\infty}$  is a Cauchy sequence in  $L_1$  and has an  $L_1$  limit.

## S5 Proof of Theorem 3

**Proof** We first consider the case for any 0 < h < 1,

$$\left| \frac{T}{B} \sum_{j=2}^{T} \widehat{\mathbb{V}}(\hat{g}_{Tj}) - v_{T}^{2} \right| 
= \left| \frac{T}{B} \sum_{j=2}^{T} \widehat{\mathbb{V}}(\hat{g}_{Tj}) - \frac{T}{B} \sum_{j=2}^{T} \mathbb{V}_{\mathbf{Z}}(\hat{g}_{Tj}(\mathbf{Z})) \right| 
\leq \left| \frac{T}{B} \sum_{j=2}^{\lfloor hT \rfloor} \widehat{\mathbb{V}}(\hat{g}_{Tj}) - \frac{T}{B} \sum_{j=2}^{\lfloor hT \rfloor} \mathbb{V}_{\mathbf{Z}}(\hat{g}_{Tj}(\mathbf{Z})) \right| + \frac{T}{B} \sum_{j=\lfloor hT \rfloor + 1}^{T} \mathbb{V}_{\mathbf{Z}}(\hat{g}_{Tj}(\mathbf{Z})) + \frac{T}{B} \sum_{j=\lfloor hT \rfloor + 1}^{T} \widehat{\mathbb{V}}(\hat{g}_{Tj}).$$

Applying Lemma 7, we have:

$$\frac{1}{B} \left| T \sum_{j=2}^{\lfloor hT \rfloor} \widehat{\mathbb{V}}(\hat{g}_{Tj}) - T \sum_{j=2}^{\lfloor hT \rfloor} \mathbb{V}_{\mathbf{Z}}(\hat{g}_{Tj}(\mathbf{Z})) \right| \stackrel{p}{\longrightarrow} 0.$$

Moreover, Lemma 8 implies:

$$\frac{T}{B} \sum_{j=|hT|+1}^{T} \mathbb{V}_{\mathbf{Z}}(\hat{g}_{Tj}(\mathbf{Z})) \stackrel{p}{\longrightarrow} 0, \quad \text{and} \quad \frac{T}{B} \sum_{j=|hT|+1}^{T} \widehat{\mathbb{V}}(\hat{g}_{Tj}) \stackrel{p}{\longrightarrow} 0.$$

Therefore, as  $T \to \infty$ , we have:

$$\left| \frac{T}{B} \sum_{j=2}^{T} \widehat{\mathbb{V}}(\hat{g}_{Tj}) - v_T^2 \right| \stackrel{p}{\longrightarrow} 0$$

This completes proof.

#### S6Proof of Corollary 1

**Proof** Given Theorem 2, it suffices to show:

$$\left| \frac{v_T}{\hat{v}_T} - 1 \right| \stackrel{p}{\longrightarrow} 0.$$

We begin by noting that  $\forall \epsilon > 0$ ,

$$\mathbb{P}\left(\left|\frac{v_T}{\hat{v}_T} - 1\right| > \epsilon\right) = \mathbb{P}\left(\left|v_T - \hat{v}_T\right| > \epsilon \hat{v}_T\right).$$

Equation (S5) of the proof of Theorem 2 implies that there exists a constant  $c_0 > 0$  such that  $\lim_{T\to\infty} \mathbb{P}\left(v_T^2 < c_0/2\right) = 0$ . Therefore, we have:  $\lim_{T\to\infty} \mathbb{P}\left(|v_T| < \sqrt{c_0/2}\right) = 0$ . Theorem 3, together with the Continuous Mapping Theorem, yields  $|\hat{v}_T - v_T| \stackrel{p}{\longrightarrow} 0$ . Therefore,

$$\lim_{T\to\infty}\mathbb{P}\left(|\hat{v}_T|<\frac{1}{2}\sqrt{\frac{c_0}{2}}\right)\leq \lim_{T\to\infty}\mathbb{P}\left(|\hat{v}_T-v_T|>\frac{1}{2}\sqrt{\frac{c_0}{2}}\right)+\lim_{T\to\infty}\mathbb{P}\left(|v_T|<\sqrt{\frac{c_0}{2}}\right)=0.$$

Finally, for all  $\epsilon > 0$ ,

$$\begin{split} \mathbb{P}\left(\left|v_T - \hat{v}_T\right| > \epsilon \hat{v}_T\right) &\leq \mathbb{P}\left(\left|\hat{v}_T\right| \geq \frac{1}{2}\sqrt{\frac{c_0}{2}}, \left|v_T - \hat{v}_T\right| > \frac{\epsilon}{2}\sqrt{\frac{c_0}{2}}\right) + \mathbb{P}\left(\left|v_T\right| < \frac{1}{2}\sqrt{\frac{c_0}{2}}\right) \\ &\leq \mathbb{P}\left(\left|v_T - \hat{v}_T\right| > \frac{\epsilon}{2}\sqrt{\frac{c_0}{2}}\right) + \mathbb{P}\left(\left|v_T\right| < \frac{1}{2}\sqrt{\frac{c_0}{2}}\right), \end{split}$$

and the right-hand-side goes to 0 as  $T \to \infty$ . Therefore,

$$\left| \frac{v_T}{\hat{v}_T} - 1 \right| \xrightarrow{p} 0.$$

#### **S7** Lemmas

#### S7.1Lemma 1

LEMMA 1 Under Assumption 2, as  $t \to \infty$ , we have, almost surely:

$$\lim_{t \to \infty} t^{1+\delta/2} \mathbb{E}_{\boldsymbol{X}} \left[ |\hat{\pi}_t(\boldsymbol{X}) - \hat{\pi}_{t-1}(\boldsymbol{X})| \right] = 0,$$

$$\lim_{t \to \infty} t^{1+\delta/2} \mathbb{E}_{\boldsymbol{X}} \left[ |\hat{\pi}_t(\boldsymbol{X}) - \hat{\pi}_{t-1}(\boldsymbol{X})| \right] = 0,$$

$$\lim_{t \to \infty} \mathbb{E} \left[ t^{1+\delta/2} \mathbb{E}_{\boldsymbol{X}} \left[ |\hat{\pi}_t(\boldsymbol{X}) - \hat{\pi}_{t-1}(\boldsymbol{X})| \right] \right] = 0,$$

where  $\delta$  is the same constant as the one given in Assumption 2.

**Proof** Assumption 2 implies that  $\forall t \geq R_1$ ,  $0 \leq t^{1+\delta/2}Q_t \leq K_0t^{-\delta/2}$  almost surely where  $Q_t = \mathbb{E}_{\boldsymbol{X}}[|\hat{\pi}_t(\boldsymbol{X}) - \hat{\pi}_{t-1}(\boldsymbol{X})|]$ . Therefore,  $\lim_{t \to \infty} t^{1+\delta/2}Q_t = 0$  almost surely. Furthermore,  $\forall t > R_1$ ,  $t^{1+\delta/2}Q_t \leq K_0t^{-\delta/2} \leq K_0$  almost surely. Finally, the application of the dominated convergence theorem implies  $\lim_{t\to\infty} \mathbb{E}\left[t^{1+\delta/2}Q_t\right] = 0$  almost surely.

## S7.2 Lemma 2

LEMMA 2 Suppose Assumptions 2 and 3 hold. Then, there exists a constant  $R_2$  such that  $\forall t \geq R_2$ ,

$$\mathbb{E}_{\boldsymbol{X}}\left[|\hat{\pi}_t(\boldsymbol{X}) - \pi_0(\boldsymbol{X})|\right] \ge \frac{M_1}{2}$$
 almost surely,

where  $M_1$  is defined in Assumption 3.

**Proof** For any t > 0, by the triangle inequality, we have:

$$\mathbb{E}_{\boldsymbol{X}}\left[|\hat{\pi}_t(\boldsymbol{X}) - \pi_0(\boldsymbol{X})|\right] \geq \mathbb{E}_{\boldsymbol{X}}\left[|\pi_0(\boldsymbol{X}) - \hat{\pi}_{\infty}(\boldsymbol{X})|\right] - \mathbb{E}_{\boldsymbol{X}}\left[|\hat{\pi}_t(\boldsymbol{X}) - \hat{\pi}_{\infty}(\boldsymbol{X})|\right].$$

Then, Assumption 3 implies:

$$\mathbb{E}_{\boldsymbol{X}}[|\hat{\pi}_t(\boldsymbol{X}) - \pi_0(\boldsymbol{X})|] \ge M_1 - \mathbb{E}_{\boldsymbol{X}}[|\hat{\pi}_t(\boldsymbol{X}) - \hat{\pi}_{\infty}(\boldsymbol{X})|]$$
 almost surely.

Since  $\hat{\pi}_{\infty}$  is defined as the  $L_1$  limit of  $\{\hat{\pi}_t\}_{t=1}^{\infty}$ ,

$$\mathbb{E}_{\boldsymbol{X}}\left[|\hat{\pi}_t(\boldsymbol{X}) - \hat{\pi}_{\infty}(\boldsymbol{X})|\right] = \lim_{j \to \infty} \mathbb{E}_{\boldsymbol{X}}\left[|\hat{\pi}_t(\boldsymbol{X}) - \hat{\pi}_j(\boldsymbol{X})|\right].$$

Now,  $\forall j \geq t$ , we have:

$$\mathbb{E}_{\boldsymbol{X}}\left[\left|\hat{\pi}_t(\boldsymbol{X}) - \hat{\pi}_j(\boldsymbol{X})\right|\right] \leq \sum_{j=t+1}^{\infty} \mathbb{E}_{\boldsymbol{X}}\left[\left|\hat{\pi}_j(\boldsymbol{X}) - \pi_{j-1}(\boldsymbol{X})\right|\right],$$

which implies:

$$\mathbb{E}_{\boldsymbol{X}}\left[\left|\hat{\pi}_{t}(\boldsymbol{X}) - \hat{\pi}_{\infty}(\boldsymbol{X})\right|\right] \leq \sum_{j=t+1}^{\infty} \mathbb{E}_{\boldsymbol{X}}\left[\left|\hat{\pi}_{j}(\boldsymbol{X}) - \pi_{j-1}(\boldsymbol{X})\right|\right].$$

Therefore, for  $t \geq R_1$ , utilizing Assumption 2,

$$\mathbb{E}_{\boldsymbol{X}}\left[|\hat{\pi}_t(\boldsymbol{X}) - \hat{\pi}_{\infty}(\boldsymbol{X})|\right] \leq \sum_{j=t+1}^{\infty} \frac{K_0}{j^{1+\delta}} \text{ almost surely.}$$

Since the right-hand-side above monotonically goes to 0 as  $t \to \infty$ , there must exist a constant  $R_2$  such that  $R_2 > R_1$  and when  $t > R_2$ ,

$$\sum_{j=t+1}^{\infty} \frac{K_0}{j^{1+\delta}} < \frac{M_1}{2}.$$

Therefore, when  $t > R_2$ ,

$$\mathbb{E}_{\boldsymbol{X}}\left[|\hat{\pi}_{t}(\boldsymbol{X}) - \pi_{0}(\boldsymbol{X})|\right] \geq M_{1} - \mathbb{E}_{\boldsymbol{X}}\left[|\hat{\pi}_{t}(\boldsymbol{X}) - \hat{\pi}_{\infty}(\boldsymbol{X})|\right] \text{ almost surely}$$

$$\geq M_{1} - \frac{M_{1}}{2} = \frac{M_{1}}{2} \text{ almost surely}$$

## S7.3 Lemma 3

Lemma 3 Suppose that  $\alpha$  is a positive constant. Then, we have:

$$\lim_{T \to \infty} T \sum_{t=1}^{T-1} \frac{1}{t^{\alpha}(T-t)} = \begin{cases} \sum_{t=1}^{\infty} t^{-\alpha}, & \alpha > 1\\ \infty, & 0 < \alpha \le 1. \end{cases}$$

$$\lim_{T \to \infty} \sum_{t=1}^{T-1} \frac{1}{t^{\alpha}(T-t)} = 0, \quad \forall \alpha > 0$$

**Proof** We consider three different scenarios;  $\alpha = 1$ ,  $0 < \alpha < 1$ , and  $1 < \alpha$ .

Case 1: When  $\alpha = 1$ , we have:

$$\sum_{t=1}^{T-1} \frac{1}{t^{\alpha}(T-t)} = \sum_{t=1}^{T-1} \frac{1}{t(T-t)} = \frac{1}{T} \left( \sum_{t=1}^{T-1} \frac{1}{t} + \sum_{t=1}^{T-1} \frac{1}{T-t} \right) = \frac{1}{T} \sum_{t=1}^{T-1} \frac{2}{t}.$$

This implies:

$$\begin{split} \lim_{T \to \infty} T \sum_{t=1}^{T-1} \frac{1}{t^{\alpha}(T-t)} &= \lim_{T \to \infty} 2 \sum_{t=1}^{T-1} \frac{1}{t} = \infty, \\ \lim_{T \to \infty} \sum_{t=1}^{T-1} \frac{1}{t^{\alpha}(T-t)} &= \lim_{T \to \infty} \frac{2}{T} \sum_{t=1}^{T-1} \frac{1}{t} = 0. \end{split}$$

Case 2: When  $0 < \alpha < 1$ , we have:

$$\sum_{t=1}^{T-1} \frac{1}{t^{\alpha}(T-t)} \ge \sum_{t=1}^{T-1} \frac{1}{t(T-t)}.$$

This implies:

$$\lim_{T\to\infty}T\sum_{t=1}^{T-1}\frac{1}{t^\alpha(T-t)}\geq\lim_{T\to\infty}T\sum_{t=1}^{T-1}\frac{1}{t(T-t)}=\infty.$$

Next, using Hölder's inequality, we obtain:

$$\sum_{t=1}^{T-1} \frac{1}{t^{\alpha}(T-t)} = \sum_{t=1}^{T-1} \frac{1}{t^{\alpha}(T-t)^{\alpha}} \cdot \frac{1}{(T-t)^{1-\alpha}}$$

$$\leq \left[\sum_{t=1}^{T-1} \left\{t^{-\alpha}(T-t)^{-\alpha}\right\}^{1/\alpha}\right]^{\alpha} \left[\sum_{t=1}^{T-1} \left((T-t)^{-1+\alpha}\right)^{1/(1-\alpha)}\right]^{1-\alpha}$$

$$\leq \left(\sum_{t=1}^{T-1} \frac{1}{t(T-t)}\right)^{\alpha} \left(\sum_{t=1}^{T-1} \frac{1}{T-t}\right)^{1-\alpha}$$

$$\leq \left(\frac{1}{T}\sum_{t=1}^{T-1} \frac{2}{t}\right)^{\alpha} \left(\sum_{t=1}^{T-1} \frac{1}{t}\right)^{1-\alpha}$$

$$= \frac{2^{\alpha}}{T^{\alpha}} \sum_{t=1}^{T-1} \frac{1}{t}.$$

Therefore,

$$0 \le \lim_{T \to \infty} \sum_{t=1}^{T-1} \frac{1}{t^{\alpha}(T-t)} \le \lim_{T \to \infty} \frac{2^{\alpha}}{T^{\alpha}} \sum_{t=1}^{T-1} \frac{1}{t} = 0.$$

Case 3: When  $\alpha > 1$ , we have:

$$\frac{1}{(T-t)t^{\alpha}} = \frac{1}{Tt^{\alpha}} + \frac{1}{T^2t^{\alpha-1}} + \dots + \frac{1}{T^{\lfloor \alpha \rfloor}t^{1+\alpha-\lfloor \alpha \rfloor}} + \frac{1}{(T-t)T^{\lfloor \alpha \rfloor}t^{\alpha-\lfloor \alpha \rfloor}},$$

where |x| denotes the greatest integer that is no greater than x. Therefore,

$$\sum_{t=1}^{T-1} \frac{1}{(T-t)t^{\alpha}} = \frac{1}{T} \sum_{t=1}^{T-1} \frac{1}{t^{\alpha}} + \sum_{k=1}^{\lfloor \alpha \rfloor - 1} \sum_{t=1}^{T-1} \frac{1}{T^{k+1}t^{\alpha-k}} + \frac{1}{T^{\lfloor \alpha \rfloor}} \sum_{t=1}^{T-1} \frac{1}{(T-t)t^{\alpha-\lfloor \alpha \rfloor}}.$$

This implies:

$$T\sum_{t=1}^{T-1} \frac{1}{(T-t)t^{\alpha}} = \sum_{t=1}^{T-1} t^{-\alpha} + \sum_{k=1}^{[\alpha]-1} \sum_{t=1}^{T-1} \frac{t^{-\alpha+k}}{T^k} + \frac{1}{T^{[\alpha]-1}} \sum_{t=1}^{T-1} \frac{1}{(T-t)t^{\alpha-[\alpha]}}.$$

For the first term, since  $\alpha > 0$ , we have:

$$\lim_{T \to \infty} \sum_{t=1}^{T-1} \frac{1}{t^{\alpha}} = \sum_{t=1}^{\infty} \frac{1}{t^{\alpha}}.$$

For the second term,  $1 \le k \le [\alpha] - 1$  implies  $0 \le t^{-\alpha+k} \le t^{-\alpha+[\alpha]-1} \le t^{-1}$ . Using this inequality, we obtain:

$$0 \le \frac{t^{-\alpha+k}}{T^k} \le \frac{1}{tT^k} \le \frac{1}{tT}.$$

Therefore,

$$0 \le \sum_{k=1}^{[\alpha]-1} \sum_{t=1}^{T-1} \frac{t^{-\alpha+k}}{T^k} \le ([\alpha]-1) \sum_{t=1}^{T-1} \frac{1}{tT},$$

which implies:

$$0 \le \lim_{T \to \infty} \sum_{k=1}^{[\alpha]-1} \sum_{t=1}^{T-1} \frac{t^{-\alpha+k}}{T^k} \le ([\alpha]-1) \lim_{T \to \infty} \sum_{t=1}^{T-1} \frac{1}{tT} = 0.$$

For the last term, if  $\alpha$  is an integer, we must have  $\alpha \geq 2$  because  $\alpha > 1$ . Therefore,

$$\lim_{T \to \infty} \frac{1}{T^{[\alpha]-1}} \sum_{t=1}^{T-1} \frac{1}{(T-t)t^{\alpha-[\alpha]}} = \lim_{T \to \infty} \frac{1}{T^{\alpha-1}} \sum_{t=1}^{T-1} \frac{1}{(T-t)} = 0.$$

If  $\alpha$  is not an integer, then  $0 < \alpha - [\alpha] < 1$ . Applying the result from Case 2 above, we have:

$$0 \le \lim_{T \to \infty} \frac{1}{T^{[\alpha]-1}} \sum_{t=1}^{T-1} \frac{1}{(T-t)t^{\alpha-[\alpha]}} \le \lim_{T \to \infty} \sum_{t=1}^{T-1} \frac{1}{(T-t)t^{\alpha-[\alpha]}} = 0.$$

Putting all together, when  $\alpha > 1$ , we have:

$$\lim_{T \to \infty} T \sum_{t=1}^{T-1} \frac{1}{(T-t)t^{\alpha}} = \lim_{T \to \infty} \left( \sum_{t=1}^{T-1} \frac{1}{t^{\alpha}} + \sum_{k=1}^{[\alpha]-1} \sum_{t=1}^{T-1} \frac{t^{-\alpha+k}}{T^k} + \frac{1}{T^{[\alpha]-1}} \sum_{t=1}^{T-1} \frac{1}{(T-t)t^{\alpha-[\alpha]}} \right)$$

$$= \sum_{t=1}^{\infty} \frac{1}{t^{\alpha}} + 0 + 0$$

$$= \sum_{t=1}^{\infty} \frac{1}{t^{\alpha}} < \infty$$

This directly implies:

$$\lim_{T \to \infty} \sum_{t=1}^{T-1} \frac{1}{(T-t)t^{\alpha}} = 0.$$

S7.4 Lemma 4

Lemma 4 Suppose  $a_0, a_1, ..., a_T$  is a sequence of real numbers in [0, 1], then  $\forall 1 \leq t_1 \leq t_2 \leq T - 1$ ,

$$-\frac{1}{T-t_2} \le \sum_{t=t_1}^{t_2} \frac{a_t - a_{t-1}}{T-t} \le \frac{1}{T-t_2}.$$

As a special case, if we have a sequence of policies  $\pi_0, \hat{\pi}_1, ..., \hat{\pi}_T$ , then  $\forall 1 \leq t_1 \leq t_2 \leq T-1, \forall \boldsymbol{x} \in \mathcal{X}$ ,

$$-\frac{1}{T-t_2} \le \sum_{t=t_1}^{t_2} \frac{\hat{\pi}_t(\boldsymbol{x}) - \hat{\pi}_{t-1}(\boldsymbol{x})}{T-t} \le \frac{1}{T-t_2}.$$

**Proof** We begin by noting:

$$\begin{split} \sum_{t=t_1}^{t_2} \frac{a_t - a_{t-1}}{T - t} &= \sum_{t=t_1}^{t_2} \frac{a_t}{T - t} - \sum_{t=t_1}^{t_2} \frac{a_{t-1}}{T - t} \\ &= \sum_{t=t_1}^{t_2} \frac{a_t}{T - t} - \sum_{t=t_1-1}^{t_2-1} \frac{a_t}{T - t - 1} \\ &= \frac{a_{t_2}}{T - t_2} + \sum_{t=t_1}^{t_2-1} \left( \frac{a_t}{T - t} - \frac{a_t}{T - t - 1} \right) - \frac{a_{t_1-1}}{T - t_1} \\ &= \frac{a_{t_2}}{T - t_2} - \sum_{t=t_1}^{t_2-1} \frac{a_t}{(T - t)(T - t - 1)} - \frac{a_{t_1-1}}{T - t_1}. \end{split}$$

Since  $a_t \in [0,1]$  for all  $t \geq 0$ , and all the denominators in the above expression are positive,

$$\frac{a_{t_2}}{T - t_2} - \sum_{t=t_1}^{t_2 - 1} \frac{a_t}{(T - t)(T - t - 1)} - \frac{a_{t_1 - 1}}{T - t_1} \le \frac{1}{T - t_2},$$

where the equality holds when  $a_{t_2} = 1$  and all others are 0. Similarly,

$$\frac{a_{t_2}}{T - t_2} - \sum_{t=t_1}^{t_2 - 1} \frac{a_t}{(T - t)(T - t - 1)} - \frac{a_{t_1 - 1}}{T - t_1} \ge -\sum_{t=t_1}^{t_2 - 1} \frac{1}{(T - t)(T - t - 1)} - \frac{1}{T - t_1} \ge -\frac{1}{T - t_2},$$

where the equality holds when  $a_{t_1-1} = 0$  and all others are 1. Therefore, we obtain the desired result.

#### S7.5 Lemma 5

Lemma 5 Suppose that Assumptions 1, 2, 4 and 5 hold. Define:

$$A_{t_1t_2} := \mathbb{E}_{\boldsymbol{X}} \left[ \left( \frac{\mu_1^2(\boldsymbol{X}) + \sigma_1^2(\boldsymbol{X})}{e(\boldsymbol{X})} + \frac{\mu_0^2(\boldsymbol{X}) + \sigma_0^2(\boldsymbol{X})}{1 - e(\boldsymbol{X})} \right) (\hat{\pi}_{t_1}(\boldsymbol{X}) - \hat{\pi}_{t_1 - 1}(\boldsymbol{X})) (\hat{\pi}_{t_2}(\boldsymbol{X}) - \hat{\pi}_{t_2 - 1}(\boldsymbol{X})) \right],$$

$$B_t := \mathbb{E}_{\boldsymbol{X}} \left[ \tau(\boldsymbol{X}) (\hat{\pi}_t(\boldsymbol{X}) - \hat{\pi}_{t-1}(\boldsymbol{X})) \right] = \Delta(\hat{\pi}_t; \hat{\pi}_{t-1}).$$

Recall  $\mu_1(\mathbf{x})$  and  $\mu_0(\mathbf{x})$  are the conditional means of Y(1) and Y(0) given  $\mathbf{X} = \mathbf{x}$ ;  $\sigma_1^2(\mathbf{x})$  and  $\sigma_0^2(\mathbf{x})$  are the conditional variances of Y(1) and Y(0) given  $\mathbf{X} = \mathbf{x}$ . Then, we have:

1. For any  $1 \le t_1 < t_2 \le T$ ,

$$\mathbb{E}\left[\widehat{\Gamma}_{t_1 t_2} \mid \mathcal{H}_{t_1}\right] = B_{t_1},\tag{S17}$$

$$\mathbb{V}\left(\widehat{\Gamma}_{t_1t_2} \mid \mathcal{H}_{t_1}\right) = \frac{1}{B} \left( A_{t_1t_1} - B_{t_1}^2 \right). \tag{S18}$$

2. For any  $2 \le j \le T$ ,

$$\mathbb{E}\left[\widehat{\Gamma}_j(T) \mid \mathcal{H}_{j-1}\right] = \sum_{t=1}^{j-1} \frac{B_t}{T-t},\tag{S19}$$

$$\mathbb{V}\left(\widehat{\Gamma}_{j}(T) \mid \mathcal{H}_{j-1}\right) = \frac{1}{B} \sum_{t_{1}=1}^{j-1} \sum_{t_{2}=1}^{j-1} \frac{A_{t_{1}t_{2}}}{(T-t_{1})(T-t_{2})} - \frac{1}{B} \left(\sum_{t=1}^{j-1} \frac{B_{t}}{T-t}\right)^{2}.$$
 (S20)

**Proof** We first prove Equations (S17) and (S18). Since  $\hat{\pi}_{t_1}$  and  $\hat{\pi}_{t_1-1}$  are known functions conditional on  $\mathcal{H}_{t_1}$ , and  $\{(X_i, D_i, Y_i)\}_{i \in \mathcal{B}_{t_2}}$  are i.i.d random variables, we can use the unbiasedness of the IPW estimator and show:

$$\mathbb{E}\left[\widehat{\Gamma}_{t_1t_2} \mid \mathcal{H}_{t_1}\right] = \mathbb{E}\left[\frac{1}{B} \sum_{i \in \mathcal{B}_{t_2}} \left(\frac{Y_i D_i}{e(\boldsymbol{X}_i)} - \frac{Y_i (1 - D_i)}{1 - e(\boldsymbol{X}_i)}\right) (\widehat{\pi}_{t_1}(\boldsymbol{X}_i) - \widehat{\pi}_{t_1 - 1}(\boldsymbol{X}_i)) \mid \mathcal{H}_{t_1}\right]$$

$$= \mathbb{E}_{\boldsymbol{Z}}\left[\left(\frac{YD}{e(\boldsymbol{X})} - \frac{Y(1 - D)}{1 - e(\boldsymbol{X})}\right) (\widehat{\pi}_{t_1}(\boldsymbol{X}) - \widehat{\pi}_{t_1 - 1}(\boldsymbol{X}))\right]$$

$$= \mathbb{E}_{\boldsymbol{X}}\left[\tau(\boldsymbol{X})(\widehat{\pi}_{t_1}(\boldsymbol{X}) - \widehat{\pi}_{t_1 - 1}(\boldsymbol{X})\right]$$

$$= B_{t_1}, \tag{S21}$$

where  $Z = \{X, D, Y\}$ . This proves Equation (S17). Similarly, for the variance, we have:

$$\mathbb{V}\left(\widehat{\Gamma}_{t_{1}t_{2}} \mid \mathcal{H}_{t_{1}}\right) = \mathbb{V}\left(\frac{1}{B}\sum_{i\in\mathcal{B}_{t_{2}}}\left(\frac{Y_{i}D_{i}}{e(\boldsymbol{X}_{i})} - \frac{Y_{i}(1-D_{i})}{1-e(\boldsymbol{X}_{i})}\right)(\widehat{\pi}_{t_{1}}(\boldsymbol{X}_{i}) - \widehat{\pi}_{t_{1}-1}(\boldsymbol{X}_{i})) \mid \mathcal{H}_{t_{1}}\right) \\
= \frac{1}{B}\mathbb{V}_{\boldsymbol{Z}}\left(\left(\frac{YD}{e(\boldsymbol{X})} - \frac{Y(1-D)}{1-e(\boldsymbol{X})}\right)(\widehat{\pi}_{t_{1}}(\boldsymbol{X}) - \widehat{\pi}_{t_{1}-1}(\boldsymbol{X}))\right) \\
= \frac{1}{B}\mathbb{E}_{\boldsymbol{Z}}\left[\left(\frac{YD}{e(\boldsymbol{X})} - \frac{Y(1-D)}{1-e(\boldsymbol{X})}\right)^{2}(\widehat{\pi}_{t_{1}}(\boldsymbol{X}) - \widehat{\pi}_{t_{1}-1}(\boldsymbol{X}))^{2}\right] \\
- \frac{1}{B}\left\{\mathbb{E}_{\boldsymbol{Z}}\left[\left(\frac{YD}{e(\boldsymbol{X})} - \frac{Y(1-D)}{1-e(\boldsymbol{X})}\right)(\widehat{\pi}_{t_{1}}(\boldsymbol{X}) - \widehat{\pi}_{t_{1}-1}(\boldsymbol{X}))\right]\right\}^{2}.$$

Again, a similar calculation yields the following:

$$\mathbb{E}_{\mathbf{Z}} \left[ \left( \frac{YD}{e(\mathbf{X})} - \frac{Y(1-D)}{1-e(\mathbf{X})} \right)^{2} (\hat{\pi}_{t_{1}}(\mathbf{X}) - \hat{\pi}_{t_{1}-1}(\mathbf{X}))^{2} \right]$$

$$= \mathbb{E}_{\mathbf{Z}} \left[ \left\{ \left( \frac{YD}{e(\mathbf{X})} \right)^{2} + \left( \frac{Y(1-D)}{1-e(\mathbf{X})} \right)^{2} \right\} (\hat{\pi}_{t_{1}}(\mathbf{X}) - \hat{\pi}_{t_{1}-1}(\mathbf{X}))^{2} \right]$$

$$= \mathbb{E}_{\mathbf{X}} \left[ \left( \frac{\mu_{1}(\mathbf{X})^{2} + \sigma_{1}^{2}(\mathbf{X})}{e(\mathbf{X})} + \frac{\mu_{0}(\mathbf{X})^{2} + \sigma_{0}^{2}(\mathbf{X})}{1-e(\mathbf{X})} \right) (\hat{\pi}_{t_{1}}(\mathbf{X}) - \hat{\pi}_{t_{1}-1}(\mathbf{X}))^{2} \right]$$

$$= A_{t_{1}t_{1}}.$$

Together with Equation (S21), we have the desired result given in Equation (S18).

Next, we prove Equations (S19) and (S20). Using the same analytical strategy as above, we obtain:

$$\mathbb{E}\left[\widehat{\Gamma}_{tj} \mid \mathcal{H}_{j-1}\right] = \mathbb{E}\left[\frac{1}{B} \sum_{i \in \mathcal{B}_j} \left(\frac{Y_i D_i}{e(\boldsymbol{X}_i)} - \frac{Y_i (1 - D_i)}{1 - e(\boldsymbol{X}_i)}\right) (\widehat{\pi}_t(\boldsymbol{X}_i) - \widehat{\pi}_{t-1}(\boldsymbol{X}_i)) \mid \mathcal{H}_{j-1}\right]$$

$$= \mathbb{E}_{\boldsymbol{Z}}\left[\left(\frac{YD}{e(\boldsymbol{X})} - \frac{Y(1 - D)}{1 - e(\boldsymbol{X})}\right) (\widehat{\pi}_t(\boldsymbol{X}) - \widehat{\pi}_{t-1}(\boldsymbol{X}))\right]$$

$$= B_t.$$

Together with the definition of  $\widehat{\Gamma}_j(T)$ , this proves Equation (S19). Finally, we have:

$$\mathbb{V}\left(\widehat{\Gamma}_{j}(T) \mid \mathcal{H}_{j-1}\right) = \mathbb{V}\left(\sum_{t=1}^{j-1} \frac{1}{T-t} \widehat{\Gamma}_{tj} \mid \mathcal{H}_{j-1}\right) \\
= \frac{1}{B} \mathbb{V}_{\mathbf{Z}}\left(\sum_{t=1}^{j-1} \left\{\frac{YD}{e(\mathbf{X})} - \frac{Y(1-D)}{1-e(\mathbf{X})}\right\} \frac{(\widehat{\pi}_{t}(\mathbf{X}) - \widehat{\pi}_{t-1}(\mathbf{X}))}{T-t}\right) \\
= \frac{1}{B} \mathbb{E}_{\mathbf{X}}\left[\mathbb{V}_{D,Y}\left(\sum_{t=1}^{j-1} \left\{\frac{YD}{e(\mathbf{X})} - \frac{Y(1-D)}{1-e(\mathbf{X})}\right\} \frac{(\widehat{\pi}_{t}(\mathbf{X}) - \widehat{\pi}_{t-1}(\mathbf{X}))}{T-t} \mid \mathbf{X}\right)\right] \\
+ \frac{1}{B} \mathbb{V}_{\mathbf{X}}\left(\mathbb{E}_{D,Y}\left[\sum_{t=1}^{j-1} \left\{\frac{YD}{e(\mathbf{X})} - \frac{Y(1-D)}{1-e(\mathbf{X})}\right\} \frac{(\widehat{\pi}_{t}(\mathbf{X}) - \widehat{\pi}_{t-1}(\mathbf{X}))}{T-t} \mid \mathbf{X}\right]\right). \tag{S22}$$

The standard calculation of the expectation and variance of an IPW estimator shows:

$$\mathbb{E}_{D,Y}\left[\frac{YD}{e(\boldsymbol{X})} - \frac{Y(1-D)}{1-e(\boldsymbol{X})} \mid \boldsymbol{X}\right] = \tau(\boldsymbol{X})$$

$$\mathbb{V}_{D,Y}\left(\frac{YD}{e(\boldsymbol{X})} - \frac{Y(1-D)}{1-e(\boldsymbol{X})} \mid \boldsymbol{X}\right) = \frac{\mu_1(\boldsymbol{X})^2 + \sigma_1^2(\boldsymbol{X})}{e(\boldsymbol{X})} + \frac{\mu_0(\boldsymbol{X})^2 + \sigma_0^2(\boldsymbol{X})}{1-e(\boldsymbol{X})} - \tau(\boldsymbol{X})^2.$$

Plugging in these two equations into Equation (S22) yields the desired variance expression:

$$\mathbb{V}\left(\widehat{\Gamma}_{j}(T) \mid \mathcal{H}_{j-1}\right) \\
&= \frac{1}{B} \mathbb{E}_{\mathbf{X}} \left[ \left( \sum_{t=1}^{j-1} \frac{(\widehat{\pi}_{t}(\mathbf{X}) - \widehat{\pi}_{t-1}(\mathbf{X}))}{T - t} \right)^{2} \left( \frac{\mu_{1}(\mathbf{X})^{2} + \sigma_{1}^{2}(\mathbf{X})}{e(\mathbf{X})} + \frac{\mu_{0}(\mathbf{X})^{2} + \sigma_{0}^{2}(\mathbf{X})}{1 - e(\mathbf{X})} - \tau(\mathbf{X})^{2} \right) \right] \\
&+ \frac{1}{B} \mathbb{V}_{\mathbf{X}} \left( \tau(\mathbf{X}) \sum_{t=1}^{j-1} \frac{(\widehat{\pi}_{t}(\mathbf{X}) - \widehat{\pi}_{t-1}(\mathbf{X}))}{T - t} \right) \\
&= \frac{1}{B} \mathbb{E}_{\mathbf{X}} \left[ \left( \sum_{t=1}^{j-1} \frac{(\widehat{\pi}_{t}(\mathbf{X}) - \widehat{\pi}_{t-1}(\mathbf{X}))}{T - t} \right)^{2} \left( \frac{\mu_{1}(\mathbf{X})^{2} + \sigma_{1}^{2}(\mathbf{X})}{e(\mathbf{X})} + \frac{\mu_{0}(\mathbf{X})^{2} + \sigma_{0}^{2}(\mathbf{X})}{1 - e(\mathbf{X})} \right) \right] \\
&- \frac{1}{B} \mathbb{E}_{\mathbf{X}} \left[ \tau(\mathbf{X}) \sum_{t=1}^{j-1} \frac{(\widehat{\pi}_{t}(\mathbf{X}) - \widehat{\pi}_{t-1}(\mathbf{X}))}{T - t} \right]^{2} \\
&= \frac{1}{B} \sum_{t_{1}=1}^{j-1} \sum_{t_{2}=1}^{j-1} \frac{1}{(T - t_{1})(T - t_{2})} A_{t_{1}t_{2}} - \frac{1}{B} \left( \sum_{t=1}^{j-1} \frac{B_{t}}{T - t} \right)^{2}.$$

This completes proof.

## S7.6 Lemma 6

LEMMA 6 Suppose that Assumption 1, 2, 4 and 5 hold. Then, there exist constants  $K_A$  and  $K_B$  such that for any  $t \geq 0$ , the following inequalities hold almost surely:

$$t^{1+\delta}|A_{tt}| \le K_A,\tag{S23}$$

$$t^{1+\delta}|B_t| \le K_B,\tag{S24}$$

$$t_1^{1+\delta} \sup_{t_2 > t_1} \left| \sum_{j=t_1+1}^{t_2} A_{t_1 j} \right| \le K_A,$$
 (S25)

where  $\delta$  is as defined in Assumption 2 and  $A_{t_1t_2}$  and  $B_t$  are defined in Lemma 5.

COROLLARY 2 As a direct result of Lemma 6 and the dominated convergence theorem, the following equality hold almost surely:

$$\lim_{t \to \infty} |B_t| t^{1+\delta/2} = 0,$$

$$\lim_{t \to \infty} |A_{tt}| t^{1+\delta/2} = 0,$$

$$\lim_{t_1 \to \infty} \sup_{t_2 > t_1} \Big| \sum_{j=t_1+1}^{t_2} A_{t_1 j} \Big| t_1^{1+\delta/2} = 0.$$

Moreover, the following results follow:

$$\lim_{t \to \infty} \mathbb{E}\left[|B_t|t^{1+\delta/2}\right] = 0,$$

$$\lim_{t \to \infty} \mathbb{E}\left[|A_{tt}|t^{1+\delta/2}\right] = 0,$$

$$\lim_{t_1 \to \infty} \mathbb{E}\left[\sup_{t_2 > t_1} \left|\sum_{j=t_1+1}^{t_2} A_{t_1j}\right| t_1^{1+\delta/2}\right] = 0.$$

Proof of Corollary 2 is nearly identical to that of Lemma 1, and hence is omitted. Now, we present a proof of Lemma 6.

**Proof** We first prove Equations (S23) and (S24). Using the definitions of  $A_{tt}$  and  $B_t$  in Lemma 5, we obtain:

$$|A_{tt}| \leq \sup_{\boldsymbol{x} \in \mathcal{X}} \left( \frac{\mu_1(\boldsymbol{x})^2 + \sigma_1^2(\boldsymbol{x})}{e(\boldsymbol{x})} + \frac{\mu_0(\boldsymbol{x})^2 + \sigma_0^2(\boldsymbol{x})}{1 - e(\boldsymbol{x})} \right) \cdot \mathbb{E}_{\boldsymbol{X}} \left[ (\hat{\pi}_t(\boldsymbol{X}) - \hat{\pi}_{t-1}(\boldsymbol{X}))^2 \right],$$

$$|B_t| \leq \sup_{\boldsymbol{x} \in \mathcal{X}} |\tau(\boldsymbol{x})| \cdot \mathbb{E}_{\boldsymbol{X}} \left[ |\hat{\pi}_t(\boldsymbol{X}) - \hat{\pi}_{t-1}(\boldsymbol{X})| \right].$$

For any  $\boldsymbol{x} \in \mathcal{X}$  and t, we have  $\hat{\pi}_t(\boldsymbol{x}) - \hat{\pi}_{t-1}(\boldsymbol{x}) \in [-1, 1]$ , implying  $\mathbb{E}_{\boldsymbol{X}} \left[ (\hat{\pi}_t(\boldsymbol{X}) - \hat{\pi}_{t-1}(\boldsymbol{X}))^2 \right] \leq \mathbb{E}_{\boldsymbol{X}} \left[ |\hat{\pi}_t(\boldsymbol{X}) - \hat{\pi}_{t-1}(\boldsymbol{X})| \right]$ . Then,

$$|A_{tt}| \leq \sup_{\boldsymbol{x} \in \mathcal{X}} \left( \frac{\mu_1(\boldsymbol{x})^2 + \sigma_1^2(\boldsymbol{x})}{e(\boldsymbol{x})} + \frac{\mu_0(\boldsymbol{x})^2 + \sigma_0^2(\boldsymbol{x})}{1 - e(\boldsymbol{x})} \right) \cdot \mathbb{E}_{\boldsymbol{X}} \left[ |\hat{\pi}_t(\boldsymbol{X}) - \hat{\pi}_{t-1}(\boldsymbol{X})| \right].$$

Assumption 1 and 4 imply:

$$\sup_{\boldsymbol{x}\in\mathcal{X}}|\tau(\boldsymbol{x}')|<\infty,\quad \sup_{\boldsymbol{x}\in\mathcal{X}}\left(\frac{\mu_1(\boldsymbol{x})^2+\sigma_1^2(\boldsymbol{x})}{e(\boldsymbol{x})}+\frac{\mu_0(\boldsymbol{x})^2+\sigma_0^2(\boldsymbol{x})}{1-e(\boldsymbol{x})}\right)<\infty.$$

By Assumption 2, there exists a constant  $R_1, K_0, \delta$  such that for any  $t > R_1, \mathbb{E}_{\boldsymbol{X}}[|\hat{\pi}_t(\boldsymbol{X}) - \hat{\pi}_{t-1}(\boldsymbol{X})|] t^{1+\delta} \le K_0$  holds almost surely. Therefore, let

$$K_A := \sup_{\boldsymbol{x} \in \mathcal{X}} \left( \frac{\mu_1(\boldsymbol{x})^2 + \sigma_1^2(\boldsymbol{x})}{e(\boldsymbol{x})} + \frac{\mu_0(\boldsymbol{x})^2 + \sigma_0^2(\boldsymbol{x})}{1 - e(\boldsymbol{x})} \right) \cdot \max \left( K_0, R_1^{1+\delta} \right)$$

$$K_B := \sup_{\boldsymbol{x} \in \mathcal{X}} |\tau(\boldsymbol{x}')| \cdot \max \left( K_0, R_1^{1+\delta} \right),$$

then for any t, we have  $t^{1+\delta}|A_{tt}| \leq K_A$  and  $t^{1+\delta}|B_t| \leq K_B$  almost surely, proving the desired results.

To prove Equation (S25), notice  $\forall t_2 \geq t_1 + 1$ ,

$$\left| \sum_{j=t_{1}+1}^{t_{2}} A_{t_{1}j} \right| = \left| \mathbb{E} \left[ \left( \frac{\mu_{1}(\boldsymbol{X})^{2} + \sigma_{1}^{2}(\boldsymbol{X})}{e(\boldsymbol{X})} + \frac{\mu_{0}(\boldsymbol{X})^{2} + \sigma_{0}^{2}(\boldsymbol{X})}{1 - e(\boldsymbol{X})} \right) (\hat{\pi}_{t_{1}}(\boldsymbol{X}) - \hat{\pi}_{t_{1}-1}(\boldsymbol{X})) (\hat{\pi}_{t_{2}}(\boldsymbol{X}) - \hat{\pi}_{t_{1}}(\boldsymbol{X})) \right] \right| \\
\leq \sup_{\boldsymbol{x} \in \mathcal{X}} \left( \frac{\mu_{1}(\boldsymbol{x})^{2} + \sigma_{1}^{2}(\boldsymbol{x})}{e(\boldsymbol{x})} + \frac{\mu_{0}(\boldsymbol{x})^{2} + \sigma_{0}^{2}(\boldsymbol{x})}{1 - e(\boldsymbol{x})} \right) \mathbb{E}_{\boldsymbol{X}} \left[ |\hat{\pi}_{t_{1}}(\boldsymbol{X}) - \hat{\pi}_{t_{1}-1}(\boldsymbol{X})| \cdot |\hat{\pi}_{t_{2}}(\boldsymbol{X}) - \hat{\pi}_{t_{1}}(\boldsymbol{X})| \right] \\
\leq \sup_{\boldsymbol{x} \in \mathcal{X}} \left( \frac{\mu_{1}(\boldsymbol{x})^{2} + \sigma_{1}^{2}(\boldsymbol{x})}{e(\boldsymbol{x})} + \frac{\mu_{0}(\boldsymbol{x})^{2} + \sigma_{0}^{2}(\boldsymbol{x})}{1 - e(\boldsymbol{x})} \right) \mathbb{E}_{\boldsymbol{X}} \left[ |\hat{\pi}_{t_{1}}(\boldsymbol{X}) - \hat{\pi}_{t_{1}-1}(\boldsymbol{X})| \right]. \tag{S26}$$

Since Equation (S26) does not involve  $t_2$ , we have

$$\sup_{t_2 > t_1} \left| \sum_{j=t_1+1}^{t_2} A_{t_1 j} \right| \leq \sup_{\boldsymbol{x} \in \mathcal{X}} \left( \frac{\mu_1(\boldsymbol{x})^2 + \sigma_1^2(\boldsymbol{x})}{e(\boldsymbol{x})} + \frac{\mu_0(\boldsymbol{x})^2 + \sigma_0^2(\boldsymbol{x})}{1 - e(\boldsymbol{x})} \right) \cdot \mathbb{E}_{\boldsymbol{X}} \left[ |\hat{\pi}_{t_1}(\boldsymbol{X}) - \hat{\pi}_{t_1 - 1}(\boldsymbol{X})| \right].$$

Therefore,  $t_1^{1+\delta} \sup_{t_2 > t_1} \left| \sum_{j=t_1+1}^{t_2} A_{t_1 j} \right| \le K_A$  holds almost surely.

## S7.7 Lemma 7

LEMMA 7 Under Assumptions 1–5, we have, for any 0 < h < 1,

$$\frac{1}{B} \left| T \sum_{j=2}^{\lfloor hT \rfloor} \widehat{\mathbb{V}}(\hat{g}_{Tj}) - T \sum_{j=2}^{\lfloor hT \rfloor} \mathbb{V}_{\mathbf{Z}}(\hat{g}_{Tj}(\mathbf{Z})) \right| \stackrel{p}{\longrightarrow} 0.$$

**Proof** We will show the following stronger result:

$$T \cdot \mathbb{E}\left[\left|\sum_{j=2}^{\lfloor hT \rfloor} \widehat{\mathbb{V}}(\hat{g}_{Tj}) - \sum_{j=2}^{\lfloor hT \rfloor} \mathbb{V}_{\mathbf{Z}}(\hat{g}_{Tj}(\mathbf{Z}))\right|\right] \longrightarrow 0 \text{ as } T \longrightarrow \infty,$$

where the expectation is taken over all the observations  $\mathcal{H}_T$ . By the triangle inequality and Jensen's inequality, we have:

$$T \cdot \mathbb{E}\left[\left|\sum_{j=2}^{\lfloor hT\rfloor} \widehat{\mathbb{V}}(\hat{g}_{Tj}) - \sum_{j=2}^{\lfloor hT\rfloor} \mathbb{V}_{\boldsymbol{Z}}(\hat{g}_{Tj}(\boldsymbol{Z}))\right|\right] \leq T \sum_{j=1}^{\lfloor hT\rfloor} \mathbb{E}\left[\left|\widehat{\mathbb{V}}(\hat{g}_{Tj}) - \mathbb{V}_{\boldsymbol{Z}}(\hat{g}_{Tj}(\boldsymbol{Z}))\right|\right]$$
$$\leq T \sum_{j=1}^{\lfloor hT\rfloor} \sqrt{\mathbb{E}\left[\left(\widehat{\mathbb{V}}(\hat{g}_{Tj}) - \mathbb{V}_{\boldsymbol{Z}}(\hat{g}_{Tj}(\boldsymbol{Z}))\right)^{2}\right]}$$

By the law of iterated expectation, we have:

$$\mathbb{E}\left[\left(\widehat{\mathbb{V}}(\hat{g}_{Tj}) - \mathbb{V}_{\boldsymbol{Z}}(\hat{g}_{Tj}(\boldsymbol{Z}))\right)^{2}\right] = \mathbb{E}\left[\mathbb{E}\left[\left(\widehat{\mathbb{V}}(\hat{g}_{Tj}) - \mathbb{V}_{\boldsymbol{Z}}(\hat{g}_{Tj}(\boldsymbol{Z}))\right)^{2} \mid \mathcal{H}_{j-1}\right]\right].$$

Conditioning on  $\mathcal{H}_{j-1}$ ,  $\widehat{\mathbb{V}}(\hat{g}_{Tj})$  is just the sample variance of B(T-j+1) i.i.d observations, i.e.,

$$\widehat{\mathbb{V}}(\hat{g}_{Tj}) := \frac{1}{B(T-j+1)-1} \sum_{k=j}^{T} \sum_{i \in \mathbb{R}_{t}} (\hat{g}_{Tj}(\mathbf{Z}_{i}) - \bar{g}_{Tj})^{2}.$$

Thus,

$$\mathbb{E}\left[\left(\widehat{\mathbb{V}}(\hat{g}_{Tj}) - \mathbb{V}_{\boldsymbol{Z}}(\hat{g}_{Tj}(\boldsymbol{Z}))\right)^{2} \mid \mathcal{H}_{j-1}\right] = \mathbb{V}\left(\widehat{\mathbb{V}}(\hat{g}_{Tj}) \mid \mathcal{H}_{j-1}\right).$$

The standard calculation for the variance of a sample variance yields:

$$\mathbb{V}\left(\widehat{\mathbb{V}}(\hat{g}_{Tj}) \mid \mathcal{H}_{j-1}\right) \\
= \frac{1}{B(T-j+1)} \mathbb{E}_{\mathbf{Z}}\left[ (\hat{g}_{Tj}(\mathbf{Z}) - \mathbb{E}_{\mathbf{Z}}[\hat{g}_{Tj}(\mathbf{Z})])^{4} \right] - \frac{B(T-j+1) - 3}{B(T-j+1)\{B(T-j+1) - 1\}} \mathbb{V}_{\mathbf{Z}}(\hat{g}_{Tj}(\mathbf{Z}))^{2} \\
\leq \frac{16}{B(T-j+1)} \mathbb{E}_{\mathbf{Z}}\left[ \hat{g}_{Tj}(\mathbf{Z})^{4} \right] + \frac{2|B(T-j+1) - 3|}{B(T-j+1)\{B(T-j+1) - 1\}} \mathbb{E}_{\mathbf{Z}}\left[ \hat{g}_{Tj}(\mathbf{Z})^{4} \right]. \\
\leq \frac{16}{B(T-j+1)} \mathbb{E}_{\mathbf{Z}}\left[ \hat{g}_{Tj}(\mathbf{Z})^{4} \right] + \frac{2}{B(T-j+1)} \mathbb{E}_{\mathbf{Z}}\left[ \hat{g}_{Tj}(\mathbf{Z})^{4} \right] \\
= \frac{18}{B(T-j+1)} \mathbb{E}_{\mathbf{Z}}\left[ \hat{g}_{Tj}(\mathbf{Z})^{4} \right].$$

The inequality for the first term follows from the fact that for any random variable X, we have:

$$\mathbb{E}[|X - \mathbb{E}[X]|^4] = \mathbb{E}[(|X| + |\mathbb{E}[X]|)^4] \le \mathbb{E}[(2|X|)^4] = \mathbb{E}[16|X|^4].$$

Similarly, the second term follows from the following general inequality for random variable X:

$$\mathbb{V}(X)^{2} = (\mathbb{E}[X^{2}] - \mathbb{E}[X]^{2})^{2} \le \mathbb{E}[X^{2}]^{2} + \mathbb{E}[X]^{4} \le 2\mathbb{E}[X^{4}]$$

Since  $j \leq |hT| \leq hT$ , we have  $T - j + 1 \geq (1 - h)T$ . This implies:

$$\mathbb{V}(\widehat{\mathbb{V}}(\hat{g}_{Tj})) \leq \frac{18}{(1-h)BT} \mathbb{E}_{\mathbf{Z}}[\hat{g}_{Tj}(\mathbf{Z})^4].$$

Applying Lemma 4 and the overlap assumption (Assumption 1), we have:

$$|\hat{g}_{Tj}(\mathbf{Z})| = \left| \frac{YD}{e(\mathbf{X})} - \frac{Y(1-D)}{1-e(\mathbf{X})} \right| \cdot \left| \sum_{t=1}^{j-1} \frac{\hat{\pi}_t(\mathbf{X}) - \hat{\pi}_{t-1}(\mathbf{X})}{T-t} \right|$$

$$\leq \left| \frac{Y}{c} + \frac{Y}{c} \right| \cdot \frac{1}{T-j+1}$$

$$\leq \frac{2}{c} \frac{|Y|}{(1-h)T}$$

where the last inequality is because of  $j \leq |hT|$ . Therefore,

$$\mathbb{E}_{\mathbf{Z}}\left[\hat{g}_{Tj}(\mathbf{Z})^{4}\right] \leq \mathbb{E}\left[|Y|^{4} \left(\frac{2}{c}\right)^{4} \left(\frac{1}{(1-h)T}\right)^{4}\right] \leq \frac{16K_{4}}{c^{4}(1-h)^{4}T^{4}}$$

where the second inequality utilizes the moment condition about the outcome (Assumption 5). Therefore, we can bound the conditional variance as follows:

$$\mathbb{V}(\widehat{\mathbb{V}}(\widehat{g}_{Tj}) \mid \mathcal{H}_{j-1}) \le \frac{288K_4}{c^4(1-h)^5BT^5}.$$

This implies:

$$T \sum_{j=1}^{\lfloor hT \rfloor} \sqrt{\mathbb{E}\left[\left(\widehat{\mathbb{V}}(\hat{g}_{Tj}) - \mathbb{V}_{\mathbf{Z}}(\hat{g}_{Tj}(\mathbf{Z}))\right)^{2}\right]} \leq T^{2} \sqrt{\frac{288K_{4}}{c^{4}(1-h)^{5}BT^{5}}} = \frac{\sqrt{288K_{4}/B}}{c^{2}(1-h)^{5/2}T^{1/2}} \longrightarrow 0.$$

Therefore, as  $T \to \infty$ ,

$$0 \le T \cdot \mathbb{E}\left[\left|\sum_{j=1}^{\lfloor hT\rfloor} \widehat{\mathbb{V}}(\hat{g}_{Tj}) - \sum_{j=1}^{\lfloor hT\rfloor} V(\hat{g}_{Tj})\right|\right] \le T \sum_{j=1}^{\lfloor hT\rfloor} \sqrt{\mathbb{E}\left[\left(\widehat{\mathbb{V}}(\hat{g}_{T,j}) - \mathbb{V}_{\mathbf{Z}}(\hat{g}_{Tj}(\mathbf{Z}))\right)^{2}\right]} \longrightarrow 0.$$

As  $L_1$  convergence implies convergence in probability, we have:

$$\frac{1}{B} \left| T \cdot \sum_{j=2}^{\lfloor hT \rfloor} \widehat{\mathbb{V}}(\hat{g}_{Tj}) - T \sum_{j=2}^{\lfloor hT \rfloor} \mathbb{V}_{\mathbf{Z}}(\hat{g}_{Tj}(\mathbf{Z})) \right| \stackrel{p}{\longrightarrow} 0.$$

## S7.8 Lemma 8

Lemma 8 Under Assumptions 1–5, we have:

$$\frac{T}{B} \sum_{j=\lfloor hT \rfloor + 1}^{T} \mathbb{V}_{\mathbf{Z}}(\hat{g}_{Tj}(\mathbf{Z})) \xrightarrow{p} 0, \quad \frac{T}{B} \sum_{j=\lfloor hT \rfloor + 1}^{T} \widehat{\mathbb{V}}(\hat{g}_{Tj}) \xrightarrow{p} 0.$$

**Proof** By the law of iterated expectation, we have:

$$0 \leq \mathbb{E}\left[\sum_{j=\lfloor hT \rfloor+1}^T \widehat{\mathbb{V}}(\hat{g}_{Tj})\right] = \mathbb{E}\left[\sum_{j=\lfloor hT \rfloor+1}^T \mathbb{E}\left[\widehat{\mathbb{V}}(\hat{g}_{Tj}) \mid \mathcal{H}_{j-1}\right]\right] \leq \mathbb{E}\left[\sum_{j=\lfloor hT \rfloor+1}^T \mathbb{V}_{\boldsymbol{Z}}(\hat{g}_{Tj}(\boldsymbol{Z}))\right]$$

where the last inequality follows from the fact that  $\widehat{\mathbb{V}}(\hat{g}_{T,j})$  is the sample variance of B(T-j+1) i.i.d observations from the  $j, j+1, \ldots, T$ -th batches. For j < T or j = T and B > 1, the sample variance is unbiased for the true variance as B(T-j+1) > 1. For j = T and B = 1, the expectation of sample variance is less than the true variance:

$$\mathbb{E}[\hat{V}(\hat{g}_{TT}) \mid \mathcal{H}_{T-1}] = 0 \leq \mathbb{V}_{\mathbf{Z}}(\hat{g}_{TT}(\mathbf{Z})).$$

To prove these two statements, we will show the following stronger result:

$$\mathbb{E}\left[\frac{T}{B}\sum_{j=\lfloor hT\rfloor+1}^{T} \mathbb{V}_{\mathbf{Z}}(\hat{g}_{Tj}(\mathbf{Z}))\right] \to 0 \text{ as } T \to \infty.$$
(S27)

This  $L_1$  convergence result implies the convergence in probability results of this lemma. We begin by noting the following equality:

$$\frac{T}{B} \sum_{i=|hT|+1}^{T} \mathbb{V}_{\mathbf{Z}}(\hat{g}_{Tj}(\mathbf{Z})) = T \sum_{i=|hT|+1}^{T} \mathbb{V}(\widehat{\Gamma}_{j}(T) \mid \mathcal{H}_{j-1}).$$

By Lemma 5, we have:

$$\mathbb{V}\left(\widehat{\Gamma}_{j}(T) \mid \mathcal{H}_{j-1}\right) = \frac{1}{B} \sum_{t_{1}=1}^{j-1} \sum_{t_{2}=1}^{j-1} \frac{A_{t_{1}t_{2}}}{(T-t_{1})(T-t_{2})} - \frac{1}{B} \left(\sum_{t=1}^{j-1} \frac{B_{t}}{T-t}\right)^{2}$$

$$= \frac{1}{B} \sum_{t=1}^{j-1} \frac{A_{tt} - B_{t}^{2}}{(T-t)^{2}} + \frac{1}{B} \sum_{1 \leq t_{1} < t_{2} \leq j-1} \frac{A_{t_{1}t_{2}} - B_{t_{1}}B_{t_{2}}}{(T-t_{1})(T-t_{2})}.$$

Thus,

$$\sum_{j=2}^{T} \mathbb{V}\left(\widehat{\Gamma}_{j}(T) \mid \mathcal{H}_{j-1}\right) = \sum_{t=1}^{T-1} \frac{A_{tt} - B_{t}^{2}}{T - t} + \sum_{1 \leq t_{1} < t_{2} \leq T-1} \frac{2(A_{t_{1}t_{2}} - B_{t_{1}}B_{t_{2}})}{T - t_{1}}$$

$$\sum_{j=2}^{\lfloor hT \rfloor} \mathbb{V}\left(\widehat{\Gamma}_{j}(T) \mid \mathcal{H}_{j-1}\right) = \sum_{t=1}^{\lfloor hT \rfloor - 1} \frac{A_{tt} - B_{t}^{2}}{T - t} + \sum_{1 \leq t_{1} < t_{2} \leq \lfloor hT \rfloor - 1} \frac{2(A_{t_{1}t_{2}} - B_{t_{1}}B_{t_{2}})}{T - t_{1}}.$$

Therefore,

$$T \sum_{j=\lfloor hT \rfloor+1}^{T} \mathbb{V}\left(\widehat{\Gamma}_{j}(T) \mid \mathcal{H}_{j-1}\right) = T \left\{ \sum_{t=\lfloor hT \rfloor}^{T-1} \frac{A_{tt} - B_{t}^{2}}{T - t} + \sum_{t_{2}=\lfloor hT \rfloor}^{T-1} \sum_{t_{1}=1}^{t_{2}-1} \frac{2(A_{t_{1}t_{2}} - B_{t_{1}}B_{t_{2}})}{T - t_{1}} \right\}. \quad (S28)$$

Lemma 6 implies  $|A_{tt} - B_t^2| \le (K_A + K_B^2)t^{-1-\delta}$  almost surely. Therefore, the first term of Equation (S28) can be shown to converge to zero almost surely:

$$T \sum_{t=\lfloor hT \rfloor}^{T-1} \left| \frac{A_{tt} - B_t^2}{T - t} \right| \le (K_A + K_B^2) \sum_{t=\lfloor hT \rfloor}^{T-1} \frac{T}{(T - t)t^{1 + \delta}}$$

$$\le (K_A + K_B^2) \left( \sum_{t=\lfloor hT \rfloor}^{T-1} \frac{1}{t^{1 + \delta}} + \sum_{t=\lfloor hT \rfloor}^{T-1} \frac{1}{(T - t)t^{\delta}} \right) \longrightarrow 0 \quad \text{almost surely}$$

where the convergence result follows because each summation term in the parenthese converges to zero by Lemma 3.

We similarly analyze the second term of Equation (S28). Equation (S4) in the proof of Condition C2 shows that for  $t_2 > R_1$ ,

$$\left| \sum_{t_1=1}^{t_2-1} \frac{A_{t_1t_2} - B_{t_1}B_{t_2}}{T - t_1} \right| \le \frac{K_B \sup_{\boldsymbol{x} \in \mathcal{X}} |\tau(\boldsymbol{x})| + K_A K_0}{(T - t_2 + 1)t_2^{1+\delta}} \text{ almost surely.}$$

Thus, when  $|hT| > R_1$ , using Lemma 3, we can show:

$$T \left| \sum_{t_2 = \lfloor hT \rfloor}^{T-1} \sum_{t_1 = 1}^{t_2 - 1} \frac{A_{t_1 t_2} - B_{t_1} B_{t_2}}{T - t_1} \right|$$

$$\leq \sum_{t = \lfloor hT \rfloor}^{T-1} \frac{(K_B \sup_{\boldsymbol{x} \in \mathcal{X}} |\tau(\boldsymbol{x})| + K_A K_0) T}{(T - t + 1) t^{1 + \delta}}$$

$$\leq \left( K_B \sup_{\boldsymbol{x} \in \mathcal{X}} |\tau(\boldsymbol{x})| + K_A K_0 \right) \left( \sum_{t = \lfloor hT \rfloor}^{T-1} \frac{1}{t^{1 + \delta}} + \sum_{t = \lfloor hT \rfloor}^{T-1} \frac{1}{(T - t) t^{\delta}} \right) \longrightarrow 0 \text{ almost surely.}$$

Hence, the proof is complete.

# S8 Additional details and results of the simulation studies

#### S8.1 Implementation details

**Simulation environment.** We conducted simulations on a machine with Intel i7-12700K CPU and Ubuntu 22.10 operating system. All the simulations were done with Python 3.9.13. For the results based on ridge regressions and neural networks, we used an Nvidia RTX 3090 GPU for computational efficiency.

Data generating processes. We use the ACIC 2016 data challenge datasets (Dorie et al., 2019) to generate simulated data. Under each of the 77 simulation setups, we first sample the individual covariates from the empirical distribution of the covariates that are part of the corresponding ACIC 2016 challenge dataset. We then randomly assign each observation to either the treatment or control condition using Bernoulli distribution with the success probability of 0.5. We then use the package created by Dorie et al. (2019) to generate the potential outcomes for each observation. Finally, the observed outcome is obtained based on the treatment status and the outcome model. In the original ACIC 2016 datasets, different covariates variables have varying scales. For simplicity, we standardize each covariate so that it has zero mean and unit variance. We generate a total of 3,000 Monte Carlo replicates for each simulation setting.

Policy Learning Method	Evaluation Method	Value	Absolute Bias	S.E.	Coverage
S-Learner(LR)	Cram	3.888	0.015	0.725	0.948
	Sample Split	3.859	0.011	1.268	0.948
S-Learner(NN)	Cram	3.925	0.011	0.764	0.948
	Sample Split	3.902	0.013	1.261	0.949
M-learner(LR)	Cram	3.547	0.028	0.817	0.947
	Sample Split	3.485	0.008	1.160	0.948
M-learner $(NN)$	Cram	3.544	0.018	0.984	0.941
	Sample Split	3.514	0.012	1.176	0.949
CausalForest	Cram	4.032	0.023	0.709	0.949
	Sample Split	4.019	0.041	1.337	0.946

Table S2: Average performance of cramming and sample-splitting (80–20% split) across all 77 DGPs.

Implementation of policy learning algorithms. Causal forest is implemented using the python package econml. We use the default hyperparameters in the package and set the number of trees as 100, the maximum depth of each tree as 3. The ridge regression and neural networks are implemented using Pytorch, For ridge regression, we set the hyperparameter of ridge penalty to 0.1.

For neural networks, we use a 3-layer fully connected neural network. Assuming the input feature dimension is p, we set the number of neurons in the first hidden layer as p/4 and the number of neurons in the second hidden layer as p/16. We set the non-linear activation function as the sigmoid function. In the training, we use a stochastic gradient descent (SGD) optimizer with  $L_2$  loss for 3000 epochs where a learning rate starts with 0.01 and decays exponentially in each epoch with a decay rate of 0.999.

For S-learners, we regress the outcome on all the covariates (including a constant for an intercept) and all two-way interactions between the covariates and the treatment variable. For M-learners, we first transform the outcome using the known propensity score, and then regress this transformed outcome on all covariates.

**Average performance.** Table S2 presents the average performance of cramming and sample-splitting across 77 data generating processes.

## S8.2 Adjustment for the finite sample bias

As discussed in the Section 3, the cram method evaluates the policy learned in the first T-1 batches rather than T batches. Though theoretically the difference is negligible when  $T \to \infty$ , it may affect the finite sample performance. In Figure 3 of Section 4, we find that the cram method has a slightly negative bias.

We can eliminate this bias by simply letting  $\hat{\pi}_{T-1}$  be the final policy (rather than  $\hat{\pi}_T$ ) and use the last batch only for evaluation not learning. Figure S2 presents the results based on the same simulation setups as those used for Figure 3. We find that the cram method no longer suffers from a small bias.

## S8.3 Comparison with 60–40% sample-splitting

In Section 4, we used 80–20% split for sample-splitting. Here, we repeat the same simulation study using 60-40% split for comparison. All other aspects of the simulation setup remain identical. Figure S3 show that when compared with 60–40% sample-splitting, the cram method improves the

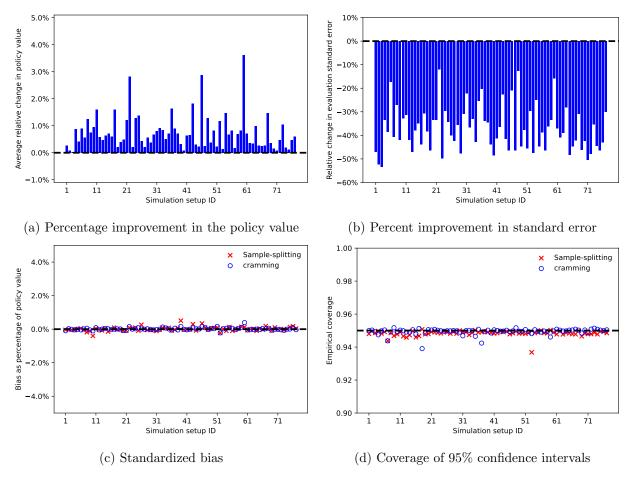


Figure S2: Simulation Results Analogous to Figure 3. The only difference is that for this simulation study, the final learned policy does not use the last batch.

value of the learned policy even more than 80–20% sample-splitting. This make sense because the 60–40% split uses less training data. On the other hand, the improvement in the standard error is less substantial and there are few setups where cram method has a larger standard error in the train-test splitting. These results illustrate the trade-off of sample splitting. The cram method does not suffer from this tradeoff.

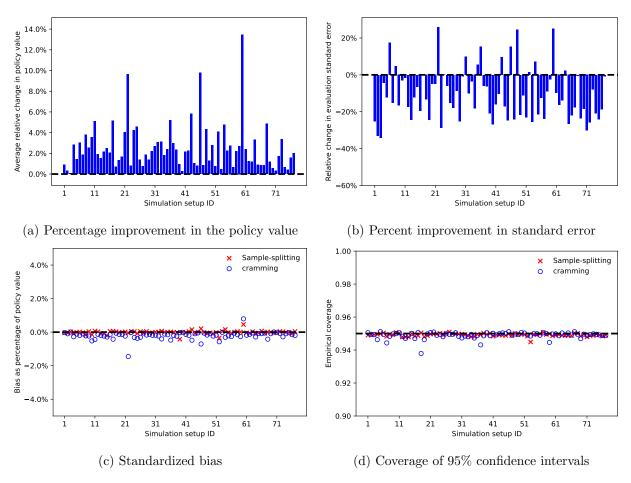


Figure S3: Summary Results Analogous to Figure 3. The only difference is that the comparison is against the 60-40% sample-splitting rather than the 80-20% sample-splitting.