SmartML: Towards a Modeling Language for Smart Contracts

Adele Veschetti ⊠

Department of Computer Science, TU Darmstadt, Germany

Department of Computer Science, TU Darmstadt, Germany

Reiner Hähnle ⊠

Department of Computer Science, TU Darmstadt, Germany

Abstract

Smart contracts codify real-world transactions and automatically execute the terms of the contract when predefined conditions are met. This paper proposes SmartML, a modeling language for smart contracts that is platform independent and easy to comprehend. We detail the formal semantics and the type system, focusing on its role in addressing security vulnerabilities and attacks. Through case studies we show how SmartML contributes to the prevention of reentrancy attacks, illustrating its efficacy in reinforcing the reliability and security of smart contracts within decentralized systems.

2012 ACM Subject Classification Security and privacy \rightarrow Formal methods and theory of security

Keywords and phrases smart contract, formal analysis, modeling language, type system

Digital Object Identifier 10.4230/LIPIcs...

1 Introduction

Distributed ledger technologies are realized as a peer-to-peer network, where each node independently maintains and updates an identical record of all transactions, known as a ledger. To establish consensus on the accuracy of a single ledger copy, a consensus algorithm is employed. The most popular design for distributed ledgers employs blockchains, which are immutable lists with built-in integrity and security guarantees. These assurances, coupled with a consensus algorithm, establish the trustworthiness of distributed ledgers.

A central aspect for the usefulness of blockchains is their capability to store programs, so-called smart contracts, and their (dormant) runtime state in between transactions. Smart contracts formalize agreements between parties, such as resource exchange protocols, with the expectation of providing tamper-proof storage for security-critical assets. Despite this potential, widely-used smart contract languages are often complex, rendering them susceptible to unforeseen attacks. Additionally, in blockchain systems, rectifying errors post-transaction is nearly impossible, thus it is of paramount importance to ensure the correct functionality of smart contracts before deployment. The fact that the correctness of smart contracts is instrumental to achieve trustworthiness is witnessed by the vast number of security vulnerabilities [5] and (partially successful) attacks like DAO [17], the latter causing damage of 50 million USD worth of Ether. This is a strong motivation for formal specification and verification of smart contracts despite the effort involved. At the same time, the effort for specification and verification must be kept as small as possible to make it worthwhile.

We propose SmartML, a language-independent modeling framework for smart contracts, that permits to formally prove and certify the absence of specific classes of attacks with a high degree of automation. Operating at a high abstraction level, this modeling language is designed to be easily comprehensible, facilitating the validation of smart contract behavior. SmartML incorporates abstractions of key concepts underlying various distributed ledger technologies based on blockchains.

XX:2 SmartML: Towards a Modeling Language for Smart Contracts

We equip SmartML with a formal semantics to provide a precise and unambiguous definition of the its meaning and behavior. We also define a type system as a tool to prevent reentrancy in smart contracts by regulating the flow of interactions between functions. In consequence, by type checking we are able to avoid unintended recursive calls, reducing the risk of reentrancy vulnerabilities, but still permitting safe reentrant calls. It achieves increased overall security of smart contracts by maintaining strict control over their execution flow without being overly restrictive and limiting on smart contract functionality.

The paper is organized as follows. Section 2 contains an overview of smart contracts and reentrancy attacks to make the paper self-contained. The SmartML modeling language, along with its semantics, is detailed in Section 3. Section 4 presents the type system for safe reentrancy. Section 5 provides examples to illustrate the discussed concepts. A comparative analysis of our proposal with existing literature is in Section 6, while Section 7 summarizes key findings and explores potential avenues for future research.

2 Background

2.1 Smart Contracts

Blockchain technology facilitates a distributed computing architecture, wherein transactions are publicly disclosed and participants reach consensus on a singular transaction history, commonly referred to as a ledger [6]. Transactions are organized into blocks, timestamped, and made public. The cryptographic hash of each block includes the hash of the preceding block, creating an immutable chain that makes altering published blocks highly challenging.

Among the applications of blockchains, smart contracts stand out. These automated, self-executing contracts redefine traditional agreements, offering efficiency and transparency in various industries. A smart contract is essentially a computer program delineated by its source code. It has the capability to automatically execute the terms of a distinct agreement expressed in natural language if certain conditions are met. Typically crafted using high-level languages, smart contracts are then compiled to bytecode and encapsulated in self-contained entities deployable on any node within the blockchain.

Smart contracts can be developed and deployed on various blockchain platforms, such as NXT [3], Ethereum [1], and Hyperledger Fabric [2]. Each platform offers distinct features designed for smart contract development, including specialized programming languages, contract code execution, and varying security measures.

2.2 Reentrancy

One of the most common vulnerabilities of smart contracts is the reentrancy attack: it initiates a recursively called procedure facilitating the transfer of funds between two smart contracts, a vulnerable contract $\mathcal C$ and a malicious contract $\mathcal A$. The attacker places a call to the vulnerable contract with the aim of transferring funds to $\mathcal A$. Contract $\mathcal C$ verifies whether the attacker possesses the requisite funds and, upon confirmation, proceeds to transfer the funds to contract $\mathcal A$. Upon receipt of the funds, contract $\mathcal A$ activates a callback function, which subsequently invokes contract $\mathcal C$ again before the balance update occurs.

There are different types of reentrancy attacks that can be categorized into three forms, each with distinct characteristic:

1. Single Reentrancy Attack: Here the vulnerable function the attacker recursively calls is the same as the one being exploited.

- 2. Cross-function Attack: These occur when a vulnerable function shares state with another function that yields a desirable outcome for the attacker.
- **3.** Cross-Contract Attack: It takes place when the state from one contract is invoked in another contract before it is fully updated.

In particular, cross-function reentrancy refers to a vulnerability in smart contracts where an external call is made to another function within the same contract before the completion of the first function's state changes. In other words, during the execution of one function, an external call is initiated to a different function within the same contract, potentially leading to unexpected or malicious behavior. Identifying this form of reentrancy attack is typically challenging. In complex protocols too many combinations occur, making it practically impossible to manually test every possible outcome. Spotting cross-contract vulnerability is also challenging because it involves interactions between multiple smart contracts, making it harder to foresee the sequence of execution and potential vulnerabilities.

One way to avoid certain reentrancy vulnerabilities is to adhere to the Checks-Effects-Interactions Pattern [20]. This approach suggests that a smart contract should initially perform necessary checks (Checks), subsequently modify its internal state (Effects), and only then interact with other smart contracts, some of which could be potentially malicious. By following this pattern, a reentrant call becomes indistinguishable from a call initiated after the completion of the initial call. However, while the Checks-Effects-Interactions pattern is a crucial guideline for avoiding reentrancy vulnerabilities within a single contract, it may not provide sufficient protection against cross-contract or cross-function reentrancy attacks. The inherent complexity of these attacks, combined with the nature of smart contract interactions, requires a more comprehensive approach.

3 SmartML

In SmartML, a program is a sequence of contract and algebraic data type (ADT) definitions. The combination of contract and ADT declarations provides a flexible and suitably abstract approach to modeling in the SmartML environment.

```
contract C {
  int n;
  constructor(int val) { this.n = val; }
  int m(int x) { return n+x; } }
```

Listing 1 Code snippet in SmartML

The selection of language features of SmartML resulted from a comprehensive, detailed, and systematic analysis of the commonalities and differences among existing smart contract languages. Putting a strong focus on security through static analysis and deductive verification, SmartML employs a formal semantics to ensure the unambiguous meaning of its operations. The modeling language is also equipped with a type system designed to address crucial security aspects like safe reentrancy. Listing 1 shows a simple implementation of a smart contract in SmartML.

3.1 Syntax

The syntax grammar of SmartML is in Table 1. We use a number of syntactic conventions for the symbols: C, D refer to contract names; A, L, K, M represent ADT declarations, contract declarations, constructor and method declarations, respectively; n stands for ADT function declarations; d indicates ADT expressions; f, g denote fields; m stands for method

declarations; s, e, v, and τ cover statements, expressions, values, and types, respectively, while local variables are denoted by x. We use \overline{f} to represent a sequence of elements f_1, \ldots, f_n .

The set of all local program variables is called $\mathsf{ProgVars}$. For ease of presentation we assume that each local program has a unique name. The set of program variables $\mathsf{ProgVars}$ includes the special variable this_C for each contract type C. If the context is clear the subscript C is omitted.

A SmartML program consists of a series of ADT and contract declarations. The content of an ADT definition is formed by a sequence of function definitions. Permitted ADT expressions include the if-then-else, return, switch-constructs, and function calls.

```
P := \overline{A} \overline{L}
                                                                                                                      (program)
   A ::= \mathtt{datatype} \ adt \ \{\mathtt{constructor}\{\overline{fn} :: \overline{adt}\} \ \overline{F}\}
                                                                                                                      (datatype)
   F := \tau_n \ n(\overline{\tau} \ \overline{w}) \ \{d\}
                                                                                                                       (ADT function)
    d := if(e) \{e\} else\{e\} | return e | n(\overline{w})
                                                                                                                      (ADT expression)
              | switch e {case e : d; default : d}
    L := contract C extends D  \{ \overline{f} : \overline{\tau}_f ; K ; \overline{M} \}
                                                                                                                       (contract)
   K ::= \mathtt{constructor}(\overline{g} : \overline{\tau}_g, \overline{f} : \overline{\tau}_f) \ \{\mathtt{super}(\overline{g}); \ \mathtt{this}.\overline{f} = \overline{f}\}
                                                                                                                      (constructor)
  M := \tau_m \ m(\overline{\tau} \ \overline{v}) \ \{s\}
                                                                                                                       (method)
    s := if(e) s else s \mid while(e) \{s\} \mid let e in s \mid s_1; s_2
                                                                                                                      (statement)
                 \mathtt{try}\;(s)\;\mathtt{catch}(\overline{x})\;\{s\}\;|\;v\coloneqq e\;|\;v.f\coloneqq e\;|\;v.m(\overline{v})
                 assert(e) \mid return \ e \mid try \ s_0 \ abort \ s_1 \ success \ s_2
    e ::= v \mid !v \mid v.f \mid e_1 \text{ op } e_2 \mid e_1 \text{ bop } e_2
                                                                                                                       (expression)
    v \coloneqq x \mid \mathtt{true} \mid \mathtt{false} \mid \mathtt{new} \ C(\overline{v}) \mid d
                                                                                                                       (value)
\begin{array}{c} \text{op} ::= + \mid - \mid \times \mid \div \\ \text{bop} ::= \leq \mid \geq \mid \&\& \mid \parallel \mid = \mid \neq \end{array}
                                                                                                                       (arithmetic operator)
                                                                                                                      (boolean operator)
```

Table 1 The syntax of SmartML

A contract declaration introduces a contract C that extends the contract D. The contract has fields \overline{f} with the corresponding types $\overline{\tau}_f$, a constructor K and methods \overline{m} . The set of all contract types (names) is called Contract, the set of all fields is called Field. The constructor declaration is used to set up the initial values for the fields of a contract C. Its structure is determined by the instance variable declarations of C and the contract it extends: the parameters must match the declared instance variables, and its body must include a call to the super class constructor for initializing its fields with parameters \overline{g} . Subsequently, an assignment of the parameters \overline{f} to the new fields with the same names as declared in C is performed. A method declaration introduces a method named m with return type τ_m and parameters \overline{v} having types $\overline{\tau}$. Most statements are standard; for instance, $v \coloneqq e$ and $v.f \coloneqq e$ denote assignments, and assert(e) checks certain conditions. If the expression e evaluates to true, executing an assertion is like executing a skip. On the other hand, if the expression evaluates to false, it is equivalent to throwing an error. The expressions are considered standard; however, for field access v.f, we restrict v to be only this. For ease of presentation, we assume that method invocations pass only local variables as arguments.

This article focuses on contract and statement definitions. Consequently, we do not detail the semantics and type system related to ADT definitions.

3.2 Semantics

We describe the semantics of our language in the style of structural operational semantics (SOS) [13]. SOS defines a transition system whose nodes are configurations that represent the current computation context, including call stack, memory, and program counter. The SOS rules define for each syntax element of a programming language its effect on the current configuration. The general schema of an SOS rule is

```
_{[\text{RULE NAME}]} \; \frac{\text{conditions}}{\textit{cfg}[\textit{stmnt}] \;\leadsto\; \textit{cfg}'[\textit{stmnt}']}
```

It relates a start configuration cfg with the configuration cfg' reached when evaluating/executing an expression/statement stmnt. The remaining code to be executed in cfg' is stmnt'. In this way the SOS rules define the transition relation.

Before we can formally define configurations, we need a notion of computation state. Intuitively, each state assigns to program variables and contract fields¹ their current value. As typical for smart contracts, we distinguish between *volatile* memory and *permanent* memory, where the former stores temporary information produced during computation of a self-contained task (also called *transaction*) and the latter is information that may influence the execution of subsequent transactions and is thus stored on the blockchain:

- ▶ **Definition 1** (Domain and State). The set of semantic values is called domain D. For each contract, ADT or primitive type τ there is a domain $D^{\tau} \subseteq D$. A state is pair (s_v, s_p) of volatile memory s_v and permanent memory s_p where
- volatile memory is a mapping $s_v : \mathsf{Var} \to \mathsf{D}$ from program variables to their domain D ;
- permanent memory is a mapping $s_p : \mathsf{D}^{\mathsf{Contract}} \to (\mathsf{D}^{\mathsf{Field}} \to \mathsf{D})$, which assigns each contract its own persistent memory (where $\mathsf{D}^{\mathsf{Contract}} := \bigcup_{C \in \mathsf{Contract}} \mathsf{D}^C$).

We can now define our notion of a *configuration*, which forms the context in which SmartML operates and that is modified by the execution of a SmartML program.

▶ **Definition 2** (Configuration). *A* configuration

$$\{\overbrace{c_0}^{contract}, \overbrace{[c_1 \circ \cdots \circ c_n]}^{call \ stack}, \overbrace{(s_v, s_p)}^{state}, \overbrace{s_{p_0}}^{rollback \ permanent \ memory}, \overbrace{m_0 \mapsto cnt_0}^{continuation}\}$$

consists of:

- The current active contract $c_0 \in \mathsf{D}^{\mathsf{Contract}}$;
- the call stack $\overline{contrs} = c_1[s_1, m_1, cnt_1] \circ \cdots \circ c_n[s_n, m_n, cnt_n]$, where each argument triple of the current caller c_i contains the state s_i in which c_i was suspended, the method m_i from where the call originated, and the remaining code cnt_i to be executed by c_i ;
- \blacksquare the current state $\sigma_0 = (s_v, s_n)$;
- the permanent memory to be rolled back to in case of revert;
- the continuation $m_0 \mapsto cnt_0$, i.e. the remaining code cnt_0 to be executed next in scope of the currently active method m_0 .

Table 2 shows selected SOS rules, we provide the complete semantics in Appendix A for the reviewers' convenience.

We start with the rule for assignments [ASSIGN]. It is applicable in a state (s_v^0, s_p^0) when the first statement of a continuation is an assignment with a program variable x on the left side and a type compatible side-effect free expression e on the right side. The code following the assignment is matched by r. Execution of the assignment leads to an updated configuration, whose continuation is just r with the assignment removed and its effect reflected in the updated volatile store s_v' , which is identical to s_v^0 except for the value of program variable x. The value of $s_v'(x)$ is equal to the value of the assignment's right hand side e evaluated in the original state (s_v^0, s_p^0) .

Rule [MethodCall (w/o Trans)] defines the effect of an internal method invocation that does not open a new transaction. The invocation this $n(\bar{e})$ of method n on the current contract leads to the following configuration changes:

¹ State variables in Solidity terminology.

- When returning without a revert/error from the call, execution must continue with the code after the invocation statement. Hence, we record the current context on the call stack. This involves pushing a record on the stack which is composed of (i) the caller c_0 , (ii) the volatile memory s_v^0 , (iii) the currently executed method m_0 , (iv) the continuation r to be executed upon return of the call (the program counter). The current contract remains the active contract instance, but the called method n becomes now the active method, whose body is executed next.
- The volatile storage s'_v accessible to the called method n consists initially only of the values passed as arguments $([\bar{e}]_{(s_v^0, s_v)})$
- As no new transaction is opened (and the current one not closed), the list of transactions remains unchanged.

$$[ASSIGN] \begin{tabular}{l} \hline $v_e = [\![e]\!]_{(s_v^0,s_p^0)}$ & e side-effect free & $s_v' = s_v[x \leftarrow v_e]$ \\ \hline $(c_0, \overline{contrs}, (s_v^0, s_p^0), \overline{trans}, m_0 \mapsto x = e; r) \leadsto (c_0, \overline{contrs}, (s_v', s_p^0), \overline{trans}, m_0 \mapsto r)$ \\ \hline [METHODCALL (W/O TRANS)] & \hline $s_v' = [\overline{a} \leftarrow [\![\overline{e}]\!]_{(s_v^0,s_p)}]$ & \overline{e} side-effect free & $n(\overline{\tau a})$ $\{body_n\}$ \\ \hline $(c_0, \overline{contrs}, (s_v^0, s_p^0), \overline{trans}, m_0 \mapsto this.n(\overline{e}); r)$ \\ \hline $\sim (c_0, [c_0[s_v^0, m_0, r], \ldots, c_n], (s_v', s_p^0), \overline{trans}, n \mapsto body_n)$ \\ \hline [METHODCALL (W/ TRANS)] & \hline $s_v' = [\overline{a} \leftarrow [\![\overline{e}]\!]_{(s_v^0,s_p^0)}]$ & \overline{e} side-effect free & $n(\overline{\tau a})$ $\{body_n\}$ \\ \hline $(c_0, \overline{contrs}, (s_v^0, s_p^0), [s_{p_{i_1}}, \ldots, s_{p_{i_k}}], m_0 \mapsto try \ u.n(\overline{e})$ catch $cb; r)$ \\ \hline $\sim (c_0, [c_0[s_v^0, try? \ catch \ cb, r], \ldots, c_n], (s_v', s_p^0), [s_p^0, s_{p_{i_1}}, \ldots, s_{p_{i_k}}], n \mapsto body_n)$ \\ \hline [METHODCALL (RETURNFROMTRY II)] & v = [\![e]\!]_{(s_v^0, s_p^0)}$ \\ \hline $(c_0, [c_1[s_v^0, try? \ catch \ cb, r], \ldots, c_n], (s_v^0, s_p^0), [s_p^1, s_{p_{i_1}}, \ldots, s_{p_{i_k}}], m_0 \mapsto throw \ e)$ \\ \hline $\sim (c_1, [c_2, \ldots, c_n], (s_v^1, s_p^1), [s_{p_{i_1}}, \ldots, s_{p_{i_k}}], m_1 \mapsto cb(v); r)$ \\ \hline $\sim (c_1, [c_2, \ldots, c_n], (s_v^1, s_p^1), [s_{p_{i_1}}, \ldots, s_{p_{i_k}}], m_1 \mapsto cb(v); r)$ \\ \hline \end{tabular}$$

Table 2 Selected rules for the SmartML SOS semantics

Method invocations embedded in a try-catch statement open a new transaction. The try-catch statement provides the means for appropriate error handling in case of a failed transaction. The semantics for a method invocation that opens a new transaction [MethodCall (w/ Trans)] is similar to the previous rule, but we have to extend the list of transactions by recording the current permanent store s_p^0 so can revert the state back in case of an abort. The continuation put on the call stack contains still the try-catch, but with the actual invocation statement replaced by an anonymous marker ?.

Finally, we have a look at one of the rules for returning from a method invocation in the context of a try-catch statement. We focus on the rule [METHODCALL (RETURNFROMTRY II)] for a failed transaction. In that case, we have to revert the permanent storage back to the state as before opening the transaction, i.e., instead of continuing execution in s_p^0 , we continue with the permanent storage s_p^1 . The code executed next is the body of the catch-clause, where its pattern variable v is bound to the thrown error e.

4 Asserting Safe Reentrancy

To ensure that a SmartML program provides safe reentrancy we introduce a type system preventing unsafe reentrancy, but that still permits provably safe reentrant calls.

4.1 Preliminaries

To identify safe tail recursion, it is necessary to collect all memory locations in the permanent memory (in other words, the memory locations for fields of contract instances) to which read and write accesses may occur within a given sequence of statements. To represent these locations, we introduce symbolic values that refer to contract instances. These play the role of the values assigned to program variables or fields. Further, we need to represent memory locations to which values can be assigned. These memory locations are either program variables or the fields of contracts.

▶ **Definition 1** (Contract Identities, Locations). The set CID contains for each contract type $C \in \mathsf{Contract}$ infinitely many symbolic constants $\kappa : C$ (disjoint from program variables) that represent a contract identity (i.e., the semantic value of $\kappa : C$ are the objects in D^C). We use CID^τ for the set of all contract identities of type τ . Two contract identity symbols $\kappa_1, \kappa_2 \in \mathsf{CID}$ may refer to the same contract identity. A contract location is a pair $(c, f) \in \mathsf{CID} \times \mathsf{Field}$ where c is a contract identity of type $\mathsf{Any}_{\mathsf{Cnt}}$ and a field f. The set of all contract locations is called $\mathsf{ContractLocation}$. The set of all memory locations $\mathsf{MemLocation}$ is defined as $\mathsf{MemLocation} := \mathsf{ProgVars} \cup \mathsf{ContractLocation}$.

To determine whether reentrancy might be problematic, tracking read and write access to fields is essential. To this end, we define $\mathsf{Loc}:\mathsf{CID}\times(\mathsf{Statement}\cup\mathsf{Expression})\to 2^{\mathsf{ContractLocation}}$, a function that collects all permanent memory locations accessed by a statement s, where s occurs in the context of contract C. Function Loc is defined inductively on the syntactic structure of s:

$$\mathsf{Loc}(c,p) = \begin{cases} \{(c,f)\} \cup \mathsf{Loc}(c,e) & \text{if } p \equiv [\mathtt{this}.f \coloneqq e] \\ \{(c,f)\} & \text{if } p \equiv [\mathtt{this}.f] \end{cases}$$

$$\dots$$

$$\mathsf{Loc}(c,s_1) \cup \mathsf{Loc}(c,s_2) & \text{if } p \equiv [s_1;s_2] \\ \mathsf{Loc}(c,mbody(C,m)) & \text{if } p \equiv [\mathtt{this}.m(\overline{v})], \ C \text{ is type of } c \\ \{(c,f_i) \mid f_i \in \mathit{fields}(C)\} & \text{if } p \equiv [d.m(\overline{v})], \ d \neq \mathsf{this}, \ C \text{ is type of } c \end{cases}$$

The function use the auxiliary lookup functions fields, mtype and mbody, the complete definitions can be found in Appendix B.

4.2 Blocking Unsafe Reentrancy via Locks

The goal of this type system is to prevent reentrant calls by using locking mechanisms. Upon invocation of a function from another contract, or a function within the same contract that modifies the fields of the contract, the function is considered locked, ensuring exclusive access and preventing reentrancy vulnerabilities.

A typing judgment has the shape $\Gamma; \Delta; \mathcal{S}; \mathcal{L} \vdash s \Rightarrow \Gamma'; \Delta'; \mathcal{S}'; \mathcal{L}'$ with input context $(\Gamma; \Delta; \mathcal{S}; \mathcal{L})$, a SmartML statement s to be typed, and output context $(\Gamma'; \Delta'; \mathcal{S}'; \mathcal{L}')$. The presence of the latter is justified by the fact that an expression can change the object references that determine reentrancy. The symbol \varnothing represents an empty context.

The context Γ is a data typing environment, mapping program variables and fields to their types. We write $\Gamma, x : \tau$ for the data typing environment Γ' that is equal to Γ except that it maps the program variable or field x to type τ . The types τ occurring in judgments are:

$$\tau := \text{int} \mid \text{bool} \mid \text{string} \mid \text{address} \mid adt \mid cnt \mid stm$$

where $cnt \in \mathsf{Contract}$, adt is the type name of an ADT and stm is used to type a statement. The context Δ contains pairs $\langle \kappa, m \rangle$, where κ is a contract identity symbol and m is a locked method of the contract. We use standard set notation to add and remove elements.

To improve precision, it is useful to keep track of aliasing. For this we need bookkeeping of contract identities in memory. Partial state functions are used to track assignments to contract-typed memory locations. We can then use partial states \mathcal{S} to compute an over-approximation for the aliasing relation.

▶ **Definition 2** (Partial State). Partial state functions S: MemLocation $\rightarrow 2^{CID}$ map memory locations to a set of contracts identities. Partial states are undefined for memory locations that are not declared as a contract type.

We write $S + [ml \mapsto K]$ for the partial state function that results from S by adding the mapping from memory location ml to the set of contract instances K.

We also define the partial state function S_{init} that maps each memory location $ml: \tau$ of contract type to CID^{τ} .

For example, $\mathcal{S}(ml) = \{\kappa_1, \kappa_2\}$ means that the value of ml is one of the contract identities κ_1 or κ_2 . Two memory locations ml_1, ml_2 are possibly aliased, if $\mathcal{S}(ml_1) \cap \mathcal{S}(ml_2) \neq \emptyset$.

The context \mathcal{L} is a multiset that contains all memory locations accessed by the body of the method undergoing type checking. We employ standard multiset notation for operations on \mathcal{L} . In this notation, elements in \mathcal{L} take the form $(\kappa, f)^n$, indicating that the element (κ, f) has multiplicity n.

Table 3 contains selected typing rules for SmartML, with <: we represent the standard object subtyping relation. The complete type system can be found in Appendix B.

When verifying a smart contract C to prevent reentrant calls, we begin with rule [CNT-OK]. In this rule, a new contract identity κ is created for C, initiating the type checking process for its associated methods. Next, rule [MTH-OK] validates the well-typedness of each of C's methods. Here, the multiset \mathcal{L} is initialized for the remaining type-checking process to the result of applying Loc to the method's body.

Before going into the details of the statement-level rules, it is important to highlight that for each rule, the output context for \mathcal{L} is determined by excluding the memory locations accessed by the involved statement (which we calculate using function Loc).

We split the rule for assignment statements into two cases, depending on whether the assigned variable has a contract type or not, because we need to keep track of the locations of contract references. For this reason, in rule [Assign-Cnt], the output context S is updated depending on whether e is a memory location or a complex expression. In case of a memory location we update v with S(e) otherwise we safely approximate the range of values by updating it to the set of all contract identities (of the corresponding type).

Rule [Succ] is straightforward, while the outputs of [IF-ELSE] are the union of the outputs of each statement. By doing so, we ensure that we prevent reentrancy, but we possibly over-approximate the contracts' current locations when contract assignments are involved. The rules [Call-Safe] and [Call] help to prevent reentrancy. The rule [Call-Safe] checks the safe calls to methods. There are two scenarios wherein a call is considered safe: (ib) A call to a method within the same contract that leaves the contract's field variables unaltered and thus satisfies the condition $\mathsf{Loc}(\mathcal{S}(v), \mathbf{mbody}(cnt, m_v)) = \varnothing$. This check is crucial for preventing cross-function reentrancy. (iib) The second case involves ensuring that all checks or updates on the contract's fields were completed before initiating the call itself. This is achieved by checking that the multiset $\mathcal L$ is empty. By confirming that $\mathcal L$ is empty, we are sure that no pending access to the contract's fields occur after the call. This verification enables us

$$[Succ] \begin{tabular}{l} \hline $\Gamma;\Delta;S;\mathcal{L}$ & $\frac{|\operatorname{thise}}{m} s_1:stm \Rightarrow \Gamma_1;\Delta_1;S_1;\Sigma_1$ & $\Gamma_1;\Delta_1;S_1;\Sigma_1$ & $\frac{|\operatorname{thise}}{m} s_2:stm \Rightarrow \Gamma_2;\Delta_2;S_2;\Sigma_2$ \\ \hline $\Gamma;\Delta;S;\mathcal{L}$ & $\frac{|\operatorname{thise}}{m} s_1:s_2s_2:stm \Rightarrow \Gamma_2;\Delta_2;S_2;\mathcal{L}_2$ \\ \hline $\Gamma;\Delta;S;\mathcal{L}$ & $\frac{|\operatorname{thise}}{m} s_1:stm \Rightarrow \Gamma_1;\Delta_1;S_1;\mathcal{L}_1$ & $\Gamma' + e:\tau'$ & $\tau' < \tau$ \\ \hline $\Gamma;\Delta;S;\mathcal{L}$ & $\frac{|\operatorname{thise}}{m} s_1:stm \Rightarrow \Gamma_1;\Delta_1;S_1;\mathcal{L}_2$ & $C(S(\operatorname{thise}),s):=e$ \\ \hline \hline $[Assign-CNT]$ & $\Gamma\vdash e:cnt$ & $(e\in\operatorname{MemLocation}\Rightarrow\operatorname{Mod}=S(e))\lor(e:\operatorname{is complex expression}\Rightarrow\operatorname{Mod}=\operatorname{CID})$ \\ \hline $\Gamma;\Delta;S;\mathcal{L}$ & $\frac{|\operatorname{thise}}{m} s_1:stm \Rightarrow \Gamma;\Delta;S+|v\mapsto\operatorname{Mod}|;\mathcal{L}\smallsetminus\operatorname{Loc}(S(\operatorname{thise}),s):=e$ \\ \hline \hline $\Gamma\vdash e:\operatorname{bool}$ & $\Gamma;\Delta;S;\mathcal{L}$ & $\frac{|\operatorname{thise}}{m} s_1:stm \Rightarrow \Gamma_1;\Delta_1;S_1;\mathcal{L}_1$ & $\Gamma;\Delta;S;\mathcal{L}$ & $\frac{|\operatorname{thise}}{m} s_2:stm \Rightarrow \Gamma_2;\Delta_2;S_2;\mathcal{L}_2$ \\ \hline $\Gamma;\Delta;S;\mathcal{L}$ & $\frac{|\operatorname{thise}}{m} s_1:stm \Rightarrow \Gamma_1;\Delta_1;S_1;\mathcal{L}_1$ & $\Gamma;\Delta;S;\mathcal{L}$ & $\frac{|\operatorname{thise}}{m} s_2:stm \Rightarrow \Gamma_2;\Delta_2;S_2;\mathcal{L}_2$ \\ \hline $\Gamma;\Delta;S;\mathcal{L}$ & $\frac{|\operatorname{thise}}{m} s_1:stm \Rightarrow \Gamma_1;\Delta_1;S_1;\mathcal{L}_1$ & $\Gamma;\Delta;S;\mathcal{L}$ & $\frac{|\operatorname{thise}}{m} s_2:stm \Rightarrow \Gamma_2;\Delta_2;S_2;\mathcal{L}_2$ \\ \hline $\Gamma;\Delta;S;\mathcal{L}$ & $\frac{|\operatorname{thise}}{m} s_1:stm \Rightarrow \Gamma_1;\Delta_1;S_1;\mathcal{L}_1$ & $\Gamma;\Delta;S;\mathcal{L}$ & $\frac{|\operatorname{thise}}{m} s_2:stm \Rightarrow \Gamma_2;\Delta_2;S_2;\mathcal{L}_2$ \\ \hline $\Gamma;\Delta;S;\mathcal{L}$ & $\frac{|\operatorname{thise}}{m} s_1:stm \Rightarrow \Gamma_1;\Delta_1;S_1;\mathcal{L}_1$ & $\Gamma;\Delta;S;\mathcal{L}$ & $\frac{|\operatorname{thise}}{m} s_2:stm \Rightarrow \Gamma_2;\Delta_2;S_2;\mathcal{L}_2$ \\ \hline $\Gamma;\Delta;S;\mathcal{L}$ & $\frac{|\operatorname{thise}}{m} s_1:stm \Rightarrow \Gamma_1;\Delta_1;S_1;\mathcal{L}_1$ & $\Gamma;\Delta;S;\mathcal{L}$ & $\frac{|\operatorname{thise}}{m} s_2:stm \Rightarrow \Gamma_2;\Delta_2;S_2;\mathcal{L}_2$ \\ \hline $\Gamma;\Delta;S;\mathcal{L}$ & $\frac{|\operatorname{thise}}{m} s_1:stm \Rightarrow \Gamma_1;\Delta_1;S_1;\mathcal{L}_1$ & $\Gamma;\Delta;S;\mathcal{L}$ & $\frac{|\operatorname{thise}}{m} s_2:stm \Rightarrow \Gamma_2;\Delta_2;S_2;\mathcal{L}_2$ \\ \hline $\Gamma;\Delta;S;\mathcal{L}$ & $\frac{|\operatorname{thise}}{m} s_1:stm \Rightarrow \Gamma_1;\Delta_1;S_1;\mathcal{L}_1$ & $\Gamma;\Delta;S;\mathcal{L}$ & $\frac{|\operatorname{thise}}{m} s_2:stm \Rightarrow \Gamma_2;\Delta_2;S_2;\mathcal{L}_2$ \\ \hline $\Gamma;\Delta;S;\mathcal{L}$ & $\frac{|\operatorname{thise}}{m} s_1:stm \Rightarrow \Gamma_1;\Delta_1;S_1;\mathcal{L}_1$ & $\Gamma;\Delta;S;\mathcal{L}$ & $\frac{|\operatorname{thise}}{m} s_2:stm \Rightarrow \Gamma_2;\Delta_2;S_2;\mathcal{L}_2$ \\ \hline $\Gamma;\Delta;S;\mathcal{L}$ & $\frac{|\operatorname{thise}}{m} s_1:stm \Rightarrow \Gamma_1;\Delta_1;S_1;\mathcal{L}_1$ & $\Gamma;\Delta;S;\mathcal{L}$ & $\frac{|\operatorname{thise}}{m} s_2:stm \Rightarrow \Gamma_2;\Delta_2;S_2;\mathcal{L}_2$ \\ \hline $\Gamma;\Delta;S;\mathcal{L}$ & $\frac{|\operatorname{thise}}{m} s_1:stm \Rightarrow \Gamma_1;\Delta_1;S_1;\mathcal{L}_1$ & $\Gamma;\Delta;S;\mathcal{L}$ & $\frac{|\operatorname{thise}}{m} s_2:stm \Rightarrow \Gamma_$$

Table 3 Selected typing rules for SmartML

to ensure safe reentrancy. The [Call] rule verifies whether the targeted method is currently unlocked. This verification is executed by examining whether Δ contains the pair $\langle S(v), m_v \rangle$. Due to the possibility of a contract being associated with multiple locations, by a slight abuse of notation we identify $\langle S(v), m_v \rangle$ with $\langle \kappa_1, m_v \rangle, \ldots, \langle \kappa_n, m_v \rangle$, where $S(v) = \{\kappa_1, \ldots, \kappa_n\}$.

5 Reentrancy Mitigation

This section illustrates how our type system effectively mitigates reentrancy, addressing three distinct forms of reentrancy: single function, cross-function, and cross-contract reentrancy.

5.1 Single Function Reentrancy

Our first example is taken from the Solidity documentation [4] and represents the simplest form of reentrancy. The smart contract Store lets one deposit and withdraw cryptocurrency. The Attacker contract is able to exploit its reentrancy vulnerability with the function receive. When the contract Store calls the function sender.receive(bal), the client balance has not been updated yet. Thus, the attacker can repeatedly call the withdraw function and receive more tokens than expected (as shown in Figure 1a).

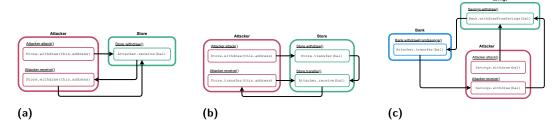


Figure 1 Call graphs for single function, cross-function and cross-contract reentrancy examples

Our type system blocks this repetitive call by using the set Δ . In particular, when the type system checks whether function withdraw can be called, the derivation fails since this_{Store} and store are aliased, that means that $\mathcal{S}(\texttt{this}_{\texttt{Store}}) \cap \mathcal{S}(\texttt{store}) \neq \emptyset$ (see Figure 2).

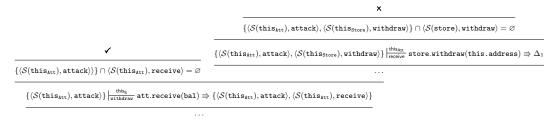


Figure 2 Type derivation for the example in Figure 1a (relevant checks and changes to Δ only)

5.2 Cross-Function Reentrancy

The example presented in Figure 1b is similar to the previous one, but instead of recursively calling Store's withdraw function, the attacker calls the transfer function in its receive function. Our type system identifies this vulnerability by categorizing an internal call with potential security risks as unsafe, see Figure 3.




Figure 3 Type derivation for the example in Figure 1b (relevant checks & changes to Δ only)

Specifically, the type system handles the transfer call not as a "safe" call, because the condition $Loc(S(v), mbody(cnt, m_v)) = \emptyset$ in the [Call-Safe] rule does not hold. Consequently, we successfully identify and block the reentrant call to the transfer function.

5.3 Cross-Contract Reentrancy

Figure 1c shows a cross-contract reentrancy example involving three contracts: Bank, SavingsAccount, and Attacker. Users of a Bank can transfer funds to a SavingsAccount

keeping track of their savings balances. Its function withdraw makes an external call to the Bank contract's withdrawFromSavings. This function deducts a requested amount from the user's balance and transfers it back to the user. The Attacker exploits this by initiating a legitimate transfer to the SavingsAccount through Bank, then, in the attack function, triggers the withdraw function of SavingsAccount. This is a cross-contract reentrancy scenario, as the SavingsAccount contract makes an external callback to the Bank contract, letting the attacker repeatedly exploit the reentrant behavior via the fallback function.




Figure 4 Type system for the example in Figure 1c (relevant checks & changes to Δ only)

The crucial checks for preventing this vulnerability are detailed in Figure 4. A key observation is that reentrant calls are prevented by tracking the set of blocked methods each time a new method is invoked. Specifically, when a new method is checked with the [MTH-OK] rule, the callee method is added to Δ .

5.4 Safe Reentrancy

While a complete ban on reentrancy seems like a simple solution, it is overly restrictive and will drastically reduce the functionality and interoperability of smart contracts, thus limiting their potential. For this reason, our type system has been carefully designed as a safeguard against unsafe reentrant calls while permitting those considered to be secure. A key feature is the ability to assess whether a call to an external contract occurs after all necessary checks and updates to the fields have been executed. When such a call satisfies the non-interference condition, it is considered safe. Such calls are not added to the set Δ of locked method calls. Thus, this approach to designing our type system serves a dual purpose: it effectively prevents reentrancy attacks while enabling the execution of safe calls, finding a middle ground that avoids unnecessary restrictions.

6 Related Work

Various smart contract languages address reentrancy vulnerabilities using different methods. Scilla [15, 16] is an intermediate language for verified smart contracts, relying on communicating automata and Coq for proving contract properties. Scilla avoids reentrancy by removing the call-and-return paradigm in contract interactions. However, their approach is not compositional in the sense that it fails to block cross-contract reentrancy. Obsidian [8] and Flint [14] are two smart contract languages that enhance contract behavior comprehensibility with typestate integration. Obsidian includes a dynamic check for object-level reentrancy, whereas Flint lacks a reentrancy check. Like Scilla, both languages lack compositionality,

XX:12 SmartML: Towards a Modeling Language for Smart Contracts

i.e. fail to block cross-contract reentrancy, even though both incorporate a linear asset concept to prevent certain attacks.

SeRIF [7] detects reentrancy based on a trusted-untrusted computation model using a type system with trust labels for secure information flow. It spots cross-contract reentrancy without blocking every reentrant call. However, we avoid a control flow type system, maintaining flexibility and expressiveness without imposing constraints on program structure. Nomos [9] adopts a security enforcement strategy grounded in session types. The linearity of session types does not fully address reentrancy, hence, the paper employs the resources monitored by these session types as a safeguard. This approach ensures that attackers cannot gain authorization to invoke a contract that is currently in use, eliminating all forms of reentrancy, even safe reentrancy. In contrast, our approach permits safe tail reentrancy calls. SolType [18] is a refinement type system for Solidity that prevents over- and under-flows in smart contracts. While the type system is very powerful concerning arithmetic bugs in smart contracts, it does not provide a safety guarantee against reentrancy.

There are several static analysis tools for smart contracts: Oyente [12] is a bug finding tool with no soundness guarantees, based on symbolic execution. While symbolic execution is a powerful generic technique for discovering bugs, it does not guarantee to explore all program paths (resulting in false negatives). SECURIFY [19] is a tool for analyzing Ethereum smart contracts and its analysis consists in two steps. First, it symbolically analyzes the contract's dependency graph to extract precise semantic information from the code. Then, it checks compliance and violation patterns. Both tools, focus on one or two contracts, and thus, sequences and interleavings of function calls from multiple contracts are often ignored. In contrast, our approach guarantees security against cross-contract reentrancy attacks.

Several tools employ formal verification to analyze contracts, like VERISOL [10] which is a highly automated formal verifier for Solidity. It not only generates proofs, but also identifies counterexamples, ensuring smart contracts align with a state machine model including of access control policies. Solythesis [11] is a source-to-source Solidity compiler that takes a smart contract and a user-specified invariant as its input and produces an instrumented contract that rejects all transactions that violate the invariant. These tools focus on single contract safety, so they lack the ability of compositional verification.

7 Conclusion

We presented a language-independent modeling framework for smart contracts. SmartML offers a comprehensive approach to formally specifying and verifying smart contracts, mitigating the inherent complexities and vulnerabilities that can expose security-critical assets to unforeseen attacks. A platform-independent modeling language complements the state-of-art by providing a structured and abstract representation of contracts. This facilitates understanding and analysis. To be fully platform-independent, we are currently developing a translator from existing smart contract languages to SmartML (and back).

A formal operational semantics and a type system for safe reentrancy checks further establishes a robust foundation for expressing and verifying functional correctness as well as security properties of smart contracts. A deductive verification and a static analysis tool, with the aim of proving the absence of relevant classes of security vulnerabilities and functional correctness of the smart contracts, are future work. This paper's contributions pave the way for future advancements in blockchain research, emphasizing the importance of addressing security concerns to fully unlock the potential of distributed ledger technology.

References

- 1 Ethereum, official website. https://ethereum.org/.
- 2 Hyperledger Fabric, official website. https://www.hyperledger.org/projects/fabric.
- 3 NXT, official website. https://nxt.org/.
- 4 Solidity by Example Reentrancy. https://solidity-by-example.org/hacks/re-entrancy/.
- 5 Tesnim Abdellatif and Kei-Léo Brousmiche. Formal Verification of Smart Contracts Based on Users and Blockchain Behaviors Models. In *NTMS*, pages 1–5. IEEE, 2018.
- 6 Imran Bashir. Mastering Blockchain. Packt Publishing, 2017.
- 7 Ethan Cecchetti, Siqiu Yao, Haobin Ni, and Andrew C. Myers. Compositional Security for Reentrant Applications. In *SP*, pages 1249–1267. IEEE, 2021.
- 8 Michael J. Coblenz, Reed Oei, Tyler Etzel, Paulette Koronkevich, Miles Baker, Yannick Bloem, Brad A. Myers, Joshua Sunshine, and Jonathan Aldrich. Obsidian: Typestate and Assets for Safer Blockchain Programming. *CoRR*, abs/1909.03523, 2019.
- 9 Ankush Das, Stephanie Balzer, Jan Hoffmann, Frank Pfenning, and Ishani Santurkar. Resource-aware session types for digital contracts. In 34th IEEE Computer Security Foundations Symposium, CSF 2021, pages 1–16. IEEE, 2021. doi:10.1109/CSF51468.2021.00004.
- Shuvendu K. Lahiri, Shuo Chen, Yuepeng Wang, and Isil Dillig. Formal Specification and Verification of Smart Contracts for Azure Blockchain. CoRR, abs/1812.08829, 2018.
- 11 Ao Li, Jemin Andrew Choi, and Fan Long. Securing smart contract with runtime validation. In *PLDI*, pages 438–453. ACM, 2020.
- 12 Loi Luu, Duc-Hiep Chu, Hrishi Olickel, Prateek Saxena, and Aquinas Hobor. Making Smart Contracts Smarter. In *CCS*, pages 254–269. ACM, 2016.
- 13 Gordon D. Plotkin. A structural approach to operational semantics. J. Log. Algebraic Methods Program., 60-61:17–139, 2004.
- 14 Franklin Schrans, Daniel Hails, Alexander Harkness, Sophia Drossopoulou, and Susan Eisenbach. Flint for Safer Smart Contracts. CoRR, abs/1904.06534, 2019.
- 15 Ilya Sergey, Amrit Kumar, and Aquinas Hobor. Scilla: a Smart Contract Intermediate-Level LAnguage. *CoRR*, abs/1801.00687, 2018.
- Ilya Sergey, Vaivaswatha Nagaraj, Jacob Johannsen, Amrit Kumar, Anton Trunov, and Ken Chan Guan Hao. Safer smart contract programming with scilla. Proc. ACM Program. Lang., 3(OOPSLA):185:1–185:30, 2019. doi:10.1145/3360611.
- 17 David Siegel. Understanding the DAO attack. https://www.coindesk.com/learn/understanding-the-dao-attack/.
- Bryan Tan, Benjamin Mariano, Shuvendu K. Lahiri, Isil Dillig, and Yu Feng. Soltype: refinement types for arithmetic overflow in solidity. *Proc. ACM Program. Lang.*, 6(POPL):1–29, 2022.
- 19 Petar Tsankov, Andrei Marian Dan, Dana Drachsler-Cohen, Arthur Gervais, Florian Buenzli, and Martin T. Vechev. Securify: Practical security analysis of smart contracts. *CoRR*, abs/1806.01143, 2018.
- 20 Maximilian Wöhrer and Uwe Zdun. Smart contracts: security patterns in the ethereum ecosystem and solidity. In *IWBOSE@SANER*, pages 2–8. IEEE, 2018.

A Full SmartML Semantics

The full operational semantics for SmartML is given in Table 4.

$$\begin{array}{c} [\operatorname{Assign}] \\ v_{c} = \llbracket e \rrbracket_{(s_{0}^{0}, s_{0}^{0})}, \operatorname{tranns}, m_{0} \mapsto x = e_{i}r) & (c_{0}, \overline{contrs}, (s_{v}^{i}, s_{0}^{0}), \operatorname{tranns}, m_{0} \mapsto x = e_{i}r) \\ (c_{0}, \overline{contrs}, (s_{v}^{i}, s_{0}^{0}), \operatorname{tranns}, m_{0} \mapsto x = e_{i}r) & (c_{0}, \overline{contrs}, (s_{v}^{i}, s_{0}^{0}), \operatorname{tranns}, m_{0} \mapsto r) \\ [\operatorname{MethocCall.} (\operatorname{Wo Trans})] \\ s_{v} = [a \vdash \llbracket e \rrbracket_{(s_{0}^{0}, s_{0}^{0})}] & e \operatorname{side-effect free} & n(\overline{To})! \operatorname{body}_{n} \\ s_{v} = [a \vdash \llbracket e \rrbracket_{(s_{0}^{0}, s_{0}^{0})}] & e \operatorname{side-effect free} & n(\overline{To})! \operatorname{body}_{n} \\ (c_{0}, \overline{contrs}, (s_{v}^{0}, s_{0}^{0}), [s_{p_{1}}, \dots, s_{p_{1}k}], m_{0} \mapsto \operatorname{try} u.n(\bar{e}) \operatorname{catch} \operatorname{cb} r) \\ & \sim (c_{u}, c_{0}[s_{v}^{0}, \operatorname{try}, r] \operatorname{catch} \operatorname{cb}, r] \cdot (\overline{contrs}, (s_{v}^{i}, s_{0}^{0}), [s_{p_{1}}, \dots, s_{p_{1}k}], n_{0} \mapsto \operatorname{try} u.n(\bar{e}) \\ (c_{0}, \overline{contrs}, (s_{v}^{0}, s_{p}^{0}), [s_{p_{1}}, \dots, s_{p_{1}k}], m_{0} \mapsto \operatorname{try} u.n(\bar{e}) \operatorname{catch} \operatorname{cb} r) \\ & \sim (c_{0}, c_{0}[s_{v}^{0}, \operatorname{try}, r] \operatorname{catch} \operatorname{cb}, r] \cdot (\overline{contrs}, (s_{v}^{i}, s_{p}^{0}), [s_{p_{1}}, \dots, s_{p_{1}k}], n_{0} \mapsto \operatorname{return}) \\ & \sim (c_{0}, [c_{1}[s_{v}^{0}, \operatorname{try}, r] \operatorname{catch} \operatorname{cb}, r], \dots, c_{n}], (s_{v}^{0}, s_{p}^{0}), [s_{p_{1}}^{i}, s_{p_{1}}, \dots, s_{p_{1}k}], m_{0} \mapsto \operatorname{treturn}) \\ & \sim (c_{1}, [c_{2}, \dots, c_{n}], (s_{v}^{0}, s_{p}^{0}), [s_{p_{1}}^{i}, s_{p_{1}}, \dots, s_{p_{1}k}], m_{0} \mapsto \operatorname{throw} e) \\ & \sim (c_{1}, [c_{2}, \dots, c_{n}], (s_{v}^{0}, s_{p}^{0}), [s_{p_{1}}^{i}, s_{p_{1}}, \dots, s_{p_{1}k}], m_{0} \mapsto \operatorname{throw} e) \\ & \sim (c_{1}, [c_{2}, \dots, c_{n}], (s_{v}^{0}, s_{p}^{0}), [s_{p_{1}}^{i}, s_{p_{1}}, \dots, s_{p_{1}k}], m_{0} \mapsto \operatorname{throw} e) \\ & \sim (c_{1}, [c_{2}, \dots, c_{n}], (s_{v}^{0}, s_{p}^{0}), [s_{p_{1}}^{i}, s_{p_{1}}, \dots, s_{p_{1}k}], m_{0} \mapsto \operatorname{throw} e) \\ & = e \llbracket e \rrbracket_{(s_{v}^{0}, s_{p}^{0})} \\ & = e \llbracket e \rrbracket_{(s_{v}^{0}, s$$

Table 4 The SmartML semantics

B Full SmartML Type System

The full SmartML type system rules are presented in Table 5 and in Table 6.

Lookup Functions

$$\begin{array}{c} \operatorname{contract}\ C\ \operatorname{extends}\ D\ \{\ \overline{f}:\overline{T}_f;\operatorname{constructor}(\overline{f},\overline{g});\ \overline{M}\}\\ \widehat{fields}(D)=\overline{g}:\overline{\tau}_g\\ \\ \widehat{fields}(C)=\overline{f}:\overline{\tau}_f;\overline{g}:\overline{\tau}_g\\ \\ \operatorname{contract}\ C\ \operatorname{extends}\ D\ \{\ \overline{f}:\overline{T}_f;\operatorname{constructor}(\overline{f},\overline{g});\ \overline{M}\}\\ \\ \underline{\tau_0m(\overline{\tau}\ \overline{x})\in\overline{M}}\\ \\ mtype(C,m)=\overline{\tau}\longrightarrow\tau_0\\ \\ \operatorname{contract}\ C\ \operatorname{extends}\ D\ \{\ \overline{f}:\overline{T}_f;\operatorname{constructor}(\overline{f},\overline{g});\ \overline{M}\}\\ \\ \underline{\tau_0m(\overline{\tau}\ \overline{x})\{\overline{s}\}\in\overline{M}}\\ \\ \underline{mbody}(C,m)=\overline{s}\\ \end{array}$$

Value Typing

$$[\text{VAR}] \ \frac{\Gamma(x) = \tau}{\Gamma \vdash x : \tau} \qquad [\text{Int}] \ \frac{\Gamma}{\vdash n : \text{int}} \qquad [\text{TRUE}] \ \frac{\Gamma}{\vdash \text{true} : \text{bool}} \qquad [\text{FALSE}] \ \frac{\Gamma}{\vdash \text{false} : \text{bool}}$$

$$[\text{OP}] \ \frac{\Gamma \vdash x_1 : \tau \quad \Gamma \vdash x_2 : \tau}{\Gamma \vdash x_1 \text{ op } x_2 : \tau} \qquad [\text{BOP}] \ \frac{\Gamma \vdash x_1 : \tau \quad \Gamma \vdash x_2 : \tau}{\Gamma \vdash x_1 \text{ bop } x_2 : \text{bool}}$$

Contract Typing

$$[\text{MTH-OK}] \\ c = \text{contract } C \text{ extends } D \; \{ \ldots \} \\ mtype(D,m) = \overline{\tau} \longrightarrow \tau_0 \\ \Gamma \vdash \overline{v} : \overline{\tau} \\ \mathcal{L} = \text{Loc}(\mathcal{S}(\text{this}_c),s) \\ \underline{\Gamma,\overline{v}:\overline{\tau};\varnothing;\mathcal{S}+[\overline{v}\mapsto \overline{\text{CID}}];\mathcal{L}\left[\frac{\text{this}_c}{m}s:stm \Rrightarrow \Gamma';\Delta';\mathcal{S}';\mathcal{L}'\right]} \\ \overline{\Gamma;\Delta;\mathcal{S}\vdash m(\overline{v})\{s\} \; ok} \\ [\text{CNT-OK}] \\ fields(D) = \overline{g}:\overline{\tau}_g \\ \text{constructor}(\overline{g}:\overline{\tau}_g,\overline{f}:\overline{\tau}_f)\{\text{super}(\overline{g}); \; \text{this.}\overline{f}=\overline{f}\} \\ \kappa \; fresh, \; \text{contract identity} \\ \overline{g}:\overline{\tau}_g,\overline{f}:\overline{\tau}_f;\varnothing;\mathcal{S}_{\text{init}}+[\text{this}_c\mapsto\kappa]\vdash m_1(\overline{v}_1)\{s_1\} \; ok; \\ \ldots \\ \overline{g}:\overline{\tau}_g,\overline{f}:\overline{\tau}_f;\varnothing;\mathcal{S}_{\text{init}}+[\text{this}_c\mapsto\kappa]\vdash m_n(\overline{v}_n)\{s_n\} \; ok \\ \vdash \text{contract } C \; \text{ext. } D \; \{\overline{f}:\overline{T}_f;\; \text{const.}(\overline{f},\overline{g}); \; m_1;\ldots;m_n\} \; ok \\ \end{cases}$$

Table 5 Rules for the type system $\frac{|\text{this}_c|}{m}$

Core Expressions Typing

$$\begin{split} & | \text{Succ} | \\ & | \quad & |$$

Table 6 Rules for the type system $\frac{|\text{this}_c|}{m}$ (continuation from previous page)