# CLEAR: Cross-Transformers with Pre-trained Language Model is All you need for Person Attribute Recognition and Retrieval

Doanh C. Bui<sup>1\*</sup>, Thinh V. Le<sup>2\*</sup>, Ba Hung Ngo<sup>3</sup> and Tae Jong Choi<sup>3†</sup>

<sup>1</sup>School of Electrical Engineering, Korea University, Republic of Korea

<sup>2</sup>University of Information Technology, Ho Chi Minh Vietnam National University, Vietnam <sup>3</sup>Graduate School of Data Science, Chonnam National University, Republic of Korea doanhbc@korea.ac.kr, thinhlv.18@grad.uit.edu.vn, ngohung@jnu.ac.kr, ctj17@jnu.ac.kr

### Abstract

Person attribute recognition and attribute-based retrieval are two core human-centric tasks. In the recognition task, the challenge is specifying attributes depending on a person's appearance, while the retrieval task involves searching for matching persons based on attribute queries. There is a significant relationship between recognition and retrieval tasks. In this study, we demonstrate that if there is a sufficiently robust network to solve person attribute recognition, it can be adapted to facilitate better performance for the retrieval task. Another issue that needs addressing in the retrieval task is the modality gap between attribute queries and persons' images. Therefore, in this paper, we present CLEAR, a unified network designed to address both tasks. We introduce a robust cross-transformers network to handle person attribute recognition. Additionally, leveraging a pre-trained language model, we construct pseudodescriptions for attribute queries and introduce an effective training strategy to train only a few additional parameters for adapters, facilitating the handling of the retrieval task. Finally, the unified CLEAR model is evaluated on five benchmarks: PETA, PA100K, Market-1501, RAPv2, and UPAR-2024. Without bells and whistles, **CLEAR** achieves state-of-the-art performance or competitive results for both tasks, significantly outperforming other competitors in terms of person retrieval performance on the widely-used Market-1501 dataset.

## **1** Introduction

Two of the most important human-centric tasks, which are person attribute recognition (PAR) and attribute-based person retrieval (AR), are crucial for real-world applications such as security or surveillance. While PAR can be considered a multi-label classification problem, AR involves the matching task between a person and a query attribute representation. Although these two problems are related to each

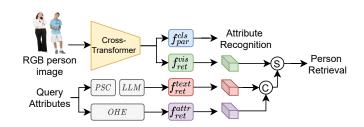


Figure 1: Unified **CLEAR** network for both person attribute recognition & retrieval tasks.  $f_{par}^{cls}$  denotes the head classifier for attribute recognition.  $f_{ret}^{vis}$  denotes the auxiliary visual encoder.  $f_{ret}^{text}$  denotes the auxiliary text encoder for the soft pseudo-description constructed from query attributes.  $f_{ret}^{attr}$  denotes the auxiliary encoder for binary query attributes.  $\mathbb{C}$  represents the concatenation operation.  $\mathbb{S}$  represents the scoring for matching query attributes and persons during the search process.

other, previous studies [Tang *et al.*, 2019; Tan *et al.*, 2020; Chen *et al.*, 2021b] tended to tackle them separately, overlooking the opportunity to unify these problems in one processing pipeline or model. Moreover, for the PAR problem, previous studies also commonly stuck with one standard CNN-based backbone, i.e., ResNet-50, and developed ad hoc modules exploring the characteristics of person images, which also missed other strong backbones that can effectively address the PAR problem without any specific humancentric modules [Cormier *et al.*, 2023]. For the AR problem, various methods of image-textual matching [Li *et al.*, 2017; Dong *et al.*, 2019] or image-attribute matching techniques [Yin *et al.*, 2017; Cao *et al.*, 2020; Jeong *et al.*, 2021] have been developed. However, the strength of embedding vectors for query attributes has not been fully explored.

In this study, we attempt to develop the strong unified model, called **CLEAR**: Cross-Transformers with Pre-trained Language is All you nEEd for Person Attribute Recognition and Retrieval. In summary, we have developed a robust twobranch cross-transformers backbone inspired by the vanilla vision transformer (ViT) [Dosovitskiy *et al.*, 2020] and swin transformer (SwinT) [Liu *et al.*, 2021]. Vanilla vision transformer captures global long-range dependencies by computing self-attention on all patch tokens in a sequence, drawing inspiration from the vision transformer. Besides, our backbone incorporates elements from the swin transformer, enabling the learning of local long-range dependen-

<sup>\*</sup>Equal contribution

<sup>&</sup>lt;sup>†</sup>Corresponding author

cies through the local computation of self-attention within windows. These windows are then shifted to ensure awareness of tokens across different windows. For robust learning of local long-range dependencies, we also introduce channelaware self-attention before computing (shifted) window selfattention to boost important dimensions based on spatial information. At the head of our two-branch cross-transformers, a cross-fusion mechanism is presented to effectively aggregate two transformer-style branches, facilitating better attribute recognition performance.

The robust cross-transformers guarantee high performance in solving the PAR problem. Subsequently, we present a simple yet effective strategy for extending this approach to address the AR problem. Starting with query attributes, we introduce the concept of a pseudo description, which transforms discrete independent query attributes into a natural descriptive sentence. We then leverage a pre-trained GPT-based LLM to extract a strong representation, referred to as a *soft embedding query*. Additionally, we utilize query attributes in binary form (represented by one-hot encoding), referred to as a *hard embedding query*. Following this, we introduce lightweight learnable adapters and conduct margin learning for the image-attribute matching task. Figure 1 briefly represents our unified **CLEAR** model for person attribute recognition and attribute-based person retrieval.

In summary, our main contributions can be listed as below:

- We introduce a robust cross-transformers network that exploits both local-level and global-level long-range dependencies for the person attribute recognition task. The channel-aware self-attention is crafted to accentuate local-level features in high-level dimensions, and a cross-fusion module, based on attention mechanisms, is employed to aggregate two distinct types of long-range dependencies.
- We propose the use of pseudo descriptions for attribute queries, represented by embeddings extracted from a powerful GPT-based pre-trained language model [Rad-ford *et al.*, 2018].
- We present an effective training strategy to extend the network designed for person attribute recognition to adapt to the attribute-based retrieval task. This approach results in the formation of a unified model for inference, referred to as **CLEAR**.
- We evaluate the unified **CLEAR** model on published benchmarks: PA100K, PETA, RAPv2, Market-1501, and UPAR datasets. The results obtained from these evaluations, which achieve new state-of-the-art results for both human-centric tasks such as person attribute recognition and attribute-based retrieval tasks, serve as evidence of its effectiveness.

# 2 Related Work

**Person attribute recognition.** Previous approaches to person attribute recognition can be categorized into imbalanceaware techniques, attention-based mechanisms, multi-scale feature aggregation, and strong baselines. For imbalanceaware techniques, [Li *et al.*, 2015] employed a weighted binary cross-entropy loss function and random image duplication to address imbalanced data distribution. In attentionbased mechanisms, [Sarafianos et al., 2018] and [Liu et al., 2017] utilized visual attention, with [Sarafianos et al., 2018] aggregating attention masks and [Liu et al., 2017] applying multi-level fusion with visual semantic attributes. [Li et al., 2018a] explored pose information using the Spatial Transformer Network (STN) [Jaderberg et al., 2016]. In multiscale features aggregation, [Tan et al., 2020] proposed an end-to-end model with GCN-based modules, while [Tang et al., 2019] presented a framework with ALM and FPN modules. [Zhong et al., 2021] addressed distance-related drops with MSSC, incorporating non-local attention and long-range dependencies. Considering person attribute recognition as a multi-label classification problem, [Specker et al., 2023] introduced a simple and strong framework with a ConvNeXt backbone and enhancements like exponential moving averages, suitable batch sizes, label smoothing, dropout, and data augmentation.

Person attribute-based retrieval. The goal of person attribute-based retrieval is to align image embeddings and attribute descriptions in a joint cross-modal feature space, with numerous proposed approaches employing diverse techniques. These approaches can be classified into adversarial learning, zero-shot learning, and attention learning. [Yin et al., 2017] and [Cao et al., 2020] leveraged adversarial learning to enhance semantic consistency across modalities. While [Yin et al., 2017] used adversarial learning that enables query attributes and image features to match at both global and semantic levels, [Cao et al., 2020] utilized generative adversarial networks (GANs) that collaborates to mutually benefit each other for optimizing the cross-modal alignment on the common embedding space. For zero-shot learning, [Dong et al., 2019] and [Jia et al., 2021] introduced new perspectives of the person attribute retrieval task under the zeroshot learning setting. [Dong et al., 2019] presented a deep learning model named Attribute-Image Hierarchical Matching (AIHM), which is able to increase the reliability of matching text attribute descriptions under noisy surveillance with visual embeddings. In attention learning, [Li et al., 2017] introduced a new training strategy with multiple stages and a latent co-attention mechanism to efficiently alleviate incorrect textual and visual matching.

# 3 Methodology

## 3.1 Overview

In this section, we present in detail how the unified **CLEAR** network is designed for two tasks: 1) **person attribute recognition** and 2) **attribute-based person retrieval**. For the recognition task, given an image  $I \in \mathbb{R}^{H \times W \times 3}$ , the **CLEAR** network will produce the prediction  $\hat{\mathbf{y}} = \{\hat{y}_i\}_{i=1}^{N_{attr}}$ , where  $\hat{\mathbf{y}} \in \mathbb{R}^{\{0,1\}}$ , and *i* denotes the predicted *i*<sup>th</sup> attribute. For the retrieval task, **CLEAR** receives the query  $\mathbf{q} = \{q_i\}_{i=1}^{N_{attr}}$ , where  $\mathbf{q} \in \mathbb{R}^{\{0,1\}}$ , *i* denotes the *i*<sup>th</sup> attribute that needs to perform retrieval, and outputs a set of *k* person images  $\hat{\mathbf{I}} = \{I_i\}_{i=1}^k$  that have the same attributes as the query. **CLEAR** consists of sub-networks:  $f_{par}(\cdot, \theta_{par})$  and  $f_{ret}(\cdot, \theta_{ret})$ .

 $f_{par}(\cdot, \theta_{par})$  is the strong cross-transformers network used to solve the person attribute recognition task.  $f_{ret}(\cdot, \theta_{ret})$  is a very lightweight network attached to  $f_{par}(\cdot, \theta_{par})$  for training the attribute-based retrieval task. In this case,  $f_{par}(\cdot, \theta_{par})$  serves as the visual encoder, where  $\theta_{par}$  remains non-updated during training the retrieval task.

### **3.2** Cross-Transformers for attribute recognition

Transformer-style networks. Both SwinT and Vanilla ViT share learning behaviors, processing the input image as a sequence of patch tokens. ViT's core includes a multi-head self-attention (MSA) mechanism and feedforward neural networks (FFN), while SwinT uses multi-layer shifted windows (SW) self-attention to benefit multiple-layer perception (MLP). The key difference lies in self-attention computation; ViT processes non-overlapping fixed-size patches, while SwinT employs hierarchical representation with gradually merging neighboring patches. Herein, we observe that Vanilla ViT captures global-level long-range dependencies involving all tokens in self-attention. In contrast, SwinT focuses on local-level long-range dependencies, computing self-attention within local (shifted) windows. To leverage both dependencies, we design a strong cross-transformer backbone. In Figure 2, for a person image  $I \in \mathbb{R}^{3 \times H \times W}$ , the two-branch cross-transformers (we will denote as  $f_{par}$  in the context of retrieval task in below sections) process can be formulated as follows:

$$z_{v}^{(0)} = \mathcal{P}_{v}(I), z_{s}^{(0)} = \mathcal{P}_{s}(I),$$

$$z_{v}^{(i)} = \mathcal{F}_{v}^{(i)}(z_{v}^{(i-1)}), 1 \leq i \leq N_{v}$$

$$z_{s}^{(j)} = \mathcal{F}_{s}^{(j)}(CASA(z_{s}^{(j-1)})), 1 \leq j \leq N_{s}$$

$$\mathbf{z}_{s} = LN_{s}(SVCF(FC(Flatten(z_{s}^{(N_{s})})), z_{v}^{(N_{v})})),$$

$$\mathbf{z}_{v} = LN_{v}(VSCF(z_{v}^{(N_{v}), [CLS]}, z_{s}^{(N_{s})})),$$

$$\mathbf{z} = Mean(\mathbf{z}_{s}, \mathbf{z}_{v}),$$
(1)

Let  $\mathcal{P}_v$  and  $\mathcal{P}_s$  be patch embedding networks that process input image I into sequences of tokens  $z_v^{(0)} \in \mathbb{R}^{p_v^2 \times dim_{emb}^v}$  and  $z_s^{(0)} \in \mathbb{R}^{p_v^2 \times dim_{emb}^{s,0}}$ .  $\mathcal{F}_s^{(j)}$  represents the  $j^{th}$  Swin Transformer block with  $N_s^l$  layers, each containing (S)W-MSA and an MLP network, preceded by layer norm. A skip connection merges the input sequence with the (S)W-MSA-generated sequence before MLP. W-MSA and SW-MSA are interleaved.  $\mathcal{F}_v^{(i)}$  is the  $i^{th}$  Transformer block with layer normalization, MHSA, and a feedforward network. *Flatten* flattens output tokens from final SwinT layer into a vector, followed by FC projection to a lower dimension,  $dim_{emb}^v$  in  $\mathcal{F}_v$ . *CASA* is channel-aware self-attention, while SVCF and VSCF are cross self-attentions between Transformer branches, detailed in subsequent sections.  $LN_s$  and  $LN_v$  are independent normalization layers capturing different distributions from the two Transformer branches.

**Channel-aware self-attention.** The core of transformerstyle models lies in the (multi-head) self-attention mechanism [Vaswani *et al.*, 2017], forming connections among all patch tokens in the sequence  $\mathbf{z} = \{z_i\}_{i=1}^N$ . Matrices  $\mathbf{W}^q$ ,  $\mathbf{W}^k$ , and  $\mathbf{W}^v$  are applied to  $\mathbf{z}$  to produce query ( $\mathbf{q}$ ), key ( $\mathbf{k}$ ), and value ( $\mathbf{v}$ ) tokens. The attention weight matrix, computed by the scaled dot product between  $\mathbf{q}$  and  $\mathbf{v}$  followed by softmax, is denoted as att. This is then multiplied with v to highlight specific tokens.

Despite its spatial attention capabilities, self-attention does not inherently consider channel relationships, often leading to their oversight. To overcome this limitation, we introduce channel-aware self-attention (*CASA*) at the top of each SwinT block. Given the output  $z_s^i \in \mathbb{R}^{dim_{emb}^{s,i} \times h^{(i)} \times w^{(i)}}$  at the *i*<sup>th</sup> SwinT block,  $dim_{emb}^{s,i}$  represents the embedding size at *i*<sup>th</sup> SwinT block, *CASA* is defined as an operation, denoted as (*CASA*(·)), involving the following steps:

$$\begin{aligned} z_{s}^{i,T} &= \operatorname{Transpose}(\operatorname{Group}(z_{s}^{i})), z_{s}^{i,T} \in \mathbb{R}^{(h^{(i)}w^{(i)}) \times dim_{ent}^{s}}, \\ \mathbf{q}^{i} &= z_{s}^{i,T} \odot \mathbf{W}^{q,i}, \mathbf{k}^{i} = z_{s}^{i,T} \odot \mathbf{W}^{k,i}, \mathbf{v}^{i} = z_{s}^{i,T} \odot \mathbf{W}^{v,i}, \\ \text{where } \mathbf{W}^{\cdot,i} \in \mathbb{R}^{h^{(i)}w^{(i)} \times h^{(i)}w^{(i)}}, \\ att &= \operatorname{softmax}\left(\frac{\mathbf{q}^{i}\mathbf{k}^{i^{T}}}{\sqrt{d_{k}}}\right), att \in \mathbb{R}^{h^{(i)}w^{(i)} \times h^{(i)}w^{(i)}}, \\ z_{s}^{i,sb,T} &= z_{s}^{i,T} + att \odot z_{s}^{i,T}, \\ z_{s}^{i,sb} &= \operatorname{Ungroup}(\operatorname{Transpose}(z_{s}^{i,sb,T})), \\ z_{s}^{i,sb} \in \mathbb{R}^{dim \times h^{(i)} \times w^{(i)}}, \\ z_{s}^{i+1} &= \mathcal{F}_{s}^{(i)}(z_{s}^{i,sb}), \end{aligned}$$
(2)

where  $z_s^{i,T}$  denotes the transpose matrix of  $\operatorname{Group}(z_s^i)$ , with the group of spatial resolutions  $(h^{(i)} \times w^{(i)})$  considered as rows of the matrix. Subsequently, we compute the channelaware attention weight matrix *att* to identify crucial features, based on the spatial tokens. Finally, *att* is multiplied with the transpose matrix  $z_s^{i,T}$  along with the skip connection, resulting in  $z_s^{i,sb,T}$ . This is then rearranged to  $z_s^{i,sb}$ , which represents the input to the *i*<sup>th</sup> SwinT block  $\mathcal{F}_s^{(i)}$ . **Cross-fused self-attention.** At the top of the two network

**Cross-fused self-attention.** At the top of the two network branches, we obtain feature vectors  $\mathbf{z}^s \in \mathbb{R}^{dim_{emb}^{s,N_s}}$  and  $\mathbf{z}^v \in \mathbb{R}^{dim_{emb}^v}$ , along with sequences of tokens  $z_s^{(N_s)} \in \mathbb{R}^{dim_{emb}^{s,N_s} \times h^{(N_s)} \times w^{(N_s)}}$  and  $z_v^{(N_v)} \in \mathbb{R}^{N_v^{tok} \times dim_{emb}^v}$ ,  $N_v^{tok}$ is the number of tokens in Vanilla ViT. These represent the SwinT feature vector compressed by *Flatten* followed by an *FC* layer, the [CLS] token from Vanilla ViT, respectively.

Although concatenating  $\mathbf{z}^s$  and  $\mathbf{z}^v$  demonstrates effectiveness, it underutilizes  $z_v^{(N_v)}$  and  $z_s^{(N_s)}$ , which contain valuable features. Given  $\mathbf{z}^s$  and  $z_v^{(N_v)}$ , we design cross-attention, inspired by [Chen *et al.*, 2021a], as follows:

$$\mathbf{z}^{s,a} = \mathbf{z}^{s} \odot \mathbf{W}^{a,1}, \mathbf{W}^{a,1} \in \mathbb{R}^{dim \times dim}$$

$$\mathbf{z}^{s,c} = \text{Concatenate}(\mathbf{z}^{s,a}, z_{v}^{(N_{v})}), \mathbf{z}^{s,c} \in \mathbb{R}^{(h_{v}w_{v}+1) \times dim}$$

$$\mathbf{q} = \mathbf{z}^{s,a} \odot \mathbf{W}^{q}, \mathbf{k} = \mathbf{z}^{s,c} \odot \mathbf{W}^{k}, \mathbf{v} = \mathbf{z}^{s,c} \odot \mathbf{W}^{v}, \qquad (3)$$

$$att = \text{softmax}(\frac{\mathbf{q}\mathbf{k}^{T}}{\sqrt{d_{k}}}), att \in \mathbb{R}^{1 \times (h_{v}w_{v}+1)},$$

$$\mathbf{z}^{s'} = (\mathbf{z}^{s,c} + \mathbf{z}^{s,c} \odot att) \odot \mathbf{W}^{a,2}, \mathbf{W}^{a,2} \in \mathbb{R}^{dim \times dim},$$

where  $\mathbf{W}^{a,1}$  and  $\mathbf{W}^{a,2}$  denotes the projection matrices for dimension alignment.  $\mathbf{z}^{s,a}$  denotes aligned token features, and  $\mathbf{z}^{s,c}$  represents the concatenation of  $\mathbf{z}^{s,a}$  and  $z_v^{(N_v)}$ . This approach allows a single token from SwinT to compute selfattention with a sequence of tokens from Vanilla ViT, producing attention weights  $att \in \mathbb{R}^{1 \times (h_v w_v + 1)}$ . This method, called the  $SVCF(\cdot)$  operation, makes a token aware of other sequences, compressing knowledge across channels and explaining how  $\mathbf{z}^s$  becomes aware of  $z_v^{(N_v)}$ . The  $VSCF(\cdot)$ 

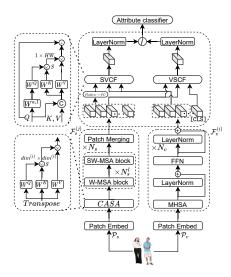


Figure 2: Cross-Transformers backbone  $(f_{par})$  for person attribute recognition.

operation is applied for  $\mathbf{z}^v$  to be aware of  $z_s^{(N_s)}$ . However,  $z_s^{(N_s)} \in \mathbb{R}^{\dim \times h^{(N_s)} \times w^{(N_s)}}$  is initially in tensor form, requiring grouping of spatial resolutions as a token sequence for cross-fusion with  $\mathbf{z}^v$  through a cross-attention mechanism.

**Independent Layer Normalization.** Utilizing two transformer-style networks with distinct perspectives, we introduce independent layer normalizations before fusion, tailored for representations  $\mathbf{z}^{s'}$  and  $\mathbf{z}^{v'}$ . This is expressed as:

$$\mathbf{M}^{s} = LN_{s}(\mathbf{z}^{s'}; \alpha_{s}, \beta_{s}), \mathbf{M}^{v} = LN_{v}(\mathbf{z}^{v'}; \alpha_{v}, \beta_{v}), \quad (4)$$

where  $LN_s$  and  $LN_v$  are layer normalizations for output from  $\mathcal{F}_s$  i.e.,  $\mathbf{z}^{s'}$  and output from  $\mathcal{F}_v$ , i.e.,  $\mathbf{z}^{v'}$ . Learnable scale and shift parameters,  $\alpha_s$ ,  $\beta_s$ ,  $\alpha_v$ , and  $\beta_v$ , are applied to the affine feature values.

We then concatenate the normalized representations, pass them through a fully-connected layer, and obtain  $N_{attr}$ dimensional logits. Finally, applying the  $\sigma(\cdot)$  function yields the final output for multi-label classification:

$$\mathbf{M}^{sv} = FC(Concat(\mathbf{M}^{s}, \mathbf{M}^{v})), \hat{\mathbf{y}} = \sigma(\mathbf{M}^{sv}).$$
(5)

**Loss function.** To facilitate multi-label classification, we employ the binary cross-entropy (BCE) loss function for supervised learning. Considering  $\hat{\mathbf{y}} \in \mathbb{R}^{N_{attr}}$  as the output from the  $\sigma(\cdot)$  function and  $\mathbf{y} = \{y_i\}_{i=1}^{N_{attr}} \in \mathbb{R}^{N_{attr}}$  as the one-hot encoding ground-truth, where  $y_i \in \{0, 1\}$ , the binary cross-entropy loss function is defined as follows:

$$\mathcal{L}_{BCE}(\hat{\mathbf{y}}, \mathbf{y}) = -\left[\mathbf{y}\log(\hat{\mathbf{y}}) + (1 - \mathbf{y})\log(1 - \hat{\mathbf{y}})\right].$$
 (6)

### 3.3 Language-based margin learning for retrieval

**Soft-hard embedding queries.** Given query attributes  $\mathbf{q} = \{q_i\}_{i=1}^{N_{attr}}$ , where  $q_i$  is *i*<sup>th</sup> attribute in word form, we construct the soft pseudo description having fixed  $N_w$  as follows:

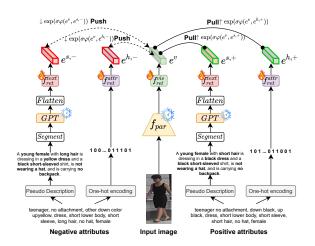


Figure 3: Margin learning with pseudo description (*soft embedding query*) and hard binary attribute (*hard embedding query*).

where a set of [TAG] is filled out based on set of query attributes q. Some tags/auxiliary terms are underlined, indicating differences in query attributes between datasets. In these cases, we simply add or remove these tags/terms to adapt the datasets for training/evaluation. Figure 3 illustrates how the pseudo-description is constructed from attributes. Herein, for discrete binary attributes, auxiliary terms (i.e., with,"hair," "dressing," "carrying") are utilized. We believe that these terms effectively connect attributes together, forming a meaningful description. Next, we tokenize the sentence into a set of words  $\mathbf{w} = \{w_i\}_{i=1}^{N_w}$  and leverage a strong pre-trained language model to transfer it to the embedding space. This results in a sequence of embedding vectors  $\{s_i\}_{i=1}^{N_w}$ , where  $s_i \in \mathbb{R}^{dim_w}$  and  $dim_w$  is dimension size. To represent the sequence of embedding vectors as a unique embedding vector, we flatten all  $e_i$  as one single  $N_w \times dim_w$ -dimensional vector:  $\mathbf{s} = \text{Flatten}(\{s_i\}_{i=1}^{N_w})$ , where  $\mathbf{s} \in \mathbb{R}^{(N_w \times dim_w)}$ . Because s is built based on a pseudo caption constructed by using auxiliary terms which are described in (7), we refer it as soft embedding query.

Besides, while s is a strong, meaningful embedding vector inspired by natural language linking, discrete one-hot encoded binary attributes  $\mathbf{h} = \{h_i\}_{i=1}^{N_{attr}}, h_i \in \mathbb{R}^{\{0,1\}}$  still provide useful information in the embedding space. Hence, we also leverage query attributes in binary form to enrich the final query embedding vector, facilitating improved search performance. We refer to binary attribute query as *hard embedding query*.

**Margin learning strategy.** Given the trained Crosstransformers backbone  $f_{par}$ , to adapt to the retrieval task, we only introduce lightweight, learnable adapters  $f_{ret}^{vis}$ ,  $f_{ret}^{text}$ , and  $f_{ret}^{attr}$  to produce embeddings for person images, pseudo descriptions, and binary query attributes, respectively. All

of adapters has the same architecture which is a stack of three linear projections, and each followed by ReLU activation, except for the last projection, to produce encoded embedding vector.  $f_{ret}^{vis}$  produces the encoded vector has embedding size of  $dim_{emb}^{vis}$ , while  $f_{ret}^{attr}$  and  $f_{ret}^{text}$  produces the encoded vectors have embeding size of  $dim_{emb}^{query}$ , where  $dim_{emb}^{query} = dim_{emb}^{vis}/2$ . Note that  $f_{par}$  is frozen during margin learning. Following [Deng et al., 2019; Jeong et al., 2021], the objective of margin learning is to pull embeddings of person images toward their corresponding attribute embeddings and push them away from other attribute embeddings. Given two set of embeddings f and g that need to be performed margin learning, we adopt the margin loss introduced in [Deng et al., 2019]:

$$\mathcal{L}_{MA} = -\log\left(\frac{\exp(\sigma\varphi(\mathbf{f},\mathbf{g}^{+}))}{\exp(\sigma\varphi(\mathbf{f},\mathbf{g}^{+})) + \sum_{\mathbf{g}^{-}}\exp(\sigma\varphi(\mathbf{f},\mathbf{g}^{-}))}\right), \quad (8)$$
$$\varphi(\cdot, \cdot) = \sigma\cos\left(\alpha(\mathbf{f},\mathbf{g}) + \gamma\right),$$

where  $g^+$  represents attribute embeddings of corresponding person embeddings f that need to be pulled towards each other.  $g^-$  represents the set of other attribute embeddings that will be learned to push away from **f**.  $\varphi$  denotes the variant of the cosine similarity function between the sets of embeddings f and g, which includes the scale factor  $\sigma$  and the modality margin factor  $\gamma$ .  $\alpha$  denotes the angle formed by two embeddings. Given the set of person images  $\mathbf{I} = \{I\}_{i=1}^{N_i}$ , the set of *hard query embedding* vectors  $\mathbf{H} = \{\mathbf{h}_i\}_{i=1}^{N_q}$ , and the set of *soft query embedding* vectors  $\mathbf{S} = {\{\mathbf{s}_i\}}_{i=1}^{N_q}$ , learnable adapter  $f_{ret}^{vis}$  (following the frozen cross-transformers backbone f par) is used to extract a visual-encoded person embedding with an embedding size of  $dim_{emb}^{vis}$ . In addition,  $f_{ret}^{text}$  and  $f_{ret}^{attr}$  are utilized to extract sets of encoded embedding vectors for soft query embedding and hard query embedding, respectively, both with an embedding size of  $dim_{emb}^{query}$ 

$$\mathbf{E}^{v} = f_{ret}^{vis}(f_{par}(\mathbf{I})), \mathbf{E}^{h} = f_{ret}^{attr}(\mathbf{H}), \mathbf{E}^{s} = f_{ret}^{text}(\mathbf{S}),$$
(9)

where  $\mathbf{E}^{p}$ ,  $\mathbf{E}^{h}$  and  $\mathbf{E}^{s}$  are sets of encoded embeddings for sets of person images, hard query embeddings and soft query embeddings, respectively. Then, margin learning is performed for two pairs  $\langle \mathbf{E}^p, \mathbf{E}^h \rangle$  and  $\langle \mathbf{E}^p, \mathbf{E}^s \rangle$ :

$$\mathcal{L}_{total} = \beta_1 \mathcal{L}_{MA}(\mathbf{E}^p, \mathbf{E}^h) + \beta_2 \mathcal{L}_{MA}(\mathbf{E}^p, \mathbf{E}^s), \quad (10)$$

where  $\beta_1$  and  $\beta_2$  represent the weights for two loss terms. After training,  $\mathbf{E}^h \in \mathbb{R}^{N_q \times dim_{emb}^{query}}$  and  $\mathbf{E}^s$  $\in$  $\mathbb{R}^{N_q \times dim_{emb}^{query}}$  are concatenated, and similarity scores are computed with  $\mathbf{E}^{v}$ . The retrieval results are then sorted by the order of their score values.

#### **Experimental Results** 4

#### Dataset and evaluation protocol 4.1

To evaluate CLEAR for both tasks, we utilize five widely-used benchmarks: PA100K [Liu et al., 2017], PETA [Deng et al.,

Datasets	РЕТА	Market-1501	PA100K	RAPv2		R2024 icial test)	
# Attribute # Group	65 17	27 10	26 15	72 16	4	~	
# Train person category # Train image	5858 15067	508 12936	2020 80000	67943	52 976		
# Test person category # Unseen category # Test image	1552 1242 3933	484 315 16483	849 168 10000	- 16985	2738* 799* 33407*	351 151 28095	

\* Statistics for UPAR2024 dev-test.

Table 1: Statistics of five benchmarks.

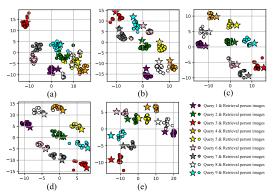


Figure 4: t-SNE visualization for ten randomly chosen queries, with each query accompanied by its corresponding set of 20 person images. \* denotes query representations. o denotes person image representations. (a) ASMR (b) Hard Binary Attribute (HA). (c) Attribute Word (W). (d) Soft Pseudo Caption (SP). (e) Soft + Hard Query (Ours).

2014], RAPv2 [Li et al., 2018b], Market-1501 [Lin et al., 2019], and UPAR2024 [Cormier et al., 2024], whose statistics are reported in Table 1. For person attribute recognition, all five benchmarks are used. For the person retrieval task, only PA100K, Market-1501, PETA, and UPAR2024 are used. For UPAR2024, we evaluate performances in both recognition and retrieval tasks on the development test (dev-test) provided by the UPAR2024 challenge, for which annotations are available. For the retrieval task, we additionally report the results of our CLEAR on an official test set of the UPAR2024 challenge. It is worth noting that Market-1501 is the most widely used for the retrieval task, which mainly demonstrates the superior performance of CLEAR against other competitors.

Regarding evaluation metrics, we use mean accuracy (mA) and F1 score for person attribute recognition. For attributebased person retrieval, mean average precision (mAP) and Rank-1 accuracy (R-1) are used. For ablation studies, R-5 and R-10 are additionally reported.

### **4.2 Implemental Details**

For both tasks, we use input images with a size of  $256 \times 128$ . In the cross-transformers backbone  $(f^{par})$ , for  $\mathcal{F}_s$ , we employ patch embedding to process the input person image into a sequence of tokens with a patch size of 4 (kernel size =4, stride = 4), resulting in  $64 \times 32 = 2048$  tokens. Following this, we use  $N_s = 4$  Swin Transformer blocks, where the embedding sizes  $dim_{emb}^{s}$  and number of layers are set as [128, 256, 512, 1024] and [2, 2, 6, 2], respectively. The window size in the (shifted) window multi-head selfattention is set to 12. For  $\mathcal{F}_v$ , we utilize patch embedding

nception	mA	F1	mA	F1	mA	F1	mA	F1	mA	<b>F1</b>
1	80.7						1111 1	11	IIIA	F1
	00.7	86.5	86.3	86.9	78.2	77.3	78.0	84.9	82.6	85.5
Net50	79.0	86.8	83.6	86.2	-	-	_	-	_	_
Net50	82.1	86.8	80.8	87.4	80.2	79.1	78.8	83.0	<b>84.1</b> *	85.7*
Net50	81.3	87.0	86.5	87.3	-	-	_	-	_	_
Net50	82.3	87.6	87.0	87.5	-	-	_	-	_	_
Net50	84.0	86.3	81.6	88.1	77.4	78.5	76.5	83.6	82.3*	86.4*
Net50	83.5	88.1	87.1	86.0	81.0	79.1	_	-	_	_
Net50	82.2	88.5	87.1	87.7	78.8	80.0	79.5	85.4	_	_
NeXt-B	84.8	90.2	88.4	<b>89.9</b>	79.9	81.0	81.5	<b>87.6</b>	-	-
ansformers	87.2	91.0	88.2	<b>89.8</b>	81.6	81.2	83.0	87.9	85.9	90.0
	Net50 Net50 Net50 Net50 Net50 Net50 NeXt-B	Net50         81.3           Net50         82.3           Net50         82.3           Net50         83.5           Net50         82.2           NeXt-B         84.8           ansformers         87.2	Net50         81.3         87.0           Net50         82.3         87.6           Net50         84.0         86.3           Net50         83.5         88.1           Net50         82.2         88.5           NeXt-B         84.8         90.2           ansformers         87.2         91.0	Net50         81.3         87.0         86.5           Net50         82.3         87.6         87.0           Net50         84.0         86.3         81.6           Net50         83.5         88.1         87.1           Net50         82.2         88.5         87.1           Net50         84.8         90.2         88.4           ansformers         87.2         91.0         88.2	Net50         81.3         87.0         86.5         87.3           Net50         82.3         87.6         87.0         87.5           Net50         84.0         86.3         81.6         88.1           Net50         83.5         88.1         87.1         86.0           Net50         82.2         88.5         87.1         87.7           Net50         82.2         88.5         87.1         87.7           Net50         82.2         88.5         87.1         87.7           Next-B         84.8         90.2         88.4         89.9           ansformers         87.2         91.0         88.2         89.8	Net50         81.3         87.0         86.5         87.3         -           Net50         82.3         87.6         87.0         87.5         -           Net50         84.0         86.3         81.6         88.1         77.4           Net50         82.2         88.1         87.1         86.0         81.0           Net50         82.2         88.5         87.1         87.7         78.8           Next-B         84.8         90.2         88.4         89.9         79.9           ansformers         87.2         91.0         88.2         89.8         81.6	Net50         81.3         87.0         86.5         87.3         -         -           Net50         82.3         87.6         87.0         87.5         -         -         -           Net50         84.0         86.3         81.6         88.1         77.4         78.5           Net50         83.5         88.1         87.1         86.0         81.0         79.1           Net50         82.2         88.5         87.1         87.7         78.8         80.0           NeXt-B         84.8         90.2         88.4         89.9         79.9         81.0           ansformers         87.2         91.0         88.2         89.8         81.6         81.2	Net50         81.3         87.0         86.5         87.3         -         -         -           Net50         82.3         87.6         87.0         87.5         -         -         -           Net50         82.3         87.6         87.0         87.5         -         -         -           Net50         84.0         86.3         81.6         88.1         77.4         78.5         76.5           Net50         83.5         88.1         87.1         86.0         81.0         79.1         -           Net50         82.2         88.5         87.1         87.7         78.8         80.0         79.5           NeXt-B         84.8         90.2         88.4         89.9         79.9         81.0         81.5           ansformers         87.2         91.0         88.2         89.8         81.6         81.2         83.0	Net50         81.3         87.0         86.5         87.3         -         Nt         S	Net50         81.3         87.0         86.5         87.3         -         3.5

Table 2: Comparison of **CLEAR** with other state-of-the-art models on the PA100K, PETA, RAPv2, Market-1501 and UPAR2024-dev test for person attribute recognition task.



Figure 5: Top five retrieval results of ASMR and CLEAR (ours).

to process the input person image into a sequence, with a patch size of 14 (kernel size = 14, stride = 14), resulting in  $18 \times 9 = 162$  tokens. Subsequently,  $N_v = 12$  Vanilla Transformer blocks are employed, with the embedding size set to  $dim_{emb}^v = 1024$ . Regarding  $SVCF(\cdot)$  and  $VSCF(\cdot)$  for cross-fusion, which are multi-head self-attention layers, we use an embedding size of 768. For the retrieval task, we employ GPT [Radford *et al.*, 2018] to obtain a soft embedding query for pseudo-description before it is encoded by  $f_{ret}^{text}$ . For two loss weights mentioned in Eq. (10), we set  $\beta_1 = 0.3$ , and  $\beta_1 = 0.7$  to encourage the contribution of soft embedding query through backward process. The implementation is done using the PyTorch library and trained using  $1 \times \text{NVIDIA}$  GeForce RTX 4090.

### 4.3 Comparison with the State-of-the-Art

Person attribute recognition. In Table 2, CLEAR's performance on the PAR problem is highlighted. Our strong crosstransformer network excels at leveraging global and locallevel long-range dependencies, outperforming other ResNetbased networks without human-specific modules. Notably, for PA100K and Market-1501 datasets, we surpass the UPAR model by +2.4/+0.8 and +1.5/+0.3 in mA/F1, respectively. In RAPv2, disentangled attribute feature learning helps CLEAR outperform UPAR by +0.6/+2.1 in mA/F1. For PETA, the cross-transformer network competes closely with UPAR, with only a slight difference of -0.2/-0.1 in mA/F1. On the UPAR2024 dataset, CLEAR surpasses MSCC and Strong Baseline by +1.8/+4.3 and +3.6/+3.6 in mA/F1, respectively. Attribute-based person retrieval. For attribute-based person retrieval, we conducted a comparative analysis of the **CLEAR** model against two adversarial learning methods, i.e.

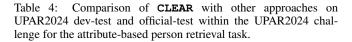
Methods	PETA		PA100K		Market-1501	
	R-1	mAP	R-1	mAP	R-1	mAP
CMCE (ICCV'17) [Li et al., 2017]	31.7	26.2	25.8	13.1	35.0	22.8
AAIPR [Yin et al., 2017]	39.0	27.9	-	-	40.3	20.7
AIHM (ICCV'19) [Dong et al., 2019]	-	-	31.3	17.0	43.3	24.3
SAL (ECCV'20) [Cao et al., 2020]	39.5*	36.9*	-	-	49.0	29.8
ASMR (ICCV'21) [Jeong et al., 2021]	$24.0^{*}$	26.7*	31.9	20.6	49.6	31.0
Strong baseline [Jia et al., 2021]	-	-	31.1	23.8	39.5	23.8
UPAR (WACV'23) [Specker et al., 2023]	-	-	39.5	30.5	55.4	40.6
CLEAR (ours)	48.3	51.8	46.6	35.9	56.8	43.1

\* Results are obtained by re-implementing the original source codes

Table 3: Comparison of **CLEAR** with other state-of-the-art models on the PA100K, PETA, Market-1501 for attribute-based person re-trieval task.

Method	UPAF dev-		UPAR20 official-t		
	R-1	mAP	R-1	mAP	
#1 solution	-	-	20.7	7.4	
#2 solution	-	-	16.1	6.7	
#3 solution	-	-	16.1	6.8	
ASMR	<b>27.0</b> *	<b>19.4</b> *	16.8*	5.3*	
SAL	23.0*	16.3*	13.4*	3.8*	
UPAR	-	-	26.2	13.4	
CLEAR (ours)	39.2	32.8	29.1	14.8	

\* Results are obtained by re-implementing the original source codes



AAIPR [Yin et al., 2017] and SAL [Cao et al., 2020], two zero-shot learning approaches, including AIHM [Dong et al., 2019] and Strong baseline [Jia et al., 2021], an attention learning technique CMCE [Li et al., 2017], as well as simple yet strong frameworks such as ASMR [Jeong et al., 2021], and UPAR [Specker et al., 2023]. Among the four benchmarks, Market-1501 is the most widely used, and we directly compared our results with those reported in the original studies. In the case of the PETA dataset, there were discrepancies in the statistics between our study and the SAL and ASMR studies. Consequently, we re-implemented these two methods to ensure a fair comparison. For the UPAR2024 dataset, a new dataset incorporating Market-1501, PETA, and PA100K with new annotations, we implemented two SAL and ASMR methods for comparison with CLEAR. As shown in Table 3, among the comparative methods, the UPAR model emerged as the most competitive against CLEAR. It utilizes

Method	1	PA100F	K	UPAR2024			
	Avg	mA	F1	Avg	mA	F1	
$\mathcal{F}^{(v)}$	87.9	85.2	<b>90.7</b>	87.6	85.8	89.4	
$\mathcal{F}^{(s)}$	85.7	82.6	88.8	86.3	84.3	88.2	
$\mathcal{F}^{(s),CASA}$	85.9	83.3	88.6	86.5	84.9	88.1	
$\mathcal{F}^{(v)} \oplus \mathcal{F}^{(s),CASA}$	87.8	85.4	90.3	87.7	85.6	<b>89.8</b>	
$\mathcal{F}^{(v)} \chi \mathcal{F}^{(s),CASA}$	89.1	87.2	91.0	87.9	85.9	90.0	

Table 5: Ablation study on PA100K test set and UPAR2024 dev-test for person attribute recognition task.

ConvNeXt-base as a backbone with an efficient training strategy. In the case of Market-1501, we achieved a state-of-theart result, surpassing the strong UPAR model by margins of 1.4 and 2.5 in terms of R-1 and mAP, respectively. For PA100K, our results significantly outperformed UPAR with improvements of 7.1 and 5.4 in terms of R-1 and mAP, respectively. Regarding PETA and UPAR2024 dev-test, since UPAR is not implemented on these two datasets, and its source code is unavailable, we compared CLEAR to the most recent SAL and ASMR models. For PETA, our performance was superior to SAL, with improvements of 8.8 and 14.9 in terms of R-1 and mAP, respectively. The results of the UPAR2024 dev-test and official test are reported in Table 4. For the UPAR2024 dev-test, we surpass the ASMR by a large margin of +12.2/+13.4 in R-1/mAP. In the UPAR2024 official test, we compare our performance with the top-3 competitors of the challenge and the official baseline (UPAR) [Cormier et al., 2024]. During the challenge, no teams outperform the official baseline on the large-scale, challenging UPAR2024 official test set. In contrast, CLEAR surpasses UPAR by +2.9/+1.4 in R-1/mAP, achieving state-of-the-art on this challenging test set.

### 4.4 Ablation study

Effect of channel-aware & cross-fused self-attention mod**ules.** We conducted a five-setting ablation study: 1)  $\mathcal{F}^{(v)}$ : Vanilla ViT; 2)  $\mathcal{F}^{(s)}$ : SwinT; 3)  $\mathcal{F}^{(s),CASA}$ : SwinT with CASA on each block; 4)  $\mathcal{F}^{(v)} \oplus \mathcal{F}^{(s),CASA}$ : concatenation of  $\mathcal{F}^{(v)}$  and  $\mathcal{F}^{(s),CASA}$ ; and 5)  $\mathcal{F}^{(v)}\chi\mathcal{F}^{(s),CASA}$ , i.e., cross-transformers backbone. Comparing  $\mathcal{F}^{(v)}$  and  $\mathcal{F}^{(s)}$ on PA100K and UPAR2024, Vanilla ViT excels in capturing global information for multi-class classification, while SwinT's focus on localized features may limit attention. Integrating CASA in  $\mathcal{F}^{(s),CASA}$  enhances SwinT's performance, with Table 5 showing a +0.7 increase in mA and a slight F1 drop. Concatenating  $\mathcal{F}^{(s),CASA}$  and  $\mathcal{F}^{(v)}$  yields marginal improvements. Employing cross-fusion before concatenation achieves significant enhancements, with best results of 89.1% and 87.9% for PA100K and UPAR2024 dev-test, respectively. Effect of pseudo description. To evaluate our approach, combining pseudo-descriptions from query attributes (soft embedding) and binary attributes (hard embedding), we explore three settings: 1) using only binary attribute queries (HA); 2) using word embeddings of attribute words as queries (W); and 3) relying solely on pseudo-descriptions (soft embedding). Conducted on PA100K and Market-1501, the ablation study results are summarized in Table 5. Hard embedding queries yield modest results, scoring 53.7, 70.0, and

1	Setting Dataset	HA	w	SP	R-1	R-5	mAP
01	ResNet-50	<ul> <li>✓</li> </ul>	X	X	39.0	58.5	27.8
Market-1501	Cross-Trans (ours)	✓ × ×	× ✓ × ×	× × ✓	53.7 55.8 56.6 56.8	70.0 72.5 71.9 73.3	41.1 43.9 44.0 43.1
	ResNet-50	1	X	X	24.1	41.8	15.1
PA100K	Cross-Trans (ours)	✓ × ×	× ✓ × ×	× × ✓	43.1 44.3 44.9 46.6	<b>64.4</b> <b>64.4</b> 64.1 <b>65.0</b>	34.3 35.1 <b>35.2</b> <b>35.9</b>

Table 6: Impact of three types of query forms: hard binary attribute (**HA**), soft pseudo-description (**SP**), and word embedding for attributes (**W**) on Market-1501, PA100K datasets

	Dataset	M	arket-1	501	]	PA1001	K
Size		R-1	R-5	mAP	R-1	R-5	mAP
64		52.1	69.2	38.2 41.1 <b>43.0</b>	42.3	62.5	33.1
128		53.7	70.0	41.1	43.1	64.4	34.3
256		55.9	71.9	43.0	44.1	65.0	35.5

Table 7: Impact of embedding sizes for person retrieval task on Market-1501 and PA100K datasets.

41.1 for R-1, R-5, and mAP, respectively. Word embeddings improve performance, achieving the second-best R-5 (72.5) and mAP (43.9). Soft embedding queries yield the best mAP (44.0) and the second-best R-1 (56.6). Combining soft and hard embedding queries (HA+SP) achieves the best R-1 (56.8) and R-5 (73.3). For PA100K, HA+SP significantly outperforms HA in R-1 (46.6), R-5 (65.0), and mAP (35.9). Interestingly, HA+SP shows a notable R-1 improvement of 1.7 on PA100K but only a marginal 0.2 on Market-1501.

Effect of embedding dimension size for retrieval. We also explore the effects of the embedding size of encoded feature vectors produced by  $f_{ret}^{attr}$ . In this ablation study, we consider the hard embedding query. As shown in Table 6, the results indicate that a larger embedding size leads to better performance. This can be explained by the fact that a higher embedding size provides more information for the retrieval task.

## 4.5 Quanlitative Results

To showcase the retrieval task's success with our **CLEAR** model, we present t-SNE visualizations in Figure 4 for ablation settings. Each of the ten queries displays 20 person representations, highlighting that using attribute words or pseudo captions for margin learning enhances the separation of embedding vectors. In Figure 5, we compare the top-5 retrieval results of **CLEAR** and ASMR. While ASMR exhibits some confusion between genders with similar attributes, **CLEAR** produces more accurate results, closely matching the given queries.

# 5 Conclusion

In this study, we present **CLEAR**, a unified model for two human-centric tasks: person attribute recognition and attribute-based person retrieval. The proposed **CLEAR** model includes a robust cross-transformers backbone, exploiting global-level and local-level long-range dependencies that facilitate improved person attribute recognition. A simple yet effective strategy is introduced to adapt to the retrieval task, incorporating concepts such as a combination of a soft embedding query and a hard embedding query. Subsequently, an efficient margin learning strategy helps the unified model obtain superior results in the retrieval task. Experiments on commonly-used datasets show that our **CLEAR** model achieves state-of-the-art performance on both tasks, significantly advancing the benchmarks for the retrieval task.

## References

- [Cao et al., 2020] Yu-Tong Cao, Jingya Wang, and Dacheng Tao. Symbiotic adversarial learning for attribute-based person search. In Computer Vision–ECCV 2020: 16th European Conference, Glasgow, UK, August 23–28, 2020, Proceedings, Part XIV 16, pages 230–247. Springer, 2020.
- [Chen et al., 2021a] Chun-Fu Richard Chen, Quanfu Fan, and Rameswar Panda. Crossvit: Cross-attention multiscale vision transformer for image classification. In Proceedings of the IEEE/CVF international conference on computer vision, pages 357–366, 2021.
- [Chen *et al.*, 2021b] Ming Chen, Guijin Wang, Jing-Hao Xue, Zijian Ding, and Li Sun. Enhance via decoupling: Improving multi-label classifiers with variational feature augmentation. In 2021 IEEE International Conference on Image Processing (ICIP), pages 1329–1333. Institute of Electrical and Electronics Engineers (IEEE), 2021.
- [Cormier *et al.*, 2023] Mickael Cormier, Andreas Specker, Julio Junior, CS Jacques, Lucas Florin, Jürgen Metzler, Thomas B Moeslund, Kamal Nasrollahi, Sergio Escalera, and Jürgen Beyerer. Upar challenge: Pedestrian attribute recognition and attribute-based person retrieval–dataset, design, and results. In *Proceedings of the IEEE/CVF Winter Conference on Applications of Computer Vision*, pages 166–175, 2023.
- [Cormier et al., 2024] Mickael Cormier, Andreas Specker, Julio Junior, CS Jacques, Lennart Moritz, Jürgen Metzler, Thomas B Moeslund, Kamal Nasrollahi, Sergio Escalera, and Jürgen Beyerer. Upar challenge 2024: Pedestrian attribute recognition and attribute-based person retrieval-dataset, design, and results. In Proceedings of the IEEE/CVF Winter Conference on Applications of Computer Vision, pages 359–367, 2024.
- [Deng et al., 2014] Yubin Deng, Ping Luo, Chen Change Loy, and Xiaoou Tang. Pedestrian attribute recognition at far distance. In Proceedings of the 22nd ACM international conference on Multimedia, pages 789–792, 2014.
- [Deng et al., 2019] Jiankang Deng, Jia Guo, Niannan Xue, and Stefanos Zafeiriou. Arcface: Additive angular margin loss for deep face recognition. In *Proceedings of the IEEE/CVF conference on computer vision and pattern recognition*, pages 4690–4699, 2019.
- [Dong et al., 2019] Qi Dong, Shaogang Gong, and Xiatian Zhu. Person search by text attribute query as zero-shot learning. In Proceedings of the IEEE/CVF International Conference on Computer Vision, pages 3652–3661, 2019.

- [Dosovitskiy *et al.*, 2020] Alexey Dosovitskiy, Lucas Beyer, Alexander Kolesnikov, Dirk Weissenborn, Xiaohua Zhai, Thomas Unterthiner, Mostafa Dehghani, Matthias Minderer, Georg Heigold, Sylvain Gelly, et al. An image is worth 16x16 words: Transformers for image recognition at scale. *arXiv preprint arXiv:2010.11929*, 2020.
- [Guo et al., 2019] Hao Guo, Kang Zheng, Xiaochuan Fan, Hongkai Yu, and Song Wang. Visual attention consistency under image transforms for multi-label image classification. In Proceedings of the IEEE/CVF conference on computer vision and pattern recognition, pages 729–739, 2019.
- [Jaderberg *et al.*, 2016] Max Jaderberg, Karen Simonyan, Andrew Zisserman, and Koray Kavukcuoglu. Spatial transformer networks, 2016.
- [Jeong et al., 2021] Boseung Jeong, Jicheol Park, and Suha Kwak. Asmr: Learning attribute-based person search with adaptive semantic margin regularizer. In *Proceedings of the IEEE/CVF International Conference on Computer Vision*, pages 12016–12025, 2021.
- [Jia *et al.*, 2021] Jian Jia, Houjing Huang, Xiaotang Chen, and Kaiqi Huang. Rethinking of pedestrian attribute recognition: A reliable evaluation under zero-shot pedestrian identity setting. *arXiv preprint arXiv:2107.03576*, 2021.
- [Jia et al., 2022] Jian Jia, Naiyu Gao, Fei He, Xiaotang Chen, and Kaiqi Huang. Learning disentangled attribute representations for robust pedestrian attribute recognition. In Proceedings of the AAAI Conference on Artificial Intelligence, volume 36, pages 1069–1077, 2022.
- [Li *et al.*, 2015] Dangwei Li, Xiaotang Chen, and Kaiqi Huang. Multi-attribute learning for pedestrian attribute recognition in surveillance scenarios. In 2015 3rd IAPR Asian Conference on Pattern Recognition (ACPR), pages 111–115. IEEE, 2015.
- [Li *et al.*, 2017] Shuang Li, Tong Xiao, Hongsheng Li, Wei Yang, and Xiaogang Wang. Identity-aware textual-visual matching with latent co-attention. In *Proceedings of the IEEE International Conference on Computer Vision*, pages 1890–1899, 2017.
- [Li *et al.*, 2018a] Dangwei Li, Xiaotang Chen, Zhang Zhang, and Kaiqi Huang. Pose guided deep model for pedestrian attribute recognition in surveillance scenarios. In 2018 *IEEE international conference on multimedia and expo* (*ICME*), pages 1–6. IEEE, 2018.
- [Li *et al.*, 2018b] Dangwei Li, Zhang Zhang, Xiaotang Chen, and Kaiqi Huang. A richly annotated pedestrian dataset for person retrieval in real surveillance scenarios. *IEEE transactions on image processing*, 28(4):1575–1590, 2018.
- [Lin *et al.*, 2019] Yutian Lin, Liang Zheng, Zhedong Zheng, Yu Wu, Zhilan Hu, Chenggang Yan, and Yi Yang. Improving person re-identification by attribute and identity learning. *Pattern recognition*, 95:151–161, 2019.
- [Liu et al., 2017] Xihui Liu, Haiyu Zhao, Maoqing Tian, Lu Sheng, Jing Shao, Shuai Yi, Junjie Yan, and Xiaogang

Wang. Hydraplus-net: Attentive deep features for pedestrian analysis. In *Proceedings of the IEEE international conference on computer vision*, pages 350–359, 2017.

- [Liu et al., 2021] Ze Liu, Yutong Lin, Yue Cao, Han Hu, Yixuan Wei, Zheng Zhang, Stephen Lin, and Baining Guo. Swin transformer: Hierarchical vision transformer using shifted windows. In Proceedings of the IEEE/CVF international conference on computer vision, pages 10012– 10022, 2021.
- [Radford *et al.*, 2018] Alec Radford, Karthik Narasimhan, Tim Salimans, Ilya Sutskever, et al. Improving language understanding by generative pre-training. 2018.
- [Sarafianos et al., 2018] Nikolaos Sarafianos, Xiang Xu, and Ioannis A Kakadiaris. Deep imbalanced attribute classification using visual attention aggregation. In Proceedings of the European Conference on Computer Vision (ECCV), pages 680–697, 2018.
- [Specker et al., 2023] Andreas Specker, Mickael Cormier, and Jürgen Beyerer. Upar: Unified pedestrian attribute recognition and person retrieval. In Proceedings of the IEEE/CVF Winter Conference on Applications of Computer Vision, pages 981–990, 2023.
- [Tan et al., 2020] Zichang Tan, Yang Yang, Jun Wan, Guodong Guo, and Stan Z Li. Relation-aware pedestrian attribute recognition with graph convolutional networks. In Proceedings of the AAAI conference on artificial intelligence, volume 34, pages 12055–12062, 2020.
- [Tang et al., 2019] Chufeng Tang, Lu Sheng, Zhaoxiang Zhang, and Xiaolin Hu. Improving pedestrian attribute recognition with weakly-supervised multi-scale attributespecific localization. In Proceedings of the IEEE/CVF International Conference on Computer Vision, pages 4997– 5006, 2019.
- [Vaswani et al., 2017] Ashish Vaswani, Noam Shazeer, Niki Parmar, Jakob Uszkoreit, Llion Jones, Aidan N Gomez, Łukasz Kaiser, and Illia Polosukhin. Attention is all you need. Advances in neural information processing systems, 30, 2017.
- [Yin *et al.*, 2017] Zhou Yin, Wei-Shi Zheng, Ancong Wu, Hong-Xing Yu, Hai Wan, Xiaowei Guo, Feiyue Huang, and Jianhuang Lai. Adversarial attribute-image person reidentification. *arXiv preprint arXiv:1712.01493*, 2017.
- [Zhong et al., 2021] Jiabao Zhong, Hezhe Qiao, Lin Chen, Mingsheng Shang, and Qun Liu. Improving pedestrian attribute recognition with multi-scale spatial calibration. In 2021 International Joint Conference on Neural Networks (IJCNN), pages 1–8. IEEE, 2021.