

Modeling Dynamic (De)Allocations of Local Memory for Translation Validation

ABHISHEK ROSE, Indian Institute of Technology Delhi, India

SORAV BANSAL, Indian Institute of Technology Delhi, India

End-to-End Translation Validation is the problem of verifying the executable code generated by a compiler against the corresponding input source code for a single compilation. This becomes particularly hard in the presence of dynamically-allocated local memory where addresses of local memory may be observed by the program. In the context of validating the translation of a C procedure to executable code, a validator needs to tackle constant-length local arrays, address-taken local variables, address-taken formal parameters, variable-length local arrays, procedure-call arguments (including variadic arguments), and the `alloca()` operator. We provide an execution model, a definition of refinement, and an algorithm to soundly convert a refinement check into first-order logic queries that an off-the-shelf SMT solver can handle efficiently. In our experiments, we perform blackbox translation validation of C procedures (with up to 100+ SLOC), involving these local memory allocation constructs, against their corresponding assembly implementations (with up to 200+ instructions) generated by an optimizing compiler with complex loop and vectorizing transformations.

1 INTRODUCTION

Compiler bugs can be catastrophic, especially for safety-critical applications. End-to-End Translation Validation (TV for short) checks a single compilation to ascertain if the machine executable code generated by a compiler agrees with the input source program. In our work, we validate translations from *unoptimized* IR of a C program to *optimized* executable (or assembly) code, which forms an overwhelming majority of the complexity in an end-to-end compilation pipeline. In this setting, the presence of dynamic allocations and deallocations due to local variables and procedure-call arguments in the IR program presents a special challenge — in these cases, the identification and modeling of relations between a local variable (or a procedure-call argument) in IR and its stack address in assembly is often required to complete the validation proof.

Unlike IR-to-assembly, modeling dynamic local memory allocations is significantly simpler for IR-to-IR TV [Kasampalis et al. 2021; Lopes et al. 2021; Menendez et al. 2016; Namjoshi and Zuck 2013; Necula 2000; Stepp et al. 2011; Tristan et al. 2011; Zhao et al. 2012, 2013]. For example, (pseudo)register-allocation of local variables can be tackled by identifying relational invariants that equate the value contained in a local variable’s memory region (in the original program) with the value in the corresponding pseudo-register (in the transformed program) [Kang et al. 2018]. If the address of a local variable is observable by the C program (e.g., for an address-taken local variable), we need to additionally relate the variable addresses across both programs. These address correlations can be achieved by first correlating the corresponding allocation statements in both programs (e.g., through their names) and then assuming that their return values are equal. Provenance-based syntactic pointer analyses, that show separation between distinct variables [Andersen 1994; Steensgaard 1996], thus suffice for translation validation across IR-to-IR transformations.

An IR-to-assembly transformation involves the lowering of a memory allocation (deallocation) IR instruction to a stackpointer decrement (increment) instruction in assembly. Further, the stack space in assembly is shared by multiple local variables, procedure-call arguments, and by the potential intermediate values generated by

Authors’ addresses: Abhishek Rose, Indian Institute of Technology Delhi, New Delhi, India, abhishek.rose@cse.iitd.ac.in; Sorav Bansal, Indian Institute of Technology Delhi, New Delhi, India, sbansal@iitd.ac.in.

```

C0: int fib(int n, int m) {
C1:   int v[n+2];
C2:   v[0]=0; v[1]=1;
C3:   for(int i=2; i<=m; i++)
C4:     v[i]=v[i-1]+v[i-2];
C5:   printf("fib(%d)=%d", m, v[m]);
C6:   return v[m];
C7: }

```

(a) C Program with VLA.

```

I0: int fib(int* n, int* m):
I1:   i=pI1=alloc 1,int,4;
I2:   v=pI2=alloc *n+2,int,4;
I3:   v[0]=0; v[1]=1; *i=2;
I4:   if(*i >_s *m) goto I7;
I5:   v[*i]=v[*i-1]+v[*i-2];
I6:   (*i)++; goto I4;
I7:   pI7=alloc 1,char*,4;
I8:   pI8=alloc 1,struct{int; int;},4;
I9:   *pI7=__S__; *pI8=*m; *(pI8+4)=v[*m];
I10:  t=call int printf(pI7, pI8);
I11:  dealloc I8;
I12:  dealloc I7;
I13:  r=v[*m];
I14:  dealloc I2;
I15:  dealloc I1;
I16:  ret r;

```

(b) (Abstracted) IR.

```

A0: fib:
A1:   push ebp; ebp = esp;
A2:   push {edi, esi, ebx}; esp = esp-12;
A3:   eax = mem4[ebp+8]; ebx = mem4[ebp+12];
A4:   esp = esp-(0xFFFFFFFF & (4*(eax+2)+15));
A4.1: vI1 = alloc_u 4,4,I1;
A4.2: allocs esp,4*(eax+2),4,I2;
A5:   esi = ((esp+3)/4)*4;
A6:   mem4[esi] = 0; mem4[esi+4] = 1;
A7:   if(ebx <_s 1) jmp A12;
A8:   edi = 0; edx = 1; eax = 2;
A9:   ecx = edx+edi; edi = edx; edx = ecx;
A10:  mem4[esi+4*eax] = ecx; eax = eax+1;
A11:  if(eax <_s ebx) jmp A9;
A12:  edi = mem4[esi+4*ebx]; esp = esp-4;
A13:  push {edi, ebx, __S__}; //__S__ is the ptr to format string
A13.1: allocs esp, 4,4,I7;
A13.2: allocs esp+4,8,4,I8;
A14:  call int printf(<char*> esp, <struct{int; int;}> esp+4)
      GU {hp,cl,I7,I8};
A14.1: deallocs I8;
A14.2: deallocs I7;
A15:  eax = edi;
A15.1: deallocs I2;
A15.2: deallocs I1;
A16:  esp = ebp-12; pop {ebx, esi, edi, ebp};
A17:  ret;

```

(c) (Abstracted) 32-bit x86 Assembly Code.

Fig. 1. Example program with VLA and its lowerings to IR and assembly. Subscripts $_s$ and $_u$ denote signed and unsigned comparison respectively. Bold font (parts of) instructions are added by our algorithm.

the compiler, e.g., pseudo-register spills. Provenance-based pointer analyses are thus inadequate for showing separation in assembly.

Prior work on IR-to-assembly and assembly-to-assembly TV [Churchill et al. 2019; Gupta et al. 2020; Sewell et al. 2013; Sharma et al. 2013] assumes that local variables are either absent or their addresses are not observed in the program and so they are removed through (pseudo)register-allocation. Similarly, these prior works assume that variadic parameters (and other cases of address-taken parameters) are absent in the program.

Prior work on certified compilation, embodied in CompCert [Leroy 2006], validates its own transformation passes from IR to assembly, and supports both address-taken local variables and variadic parameters. However, CompCert sidesteps the task of having to model dynamic allocations by ensuring that the generated assembly code *preallocates* the space for all local variables and procedure-call arguments at the beginning of a procedure’s body. Because preallocation is not possible if the size of an allocation is not known at compile time, CompCert does not support variable-sized local variables or `alloca()`. Moreover, preallocation is prone to stack space wastage. In contrast to a certified compiler, TV needs to validate the compilation of a third-party compiler, and thus needs to support an arbitrary (potentially dynamic) allocation strategy.

Example: Consider a C and a 32-bit x86 assembly program in fig. 1. The `fib` procedure in fig. 1a accepts two integers n and m , allocates a variable-length array (VLA) `v` of $n+2$ elements, computes the first $m+1$ fibonacci numbers in `v`, calls `printf()`, and returns the m^{th} fibonacci number. Notice that for an execution free of *Undefined Behaviour* (UB), both n and m must be non-negative and m must be less than $(n+2)$. Note that the memory for local variables (`v` and `i`) and procedure-call arguments (for the call to `printf`) is allocated dynamically through the `alloc` instruction in the IR program (fig. 1b). In the assembly program (fig. 1c), memory is allocated through instructions that manipulate the stackpointer register `esp`.

If the IR program uses an address, say α , of a local variable (e.g., $\alpha \in \{p_{I1}, p_{I2}\}$) or a procedure-call argument (e.g., $\alpha \in \{p_{I7}, p_{I8}\}$) in its computation (e.g., for pointer arithmetic at lines I3 and I5, or for accessing the variadic argument at p_{I8} within `printf`), validation requires a relation between α and its corresponding stack address in assembly (e.g., $p_{I7} = \text{esp}$ at line A14).

Contributions: We formalize IR and assembly execution semantics in the presence of dynamically (de)allocated memory for local variables and procedure-call arguments, define a notion of correct translation, and provide an algorithm that converts the correctness check to first-order logic queries over bitvectors, arrays, and uninterpreted functions. Almost all production compilers (e.g., GCC) generate assembly code to dynamically allocate stack space for procedure-call arguments at the callsite, e.g., in fig. 1c, the arguments to `printf` are allocated at line A13. Ours is perhaps the first effort to enable validation of this common allocation strategy. Further, our work enables translation validation for programs with dynamically-allocated fixed-length and variable-length local variables for a wide set of allocation strategies used by a compiler including stack merging, stack reallocation (if the order of allocations is preserved), and intermittent register allocation.

2 EXECUTION SEMANTICS AND NOTION OF CORRECT TRANSLATION

We are interested in showing that an x86 assembly program \mathbb{A} is a correct translation of the unoptimized IR representation of a C program \mathbb{C} . Prior TV efforts identify a lockstep correlation between (potentially unrolled) iterations of loops in the two programs to show equivalence [Churchill et al. 2019]. These correlations can be represented through a *product program* that executes \mathbb{C} and \mathbb{A} in lockstep, using a careful choice of program path correlations, to keep the machine states of both programs related at the ends of correlated paths [Gupta et al. 2020; Zaks and Pnueli 2008].

Our TV algorithm additionally attempts to identify a lockstep correlation between the dynamic (de)allocation events and procedure-call events performed in both programs, i.e., we require the order and values of these execution events to be identical in both programs. To identify a lockstep correlation, our algorithm annotates \mathbb{A} with (de)allocation instructions and procedure-call arguments. Our key insight is to define a *refinement relation* between \mathbb{C} and \mathbb{A} through the existence of an annotation in \mathbb{A} . We also generalize the definition of a product program so it can be used to witness refinement in the presence of non-determinism due to addresses of dynamically-allocated local memory, UB, and stack overflow.

Overview through example: In \mathbb{C} , an `alloc` instruction returns a non-deterministic address of the newly allocated region with non-deterministic contents, e.g., in fig. 1b, the address (p_{I2}) and initial contents of VLA v allocated at I2 are non-deterministic. In fig. 1c, our algorithm annotates an `allocs` instruction at A4.2 to correlate in lockstep with I2, so that p_{I2} 's determinized value is identified through its first operand (`esp`). An `allocs` instruction allocates a contiguous address interval from the stack, starting at `esp` in this case, to a local variable. The second ($4*(\text{eax}+2)$), third (4), and fourth (I2) operands of `allocs` specify the allocation size in bytes, required alignment, and the PC of the correlated allocation instruction in \mathbb{C} (which also identifies the local variable) respectively. The determinized values of the initial contents of VLA v at I2 are identified to be equal to the contents of the stack region $[\text{esp}, \text{esp}+4*(\text{eax}+2)-1]$ at A4.1. A corresponding `deallocs` instruction, that correlates in lockstep with I14, is annotated at A15.1 to free the memory allocated by A4.2 (both have operand I2) and return it to stack.

A procedure call appears as an x86 `call` instruction and we annotate the actual arguments as its operands in \mathbb{A} . In fig. 1c, the two operands (`esp` and `esp+4`) annotated at A14 are the determinized values of p_{I7} and p_{I8} ,

as obtained through x86 calling conventions. The last annotation at A14 is the set of memory regions (e.g., G, hp, cl, \dots , as described in section 2.2.2) observable by `printf` in \mathbb{A} — this is equal to the set of memory regions observable by `printf` in \mathbb{C} , as obtained through an over-approximate points-to analysis. Annotations of `allocs` at A13. $\{1, 2\}$ and `deallocs` at A14. $\{1, 2\}$ identify the memory regions occupied by `printf`’s parameters during `printf`’s execution.

Consider the local variable `i`, allocated at I1, with address p_{I1} in fig. 1b. Because `i`’s address is never taken in the source program, a correlation of p_{I1} with its determinized value in \mathbb{A} ’s stack is not necessarily required. Further, the compiler may register-allocate `i` in which case no stack address exists for `i`, e.g., `i` lives in `eax` at A8-A11 in fig. 1c. The `allocv` instruction annotated at A4. 1 performs a “virtual allocation” for variable `i` in lockstep with I1. The first (4), second (4), and third (I1) operands of `allocv` indicate the allocation size, required alignment, and the PC of the correlated allocation in \mathbb{C} respectively. The corresponding `deallocv` instruction, annotated at A15. 2, correlates in lockstep with I15. The address and initial contents of the memory allocated by `allocv` are chosen non-deterministically in \mathbb{A} , and are assumed to be equal to the address and initial contents of memory allocated by a correlated `alloc` in \mathbb{C} , e.g., $v_{I1} = p_{I1}$ at A4. 1. A “virtually-allocated region” is never used by \mathbb{A} . We introduce the `(de)allocs,v` instructions formally in section 2.4.

Consider the memory access `v[*i]` at I5 in fig. 1b, and assume we identify a lockstep correlation of this memory access with the assembly program’s access `mem4[esi+4*eax]` at A10 in fig. 1c, with value relations $esi=v$ and $eax=*i$. We need to cater to the possibility where $*i >_s *n+2$ (equivalently, $eax >_s mem_4[ebp+12]+2$), which would trigger UB in \mathbb{C} , and may go out of variable bounds in stack in assembly. Our product program encodes the necessary UB semantics that allow anything to happen in assembly (including out of bound stack access) if UB is triggered in \mathbb{C} .

Finally, consider the stackpointer decrement instruction at A4 in fig. 1c. If `eax` (which corresponds to $*n$) is too large, this instruction at A4 may potentially overflow the stack space. Our product program encodes the assumption that an assembly program will have the necessary stack space required for execution, which is necessary to be able to validate a translation from IR to assembly.

Thus, we are interested in identifying *legal* annotations of `(de)allocs,v` instructions and operands of procedure-call instructions in \mathbb{A} , such that the execution behaviours of \mathbb{A} can be shown to refine the execution behaviours of \mathbb{C} , assuming \mathbb{A} has the required stack space for execution. We show refinement separately for each procedure C in \mathbb{C} and its corresponding implementation A in \mathbb{A} . Thereafter, a coinductive argument shows refinement for full programs \mathbb{C} and \mathbb{A} starting at the `main()` procedure. We do not support inter-procedural transformations.

Paper organization: Sections 2.1 to 2.3 describe a procedure’s execution semantics for both IR and assembly representations. Refinement, through annotations, is defined in section 2.4. Section 3 defines a product program and its associated requirements such that refinement can be witnessed, and section 4 provides an algorithm to automatically construct such a product program.

2.1 Intermediate and Assembly Representations

2.1.1 IR. The unoptimized IR used to represent \mathbb{C} is mostly a subset of LLVM — it supports all the primitive types (integer, float, code labels) and the derived types (pointer, array, struct, procedure) of LLVM. Being unoptimized, our IR does not need to support LLVM’s `undef` and `poison` values, it instead treats all error conditions as UB. Syntactic conversion of \mathbb{C} to LLVM IR entails the usual conversion of types/operators. A global variable name g or a parameter name y appearing in a \mathbb{C} procedure body is translated to the variable’s

$\text{va_start}(ap, last)$	$\text{va_arg}(ap, \tau)$	$\text{va_copy}(aq, ap)$	$\text{va_end}(ap)$
$a := \text{va_start_ptr}$ store void*, 4, a , $\langle ap \rangle$	$a := \text{load void*}, 4, \langle ap \rangle$ $result := \text{load } \langle \tau \rangle, \langle \text{alignof}(\tau) \rangle, a$ $a' := a + \langle \text{roundup}_4(\text{sizeof}(\tau)) \rangle$ store void*, 4, a' , $\langle ap \rangle$	$a := \text{load void*}, 4, \langle ap \rangle$ store void*, 4, a , $\langle aq \rangle$	store void*, 4, 0, $\langle ap \rangle$

Fig. 2. Translation of C’s variadic macros to LLVM_d instructions. $\text{roundup}_4(a)$ returns the closest multiple of 4 greater than or equal to a .

start address in IR, denoted $\boxed{1b.g}$ and $\boxed{1b.y}$ respectively¹. A local variable declaration or a call to C’s `alloca()` operator is converted to LLVM’s `alloca` instruction, and to distinguish the two, we henceforth refer to the latter as the “alloc” instruction. Unlike LLVM, our IR also supports a `dealloc` instruction that deallocates a variable at the end of its scope — we use LLVM’s `stack{save, restore}` intrinsics (that maintain equivalent scope information for a different purpose) to introduce explicit `dealloc` instructions in our IR. Henceforth, we refer to our IR as LLVM_d (for LLVM + `dealloc`).

We discuss our logical model in the context of compilation to 32-bit x86 for the relative simplicity of the calling conventions in 32-bit mode. Like LLVM, a procedure definition in LLVM_d can only return a scalar value — aggregate return value is passed in memory. Unlike LLVM which allocates memory for a parameter only if its address is taken, LLVM_d allocates memory for all parameters — LLVM_d thus takes all parameters through pointers, e.g., both `n` and `m` are passed through pointers in fig. 1b. This makes the translation of a procedure-call from C to LLVM_d slightly more verbose, as explicit instructions to (de)allocate memory for the arguments are required. An example of this translation is shown in fig. 1 where a call to `printf` at C5 of fig. 1a translates to instructions I7-I12 in fig. 1b: the LLVM_d program performs two allocations, one for the format string, and another for the variable argument list; the latter represented as an object of “struct” type containing two ints. The call instruction takes the pointers returned by these allocations as operands.

Figure 2 shows the C-to-LLVM_d translations for variadic macros. The translation rules have template holes marked by $\langle \rangle$ for types and variables of C which are populated at the time of translation with appropriate LLVM_d entities. LLVM_d’s `va_start_ptr` instruction returns the first address of the current procedure’s variable argument list.

2.1.2 Assembly. Broadly, an assembly program \mathbb{A} consists of a code section (with a sequence of assembly instructions), a data section (with read-only and read-write global variables), and a symbol table that maps string symbols to memory addresses in code and data sections. The validator checks that the regions specified by the symbol table are well-aligned and non-overlapping, and uses it to relate a global variable or procedure in \mathbb{C} to its address or implementation in \mathbb{A} .

We assume that the OS guarantees the caller-side contract of the ABI calling conventions for the entry procedure, `main()`. For 32-bit x86, this means that at the start of program execution, the stackpointer is available in register `esp`, and the return address and input parameters (`argc, argv`) to `main()` are available in the stack region just above the stackpointer. For other procedure-calls, the validator verifies the adherence to calling conventions at a callsite (in the caller) and assumes adherence at procedure entry (in the callee). Heap allocation procedures like `malloc()` are left uninterpreted, and so, the only compiler-visible way to allocate (and deallocate) memory in \mathbb{A} is through the decrement (and increment) of the stackpointer stored in register `esp`.

¹As we will also see later, $\boxed{1b.v}$ denotes the *lower bound* of the memory addresses occupied by variable with name v .

2.1.3 Allocation and Deallocation. Allocation and deallocation instructions appear only in \mathbb{C} , and do not appear in \mathbb{A} . Let C represent a procedure in program \mathbb{C} .

An LLVM_d instruction “ $p_C^a: v := \text{alloc } n, \tau, \text{align}$ ” allocates a contiguous region of local memory with space for n elements of type τ aligned by align , and returns its start address in v . The PC, p_C^a , of an alloc instruction is also called an *allocation site* (denoted by z), and let the set of allocation sites in C be Z . During conversion of the C program to LLVM_d, we distinguish between allocation sites due to the declaration of a local variable (or a procedure-call argument) and allocation sites due to a call to `alloca()` — we use Z_l for the former and Z_a for the latter, so that $Z = Z_l \cup Z_a$.

The address of an allocated region is non-deterministic, but is subject to two *Well-Formedness (WF) constraints*: (1) the newly allocated memory region should be separate from all currently allocated memory regions, i.e., there should be no overlap; and (2) the address of the newly allocated memory region should be aligned by align .

An LLVM_d instruction “ $p_C^d: \text{dealloc } z$ ” deallocates *all* local memory regions allocated due to the execution of allocation site $z \in Z$.

2.2 Transition Graph Representation

An LLVM_d or assembly instruction may mutate the machine state, transfer control, perform I/O, or terminate the execution. We represent a C procedure, C , as a transition graph, $C = (\mathcal{N}_C, \mathcal{E}_C)$, with a finite set of nodes $\mathcal{N}_C = \{n^s = n_1, n_2, \dots, n_m\}$, and a finite set of labeled directed edges \mathcal{E}_C . A unique node n^s represents the start node or entry point of C , and every other node n_j must be reachable from n^s . A node with no outgoing edges is a *terminating node*. A variable in C is identified by its scope-resolved unique name. The machine state of C consists of the set of input parameters \vec{y} , set of temporary variables \vec{t} , and an explicit array variable M_C denoting the current state of memory. We use i_N to denote a bitvector type of size $N > 0$. M_C is of type $T(M_C) = i_{32} \rightarrow i_8$.

An assembly implementation of the C procedure C , identified through the symbol table, is the assembly procedure A . The machine state of A consists of its hardware registers \vec{regs} and memory M_A . Similarly to C , $A = (\mathcal{N}_A, \mathcal{E}_A)$ is also represented as a transition graph.

Let $P \in \{C, A\}$. In addition to the memory (data) state M_P , we also need to track the allocation state, i.e., the set of intervals of addresses that have been allocated by the procedure. We use α (potentially with a subscript) to denote a memory address of bitvector type. Let $i = [\alpha_b, \alpha_e]$ represent an *address interval* starting at α_b and ending at α_e (both inclusive), such that $\alpha_b \leq_u \alpha_e$ (where \leq_u is unsigned comparison operator). Let $[\alpha]_w$ be a shorthand for the address interval $[\alpha, \alpha + w - 1_{i_{32}}]$, where $n_{i_{32}}$ is the two’s complement representation of integer n using 32 bits.

2.2.1 Address Set. Let Σ (potentially with a sub- or superscript) represent a set of addresses, or an *address set*. An empty address set is represented by \emptyset , and an address set of contiguous addresses is an interval i . Two address sets overlap, written $\text{ov}(\Sigma_1, \Sigma_2)$, iff $\Sigma_1 \cap \Sigma_2 \neq \emptyset$. Extended to $m \geq 2$ sets, $\text{ov}(\Sigma_1, \Sigma_2, \dots, \Sigma_m) \Leftrightarrow \exists 1 \leq j_1 < j_2 \leq m \text{ov}(\Sigma_{j_1}, \Sigma_{j_2})$. $|\Sigma|$ represents the number of distinct addresses in Σ . For a non-empty address set, $\text{lb}(\Sigma)$ and $\text{ub}(\Sigma)$ represent the smallest and largest address respectively in Σ . $\text{comp}(\Sigma)$ represents the *complement* of Σ , so that: $\forall \alpha : (\alpha \in \Sigma) \Leftrightarrow (\alpha \notin \text{comp}(\Sigma))$.

2.2.2 Memory Regions. To support dynamic (de)allocation, an execution model needs to individually track regions of memory belonging to each variable, heap, stack, etc. We next describe the memory regions tracked by our model.

- (1) Let G be the set of names of all global variables in \mathbb{C} . For each global variable $g \in G$, we track the memory region belonging to that variable. We use the name of a global variable $g \in G$ as its *region identifier* to identify the region belonging to g in both C and A .
- (2) For a procedure C , let Y be the set of names of formal parameters, including the variadic parameter, if present. We use the special name vrdc for the variadic parameter. The memory region belonging to a parameter $y \in Y$ is called y in both C and A .
- (3) The memory region allocated by allocation site $z \in Z$ is called z in C . In A , our algorithm potentially annotates allocation instructions corresponding to an allocation site z in C .
- (4) hp denotes the region belonging to the *program heap* (managed by the OS) in both C and A .
- (5) Local variables and actual arguments may be allocated by the *call chain* of a procedure (caller, caller's caller, and so on). The accessible subset (accessible to procedure C^2) is coalesced into a single region denoted by region cl , or *callers' locals*, in both C and A .
- (6) In procedure A , stack memory can be allocated and deallocated through stackpointer decrement and increment. The addresses belonging to the stack frame of A (but not to a local variable $z \in Z$ or a parameter $y \in Y$) belong to the *stk* (stack) region in A . The *stk* region is absent in C .
- (7) Similarly, in A , we use cs (*callers' stack*) to identify the region that belongs to the stack space (but not to cl) of the call chain of procedure A . cs is absent in C .
- (8) Program \mathbb{A} may use more global memory than \mathbb{C} , e.g., to store pre-computed constants to implement vectorizing transformations. Let F be the set of names of all *assembly-only global variables* in \mathbb{A} . For each $f \in F$, its memory region in A is identified by f .
- (9) The region *free* denotes the free space, that does not belong to any of the aforementioned regions, in both C and A .
- (10) The region cv^3 denotes the inaccessible subset of local variables and actual arguments in the call chain of C . cv is present in both C and A .

Let $R = G \cup Y \cup Z \cup F \cup \{hp, cl, cv, stk, cs, free\}$ represent all *region identifiers*; $S = \{stk, cs\}$ denote the stack regions in A and $B = G \cup Y \cup Z \cup \{hp, cl\} (= R \setminus (F \cup S \cup \{free, cv\}))$ denote the accessible regions in both C and A .

Let $G_r \subseteq G$ be the set of read-only global variables in \mathbb{C} ; and, let $G_w = G \setminus G_r$ denote the set of read-write global variables. We define $F_r \subseteq F$ and $F_w = F \setminus F_r$ analogously.

For each non-free region $r \in (R \setminus \{free\})$, the machine state of a procedure P includes a unique variable Σ_P^r that tracks region r 's address set as P executes. If Σ_P^r is a contiguous non-empty interval, we also refer to it as i_P^r . For $r \in G \cup Y \cup F \cup \{hp, cl, cv, cs\}$ ($r \in R \setminus (Z \cup \{free, stk\})$), Σ_P^r remains constant throughout P 's execution. For $\vec{r} \subseteq R$, we define an expression $\Sigma_P^{\vec{r}} = \bigcup_{r \in \vec{r}} \Sigma_P^r$. Because C does not have a stack or an assembly-only global variable, $\Sigma_C^{F \cup S} = \emptyset$ holds throughout C 's execution. At any point in P 's execution, the free space can be computed as $\Sigma_P^{free} = \text{comp}(\Sigma_P^{B \cup F \cup S \setminus \{cv\}})$. Notice that we do not use an explicit variable to track Σ_P^{free} .

²A local variable or actual argument v of procedure C' in the call chain of procedure C is accessible in procedure C only if the address of v is accessible in C , i.e., v is address-taken in C' .

³ cv stands for *callers' virtual*. The reason for tracking this region will become apparent when we discuss virtual allocation in section 2.4.3.

2.2.3 Ghost Variables. Our validator introduces *ghost variables* in a procedure's execution semantics, i.e., variables that were not originally present in P . We use \boxed{x} to indicate that x is a ghost variable. For each region $r \in G \cup Y \cup Z$ (resp. $r \in F$), we introduce $\boxed{\text{em}.r}$, $\boxed{\text{lb}.r}$, and $\boxed{\text{ub}.r}$ in C (resp. A) to track the *emptiness* (whether the region is empty), *lower bound* (smallest address), and *upper bound* (largest address) of Σ_C^r (resp. Σ_A^r) respectively; for $r \in G \cup Y$ (resp. $r \in F$), $\boxed{\text{sz}.r}$ tracks the size of Σ_C^r (resp. Σ_A^r), and for $z \in Z$, $\boxed{\text{1stSz}.z}$ tracks the *size of last allocation* due to allocation-site z . $\boxed{\Sigma_P^{\text{rd}}}$ and $\boxed{\Sigma_P^{\text{wr}}}$ track the set of addresses read and written by P respectively. Let $\boxed{+}$ be the set of all ghost variables.

2.2.4 Error Codes. Execution of C or A may terminate successfully, may never terminate, or may terminate with an error. We support two error codes to distinguish between two categories of errors: \mathcal{U} and \mathcal{W} . In C : \mathcal{U} represents an occurrence of UB, and \mathcal{W} represents a violation of a WF constraint that needs to be ensured either by the compiler or the OS (both external to the program itself). In A : \mathcal{U} represents UB or a translation error, and \mathcal{W} represents occurrence of a condition that can be assumed to never occur, e.g., if the OS ensures that it never occurs. In summary, for a procedure P , \mathcal{W} represents an error condition that P can *assume* to be absent (because the external environment ensures it), while \mathcal{U} represents an error that P must *ensure* to be absent.

2.2.5 Outside World and Observable Trace. Let Ω_P be a state of the outside world (OS/hardware) for P that supplies external inputs whenever P reads from it, and consumes external outputs generated by P . Ω_P is assumed to mutate arbitrarily but deterministically based on the values consumed or produced due to the I/O operations performed by P during execution. Let T_P be a potentially-infinite sequence of observable trace events generated by an execution of P .

2.2.6 Expressions. Let variable v and variables \vec{v} or \vec{x} be drawn from $\text{Vars} = (\vec{T}, \overrightarrow{\text{regs}}, M_P, \Sigma_P', \boxed{+})$ (for all $P \in \{C, A\}$ and for all $r \in (R \setminus \{\text{free}\})$); $e(\vec{x})$ be an expression over \vec{x} , and $E(\vec{x})$ be a list of expressions over \vec{x} . An expression $e(\vec{x})$ is a well-formed combination of constants, variables \vec{x} , and arithmetic, logical, relational, memory access, and address set operators. For memory reads and writes, select (sel for short) and store (st for short) operations are used to access and modify M_P at a given address α . Further, the sel and st operators are associated with a sz parameter: $\text{sel}_{\text{sz}}(\text{arr}, \alpha)$ returns a little-endian concatenation of sz bytes starting at α in the array arr. Similarly, $\text{st}_{\text{sz}}(\text{arr}, \alpha, \text{data})$ returns a new array that has contents identical to arr except for the sz bytes starting at α which have been replaced by data in little-endian format. To encode reads/writes to a region of memory, we define projection and updation operations.

Definition 2.1. $\pi_\Sigma(M_P)$ denotes the *projection* of M_P on addresses in Σ , i.e., if $M'_P = \pi_\Sigma(M_P)$, then $\forall \alpha \in \Sigma : \text{sel}_1(M'_P, \alpha) = \text{sel}_1(M_P, \alpha)$ and $\forall \alpha \notin \Sigma : \text{sel}_1(M'_P, \alpha) = 0$. The sentinel value 0 is used for the addresses outside Σ . We use $M_{P_1} =_\Sigma M_{P_2}$ as shorthand for $(\pi_\Sigma(M_{P_1}) = \pi_\Sigma(M_{P_2}))$.

Definition 2.2. $\text{upd}_\Sigma(M_P, M)$ denotes the *updation* of M_P on addresses in Σ using the values in M . If $M'_P = \text{upd}_\Sigma(M_P, M)$, then $M'_P =_\Sigma M$ and $M'_P =_{\text{comp}(\Sigma)} M_P$ hold.

2.2.7 Instructions. Each edge $e_P \in \mathcal{E}_P$ is labeled with one of the following *graph instructions*:

- (1) A *simultaneous assignment* of the form $\vec{v} := E(\vec{x})$. Because variables \vec{v} and \vec{x} may include M_P , an assignment suffices for encoding memory loads and stores. Similarly, because the variables may be drawn from Σ_P^z (for an allocation site z), an assignment is also used to encode the allocation of an interval i_{new}

($\Sigma_p^z := \Sigma_p^z \cup i_{\text{new}}$) and the deallocation of all addresses allocated due to z ($\Sigma_p^z := \emptyset$). Stack allocation and deallocation in A can be similarly represented as $\Sigma_A^{\text{stk}} := \Sigma_A^{\text{stk}} \cup i_{\text{new}}$ and $\Sigma_A^{\text{stk}} := \Sigma_A^{\text{stk}} \setminus i_{\text{new}}$ respectively.

- (2) A *guard* instruction, $e(\vec{x})?$, indicates that when execution reaches its head, the edge is taken iff its *edge condition* $e(\vec{x})$ evaluates to true. For every other instruction, the edge is always taken upon reaching its head, i.e., its edge condition is true. For a non-terminating node $n_p \in \mathcal{N}_p$, the guards of all edges departing from n_p must be mutually exclusive, and their disjunction must evaluate to true.
- (3) A type-parametric *choose* instruction $\theta(\vec{\tau})$. Instruction $\vec{v} := \theta(\vec{\tau})$ non-deterministically chooses values of types $\vec{\tau}$ and assigns them to variables \vec{v} , e.g., a memory with non-deterministic contents is obtained by using $\theta(i_{32} \rightarrow i_8)$.
- (4) A *read* (rd) or *write* (wr) I/O instruction. A read instruction $\vec{v} := \text{rd}(\vec{\tau})$ reads values of types $\vec{\tau}$ from the outside world into variables \vec{v} , e.g., an address set is read using $\Sigma := \text{rd}(2^{132})$.

A write instruction $\text{wr}(V(E(\vec{x})))$ writes the value constructed by value constructor V using $E(\vec{x})$ to the outside world. A value constructor is defined for each type of observable event. For a procedure-call, $\text{fcall}(\rho, \vec{v}, \vec{r}, M)$ represents a value constructed for a procedure-call to callee with name (or address) ρ , the actual arguments \vec{v} , callee-observable regions \vec{r} , and memory M . Similarly, $\text{ret}(E(\vec{x}))$ is a value constructed during procedure return that captures observable values computed through $E(\vec{x})$. Local (de)allocation events have their own value constructors, $\text{allocBegin}(z, w, a)$, $\text{allocEnd}(z, i, M)$, and $\text{dealloc}(z)$, which represent (de)allocation due to allocation site z with the associated observables w (size), a (alignment), i (interval), and M (memory).

A read or write instruction mutates Ω_p arbitrarily based on the read and written values. Further, the data items read or written are appended to the observable trace T_p . Let $\text{read}_{\vec{\tau}}(\Omega_p)$ be an uninterpreted function that reads values of types $\vec{\tau}$ from Ω_p ; and $\text{io}(\Omega_p, \text{rw}, E(\vec{x}))$ be an uninterpreted function that returns an updated state of Ω_p after an I/O operation of type $\text{rw} \in \{r, w\}$ (read or write) with values $E(\vec{x})$. Thus, in its explicit syntax, $\vec{v} := \text{rd}(\vec{\tau})$ translates to a sequence of instructions: $\vec{v} := \text{read}_{\vec{\tau}}(\Omega_p)$; $\Omega_p := \text{io}(\Omega_p, r, \vec{v})$; $T_p := T_p \cdot \vec{v}$, where \cdot is the trace concatenation operator. Similarly, $\text{wr}(V(E(\vec{x})))$ translates to: $\Omega_p := \text{io}(\Omega_p, w, V(E(\vec{x})))$; $T_p := T_p \cdot V(E(\vec{x}))$. Henceforth, we only use the implicit syntax for brevity.

- (5) An error-free and error-indicating *halt* instruction that terminates execution. $\text{halt}(\emptyset)$ indicates termination without error, and $\text{halt}(\epsilon)$ indicates termination with error code $\epsilon \in \{\mathcal{U}, \mathcal{W}\}$. Upon termination without error, a special *exit* event is appended to observable trace T_p . Upon termination with error, the error code is appended to T_p . Thus, the destination of an edge with a *halt* instruction is a terminating node. We create a unique terminating node for an error-free exit. We also create a unique terminating node for each error code, also called an *error node*; an edge terminating at an error node is called an *error edge*. \mathcal{U}_p and \mathcal{W}_p represent error nodes in P for errors \mathcal{U} and \mathcal{W} respectively. Execution transfers to an error node upon encountering the corresponding error. Let $\mathcal{N}_p^{\text{non-error}} = \mathcal{N}_p \setminus \{\mathcal{U}_p, \mathcal{W}_p\}$ be the set of non-error nodes in P .

In addition to the observable trace events generated by *rd*, *wr*, and *halt* instructions, the execution of every instruction in P also appends an observable *silent trace event*, denoted \perp , to T_p . Silent trace events count the number of executed instructions as a proxy for observing the passage of time.

Table 1. Definitions of operators and predicates used in translations in figs. 3 to 6

Operator	Definition
$\text{sz}(\tau)$	Returns the size (in bytes) of type τ . For example, $\text{sz}(i_{32}) = 4$, $\text{sz}(i_8^*) = 4$, and $\text{sz}([80 \times i_8]) = 80$.
$\text{T}(a)$	Returns the type τ of a where a can be a global variable, a parameter, or a register. For example, $\text{T}(eax) = i_{32}$.
$\Delta_\tau(eax, edx)$	A macro operator which derives the return value of an assembly procedure with return type τ from input registers eax and edx using the calling conventions, e.g., $\Delta_{i_8}(eax, edx) = \text{extract}_{7,0}(eax)$, $\Delta_{i_{32}}(eax, edx) = eax$, $\Delta_{i_{64}}(eax, edx) = \text{concat}(edx, eax)$, where $\text{extract}_{h,l}(a)$ extracts bits h down to l from a and $\text{concat}(a, b)$ returns the bitvector concatenation of a and b where b takes the less significant position.
$\nabla_\tau(v)$	Inverse of $\Delta_\tau(eax, edx)$. Distributes the packed bitvector v of type τ into two bitvectors of 32 bit-width each, setting the bits not covered by v to some non-deterministic value.
$\text{ROM}'_P(i)$	Returns a memory array containing the contents of read-only global variable named r in P . The contents are mapped at the addresses in the provided interval i .
$\text{addrSets}_F()$	Returns the address sets of the assembly-only global variables F using the symbol table in A .
Predicate	Definition
$\text{aligned}_n(a)$	Bitvector a is at least n bytes aligned. Equivalent to: $a \% n = 0$, where $\%$ is remainder operator.
$\text{isAlignedIntrvl}_a(p, w)$	A w -sized sequence of addresses starting at p is aligned by a and does not wraparound. Equivalent to: $\text{aligned}_a(p) \wedge (p \leq u \mid p + w - 1)_{i_{32}}$.
$\text{accessIsSafeC}_{\tau,a}(p, \Sigma)$	Equivalent to: $\text{isAlignedIntrvl}_{\text{align}(a)}(p, \text{sz}(\tau)) \wedge ([p]_{\text{sz}(\tau)} \subseteq \Sigma)$.
$\text{addrSetsAreWF}(\Sigma_P^{hp}, \Sigma_P^{cl}, \Sigma_P^{cv}, \dots, \Sigma_P^g, \dots, \Sigma_P^f, \dots, \Sigma_P^y, \dots, \Sigma_P^{vrdc})$	The address sets passed as parameter are well-formed with respect to C semantics. Equivalent to: $(0_{i_{32}} \notin \Sigma_P^{GUFUYU\{hp,cl\}}) \wedge \neg \text{ov}(\Sigma_P^{hp}, \Sigma_P^{cl}, \dots, \Sigma_P^g, \dots, \Sigma_P^f, \dots, \Sigma_P^y, \dots, \Sigma_P^{vrdc}) \wedge \neg \text{ov}(\Sigma_P^{GUFUYU\{hp,cl\}}, \Sigma_P^{cv}) \wedge (\Sigma_P^{vrdc} \neq \emptyset \Rightarrow \text{isInterval}(\Sigma_P^{vrdc})) \wedge \forall r \in \text{GUFUYU}\{vrdc\} \cup F(i_P^r = \text{sz}(\text{T}(r)) \wedge \text{aligned}_{\text{alignmt}(r)}(\text{lb}(i_P^r)))$, where $\text{isInterval}(\Sigma_P^{vrdc})$ holds iff the address set Σ_P^{vrdc} is an interval, $\text{alignmt}(r)$ returns the alignment of variable r .
$\text{intrvlInSet}(\alpha_b, \alpha_e, \Sigma)$	The pair (α_b, α_e) forms a valid interval inside the address set Σ . Equivalent to: $(\alpha_b \neq 0_{i_{32}}) \wedge (\alpha_b \leq u \mid \alpha_e) \wedge ([\alpha_b, \alpha_e] \subseteq \Sigma)$
$\text{intrvlInSet}_a(\alpha_b, \alpha_e, \Sigma)$	Equivalent to: $\text{aligned}_a(\alpha_b) \wedge \text{intrvlInSet}(\alpha_b, \alpha_e, \Sigma)$
$\text{obeyCC}(e_{\text{esp}}, \vec{x})$	Pointers \vec{x} match the expected addresses of arguments for a procedure-call in assembly. Based on the calling conventions, obeyCC uses the value of the current stackpointer (e_{esp}) and parameter types ($\vec{\tau}$) to obtain the expected addresses of the arguments. For example, $\text{obeyCC}(\text{esp}, (i_8, i_{32}), (\text{esp}, \text{esp} + 4)_{i_{32}})$ holds.
$\text{overflow}_{mul}(a, b)$	Signed multiplication of bitvectors a, b overflows. E.g., $\text{overflow}_{mul}(2147483647_{i_{32}}, 2_{i_{32}})$ holds.
$\text{stkIsWF}(\text{esp}, \text{stk}_e, \text{cs}_e, \vec{\tau})$	The pairs $(\text{esp}, \text{stk}_e)$, $(\text{stk}_e, \text{cs}_e)$ represent well-formed intervals for initial stk and cs regions with respect to parameter types $\vec{\tau}$ and other (input) address sets in A . Equivalent to: $\text{aligned}_{16}(\text{esp} + 4)_{i_{32}} \wedge (\text{esp} \leq u \mid \text{esp} + 4)_{i_{32}} \wedge \neg \text{ov}([\text{esp}]_{4_{i_{32}}}, \Sigma_A^{GUFUYU\{hp,cl\}}) \wedge \text{obeyCC}(\text{esp} + 4_{i_{32}}, \vec{\tau}, \dots, \text{lb}(i_A^y), \dots) \wedge (\text{stk}_e < u \mid \text{cs}_e) \wedge \neg \text{ov}([\text{stk}_e]_{1_{32}}, \text{cs}_e, \Sigma_A^{GUFUYU\{hp\}}) \wedge \Sigma_A^{cl} \subseteq [\text{stk}_e]_{1_{32}}, \text{cs}_e + 1_{i_{32}}, \text{cs}_e]$
$\text{UB}_P(\text{op}, \vec{x})$	Application of operation op of procedure P on arguments \vec{x} triggers UB. E.g., $\text{UB}_C(\text{udiv}, (1_{i_{32}}, 0_{i_{32}}))$ holds.

2.3 Translations of C and A to Their Graph Representations

Figures 3 and 4 (and figs. 5 and 6 later) present the key translation rules from LLVM_d and (abstracted) assembly instructions to graph instructions. Each rule is composed of three parts separated by a horizontal line segment: on the left is the name of the rule, above the line segment is the LLVM_d /assembly instruction, and below the line segment is the graph instructions listing. We describe the operators and predicates used in the rules in table 1. As an example, the top right corner of fig. 3 shows the parametric (Op) rule which gives the translation of an operation using arithmetic/logical/relational operator op in LLVM_d to corresponding graph instructions. We use C-like constructs in graph instructions as syntactic sugar for brevity, e.g., ‘;’ is used for sequencing, ‘?’ is used for conditional assignment, and **if**, **else**, and **for** are used for control flow transfer. We highlight the read and write I/O instructions with a shaded background, and use **bold**, **colored** fonts for **halt** instructions. We use macros **IF** and **ELSE** to choose translations based on a boolean condition on the input syntax.

2.3.1 Translation of C. Figure 3 shows the translation rules for converting LLVM_d instructions to graph instructions. The (ENTRY_C) rule presents the initialization performed at the entry of a procedure C . The address sets and memory state of C are initialized using reads from the outside world Ω_C . The address sets that are read are checked for well-formedness with respect to C semantics, or else error \mathcal{W} is triggered. The ghost variables are also appropriately initialized.

The (ALLOC) and (DEALLOC) rules provide semantics for the allocation and deallocation of local memory at allocation site z — if $z \in Z_l$, n (the number of elements allocated) has additional constraints for a UB-free execution. A (de)allocation instruction generates observable traces using the **wr** instruction at the beginning

$$\begin{array}{c}
\text{(ENTRY}_C\text{)} \frac{p_C^j : \text{def } C(\vec{\tau})}{\Sigma_C^{hp}, \Sigma_C^{cl}, \Sigma_C^{cv}, \dots, i_C^g, \dots, i_C^y, \dots, \Sigma_C^{vrdc} := \text{rd}(2^{i_{32}}, 2^{i_{32}}, \dots, 2^{i_{32}}); \\
\Sigma_C^{stk}, \Sigma_C^{cs}, \dots, \Sigma_C^f, \dots, \Sigma_C^g, \dots, \Sigma_C^{wr} \stackrel{\text{rd}}{\Sigma_C^{wr}} = \emptyset, \emptyset, \dots, \emptyset; \\
\text{if } (\neg \text{addrSetsAreWF}(\Sigma_C^{hp}, \Sigma_C^{cl}, \Sigma_C^{cv}, \dots, i_C^g, \dots, \Sigma_C^f, \dots, i_C^y, \dots, \Sigma_C^{vrdc})) \\
\text{halt}(\mathcal{W}); \\
M_C := \theta(i_{32} \rightarrow i_8); \quad M_C := \text{upd}_{\Sigma_C}(M_C, \text{rd}(i_{32} \rightarrow i_8)); \\
\text{for } g \text{ in } G_r \{ M_C := \text{upd}_{\Sigma_C}(M_C, \text{ROM}_C^g(i_C^g)); \} \\
\text{for } z \text{ in } Z \{ \text{em.z} := \text{true}; \quad \beta_M(z) := \emptyset; \} \\
\text{for } r \text{ in } G \cup Y \cup \{hp, cl\} \{ \beta_M(r) = G \cup \{hp, cl\}; \} \\
\text{for } r \text{ in } G \cup Y \{ \text{sz.r}, \text{em.r} := |\Sigma_C^r|, (|\Sigma_C^r| = 0_{i_{32}}); \\
\text{if } (\neg \text{em.r}) \{ \text{lb.r} \stackrel{\text{em.r}}{\text{ub.r}} := \text{lb}(\Sigma_C^r), \text{ub}(\Sigma_C^r); \} \quad \beta(\text{lb.r}) := \{r\}; \\
\} \\
\text{(ALLOC)} \frac{z : v := \text{alloc } n, \tau, a}{\text{If } \{z \in Z\} \{ \text{if } (n \leq 0_{i_{32}} \vee \text{overflowmul}(n, \text{sz}(\tau))) \text{halt}(\mathcal{W}); \} \\
\text{wr}(\text{allocBegin}(z, n * \text{sz}(\tau), a)); \\
\alpha_b = \theta(i_{32}); \quad \alpha_e = \alpha_b + n * \text{sz}(\tau) - 1_{i_{32}}; \\
\text{if } (\neg \text{intrvlInSet}_a(\alpha_b, \alpha_e, \Sigma_C^{\text{free}})) \text{halt}(\mathcal{W}); \\
\Sigma_C^z = \Sigma_C^z \cup \{\alpha_b, \alpha_e\}; \quad M_C := \text{upd}_{[\alpha_b, \alpha_e]}(M_C, \theta(i_{32} \rightarrow i_8)); \\
\text{lb.z} := \text{em.z} ? \alpha_b : \min(\text{lb.z}, \alpha_b); \quad \text{lstSz.z} := n * \text{sz}(\tau); \\
\text{ub.z} := \text{em.z} ? \alpha_e : \max(\text{ub.z}, \alpha_e); \quad \text{em.z} := \text{false}; \\
v := \alpha_b; \quad \beta(v) = \{z\}; \\
\text{wr}(\text{allocEnd}(z, [\alpha_b, \alpha_e], \pi_{[\alpha_b, \alpha_e]}(M_C))); \\
\text{(LOAD}_C\text{)} \frac{p_C^j : v := \text{load } \tau, a, p}{\text{if } (\neg \text{accessIsSafeCr}_a(p, \Sigma_C^{\beta(p)})) \text{halt}(\mathcal{W}); \\
v := \text{sel}_{\text{sz}(\tau)}(M_C, p); \\
\beta(v) = \beta_M(\beta(p)); \quad \Sigma_C^{\text{rd}} = \Sigma_C^{\text{rd}} \cup \{p\}_{\text{sz}(\tau)}; \\
\text{(STORE}_C\text{)} \frac{p_C^j : \text{store } \tau, a, v, p}{\text{if } (\neg \text{accessIsSafeCr}_a(p, \Sigma_C^{\beta(p) \setminus G_r})) \text{halt}(\mathcal{W}); \\
M_C := \text{st}_{\text{sz}(\tau)}(M_C, p, v); \\
\beta_M(\beta(p)) = \beta_M(\beta(p)) \cup \beta(v); \quad \Sigma_C^{\text{wr}} = \Sigma_C^{\text{wr}} \cup \{p\}_{\text{sz}(\tau)}; \\
\text{(CALLV)} \frac{p_C^j : \text{call void } \rho(\vec{\tau} \vec{x})}{\beta^* = \beta_M^* \left(\bigcup_{x \in \vec{x}} \beta(x) \cup G \cup \{hp\} \right); \\
\text{wr}(\text{fcall}(\rho, \vec{x}, \beta^*, \pi_{\Sigma_C^{\beta^*}}(M_C))); \\
M_C := \text{upd}_{\Sigma_C^{\beta^* \setminus G_r}}(M_C, \text{rd}(i_{32} \rightarrow i_8)); \\
\beta_M(\beta^* \setminus G_r) = \beta^*; \\
\text{(CALLC)} \frac{p_C^j : v := \text{call } \gamma \rho(\vec{\tau} \vec{x}) \quad \gamma \neq \text{void}}{\beta^* = \beta_M^* \left(\bigcup_{x \in \vec{x}} \beta(x) \cup G \cup \{hp\} \right); \\
\text{wr}(\text{fcall}(\rho, \vec{x}, \beta^*, \pi_{\Sigma_C^{\beta^*}}(M_C))); \\
M_C := \text{upd}_{\Sigma_C^{\beta^* \setminus G_r}}(M_C, \text{rd}(i_{32} \rightarrow i_8)); \\
v := \text{rd}(\gamma); \quad \beta(v), \beta_M(\beta^* \setminus G_r) = \beta^*, \beta^*; \\
\text{(OP)} \frac{p_C^j : v := \text{op}(\vec{x})}{\text{if } (\text{UB}_C(\text{op}, \vec{x})) \text{halt}(\mathcal{W}); \\
v := \text{op}(\vec{x}); \\
\dots, x, \dots = \vec{x}; \quad \beta(v) = \beta^{\text{op}}(\dots, \beta(x), \dots); \\
\text{(RETV)} \frac{p_C^j : \text{ret void}}{\text{wr}(\text{ret}(\pi_{\Sigma_B}(M_C))); \\
\text{halt}(\emptyset); \\
\text{(RET}_C\text{)} \frac{p_C^j : \text{ret } v}{\text{wr}(\text{ret}(v, \pi_{\Sigma_B}(M_C))); \\
\text{halt}(\emptyset); \\
\text{(ASSIGNCONST)} \frac{p_C^j : v := c}{v = c; \quad \beta(v) = \emptyset; \\
\text{(DEALLOC)} \frac{p_C^j : \text{dealloc } z}{\Sigma_C^z := \emptyset; \quad \text{em.z} := \text{true}; \\
\text{wr}(\text{dealloc}(z)); \\
\text{(VASTARTPTR)} \frac{p_C^j : p := \text{va_start_ptr}}{\text{if } (\Sigma_C^{\text{vrdc}} = \emptyset) \{ \\
p = 0_{i_{32}}; \quad \beta(p) = \emptyset; \\
\} \text{ else } \{ \\
p = \text{lb.vrdc}; \quad \beta(p) = \{\text{vrdc}\}; \\
\}}
\end{array}$$

Fig. 3. Translation rules for converting LLVM_d instructions to graph instructions.

and end of each execution of that instruction. We will later use these traces to identify a lockstep correlation of (de)allocation events between C and A , towards validating a translation.

In (OP), an application of op may trigger UB for certain inputs, as abstracted through the $\text{UB}_C(\text{op}, \vec{x})$ operation. While there are many UBs in the C standard, we model only the ones that we have seen getting exploited by the compiler for optimization. These include the UB associated with a logical or arithmetic shift operation (second operand should be bounded by a limit which is determined by the size of the first operand), address computation (no over- and under-flow), and division operation (second operand should be non-zero). In (LOAD_C) and (STORE_C), a UB-free execution requires the dereferenced pointer p to be non-NULL ($\neq 0_{i_{32}}$ in our modeling), aligned by a , and have its access interval belong to the regions which p may point to, or p may be based on (§6.5.6p8 of the C17 standard).

To identify the regions a pointer p may point to, we define two maps: (1) $\beta : \text{Vars} \rightarrow 2^R$, so that for a (pointer) variable $x \in \text{Vars}$, $\beta(x)$ returns the set of regions x may point to; and (2) $\beta_M : R \rightarrow 2^R$, so that for a region $r \in R$, $\beta_M(r)$ returns the set of regions that some (pointer) value stored in $\pi_{\Sigma_C}(M_C)$ may point to. $\beta(\vec{x})$ is equivalent to $\bigcup_{x \in \vec{x}} \beta(x)$, and $\beta_M(\vec{r})$ is equivalent to $\bigcup_{r \in \vec{r}} \beta_M(r)$. Similarly, $\beta_M(\vec{r}_1) := \vec{r}_2^*$ is equivalent to ‘for r_1 in \vec{r}_1 { $\beta_M(r_1) := \vec{r}_2^*$; }’. The initialization and updation of β and β_M due to each LLVM_d instruction can be seen in fig. 3. For an operation op , $\beta^{\text{op}} : (2^R \times 2^R \dots \times 2^R) \rightarrow 2^R$ represents the

$$\begin{array}{l}
\text{(OP-ESP)} \frac{p_A^j : \text{esp} = \text{op}(\vec{x})}{\text{if } (\text{UB}_A(\text{op}, \vec{x})) \text{halt}(\mathcal{W}); \\ t = \text{op}(\vec{x}); \\ \text{if } (\text{isPush}(p_A^j, \text{esp}, t)) \{ \\ \quad \text{if } (\neg \text{intrvlInSet}(t, \text{esp} - 1_{i_{32}}, \Sigma_A^{\text{free}} \cup (\Sigma_A^{\text{cv}} \setminus \Sigma_A^F))) \text{halt}(\mathcal{W}); \\ \quad \Sigma_A^{\text{stk}} = \Sigma_A^{\text{stk}} \cup [t, \text{esp} - 1_{i_{32}}]; \\ \quad M_A = \text{upd}_{[t, \text{esp} - 1_{i_{32}}]}(M_A, \theta(i_{32} \rightarrow i_8)); \\ \} \text{else if } (t \neq \text{esp}) \{ \\ \quad \text{if } (\neg \text{intrvlInSet}(\text{esp}, t - 1_{i_{32}}, \Sigma_A^{\text{stk}})) \text{halt}(\mathcal{W}); \\ \quad \Sigma_A^{\text{stk}} = \Sigma_A^{\text{stk}} \setminus [\text{esp}, t - 1_{i_{32}}]; \\ \} \\ \text{esp} = t; \quad \boxed{\text{sp}}_A^j := t; \\} \\
\text{(ENTRY}_A) \frac{p_A^j : \text{def } A(\vec{\tau})}{\Sigma_A^{\text{hp}}, \Sigma_A^{\text{cl}}, \Sigma_A^{\text{cv}}, \dots, i_A^g, \dots, i_A^y, \dots, \Sigma_A^{\text{vrdc}} := \text{rd}(2^{i_{32}}, 2^{i_{32}}, \dots, 2^{i_{32}}); \\ \dots, \Sigma_A^z, \dots := \text{addrSets}_F(); \quad \dots, \Sigma_A^z, \dots := \dots, 0, \dots; \\ \text{if } (\neg \text{addrSetsAreWF}(\Sigma_A^{\text{hp}}, \Sigma_A^{\text{cl}}, \Sigma_A^{\text{cv}}, \dots, i_A^g, \dots, \Sigma_A^f, \dots, i_A^y, \dots, \Sigma_A^{\text{vrdc}})) \\ \text{halt}(\mathcal{W}); \\ M_A = \theta(i_{32} \rightarrow i_8); \quad M_A = \text{upd}_{\Sigma_B}(M_A, \text{rd}(i_{32} \rightarrow i_8)); \\ \text{for } r \text{ in } G_r \cup F_r \{ M_A = \text{upd}_{F_r}(M_A, \text{ROM}'_A(i_r^r)); \} \\ \text{for } x \text{ in } \vec{\text{regs}} \{ x = \theta(T(x)); \} \\ \boxed{\text{stke}}_A := \Sigma_A^Y \neq \emptyset ? \text{ub}(\Sigma_A^Y) : \text{esp} + 3_{i_{32}}; \quad \boxed{\text{cse}}_A = \theta(i_{32}); \\ \text{if } (\neg \text{stkIsWF}(\text{esp}, \boxed{\text{stke}}_A, \boxed{\text{cse}}_A, \Sigma_A^{\text{hp}}, \Sigma_A^{\text{cl}}, \Sigma_A^{\text{GUF}}, \dots, i_A^y, \dots, \Sigma_A^{\text{vrdc}})) \\ \text{halt}(\mathcal{W}); \\ \Sigma_A^{\text{stk}} = [\text{esp}, \boxed{\text{stke}}_A] \setminus \Sigma_A^Y; \quad \Sigma_A^{\text{cs}} = [\boxed{\text{stke}}_A + 1_{i_{32}}, \boxed{\text{cse}}_A] \setminus \Sigma_A^{\text{cl}}; \\ \boxed{\text{sp}}_A^{\text{entry}} := \text{esp}; \quad M_A^{\text{cs}} = \pi_{\Sigma_B}^{\text{cs}}(M_A); \quad \Sigma_A^{\text{rd}} = \Sigma_A^{\text{wr}} = \emptyset, 0; \\ \boxed{\text{ebp}}_A, \boxed{\text{edi}}_A, \boxed{\text{ebx}}_A, \boxed{\text{ebp}}_A = \text{ebp}, \text{esi}, \text{edi}, \text{ebx}, \text{sel}_4(M_A, \text{esp}); \\ \text{for } f \text{ in } F \{ \boxed{\text{sz}}_A^f := \boxed{\text{em}}_A^f, \boxed{\text{lb}}_A^f, \boxed{\text{ub}}_A^f := |\Sigma_A^f|, |\Sigma_A^f| = 0_{i_{32}}, \text{lb}(\Sigma_A^f), \text{ub}(\Sigma_A^f); \} \\} \\
\text{(LOAD}_A) \frac{p_A^j : v := \text{load } w, a, p}{\text{if } (\neg \text{isAlignedIntrvl}_a(p, w) \\ \vee \text{ov}([p]_w, \Sigma_A^{\text{free}} \cup (\Sigma_A^{\text{cv}} \setminus \Sigma_A^{\text{SUF}}))) \text{halt}(\mathcal{W}); \\ v = \text{sel}_w(M_A, p); \\ \boxed{\Sigma_A^{\text{rd}}} := \boxed{\Sigma_A^{\text{rd}}} \cup [p]_w; \\} \\
\text{(STORE}_A) \frac{p_A^j : \text{store } w, a, p, v}{\text{if } (\neg \text{isAlignedIntrvl}_a(p, w) \\ \vee \text{ov}([p]_w, \Sigma_A^{\text{free}} \cup G_r \cup F_r \cup (\Sigma_A^{\text{cv}} \setminus \Sigma_A^{\text{SUFw}}))) \\ \text{halt}(\mathcal{W}); \\ M_A = \text{st}_w(M_A, p, v); \\ \boxed{\Sigma_A^{\text{wr}}} := \boxed{\Sigma_A^{\text{wr}}} \cup [p]_w; \\} \\
\text{(OP-NESP)} \frac{p_A^j : r := \text{op}(\vec{x}) \quad r \neq \text{esp}}{\text{if } (\text{UB}_A(\text{op}, \vec{x})) \text{halt}(\mathcal{W}); \\ r = \text{op}(\vec{x}); \\} \\
\text{(RET}_A) \frac{p_A^j : \text{ret } \tau}{\text{if } (\boxed{\text{sp}}_A^{\text{entry}} \neq \text{esp} \\ \vee \boxed{\text{ebp}}_A \neq \text{ebp} \vee \boxed{\text{esi}}_A \neq \text{esi} \\ \vee \boxed{\text{edi}}_A \neq \text{edi} \vee \boxed{\text{ebx}}_A \neq \text{ebx} \\ \vee \boxed{\text{ebp}}_A \neq \text{sel}_4(M_A, \text{esp}) \\ \vee \neg (M_A^{\text{cs}} := \pi_{\Sigma_B}^{\text{cs}}(M_A))) \text{halt}(\mathcal{W}); \\ \text{IF } (\tau = \text{void}) \{ \boxed{\text{wr}}_A(\pi_{\Sigma_B}^{\text{cs}}(M_A)); \} \\ \text{ELSE} \{ \\ \boxed{\text{wr}}_A(\text{ret}(\Delta_r(\text{eax}, \text{edx}), \pi_{\Sigma_B}^{\text{cs}}(M_A))); \\ \} \\ \text{halt}(\emptyset); \\}
\end{array}$$

Fig. 4. Translation rules for converting pseudo-assembly instructions to graph instructions.

over-approximate abstract transfer function for $v := \text{op}(\vec{x})$, that takes as input $(\beta(x_1), \beta(x_2), \dots, \beta(x_m))$ for $\vec{x} = (x_1, x_2, \dots, x_m)$ and returns $\beta(v)$. We use $\beta^{\text{op}}(\vec{\tau}) = \vec{\tau}$ if op is bitwise complement and unary negation. We use $\beta^{\text{op}}(\vec{r}_1, \dots, \vec{r}_m) = \bigcup_{1 \leq j \leq m} \vec{r}_j$ if op is bitvector addition, subtraction, shift, bitwise-{and,or}, extraction, or concatenation. We use $\beta^{\text{op}}(\vec{r}_1, \dots, \vec{r}_m) = \emptyset$ if op is bitvector multiplication, division, logical, relational or any other remaining operator.

The translation of an LLVM_d procedure-call is given by the rules (CALLV) and (CALLC) and involves producing non-silent observable trace events using the wr instruction for the callee name/address, arguments, and callee-accessible regions and memory state. To model return values and side-effects to the memory state due to a callee, rd instructions are used. A callee may access a memory region iff it is *transitively reachable* from a global variable $g \in G$, the heap hp , or one of the arguments $x \in \vec{x}$. The transitively reachable memory regions are over-approximatedly computed through a reflexive-transitive closure of β_M , denoted β_M^* .

A rd instruction clobbers the callee-observable state elements arbitrarily. Thus, if a callee procedure terminates normally (i.e., without error), wr and rd instructions over-approximate the execution of a procedure-call. Later, our definition of refinement (section 2.4) caters to the case when a callee procedure may not terminate or terminates with error (i.e., a termination with error is modeled identically to non-termination).

2.3.2 Translation of A . The translation rules for converting assembly instructions to graph instructions are shown in fig. 4. The assembly opcodes are abstracted to an IR-like syntax for ease of exposition. For example, in (LOAD_A) , a memory read operation is represented by a load instruction which is annotated with address p , access size w (in bytes), and required alignment a (in bytes). Similarly, in (STORE_A) , a memory write operation is represented by a store instruction with similar operands. Both (LOAD_A) and (STORE_A) translations update

the ghost address sets Σ_A^{rd} and Σ_A^{wr} , in the same manner as done in C. Exceptions like division-by-zero are modeled as UB in A through UB_A (rules (OP-ESP) and (OP-NESP))

(OP-ESP) shows the translation of an instruction that updates the stackpointer. Assignment to the stackpointer register esp may indicate allocation (push) or deallocation (pop) of stack space. A stackpointer assignment which corresponds to a stackpointer decrement (push) is identified through predicate $isPush(p_A^j, \iota_b, \iota_a)$ where ι_b and ι_a are the values of esp before and after the execution of the instruction. We use $isPush(p_A^j, \iota_b, \iota_a) \Leftrightarrow (\iota_b > \iota_a)$. While this choice of $isPush$ suffices for most TV settings, we show in section A.11 that if the translation is performed by an adversarial compiler, discriminating a stack push from a pop is trickier and may require external trusted guidance from the user. For a stackpointer decrement, a failure to allocate stack space, either due to wraparound or overlap with other allocated space, triggers \mathcal{W} , i.e., we expect the environment (e.g., OS) to ensure that the required stack space is available to A. For a stackpointer increment, it is a translation error if the stackpointer moves out of stack frame bounds (captured by error code \mathcal{U}). The stackpointer value at the end of an assignment instruction at PC p_A^j is saved in a ghost variable named $sp.p_A^j$. These ghost variables help with inference of invariants that relate a local variable's address with stack addresses (discussed in section 4.1). During push, the initial contents of the newly allocated stack region are chosen non-deterministically using θ — this admits the possibility of arbitrary clobbering of the unallocated stack region below the stackpointer due to asynchronous external interrupts, before it is allocated again.

(ENTRY_A) shows the initialization of state elements of procedure A. For region $r \in B$, the initialization of Σ_A^r and $\pi_{\Sigma_A^r}(M_A)$ is similar to (ENTRY_C). The address sets of all assembly-only regions $f \in F$ are initialized using A's symbol table ($addrSet_S()$). The memory contents of a read-only global variable $r \in G_r \cup F_r$ are initialized using $ROM_A^r(i_A^r)$ (defined in table 1). The machine registers are initialized with arbitrary contents (θ) — the constraints on the esp register are checked later, and \mathcal{W} is generated if a constraint is violated. The x86 stack of an assembly procedure includes the stack frame Σ_A^{stk} of the currently executing procedure A, the parameters Σ_A^Y of A, and the remaining space which includes caller-stack Σ_A^{cs} and, possibly, the locals Σ_A^{cl} defined in the call chain of A. Ghost variable $sp.entry$ holds the esp value at entry of A. stk_e represents the largest address in $\Sigma_A^{Y \cup \{stk\}}$ so that at entry, $\Sigma_A^{stk} = [sp.entry, stk_e] \setminus \Sigma_A^Y$. If there are no parameters, $stk_e = esp + 3_{132}$ represents the end of the region that holds the return address. Ghost variable cs_e holds the largest address in $\Sigma_A^{\{stk, cs, cl\} \cup Y}$. At entry, due to the calling conventions, we assume (through $stkIsWF()$) that: (1) the parameters are laid out at addresses above the stackpointer as per calling conventions (obeyCC); (2) the value $esp + 4_{132}$ is 16-byte aligned; and (3) the caller stack is above A's stack frame Σ_A^{stk} . A violation of these conditions trigger \mathcal{W} . Notice that unlike region $r \in B$, region cv may potentially overlap with assembly-only regions $F \cup S$. Thus, while an address $\alpha \in \Sigma_C^{cv}$ is inaccessible in C, it is potentially accessible in A if $\alpha \in F \cup S$.

Upon return (rule (RET_A)), we require that the callee-save registers, caller stack, and the return address remain preserved — a violation of these conditions trigger \mathcal{U} . For simplicity, we only tackle scalar return values, and ignore aggregate return values that need to be passed in memory.

2.4 Observable Traces and Refinement Definition

Recall that a procedure execution yields an observable trace containing silent and non-silent events. The error code of a trace T , written $e(T)$, is either \emptyset (indicating either non-termination or error-free termination), or one of $r \in \{\mathcal{U}, \mathcal{W}\}$ (indicating termination with error code r). The non-error part of a trace T , written $\tilde{e}(T)$, is T when $e(T) = \emptyset$, and T' such that $T = T' \cdot e(T)$ otherwise.

$$\begin{array}{c}
\text{(ALLOC)} \frac{p_A^j : \text{alloc}_s \, e_v, e_w, a, z}{\text{wr}(\text{allocBegin}(z, e_w, a)); \\
v, w := e_v, e_w; \\
\text{if } (\neg \text{intrvlInSet}_a(v, v + w - 1_{i_{32}}, \Sigma_A^{stk})) \text{ halt}(\mathcal{U}); \\
\text{if } (\text{ov}([v]_w, \Sigma^{cv})) \text{ halt}(\mathcal{W}); \\
\Sigma_A^{stk}, \Sigma_A^z := \Sigma_A^{stk} \setminus [v]_w, \Sigma_A^z \cup [v]_w; \\
\text{wr}(\text{allocEnd}(z, [v]_w, \pi[v]_w(M_A)));} \\
\\
\text{(DEALLOC)} \frac{p_A^j : \text{dealloc}_s \, z}{\Sigma_A^z, \Sigma_A^{stk} := \emptyset, \Sigma_A^{stk} \cup \Sigma_A^z; \\
\text{wr}(\text{dealloc}(z));}
\end{array}
\qquad
\begin{array}{c}
\text{(CALL)} \frac{p_A^j : \text{call } \gamma \, \rho(\vec{\tau} \, \vec{x}) \, \beta^*}{\text{if } (\neg \text{aligned}_{16}(\text{esp}) \vee \neg \text{obeyCC}(\text{esp}, \vec{\tau}, \vec{x})) \\
\text{halt}(\mathcal{U}); \\
\text{wr}(\text{fcall}(\rho, \vec{x}, \beta^*, \pi_{\Sigma_A^z}(M_A))); \\
M_A := \text{upd}_{\Sigma_A^z \setminus G_r}(M_A, \text{rd}(i_{32} \rightarrow i_8)); \\
\text{ecx} := \theta(i_{32}); \\
\text{IF } \{ \gamma = \text{void} \} \{ \text{eax, edx} := \theta(i_{32}, i_{32}); \} \\
\text{ELSE } \{ \text{eax, edx} := \nabla_\gamma(\text{rd}(\gamma)); \}}
\end{array}$$

Fig. 5. Additional translation rules for converting pseudo-assembly instructions to graph instructions for procedures with only stack-allocated locals.

Definition 2.3. $P \downarrow_\Omega T$ denotes the condition that for an initial outside world Ω , the execution of a procedure P may produce an observable trace T (for some sequence of non-deterministic choices).

Definition 2.4. Traces T and T' are *stuttering equivalent*, written $T =_{st} T'$, iff they differ only by finite sequences of silent events \perp . A trace T is a *stuttering prefix* of trace T' , written $T \leq_{st} T'$, iff $(T' =_{st} T) \vee (\exists T'' : T' =_{st} (T \cdot T''))$.

Definition 2.5. $U_{\text{pre}}^{\Omega, T_A}(C)$ denotes the condition: $\exists T_C : (C \downarrow_\Omega T_C \cdot \mathcal{U}) \wedge (T_C \leq_{st} T_A)$.

Definition 2.6. $W_{\text{pre}}^{\Omega, T_A}(C)$ denotes the condition: $(e(T_A) = \mathcal{W}) \wedge (\exists T_C : (C \downarrow_\Omega T_C) \wedge (\tilde{e}(T_A) \leq_{st} T_C))$

Definition 2.7. $C \sqsupseteq A$, read A refines C (or C is refined by A), iff:

$$\forall \Omega : (A \downarrow_\Omega T_A) \Rightarrow (W_{\text{pre}}^{\Omega, T_A}(C) \vee U_{\text{pre}}^{\Omega, T_A}(C) \vee (\exists T_C : (C \downarrow_\Omega T_C) \wedge (T_A =_{st} T_C)))$$

The $U_{\text{pre}}^{\Omega, T_A}(C)$ and $W_{\text{pre}}^{\Omega, T_A}(C)$ conditions cater to the cases where A triggers \mathcal{W} and C triggers \mathcal{U} respectively; the constituent \leq_{st} conditions ensure that a procedure call in A has identical termination behaviour to a procedure-call in C before an error is triggered. If neither A triggers \mathcal{W} nor C triggers \mathcal{U} , $T_A =_{st} T_C$ ensures that A and C produce identical non-silent events at similar speeds. In the absence of local variables and procedure-calls in C , $C \sqsupseteq A$ implies a correct translation from C to A .

2.4.1 Refinement Definition in the Presence of Local Variables and Procedure-Calls When All Local Variables Are Allocated on the Stack in A . For each local variable (de)allocation and for each procedure-call, our execution semantics generate a wr trace event in C (fig. 3). Thus, to reason about refinement, we require correlated and equivalent trace events to be generated in A . For this, we annotate A with two types of annotations to obtain \dot{A} :

- (1) alloc_s and dealloc_s instructions are added to explicitly indicate the (de)allocation of a local variable $z \in Z$, e.g., a stack region may be marked as belonging to z through these annotations.
- (2) A procedure-call, direct or indirect, is annotated with the types and addresses of the arguments and the set of memory regions observable by the callee.

These annotations are intended to encode the correlations with the corresponding allocation, deallocation, and procedure-call events in the source procedure C . For now, we assume that the locations and values of these annotations in \dot{A} are coming from an oracle — later in section 4, we present an algorithm to identify these annotations automatically in a best-effort manner.

Figure 5 presents three new instructions in \dot{A} — alloc_s , dealloc_s , and call — and their translations to graph instructions.

An instruction ' $p_A^j : \text{alloc}_s e_v, e_w, a, z$ ' represents the stack allocation of a local variable identified by allocation site z . e_v is the expression for start address, e_w is the expression for allocation size, and a is the required alignment of the start address. During stack allocation of a local variable (ALLOC_s), the allocated address must satisfy the required alignment and separation constraints, or else \mathcal{U} is triggered. The allocated interval must be separate from region cv ⁴, otherwise \mathcal{W} is triggered; we explain the rationale for triggering \mathcal{W} in this case in next section when we discuss virtual allocation. An allocation removes an address interval from Σ_A^{stk} and adds it to Σ_A^z .

A ' $p_A^j : \text{dealloc}_s z$ ' instruction represents the deallocation of z and empties the address set Σ_A^z , adding the removed addresses to Σ_A^{stk} (DEALLOC_s).

For procedure-calls (CALL_A), we annotate the call instruction in assembly to explicitly specify the start addresses of the address regions belonging to the arguments (shown as \vec{x} in fig. 5). The address region of an argument should have previously been demarcated using an alloc_s instruction. Additionally, these address regions should satisfy the constraints imposed by the calling conventions (obeyCC). The calling conventions also require the esp value to be 16-byte aligned. A procedure-call is recorded as an observable event, along with the observation of the callee name (or address), the addresses of the arguments, callee-observable regions and their memory contents. The returned values, modeled through $\text{rd}(i_{32} \rightarrow i_8)$ and $\text{rd}(\gamma)$, include the contents of the callee-observable memory regions and the scalar values returned by the callee (in registers eax, edx). The callee additionally clobbers the caller-save registers using θ .

Definition 2.8 (Refinement in the presence of only stack-allocated locals). $C \triangleright A$ iff: $\exists \dot{A} : C \sqsubseteq \dot{A}$

$C \triangleright A$ encodes the property that it is possible to annotate A to obtain \dot{A} so that the local variable (de)allocation and procedure-call events of C and the annotated \dot{A} can be correlated in lockstep. In the presence of stack-allocated local variables and procedure-calls, $C \triangleright A$ implies a correct translation from C to A . In the absence of local variables and procedure calls, $C \triangleright A$ reduces to $C \sqsubseteq A$ with $\dot{A} = A$.

2.4.2 Capabilities and Limitations of $C \triangleright A$. $C \triangleright A$ requires that for allocations and procedure calls that reuse the same stack space, their relative order remains preserved. This requirement is sound but may be too strict for certain (arguably rare) compiler transformations that may reorder the (de)allocation instructions that reuse the same stack space. Our refinement definition admits intermittent register-allocation of (parts of) a local variable.

$C \triangleright A$ supports *merging* of multiple allocations into a single stackpointer decrement instruction. Let p_A^s be the PC of a single stackpointer decrement instruction that implements multiple allocations. Merging can be encoded by adding multiple alloc_s instructions to A , in the same order as they appear in C , to obtain \dot{A} , so that these alloc_s instructions execute only after p_A^s executes; similarly, the corresponding dealloc_s instructions must execute before a stackpointer increment instruction deallocates this stack space.

CompCert's preallocation is a special case of merging where stack space for all local variables is allocated in the assembly procedure's prologue and deallocated in the epilogue (with no reuse of stack space). In this case, our approach annotates A with (de)alloc_s instructions, potentially in the middle of the procedure body, such that they execute in lockstep with the (de)allocations in C .

A compiler may *reallocate* stack space by reusing the same space for two or more local variables with non-overlapping lifetimes (potentially without an intervening stackpointer increment instruction). If the

⁴Recall that cv may potentially overlap with stk unlike a region $r \in B$.

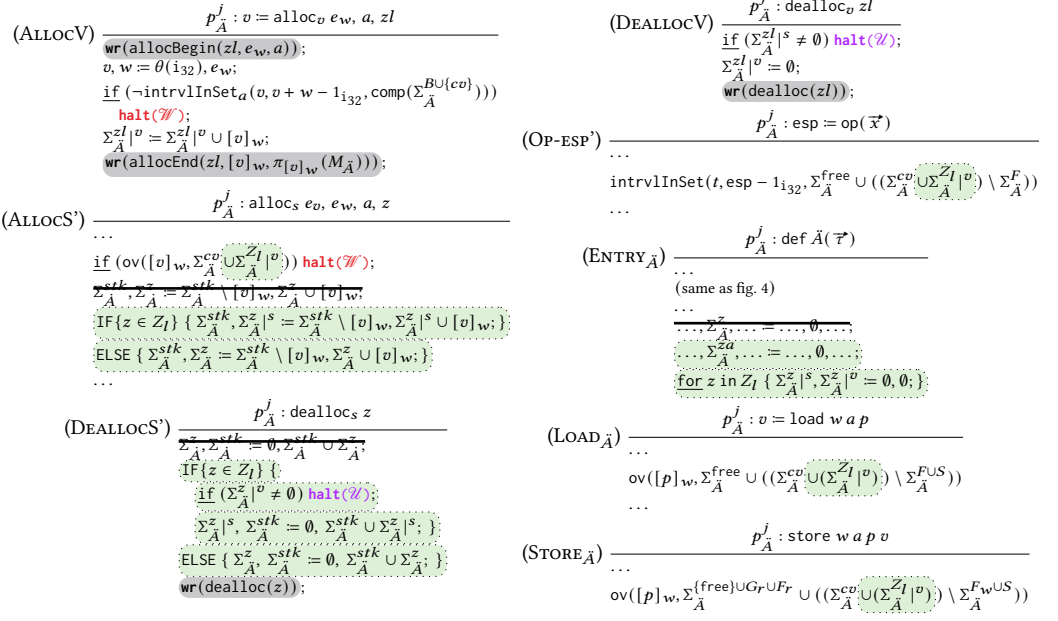


Fig. 6. Additional and revised translation rules for converting pseudo-assembly instructions to graph instructions for procedures with both stack and register allocated (or eliminated) locals.

relative order of (de)allocations is preserved, reallocation can be encoded by annotating \bar{A} with a dealloc_s instruction (for deallocating the first variable) immediately followed by an alloc_s instruction, such that the allocated region potentially overlaps with the previously deallocated region. Our refinement definition may not be able to cater to a translation that changes the relative order of (de)allocation instructions during reallocation.

Because our execution model observes each (de)allocation event (due to the wr instruction), a successful refinement check ensures that the allocation states of \bar{A} and C are identical at every correlated callsite. An inductive argument over \mathbb{C} and \mathbb{A} is thus used to show that the address set for region identifier cl is identical at the beginning of each correlated pair of procedures C and A (as modeled through identical reads from the outside world in (ENTRY_P) ($P \in \{C, A\}$) of figs. 3 and 4).

2.4.3 Refinement Definition in the Presence of Potentially Register-Allocated or Eliminated Local Variables in A.

If a local variable $zl \in Z_l$ is either register-allocated or eliminated in A , there exists no stack region in A that can be associated with zl . However, recall that our execution model observes each allocation event in C through the wr instruction. Thus, for a successful refinement check, a correlated allocation event still needs to be annotated in A . We pretend that a correlated allocation occurs in A by introducing the notion of a *virtual allocation* instruction, called alloc_v , in A . Figure 6 shows the virtual (de)allocation instructions, alloc_v and dealloc_v , and the revised translations of procedure-entry and alloc_s , dealloc_s , load , store , and esp -modifying instructions. Instead of reproducing the full translations, we only show the changes with appropriate context. The additions have a highlighted background and deletions are ~~struck out~~. We update and annotate A with the translations and instructions in figs. 5 and 6 to obtain \bar{A} .

A $p_A^j : v := \text{alloc}_v e_w, a, z'$ instruction non-deterministically chooses the start address (using $\theta(i_{32})$) of a local variable z of size e_w and alignment a , performs a virtual allocation, and returns the start address in v

((ALLOCV) in fig. 6 shows the graph translation). The chosen start address is *assumed* to satisfy the desired WF constraints, such as separation (non-overlap) and alignment; error \mathcal{W} is triggered otherwise. Notice that this is in contrast to alloc_s where error \mathcal{U} is triggered on WF violation to indicate that it is the compiler's responsibility to ensure the satisfaction of WF constraints. Unlike a stack allocation where the compiler chooses the allocated region (and the validator identifies it through an alloc_s annotation), a virtual allocation is only a validation construct (the compiler is not involved) that is used only to enforce a lockstep correlation of allocation events. By triggering \mathcal{W} on a failure during a virtual allocation, we effectively assume that allocation through alloc_v satisfies the required WF conditions.

For simplicity, we support virtual allocations only for a variable declaration $zl \in Z_l$. Thus, we expect a call to $\text{alloca}()$ at $za \in Z_a$ to always be stack-allocated in \tilde{A} . In \tilde{A} , we replace the single variable $\Sigma_{\tilde{A}}^{zl}$ with two variables $\Sigma_{\tilde{A}}^{zl|s}$ and $\Sigma_{\tilde{A}}^{zl|v}$ that represent the address sets corresponding to the stack and virtual-allocations due to allocation-site zl respectively. We compute $\Sigma_{\tilde{A}}^{zl} = \Sigma_{\tilde{A}}^{zl|s} \cup \Sigma_{\tilde{A}}^{zl|v}$ (but we do not maintain a separate variable $\Sigma_{\tilde{A}}^{zl}$). We also assume that a single variable declaration zl in C may either correlate with only stack-allocations (through alloc_s) or only virtual-allocations (through alloc_v) in \tilde{A} ⁵, i.e., $\Sigma_{\tilde{A}}^{zl|s} \cap \Sigma_{\tilde{A}}^{zl|v} = \emptyset$ holds at all times. For convenience, we define $\Sigma_{\tilde{A}}^{Z_l|v} = \bigcup_{zl \in Z_l} (\Sigma_{\tilde{A}}^{zl|v})$.

Importantly, a virtual allocation must be separate from other C allocated regions ($B \cup \{cv\}$) but may overlap with assembly-only regions ($F \cup S$). Thus, in the revised semantics of (OP-ESP'), a stack push is allowed to overstep a virtually-allocated region.

An instruction ' $p_{\tilde{A}}^j : \text{dealloc}_v \text{ } zl$ ' in \tilde{A} empties the address set $\Sigma_{\tilde{A}}^{zl|v}$ and produces an observable event through wr instruction ((DEALLOCV) in fig. 6 shows the graph translation). An execution of dealloc_v where $\Sigma_{\tilde{A}}^{zl|s}$ is non-empty triggers error \mathcal{U} , i.e., we require an error-free execution of dealloc_v to "empty" the address set $\Sigma_{\tilde{A}}^{zl}$ (defined as $\Sigma_{\tilde{A}}^{zl} = \Sigma_{\tilde{A}}^{zl|s} \cup \Sigma_{\tilde{A}}^{zl|v}$). Thus, we ensure the emptiness of $\Sigma_{\tilde{A}}^{zl}$ before producing the observable trace for deallocation of zl (similar to dealloc in C).

The revised semantics of the alloc_s instruction (ALLOCS') assume that stack-allocated local memory is separate from virtually-allocated regions ($\Sigma_{\tilde{A}}^{Z_l|v}$). The revised semantics of memory access instructions ((LOAD $_{\tilde{A}}$) and (STORE $_{\tilde{A}}$)) enforce that a virtually-allocated region must never be accessed in \tilde{A} , unless it also happens to belong to the assembly-only regions ($F \cup S$).

Similarly to dealloc_v , in the revised semantics (DEALLOCS'), dealloc_s triggers \mathcal{U} if $\Sigma_{\tilde{A}}^{zl|v}$ ($zl \in Z_l$) is non-empty, ensuring the execution of dealloc_s empties $\Sigma_{\tilde{A}}^{zl}$ ($= \Sigma_{\tilde{A}}^{zl|s} \cup \Sigma_{\tilde{A}}^{zl|v}$). Effectively, a lockstep correlation of virtual allocations in \tilde{A} with allocations in C ensures that the allocation states of both procedures always agree for regions $r \in B \cup \{cv\}$.

The purpose of the cv or callers' virtual region should be clear now: cv or callers's virtual region of an assembly procedure \tilde{A} is the set of virtually-allocated addresses in \tilde{A} 's call chain. At a procedure-call, the address set $\Sigma_{\tilde{A}}^{cv}$ for a callee is computed as $\Sigma_{\tilde{A}}^{cv} \cup \Sigma_{\tilde{A}}^{Z_l|v}$. The lockstep correlation of allocation states (due to observation of (de)allocation) enables us to define Σ_C^{cv} for a callee in C using $\Sigma_{\tilde{A}}^{cv}$. As a virtual allocation is supposed to correspond to a register-allocated or an eliminated local, region cv is assumed to be inaccessible in the callee⁶. This is sound because the set of observable regions for a callee constitute an observable in the caller and the equality of observables is required for establishing refinement.

Definition 2.9 (Refinement with stack and virtually-allocated locals). $C \supseteq A$ iff: $\exists \tilde{A} : C \sqsupseteq \tilde{A}$

⁵For simplicity, we do not tackle path-specializing transformations that may require, for a single variable declaration zl , a stack-allocation on one assembly path and a virtual-allocation on another. Such transformations are arguably rare.

⁶For a caller local to be accessible in a callee, it should have its address taken. An address-taken local cannot be register-allocated or eliminated.

Recall that $C \sqsupseteq \check{A}$ requires that *for all* non-deterministic choices of a virtually allocated local variable address in \check{A} (v in (ALLOCV)), there *exists* a non-deterministic choice for the correlated local variable address in C (v in (ALLOC) in fig. 3) such that: if \check{A} 's execution is well-formed (does not trigger \mathcal{W}), and C 's execution is UB-free (does not trigger \mathcal{U}), then the two allocated intervals are identical (the observable values created through `allocBegin` and `allocEnd` must be equal).

In the presence of potentially register-allocated and eliminated local variables, $C \ni A$ implies a correct translation from C to A . If all local variables are allocated in stack, $C \ni A$ reduces to $C \triangleright A$ with $\check{A} = \check{A}$. Figure 1c is an example of an annotated \check{A} .

3 WITNESSING REFINEMENT THROUGH A DETERMINIZED CROSS-PRODUCT $\check{A} \boxtimes C$

We first introduce program paths and their properties. Let $P \in \{C, \check{A}\}$. Let $e_P = (n_P \rightarrow n'_P) \in \mathcal{E}_P$ represent an edge from node n_P to node n'_P , both drawn from \mathcal{N}_P . A *path* ξ_P from n_P to n'_P , written $\xi_P = n_P \rightarrow n'_P$, is a sequence of $m \geq 0$ edges $(e_P^1, e_P^2, \dots, e_P^m)$ with $\forall_{1 \leq j \leq m} : e_P^j = (n_P^{f,j} \rightarrow n_P^{t,j}) \in \mathcal{E}_P$, such that $n_P^{f,1} = n_P$, $n_P^{t,m} = n'_P$, and $\bigwedge_{j=1}^{m-1} (n_P^{t,j} = n_P^{f,j+1})$. Nodes n_P and n'_P are called the *source* and *sink* nodes of ξ_P respectively. Edge e_P^j (for some $1 \leq j \leq m$) is said to be present in ξ_P , written $e_P^j \in \xi_P$. An empty sequence, written ϵ , represents the *empty path*. The *path condition* of a path $\xi_P = n_P \rightarrow n'_P$, written $\text{pathcond}(\xi_P)$, is a conjunction of the edge conditions of the constituent edges. Starting at n_P , $\text{pathcond}(\xi_P)$ represents the condition that ξ_P executes to completion.

A sequence of edges corresponding to a **shaded** statement in the translations (figs. 3 to 6) is distinguished and identified as an *I/O path*. An I/O path must contain either a single `rd` or a single `wr` instruction. For example, the sequence of edges corresponding to “`wr(fcall($\rho, \vec{x}, \beta^*, \pi_{(\Sigma_C \beta^*}(MC))$))`” and “`MC := upd $_{\Sigma_C \beta^* G_r}(MC, \text{rd}(i_{32} \rightarrow i_8))$` ” in (CALLC) (fig. 3) refer to two separate I/O paths. A path without any `rd` or `wr` instructions is called an *I/O-free path*.

3.1 Determinized Product Graph as a Transition Graph

A product program, represented as a *determinized product graph*, also called a comparison graph or a cross-product, $X = \check{A} \boxtimes C = (\mathcal{N}_X, \mathcal{E}_X, \mathcal{D}_X)$, is a directed multigraph with finite sets of nodes \mathcal{N}_X and edges \mathcal{E}_X , and a *deterministic choice map* \mathcal{D}_X . X is used to encode a lockstep execution of \check{A} and C , such that $\mathcal{N}_X \subseteq \mathcal{N}_{\check{A}} \times \mathcal{N}_C$. The start node of X is $n_X^s = (n_{\check{A}}^s, n_C^s)$ and all nodes in \mathcal{N}_X must be reachable from n_X^s . A node $n_X = (n_{\check{A}}, n_C)$ is an error node iff either $n_{\check{A}}$ or n_C is an error node. $\mathcal{N}_X^{\text{DW}}$ denotes the set of non-error nodes in X , such that $n_X = (n_{\check{A}}, n_C) \in \mathcal{N}_X^{\text{DW}} \Leftrightarrow (n_{\check{A}} \in \mathcal{N}_{\check{A}}^{\text{DW}} \wedge n_C \in \mathcal{N}_C^{\text{DW}})$.

Let $n_X = (n_{\check{A}}, n_C)$ and $n_X^t = (n_{\check{A}}^t, n_C^t)$ be nodes in \mathcal{N}_X ; let $\xi_{\check{A}} = n_{\check{A}} \rightarrow n_{\check{A}}^t$ be a finite path in \check{A} ; and let $\xi_C = n_C \rightarrow n_C^t$ be a finite path in C . Each edge, $e_X = (n_X \xrightarrow{\xi_{\check{A}}, \xi_C} n_X^t) \in \mathcal{E}_X$, is defined as a sequential execution of $\xi_{\check{A}}$ followed by ξ_C . The execution of e_X thus transfers control of X from n_X to n_X^t . The machine state of X is the concatenation of the machine states of \check{A} and C . The outside world of X , written Ω_X , is a pair of the outside worlds of \check{A} and C , i.e., $\Omega_X = (\Omega_{\check{A}}, \Omega_C)$. Similarly, the trace generated by X , written T_X , is a pair of the traces generated by \check{A} and C , i.e., $T_X = (T_{\check{A}}, T_C)$.

During an execution of $e_X = (n_X \xrightarrow{\xi_{\check{A}}, \xi_C} n_X^t) \in \mathcal{E}_X$, let $\vec{x}_{\check{A}}$ be variables in \check{A} just at the end of the execution of path $\xi_{\check{A}}$ (at $n_{\check{A}}^t$) but before the execution of path ξ_C (recall, $\xi_{\check{A}}$ executes before ξ_C). $\mathcal{D}_X : ((\mathcal{E}_X \times \mathcal{E}_C \times \mathbb{N}) \rightarrow \text{ExprList})$, called a *deterministic choice map*, is a partial function that maps edge $e_X \in \mathcal{E}_X$, and the n^{th} (for $n \in \mathbb{N}$) occurrence of an edge $e_C^\theta \in \xi_C$ labeled with instruction $\vec{v} := \theta(\vec{\tau})$ to a list of expressions $E(\vec{x}_{\check{A}})$.

The semantics of \mathcal{D}_X are such that, if $\mathcal{D}_X(e_X, e_C^\theta, n)$ is defined, then during an execution of e_X , an execution of the n^{th} occurrence of edge $e_C^\theta \in \xi_C$ labeled with $\vec{v} := \theta(\vec{\tau})$ is semantically equivalent to an execution of $\vec{v} := \mathcal{D}_X(e_X, e_C^\theta, n)$; otherwise, the original non-deterministic semantics of θ are used.

\mathcal{D}_X determinizes (or refines) the non-deterministic choices in C . For example, in a product graph X that correlates the programs in fig. 1b and fig. 1c, let $e_X^2 \in \mathcal{E}_X$ correlate single instructions I2 and A4.2. Let e_C^{I2, θ_a} represent the edge labeled with $\alpha_b := \theta(i_{32})$ as a part of the translation of the `alloc` instruction at I2, as seen in (ALLOC). Then, $\mathcal{D}_X(e_X^2, e_C^{I2, \theta_a}, 1) = \text{esp}$ is identified by the first operand of the annotated `allocs` instruction at A4.2. Similarly, if another edge e_C^{I2, θ_m} (in the translation of `alloc` at I2) is labeled with $\theta(i_{32} \rightarrow i_8)$ (due to $M_C := \text{upd}_{[\alpha_b, \alpha_e]}(M_C, \theta(i_{32} \rightarrow i_8))$), then $\mathcal{D}_X(e_X^2, e_C^{I2, \theta_m}, 1) = M_{\bar{A}}$, i.e., the initial contents of the newly-allocated region in C are based on the contents of the correlated uninitialized stack region in \bar{A} . Similarly, let $e_X^1 \in \mathcal{E}_X$ correlate single instructions I1 and A4.1 so that $\mathcal{D}_X(e_X^1, e_C^{I1, \theta_a}, 1) = v_{I1}$ and $\mathcal{D}_X(e_X^1, e_C^{I1, \theta_m}, 1) = M_{\bar{A}}$.

For a path ξ_C in C , $[\xi_C]_{\mathcal{D}_X}^{e_X}$ denotes a *determinized path* that is identical to ξ_C except that: if $\mathcal{D}_X(e_X, e_C^\theta, n)$ is defined, then the n^{th} occurrence of edge $e_C^\theta \in \xi_C$, labeled with $\vec{v} := \theta(\vec{\tau})$, is replaced with a new edge $e_C^{\theta_n}$ labeled with $\vec{v} := \mathcal{D}_X(e_X, e_C^\theta, n)$.

Execution of a product graph X must begin at node n_X^s in an initial machine state where $\Omega_{\bar{A}} = \Omega_C$ and $T_{\bar{A}} =_{st} T_C$ hold. Thus, X is a transition graph with its execution semantics derived from the semantics of \bar{A} and C , and the map \mathcal{D}_X .

3.2 Analysis of the Determinized Product Graph

Let $X = \bar{A} \boxtimes C = (\mathcal{N}_X, \mathcal{E}_X, \mathcal{D}_X)$ be a determinized product graph. At each non-error node $n_X \in \mathcal{N}_X^{\text{bw}}$, we infer a node invariant, ϕ_{n_X} , which is a first-order logic predicate over state elements of X at node n_X that holds for all possible executions of X . A node invariant ϕ_{n_X} relates the values of state elements of C and \bar{A} that can be observed at n_X .

Definition 3.1 (Hoare Triple). Let $n_X = (n_{\bar{A}}, n_C) \in \mathcal{N}_X^{\text{bw}}$. Let $\xi_{\bar{A}} = n_{\bar{A}} \rightarrow n_{\bar{A}}^t$ and $\xi_C = n_C \rightarrow n_C^t$ be paths in \bar{A} and C . A *Hoare triple*, written $\{pre\}(\xi_{\bar{A}}; \xi_C)\{post\}$, denotes the statement: if execution starts at node n_X in state σ such that predicate $pre(\sigma)$ holds, and if paths $\xi_{\bar{A}}; \xi_C$ are executed in sequence to completion finishing in state σ' , then predicate $post(\sigma')$ holds.

Definition 3.2 (Path cover). At a node $n_X = (n_{\bar{A}}, n_C) \in \mathcal{N}_X$, for a path $\xi_{\bar{A}} = n_{\bar{A}} \rightarrow n_{\bar{A}}^t$, let $\forall_{1 \leq j \leq m} : e_X^j = n_X \xrightarrow{\xi_{\bar{A}}; \xi_C^j} n_X^{t_j}$ be all edges in \mathcal{E}_X , such that $n_X^{t_j} = (n_{\bar{A}}^t, n_C^{t_j})$. The set of edges $\{e_X^1, e_X^2, \dots, e_X^m\}$ covers path $\xi_{\bar{A}}$, written $\{e_X^1, e_X^2, \dots, e_X^m\} \langle \mathcal{D}_X, \xi_{\bar{A}} \rangle$, iff $\{\phi_{n_X}\}(\xi_{\bar{A}}; \epsilon) \{ \bigvee_{j=1}^m \text{pathcond}([\xi_C^j]_{\mathcal{D}_X}^{e_X^j}) \}$ holds.

Definition 3.3 (Path infeasibility). At a node $n_X = (n_{\bar{A}}, n_C) \in \mathcal{N}_X$, a path $\xi_{\bar{A}} = n_{\bar{A}} \rightarrow n_{\bar{A}}^t$ is *infeasible* at n_X iff $\{\phi_{n_X}\}(\xi_{\bar{A}}; \epsilon) \{ \text{false} \}$ holds.

Definition 3.4 (Mutually exclusive paths). Two paths, $\xi_P^1 = n_P \rightarrow n_P^{t_1}$ and $\xi_P^2 = n_P \rightarrow n_P^{t_2}$, both originating at node n_P are *mutually-exclusive*, written $\xi_P^1 \approx \xi_P^2$, iff neither is a prefix of the other.

Definition 3.5. A *pathset* $\langle \xi \rangle_P$ is a set of pairwise mutually-exclusive paths $\langle \xi \rangle_P = \{\xi_P^1, \xi_P^2, \dots, \xi_P^m\}$ originating at the same node n_P , i.e., $\forall_{1 \leq j \leq m} : \xi_P^j = n_P \rightarrow n_P^j$ and $\forall_{1 \leq j_1 < j_2 \leq m} : (\xi_P^{j_1} \approx \xi_P^{j_2})$.

3.2.1 X Requirements. The following requirements on X help witness $C \sqsupseteq \bar{A}$:

1. (Mutex \bar{A}): For each node n_X with *all* outgoing edges $\{e_X^1, e_X^2, \dots, e_X^m\}$ such that $e_X^j = (n_X \xrightarrow{\xi_{\bar{A}}^j, \xi_C^j} n_X^j)$ (for $1 \leq j \leq m$), the following holds: $\forall 1 \leq j_1, j_2 \leq m : ((\xi_{\bar{A}}^{j_1} = \xi_{\bar{A}}^{j_2}) \vee (\xi_{\bar{A}}^{j_1} \approx \xi_{\bar{A}}^{j_2}))$.
2. (Mutex C): At each node n_X , for a path $\xi_{\bar{A}}$, let $\{e_X^1, e_X^2, \dots, e_X^m\}$ be a set of *all* outgoing edges such that $e_X^j = n_X \xrightarrow{\xi_{\bar{A}}^j, \xi_C^j} n_X^j$ (for $1 \leq j \leq m$). Then, the set $\{\xi_C^1, \xi_C^2, \dots, \xi_C^m\}$ must be a pathset.
3. (Termination) For each non-error node $n_X = (n_{\bar{A}}, n_C) \in \mathcal{N}_X^{\text{DW}}$, $n_{\bar{A}}$ is a terminating node iff n_C is a terminating node.
4. (SingleIO): For each edge $e_X = (n_X \xrightarrow{\xi_{\bar{A}}^j, \xi_C^j} n_X^j) \in \mathcal{E}_X$, either both $\xi_{\bar{A}}$ and ξ_C are I/O paths, or both $\xi_{\bar{A}}$ and ξ_C are I/O-free.
5. (Well-formedness): If a node of the form $n_X = (_, \mathcal{W}_C)$ exists in \mathcal{N}_X , then n_X must be $(\mathcal{W}_{\bar{A}}, \mathcal{W}_C)$.
6. (Safety): If a node of the form $n_X = (\mathcal{U}_{\bar{A}}, _)$ exists in \mathcal{N}_X , then n_X must be $(\mathcal{U}_{\bar{A}}, \mathcal{U}_C)$.
7. (Similar-speed): Let $(e_X^1, e_X^2, \dots, e_X^m)$ be a cyclic path, so that $\forall 1 \leq j \leq m : e_X^j = (n_X^{f,j} \xrightarrow{\xi_{\bar{A}}^j, \xi_C^j} n_X^{t,j}) \in \mathcal{E}_X; n_X^{f,1} = n_X^{t,m}$; and $\bigwedge_{j=1}^{m-1} (n_X^{t,j} = n_X^{f,j+1})$. For each cyclic path, $(\neg \bigwedge_{j=1}^m (\xi_{\bar{A}}^j = \epsilon)) \wedge (\neg \bigwedge_{j=1}^m (\xi_C^j = \epsilon))$ holds.
8. (Coverage \bar{A}): For each non-error node $n_X = (n_{\bar{A}}, n_C) \in \mathcal{N}_X^{\text{DW}}$ and for each possible outgoing path $\xi_{\bar{A}}^o = n_{\bar{A}} \rightarrow n_{\bar{A}}^o$, either $\xi_{\bar{A}}^o$ is infeasible at n_X , or there exists $e_X = (n_X \xrightarrow{\xi_{\bar{A}}^j, \xi_C^j} n_X^j) \in \mathcal{E}_X$ such that either $\xi_{\bar{A}}^o$ is a prefix of $\xi_{\bar{A}}^j$ or $\xi_{\bar{A}}^o$ is a prefix of $\xi_{\bar{A}}^j$.
9. (Coverage C): At node n_X , for some $\xi_{\bar{A}}$, let $\{e_X^1, e_X^2, \dots, e_X^m\}$ be the set of *all* outgoing edges such that $e_X^j = n_X \xrightarrow{\xi_{\bar{A}}^j, \xi_C^j} (n_X^j, n_C^j)$ (for $1 \leq j \leq m$). Then, $\{e_X^1, e_X^2, \dots, e_X^m\} \langle \mathcal{D}_X, \xi_{\bar{A}} \rangle$ holds.
10. (Inductive): For each non-error edge $e_X = (n_X \xrightarrow{\xi_{\bar{A}}^j, \xi_C^j} n_X^j) \in \mathcal{E}_X$, $\{\phi_{n_X}\}(\xi_{\bar{A}}; [\xi_C]_{\mathcal{D}_X}^{e_X})\{\phi_{n_X^j}\}$ holds.
11. (Equivalence): For each non-error node $n_X = (n_{\bar{A}}, n_C) \in \mathcal{N}_X^{\text{DW}}$, $\Omega_{\bar{A}} = \Omega_C$ must belong to ϕ_{n_X} .
12. (Memory Access Correspondence) or (MAC): For each edge $e_X = (n_X \xrightarrow{\xi_{\bar{A}}^j, \xi_C^j} n_X^j) \in \mathcal{E}_X$, such that $n_X^j \neq (_, \mathcal{U}_C)$, $\{\phi_{n_X} \wedge (\Sigma_{\bar{A}}^{\text{rd}} = \Sigma_C^{\text{rd}} = \emptyset)\}(\xi_{\bar{A}}; [\xi_C]_{\mathcal{D}_X}^{e_X})\{(\Sigma_{\bar{A}}^{\text{rd}} \setminus \Sigma_C^{\text{rd}}) \subseteq \Sigma_{\bar{A}}^{G \cup F} \cup [\text{esp}, \text{stk}_e]\}$ and $\{\phi_{n_X} \wedge (\Sigma_{\bar{A}}^{\text{wr}} = \Sigma_C^{\text{wr}} = \emptyset)\}(\xi_{\bar{A}}; [\xi_C]_{\mathcal{D}_X}^{e_X})\{(\Sigma_{\bar{A}}^{\text{wr}} \setminus \Sigma_C^{\text{wr}}) \subseteq \Sigma_{\bar{A}}^{G \cup F \cup W} \cup [\text{esp}, \text{stk}_e]\}$ hold.
13. (MemEq): For each non-error node $n_X \in \mathcal{N}_X^{\text{DW}}$, $M_{\bar{A}} = \Sigma_{\bar{A}}^B \setminus (\Sigma_{\bar{A}}^{Z_I} \setminus \emptyset)$ M_C must belong to ϕ_{n_X} .

(MAC) effectively requires that for every access on path $\xi_{\bar{A}}$ to an address α belonging to region $r \in \{hp, cl\}$, there exists an access to α of the same read/write type on path $[\xi_C]_{\mathcal{D}_X}^{e_X}$. This requirement allows us to soundly over-approximate the set of addresses belonging to *hp* and *cl* for a faster SMT encoding (theorem 3.8 and section 4.2.3). For (MAC) to be meaningful, $\Sigma_{\bar{A}C}^{\text{rd}}$ and $\Sigma_{\bar{A}C}^{\text{wr}}$ must not be included in X 's state elements over which a node invariant ϕ_{n_X} is inferred.

The first seven are *structural requirements* (constraints on the graph structure of X) and the remaining six are *semantic requirements* (require discharge of proof obligations). The first eleven are *soundness requirements* (required for theorem 3.6), the first twelve are *fast-encoding requirements*, and all thirteen are *search-algorithm requirements* (required for search optimizations). Excluding (Coverage \bar{A}) and (Coverage C), the remaining eleven are called *non-coverage requirements*.

THEOREM 3.6. *If there exists $X = \bar{A} \boxtimes C$ that satisfies the soundness requirements, then $C \sqsupseteq \bar{A}$ holds.*

PROOF SKETCH. (Coverage \bar{A}) and (Coverage C) ensure the coverage of \bar{A} 's and C 's traces in X . For an error-free execution of X , (Equivalence) and (Similar-speed) ensure that the generated traces are stuttering equivalent; for executions terminating in an error, (SingleIO), (Well-formedness), and (Safety) ensure that $C \sqsupseteq \bar{A}$ holds by definition. See section A.4 for the coinductive proof. \square

3.2.2 Callers' Virtual Smallest Semantics. Construct C' and A' from C and A by using new callers' virtual smallest semantics such that assignments to Σ_C^{cv} and Σ_A^{cv} due to (ENTRY_C) and (ENTRY_A) respectively (figs. 3 and 4) are removed and uses of Σ_C^{cv} and Σ_A^{cv} due to (ENTRY_C) , (ENTRY_A) , $(\text{OP-ESP}')$, $(\text{LOAD}_{\bar{A}})$, $(\text{STORE}_{\bar{A}})$, (ALLOCS') , and (ALLOCV) are replaced with \emptyset :

- (1) In (ENTRY_C) and (ENTRY_A) , $\text{addrSetsAreWF}(\Sigma_P^{hp}, \Sigma_P^{cl}, \Sigma_P^{cv}, \dots, i_P^g, \dots, \Sigma_P^f, \dots, i_P^y, \dots, \Sigma_P^{vrdc})$ is replaced with $\text{addrSetsAreWF}(\Sigma_P^{hp}, \Sigma_P^{cl}, \dots, i_P^g, \dots, \Sigma_P^f, \dots, i_P^y, \dots, \Sigma_P^{vrdc})$ for $P \in \{C, A\}$.
- (2) In $(\text{OP-ESP}')$, $\text{intrvlInSet}(t, \text{esp} - 1_{i32}, \Sigma_{\bar{A}}^{\{\text{free}\}} \cup ((\Sigma_{\bar{A}}^{cv} \cup \Sigma_{\bar{A}}^{Z_I|v}) \setminus \Sigma_{\bar{A}}^F))$ is replaced with $\text{intrvlInSet}(t, \text{esp} - 1_{i32}, \Sigma_{\bar{A}}^{\text{free}} \cup (\Sigma_{\bar{A}}^{Z_I|v} \setminus \Sigma_{\bar{A}}^F))$.
- (3) In $(\text{LOAD}_{\bar{A}})$, $\text{ov}([p]_w, \Sigma_{\bar{A}}^{\text{free}} \cup ((\Sigma_{\bar{A}}^{cv} \cup \Sigma_{\bar{A}}^{Z_I|v}) \setminus \Sigma_{\bar{A}}^{F_{US}}))$ is replaced with $\text{ov}([p]_w, \Sigma_{\bar{A}}^{\text{free}} \cup ((\Sigma_{\bar{A}}^{Z_I|v} \setminus \Sigma_{\bar{A}}^{F_{US}}))$.
- (4) In $(\text{STORE}_{\bar{A}})$, $\text{ov}([p]_w, \Sigma_{\bar{A}}^{\{\text{free}\} \cup G_r \cup F_r} \cup ((\Sigma_{\bar{A}}^{cv} \cup \Sigma_{\bar{A}}^{Z_I|v}) \setminus \Sigma_{\bar{A}}^{F_w \cup S}))$ is replaced with $\text{ov}([p]_w, \Sigma_{\bar{A}}^{\{\text{free}\} \cup G_r \cup F_r} \cup ((\Sigma_{\bar{A}}^{Z_I|v} \setminus \Sigma_{\bar{A}}^{F_w \cup S}))$.
- (5) In (ALLOCS') , $\text{ov}([v]_w, \Sigma_{\bar{A}}^{cv} \cup \Sigma_{\bar{A}}^{Z_I|v})$ is replaced with $\text{ov}([v]_w, \Sigma_{\bar{A}}^{Z_I|v})$.
- (6) In (ALLOCV) , $\text{intrvlInSet}_a(v, v + w - 1_{i32}, \text{comp}(\Sigma_{\bar{A}}^{B \cup \{cv\}}))$ is replaced with $\text{intrvlInSet}_a(v, v + w - 1_{i32}, \text{comp}(\Sigma_{\bar{A}}^B))$.

Essentially, with callers' virtual smallest semantics, the cv region is made empty ($\Sigma_C^{cv} = \Sigma_A^{cv} = \emptyset$). With an empty cv , the address set of region free is computed as $\Sigma_P^{\text{free}} = \text{comp}(\Sigma_P^{B \cup \{cv\}})$ for $P \in \{C, A\}$.

Let \bar{A}' be obtained by annotating A' as described in section 2.4.3. Let \bar{A} be the annotated version of A , such that the annotations made in \bar{A} and \bar{A}' are identical.

THEOREM 3.7. *Given $X' = \bar{A}' \boxtimes C'$ that satisfies the fast-encoding requirements, it is possible to construct $X = \bar{A} \boxtimes C$ that also satisfies the fast-encoding requirements.*

PROOF SKETCH. Start by constructing $X = X'$. With a non-empty cv , \bar{A} may include more executions of a path of form $\xi_{\bar{A}} = n_{\bar{A}} \rightarrow \mathcal{W}_{\bar{A}}$; add new edges to \mathcal{E}_X , where each new edge correlates $\xi_{\bar{A}}$ with an empty C path ($\xi_C = \epsilon$). X should still satisfy the fast-encoding requirements. See section A.5 for the proof. \square

3.2.3 Safety-Relaxed Semantics. Construct A' from A (with callers' virtual smallest semantics) by using new safety-relaxed semantics for the assembly procedure such that: (1) a $\phi_l = \text{ov}([p]_w, \Sigma_{\bar{A}}^{\text{free}} \cup ((\Sigma_{\bar{A}}^{Z_I|v}) \setminus \Sigma_{\bar{A}}^{F_{US}}))$ check in $(\text{LOAD}_{\bar{A}})$ in A is replaced with $\phi'_l = \text{ov}([p]_w, (\Sigma_{\bar{A}}^{Z_I|v}) \setminus (\Sigma_{\bar{A}}^F \cup [\text{esp}, \text{cse}]))$ in A' ; (2) a $\phi_s = \text{ov}([p]_w, \Sigma_{\bar{A}}^{\{\text{free}\} \cup G_r \cup F_r} \cup ((\Sigma_{\bar{A}}^{Z_I|v}) \setminus \Sigma_{\bar{A}}^{F_w \cup S}))$ check in $(\text{STORE}_{\bar{A}})$ in A is replaced with $\phi'_s = \text{ov}([p]_w, (\Sigma_{\bar{A}}^{Z_I|v}) \setminus (\Sigma_{\bar{A}}^{F_w} \cup [\text{esp}, \text{cse}]))$ in A' ; and (3) a $\phi_r = \neg(\text{M}^{\text{cs}} =^{\text{cs}} M_A)$ check in (RET_A) in A is replaced with $\phi'_r = \text{false}$ in A' . Let \bar{A}' be obtained by annotating A' using instructions described in section 2.4.3. Let \bar{A} be the annotated version of A , such that the annotations made in \bar{A} and \bar{A}' are identical. Let C be the corresponding unoptimized IR procedure with the callers' virtual smallest semantics.

THEOREM 3.8. *Given $X' = \bar{A}' \boxtimes C$ that satisfies the fast-encoding requirements, it is possible to construct $X = \bar{A} \boxtimes C$ that also satisfies the fast-encoding requirements.*

PROOF SKETCH. Start by constructing $X = X'$. Because $\phi'_{l,s,r} \Rightarrow \phi_{l,s,r}$, \bar{A} may include more executions of a path of form $\xi_{\bar{A}} = n_{\bar{A}} \rightarrow \mathcal{U}_{\bar{A}}$. Add new edges to \mathcal{E}_X , where each new edge correlates $\xi_{\bar{A}}$ with some $\xi_C = n_C \rightarrow \mathcal{U}_C$. Because X' satisfies (MAC), the addition of such new edges will ensure that X satisfies (CoverageC). See section A.6 for the proof. \square

Using theorems 3.7 and 3.8, hereafter, we will use only the safety-relaxed and callers' virtual smallest semantics of the unoptimized IR and assembly procedures. We will continue to refer to the unoptimized IR

with the callers' virtual smallest semantics and assembly procedure with the safety-relaxed and callers' virtual smallest semantics as C and A respectively. The corresponding annotated procedure of A will be referred as \tilde{A} .

4 AUTOMATIC CONSTRUCTION OF A CROSS-PRODUCT

We now describe Dynamo, an algorithm that takes as input, the transition graphs corresponding to procedures C and A , and an *unroll factor* μ , and returns as output, annotated \tilde{A} and product graph $X = \tilde{A} \boxtimes C = (\mathcal{N}_X, \mathcal{E}_X, \mathcal{D}_X)$, such that all thirteen search-algorithm requirements are met. It identifies an inductive invariant network Φ_X that maps each non-error node $n_X \in \mathcal{N}_X^{\text{DW}}$ to its node invariant ϕ_{n_X} . Given enough computational time, Dynamo is guaranteed to find the required (\tilde{A}, X) if: (a) A is a translation of C through bisimilar transformations up to a maximum unrolling of μ ; (b) for two or more allocations or procedure calls that reuse stack space in A , their relative order in C is preserved in A ; (c) the desired annotation to \tilde{A} is identifiable either through search heuristics or through compiler hints; and (d) our invariant inference procedure is able to identify the required invariant network Φ_X that captures the compiler transformations across C and A . Dynamo constructs the solution incrementally, by relying on the property that for a non-coverage requirement to hold for fully-annotated \tilde{A} and fully-constructed X , it must also hold for partially-annotated \tilde{A} and a partially-constructed subgraph of X rooted at its entry node n_X^s .

Dynamo is presented in algorithm 1. The algorithm has two phases. In the first phase, identified by CORRELATE_AND_ANNOTATE (algorithm 1 in algorithm 1), Dynamo attempts to correlate the paths in A with the paths in C while simultaneously identifying the required annotation for A . At the successful completion of the first phase, all paths in the original, unannotated A are correlated. However, recall that the annotation instructions, (de)alloc_s and (de)alloc_v, have additional paths to error nodes $\mathcal{U}_{\tilde{A}}$ and $\mathcal{W}_{\tilde{A}}$ (figs. 5 and 6). These paths to error nodes are not correlated in the first phase. The second phase of the algorithm, identified by CORRELATE_NEW_ERROR_PATHS (algorithm 1 in algorithm 1), correlates these additionally introduced (error) paths.

The sub-procedure *constructX()*, used in both phases, identifies the required correlations and annotation and builds the product program X incrementally. It assumes the availability of an oracle. It assumes the availability of a **chooseFrom** operator, such that $\rho \leftarrow \text{chooseFrom } \vec{\rho}$ chooses a quantity ρ from a finite set $\vec{\rho}$, such that Dynamo is able to complete the refinement proof, if such a choice exists. If the search space is limited, an exhaustive search could be used to implement **chooseFrom**. Otherwise, a counterexample-guided best-first search procedure (described later) is employed to approximate **chooseFrom**.

$\text{io}(n_P)$ evaluates to true iff n_P is either a source or sink node of an I/O path. $\text{term}(n_P)$ evaluates to true iff n_P is a terminating node. Dynamo first identifies an ordered set of nodes $Q_P \subseteq \mathcal{N}_P$, called the *cut points* in procedure P (*getCutPointsInRPO*), such that $Q_P \supseteq \{n_P : n_P \in \mathcal{N}_P \wedge (n_P = n_P^s \vee \text{io}(n_P) \vee \text{term}(n_P))\}$ and the maximum length of a path between two nodes in Q_P (not containing any other intermediate node that belongs to Q_P) is finite.

The algorithm to identify Q_P first initializes $Q_P := \{n_P : n_P \in \mathcal{N}_P \wedge (n_P = n_P^s \vee \text{io}(n_P) \vee \text{term}(n_P))\}$, and then identifies all cycles in the transition graph that do not already contain a cut point; for each such cycle, the first node belonging to that cycle in reverse postorder is added to Q_P . In fig. 1c, $Q_{\tilde{A}}$ includes constituent nodes of assembly instructions at A1, A9, A14, and exit, where exit is the destination node of the error-free halt instruction due to the procedure return at A17.

A *simple path* $q_P \rightarrow q_P^t$ is a path connecting two cut points $q_P, q_P^t \in Q_P$, and not containing any other cut point as an intermediate node; q_P^t is called a *cut-point successor* of q_P . By definition, a simple path must

Algorithm 1: Automatic construction of X

```

1  Function Dynamo( $A, C, \mu$ )
2     $\tilde{A} \leftarrow A$ ;    $N_X \leftarrow \{(n_A^s, n_C^s)\}$ ;    $\mathcal{E}_X \leftarrow \emptyset$ ;    $\mathcal{D}_X \leftarrow \emptyset$ ;    $\Phi_X \leftarrow \{(n_A^s, n_C^s) \mapsto (\Omega_{\tilde{A}} = \Omega_C)\}$ ;
3    if  $\neg \text{constructX}(\tilde{A}, C, \mu, N_X, \mathcal{E}_X, \mathcal{D}_X, \Phi_X, \text{CORRELATE\_AND\_ANNOTATE})$  then
4      return Failure
5    if  $\neg \text{constructX}(\tilde{A}, C, \mu, N_X, \mathcal{E}_X, \mathcal{D}_X, \Phi_X, \text{CORRELATE\_NEW\_ERROR\_PATHS})$  then
6      return Failure
7    if  $\neg \text{checkCoverageReqs}(N_X, \mathcal{E}_X, \mathcal{D}_X, \Phi_X, \tilde{A}, C)$  then
8      return Failure
9    return Success( $\tilde{A}, (N_X, \mathcal{E}_X, \mathcal{D}_X), \Phi_X$ )
10 end

11 Function constructX( $\tilde{A}, C, \mu, N_X, \mathcal{E}_X, \mathcal{D}_X, \Phi_X, \text{phase}$ )
12    $Q_{\tilde{A}} \leftarrow \text{getCutPointsInRPO}(\tilde{A})$ ;
13   foreach  $q_{\tilde{A}}$  in  $Q_{\tilde{A}}$  do
14     foreach  $q_{\tilde{A}}^t$  in  $\text{cutPointSuccessors}(q_{\tilde{A}}, Q_{\tilde{A}}, \tilde{A})$  do
15       foreach  $\xi_{\tilde{A}}$  in  $\text{getAllSimplePathsBetweenCutPoints}(q_{\tilde{A}}, q_{\tilde{A}}^t, \tilde{A})$  do
16         if  $\text{pathsIsInfeasible}(\xi_{\tilde{A}}, N_X, \Phi_X)$  then
17           continue
18         if  $\text{pathExists}(\xi_{\tilde{A}}, \mathcal{E}_X)$  then
19           continue
20         foreach  $\xi_C$  in  $\text{chooseFrom correlatedPathsInCOptions}(\xi_{\tilde{A}}, \mu, N_X, \mathcal{E}_X, \tilde{A}, C)$  do
21           if  $\text{phase} = \text{CORRELATE\_AND\_ANNOTATE}$  then
22              $(\tilde{A}, \xi_{\tilde{A}}) \leftarrow \text{chooseFrom asmAnnotOptions}(\xi_{\tilde{A}}, \xi_C, \tilde{A}, C)$ ;
23           end
24            $\vec{\xi}_{\tilde{A}}^t, \vec{\xi}_C^t \leftarrow \text{breakIntoSingleIOPaths}(\xi_{\tilde{A}}^t), \text{breakIntoSingleIOPaths}(\xi_C^t)$ ;
25            $\vec{\xi}_{\tilde{A}}^*, \vec{\xi}_C^* \leftarrow \text{trimToMatchPathToErrorNode}(\vec{\xi}_{\tilde{A}}^t, \vec{\xi}_C^t)$ ;
26           if  $\neg \text{haveSimilarStructure}(\vec{\xi}_{\tilde{A}}^*, \vec{\xi}_C^*)$  then
27             return Failure
28           foreach  $\xi_A' = n_{\tilde{A}} \rightarrow n_{\tilde{A}}^t, \xi_C' = n_C \rightarrow n_C^t$  in  $\text{zip}(\vec{\xi}_{\tilde{A}}^*, \vec{\xi}_C^*)$  do
29              $e_X \leftarrow (\xi_A'; \xi_C')$ ;    $n_X^t \leftarrow (n_{\tilde{A}}^t, n_C^t)$ ;
30             if  $\text{addingEdgeWillCreateEmptyCCycle}(N_X, \mathcal{E}_X, e_X)$  then
31               return Failure
32              $\mathcal{E}_X \leftarrow \mathcal{E}_X \cup \{e_X\}$ ;    $N_X \leftarrow N_X \cup \{n_X^t\}$ ;
33              $\mathcal{D}_X \leftarrow \text{addDetMappings}(e_X, \mathcal{D}_X)$ ;
34              $\Phi_X \leftarrow \text{inferInvariantsAndCounterexamples}(n_X^t, N_X, \mathcal{E}_X, \mathcal{D}_X, \Phi_X, \tilde{A}, C)$ ;
35             if  $\neg \text{checkSemanticReqsExceptCoverage}(N_X, \mathcal{E}_X, \mathcal{D}_X, \Phi_X, \tilde{A}, C)$  then
36               return Failure
37           end
38         end
39       end
40     end
41   end
42   return Success
43 end

```

be finite. The $\text{cutPointSuccessors}()$ function takes a cut point q_P and returns all its cut-point successors in reverse postorder. In our example, the cut-point successors of a node at instruction A9 are (constituent nodes of) A9, A14, $\mathcal{U}_{\tilde{A}}$, and $\mathcal{W}_{\tilde{A}}$. $\text{getAllSimplePathsBetweenCutPoints}(q_P, q_P^t, P)$ returns *all* simple paths of the form $q_P \rightarrow q_P^t$, for $q_P, q_P^t \in Q_P$. Given a simple path $\xi_{\tilde{A}} = q_{\tilde{A}} \rightarrow q_{\tilde{A}}^t$, $\text{pathsIsInfeasible}(\xi_{\tilde{A}}, q_{\tilde{A}}, N_X, \Phi_X)$ returns true iff $\xi_{\tilde{A}}$ is infeasible at every node $n_X = (q_{\tilde{A}}, _) \in N_X$; our algorithm ensures there can be at most one $n_X = (q_{\tilde{A}}, _) \in N_X$ for each $q_{\tilde{A}} \in Q_{\tilde{A}}$. Similarly, $\text{pathExists}(\xi_{\tilde{A}}, \mathcal{E}_X)$ returns true iff $\xi_{\tilde{A}}$ is already correlated with some $\xi_C = q_C \rightarrow q_C^t$ in \mathcal{E}_X (i.e., $\exists e_X : e_X = (q_{\tilde{A}}, q_C) \xrightarrow{\xi_{\tilde{A}}; \xi_C} (q_{\tilde{A}}^t, q_C^t) \in \mathcal{E}_X$ holds). Because the same $\text{constructX}()$ procedure is invoked in both phases, the use of $\text{pathExists}()$ in algorithm 1 of algorithm 1 is an optimization to avoid correlating the same paths again in the second phase. In the second phase, $\text{pathExists}(\xi_{\tilde{A}}, \mathcal{E}_X)$ would return false only if $\xi_{\tilde{A}}$ corresponds to an error path due to an annotated (de)alloc_{s,v} instruction.

correlatedPathsInCOptions(). *correlatedPathsInCOptions*($\xi_{\bar{A}}, \dots$) identifies options for candidate pathsets $[\langle \xi \rangle_C]$, that can potentially be correlated with $\xi_{\bar{A}} = q_{\bar{A}} \rightarrow q_{\bar{A}}^t$, and the **chooseFrom** operator chooses a pathset $\langle \xi \rangle_C$ from it. A path $\xi_C \in \langle \xi \rangle_C$ need not be a simple path, and can visit any node $n_C \in \mathcal{N}_C$ up to μ times. All paths in $\langle \xi \rangle_C$ must originate at a unique cut-point q_C such that $(q_{\bar{A}}, q_C) \in \mathcal{N}_X$. By construction, there will be exactly one such $(q_{\bar{A}}, q_C)$ in \mathcal{N}_X . Paths in $\langle \xi \rangle_C$ may have different end points however. For example, $\langle \xi \rangle_C = \{\epsilon\}$ and $\langle \xi \rangle_C = \{I3 \rightarrow I4 \rightarrow I7, I3 \rightarrow \mathcal{U}_C, I3 \rightarrow I4 \rightarrow \mathcal{U}_C\}$ may be potential candidates for $\xi_{\bar{A}} = A9 \rightarrow A10 \rightarrow A11 \rightarrow A9$ in fig. 1.

If $q_{\bar{A}}^t \notin \{\mathcal{U}_{\bar{A}}, \mathcal{W}_{\bar{A}}\}$, *correlatedPathsInCOptions()* returns candidates, where a candidate pathset $\langle \xi \rangle_C$ is a maximal set such that each path $\xi_C \in \langle \xi \rangle_C$ either (a) ends at a unique non-error destination cut-point node, say q_C^t (i.e., all paths $\xi_C \in \langle \xi \rangle_C$ ending at a non-error node end at q_C^t), or (b) ends at error node \mathcal{U}_C . This path enumeration strategy is the same as the one used in Counter [Gupta et al. 2020]; this strategy supports path specializing compiler transformations like loop peeling, unrolling, splitting, unswitching, etc., but does not support a path de-specializing transformation like loop re-rolling. If $q_{\bar{A}}^t = \mathcal{U}_{\bar{A}}$, *correlatedPathsInCOptions()* returns candidates, where a candidate pathset $\langle \xi \rangle_C$ is a maximal set such that each path $\xi_C \in \langle \xi \rangle_C$ ends at \mathcal{U}_C . The algorithm identifies a correlation for a path $\xi_{\bar{A}} = q_{\bar{A}} \rightarrow \mathcal{W}_{\bar{A}}$ only after correlations for all other paths of the form $\xi_{\bar{A}}^{\mathcal{W}} = q_{\bar{A}} \rightarrow q_{\bar{A}}^{\mathcal{W}}$ (for $q_{\bar{A}}^{\mathcal{W}} \neq \mathcal{W}_{\bar{A}}$) have been identified: a pathset candidate $\langle \xi \rangle_C$ that has already been correlated with some other path $\xi_{\bar{A}}^{\mathcal{W}}$ is then prioritized for correlation with $\xi_{\bar{A}}$.

For example, in fig. 1c, for a cyclic path $\xi_{\bar{A}}$ from a node at A9 to itself, one of the candidate pathsets, $\langle \xi \rangle_C$, returned by this procedure (at $\mu = 1$) contains eleven paths originating at I4 in fig. 1b: one that cycles back to I4 and ten that terminate at \mathcal{U}_C (for each of the ten memory accesses in the path). For example, to evaluate the expression $v[*i]$, two memory loads are required, one at address i and another at $\&v[*i]$, and each such load may potentially transition to \mathcal{U}_C due to the `accessIsSafeCτ,a` check evaluating to false in (LOAD_C). A path that terminates at \mathcal{U}_C represents correlated transitions from node (A9, I4) in X such that \bar{A} remains error-free (to end at A9) but C triggers \mathcal{U} , e.g., if the memory access `mem4[esi+4*eax]` in \bar{A} (corresponding to $v[*i]$ in C) overshoots the stack space corresponding to variable v but still lies within the stack region stk .

asmAnnotOptions(). For each simple path $\xi_{\bar{A}}$, and each (potentially non-simple) path ξ_C in $\langle \xi \rangle_C$ ⁷, *asmAnnotOptions()* enumerates the options for annotating $\xi_{\bar{A}}$ with `allocs,v`, `deallocs,v` instructions and operands for call instructions, and the **chooseFrom** operator chooses one.

An annotation option includes the positions and the operands of the (de)allocation instructions (allocation site, alignment, address, and size). For a procedure-call, an annotation option also includes the arguments' types and values, and the set of callee-observable regions. The annotations for the callee name/address and the (de)allocations of procedure-call arguments in $\xi_{\bar{A}}$ are uniquely identified using the number and type of arguments in the candidate correlated path ξ_C using the calling conventions. Similarly, the annotation of callee-observable regions follows from the regions observable by the correlated procedure call in ξ_C .

These annotations thus update A to incrementally construct \bar{A} . If untrusted compiler hints are available, they are used to precisely identify these annotations. In a blackbox setting, where no compiler hints are available, we reduce the search space for annotations (at the cost of reduced generality) using the following three restrictions: (1) An `allocs,v` (`deallocs,v`) annotation is annotated in $\xi_{\bar{A}}$ only if an `alloc` (`dealloc`) instruction is present in ξ_C ; (2) an `allocs,v` (`deallocs,v`) annotation is added only after (before) an instruction

⁷The number of paths can be exponential in procedure size, and so our implementation represents a pathset using a series-parallel digraph [Gupta et al. 2020] and annotates a pathset in \bar{A} in a single step. Similarly, a pathset in \bar{A} is correlated with a pathset in C in a single step. For easier exposition, the presented algorithm correlates each path individually.

that updates esp ; moreover, for alloc_s , esp is used as the local variable's address expression; (3) for a single allocation site in C , at most one $\text{alloc}_{s,v}$ instruction (but potentially multiple $\text{dealloc}_{s,v}$ instructions) is added to \tilde{A} . Thus, in a blackbox setting, due to the third restriction, a refinement proof may fail if the compiler specializes a path containing a local variable allocation. Due to the second restriction, a refinement proof may fail for certain (arguably rare) types of order-preserving stack reallocation and stack merging performed by the compiler. Note that these limitations hold only for the blackbox setting.

$\text{asmAnnotOptions}()$ returns the (options for) updated \tilde{A} and $\xi_{\tilde{A}}$ as output. An annotation updates $\xi_{\tilde{A}}$ by inserting edges corresponding to the error-free execution of a (de) $\text{alloc}_{s,v}$ instruction (recall the graph translations presented in figs. 5 and 6). Thus, $\xi_{\tilde{A}}$ only covers the error-free execution of an annotated (de) $\text{alloc}_{s,v}$ instruction and the remaining error-going paths of (de) $\text{alloc}_{s,v}$ are not correlated in this step of $\text{constructX}()$. These error-going paths are correlated in the second call to $\text{constructX}()$ when $\text{phase} = \text{CORRELATE_NEW_ERROR_PATHS}$; because \tilde{A} is already annotated at this point, $\text{asmAnnotOptions}()$ is not invoked in this second call.

After annotations, $\xi_{\tilde{A}}$ may become a non-simple path due to the extra I/O instructions introduced by the annotations. The (potentially non-simple) output path $\xi_{\tilde{A}}$ is thus broken into a sequence of constituent paths $\vec{\xi}'_{\tilde{A}}$ through $\text{breakIntoSingleIOPaths}()$ so that each I/O path appears by itself (and not as a sub-path of a longer constituent path) in $\vec{\xi}'_{\tilde{A}}$ — this caters to the (SingleIO) requirement. The same exercise is repeated for (also potentially non-simple) ξ_C to obtain $\vec{\xi}'_C$. (SingleIO) permits an I/O path to be correlated with only an I/O path. However, this may not be possible if one of the paths terminates early due to error, e.g., if $\vec{\xi}'_C$ has fewer paths than $\vec{\xi}'_{\tilde{A}}$ because (the last path in) $\vec{\xi}'_C$ ends at \mathcal{U}_C (similarly, if $\vec{\xi}'_{\tilde{A}}$ ends at $\mathcal{W}_{\tilde{A}}$ or $\mathcal{U}_{\tilde{A}}$). Recall that our refinement definition does not impose any requirement on \tilde{A} when C terminates with error \mathcal{U} , nor on C when \tilde{A} terminates with \mathcal{W} . Therefore, $\text{trimToMatchPathToErrorNode}(\vec{\xi}'_{\tilde{A}}, \vec{\xi}'_C)$ trims the path sequences $\vec{\xi}'_{\tilde{A}}$ and $\vec{\xi}'_C$ to length of the shorter sequence if $\vec{\xi}'_C$ ends at \mathcal{U} or $\vec{\xi}'_{\tilde{A}}$ ends at \mathcal{W} (otherwise $\vec{\xi}'_{\tilde{A}}$ and $\vec{\xi}'_C$ are returned unmodified). A failure is returned if the potentially trimmed sequences $\vec{\xi}'_{\tilde{A}}$ and $\vec{\xi}'_C$ do not have similar structures ($\text{haveSimilarStructure}()$). Let $\text{pos}(\xi, \vec{\xi})$ represent the position of path ξ in a sequence of paths $\vec{\xi}$. $\text{haveSimilarStructure}(\vec{\xi}'_{\tilde{A}}, \vec{\xi}'_C)$ returns true iff $\vec{\xi}'_{\tilde{A}}$ and $\vec{\xi}'_C$ are of the same size, and for paths $\xi'_C \in \vec{\xi}'_C$ and $\xi'_{\tilde{A}} \in \vec{\xi}'_{\tilde{A}}$, if $\text{pos}(\xi'_C, \vec{\xi}'_C) = \text{pos}(\xi'_{\tilde{A}}, \vec{\xi}'_{\tilde{A}})$, then either both ξ'_C and $\xi'_{\tilde{A}}$ are I/O paths of same structure (i.e., they are either both reads or both writes for the same type of value) or both are I/O free.

Incremental Construction of (\tilde{A}, X) . For each simple path $\xi'_{\tilde{A}}$ in $\vec{\xi}'_{\tilde{A}}$ enumerated in execution order, Dynamo correlates it with ξ'_C , such that $\text{pos}(\xi'_C, \vec{\xi}'_C) = \text{pos}(\xi'_{\tilde{A}}, \vec{\xi}'_{\tilde{A}})$ (through zip in algorithm 1). This candidate correlation $(\xi'_{\tilde{A}}, \xi'_C)$ is checked against a violation of (Similar-speed) ($\text{addingEdgeWillCreateEmptyCCycle}()$) before getting added as an edge e_X to \mathcal{E}_X , adding the destination node to \mathcal{N}_X if not already present.

If ξ'_C represents a path between $\text{wr}(\text{allocBegin}(\dots))$ and $\text{wr}(\text{allocEnd}(\dots))$ for an alloc instruction in C , and $\xi'_{\tilde{A}}$ is a corresponding path due to an $\text{alloc}_{s,v}$ instruction, and edges $e_C^{\theta_a}$ and $e_C^{\theta_m}$ in ξ'_C are labeled with instructions $\alpha_b := \theta(i_{32})$ and $\theta(i_{32} \rightarrow i_8)$ respectively due to (ALLOC), we add mappings $\mathcal{D}_X(e_X, e_C^{\theta_a}, 1) = v$ and $\mathcal{D}_X(e_X, e_C^{\theta_m}, 1) = M_{\tilde{A}}$, where v is the address defined in $\xi'_{\tilde{A}}$ due to either (ALLOCS) or (ALLOCV) ($\text{addDetMappings}(e_X)$). Notice that our algorithm only populates $\mathcal{D}_X(e_X, e_C^{\theta}, n)$ for $n = 1$, even though section 3.1 defines \mathcal{D}_X more generally.

If the destination node is not an error node, then the $\text{inferInvariantsAndCounterexamples}()$ procedure updates the invariant network Φ_X due to the addition of this new edge. The non-coverage requirements are checked after invariant inference ($\text{checkSemanticReqsExceptCoverage}$) and a candidate is discarded if the check fails.

$$\begin{array}{l}
\boxed{\text{affine}} \sum_i c_i v_i = c \quad \boxed{\text{ineqC}} \pm v \leq_s 2^c \quad \boxed{\text{ineq}} v_1 \odot v_2 \quad \boxed{\text{spOrd}} \boxed{\text{sp}, p_A^j} \leq_u (\boxed{\text{sp}, p_A^j} - v) \\
\boxed{\text{AllocEq}} \forall_{r \in B} \Sigma_C^r = \Sigma_{\tilde{A}}^r \quad \boxed{\text{MemEq}} M_C = \Sigma_{\tilde{A}}^B \setminus (\Sigma_{\tilde{A}}^{Z_I} \setminus v) M_{\tilde{A}} \quad \boxed{\text{zEmpty}} \{\Sigma_C^z, \Sigma_{\tilde{A}}^z \mid^s, \Sigma_{\tilde{A}}^z \mid^o\} \{=, \neq\} \emptyset \\
\boxed{\text{spzBd}} \boxed{\text{em}, z} \vee (\boxed{\text{sp}, p_A^j} \odot \{\boxed{\text{lb}, z}, \boxed{\text{ub}, z}\}) \quad \boxed{\text{spzBd}'} \boxed{\text{em}, z} \vee (\boxed{\text{sp}, p_A^j} \leq_u (\boxed{\text{lb}, z} - \boxed{\text{1stSz}, z})) \\
\boxed{\text{gfySz}} \forall_{r \in \text{GUFUY} \setminus \{\text{vrdc}\}} (\boxed{\text{sz}, r} = \text{SZ}(\text{T}(r))) \quad \boxed{\text{vrdcSz}} (\boxed{\text{em}, \text{vrdc}} \Leftrightarrow \boxed{\text{sz}, \text{vrdc}} = 0) \quad \boxed{\text{Empty}} \forall_{r \in \text{GUFUYUZZ}} (\Sigma_{\tilde{A}}^r = \emptyset \Leftrightarrow \boxed{\text{em}, r}) \\
\boxed{\text{gfyIntvl}} \forall_{r \in \text{GUFUY}} ((\boxed{\text{sz}, r} = 0) \vee ((\boxed{\text{lb}, r} \leq_u \boxed{\text{ub}, r}) \wedge (\boxed{\text{ub}, r} = \boxed{\text{lb}, r} + \boxed{\text{sz}, r} - 1_{132}) \wedge (\boxed{\text{lb}, r}, \boxed{\text{ub}, r}] = \Sigma_{\tilde{A}}^r))) \\
\boxed{\text{zIntvl}} \boxed{\text{em}, z} \vee ((\boxed{\text{lb}, z} \leq_u \boxed{\text{ub}, z}) \wedge (\boxed{\text{lb}, z} + \boxed{\text{1stSz}, z} - 1_{132} = \boxed{\text{ub}, z}) \wedge (\boxed{\text{lb}, z}, \boxed{\text{ub}, z}] = \Sigma_{\tilde{A}}^z)) \\
\boxed{\text{zaBd}} \boxed{\text{em}, za} \vee ((\boxed{\text{lb}, za} \leq_u \boxed{\text{ub}, za}) \wedge (\boxed{\text{lb}, za} + \boxed{\text{1stSz}, za} - 1_{132} \leq_u \boxed{\text{ub}, za}) \wedge (\boxed{\text{lb}, za} = \text{lb}(\Sigma_{\tilde{A}}^a) \wedge \boxed{\text{ub}, za} = \text{ub}(\Sigma_{\tilde{A}}^a))) \\
\boxed{\text{StkBd}} \Sigma_{\tilde{A}}^{\{\text{stk}\} \cup Y} \cup (\Sigma_{\tilde{A}}^Z \setminus (\Sigma_{\tilde{A}}^{Z_I} \setminus v)) = [\text{esp}, \boxed{\text{stk}_e}] \quad \boxed{\text{csBd}} \Sigma_{\tilde{A}}^{\{\text{cs}, \text{cl}\}} = [\boxed{\text{stk}_e} + 1, \boxed{\text{cs}_e}] \\
\boxed{\text{NoOverlapC}} \neg \text{ov}(\Sigma_{\tilde{A}}^{hp}, \Sigma_{\tilde{A}}^{cl}, \Sigma_{\tilde{A}}^{\text{vrdc}}, \dots, i_A^g, \dots, i_A^y, \dots, \Sigma_{\tilde{A}}^z) \quad \boxed{\text{ROMC}} \forall_{r \in Gr} M_C =_{i_C^r} \text{ROM}_{\tilde{A}}^r(i_C^r) \\
\boxed{\text{NoOverlapA}} \neg \text{ov}(\Sigma_{\tilde{A}}^{hp, \text{cl}} \cup \text{GUY}, \dots, \Sigma_{\tilde{A}}^z \mid^s, \dots, \Sigma_{\tilde{A}}^f, \dots, \Sigma_{\tilde{A}}^{\text{stk}}, \Sigma_{\tilde{A}}^{\text{cs}}) \quad \boxed{\text{ROMA}} \forall_{r \in Fr} M_{\tilde{A}} =_{i_A^r} \text{ROM}_{\tilde{A}}^r(i_A^r)
\end{array}$$

Fig. 7. Predicate grammar for constructing candidate invariants. v represents a bitvector variable (registers, stack slots, and ghost variables), c represents a bitvector constant. $\odot \in \{\leq_s, <_s, >_s, \geq_s, u\}$.

When all simple paths between the cut points of \tilde{A} are exhausted, the (Coverage \tilde{A}) requirement must be satisfied by construction. *checkCoverageRequirements()* further checks the satisfaction of (CoverageC) before returning Success. Dynamo is sound because it returns Success only if all the thirteen search-algorithm requirements are satisfied.

The **chooseFrom** operator must attempt to maximize the chances of returning Success, even if only a fraction of the search space has been explored. Dynamo uses the counterexamples generated when a proof obligation is falsified (e.g., during invariant inference) to guide the search towards the more promising options. A counterexample is a proxy for the machine states of C and \tilde{A} that may appear at a node n_X during the lockstep execution encoded by X . Thus, if at any step during the construction of X , the execution of a counterexample for a candidate partial solution (\tilde{A}, X) results in the violation of a non-coverage requirement, that candidate is discarded. Further, counterexample execution opportunistically weakens the node invariants in X . Like Counter, we use the number of live registers in \tilde{A} related through the current invariants in Φ_X to rank the enumerated partial candidate solutions to implement a best-first search.

4.1 Invariant Inference

We use a counterexample-guided inference algorithm to identify node invariants [Gupta et al. 2020]. Candidate invariants at a node n_X of a partial product-graph are formed by conjuncting predicates drawn from the grammar shown in fig. 7. Apart from affine ($\boxed{\text{affine}}$) and inequality relations ($\boxed{\text{ineq}}$ and $\boxed{\text{ineqC}}$) for relating values across C and \tilde{A} , the guesses attempt to equate the allocation and memory state of common regions across the two procedures ($\boxed{\text{AllocEq}}$ and $\boxed{\text{MemEq}}$).

Recall that we save stackpointer value at the boundary of a stackpointer updating instruction at PC p_A^j in ghost variable $\boxed{\text{sp}, p_A^j}$ ((OP-ESP) in fig. 4). To prove separation between different local variables, we require invariants that lower-bound the gap between two ghost variables, say $\boxed{\text{sp}, p_A^{j_1}}$ and $\boxed{\text{sp}, p_A^{j_2}}$, by some value v that depends on the allocation size operand of an `allocs` instruction ($\boxed{\text{spOrd}}$). To capture the various relations between lower bounds, upper bounds, region sizes, and $\boxed{\text{sp}, p_A^j}$, the guessing grammar includes shapes $\boxed{\text{spzBd}}$ and $\boxed{\text{spzBd}'}$ that are of the form: “either a local variable region is empty or its bounds are related to $\boxed{\text{sp}, p_A^j}$ in these possible ways”. $\boxed{\text{zEmpty}}$ tracks the emptiness of the address-set of a local region. Together, these predicate shapes (along with $\boxed{\text{affine}}$ and $\boxed{\text{ineq}}$ relations between $\boxed{\text{sp}, p_A^j}$) enable disambiguation between stack writes involving spilled pseudo-registers and stack-allocated locals.

The predicate shapes listed below the dividing line segment in fig. 7 encode the *global invariants* that hold by construction (due to our execution semantics) at every non-error product-graph node n_X . $\boxed{\text{gfySz}}$, $\boxed{\text{vrdcSz}}$, and $\boxed{\text{gfyIntvl}}$ together encode the fact that the ghost variables associated with a region $r \in G \cup F \cup Y$ track its bounds, size, and that the address set of r is an interval. $\boxed{\text{Empty}}$ encodes that the ghost variable $\text{em}.r$ for $r \in G \cup F \cup Y \cup Z$ tracks the emptiness of the region r . $\boxed{\text{zlIntvl}}$ captures the property that a local variable region zl , if non-empty, must be an interval of size $\boxed{\text{1stSz.zl}}$. $\boxed{\text{zaBd}}$ captures a weaker property for a local region za (allocated using $\text{alloca}()$): if non-empty, this region must be bounded by its ghost variables and the region must be at least $\boxed{\text{1stSz.za}}$ bytes large. $\boxed{\text{StkBd}}$ encodes the invariant that the interval $[\text{esp}, \text{stk}_e]$ represents the union of the address sets of stk , regions in Y , and stack-allocated local regions $(\Sigma_{\tilde{A}}^Z \setminus (\Sigma_{\tilde{A}}^{Zl})^v)$; $\boxed{\text{csBd}}$ is similarly shaped and encodes that the interval $[\text{stk}_e + 1, \text{cs}_e]$ represents the union of the address sets of regions cs and cl . $\boxed{\text{NoOverlapC}}$ encodes the disjointedness of all regions $r \in B$. $\boxed{\text{NoOverlapA}}$ encodes the disjointedness of all regions in \tilde{A} except virtually-allocated regions. Finally, $\boxed{\text{ROMC}}$ and $\boxed{\text{ROMA}}$ encode the preservation of memory contents of read-only regions in C and \tilde{A} .

A dataflow analysis [Andersen 1994] computes the possible states of $\beta()$ and $\beta_M()$ maps at each $n_C \in \mathcal{N}_C$, and the over-approximate solution is added to ϕ_{n_X} for each $n_X = (_, n_C)$.

4.2 SMT Encoding

At a non-error node n_X , a proof obligation is represented as a first-order logic predicate over the state elements at n_X and discharged using an SMT solver. The machine states of C and \tilde{A} are represented using bitvectors (for a register/variable), arrays (for memory), and uninterpreted functions (for $\text{read}_{\vec{r}}(\Omega_P)$ and $\text{io}(\Omega_P, \text{rw}, \vec{v})$). For address sets, we encode the set-membership predicate $\alpha \in \Sigma_P^r$ for an arbitrary address α , region identifier r , and procedure $P \in \{C, \tilde{A}\}$. All other address set operations can be expressed in terms of the set-membership predicate (section A.8). To simplify the encodings, we rely on the correct-by-construction invariants in fig. 7 and assume that ϕ_{n_X} satisfies the (Equivalence), (MAC), and (MemEq) requirements. Notice that (Equivalence) implies $\boxed{\text{AllocEq}}$.

Recall that for $z \in Z_l$, at a node $n_X \in \mathcal{N}_X$, $\Sigma_{\tilde{A}}^z|s$ and $\Sigma_{\tilde{A}}^z|v$ represent the address sets corresponding to the stack and virtual allocations performed in \tilde{A} for z . Let $Zls = \{z \mid z \in Z_l \wedge \Sigma_{\tilde{A}}^z|s \neq \emptyset\}$ and $Zlv = \{z \mid z \in Z_l \wedge \Sigma_{\tilde{A}}^z|v \neq \emptyset\}$ represent the set of stack-allocated locals and virtually-allocated at n_X respectively. Recall that we restrict ourselves to only those compiler transformations that ensure the validity of $Zls \cap Zlv = \emptyset$ at each n_X (section 2.4.3).

4.2.1 Representing Address-Sets Using Allocation State Array. Let $\mathcal{L}_P : i_{32} \rightarrow R$ be an *allocation state array* that maps an address to a region identifier in procedure P . For $r \notin Zlv$, $\alpha \in \Sigma_P^r$ is encoded as $\text{sel}_1(\mathcal{L}_P, \alpha) = r$. Allocation of an address α to region r ($\Sigma_P^r := \Sigma_P^r \cup \{\alpha\}$) is encoded as $\mathcal{L}_P := \text{st}_1(\mathcal{L}_P, \alpha, r)$. Similarly, deallocation ($\Sigma_P^r := \Sigma_P^r \setminus \{\alpha\}$) is encoded as $\mathcal{L}_P := \text{st}_1(\mathcal{L}_P, \alpha, \text{free})$.

For $zlv \in Zlv$, both $\alpha \in \Sigma_C^{zlv}$ and $\alpha \in \Sigma_{\tilde{A}}^{zlv}$ are encoded as $\text{sel}_1(\mathcal{L}_C, \alpha) = zlv$, i.e., the set-membership encodings for both procedures use \mathcal{L}_C for virtually-allocated locals (by relying on the $\boxed{\text{AllocEq}}$ invariant at n_X). In other words, $\mathcal{L}_{\tilde{A}}$ is not used to track the virtually-allocated locals; instead, an address belonging to a virtually allocated-region maps to one of $\{\text{free}, \text{stk}, \text{cs}\} \cup F$ regions in $\mathcal{L}_{\tilde{A}}$. Consequently, the (de)allocation instructions $\Sigma_{\tilde{A}}^{zlv}|v := \Sigma_{\tilde{A}}^{zlv}|v \cup [v]_w$ and $\Sigma_{\tilde{A}}^{zlv}|v := \emptyset$ are vacuous in \tilde{A} , i.e., they do not change any state element in \tilde{A} (fig. 6).

Table 2. SMT encoding of $\alpha \in \Sigma_P^r$ for Dynamo's proof obligation O with outgoing assembly path $\xi_{\bar{A}}$.

$\alpha \in \Sigma_P^r$	Full-array encoding		Partial-interval encoding ($\Sigma_P^{Za} \neq \emptyset$)	Full-interval encoding ($\Sigma_P^{Za} = \emptyset$)
	$P = C$	$P = A$		
$r = hp$	$\text{sel}_1(\mathcal{L}_C, \alpha) = r$		$\alpha \notin (\Sigma_{\bar{A}}^{GUF} \cup \text{Zlv}_U(\xi_{\bar{A}}) \cup [\text{SPmin}(\xi_{\bar{A}}), \text{cse}_{\bar{A}}])$	
$r = cl$			$\alpha \in [\text{stke}_{\bar{A}} + 1, \text{cse}_{\bar{A}}] \wedge \alpha \notin \text{Zlv}_U(\xi_{\bar{A}})$	
$r \in G \cup \text{Zlv}$				
$r \in Y \cup Z_a \cup \text{Zls}$			$\neg \text{em.r} \wedge (\text{lb.r} \leq u \alpha \leq \text{ub.r})$	
$r \in F$	false			
$r = cs$			$\alpha \in [\text{stke}_{\bar{A}} + 1, \text{cse}_{\bar{A}}] \wedge \alpha \in \text{Zlv}_U(\xi_{\bar{A}})$	
$r = stk$			$\text{sel}_1(\mathcal{L}_{\bar{A}}, \alpha) = r$	
			$\alpha \in [\text{SPmin}(\xi_{\bar{A}}), \text{stke}_{\bar{A}}] \wedge \bigwedge_{r \in Y \cup \text{Zls}} (\alpha \notin \Sigma_{\bar{A}}^r)$	

This encoding, based on allocation state arrays \mathcal{L}_C and $\mathcal{L}_{\bar{A}}$, is called the *full-array encoding*. The second and third columns of table 2 describe the full-array encoding for $P = C$ and $P = \bar{A}$. In the table, we use $\boxed{\text{AllocEq}}$ to replace $\text{sel}_1(\mathcal{L}_{\bar{A}}, \alpha)$ with $\text{sel}_1(\mathcal{L}_C, \alpha)$ for $r \in B$. For example, in the full-array encoding, the (MemEq) requirement $M_C =_{\Sigma_{\bar{A}}^B(\Sigma_{\bar{A}}^{Zl} \mid v)} M_{\bar{A}}$ becomes $\forall \alpha : ((\text{sel}_1(\mathcal{L}_C, \alpha) \in G \cup \{hp, cl\} \cup Y \cup \text{Zls} \cup Z_a) \Rightarrow (\text{sel}_1(M_C, \alpha) = \text{sel}_1(M_{\bar{A}}, \alpha)))$.

4.2.2 Interval Encodings for $r \in G \cup F \cup Y \cup Z_l \cup \{stk\}$. We use $\boxed{\text{gfyIntvl}}$, $\boxed{\text{zlIntvl}}$, and $\boxed{\text{AllocEq}}$ invariants for a more efficient *interval encoding*: for $r \in G \cup F \cup Y \cup Z_l$, we encode $\alpha \in \Sigma_P^r$ as $\neg \text{em.r} \wedge (\text{lb.r} \leq u \alpha \leq \text{ub.r})$. Moreover, if there are no local variables allocated due to the `alloca()` operator (i.e., $\Sigma_P^{Za} = \emptyset$), then all local variables are contiguous, and so, due to $\boxed{\text{StkBd}}$, the *stk* region can be identified as $[\text{esp}, \text{stke}] \setminus \Sigma_{\bar{A}}^{Y \cup \text{Zls}}$ — the corresponding interval encoding is shown in the right-most cell of $r = stk$ row in table 2.

4.2.3 Interval Encodings for $r \in \{hp, cl, cs\}$. Even though *hp*, *cl*, *cs* can be discontinuous regions in general, we over-approximate these regions to their contiguous covers to be able to soundly encode them using intervals. At a node $n_X = (n_{\bar{A}}, n_C)$, Dynamo may generate a proof obligation O of the form $\{pre\}(\xi_{\bar{A}}; [\xi_C]_{\mathcal{D}_X}^{ex})\{post\}$ — recall that path-cover and path-infeasibility conditions are also represented as Hoare triples with $\xi_C = \epsilon$. If $\xi_{\bar{A}}$ is an I/O path, its execution interacts with the outside world, and so an over-approximation of an externally-visible address set is unsound. We thus restrict our attention to an I/O-free $\xi_{\bar{A}}$ for interval encoding.

Let $n_{\bar{A}}^1, n_{\bar{A}}^2, \dots, n_{\bar{A}}^m$ be the nodes on path $\xi_{\bar{A}} = (n_{\bar{A}} \Rightarrow n_{\bar{A}}^t)$, such that $n_{\bar{A}}^1 = n_{\bar{A}}$ and $n_{\bar{A}}^m = n_{\bar{A}}^t$. Let $\text{SPmin}(\xi_{\bar{A}})$ represent the minimum value of `esp` observed at any node $n_{\bar{A}}^j$ ($1 \leq j \leq m$) visited during the execution of path $\xi_{\bar{A}}$. Similarly, let $\text{Zlv}_U(\xi_{\bar{A}})$ be the union of the values of set $\Sigma_{\bar{A}}^{\text{Zlv}}$ observed at any $n_{\bar{A}}^j$ ($1 \leq j \leq m$) visited during $\xi_{\bar{A}}$'s execution.

Let $\text{HP}(\xi_{\bar{A}}) = \text{comp}(\Sigma_{\bar{A}}^{GUF} \cup \text{Zlv}_U(\xi_{\bar{A}}) \cup [\text{SPmin}(\xi_{\bar{A}}), \text{cse}])$, $\text{CL}(\xi_{\bar{A}}) = [\text{stke} + 1_{132}, \text{cse}] \setminus \text{Zlv}_U(\xi_{\bar{A}})$, and $\text{CS}(\xi_{\bar{A}}) = [\text{stke} + 1_{132}, \text{cse}] \cap \text{Zlv}_U(\xi_{\bar{A}})$.

THEOREM 4.1. *Let $O = \{pre\}(\xi_{\bar{A}}; [\xi_C]_{\mathcal{D}_X}^{ex})\{post\}$ be a proof obligation generated by Dynamo. Let O' be obtained from O by strengthening precondition pre to $pre' = pre \wedge (\Sigma_{\bar{A}}^{hp} = \text{HP}(\xi_{\bar{A}})) \wedge (\Sigma_{\bar{A}}^{cl} = \text{CL}(\xi_{\bar{A}})) \wedge (\Sigma_{\bar{A}}^{cs} = \text{CS}(\xi_{\bar{A}}))$. If $\xi_{\bar{A}}$ is I/O-free, $O \Leftrightarrow O'$ holds.*

PROOF SKETCH. $O \Rightarrow O'$ is trivial. The proof for $O' \Rightarrow O$, available in section A.7, relies on the limited shapes of predicates that may appear in *pre*, *post* — for I/O-free $\xi_{\bar{A}}$, these shapes are limited by our invariant grammar (fig. 7), and the edge conditions appearing in our execution semantics (figs. 3 to 6). The proof holds only if the safety-relaxed semantics are used for \bar{A} . \square

Using theorem 4.1, we rewrite $\alpha \in \Sigma_P^{hp}$ to $\alpha \in \text{HP}(\xi_{\bar{A}})$, $\alpha \in \Sigma_P^{cl}$ to $\alpha \in \text{CL}(\xi_{\bar{A}})$, and $\alpha \in \Sigma_P^{cs}$ to $\alpha \in \text{CS}(\xi_{\bar{A}})$ in proof obligation O . As shown in table 2, if $\Sigma_P^{Za} = \emptyset$ holds at n_X , we encode all non-free regions using intervals

Table 3. Benchmarks and their programming patterns. N in $vilN$ is substituted to obtain $vil1$, $vil2$, and $vil3$. Program listings available in section A.17.

Name	Programming pattern
ats	Address-taken local scalar <code>int ats() { int ret; foo(&ret); return ret; }</code>
atc	Address taken conditionally <code>int atc(int* p) { int x; if (!p) p = &x; foo(p); return *p }</code>
ata	Local array <code>int ata() { char ret[8]; foo(ret); return bar(ret, 0, 16); }</code>
vw1	Variadic procedure <code>int vw1(int n, ...) { va_list a; va_start(a, n); for(...){/* read va_arg(a,int) */}...</code>
as	GCC <code>alloca()</code> <code>int as(int n){...int* p=alloca(n*sizeof(n)); for(...){/*write to p*/}...</code>
vsl	VLA with loop <code>int vsl(int n){... int v[n]; for(...){/*write to v*/}...</code>
vcu	VLA conditional use <code>int vcu(int n,int k){ int a[n]; if (...) { /*rd/wr to a*/}...</code>
min	minprintf procedure from K&R [Kernighan and Ritchie 1988]
ac	<code>alloca()</code> conditional use <code>int ac(char*a) {..if (!a) a=alloca(n); for(...){/*r/w to a*/}</code>
all	<code>alloca()</code> in a loop to form a linked list <code>all(){..hd=NULL; for(...){..n=alloca(..);..n->nxt=hd; hd=n;} while(...){/* traverse the list starting at hd */}</code>
atail	Local array alloc. in loop <code>int atail(..){..for(..){ char a[4096]; f(a..); b(a..);...}</code>
vilN	N VLA(s) in a loop <code>int vilN(..){..for(i=1;i<n;++i) { int v1[4*i], v2[4*i], ... vN[4*i]; fooN(..); ...}</code>
vilcc	VLA in loop with continue <code>int vilcc(..){..while(i<n){ char v[i];...if(..) continue;...}</code>
fib	Program from fig. 1
vilce	VLA in loop with break <code>int vilce(..){..while(i<n){ char v[i];...if(..) break;...}</code>
rod	A local char array initialized using a string and a VLA and a for loop Available in section A.17.

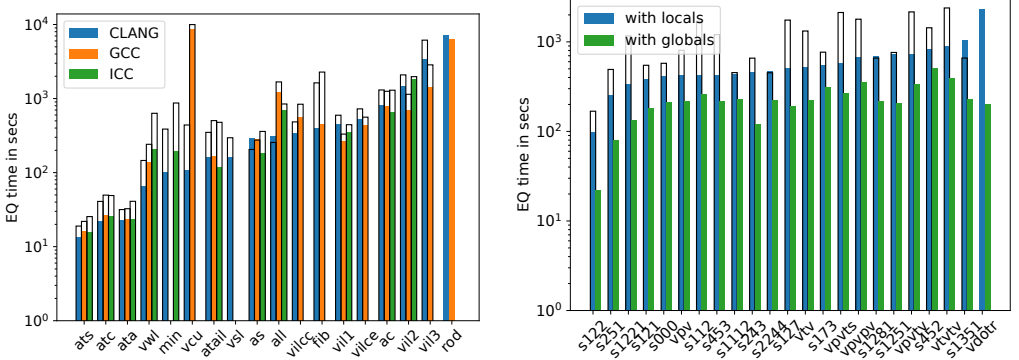
(called *full-interval encoding*); else, we encode regions in $Y \cup Z_a \cup Zls \cup \{stk\}$ using an allocation state array, and $G \cup F \cup Zlv \cup \{hp, cl, cs\}$ using intervals (called *partial-interval encoding*).

5 EXPERIMENTS

Dynamo uses four SMT solvers running in parallel for discharging proof obligations: $z3$ -4.8.7, $z3$ -4.8.14, $Yices2$ -45e38fc, and $cvc4$ -1.7. Unless otherwise specified, we use $\mu = 64$, a timeout of ten minutes for an SMT query, and a timeout of eight hours for a refinement check.

Before checking refinement, if the address of a local variable l is never taken in C , we transform C to register-allocate l (LLVM’s `mem2reg`). This reduces the proof effort, at the cost of having to trust the pseudo-register allocation logic. `mem2reg` does not register-allocate local arrays and structs in $LLVM_d$, even though an optimizing compiler may register-allocate them in assembly — virtual allocations help validate such translations.

We first evaluate the efficacy of our implementation to handle the diverse programming patterns seen with local allocations (table 3). These include variadic procedures, VLAs allocated in loops, `alloca()` in loops, etc. Figure 8a shows the results of our experiments for these 18 programming patterns from table 3 and three compilers, namely Clang/LLVM v12.0.0, GCC v8.4.0, and ICC v2021.8.0, to generate 32-bit x86 executables at -O3 optimization with inter-procedural analyses disabled using the compilers’ command-line flags. The X-axis lists the benchmarks and the Y-axis represents the total time taken in seconds (log scale) for a refinement check — to study the performance implications, we run a check with all three encodings for these benchmarks. The filled and empty bars represent the time taken with full-interval and partial-interval SMT encodings respectively. The figure does not show the results for the full-array encoding. A missing bar represents a failure to compute the proof. Of 54 procedure pairs, our implementation is able to check refinement for 45, 43, and 37 pairs while using full-interval, partial-interval, and full-array encodings respectively. For benchmarks where a refinement check succeeds for all encodings, the full-interval encoding performs 1.7-2.2x and 3.5-4.9x faster on average (for each compiler) than the partial-interval and full-array encodings respectively. The



(a) Comparison of running times with full- (filled bars) and (b) Comparison of running times of benchmarks with exactly partial- (empty bars) interval encoding. same code modulo allocation.

Fig. 8. Experiments with procedures in table 3 and TSVC. Y-axis is logarithmically scaled.

Table 4. Statistics obtained by running Dynamo on procedures in the bzip2 program.

Name	SLOC	ALOC	# <i>al</i>	# <i>loop</i>	# <i>fcall</i>	D	eqT	Nodes	Edges	EXP	BT	# <i>q</i>	Avg. qT
generateMTFValues	76	144	1	6	1	2	4k	14	30	60	16	3860	0.56
recvDecodingTables	70	199	2	14	10	3	3k	38	66	102	15	5611	0.21
undoReversible-Transformation_fast	116	221	1	7	6	2	2k	21	34	43	6	2998	0.23

reasons for nine failures are: (a) limitation of the blackbox annotation algorithm for one procedure-pair; (b) incompleteness of invariant inference for six procedure-pairs (e.g., requirement of non-affine invariants, choice of program variables); and (c) SMT solver timeouts for two procedure-pairs. *vilcc* and *vilce* require multiple *dealloc_s* instructions to be added to *A* for a single *dealloc* in *C*. An *alloc_v* annotation is required for the ‘*va_list a*’ variable in the GCC and ICC compilations of *vwl* (see table 3) — while GCC and ICC register-allocate *a*, it is allocated in memory using *alloc* in *LLVM_d* (even after *mem2reg*). The average number of best-first search backtrackings across all benchmarks is only 2.8. The time spent in constructing the correct product graph forms around 70-80% of the total search time.

We next evaluate Dynamo on the TSVC suite of vectorization benchmarks with arrays and loops [Maleki et al. 2011], also used in previous work [Churchill et al. 2019; Gupta et al. 2020]. We use two versions of these benchmarks: (1) ‘globals’ where global variables are used for storing the output array values, and (2) ‘locals’ where local array variables are used for storing the output values and a procedure call is added at the end of the procedure body to print the contents of the local array variables. The compiler performs the same vectorizing transformations on both versions. Unlike globals, locals additionally requires the automatic identification of required annotations.

Figure 8b shows the execution times of Dynamo for validating the compilations produced by Clang/LLVM v12.0.0 (at -O3) for these two versions of the TSVC benchmarks. Dynamo can successfully validate these compilations. Compared to globals, refinement checks are 2.5x slower for locals (on average) due to the extra overhead of identifying the required annotations.

Our third experiment is on SPEC CPU2000’s *bzip2* [Henning 2000] program compiled using Clang/LLVM v12.0.0 at three optimization levels: O1, O2, and O1-. O1- is a custom optimization level configured by us that enables all optimizations at O1 *except* (a) merging of multiple procedure calls on different paths into a single call, (b) early-CSE (common subexpression elimination), (c) loop-invariant code motion at both LLVM IR and

Machine IR, (d) dead-argument elimination, (e) inter-procedural sparse conditional constant propagation, and (f) dead-code elimination of procedure calls. bzip2 runs 2% slower with O1- than with O1; this is still 5% faster than the executable produced by CompCert, for example. Of all 72 procedures in bzip2, Dynamo successfully validates the translations for 64, 60, and 54 procedures at O1-, O1, and O2 respectively at $\mu = 1$. At O1-, Dynamo takes around six CPU hours to compute refinement proofs for the 64 procedures. Dynamo times out for the remaining eight procedures, all of which are bigger than 190 ALOC.

Three of bzip2's procedures for which refinement proofs are successfully computed at both O1- and O1 contain at least one local array, and table 4 presents statistics for the O1- validation experiments for these procedures. For each procedure, we show the number of source lines of code in C (SLOC), the number of assembly instructions in A (ALOC), the number of local variables ($\#_{al}$), the number of loops ($\#_{loop}$), the number of procedure calls ($\#_{call}$), and the maximum loop nest depth (D). The eqT column shows the validation times (in seconds). The Nodes and Edges columns show the number of nodes and edges in the final product graph, and BT and EXP is the number of backtrackings and the number of (partial) candidate product graphs explored by Dynamo respectively. $\#_q$ is the total number of SMT queries discharged, and Avg. qT is the average time taken by an SMT query in seconds for the refinement check.

In a separate experiment, we split the large procedures in bzip2 into smaller procedures, so that Dynamo successfully validates the O1- compilation of the full modified bzip2 program: the splitting disables some compiler transformations and also reduces the correlation search space.

Through our experiments, we uncovered and reported a bug in recent versions of z3, including z3-4.8.14 and z3-4.12.5, where for an input satisfiability query Ψ , the SMT solver returns an unsound model (counterexample) that evaluates Ψ to false [z3b 2024]. When a modern SMT solver is used to validate compilations produced by a mature compiler, a bug may be found on either side.

6 RELATED WORK AND CONCLUSIONS

CoVaC [Zaks and Pnueli 2008] automatically identifies a product program that demonstrates observable equivalence for deterministic programs. Counter [Gupta et al. 2020] extends CoVaC to support path-specializing transformations, such as loop unrolling, through counterexample-guided search heuristics. We extend these prior works to support refinement between programs performing dynamic allocations with non-deterministic addresses for local variables and stack.

Recent work on bounded TV [Lee et al. 2021] models allocations through *separate blocks*, so a pointer is represented as a combination of a block-ID and an offset into a block. While this suffices for the bounded TV setting, our problem setting requires a more general representation of a dynamically-allocated variable (e.g., allocation-site) and a more general SMT encoding.

CompCert provides axiomatic semantics for memory (de)allocation in the source Clight program, and proves their preservation along the compilation pipeline [Leroy and Blazy 2008]. They restrict their proof method to CompCert's preallocation strategy for local variables, possibly to avoid the manual effort required to write mechanized proofs for a more general allocation strategy. Preallocation of local variables has also been used in prior work on TV for a verified OS kernel [Sewell et al. 2013]. Preallocation can be space inefficient and cannot support VLAs and `alloca()`. Further, TV for a third-party compiler cannot assume a particular allocation strategy.

We provide a semantic model, refinement definition, and an algorithm to determine the correctness of a third-party translation from an unoptimized high-level representation of a C program to an optimized

assembly program in the presence of dynamically-allocated local memory. Our semantic model and definition of refinement require that for allocations and procedure calls that reuse stack space, their relative order is preserved in both programs. While our experiments show that this suffices in practice, a more general definition of refinement, that admits transformations that may reorder (de)allocations while reusing stack space, is perhaps a good candidate for future work.

DATA-AVAILABILITY STATEMENT

The Dynamo tool that supports section 5 is available on Zenodo [Rose and Bansal 2024] with instructions for complete reproducibility of the presented results.

ACKNOWLEDGMENTS

We thank Shubhani Gupta for contributing towards scalability improvements of the translation validation tool. We thank Abhishek Dang for carefully reading previous drafts of the paper, and pointing out several errors, and making important suggestions that improved the paper significantly.

REFERENCES

2024. Z3 bug report for an unsound model. <https://github.com/Z3Prover/z3/issues/7132>.
- Lars Ole Andersen. 1994. *Program Analysis and Specialization for the C Programming Language*. Technical Report.
- Berkeley Churchill, Oded Padon, Rahul Sharma, and Alex Aiken. 2019. Semantic Program Alignment for Equivalence Checking. In *Proceedings of the 40th ACM SIGPLAN Conference on Programming Language Design and Implementation* (Phoenix, AZ, USA) (PLDI 2019). ACM, New York, NY, USA, 1027–1040. <https://doi.org/10.1145/3314221.3314596>
- Shubhani Gupta, Abhishek Rose, and Sorav Bansal. 2020. Counterexample-Guided Correlation Algorithm for Translation Validation. *Proc. ACM Program. Lang.* 4, OOPSLA, Article 221 (Nov. 2020), 29 pages. <https://doi.org/10.1145/3428289>
- John L. Henning. 2000. SPEC CPU2000: Measuring CPU performance in the new millenium. *IEEE Computer* 33, 7 (July 2000), 28–35.
- Jecheon Kang, Yoonseung Kim, Youngju Song, Juneyoung Lee, Sanghoon Park, Mark Dongyeon Shin, Yonghyun Kim, Sungkeun Cho, Joonwon Choi, Chung-Kil Hur, and Kwangkeun Yi. 2018. Crellvm: Verified Credible Compilation for LLVM. In *Proceedings of the 39th ACM SIGPLAN Conference on Programming Language Design and Implementation* (Philadelphia, PA, USA) (PLDI 2018). ACM, New York, NY, USA, 631–645. <https://doi.org/10.1145/3192366.3192377>
- Theodoros Kasampalis, Daejun Park, Zhengyao Lin, Vikram S. Adve, and Grigore Roşu. 2021. Language-Parametric Compiler Validation with Application to LLVM. In *Proceedings of the 26th ACM International Conference on Architectural Support for Programming Languages and Operating Systems* (Virtual, USA) (ASPLOS 2021). Association for Computing Machinery, New York, NY, USA, 1004–1019.
- Brian W. Kernighan and Dennis M. Ritchie. 1988. *The C Programming Language* (2nd ed.). Prentice Hall Professional Technical Reference.
- Juneyoung Lee, Dongjoo Kim, Chung-Kil Hur, and Nuno P. Lopes. 2021. An SMT Encoding of LLVM’s Memory Model for Bounded Translation Validation. In *Computer Aided Verification*, Alexandra Silva and K. Rustan M. Leino (Eds.). Springer International Publishing, Cham, 752–776.
- Xavier Leroy. 2006. Formal certification of a compiler back-end, or: programming a compiler with a proof assistant. In *33rd ACM symposium on Principles of Programming Languages*. ACM Press, 42–54. <http://gallium.inria.fr/~xleroy/publi/compiler-certif.pdf>
- Xavier Leroy and Sandrine Blazy. 2008. Formal Verification of a C-like Memory Model and Its Uses for Verifying Program Transformations. *J. Autom. Reason.* 41, 1 (2008), 1–31. <https://doi.org/10.1007/s10817-008-9099-0>
- Nuno P. Lopes, Juneyoung Lee, Chung-Kil Hur, Zhengyang Liu, and John Regehr. 2021. Alive2: Bounded Translation Validation for LLVM. In *Proceedings of the 42nd ACM SIGPLAN International Conference on Programming Language Design and Implementation* (Virtual, Canada) (PLDI 2021). Association for Computing Machinery, New York, NY, USA, 65–79. <https://doi.org/10.1145/3453483.3454030>
- Saeed Maleki, Yaoqing Gao, Maria J. Garzarán, Tommy Wong, and David A. Padua. 2011. An Evaluation of Vectorizing Compilers. In *Proceedings of the 2011 International Conference on Parallel Architectures and Compilation Techniques* (PACT ’11). IEEE Computer Society, Washington, DC, USA, 372–382. <https://doi.org/10.1109/PACT.2011.68>
- David Menendez, Santosh Nagarakatte, and Aarti Gupta. 2016. Alive-FP: Automated Verification of Floating Point Based Peephole Optimizations in LLVM. 317–337. https://doi.org/10.1007/978-3-662-53413-7_16
- Kedar.S. Namjoshi and Lenore.D. Zuck. 2013. Witnessing Program Transformations. In *Static Analysis*, Francesco Logozzo and Manuel Fähndrich (Eds.). Lecture Notes in Computer Science, Vol. 7935. Springer Berlin Heidelberg, 304–323. https://doi.org/10.1007/978-3-642-38856-9_17
- George C. Necula. 2000. Translation Validation for an Optimizing Compiler. In *Proceedings of the ACM SIGPLAN 2000 Conference on Programming Language Design and Implementation* (Vancouver, British Columbia, Canada) (PLDI ’00). ACM, New York, NY, USA, 83–94.

- <https://doi.org/10.1145/349299.349314>
- Abhishek Rose and Sorav Bansal. 2024. *Artifact for paper "Modeling Dynamic (De)Allocations of Local Memory for Translation Validation"*. <https://doi.org/10.5281/zenodo.10797459>
- Thomas Arthur Leck Sewell, Magnus O. Myreen, and Gerwin Klein. 2013. Translation Validation for a Verified OS Kernel. In *Proceedings of the 34th ACM SIGPLAN Conference on Programming Language Design and Implementation* (Seattle, Washington, USA) (PLDI '13). Association for Computing Machinery, New York, NY, USA, 471–482. <https://doi.org/10.1145/2491956.2462183>
- Rahul Sharma, Eric Schkufza, Berkeley Churchill, and Alex Aiken. 2013. Data-driven Equivalence Checking. In *Proceedings of the 2013 ACM SIGPLAN International Conference on Object Oriented Programming Systems Languages & Applications* (Indianapolis, Indiana, USA) (OOPSLA '13). ACM, New York, NY, USA, 391–406. <https://doi.org/10.1145/2509136.2509509>
- Bjarne Steensgaard. 1996. Points-to analysis in almost linear time. In *Proceedings of the 23rd ACM SIGPLAN-SIGACT symposium on Principles of programming languages*. 32–41.
- Michael Stepp, Ross Tate, and Sorin Lerner. 2011. Equality-based Translation Validator for LLVM. In *Proceedings of the 23rd International Conference on Computer Aided Verification* (Snowbird, UT) (CAV'11). Springer-Verlag, Berlin, Heidelberg, 737–742. <http://dl.acm.org/citation.cfm?id=2032305.2032364>
- Chengnian Sun, Vu Le, and Zhendong Su. 2016. Finding Compiler Bugs via Live Code Mutation. In *Proceedings of the 2016 ACM SIGPLAN International Conference on Object-Oriented Programming, Systems, Languages, and Applications* (Amsterdam, Netherlands) (OOPSLA 2016). Association for Computing Machinery, New York, NY, USA, 849–863. <https://doi.org/10.1145/2983990.2984038>
- Andrew S. Tanenbaum, Hans van Staveren, E. G. Keizer, and Johan W. Stevenson. 1983. A Practical Tool Kit for Making Portable Compilers. *Commun. ACM* 26, 9 (sep 1983), 654–660. <https://doi.org/10.1145/358172.358182>
- Jean-Baptiste Tristan, Paul Govereau, and Greg Morrisett. 2011. Evaluating Value-graph Translation Validation for LLVM. In *Proceedings of the 32Nd ACM SIGPLAN Conference on Programming Language Design and Implementation* (San Jose, California, USA) (PLDI '11). ACM, New York, NY, USA, 295–305. <https://doi.org/10.1145/1993498.1993533>
- Anna Zaks and Amir Pnueli. 2008. CoVaC: Compiler Validation by Program Analysis of the Cross-Product. In *Proceedings of the 15th International Symposium on Formal Methods* (Turku, Finland) (FM '08). Springer-Verlag, Berlin, Heidelberg, 35–51. https://doi.org/10.1007/978-3-540-68237-0_5
- Jianzhou Zhao, Santosh Nagarakatte, Milo M.K. Martin, and Steve Zdancewic. 2012. Formalizing the LLVM Intermediate Representation for Verified Program Transformations. In *Proceedings of the 39th Annual ACM SIGPLAN-SIGACT Symposium on Principles of Programming Languages* (Philadelphia, PA, USA) (POPL '12). ACM, New York, NY, USA, 427–440. <https://doi.org/10.1145/2103656.2103709>
- Jianzhou Zhao, Santosh Nagarakatte, Milo M.K. Martin, and Steve Zdancewic. 2013. Formal Verification of SSA-based Optimizations for LLVM. In *Proceedings of the 34th ACM SIGPLAN Conference on Programming Language Design and Implementation* (Seattle, Washington, USA) (PLDI '13). ACM, New York, NY, USA, 175–186. <https://doi.org/10.1145/2491956.2462164>

$\rho(e_1, e_2, \dots, e_m) \quad \gamma \rho(\tau_1, \dots, \tau_n)$ is the type signature

```

argsP := []; //empty list
IF is_aggregate_type( $\gamma$ ) {
   $p_r := \text{alloc } 1, \langle \gamma \rangle, \langle \text{ALIGNOF}(\gamma) \rangle$ ;
  APPEND(argsP,  $p_r$ ); //pass pointer to allocated region as first argument
}
FOR  $i$  in  $1 \dots n$  {
   $p_i := \text{alloc } 1, \langle \tau_i \rangle, \langle \text{ALIGNOF}(\tau_i) \rangle$ ;
  store  $\langle \tau_i \rangle, \langle \text{ALIGNOF}(\tau_i) \rangle, \langle \text{GEN}(e_i) \rangle, p_i$ ;
  APPEND(argsP,  $p_i$ );
}
IF is_variadic( $\rho$ ) {
  ...,  $\kappa_i, \dots := \text{promoted\_type}(e_{n+1}), \dots, \text{promoted\_type}(e_m)$ ;
   $\eta := \text{mk\_struct\_x86\_cc}(\dots, \kappa_i, \dots)$ ;
   $p_v := p_o := \text{alloc } 1, \langle \eta \rangle, \langle \text{ALIGNOF}(\eta) \rangle$ ;
  APPEND(argsP,  $p_v$ );
  FOR  $i$  in  $(n+1) \dots m$  {
    store  $\langle \kappa_i \rangle, \langle \text{ALIGNOF}(\kappa_i) \rangle, \langle \text{GEN}(e_i) \rangle, p_o$ ;
     $p_o := p_o + \langle \text{OFFSETOF}(\eta, i) \rangle$ ;
  }
}
IF  $\gamma = \text{void}$  {
  call void  $\rho(\langle \text{argsP} \rangle)$ ;
} ELSE IF is_aggregate_type( $\gamma$ ) {
  call  $\langle \gamma \rangle \rho(\langle \text{argsP} \rangle)$ ;
   $\text{result} := \text{AGG2REG}(p_r)$ ; //distribute the populated aggregate into scalar variables
} ELSE {
   $\text{result} := \text{call } \langle \gamma \rangle \rho(\langle \text{argsP} \rangle)$ ;
}
FOR  $a$  in reverse(argsP) {
  dealloc  $\langle a \rangle$ ;
}

```

Fig. 9. Pseudo-code for translation of a C procedure-call expression to LLVM_d instructions.

A APPENDIX

A.1 Conversion of C to LLVM_d for Procedure Definitions and Calls

For a C procedure definition, parameters are passed through pointers of corresponding LLVM_d types. This includes both scalar and aggregate parameters. For example, a C procedure with parameters `int`, `struct bar`, and `struct baz*` (pointer to `struct baz`) respectively is translated to parameters of corresponding LLVM_d types of `int*`, `struct bar*`, and `struct baz**` respectively in LLVM_d.

A procedure with aggregate (struct) return value is translated to have the return value passed through memory. For a return value of struct type, say ‘struct ret’, of a C procedure `foo()`, the LLVM_d implementation assumes that the caller has allocated a ‘struct ret’-sized memory region and has passed its pointer as the first argument. The body of `fooLLVMd` then populates the contents of this memory region with field values computed by it, before returning.

The translation of a procedure-call from C to LLVM_d is more complex, as we generate explicit instructions to (de)allocate memory for the actual arguments, including a variadic argument. Figure 9 shows the translation of a C procedure call to LLVM_d where γ represents the return value’s type and τ_1, \dots, τ_n represents the parameters’ types. The statements with a shaded background represent the generated translation template with template slots marked by $\langle \rangle$. `is_aggregate_type(γ)` returns true iff γ is an aggregate (struct or union) type. For return value of aggregate type, the caller allocates space for the return value and passes the start address of allocated region as first argument to the callee (ensuring the caller side contract of the scheme described in previous paragraph). `ALIGNOF(τ)` returns the alignment of C type τ and `GEN(e)` returns the LLVM_d variable holding value of expression e . `is_variadic(ρ)` returns true iff ρ is variadic and `promoted_type(e)` returns the promoted type of C expression e obtained after application of *default argument promotion* rules (see C17 standard). `mk_struct_x86_cc(...)` returns a C ‘struct’ type whose member fields’ alignment matches the

calling conventions' requirements of 32-bit x86 and $\text{OFFSETOF}(\eta, i)$ returns the offset (in bytes) of i^{th} member field in struct type η . $\text{AGG2REG}(p)$ returns the scalar values in aggregate pointed to by p .

For example, a call to `printf(fmt, (char)a, (int)b);` translates to:

```
p1 := alloc 1, (char const*), 4;
store (char const*), 4, fmtLLVMd, p1;
p2 := alloc 1, struct{char; int;}, 4;
pv := p2;
store char, 1, aLLVMd, pv;
pv := pv + OFFSETOF(struct{char; int;}, 1);
store int, 4, bLLVMd, pv;
pv := pv + OFFSETOF(struct{char; int;}, 2);
result := call int printf(p1, p2);
dealloc p1;
dealloc p2;
```

`result` holds the returned value and e_{LLVM_d} represents the LLVM_d variable corresponding to expression e in C .

A.2 Path enumeration algorithm

While enumerating paths terminating at a non-error node $q_{\tilde{A}}^t$, our path enumeration algorithm is similar to the one used in Counter [Gupta et al. 2020].

Recall that a path in $\langle \xi \rangle_C$ need not be a simple path, and can visit any node $n_C \in \mathcal{N}_C$ up to μ times. All paths in $\langle \xi \rangle_C$ must originate at a unique cut-point q_C such that $(q_{\tilde{A}}, q_C) \in \mathcal{N}_X$. *correlatedPathsInCOptions()* returns candidates, where a candidate pathset is a maximal set $\langle \xi \rangle_C$ such that each path $\xi_C \in \langle \xi \rangle_C$ either (a) ends at a unique non-error destination cut-point node, say q_C^t (i.e., all paths $\xi_C \in \langle \xi \rangle_C$ ending at a non-error node end at q_C^t), or (b) ends at error node \mathcal{U}_C .

For a path $\xi_C \in \langle \xi \rangle_C$, let δ_{ξ_C} be the number of times the unique non-error destination node q_C^t appears in ξ_C . Then, due to the maximality, mutual-exclusion, and unique non-error destination properties, there must exist a unique value $\delta_{\langle \xi \rangle_C} \leq \mu$, such that:

- For a path $\xi_C \in \langle \xi \rangle_C$, if ξ_C ends in the unique non-error node q_C^t , then $\delta_{\xi_C} = \delta_{\langle \xi \rangle_C}$.
- For a path $\xi_C \in \langle \xi \rangle_C$, if ξ_C ends in \mathcal{U}_C , then $\delta_{\xi_C} < \delta_{\langle \xi \rangle_C}$.

This $\delta_{\langle \xi \rangle_C}$ is the same as the δ described in [Gupta et al. 2020].

A.3 Global invariants in \tilde{A} and C

Definition A.1 (Non-entry Node). Let $P \in \{\tilde{A}, C\}$. A node $n_P \in \mathcal{N}_P$ is called a **non-entry node** iff it does not correspond to a node due to (ENTRY_C) and $(\text{ENTRY}_{\tilde{A}})$ (figs. 3 and 6) in P . A node $n_X = (n_{\tilde{A}}, n_C) \in \mathcal{N}_X$ is called a non-entry node iff both $n_{\tilde{A}}$ and n_C are non-entry nodes.

Due to the execution semantics of \tilde{A} and C , certain invariants hold by construction in \tilde{A} and C . We call these invariants *global invariants* as they hold at each error-free, non-entry node.

THEOREM A.2 (GLOBAL INVARIANTS IN \tilde{A} AND C). *The following invariants hold at each error-free, non-entry node $n_C \in \mathcal{N}_C^{\text{W}}$:*

- (em, r tracks emptiness) $\Sigma_p^r = \emptyset \Leftrightarrow \text{em}, r$, for $r \in G \cup Y \cup Z$.
- (sz, r tracks size) $\text{sz}, r = |\Sigma_p^r|$ for $r \in G \cup Y$. In particular, $\text{sz}, r = \text{sz}(\text{T}(r))$, for $r \in G \cup (Y \setminus \{\text{vrdc}\})$.
- ($\text{1stSz}, z_l$ tracks size) $\text{1stSz}, z_l = |\Sigma_p^{z_l}|$ for $z_l \in Z_l$.
- ($\text{lb}, r, \text{ub}, r$ track bounds) $\Sigma_p^r = \emptyset \vee (\text{lb}, r = \text{lb}(\Sigma_p^r) \wedge \text{ub}, r = \text{ub}(\Sigma_p^r))$, for $r \in G \cup Y \cup Z$.
- (Address sets of G, Y, Z_l are intervals) $(\text{em}, r \vee [\text{lb}, r, \text{ub}, r] = \Sigma_p^r)$, for $r \in G \cup Y \cup Z_l$. As a consequence, we have: $\text{em}, r \vee ((\text{lb}, r \leq_u \text{ub}, r) \wedge (\text{ub}, r = \text{lb}, r + \text{sz}, r - 1_{i_{32}}))$, for $r \in G \cup Y$. And, $\text{em}, z_l \vee ((\text{lb}, z_l \leq_u \text{ub}, z_l) \wedge (\text{ub}, z_l = \text{lb}, z_l + \text{1stSz}, z_l - 1_{i_{32}}))$.
- (Alignment of g and y) $\text{aligned}_{\text{alignmt}(r)}(\text{lb}, r)$, for $r \in G \cup (Y \setminus \{\text{vrdc}\})$, where $\text{alignmt}(r)$ returns the alignment of variable r .
- (Disjoint regions in C) $\neg \text{ov}(\Sigma_C^{hp}, \Sigma_C^{cl}, \Sigma_C^{cv}, \Sigma_C^{\text{vrdc}}, \dots, \Sigma_C^g, \dots, \Sigma_C^y, \dots, \Sigma_C^z, \dots)$.
- (Read-only memory in C) $M_C =_{i_C^r} \text{ROM}_C^r(i_C^r)$ for $r \in G_r$.

The following invariants hold at each error-free, non-entry node $n_{\bar{A}} \in \mathcal{N}_{\bar{A}}^{\text{DW}}$:

- (em, f tracks emptiness) $\Sigma_p^f = \emptyset \Leftrightarrow \text{em}, f$, for $f \in F$.
- (sz, f tracks size) $\text{sz}, f = |\Sigma_p^f| = \text{sz}(\text{T}(f))$ for $f \in F$.
- (Address sets of F are intervals) $(\text{em}, f \vee [\text{lb}, f, \text{ub}, f] = \Sigma_p^f)$, for $f \in F$.
- (Alignment of f) $\text{aligned}_{\text{alignmt}(f)}(\text{lb}, f)$, for $f \in F$, where $\text{alignmt}(f)$ returns the alignment of variable f .
- (Stack bounds) $\Sigma_{\bar{A}}^{\{\text{stk}\} \cup Y} \cup (\Sigma_{\bar{A}}^Z \setminus (\Sigma_{\bar{A}}^{Z_l} |^v)) = [\text{esp}, \text{stk}_e]$.
- (cs and cl) $\Sigma_{\bar{A}}^{\{cs, cl\}} = [\text{stk}_e + 1, \text{cs}_e]$
- (Heap subset) $\Sigma_{\bar{A}}^{hp} \subseteq \text{comp}(\Sigma_{\bar{A}}^{GUF} \cup \Sigma_{\bar{A}}^{Z_l} |^v \cup [\text{esp}, \text{cs}_e])$
- (Disjoint regions in \bar{A}) $\neg \text{ov}(\Sigma_{\bar{A}}^{hp}, \Sigma_{\bar{A}}^{cl}, \Sigma_{\bar{A}}^{cv}, \Sigma_{\bar{A}}^{\text{vrdc}}, \dots, \Sigma_{\bar{A}}^g, \dots, \Sigma_{\bar{A}}^y, \dots, \Sigma_{\bar{A}}^z, \dots) \wedge \neg \text{ov}(\Sigma_{\bar{A}}^{hp}, \Sigma_{\bar{A}}^{cl}, \Sigma_{\bar{A}}^{\text{vrdc}}, \dots, \Sigma_{\bar{A}}^g, \dots, \Sigma_{\bar{A}}^y, \dots, \Sigma_{\bar{A}}^z |^s, \dots, \Sigma_{\bar{A}}^f, \dots, \Sigma_{\bar{A}}^{\text{stk}}, \Sigma_{\bar{A}}^{cs})$
- (Read-only memory in \bar{A}) $M_{\bar{A}} =_{i_{\bar{A}}^r} \text{ROM}_{\bar{A}}^r(i_{\bar{A}}^r)$ for $r \in F_r$.

PROOF. By induction on the number of transitions executed in $C(\bar{A})$, with the base case defined by the first outgoing edge from the last instruction due to (ENTRY_C) in fig. 3 ($(\text{ENTRY}_{\bar{A}})$ in fig. 6). \square

THEOREM A.3 (GLOBAL INVARIANTS IN X). The following invariants hold at each error-free, non-entry node $n_X = (n_{\bar{A}}, n_C) \in \mathcal{N}_X^{\text{DW}}$ of X .

- (1) The invariants stated in theorem A.2.
- (2) (Stack subset) $\Sigma_{\bar{A}}^{\text{stk}} \subseteq \Sigma_C^{\{\text{cv}, \text{free}\}} \cup \Sigma_{\bar{A}}^{Z_l} |^v$

PROOF. Item 1 follows from theorem A.2 as n_X is a non-error iff both $n_{\bar{A}}$ and n_C are non-error nodes. Item 2 follows from (Disjoint regions in \bar{A}) of item 1 and (Equivalence). \square

A.4 Soundness of X requirements

Let $X = \bar{A} \times C$ be a product-graph that satisfies the soundness requirements in section 3.2.1.

LEMMA A.4 (X 'S EXECUTION). The following holds for an execution of X :

$$\begin{aligned} \forall \Omega, T'_{\bar{A}}, T'_C : X \downarrow_{\Omega} (T'_{\bar{A}}, T'_C) &\Rightarrow T'_{\bar{A}} =_{st} T'_C \\ \vee (e(T'_{\bar{A}}) = \mathcal{W} \wedge \tilde{e}(T'_{\bar{A}}) \leq_{st} T'_C) & \\ \vee (e(T'_C) = \mathcal{U} \wedge \tilde{e}(T'_C) \leq_{st} T'_{\bar{A}}) & \end{aligned}$$

PROOF OF THEOREM A.4. The proof proceeds through a coinduction on the number of edges executed by X . We prove that the execution of a single edge $e_X = n_X \xrightarrow{\xi_A; \xi_C} n_X^t \in \mathcal{E}_X$, starting at a non-error node $n_X \in \mathcal{N}_X^{\text{DW}}$ in a state that satisfies $T'_A =_{st} T'_C$, either reaches a terminating node n_X^t , such that final state satisfies the RHS of the \Rightarrow in the statement, or reaches a non-terminating node n_X^t , such that $T'_A =_{st} T'_C$ holds at the end of execution of e_X .

Let edges $\{e_X^1, e_X^2, \dots, e_X^m\}$, such that $\forall 1 \leq j \leq m : e_X^j = (n_X \xrightarrow{\xi_A^j; \xi_C^j} n_X^j) \in \mathcal{E}_X$, be the outgoing edges of a non-error node $n_X \in \mathcal{N}_X^{\text{DW}}$. There can be two cases:

- (1) ξ_A^j and ξ_C^j are I/O paths. Because I/O paths are straight-line sequences of instructions (with no branching), due to (SingleIO), it must be true that $j = m = 1$. Further, an I/O path can only end at a non-error node n_X^j . Because (Equivalence) requires $\Omega_{\tilde{A}} = \Omega_C$, implying production of identical non-silent trace events, the claim holds.
- (2) ξ_A^j and ξ_C^j are I/O free. Due to (Mutex \tilde{A}) and (Coverage \tilde{A}), it must be possible to execute a path ξ_A^j to completion. Due to (CoverageC), there exists some outgoing edge $e_X^j = (n_X \xrightarrow{\xi_A^j; \xi_C^j} n_X^j) \in \mathcal{E}_X$ that is executed to completion. Further, due to (MutexC), such an edge e_X^j must be unique. The execution of ξ_A^j followed by execution of ξ_C^j effectively causes X to execute e_X^j and reach node $n_X^j = (n_A^j, n_C^j)$. The execution of ξ_A^j may end at either: (1) the error node $\mathcal{W}_{\tilde{A}}$, (2) the error node $\mathcal{U}_{\tilde{A}}$, (3) a non-error node n_A^j .

- In case (1), the execution ends at an error node $\mathcal{W}_{\tilde{A}}$. Because the traces were stuttering equivalent before the execution of e_X^j and the execution of ξ_A^j must only produce the \mathcal{W} trace event (due to ξ_A^j being I/O free and (SingleIO) requirement), $(e(T'_A) = \mathcal{W} \wedge \tilde{e}(T'_A) \leq_{st} T'_C)$ will hold in case (1).
- In case (2), due to the (Safety) requirement, execution of e_X^j must reach node $n_X^j = (\mathcal{U}_{\tilde{A}}, \mathcal{U}_C)$. Moreover, the execution ξ_A^j and ξ_C^j must only generate the error code \mathcal{U} as a trace event (recall that both ξ_A^j and ξ_C^j are I/O free and (SingleIO) forbids rd, wr instructions in I/O free paths). Because the traces were stuttering equivalent before the execution of e_X^j , $(e(T'_C) = \mathcal{U} \wedge \tilde{e}(T'_C) \leq_{st} T'_A)$ will hold in case (2).
- In case (3), we analyze each possibility of n_X^j separately which must be one of the following forms: (a) (n_A^j, \mathcal{W}_C) , (b) (n_A^j, \mathcal{U}_C) , or (c) a non-error node (n_A^j, n_C^j) , where n_C^j is a non-error node (recall that n_A^j is a non-error node in this case). Case (a) cannot occur due to the (Well-formedness) requirement. In case (b), $(e(T'_C) = \mathcal{U} \wedge \tilde{e}(T'_C) \leq_{st} T'_A)$ holds due to (SingleIO) and inductive assumption (similar reasoning as case (2) above). In case (c), due to the (Equivalence) requirement, the sequence of non-silent trace events produced in both executions must be identical. Further, (Similar-speed) ensures that the silent events in both traces differ only by a finite amount. Thus, $T'_A =_{st} T'_C$ must hold at n_X^j .

□

LEMMA A.5 (\tilde{A} 'S TRACES ARE IN X). *The following holds for an execution of \tilde{A} :*

$$\begin{aligned} \forall \Omega, T_{\tilde{A}} : \tilde{A} \downarrow_{\Omega} T_{\tilde{A}} \Rightarrow \exists T'_A, T'_C : \quad & X \downarrow_{\Omega} (T'_A, T'_C) \\ & \wedge (T_{\tilde{A}} =_{st} T'_A \\ & \vee ((e(T'_C) = \mathcal{U}) \wedge (e(T'_A) \neq \mathcal{W}) \wedge (\tilde{e}(T'_C) \leq_{st} T_{\tilde{A}}))) \end{aligned} \quad (1)$$

PROOF. Consider an execution of X that is currently at a non-error node $n_X = (n_{\tilde{A}}, n_C) \in \mathcal{N}_X^{\text{DW}}$. We show by coinduction on the number of edges executed in \tilde{A} starting at $n_{\tilde{A}}$, that eq. (1) holds. The proof of the lemma follows by using $n_X = n_X^s = (n_{\tilde{A}}^s, n_C^s) \in \mathcal{N}_X$.

By (Coverage \bar{A}) and (Coverage C), there exists $e_X = (n_X \xrightarrow{\xi_{\bar{A}}, \xi_C} n_X^t) \in \mathcal{E}_X$ such that $\xi_{\bar{A}}$ and ξ_C execute to completion to reach $n_X^t = (n_{\bar{A}}^t, n_C^t)$.

- If $\xi_{\bar{A}} \neq \epsilon$: If n^t is a non-error node, the lemma holds by the coinductive hypothesis. If $n_C^t = \mathcal{W}_C$, then $n_{\bar{A}}^t$ must also be $\mathcal{W}_{\bar{A}}$ due to (Well-formedness), and $T_{\bar{A}} =_{st} T'_{\bar{A}}$ holds due to (SingleIO). If $n_C^t = \mathcal{U}_C$ and $n_{\bar{A}}^t = \mathcal{W}_{\bar{A}}$, $T_{\bar{A}} =_{st} T'_{\bar{A}}$ holds due to (SingleIO). If $n_C^t = \mathcal{U}_C$ and $n_{\bar{A}}^t \neq \mathcal{W}_{\bar{A}}$, the lemma holds by definition and due to (SingleIO). $n_C^t \neq \mathcal{U}_C$ and $n_{\bar{A}}^t = \mathcal{U}_{\bar{A}}$ is not possible due to (Safety).
- If $\xi_{\bar{A}} = \epsilon$: execute k edges in X before a non- ϵ path is encountered, where k is the length of the longest sequence of edges in X such that an edge $e_X = (n_X \xrightarrow{\xi_{\bar{A}}, \xi_C} n_X^t)$ with $\xi_{\bar{A}} \neq \epsilon$ is reached; then repeat the co-inductive step above. Due to (Similar-speed), k must be defined.

□

LEMMA A.6 (X 'S TRACE IS DERIVED FROM C 'S TRACE). *The following holds for an execution of X :*

$$\begin{aligned} \forall \Omega, T'_{\bar{A}}, T'_C : X \downarrow_{\Omega} (T'_{\bar{A}}, T'_C) \Rightarrow \exists T_C : C \downarrow_{\Omega} T_C \\ \wedge (T'_C =_{st} T_C \\ \vee ((e(T'_{\bar{A}}) = \mathcal{W}) \wedge (\tilde{e}(T'_C) \leq_{st} T_C))) \end{aligned}$$

PROOF. The proof proceeds through a coinduction on the number of edges executed by X . Suppose X and C start execution with states $\sigma_X = (\sigma_{\bar{A}}, \sigma_C)$, σ_C at non-error nodes $n_X = (n_{\bar{A}}, n_C)$, n_C respectively, such that $T_C =_{st} T'_C$, where $T_C \in \sigma_C$ and $(T'_{\bar{A}}, T'_C) \in \sigma_X$, holds.

Consider the execution of edge $e_X = n_X \xrightarrow{\xi_{\bar{A}}, \xi_C} n_X^t \in \mathcal{E}_X$, starting at non-error node $n_X \in \mathcal{N}_X^{\text{non-error}}$ on state σ_X . If ξ_C is executed, as part of e_X 's execution, using some sequence of non-deterministic choices determined by \mathcal{D}_X , the same path ξ_C can be executed in C for the same sequence of non-deterministic choices. As both executions start in identical states, they will produce identical sequence of trace events till execution reaches the sink node n_C^t where $T_C =_{st} T'_C$ will hold (note that execution of $\xi_{\bar{A}}$ may not modify the state elements of C in σ_X as both have disjoint state space). If $n_X^t = (n_{\bar{A}}^t, n_C^t)$ is a non-terminating node, then the claim holds due to the coinduction hypothesis. Similarly, if both n_X^t and n_C^t are terminating nodes, then the claim holds by definition.

Consider the case when $n_X^t = (n_{\bar{A}}^t, n_C^t)$ is a terminating node but n_C^t is not a terminating node. There are three possibilities for $n_X^t = (n_{\bar{A}}^t, n_C^t)$ in this case:

- (1) $n_{\bar{A}}^t = \mathcal{W}_{\bar{A}}$: Due to (Equivalence) and (Similar-speed), $T'_{\bar{A}} =_{st} T'_C$ holds at n_X . Further, due to (SingleIO), $\xi_{\bar{A}}$ cannot produce any non-silent trace event other than \mathcal{W} . Hence, $T'_{\bar{A}} \leq_{st} T_C$ holds due to inductive assumption.
- (2) $n_{\bar{A}}^t = \mathcal{U}_{\bar{A}}$: Due to (Safety), $n_X^t = (n_{\bar{A}}^t, n_C^t)$ must be of the form $(\mathcal{U}_{\bar{A}}, \mathcal{U}_C)$. However, this violates the assumption that n_C^t is a non-terminating node.
- (3) $n_{\bar{A}}^t$ is a non-error terminating node: This case is not possible due to (Termination) requiring n_C^t to be non-error terminating node whenever $n_{\bar{A}}^t$ is a non-error terminating node.

□

PROOF OF THEOREM 3.6. Consider an execution of \ddot{A} under world Ω . Using theorem A.5, we have:

$$\begin{aligned} \forall \Omega, T_{\ddot{A}} : \ddot{A} \downarrow_{\Omega} T_{\ddot{A}} &\Rightarrow \exists T'_{\ddot{A}}, T'_C : X \downarrow_{\Omega} (T'_{\ddot{A}}, T'_C) \\ &\wedge (T_{\ddot{A}} =_{st} T'_{\ddot{A}} \\ &\vee ((e(T'_C) = \mathcal{U}) \wedge (e(T'_{\ddot{A}}) \neq \mathcal{W}) \wedge (\tilde{e}(T'_C) \leq_{st} T_{\ddot{A}}))) \end{aligned}$$

Instantiating theorem A.6, we have:

$$\begin{aligned} \forall \Omega, T_{\ddot{A}} : \ddot{A} \downarrow_{\Omega} T_{\ddot{A}} &\Rightarrow \exists T'_{\ddot{A}}, T'_C : X \downarrow_{\Omega} (T'_{\ddot{A}}, T'_C) \\ &\wedge (T_{\ddot{A}} =_{st} T'_{\ddot{A}} \\ &\vee ((e(T'_C) = \mathcal{U}) \wedge (e(T'_{\ddot{A}}) \neq \mathcal{W}) \wedge (\tilde{e}(T'_C) \leq_{st} T_{\ddot{A}}))) \\ &\wedge (\exists T_C : C \downarrow_{\Omega} T_C \\ &\wedge (T'_C =_{st} T_C \\ &\vee ((e(T'_{\ddot{A}}) = \mathcal{W}) \wedge (\tilde{e}(T'_{\ddot{A}}) \leq_{st} T_C)))) \end{aligned} \quad (2)$$

Consider each minterm in the sum-of-products representation of the conjunction of the RHS of the equations in theorems A.5 and A.6:

- (1) $(T_{\ddot{A}} =_{st} T'_{\ddot{A}}) \wedge (T'_C =_{st} T_C)$ holds.

Instantiating theorem A.4 in eq. (2), there are three cases:

- $T'_{\ddot{A}} =_{st} T'_C$ holds.

Due to $=_{st}$ being an equivalence relation, we have $T_{\ddot{A}} =_{st} T_C$ and therefore $C \sqsupseteq \ddot{A}$ holds.

- $e(T'_{\ddot{A}}) = \mathcal{W} \wedge \tilde{e}(T'_{\ddot{A}}) \leq_{st} T'_C$ holds.

As $=_{st}$ is congruent with respect to \leq_{st} , we have $e(T_{\ddot{A}}) = \mathcal{W} \wedge \tilde{e}(T_{\ddot{A}}) \leq_{st} T_C$, which is equivalent to $W_{pre}^{\Omega, T_{\ddot{A}}}(C)$. Therefore, $C \sqsupseteq \ddot{A}$ holds.

- $e(T'_C) = \mathcal{U} \wedge e(T'_{\ddot{A}}) \neq \mathcal{W} \wedge \tilde{e}(T'_C) \leq_{st} T'_{\ddot{A}}$ holds.

Using congruence of $=_{st}$ with respect to \leq_{st} , we have $e(T_C) = \mathcal{U} \wedge \tilde{e}(T_C) \leq_{st} T_{\ddot{A}}$, which is equivalent to $U_{pre}^{\Omega, T_{\ddot{A}}}(C)$. Therefore, $C \sqsupseteq \ddot{A}$ holds.

- (2) $(T_{\ddot{A}} =_{st} T'_{\ddot{A}}) \wedge ((e(T'_{\ddot{A}}) = \mathcal{W}) \wedge (\tilde{e}(T'_{\ddot{A}}) \leq_{st} T_C))$ holds.

Using definition of $=_{st}$ and congruence of $=_{st}$ with respect to \leq_{st} , we have $(e(T_{\ddot{A}}) = \mathcal{W}) \wedge (\tilde{e}(T_{\ddot{A}}) \leq_{st} T_C)$, which is equivalent to $W_{pre}^{\Omega, T_{\ddot{A}}}(C)$. Therefore, $C \sqsupseteq \ddot{A}$ holds.

- (3) $((e(T'_C) = \mathcal{U}) \wedge (\tilde{e}(T'_C) \leq_{st} T_{\ddot{A}})) \wedge (T'_C =_{st} T_C)$ holds.

Using definition of $=_{st}$ and congruence of $=_{st}$ with respect to \leq_{st} , we have $(e(T_C) = \mathcal{U}) \wedge (\tilde{e}(T_C) \leq_{st} T_{\ddot{A}})$, which is equivalent to $U_{pre}^{\Omega, T_{\ddot{A}}}(C)$. Therefore, $C \sqsupseteq \ddot{A}$ holds.

- (4) $((e(T'_C) = \mathcal{U}) \wedge (e(T'_{\ddot{A}}) \neq \mathcal{W}) \wedge (\tilde{e}(T'_C) \leq_{st} T_{\ddot{A}})) \wedge ((e(T'_{\ddot{A}}) = \mathcal{W}) \wedge (\tilde{e}(T'_{\ddot{A}}) \leq_{st} T_C))$ holds.

This case is not possible due to the mutually unsatisfiable clauses $\dots \wedge (e(T'_{\ddot{A}}) \neq \mathcal{W}) \wedge \dots \wedge (e(T'_{\ddot{A}}) = \mathcal{W}) \wedge \dots$

□

A.5 Soundness of Callers' Virtual Smallest semantics

Let A and C be transition graphs obtained due to original semantics described in figs. 3 to 6. Let A' and C' be obtained from A and C respectively by applying the callers' virtual smallest semantics described in section 3.2.2. Let \ddot{A}' be obtained by annotating A' as described in section 2.4. Let \ddot{A} be obtained by annotating A such that annotations made in \ddot{A}' and \ddot{A} are identical.

Let $X' = \ddot{A}' \boxtimes C' = (\mathcal{N}_{X'}, \mathcal{E}_{X'}, \mathcal{D}_{X'})$ be a product graph such that X' satisfies the search-algorithm requirements. We prove that there exists a product graph $X = \ddot{A} \boxtimes C = (\mathcal{N}_X, \mathcal{E}_X, \mathcal{D}_X)$ such that X satisfies the search-algorithm requirements.

Definition A.7 ((CoverageC) holds for $\xi_{\ddot{A}}$ at n_X in X). At a node $n_X \in \mathcal{N}_X$, let $\{e_X^1, e_X^2, \dots, e_X^m\}$ be the set of all outgoing edges such that $e_X^j = n_X \xrightarrow{\xi_{\ddot{A}}; \xi_C^j} (n_{\ddot{A}}^t, n_C^t)$ (for $1 \leq j \leq m$). Then, *(CoverageC) holds for $\xi_{\ddot{A}}$ at n_X in X* iff $\{e_X^1, e_X^2, \dots, e_X^m\} \langle \mathcal{D}_X, \xi_{\ddot{A}} \rangle$ holds.

Notice that this definition is identical to the (CoverageC) definition in section 3.2.1, except that it defines (CoverageC) for a specific path $\xi_{\ddot{A}}$ starting at a specific node n_X . We define (Coverage \ddot{A}) at node n_X analogously.

PROOF OF THEOREM 3.7. Construct $X = X'$. Add extra edges in X to nodes $(\mathcal{W}_{\ddot{A}}, n_C)$ where n_C is an error-free node such that (Mutex \ddot{A}) is not violated. These extra edges help in ensuring (Coverage \ddot{A}) in X .

As the use of callers' virtual smallest semantics does not affect the graph structure of A and C (recall that the changes were limited to modifications to instructions of an edge), the seven structural requirements, (Mutex \ddot{A}), (Mutex C), (Termination), (SingleIO), (Well-formedness), (Safety), and (Similar-speed), should continue to hold for X .

Let $n_{X'} = (n_{\ddot{A}'}, n_{C'}) \in \mathcal{N}_{X'}$ be a node in X' and let $n_X = (n_{\ddot{A}}, n_C) \in \mathcal{N}_X$ be its corresponding node in X . Let $\xi_{\ddot{A}'}$ be an outgoing path at $n_{\ddot{A}'}$ in \ddot{A}' and let $\xi_{\ddot{A}}$ be its structurally similar path originating at $n_{\ddot{A}}$ in \ddot{A} . Let $\{e_{X'}^1, \dots, e_{X'}^m\}$ be the set of all outgoing edges at $n_{X'}$ such that $\forall_{1 \leq j \leq m} : e_{X'}^j = n_{X'} \xrightarrow{\xi_{\ddot{A}'}; \xi_{C'}^j} n_{X'}^t \in \mathcal{E}_{X'}$. Let the set $\{e_X^1, \dots, e_X^m\}$ be defined analogously for X . Our proof completes by induction on the number of edges executed in X , starting at n_X .

We analyze the instructions in \ddot{A} and C affected by the semantics change and consider the case when an edge $e_{\ddot{A}} \in \xi_{\ddot{A}}$ or $e_C \in \xi_C^j$ corresponds to it⁸.

- (ENTRY C) and (ENTRY \ddot{A}): The $\neg \text{addrSetsAreWF}(\dots)$ condition is weaker in \ddot{A} and C than \ddot{A}' and C' respectively. Consequently, the path condition for paths $\xi_{\ddot{A}} = n_{\ddot{A}} \rightarrow n_{\ddot{A}}^{\mathcal{W}}$ (where $n_{\ddot{A}}^{\mathcal{W}} \in \mathcal{N}_{\ddot{A}} \setminus \mathcal{W}_{\ddot{A}}$) and $\xi_C = n_C \rightarrow n_C^{\mathcal{W}}$ (where $n_C^{\mathcal{W}} \in \mathcal{N}_C \setminus \mathcal{W}_C$) that do not go to $\mathcal{W}_{\ddot{A}}$ and \mathcal{W}_C respectively is stronger in \ddot{A} and C than \ddot{A}' and C' respectively.

Because the address sets returned by the rd instruction are arbitrary and identical across C and \ddot{A} , due to (Equivalence), (CoverageC) holds by construction in this case.

As the results of the rd instruction are arbitrary, the difference in infeasibility of $\xi_{\ddot{A}'} = n_{\ddot{A}'} \rightarrow \mathcal{W}_{\ddot{A}'}$ and structurally similar $\xi_{\ddot{A}} = n_{\ddot{A}} \rightarrow \mathcal{W}_{\ddot{A}}$ can only be due to the address set of regions in F (see definition of $\text{addrSetsAreWF}(\dots)$ in table 1) As $\Sigma_{\ddot{A}'}^F = \Sigma_{\ddot{A}}^F$, (Coverage \ddot{A}) at n_X should continue to hold in this case.

- (ALLOC), (ALLOCV), and (ALLOCS'): As $(\Sigma_{\ddot{A}}^{cv} = \Sigma_{C'}^{cv}) \supseteq (\Sigma_{\ddot{A}'}^{cv} = \Sigma_{C'}^{cv} = \emptyset)$, the $\neg \text{intrvlInSet}_a(\dots)$ condition of (ALLOC) and (ALLOCV) and $\text{ov}(\dots)$ condition of (ALLOCS') is weaker in \ddot{A} and C than \ddot{A}' and C' respectively. Consequently, similarly to previous case, the path condition for paths that do not go to $\mathcal{W}_{\ddot{A}}$ and \mathcal{W}_C respectively is stronger in \ddot{A} and C than \ddot{A}' and C' respectively.

Due to (SingleIO), the nodes $n_{\ddot{A}}$ and n_C must either correspond to PCs due to: (1) (ALLOCV) and (ALLOC); or (2) (ALLOCS') and (ALLOC). Due to (Equivalence), $\Sigma_{\ddot{A}}^{\text{comp}(B \cup \{cv\})} = \Sigma_C^{\text{comp}(B \cup \{cv\})} = \Sigma_C^{\text{free}}$ must hold at n_X .

As, for $P \in \{\ddot{A}, \ddot{A}', C, C'\}$, $\Sigma_P^{\{hp, cl\}}$ is assigned arbitrarily at entry, the set of possible values for $\Sigma_P^{\text{comp}(B \cup \{cv\})}$ (note $\Sigma_{\ddot{A}'}^{cv} = \Sigma_{C'}^{cv} = \emptyset$) remain identical in P at an error-free node n_X and $n_{X'}$. Thus, in case (1), the affected

⁸Note that (LOAD C), (STORE C), (CALLV), and (CALL C), are not affected as the cv region is inaccessible in C and cannot be returned by $\beta(x)$ for any variable x and $\beta_M(r)$ for any region r .

$\neg \text{intrvlInSet}_a(\dots)$ condition should have identical semantics in both X' and X and (Coverage \ddot{A}) and (CoverageC) should continue to hold.

In case (2), a path $\xi_{\ddot{A}'} = n_{\ddot{A}'} \rightarrow \mathcal{W}_{\ddot{A}'}$ with an edge with the $\text{ov}(\dots)$ condition could be provably infeasible at $n_{X'}$ in X' but a similarly structured path $\xi_{\ddot{A}}$ could potentially be feasible at n_X in X – e.g., when $\Sigma_{\ddot{A}'}^{Z_I}|^v = \emptyset$. To ensure (Coverage \ddot{A}), we introduce edge $e'_X = (n_{\ddot{A}}, n_C) \xrightarrow{\xi_{\ddot{A}}; \epsilon} (\mathcal{W}_{\ddot{A}}, n_C)$ for each such path $\xi_{\ddot{A}}$ in X . Notice that (CoverageC) holds for $\xi_{\ddot{A}}$ at n_X . Because $\xi_{\ddot{A}}$ does not contain any memory access, introduction of e'_X would not disturb (MAC).

For a path $n_{\ddot{A}} \rightarrow n_{\ddot{A}'}^{\mathcal{W}}$ (where $n_{\ddot{A}'}^{\mathcal{W}} \in \mathcal{N}_{\ddot{A}} \setminus \{\mathcal{W}_{\ddot{A}}\}$), (CoverageC) holds due to (Stack subset) invariant (theorem A.3) and by using identical reasoning as case (1) above.

- (OP-ESP'): The condition $\text{intrvlInSet}()$ is not affected by the semantics change as the address sets $\Sigma_{\ddot{A}}^{\text{free}} \cup ((\Sigma_{\ddot{A}}^{\text{co}} \cup \Sigma_{\ddot{A}}^{Z_I}|^v) \setminus \Sigma_{\ddot{A}}^F)$ and $\Sigma_{\ddot{A}'}^{\text{free}} \cup (\Sigma_{\ddot{A}'}^{Z_I}|^v \setminus \Sigma_{\ddot{A}'}^F)$ must evaluate to identical values (on states σ and σ' at nodes n_X and $n_{X'}$ in X and X' resp. such that $\phi_{n_X}(\sigma)$ and $\phi_{n_{X'}}(\sigma')$ hold) due to new definition of $\Sigma_{\ddot{A}'}^{\text{free}}$ in \ddot{A}' .
- (LOAD \ddot{A}) and (STORE \ddot{A}): Identical reasoning as (OP-ESP') case; the address set expressions should evaluate to identical values. Hence, no change in semantics for this case too.

As the path condition to an error-free node is only stronger (or equivalent) in \ddot{A} and C , the remaining semantic requirements, (Inductive), (Equivalence), (MAC), and (MemEq) should also continue to hold in X . \square

A.6 Soundness of Safety-Relaxed Semantics for A

Let A be the transition graph obtained due to the callers' virtual smallest semantics of the assembly procedure, as presented in section 3.2.2. Let A' be the transition graph obtained due to the safety-relaxed semantics in section 3.2.3. Let \ddot{A}' be obtained by annotating A' as described in section 2.4.

Let $X' = \ddot{A}' \boxtimes C$ be a product graph such that X' satisfies the fast-encoding requirements. Let $e_{X'} = (n_{X'} \xrightarrow{\xi_{\ddot{A}'}; \xi_C} n_{X'}^t) \in \mathcal{E}_{X'}$, be an edge in X' .

LEMMA A.8 (PATHS CONTAINING MEMORY ACCESSES DO NOT MODIFY ALLOCATION STATE OF COMMON REGIONS). *If $\xi_{\ddot{A}'}$ contains an edge corresponding to (LOAD \ddot{A}') or (STORE \ddot{A}') (i.e., a load or store instruction), then $\xi_{\ddot{A}'}$ does not modify the address sets corresponding to regions in B , $\Sigma_{\ddot{A}'}^g$ (for each $g \in G$), $\Sigma_{\ddot{A}'}^{hp}$, $\Sigma_{\ddot{A}'}^{cl}$, $\Sigma_{\ddot{A}'}^y$ (for each $y \in Y$), and $\Sigma_{\ddot{A}'}^z$ (for each $z \in Z$).*

PROOF OF THEOREM A.8. Once initialized in (ENTRY \ddot{A}) in an I/O path that does not contain any load or store instruction (fig. 4), the address sets corresponding to regions $B \setminus Z$ are not modified during the entire execution of \ddot{A}' .

The address set corresponding to a region $z \in Z$ may only be modified by the (de)alloc $_{s,v}$ instructions. Due to (SingleIO) requirement, these (de)alloc $_{s,v}$ instructions cannot exist as a part of longer paths that may contain load or store instructions (as evident from translations given in figs. 5 and 6). \square

As a corollary, due to (SingleIO), ξ_C also does not modify the address sets corresponding to regions in B .

LEMMA A.9 ($\pi_{\Sigma_{\ddot{A}'}}^{\text{cs}}(M_{\ddot{A}'})$ IS NOT MODIFIED IN X'). *Let $X' = \ddot{A}' \boxtimes C$ be a product graph for a lockstep execution between \ddot{A}' and C . If X' satisfies the fast-encoding requirements, then $\{M^{\text{cs}}\}_{\Sigma_{\ddot{A}'}} = M_{\ddot{A}'}$ holds at each non-start, non-error node $n_{X'} \in \mathcal{N}_{X'}^{\text{DW}}$.*

PROOF OF THEOREM A.9. For simplicity, let's first assume that there is only one outgoing edge $e_{X'}^s$ from the start node $n_{X'}^s$ to a non-error node $n_{X'}^{s2}$, such that $e_{X'}^s = n_{X'}^s \xrightarrow{\xi_{\bar{A}'}^s, \xi_C^s} n_{X'}^{s2}$; where $\xi_{\bar{A}'}^s$ and ξ_C^s represent the program paths corresponding to (ENTRY $_{\bar{A}}$) and (ENTRY $_C$) respectively. Let's call this the *start-edge* assumption.

The proof proceeds by induction over the number of edges executed in X' .

$\boxed{M^{cs}} =_{\Sigma_{\bar{A}'}}^{cs} M_{\bar{A}'}$ holds at $n_{X'}^{s2}$, due to (ENTRY $_{\bar{A}}$), which forms our base case.

Consider a node $n_{X'}$ such that $\boxed{M^{cs}} =_{\Sigma_{\bar{A}'}}^{cs} M_{\bar{A}'}$ holds at $n_{X'}$, and let $e_{X'} = n_{X'} \xrightarrow{\xi_{\bar{A}'}^s, \xi_C^s} n_{X'}^t \in \mathcal{E}_{X'}$ such that $n_{X'}^t \in \mathcal{N}_{X'}^{\text{non-error}}$ is a non-error node.

If path $\xi_{\bar{A}'}^s$ does not contain a store instruction, then $\boxed{M^{cs}} =_{\Sigma_{\bar{A}'}}^{cs} M_{\bar{A}'}$ holds trivially at $n_{X'}^t$.

If path $\xi_{\bar{A}'}^s$ contains a store instruction, then this path cannot modify the allocation state of common regions (B) in \bar{A}' (due to theorem A.8). Let α be an address such that a store is performed to α in $\xi_{\bar{A}'}^s$, such that $\xi_{\bar{A}'}^s$ does not modify the allocation state of common memory regions (B) in \bar{A}' . Similarly, ξ_C^s also does not modify the allocation state of common memory regions in C.

If $\alpha \in \Sigma_{\bar{A}'}^{cs}$, then due to (MAC), there must be a store to the same address in C before execution may reach $n_{X'}^t$. Due to the global invariants, $\Sigma_{\bar{A}'}^{cs} \subseteq (\Sigma_{\bar{A}'}^{Z_I} \cup \Sigma_C^{\text{free}}) \cap [\text{stk}_e] + 1, [\text{cs}_e]$ must hold during the execution of $e_{X'}$, and so $\alpha \in (\Sigma_{\bar{A}'}^{Z_I} \cup \Sigma_C^{\text{free}}) \cap [\text{stk}_e] + 1, [\text{cs}_e]$. However, $\alpha \in (\Sigma_{\bar{A}'}^{Z_I} \setminus (\Sigma_{\bar{A}'}^{F_w} \cup [\text{esp}, [\text{cs}_e]]))$ is not possible due to (STORE $_{\bar{A}}$) with the safety-relaxed semantics. Thus, $\alpha \in (\Sigma_C^{\text{free}} \cap [\text{stk}_e] + 1, [\text{cs}_e])$ must hold. However, this is not possible due to (STORE $_C$). Thus, by contradiction, a store to address $\alpha \in \Sigma_{\bar{A}'}^{cs}$ is infeasible in \bar{A}' . Thus, $\boxed{M^{cs}} =_{\Sigma_{\bar{A}'}}^{cs} M_{\bar{A}'}$ holds at $n_{X'}^t$.

To generalize beyond the start-edge assumption, we only need to show that for any outgoing edge of the start node $e_{X'}^s = n_{X'}^s \xrightarrow{\xi_{\bar{A}'}^s, \xi_C^s} n_{X'}^t$, $\boxed{M^{cs}} =_{\Sigma_{\bar{A}'}}^{cs} M_{\bar{A}'}$ holds at $n_{X'}^t$. We observe that there must exist a node $n_{\bar{A}'}^{s2}$ in $\xi_{\bar{A}'}^s$, where $\boxed{M^{cs}} =_{\Sigma_{\bar{A}'}}^{cs} M_{\bar{A}'}$ holds. The rest of the argument remains identical for the path $\xi_{\bar{A}'}^{s2} = n_{\bar{A}'}^{s2} \rightarrow n_{X'}^t$. \square

PROOF OF THEOREM 3.8. Construct $X = X'$ with some extra edges from nodes in X to the error-node ($\mathcal{U}_{\bar{A}}, \mathcal{U}_C$) such that (Mutex $_{\bar{A}}$) and (Mutex $_C$) are not violated. We later describe what edges are added to X and why X continues to satisfy the fast-encoding requirements even after the addition of these edges. It is already possible to see that the structural requirements will hold for X even after the addition of such edges.

Let $\xi_{\bar{A}}$ be a path in \bar{A} on which there exists an overlap check $\varphi = \text{ov}([p]_w, \Sigma_{\bar{A}}^{\text{free}} \cup ((\Sigma_{\bar{A}}^{Z_I} \setminus \Sigma_{\bar{A}}^{F_{wUS}})))$ (for triggering \mathcal{U}) due to a (LOAD $_{\bar{A}}$) instruction (or, an overlap check $\varphi = \text{ov}([p]_w, \Sigma_{\bar{A}}^{\text{free}} \cup ((\Sigma_{\bar{A}}^{Z_I} \setminus \Sigma_{\bar{A}}^{F_{wUS}})))$ (for triggering \mathcal{U}) due to a (STORE $_{\bar{A}}$) instruction). In \bar{A}' , φ is replaced by $\varphi' = \text{ov}([p]_w, (\Sigma_{\bar{A}'}^{Z_I} \setminus (\Sigma_{\bar{A}'}^{F_w} \cup [\text{esp}, [\text{cs}_e]])))$, in case of a (LOAD $_{\bar{A}}$), (or, $\varphi' = \text{ov}([p]_w, (\Sigma_{\bar{A}'}^{Z_I} \setminus (\Sigma_{\bar{A}'}^{F_w} \cup [\text{esp}, [\text{cs}_e]])))$, in case of a (STORE $_{\bar{A}}$)) to obtain $\xi_{\bar{A}'}$. Recall that \bar{A} 's translation has “if φ halt(\mathcal{U})” while \bar{A}' 's translation has “if φ' halt(\mathcal{U})”. Because $\varphi' \Rightarrow \varphi$, \bar{A} may trigger \mathcal{U} when \bar{A}' would simply execute the *non-error path* in (LOAD $_{\bar{A}}$) (or, (STORE $_{\bar{A}}$)) (a path that does not terminate in an error node after executing the instructions in (LOAD $_{\bar{A}}$) or (STORE $_{\bar{A}}$)). Conversely, if \bar{A} executes a non-error path (of (LOAD $_{\bar{A}}$) or (STORE $_{\bar{A}}$)) on an initial state σ , then \bar{A}' will also execute the same non-error path on σ .

Similarly, let $\Phi = \neg \boxed{M^{cs}} =_{\Sigma_{\bar{A}'}}^{cs} M_{\bar{A}'}$ be a check in \bar{A} (due to (RET $_{\bar{A}}$)), that has been replaced with $\Phi' = \text{false}$ in \bar{A}' . Again, if \bar{A} executes a non-error path of (RET $_{\bar{A}}$) on an initial state σ , then \bar{A}' will also execute the same non-error path on σ .

Thus, it can be shown through induction that four of the six non-structural requirements – (Inductive), (Equivalence), (MAC), (MemEq) – hold on X if they hold on X' with $\Phi_X = \Phi_{X'}$. The common argument in this

part of the proof is that the path condition of a non-error path in X (containing $\neg\varphi$ or $\neg\Phi$) is always stronger than the path condition of a non-error path in X' (containing $\neg\varphi'$ or $\neg\Phi'$).

We next show that if (CoverageC) holds for path $\xi_{\bar{A}'}$ starting at node $n_{X'}$ in X' , (CoverageC) also holds for corresponding path $\xi_{\bar{A}}$ starting at corresponding node n_X in X (theorem A.7). For an edge $e_X^j = n_X \xrightarrow{\xi_{\bar{A}}, \xi_C^j} (n_{\bar{A}}^j, n_C^j)$, if $\xi_{\bar{A}}$ ends at a node $n_{\bar{A}}^j \neq \mathcal{U}_{\bar{A}}$, then this is easy to show by induction on the number of edges executed on a path: because the path condition of $\xi_{\bar{A}}$ in \bar{A} is always equal or stronger than the path condition of a corresponding (structurally identical) path $\xi_{\bar{A}'}$ in \bar{A}' , if (CoverageC) holds for $\xi_{\bar{A}'}$ at a node $n_{X'}$ in X' , it must also hold for $\xi_{\bar{A}}$ at the corresponding node n_X in X . We next ensure that (CoverageC) holds for a path $\xi_{\bar{A}}$ terminating in $\mathcal{U}_{\bar{A}}$.

Consider a path $\xi_{\bar{A}}$ in \bar{A} and the corresponding path $\xi_{\bar{A}'}$ in \bar{A}' . If on a machine state σ , both paths $\xi_{\bar{A}}$ and $\xi_{\bar{A}'}$ transition to $\mathcal{U}_{\bar{A}}$ and $\mathcal{U}_{\bar{A}'}$, respectively, then because X' satisfies (CoverageC), σ must execute one of ξ_C^j (for $1 \leq j \leq m$) to completion, thus satisfying (CoverageC) in X in this case. Thus, we only need to cater to the two situations where execution on \bar{A} may deviate from \bar{A}' :

- (RET $_{\bar{A}}$): Let $\Phi = \neg \boxed{M^{cs}}_{\bar{A}} =_{\Sigma_{\bar{A}}^{cs}} M_{\bar{A}}$ be the check in \bar{A} (due to (RET $_{\bar{A}}$)), that has been replaced with $\Phi' = \text{false}$ in \bar{A}' . We show that Φ must evaluate to false in X at procedure return. In other words, the \bar{A} path “if Φ halt(\mathcal{U})” is infeasible (and so \bar{A} does not deviate from \bar{A}' in this case).
By theorem A.9, $\boxed{M^{cs}}_{\bar{A}'} =_{\Sigma_{\bar{A}'}^{cs}} M_{\bar{A}'}$ holds at every non-error node $n_X \in \mathcal{N}_X^{\text{NW}}$. Further, using the (MAC) requirement at the non-error terminating node exit, this can be generalized to show that $\boxed{M^{cs}}_{\bar{A}'} =_{\Sigma_{\bar{A}'}^{cs}} M_{\bar{A}'}$ holds at the beginning of the path corresponding to (RET $_{\bar{A}}$) in \bar{A}' . Thus, because the \bar{A} path “if Φ halt(\mathcal{U})” is infeasible, (CoverageC) holds trivially for this path at n_X in X .
- (LOAD $_{\bar{A}}$) or (STORE $_{\bar{A}}$): Let $\xi_{\bar{A}}^U = n_{\bar{A}} \rightarrow \mathcal{U}_{\bar{A}}$ be a path that terminates with $\mathcal{U}_{\bar{A}}$.

LEMMA A.10. *Let σ be a state at a non-error node $n_X = (n_{\bar{A}}, n_C) \in \mathcal{N}_X^{\text{NW}}$ such that $\phi_{n_X}(\sigma)$ holds and σ executes $\xi_{\bar{A}}^U = n_{\bar{A}} \rightarrow \mathcal{U}_{\bar{A}}$ to completion. Then σ must execute some path $\xi_C = n_C \rightarrow \mathcal{U}_C$ to completion in C .*

PROOF OF THEOREM A.10. Consider the execution of σ on X' starting at $n_{X'} = (n_{\bar{A}'}, n_C)$, such that $n_{X'}$ in X' is structurally identical to n_X in X . Due to (Mutex \bar{A}) and (Coverage \bar{A}), there can be only two cases:

- (1) σ executes some path $\xi_{\bar{A}'}^x = n_{\bar{A}'} \rightarrow \mathcal{U}_{\bar{A}'}$ to completion in \bar{A}' . In this case, due to (CoverageC) and (Safety), some $\xi_C^x = n_C \rightarrow \mathcal{U}_C$ must be executed to completion on σ in C . In this case, the lemma holds with $\xi_C = \xi_C^x$.
- (2) σ executes some path $\xi_{\bar{A}'}^x = n_{\bar{A}'} \rightarrow n_{\bar{A}'}^{x_v}$ to completion in \bar{A}' , where $n_{\bar{A}'}^{x_v} \neq \mathcal{U}_{\bar{A}'}$ and $e_{X'}^{x_v} = (n_{X'}, \xrightarrow{\xi_{\bar{A}'}^x, \xi_C^{x_v}} n_{X'}^{x_v}) \in \mathcal{E}_{X'}$ (for $1 \leq v \leq w$) are $w \geq 1$ edges in X' , where $n_{X'}^{x_v} = (n_{\bar{A}'}^{x_v}, n_C^{x_v})$. Because X' satisfies (CoverageC), σ must execute a path $\xi_C^{x_v} = n_C \rightarrow n_C^{x_v}$ to completion in C , for some $1 \leq v \leq w$. We show by contradiction that $\forall 1 \leq v \leq w : n_C^{x_v} = \mathcal{U}_C$ must hold.

Assume $n_C^{x_v} \neq \mathcal{U}_C$. Let memory access instructions d_1, d_2, \dots, d_k exist on path $\xi_{\bar{A}'}^x$, such that $\xi_{\bar{A}'}^x$ deviates from $\xi_{\bar{A}}^U$ on one of these memory access instructions d_r ($1 \leq r \leq k$), so that $\xi_{\bar{A}}^U$ transitions to $\mathcal{U}_{\bar{A}}$ due to φ evaluating to true in a check “if φ halt(\mathcal{U})” in a (LOAD $_{\bar{A}}$) or (STORE $_{\bar{A}}$) in \bar{A} , while $\xi_{\bar{A}'}^x$ continues execution to reach $n_{\bar{A}'}^{x_v} \neq \mathcal{U}_{\bar{A}'}$ due to φ' evaluating to false in a corresponding check “if φ' halt(\mathcal{U})” in \bar{A}' .

Let $[p]_w$ represent the addresses being accessed by the memory access instruction d_r . It must be true that $\exists \alpha \in [p]_w : \alpha \in \text{comp}(\Sigma_{\bar{A}'}^{B \cup F \cup S})$ if d_r is a load instruction and $\exists \alpha \in [p]_w : \alpha \in \text{comp}(\Sigma_{\bar{A}'}^{(B \setminus G_r) \cup F_w \cup S})$ if d_r is a store instruction; this is because φ' evaluates to false but φ evaluates to true (for (LOAD $_{\bar{A}}$) and (STORE $_{\bar{A}}$) instructions). Because X' satisfies (MAC), the execution of σ starting at n_C must cause

all addresses in $[p]_w$ to be accessed before execution can reach $n_C^{x_v}$ in C (and $n_{X'}^{x_v}$ in X'). Further, because $\xi_{\bar{A}}^x$ contains a memory access instruction, due to theorem A.8, both $\xi_{\bar{A}}^x$ and ξ_C^x cannot modify the address sets of common regions B . Thus, during the execution of σ starting at n_C , the $\text{accessIsSafeC}_{\tau,a}$ check must necessarily evaluate to false and the execution must transition to \mathcal{U}_C . This is a contradiction, and so it must be true that $n_C^{x_v} = \mathcal{U}_C$. Hence, the lemma holds in this case with $\xi_C = \xi_C^x = n_C \rightarrow \mathcal{U}_C$. \square

Using theorem A.10, we enumerate all such paths $\xi_C = n_C \rightarrow \mathcal{U}_C$ that can be executed in C if $\xi_{\bar{A}}^U = n_{\bar{A}} \rightarrow \mathcal{U}_{\bar{A}}$ is executed in \bar{A} starting at node $n_X \in N_X$. As described in the proof of theorem A.10, there are only a finite number of such paths. For each such path ξ_C , we add an edge $e_X^x = (n_X \xrightarrow{\xi_{\bar{A}}^U, \xi_C} (\mathcal{U}_{\bar{A}}, \mathcal{U}_C))$ to \mathcal{E}_X if it does not exist already. (CoverageC) thus follows from theorem A.10. Further, (Coverage \bar{A}) also holds for X because all assembly paths that exist in X' also exist in X and additional paths, only potentially feasible in \bar{A} , are added. \square

A.7 Soundness of Interval Encoding

Let the Hoare triple representation of a proof obligation O generated by Dynamo be $\{pre\}(\xi_{\bar{A}}; \xi_C)\{post\}$, where $\xi_{\bar{A}} = n_{\bar{A}} \rightarrow n_{\bar{A}}^t$, and either $\xi_C = \epsilon$ or $\xi_C = n_C \rightarrow n_C^t$, $n_X = (n_{\bar{A}}, n_C) \in N_X^{\text{DYN}}$ is a non-error node, $n_X^t = (n_{\bar{A}}^t, n_C^t) \in N_X$, if $\xi_C = n_C \rightarrow n_C^t$, then $e_X = (n_X \xrightarrow{\xi_{\bar{A}}; \xi_C} n_X^t) \in \mathcal{E}_X$, and, $\xi_{\bar{A}}$ and ξ_C are I/O-free execution paths in \bar{A} and C respectively.

Let $n_{\bar{A}}^0, n_{\bar{A}}^1, n_{\bar{A}}^2, \dots, n_{\bar{A}}^m$ be the nodes on path $\xi_{\bar{A}} = n_{\bar{A}} \rightarrow n_{\bar{A}}^t$, such that $n_{\bar{A}}^0 = n_{\bar{A}}$ and $n_{\bar{A}}^m = n_{\bar{A}}^t$. Let $SP_{\min}(\xi_{\bar{A}})$ represent the minimum value of esp observed at any node $n_{\bar{A}}^j$ ($0 \leq j \leq m$) visited during the execution of path $\xi_{\bar{A}}$. Similarly, let $Zlv_U(\xi_{\bar{A}})$ be the union of the values of set $\Sigma_{\bar{A}}^{Zlv}$ observed at any $n_{\bar{A}}^j$ ($0 \leq j \leq m$) visited during $\xi_{\bar{A}}$'s execution.

Let $HP(\xi_{\bar{A}}) = \text{comp}(\Sigma_{\bar{A}}^{GUF} \cup Zlv_U(\xi_{\bar{A}}) \cup [SP_{\min}(\xi_{\bar{A}}), \boxed{\text{cse}}])$, $CL(\xi_{\bar{A}}) = [\boxed{\text{stke}} + 1_{i_{32}}, \boxed{\text{cse}}] \setminus Zlv_U(\xi_{\bar{A}})$, and $CS(\xi_{\bar{A}}) = [\boxed{\text{stke}} + 1_{i_{32}}, \boxed{\text{cse}}] \cap Zlv_U(\xi_{\bar{A}})$.

Let $O' = \{pre\}(\xi_{\bar{A}}; \xi_C)\{post\}$ be obtained by strengthening precondition pre to $pre' = pre \wedge (\Sigma_{\bar{A}}^{hp} = HP(\xi_{\bar{A}})) \wedge (\Sigma_{\bar{A}}^{cl} = CL(\xi_{\bar{A}})) \wedge (\Sigma_{\bar{A}}^{cs} = CS(\xi_{\bar{A}}))$ in O' . We need to show that $O \Leftrightarrow O'$ holds.

(\Rightarrow) Proving $O \Rightarrow O'$ is trivial, as O' requires a stronger precondition than O (with everything else identical).

(\Leftarrow) Assume that O' holds. We are interested in showing that O holds. Assume a machine state σ of product program X that satisfies the weaker precondition pre , and executes to completion over $\xi_{\bar{A}}$ and ξ_C . We are interested in showing that σ satisfies the postcondition $post$ after completing the execution.

We define “error-free execution” to be the case where the execution on a state σ across $(\xi_{\bar{A}}; \xi_C)$ does not end at an error node in X .

LEMMA A.11 ($HP(\xi_{\bar{A}}), CL(\xi_{\bar{A}})$ OVERAPPROXIMATE hp, cl). $(\Sigma_{\bar{A}}^{hp} \subseteq HP(\xi_{\bar{A}})) \wedge (\Sigma_{\bar{A}}^{cl} \subseteq CL(\xi_{\bar{A}}))$ holds on σ for an error-free execution.

PROOF. Recall that $pre \Rightarrow \phi_{n_X}$. If $\Sigma_{\bar{A}}^{hp} \supset HP(\xi_{\bar{A}})$ or $\Sigma_{\bar{A}}^{cl} \supset CL(\xi_{\bar{A}})$, then either at least one of $\boxed{\text{NoOverlapA}}$ or $\boxed{\text{NoOverlapC}}$ will evaluate to false in ϕ_{n_X} (and pre), or during the execution of path $\xi_{\bar{A}}$; error \mathcal{W} will be triggered in \bar{A} because either the allocation of stack space through stackpointer decrement will overstep $\Sigma_{\bar{A}}^{\{hp, cl\}}$ (OP-ESP), or the virtual allocation of a local variable will overstep $\Sigma_{\bar{A}}^{\{hp, cl\}}$ (ALLOCV). However, by

assumption, σ satisfies pre (and ϕ_{n_X}) and executes $\xi_{\bar{A}}$ and ξ_C to completion to a non-error node; thus proved by contradiction. \square

LEMMA A.12 ($CS(\xi_{\bar{A}})$ UNDERAPPROXIMATES cs). ($\Sigma_{\bar{A}}^{cs} \supseteq CS(\xi_{\bar{A}})$) holds on σ for an error-free execution.

PROOF. Follows from theorem A.11 and $\Sigma_{\bar{A}}^{cs} = [\text{stk}_e] + 1_{i_{32}, \text{cs}_e} \setminus \Sigma_{\bar{A}}^{cl}(\text{ENTRY}_A)$. \square

LEMMA A.13 ($HP(\xi_{\bar{A}})$ AND $CL(\xi_{\bar{A}})$ BORROW FROM THE $free$ AND cs REGIONS). The following hold on σ for an error-free execution.

- (1) $(HP(\xi_{\bar{A}}) \setminus \Sigma_{\bar{A}}^{hp}) \subseteq \Sigma_{\bar{A}}^{free} \subseteq \Sigma_C^{free}$
- (2) $(CL(\xi_{\bar{A}}) \setminus \Sigma_{\bar{A}}^{cl}) \subseteq \Sigma_{\bar{A}}^{cs} \subseteq \Sigma_C^{free}$

PROOF. The proof follows from the definition of $HP(\xi_{\bar{A}})$ and $CL(\xi_{\bar{A}})$, as these sets are not allowed to overlap with $\Sigma_{\bar{A}}^{BUFUS}$ or Σ_C^{BUFUS} . \square

Construct a state σ' that is identical to σ with the following modifications made in sequence:

- (1) The region identified by addresses (that would belong to region $free$ in C by theorem A.13) $(HP(\xi_{\bar{A}}) \cup CL(\xi_{\bar{A}}) \setminus \Sigma_{\bar{A}}^{hp,cl})$ in σ' 's M_C is updated through $M_C := \text{upd}_{(HP(\xi_{\bar{A}}) \cup CL(\xi_{\bar{A}})) \setminus \Sigma_{\bar{A}}^{hp,cl}}(M_C, M_{\bar{A}})$.
- (2) The address sets $\Sigma_{\bar{A}}^{hp}$, $\Sigma_{\bar{A}}^{cl}$, Σ_C^{hp} , and Σ_C^{cl} are expanded and the address set $\Sigma_{\bar{A}}^{cs}$ is shrunk so that $\Sigma_{\bar{A}}^{hp} = \Sigma_C^{hp} = HP(\xi_{\bar{A}})$, $\Sigma_{\bar{A}}^{cl} = \Sigma_C^{cl} = CL(\xi_{\bar{A}})$, and $\Sigma_{\bar{A}}^{cs} = CS(\xi_{\bar{A}})$ (this involves the transfer of addresses from the $free$ region (theorem A.13) to hp and cl regions in C , and from the $free$ and cs regions to hp and cl regions respectively in \bar{A}).

The constructed state σ' thus satisfies the stronger precondition pre' .

Let $\Sigma_{\sigma'}^{hp}$ ($\Sigma_{\sigma'}^{cl}$), $\Sigma_{\sigma'}^{cs}$ ($\Sigma_{\sigma'}^{cs}$), and $\Sigma_{\sigma'}^{free}$ ($\Sigma_{\sigma'}^{free}$) denote the values of $\Sigma_{\bar{A}}^{hp}$, $\Sigma_{\bar{A}}^{cl}$, $\Sigma_{\bar{A}}^{cs}$, and $\Sigma_{\bar{A}}^{free}$ in state σ (σ') respectively. Similarly, let $M_{\bar{A}}^{\sigma}$ (M_C^{σ}) and $M_{\bar{A}}^{\sigma'}$ ($M_C^{\sigma'}$) represent the state of procedure \bar{A} 's (C 's) memory $M_{\bar{A}}$ (M_C) in machine states σ and σ' respectively.

To relate σ and σ' , we define relation $sim(\sigma, \sigma')$ as the conjunction of the following conditions:

- (1) (hp subset in σ) $\Sigma_{\sigma}^{hp} \subseteq \Sigma_{\sigma'}^{hp}$.
- (2) (cl subset in σ) $\Sigma_{\sigma}^{cl} \subseteq \Sigma_{\sigma'}^{cl}$.
- (3) (cs superset in σ) $\Sigma_{\sigma}^{cs} \supseteq \Sigma_{\sigma'}^{cs}$.
- (4) ($free$ superset in σ) $\Sigma_{\sigma}^{free} \supseteq \Sigma_{\sigma'}^{free}$.
- (5) (\bar{A} 's memory states are equal) $M_{\bar{A}}^{\sigma} = M_{\bar{A}}^{\sigma'}$.
- (6) (C 's memory states are equal except at the updated regions) $M_C^{\sigma} =_{\text{comp}(\Sigma_{\sigma'}^{hp,cl} \setminus \Sigma_{\sigma}^{hp,cl})} M_C^{\sigma'}$.
- (7) The remaining state elements have equal values in σ and σ' .

By construction, $sim(\sigma, \sigma')$ holds.

LEMMA A.14 ($sim(\sigma, \sigma')$ IS PRESERVED FOR ERROR-FREE EXECUTION ACROSS ALL NON-I/O EDGES IN $\mathcal{E}_{\bar{A}}$). If a non-I/O edge $e_{\bar{A}} \in \mathcal{E}_{\bar{A}}$ is executed on both machine states σ and σ' , and if $sim(\sigma, \sigma')$ holds before the execution, and if the execution on σ completes without error, then there exists a sequence of non-deterministic choices during the execution on σ' such that the execution is error-free and $sim(\sigma, \sigma')$ holds at the end of both error-free executions.

PROOF. For each non-I/O \bar{A} instruction that does not refer to the $\{hp, cl, cs, free\}$ regions ($(OP_NESP), (ALLOC), (DEALLOC), (CALL_{\bar{A}}), (RET_{\bar{A}}), (DEALLOCV)$), the execution will have identical behaviour on both σ and σ' ,

as identical values will be observed in σ and σ' . Thus, if an execution on σ' makes the same non-deterministic choice as the execution on σ , the execution on σ' will complete without error and $\text{sim}(\sigma, \sigma')$ will hold at the end of both executions.

We consider each remaining non-I/O instruction in \bar{A} below:

- (ENTRY $_{\bar{A}}$). Consider the overlap conditions $\Upsilon_1 = \text{ov}(\Sigma_{\bar{A}}^{hp}, \Sigma_{\bar{A}}^{cl}, \dots, i_{\bar{A}}^g, \dots, \Sigma_{\bar{A}}^f, \dots, i_{\bar{A}}^y, \dots, \Sigma_{\bar{A}}^{\text{vrdc}})$ (due to $\neg \text{addrSetsAreWF}$), $\Upsilon_2 = \text{ov}([\text{esp}, \text{esp} + 3_{i_{32}}], \Sigma_{\bar{A}}^{B \cup F})$, $\Upsilon_3 = \text{ov}([\text{stk}_e] + 1_{i_{32}}, [\text{cs}_e], \Sigma_{\bar{A}}^{\{hp\} \cup G \cup F})$, and $\Upsilon_4 = \text{ov}(\Sigma_{\bar{A}}^{cl}, \text{comp}([\text{stk}_e] + 1_{i_{32}}, [\text{cs}_e]))$ (due to stkIsWF). During an execution on σ , all four conditions must evaluate to false, as we assume an error-free execution on σ . For the same non-deterministic choices made in both executions (over σ and σ'), by the definitions of $HP(\xi_{\bar{A}})$ and $CL(\xi_{\bar{A}})$, Υ_1 , Υ_2 , Υ_3 , and Υ_4 will also evaluate to false for an execution on σ' — recall that $HP(\xi_{\bar{A}})$ cannot overlap with $[\text{esp}, [\text{cs}_e]]$ (which includes the arguments) and global variable regions (due to theorem A.13); and $CL(\xi_{\bar{A}})$ is a subset of $[\text{stk}_e] + 1_{i_{32}}, [\text{cs}_e]$ (by definition). Further, because all other state elements observed during the execution of the non-I/O edges in (ENTRY $_{\bar{A}}$) are identical in both σ and σ' , $\text{sim}(\sigma, \sigma')$ will hold at the end of error-free executions.
- (OP-ESP). The negated subset check $\Upsilon = \neg([t, \text{esp} - 1_{i_{32}}] \subseteq \Sigma_{\bar{A}}^{\text{free}} \cup \Sigma_{\bar{A}}^{Z_I |^v})$ (due to $\neg \text{intrvlInSet}(t, \text{esp} - 1_{i_{32}}, \Sigma_{\bar{A}}^{\text{free}} \cup \Sigma_{\bar{A}}^{Z_I |^v})$) depends (indirectly) on the addresses of the set $\Sigma_{\bar{A}}^{\{hp, cl\}}$ (as free is defined as complement of the allocated region). The execution on σ must evaluate Υ to false as we assume an error-free execution. By the definitions of $HP(\xi_{\bar{A}})$ and $CL(\xi_{\bar{A}})$, for the same non-deterministic choices made in both executions (over σ and σ'), Υ will also evaluate to false for an execution on σ' — recall that $(HP(\xi_{\bar{A}}) \cup CL(\xi_{\bar{A}}))$ cannot overlap with $[SP_{\min}(\xi_{\bar{A}}), [\text{stk}_e]]$, and the latter includes $[t, \text{esp} - 1_{i_{32}}]$. All other state elements observed in the other instructions of (OP-ESP) are identical in both σ , σ' and $\text{sim}(\sigma, \sigma')$ will hold at the end of error-free executions.
- (ALLOCV). Consider the negated subset check $\Upsilon = \neg([v]_w \subseteq \Sigma_{\bar{A}}^{\text{comp}(\Sigma_{\bar{A}}^B)})$ (due to $\neg \text{intrvlInSet}_a(v, v + w - 1_{i_{32}}, \Sigma_{\bar{A}}^{\text{comp}(\Sigma_{\bar{A}}^B)})$). The execution on σ must evaluate Υ to false as we assume an error-free execution. By the definitions of $HP(\xi_{\bar{A}})$ and $CL(\xi_{\bar{A}})$, for the same non-deterministic choices made in both executions (over σ and σ'), Υ will also evaluate to false for an execution on σ' — recall that $(HP(\xi_{\bar{A}}) \cup CL(\xi_{\bar{A}}))$ cannot overlap with $Zlv_U(\xi_{\bar{A}})$, and the latter includes the interval $[v]_w$. All other state elements observed in the other instructions of (ALLOCV) are identical in both σ , σ' and $\text{sim}(\sigma, \sigma')$ will hold at the end of error-free executions.
- (LOAD $_{\bar{A}}$) and (STORE $_{\bar{A}}$). The overlap checks, $\text{ov}([p]_w, (\Sigma_{\bar{A}}^{Z_I |^v} \setminus (\Sigma_{\bar{A}}^F \cup [\text{esp}, [\text{cs}_e]])))$ for (LOAD $_{\bar{A}}$) and $\text{ov}([p]_w, (\Sigma_{\bar{A}}^{Z_I |^v} \setminus (\Sigma_{\bar{A}}^{F, w} \cup [\text{esp}, [\text{cs}_e]])))$ for (STORE $_{\bar{A}}$), in the modified semantics of (LOAD $_{\bar{A}}$) and (STORE $_{\bar{A}}$) will evaluate to false for σ due to the assumption of error-free execution. As these checks do not refer to the potentially modified regions $\{hp, cl, cs, \text{free}\}$, σ' must also evaluate the check to false (for the same sequence of non-deterministic choices). Notice that this reasoning relies on the safety-relaxed semantics, and would not hold on the original semantics. All other state elements observed in the other instructions of (LOAD $_{\bar{A}}$) and (STORE $_{\bar{A}}$) are identical in both σ , σ' and $\text{sim}(\sigma, \sigma')$ will hold at the end of error-free executions.

□

Recall that the Dynamo algorithm populates the deterministic choice map \mathcal{D}_X such that the result of the *choose* instruction ($\theta(i_{32})$) for α_b in an *alloc* instruction in ξ_C matches the address v in an *alloc* $_{C, v}$ instruction

in $\xi_{\bar{A}}$ and the result of the *choose* instruction for memory contents ($\theta(i_{32} \rightarrow i_8)$) of the freshly allocated interval $[\alpha_b, \alpha_e]$ matches the memory contents of the interval $[v]_w$ (in the *alloc* and *alloc_{s,v}* instructions respectively). We use this fact in the following theorem on the execution of $[\xi_C]_{\mathcal{D}_X}^{\text{ex}}$.

LEMMA A.15 (*sim*(σ, σ') IS PRESERVED FOR ERROR-FREE EXECUTION ACROSS ALL NON-I/O EDGES IN \mathcal{E}_C). *If a non-I/O edge $e_C \in \mathcal{E}_C$ in the path $[\xi_C]_{\mathcal{D}_X}^{\text{ex}}$ is executed on both machine states σ and σ' , and if *sim*(σ, σ') holds before the execution, and if the execution on σ , with non-deterministic choices determinized by \mathcal{D}_X , completes without error, then, for the same sequence of non-deterministic choices, the execution on σ' completes without error and *sim*(σ, σ') holds at the end of both error-free executions.*

PROOF. For a non-I/O C instruction that does not refer to the $\{hp, cl, cs, free\}$ regions ((OP), (ASSIGNCONST), (DEALLOC), (VASTARTPTR), (CALLV), (CALLC), (RET_C), (RETV)), the execution will have identical behaviour on both σ and σ' as identical values will be observed in both σ and σ' . Thus, if an execution on σ' makes the same non-deterministic choice as the execution on σ , the execution on σ' will complete without error and *sim*(σ, σ') will hold at the end of both executions.

We consider each remaining non-I/O instruction in C below:

- (ENTRY_C) Consider the overlap check $\Upsilon = \text{ov}(\Sigma_C^{hp}, \Sigma_C^{cl}, \dots, i_C^g, \dots, \Sigma_C^f, \dots, i_C^y, \dots, \Sigma_C^{vrdc})$ (due to $\neg \text{addrSetsAreWF}$). During an execution on σ , this condition must evaluate to false, as we assume an error-free execution on σ . For the same non-deterministic choices made in both executions (over σ and σ'), by the definitions of $HP(\xi_{\bar{A}})$ and $CL(\xi_{\bar{A}})$, Υ will also evaluate to false for an execution on σ' — recall that $(HP(\xi_{\bar{A}}) \cup CL(\xi_{\bar{A}}))$ cannot overlap with other allocated regions (due to theorem A.13). Further, because all other state elements observed during the execution of the non-I/O edges in (ENTRY_C) are identical in both σ and σ' , *sim*(σ, σ') will hold at the end of error-free executions.
- (ALLOC) Consider the negated subset check $\Upsilon = \neg([\alpha_b, \alpha_e] \subseteq \Sigma_C^{\text{free}})$ (due to $\neg \text{intrvlInSet}_a(\alpha_b, \alpha_e, \Sigma_C^{\text{free}})$). The execution on σ must evaluate Υ to false as we assume an error-free execution. By the definitions of $HP(\xi_{\bar{A}})$ and $CL(\xi_{\bar{A}})$, for the same non-deterministic choices made in both executions (over σ and σ'), Υ will also evaluate to false for an execution on σ' — recall that during execution on σ , the deterministic choice map \mathcal{D}_X will be used for the non-deterministic choices of address α_b and memory $\pi_{[\alpha_b, \alpha_e]}(M_C)$ such that the freshly allocated interval $[\alpha_b, \alpha_e]$ matches (in both address and data) the allocated interval $[v]_w$ in an *alloc_{s,v}* instruction in $\xi_{\bar{A}}$; because the same \mathcal{D}_X is used in both σ and σ' executions, Υ will also evaluate to false in σ' . All other state elements observed in the other instructions of (ALLOC) are identical in both σ, σ' .
- (LOAD_C) and (STORE_C). An *accessIsSafeC_{τ,a}*() check must evaluate to true for σ due to the assumption of error-free execution. Because the allocated space Σ_C^B can only be bigger in σ' (by theorem A.11), the *accessIsSafeC* check will also evaluate to true for σ' (for the same sequence of non-deterministic choices). Further, for an execution on σ , the contents of the memory region $\pi_{(\Sigma_{\sigma'}^{\{hp, cl\}} \setminus \Sigma_{\sigma}^{\{hp, cl\}})}(M_C^{\sigma})$ cannot be observed on an error-free path; and because all other state elements observed in (LOAD_C) and (STORE_C) are identical in both σ and σ' , the contents of the memory region $\pi_{(\Sigma_{\sigma'}^{\{hp, cl\}} \setminus \Sigma_{\sigma}^{\{hp, cl\}})}(M_C^{\sigma'})$ will also remain unobserved during an execution on σ' (that uses the same sequence of non-deterministic choices as an execution on σ). All other state elements observed in the other instructions of (LOAD_C) and (STORE_C) are identical in both σ, σ' .

□

LEMMA A.16 ($\text{sim}(\sigma, \sigma')$ IS PRESERVED FOR ERROR-FREE EXECUTION ACROSS $\xi_{\bar{A}}; \xi_C$). Recall that $\xi_{\bar{A}}$ contains only non-I/O instructions (by assumption). Thus, due to the (SingleIO) requirement, ξ_C also contains only non-I/O instructions.

If $\xi_{\bar{A}}$ is executed on machine states σ and σ' , and if the execution of σ completes without error, then there exists a sequence of non-deterministic choices during the execution of σ' such that the execution is error-free and $\text{sim}(\sigma, \sigma')$ holds at the end of both error-free executions.

Similarly, if ξ_C is next executed on machine states σ and σ' , and if the execution of σ completes without error, then there exists a sequence of non-deterministic choices during the execution of σ' such that the execution is error-free and $\text{sim}(\sigma, \sigma')$ holds at the end of both error-free executions.

PROOF. To show this, we execute the sequence of paths $(\xi_{\bar{A}}; \xi_C)$ in lockstep on both σ and σ' , i.e., in a single step, one instruction is executed on both states modifying the states in place. The proof proceeds by induction on the number of steps. The base case holds by assumption. For the inductive step, we rely on theorems A.14 and A.15. \square

LEMMA A.17 (σ AND σ' EXECUTE THE SAME PATH IN \bar{A}). If $\xi_{\bar{A}}$ executes to completion on state σ , it will also execute to completion on σ' .

PROOF. By case analysis on all edge conditions in fig. 4. For $\xi_{\bar{A}} = n_{\bar{A}} \rightarrow \mathcal{U}_{\bar{A}}$, the proof relies on the safety-relaxed semantics, and would not hold on the original semantics. \square

LEMMA A.18 (σ AND σ' EXECUTE THE SAME NON- \mathcal{U} PATH IN C). If ξ_C does not terminate in \mathcal{U}_C , and σ executes ξ_C to completion, then σ' will also execute ξ_C to completion.

PROOF. By case analysis on all edge conditions in fig. 3 with same arguments as used in theorem A.15. \square

LEMMA A.19 ($\text{post}(\sigma') \wedge \text{sim}(\sigma, \sigma') \Rightarrow \text{post}(\sigma)$ HOLDS FOR A NON-ERROR NODE $(n_{\bar{A}}^t, n_C^t)$). For two states σ and σ' at node $(n_{\bar{A}}^t, n_C^t)$, where $n_{\bar{A}}^t$ and n_C^t are non-error nodes, $\text{post}(\sigma') \wedge \text{sim}(\sigma, \sigma') \Rightarrow \text{post}(\sigma)$ holds.

PROOF. The *post* condition that may appear in a Hoare Triple proof obligation generated by Dynamo can be one of the following:

- (CoverageC) where $\text{post} = \bigvee_{1 \leq j \leq m} \text{pathcond}([\xi_C^j]_{\mathcal{D}_X}^{e_X^j})$ for $e_X^j = (n_{\bar{A}}, n_C \xrightarrow{\xi_{\bar{A}}; \xi_C^j} (n_{\bar{A}}^t, n_C^t) \in \mathcal{E}_X$ ($1 \leq j \leq m$).
- (Inductive) where post is one of the predicate shapes listed in fig. 7. Note that the $\boxed{\text{MemEq}}$ shape in fig. 7 represents the proof obligation for the (MemEq) requirement.
- (Equivalence) where post is either $\Omega_{\bar{A}} = \Omega_C$ or $T_{\bar{A}} =_{st} T_C$. I/O free paths do not mutate world states so $\Omega_{\bar{A}} = \Omega_C$ cannot appear as *post*. Further, the only I/O free paths that may modify trace must contain `halt` instruction, appearing as the last edge of the sequence. As the generated trace event for `halt` does not observe any procedure state variable, we ignore this case.
- (MAC) where post checks the address of each memory access in \bar{A} against the addresses of a set of memory accesses in C for equality. Also, (MAC) checks if a memory access overlaps with address regions $\Sigma_{\bar{A}}^{G \cup F} \cup [\text{esp}, \text{stk}_e]$ or $\Sigma_{\bar{A}}^{G \cup F_w} \cup [\text{esp}, \text{stk}_e]$.

Case: When *post* is one of the predicate shapes in fig. 7 or is a (MAC) proof obligation.

- The predicate shapes $\boxed{\text{affine}}$, $\boxed{\text{ineqC}}$, $\boxed{\text{ineq}}$, $\boxed{\text{spOrd}}$, $\boxed{\text{zEmpty}}$, $\boxed{\text{spzBd}}$, $\boxed{\text{spzBd'}}$, and a (MAC) proof obligation do not involve operations over address sets $\{hp, cl, cs, \text{free}\}$ or memory operations in the updated region $\Sigma_{\sigma'}^{\{hp, cl\}} \setminus \Sigma_{\sigma'}^{\{hp, cl\}}$. Thus, $\text{post}(\sigma') \wedge \text{sim}(\sigma, \sigma') \Rightarrow \text{post}(\sigma)$ holds in this case.

- Consider the case when $post$ is $\boxed{\text{AllocEq}}$. Due to (Equivalence), $\boxed{\text{AllocEq}}$ is guaranteed to in pre and therefore $\Sigma_A^{hp} = \Sigma_C^{hp}$ and $\Sigma_A^{cl} = \Sigma_C^{cl}$ must hold for σ' . Due to $sim(\sigma, \sigma')$, σ and σ' agree on the remaining state elements, including the address sets for each region $z \in Z$. Thus, $post(\sigma') \wedge sim(\sigma, \sigma') \Rightarrow post(\sigma)$ holds in this case.
- Consider the case when $post$ is $\boxed{\text{MemEq}}$. $sim(\sigma, \sigma')$ ensures that the address sets of regions $\{hp, cl\}$ in σ are a subset of respective address sets in σ' . Further, due to $sim(\sigma, \sigma')$, the memory states of A in σ and σ' are identical, $M_A^\sigma = M_A^{\sigma'}$, and the memory states of C in σ and σ' disagree only over the updated (expanded) address sets, $M_C^\sigma =_{\text{comp}(\Sigma_{\sigma'}^{\{hp, cl\}} \setminus \Sigma_\sigma^{\{hp, cl\}})} M_C^{\sigma'}$. Because the allocated regions in σ belong to these addresses, $post(\sigma)$ follows from $post(\sigma')$.

Case: When $post$ is a proof obligation for (CoverageC). In this case, $post$ must be of the form $\bigvee_{1 \leq j \leq m} pathcond([\xi_C^j]_{\mathcal{D}_X}^{e_X^j})$ for $e_X^j = (n_{\tilde{A}}, n_C) \xrightarrow{\xi_{\tilde{A}}^j, \xi_C^j} (n_{\tilde{A}}^t, n_C^t) \in \mathcal{E}_X$ ($1 \leq j \leq m$). The edge conditions in C are independent of the regions $\{hp, cl, cs, free\}$, except for $(LOAD_C)$ and $(STORE_C)$. If the edge condition is independent of these address regions, then $post(\sigma)$ follows trivially from $post(\sigma')$. For a non-error node, the maximal set of paths $\{\xi_C^1, \dots, \xi_C^m\}$ includes both the paths that evaluate $accessIsSafeC_{\tau, a}$ to true and false respectively. Thus, even in this case, $post(\sigma)$ holds if $post(\sigma')$ holds. \square

LEMMA A.20 ($post(\sigma') \Rightarrow post(\sigma)$ FOR $n_{\tilde{A}}^t = \mathcal{W}_{\tilde{A}}$). For two states σ and σ' at node $(\mathcal{W}_{\tilde{A}}, n_C^t)$, $post(\sigma') \Rightarrow post(\sigma)$ holds.

PROOF. The $post$ condition of this type may appear in a Hoare Triple proof obligation generated by Dynamo for one of the following:

- (CoverageC) where $post = \bigvee_{1 \leq j \leq m} pathcond([\xi_C^j]_{\mathcal{D}_X}^{e_X^j})$ for $e_X^j = (n_{\tilde{A}}, n_C) \xrightarrow{\xi_{\tilde{A}}^j, \xi_C^j} (n_{\tilde{A}}^t, n_C^t) \in \mathcal{E}_X$ ($1 \leq j \leq m$).
- (MAC) where $post$ checks the address of each memory access in \tilde{A} against the addresses of a set of memory accesses in C for equality. Also, (MAC) checks if a memory access overlaps with address regions $\Sigma_A^{GUF} \cup [\text{esp}, \boxed{\text{stke}}]$ or $\Sigma_A^{GwUFw} \cup [\text{esp}, \boxed{\text{stke}}]$.

The proof arguments for both these cases are identical to the ones made in the proof for theorem A.19. \square

LEMMA A.21 ($post(\sigma') \Rightarrow post(\sigma)$ FOR $n_{\tilde{A}}^t = \mathcal{U}_{\tilde{A}}$). For two states σ and σ' at node $(\mathcal{U}_{\tilde{A}}, n_C^t)$, $post(\sigma') \Rightarrow post(\sigma)$ holds.

PROOF. The $post$ condition of this type may appear in only one type of proof obligation generated by Dynamo:

- (CoverageC) where $post = \bigvee_{1 \leq j \leq m} pathcond([\xi_C^j]_{\mathcal{D}_X}^{e_X^j})$ for $e_X^j = (n_{\tilde{A}}, n_C) \xrightarrow{\xi_{\tilde{A}}^j, \xi_C^j} (n_{\tilde{A}}^t, n_C^t) \in \mathcal{E}_X$ ($1 \leq j \leq m$).

Let the (CoverageC) proof obligation be $\{\phi_{n_X}\}(\xi_{\tilde{A}}^j; \epsilon) \{ \bigvee_{1 \leq j \leq m} pathcond([\xi_C^j]_{\mathcal{D}_X}^{e_X^j}) \}$, where $n_X = (n_{\tilde{A}}, n_C)$. Due to (Safety), each path ξ_C^j must end at \mathcal{U}_C .

From the semantics in fig. 3, if the path condition for ξ_C^j evaluates to true on σ' (for some j), it must also evaluate to true on σ – in other words, whenever σ' transitions to \mathcal{U}_C , σ is guaranteed to transition to \mathcal{U}_C . This is because the edge conditions in C will evaluate either identically on σ and σ' (due to $\{\xi_C^1, \dots, \xi_C^m\}$ being a maximal set), or in the case of $\neg accessIsSafeC_{\tau, a}()$, the edge condition will evaluate to true on σ if it evaluates to true on σ' (due to hp, cl subset in σ).

Thus, if $post(\sigma')$ evaluates to true, $post(\sigma)$ also evaluates to true. \square

Relation	Encoding using $\alpha \in \Sigma_P^r$
$\alpha \in \Sigma_P^r$	$\bigvee_{r \in \vec{r}} \alpha \in \Sigma_P^r$
$\forall r \in \Sigma_C^r = \Sigma_A^r$	$\forall \alpha : (\alpha \in \Sigma_C^B \Leftrightarrow \alpha \in \Sigma_A^B)$
$\Sigma_P^r = \emptyset$	$\forall \alpha : \neg(\alpha \in \Sigma_P^r)$
$(\text{lb}, z) = \text{lb}(\Sigma_C^z) \wedge (\text{ub}, z) = \text{ub}(\Sigma_C^z)$	$\forall \alpha : \alpha \in \Sigma_C^z \Rightarrow (\text{lb}, z) \leq_u \alpha \leq_u (\text{ub}, z)$
$\text{ov}([\alpha_b, \alpha_e], \Sigma_P^r)$	$\exists \alpha : (\alpha_b \leq_u \alpha \leq_u \alpha_e) \wedge \alpha \in \Sigma_P^r$
$[\alpha_b, \alpha_e] \subseteq \Sigma_P^r$	$\forall \alpha : (\alpha_b \leq_u \alpha \leq_u \alpha_e) \Rightarrow \alpha \in \Sigma_P^r$
$[\alpha_b, \alpha_e] = \Sigma_P^r$	$\forall \alpha : (\alpha_b \leq_u \alpha \leq_u \alpha_e) \Leftrightarrow \alpha \in \Sigma_P^r$
$\Sigma_A^{\{stk\} \cup Y} \cup (\Sigma_A^Z \setminus (\Sigma_A^{Zl v})) = [\text{esp}, \text{stke}]$	$\forall \alpha : (\alpha \in \Sigma_A^{\{stk\} \cup Y} \vee (\alpha \in \Sigma_A^Z \wedge \neg(\alpha \in \Sigma_A^{Zl v}))) \Leftrightarrow (\text{esp} \leq_u \alpha \leq_u \text{stke})$
$\Sigma_A^{\{cs, cl\}} = [\text{stke} + 1, \text{cse}]$	$\forall \alpha : (\alpha \in \Sigma_A^{\{cs, cl\}}) \Leftrightarrow (\text{stke} + 1 \leq_u \alpha \leq_u \text{cse})$

Table 5. Encodings of address set relations using the address set membership predicate. R is the set of all region identifiers.

Instruction	SMT encoding using \mathcal{L}_P
$\Sigma_P^r := \Sigma_P^r \cup [\alpha_b, \alpha_e];$	$\mathcal{L}_P' = \text{cwrite}(\mathcal{L}_P, \lambda x. x \in [\alpha_b, \alpha_e], r)$
$\Sigma_P^z := \emptyset;$	$\mathcal{L}_P' = \text{cwrite}(\mathcal{L}_P, \lambda x. \text{sel}_1(\mathcal{L}_P, x) = z, \text{free})$
$\Sigma_A^{stk} := \Sigma_A^{stk} \setminus [\alpha_b, \alpha_e];$	$\mathcal{L}_A' = \text{cwrite}(\mathcal{L}_A, \lambda x. x \in [\alpha_b, \alpha_e], \text{free})$
$\Sigma_A^{stk} := \{[\text{esp}, \text{stke}]\} \setminus \Sigma_A^Y;$	$\mathcal{L}_A' = \text{cwrite}(\mathcal{L}_A, \lambda x. x \in [\text{esp}, \text{stke}] \wedge \bigwedge_{y \in Y} x \notin \Sigma_A^y, \text{stk})$

Table 6. SMT encoding of address set updating instructions using allocation state array \mathcal{L}_P . $P \in \{C, \tilde{A}\}$. \mathcal{L}_P' is the allocation state array after executing the instruction.

PROOF FOR (\Leftarrow). Follows from theorems A.16 to A.21. \square

PROOF OF THEOREM 4.1. Follows from (\Rightarrow) and (\Leftarrow). \square

A.8 Encoding of address set relations

Table 5 shows the encodings of various address set relations using the address set membership predicate, $\alpha \in \Sigma_P^r$. These encodings follow from the definition of each relation in a straightforward manner.

Table 6 shows the allocation state array \mathcal{L}_P based SMT encoding of the transfer functions of the transition graph instructions that involve address sets — these encodings follow from the definition of an allocation state array. The interval SMT encodings utilize ghost variables em, z , lb, z , ub, z (as shown in table 2) and the update logic for these ghost variables is available in fig. 3.

Given an input allocation state array \mathcal{L}_P , an address set updating instruction produces a new allocation state array \mathcal{L}_P' . To show the encodings in table 6, we use an auxiliary operator, cwrite , to encode the update of an allocation state array \mathcal{L}_P : if $\mathcal{L}_P' = \text{cwrite}(\mathcal{L}_P, \lambda x. c, v)$, then,

$$\begin{aligned} \forall \alpha : & \quad (\lambda x. c)(\alpha) \Rightarrow \text{sel}_1(\mathcal{L}_P', \alpha) = v \\ & \quad \wedge \neg(\lambda x. c)(\alpha) \Rightarrow \text{sel}_1(\mathcal{L}_P', \alpha) = \text{sel}_1(\mathcal{L}_P, \alpha) \end{aligned}$$

Here, $(\lambda x. c)$ represents a function that takes as input value x and returns a boolean value evaluated through expression c , and $(\lambda x. c)(\alpha)$ represents the application of this function to value α . Thus, $\text{cwrite}(\mathcal{L}_P, \lambda x. c, v)$ represents the modification of allocation state array \mathcal{L}_P to value v for all addresses α that satisfy the boolean condition c . In other words, $\text{cwrite}(\mathcal{L}_P, \lambda x. c, v)$ is equivalent to

$$\text{st}_1(\dots \text{st}_1(\dots \text{st}_1(\mathcal{L}_P, \alpha_1, v), \dots, \alpha_i, v), \dots, \alpha_n, v)$$

for all $\alpha_1, \dots, \alpha_i, \dots, \alpha_n$ where the predicate c holds.

As an example, in table 6, $\Sigma_P^z := \Sigma_P^z \cup [\alpha_b, \alpha_e]$ is encoded as $\mathcal{L}_P' = \text{cwrite}(\mathcal{L}_P, \lambda x. x \in [\alpha_b, \alpha_e], z)$ which translates to “mark the addresses in interval $[\alpha_b, \alpha_e]$ as belonging to region z in \mathcal{L}_P' ”.

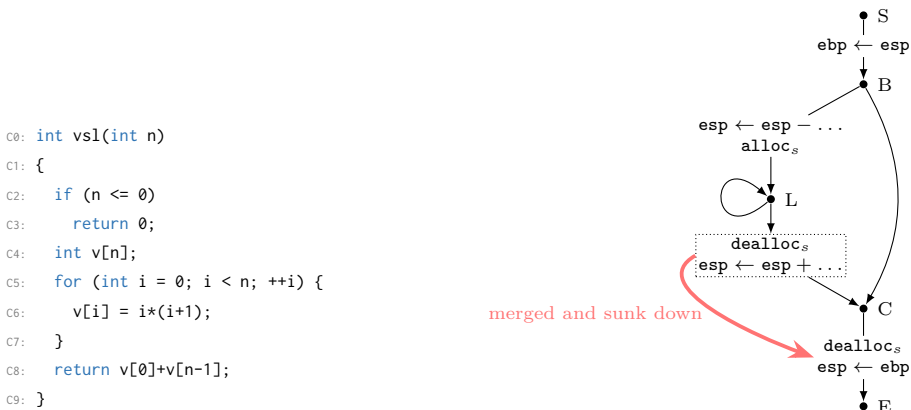
A.9 Reasons for failures

Benchmark	Compiler	Failure reason
vcu	GCC	SMT query timeout during affine invariant inference
vcu	ICC	
vsl	GCC	Limitation of dealloc_s annotation — see section A.9.1
vsl	ICC	Non-affine invariant required — see section A.9.2
vilcc		
vilce		
fib		
rod		
min	GCC	Incompleteness in affine invariant inference due to the chosen set of procedure variables — see section A.9.3

Table 7. Failure reasons for benchmarks shown in fig. 8a.

Table 7 lists the failures and their reasons for benchmarks in fig. 8a. We discuss the reasons for failures in detail in following sections.

A.9.1 Limitation of the $\text{alloc}_s/\text{dealloc}_s$ annotation algorithm in the blackbox setting. As mentioned in section 4, in the blackbox setting, when hints from the compiler are not available, the annotation algorithm (*asmAnnotOptions*) limits the insertion of a dealloc_s instruction to only those PCs that occur just before an instruction that updates the stackpointer register *esp*. This limitation may cause a refinement proof to fail in some (not all) of the situations where a compiler implements merging of multiple allocations (deallocations) into a single stackpointer decrement (increment) instruction. This is the reason for the failure to validate GCC’s compilation of *vsl*.



(a) C source code

(b) Abbreviated control-flow graph (CFG) of GCC compiled assembly

Fig. 10. *vsl* procedure from table 3 and its CFG of GCC compiled assembly.

Figure 10 shows the *vsl* procedure (fig. 10a) and a sketch of the CFG of the assembly procedure generated by GCC at O3 optimization level (fig. 10b). The assembly path $S \rightarrow B \rightarrow C \rightarrow E$ represents the case when

$n \leq 0$ and the procedure exits early (without allocating any local variable). PC with label L represents the loop head in the assembly procedure, and the allocation and deallocation of the VLA v is supposed to happen before entering the loop and after exiting the loop respectively.

On the assembly procedure path $L \rightarrow C$, the assembly instruction that reclaims stack space (by incrementing the stackpointer) for deallocating v has been merged with an instruction that restores the stackpointer to its value at the beginning of the function (ebp). Thus, while the original stackpointer increment instruction would have been at the end of the $L \rightarrow C$ path, the merged instruction is sunk by the compiler to lie within the path $C \rightarrow E$. As can be seen, this transformation saves an extra instruction to update the stack pointer on the path $L \rightarrow C \rightarrow E$.

In the absence of compiler hints (blackbox setting), our tool considers the annotation of a `deallocs` instruction in assembly only at a PC that immediately precedes an instruction that updates the stackpointer. In this example, the only candidate PC for annotating `deallocs` (considered by our blackbox algorithm) is on the path $C \rightarrow E$. However, the required position of the `deallocs` instruction was at the end of the path $L \rightarrow C$ (which is not considered because there is no instruction that updates the stackpointer at the end of the path $L \rightarrow C$). Thus, our blackbox algorithm cannot find a refinement proof. On the other hand, providing a manual hint to the tool that it should consider annotating a `deallocs` instruction at the end of the $L \rightarrow C$ path causes the algorithm to successfully return a refinement proof for GCC's compilation of `vs1`.

It is worth asking the question: what happens if the tool simply annotates a `deallocs` instruction just before the instruction that updates the stackpointer to ebp on the $C \rightarrow E$ path? Such an annotation violates the stuttering trace equivalence condition on the procedure path $S \rightarrow B \rightarrow C \rightarrow E$: in the C procedure, there is no deallocation (or allocation) on the early exit path ($n \leq 0$), but this annotation will cause a `deallocs` instruction to be executed on the correlated path ($S \rightarrow B \rightarrow C \rightarrow E$) in the assembly procedure. Because a `deallocs` instruction generates a trace event through the `wr` instruction, this candidate annotation therefore fails to show the equivalence of traces on at least one pair of correlated paths. Thus, this candidate annotation is discarded by our algorithm.

A.9.2 Non-affine invariant shape requirement in some ICC benchmarks. Some compilations of VLA containing code by ICC have a certain assembly code pattern which require a particular non-affine invariant shape for completing the refinement proof.

For allocation of a VLA, ICC uses the following sequence of instructions for decrementing the stackpointer:

```

 $reg_1 \leftarrow \text{"Allocation size in bytes"}$ 
 $reg_2 \leftarrow (reg_1 + C) \& \sim C$ 
 $esp \leftarrow esp - reg_2$ 

```

Here, reg_1 and reg_2 are assembly registers (other than `esp`), `esp` is the stackpointer register, and C is a bitvector constant. The value in reg_1 is the allocation size of VLA in bytes; it matches the corresponding allocation size in the C procedure. For example, for a VLA declaration `int v[n]`, reg_1 would have value $n*4$ (recall that 4 is the size of an `int` in 32-bit configuration). The value in reg_2 is the allocation amount after adjusting for alignment requirements, e.g., v (of `int v[n]`) would have an alignment of at least 4 in 32-bit x86.

At time of deallocation, the stackpointer register is simply incremented by the same value as during allocation:

$$\begin{aligned} reg_1 &\leftarrow \text{“Allocation size in bytes”} \\ reg_2 &\leftarrow (reg_1 + C) \ \& \sim C \\ esp &\leftarrow esp + reg_2 \end{aligned}$$

Thus, in order to prove that the stack deallocation consumes only the stack region (and procedure does not go to $\mathcal{U}_{\tilde{A}}$), we must have an invariant stating that the current stackpointer value, esp , is at least reg_2 bytes below the stackpointer value at assembly procedure entry, $sp.entry$ (recall that $sp.entry$ holds the esp value at entry of the assembly procedure \tilde{A} and is guaranteed to be a part of the stack region). However, the value in reg_2 has a non-affine relationship with the allocation size, (which is tracked in a ghost variable). This non-affine relationship cannot be captured by any shape in our predicate grammar for candidate invariants at a product graph node.

Therefore, we fail to prove that the deallocated region was part of stack and, consequently, fail to prove that the assembly procedure will not go to $\mathcal{U}_{\tilde{A}}$ during deallocation (if the C procedure does not go to \mathcal{U}_C).

Note that, however, our invariants shapes are able to capture the invariant that stack is large enough to allocate reg_1 bytes through the \boxed{spOrd} shape in the predicate grammar (fig. 7). This is required to ensure that \tilde{A} does not go to $\mathcal{U}_{\tilde{A}}$ during allocation.

A.9.3 Choice of program variables for invariant inference. In the \boxed{affine} invariant shape $\sum_i c_i v_i = c$ of the predicate grammar (fig. 7), the program variables v_i are chosen from a set V that includes the pseudo-registers in C and registers and stack slots in A . The candidate variables for correlation in V do not include “memory slots” in C of the shape $sel_{sz}(mem, \alpha)$ (little-endian concatenation of sz bytes starting at α in the array mem) to avoid an explosion in the number of candidate invariants (and consequently the running time of the algorithm).

This causes a failure while validating the GCC compilation (at O3) of the `min` benchmark (`minprintf` function from K&R [Kernighan and Ritchie 1988]). GCC register-allocates the `va_list` variable (that maintains the current position in the variadic argument). On the other hand, the $LLVM_d$ IR maintains this pointer value in a local variable (allocated using an `alloca` instruction) — the loads and stores to this local variable ($\langle ap \rangle$) can be seen in fig. 2. Thus, for a refinement proof to succeed, a validator must relate the assembly register’s value with the value stored inside the local variable’s memory region ($sel_{sz}(mem, \&va_list_var)$). Because our invariant inference algorithm does not consider memory slots, this required relation is not identified, resulting in a proof failure.

It may be worth asking the question: why does our choice of program variables work for the other benchmarks? Due to the `mem2reg` pass used in C before computing equivalence, the only memory slots that remain in procedure C pertain to potentially address-taken variables. Our requirements on the product graph X ensure that the memory regions corresponding to address-taken local variables (and global variables) of C and A are equated in X . Thus, relating the *addresses* of potential memory accesses in C and A using affine invariants and considering only the memory slots from A largely suffices for invariant inference to validate most compilations (but not for GCC’s compilation of `min`).

Name	ALOC	# of locals	Time (s)	Nodes	Edges	# of Qs	Avg. Q time (s)	Max. Q time (s)	Avg. inf. inv./node
vil1	33	1	305	8	9	1923	0.09	6.40	75.5
vil2	35	2	692	12	13	2498	0.17	4.37	93.6
vil3	37	3	1295	16	17	3468	0.23	16.83	120.7
vil4	41	4	6617	20	21	10026	0.37	129.31	166.7

Table 8. Statistics obtained by running Dynamo on functions with variable number of locals in a loop.

A.10 Evaluation of programs with multiple VLAs

Table 8 shows the quantitative results for validating the GCC O3 translations of vil1, vil2, vil3, and vil4, containing one, two, three, and four VLA(s) in a loop respectively. The general structure of the programs is shown in fig. 11. Table 8 shows the run time in seconds (Time (s)), number of product graph nodes and edges (Nodes and Edges), number of SMT queries (# of Qs), average and maximum query time in seconds (Avg. Q time (s) and Max. Q time (s)), and average number of invariants inferred at a product graph node (Avg. inf. inv./node) for the four programs. As the search space increases, the search algorithm takes longer. Further, each SMT proof obligation also increases in size (and complexity) as the number of inferred invariants (at a node) that participate in an SMT query (translated from a Hoare triple) increase with the number of VLAs.

```

int vil. $\mathcal{N}$ (unsigned n)
{
    int r = 0;
    for (unsigned i = 1; i < n; ++i) {
        int v1[4*i], v2[4*i], . . . , v. $\mathcal{N}$ [4*i];
        r += foo. $\mathcal{N}$ (v1,v2,. . . ,v. $\mathcal{N}$ , i);
    }
    return r;
}

```

Fig. 11. General structure of the programs in table 8. \mathcal{N} can be substituted with 1,2,3,4 to obtain vil1, vil2, vil3, vil4 respectively.

We discuss the validation of vil3 in more detail through fig. 12. The addresses of v2 and v3 depend on the address and allocation size of v1, which are different in each loop iteration. Our algorithm identifies an annotation of the assembly program such that relations between local variable addresses (in C) and stack addresses (in assembly) can be identified. These address relations rely on a lockstep correlation of the annotated (de)allocation instructions in assembly with the originally present (de)allocation instructions in C. The positions and the arguments of the annotated alloc_s and dealloc_s instructions in fig. 12c determine these required address relations.

A.11 Soundness and Completeness Implications of isPush() Choice

An update to the stackpointer esp in the assembly procedure A can be through any arbitrary instruction, such as $\text{esp} := Y$. If the previous esp value, just before this instruction was executed, was X , then the stackpointer update distance is $D = X - Y$. In general, it is impossible to tell whether this instruction intends a stack growth by D bytes (push) or a shrink by $(2^{32} - D)$ bytes (pop). The modeling for the two cases is different: for stack push, an overlap of the interval representing the push with non-stack region causes a \mathcal{W} error, while for stack pop, the stackpointer going outside stack region causes \mathcal{U} error. Refinement is trivially proven if A terminates with \mathcal{W} error. Unfortunately, this seems impossible to disambiguate just by looking at the assembly code –

```

int vil3(unsigned n)
{
    int r = 0;
    for (unsigned i = 1; i < n; ++i) {
        int v1[4*i];
        int v2[4*i];
        int v3[4*i];
        r += foo(v1,v2,v3,i);
    }
    return r;
}

```

(a) vil3 C Program

```

I0: vil3(unsigned* n):
I1:  r=0;
I2:  i=1;
I3:  if(i >=u *n) goto I22;
I4:  pI4=alloc 4*i,int;
I5:  pI5=alloc 4*i,int;
I6:  pI6=alloc 4*i,int;
I7:  pI7=alloc 1,int*;
I8:  pI8=alloc 1,int*;
I9:  pI9=alloc 1,int*;
I10: pI10=alloc 1,int;
I11: *pI7=pI4; *pI8=pI5; *pI9=pI6; *pI10=i;
I12: t=call int foo(pI7, pI8, pI9, pI10);
I13: dealloc pI7;
I14: dealloc pI8;
I15: dealloc pI9;
I16: dealloc pI10;
I17: r = r + t;
I18: dealloc pI6;
I19: dealloc pI5;
I20: dealloc pI4;
I21: i++; goto I3;
I22: ret r;

```

```

A0: vil3:
A1:  push ebp; ebp = esp;
A2:  push {edi, esi, ebx}; esp = esp-12; esi = 0;
A3:  if(mem4[ebp+8] ≤u 1) jmp A18
A4:  ebx = 1;
A5:  edi = esp;
A6:  eax = ebx; eax = eax << 4; ; eax = 4*4*i
A7:  esp = esp - eax;
A7.1:  allocs esp,eax,4,I4; ; allocation of v1
A8:  edx = esp;
A9:  esp = esp - eax;
A9.1:  allocs esp,eax,4,I5; ; allocation of v2
A10:  ecx = esp;
A11:  esp = esp - eax;
A11.1: allocs esp,eax,4,I6; ; allocation of v3
A12:  eax = esp;
A13:  push {ebx, eax, ecx, edx};
A13.1: allocs esp, 4, 4, I7;
A13.2: allocs esp+4, 4, 4, I8;
A13.3: allocs esp+8, 4, 4, I9;
A13.4: allocs esp+12, 4, 4, I10;
A14:  call int foo(int* esp, int* esp+4, int* esp+8, unsigned esp+12);
A14.1: deallocs I10;
A14.2: deallocs I9;
A14.3: deallocs I8;
A14.4: deallocs I7;
A15:  esi = esi + eax; ebx = ebx + 1;
A15.1: deallocs I6;
A15.2: deallocs I5;
A15.3: deallocs I4;
A16:  esp = edi;
A17:  if(mem4[ebp+8] ≠ ebx) jmp A5;
A18:  esp = ebp-12; eax = esi;
A19:  pop {ebx, esi, edi, ebp};
A20:  ret;

```

(c) (Abstracted) 32-bit x86 Assembly Code for vil3.

(b) (Abstracted) IR of vil3 (after the mem2reg pass)

Fig. 12. vil3 program with three VLAs in a loop and its lowerings to IR and assembly. Subscript u denotes unsigned comparison. Bold font (parts of) instructions are added by our algorithm.

to tackle this dilemma, we assume an oracle function, $\text{isPush}(p_A^j, \mathbb{X}, \mathbb{Y})$, that returns true iff the assembly instruction at PC p_A^j represents a stack push.

In section 2.3.2, we define an $\text{isPush}(p_A^j, \mathbb{X}, \mathbb{Y})$ operator for an assembly instruction at p_A^j based on thresholding of the update distance $\mathbb{D} = \mathbb{X} - \mathbb{Y}$ by a threshold value $\mathbb{K} = 2^{31} - 1$:

$$\text{isPush}(p_A^j, \mathbb{X}, \mathbb{Y}) \Leftrightarrow \mathbb{X} - \mathbb{Y} \leq_u \mathbb{K}$$

Here, \mathbb{K} represents the threshold value for the stack update distance $\mathbb{X} - \mathbb{Y}$, below which we consider the update to be a push.

If \mathbb{K} is smaller than required, then we risk misclassifying stack pushes (stack growth) as stack pops (stack shrink). On the other hand, if \mathbb{K} is bigger than required, then we risk misclassifying stack pops (stack shrink) as stack pushes (stack growth). In the latter case (when \mathbb{K} is bigger than required), we would incorrectly trigger \mathcal{W} , instead of \mathcal{U} , and that would cause the refinement proof to complete incorrectly (soundness problem). In the extreme case, if $\mathbb{K} = 2^d - 1$ (where the address space has size 2^d), then even 4-byte stack pops (e.g., through the x86 pop instruction) would be considered as stack pushes (growth), and we would incorrectly trigger in every situation where \mathcal{U} was expected, and the refinement proof would complete trivially (and unsoundly).

On the other hand, if \mathbb{K} is smaller than required, we may incorrectly count some stack growth operations as stack pops. In these cases, we will have show to absence of \mathcal{U} (as part of (Safety)) for a stack pop for which a stack push never happened. This would result in an refinement failure (completeness problem).

A.11.1 \mathbb{K} needs to be at least 2^{d-1} in the presence of VLAs. Consider a VLA declaration, “char v[n]” in C. In this case, n could be any positive integer $\leq_u \text{INT_MAX}$; this upper bound of INT_MAX comes from the variable size limits imposed by the C language. The corresponding allocation statement in assembly code would be something like “ $p_A^j: \text{esp} := \text{esp} - n$ ”. The resulting condition for not triggering \mathcal{U} is (from (OP-ESP) of fig. 4):

$$\begin{aligned} & \neg(\neg \text{isPush}(p_A^j, \text{esp}, \text{esp} - n) \\ & \quad \wedge \text{esp} \neq \text{esp} - n \\ & \quad \wedge \neg \text{intrvlInSet}(\text{esp}, \text{esp} - n, \Sigma_A^{stk})) \end{aligned}$$

or equivalently,

$$\begin{aligned} (n >_u \mathbb{K}) \Rightarrow & (n = 0_{i_{32}} \\ & \vee (\text{esp} \neq 0_{i_{32}} \\ & \quad \wedge (\text{esp} \leq_u \text{esp} - n) \\ & \quad \wedge [\text{esp}, \text{esp} - n] \subseteq \Sigma_A^{stk})) \end{aligned} \tag{3}$$

Now, if \mathbb{K} is smaller than the biggest possible value of n, then there exist values of n where the left clause (left of \Rightarrow) of eq. (3) would evaluate to true. Consequently, there exist values of n for which the right clause has to be proven true, i.e., prove that the stack region is at least $2^d - n$ bytes large. It may not be possible to prove such strong conditions in all cases and thus we get false refinement check failures. Because the C language constrains n to be $\leq_u \text{INT_MAX} (= 2^{d-1} - 1)$, $\mathbb{K} \geq_u 2^{d-1} - 1$ seems sufficient to be able to validate such translations.

However, $\mathbb{K} = 2^{d-1} - 1$ is also insufficient, because typically the code generated by a compiler for “char v[n]” also aligns n using a rounding factor $r = 2^i$: “ $\text{esp} := \text{esp} - (\lceil \frac{n}{r} \rceil \cdot r)$ ”. In this scenario, even though $n \leq_u (2^{d-1} - 1)$, it is possible for $\mathbb{D} = \lceil \frac{n}{r} \rceil \cdot r$ to be greater than $(2^{d-1} - 1)$. Thus, if $\mathbb{K} = 2^{d-1} - 1$, there exist legal values of n for which stack region is at least $2^d - n$ bytes large has to be proven to demonstrate absence of \mathcal{U} . The choice $\mathbb{K} = 2^{d-1}$ allows for such alignment padding, and thus allows the refinement proof to be completed in these situations.

A.11.2 $\mathbb{K} = 2^{d-1}$ can still lead to completeness problems. If a single stack update allocates two VLAs at once, we can incorrectly classify a stack growth as a stack shrink.

Consider two C statements in sequence, “char v1[m]; char v2[n];”. In this case both m and n can individually be as large as $2^{d-1} - 1$. If the compiler decides to use a single assembly instruction to allocate both these variables, then it is possible for a single stack update distance \mathbb{D} to be greater than $\mathbb{K} = 2^{d-1}$. Thus, in these cases, the refinement proof may fail if we are not able to prove that stack is large enough to contain $2^d - \mathbb{D}$ bytes (for the classified stack pop). This is a completeness problem.

A.11.3 $\mathbb{K} = 2^{d-1}$ can also lead to soundness problems. If a single stack update deallocates two VLAs at once, we can incorrectly classify a stack shrink as a stack growth.

Consider two C statements in sequence, “char v1[$2^{d-1} - 1$]; char v2[2];”. If during deallocation, the compiler decides to use a single instruction to deallocate both the arrays, e.g., “esp := esp + ($2^{d-1} - 1$) + 2” for a total update distance of:

$$\mathbb{D} = -((2^{d-1} - 1) + 2) = 2^{d-1} - 1 \pmod{2^d}$$

Here, because $2^{d-1} - 1 \leq_u \mathbb{K}$ we will classify this “deallocation” as a stack push (allocation) of $(2^{d-1} - 1)$ bytes and trigger \mathcal{W} if allocation of $(2^{d-1} - 1)$ bytes is not possible. This is a soundness problem because triggering \mathcal{W} under such a weaker condition may lead the refinement proof to succeed incorrectly.

A.11.4 Solution. Thus, it seems impossible in general to be able to distinguish a push from a pop in a sound manner. This problem is unavoidable in the presence of VLAs. CompCert side-stepped this problem by disabling VLA support and thus being able to statically bound the overall stack size. For a bounded stack, it becomes possible to distinguish pushes from pops. But it is not possible to bound the stack in the presence of a VLA.

Thus we propose that the compiler must explicitly emit trustworthy information that distinguishes a push from a pop. Hence, `isPush()` can simply leverage this information emitted by the compiler.

As explained in section 2.3.2, in our work, we use a threshold of $2^{31} - 1$ on the update distance to disambiguate stack pushes from pops. We rely on manual verification for soundness.

A.12 Running the Validator on the Bugs Identified by Compiler Fuzzing Tools (involving address-taken local variables)

We discuss the operation of our validator on two bugs reported by Sun et. al. [Sun et al. 2016] in GCC-4.9.2. Each of these bugs is representative of a class of bugs found in modern compilers, and it is interesting to see how the validator behaves for each of them.

A.12.1 Incorrect Hoisting of Local Variable Access. Figure 13 shows the C code and its (incorrect) assembly implementation generated using gcc-4.9.2 -O3 for 32-bit x86 ISA. The problem occurs because the “movl 262124(%ebp), %edx” instruction (in the basic block starting at .L2) *reads* from the local variable at `f[c]` but does that even if the branch condition `a < 0` (implemented by the `testl` and `js` instructions in the .L2 basic block) evaluates to false. Consider what happens when `a = 0` — the memory access to `f[c]` is out-of-bounds and thus this compilation could potentially trigger a segmentation fault (or other undefined behavior) in the assembly code when the source code would expect an error-free execution. The assembly code can be fixed by sinking the `movl 262124(%ebp), %edx` to the beginning of the basic block starting at .L3.

Our validator is able to compute the equivalence proof for the fixed program at unroll-factor three or higher in less than five minutes. The resulting product-graph has five nodes and five edges. The only loop in the resulting product-graph correlates the second inner loop (on `d`) with the path `.L2 → .L5 → .L2` in the assembly program. Both the top-level loop (on `e`) and the inner-most loop on `d` are completely unrolled in the product-graph (which is supported at unroll factors of three or higher).

For the original program, our validator fails to compute equivalence at all unroll factors due to the violation of the (MAC) constraint in the correlated path for the second inner loop (that iterates on the variable `d`), i.e., `.L2 → .L5 → .L2` in the original (unfixed) assembly program.

A.12.2 Incorrect Final Value of Local Variable of Aggregate Type after Loop Unrolling. Figure 14 shows the C code and its (incorrect) assembly implementation generated using gcc-4.9.2 -O3 for 32-bit x86 ISA. The

```

int a;
int main()
{
    int b = -1, d, e = 0;
    int f[2] = { 0 };
    unsigned short c = b;

    for (; e < 3; e++)
        for (d = 0; d < 2; d++)
            /* a=0, b=-1, c=65535,
               d={0,1}, e={0,1,2},
               f[0]=0 */
            if (a < 0)
                for (d = 0; d < 2; d++)
                    if (f[c])
                        break;
    return 0;
}

```

```

main:
    leal    4(%esp), %ecx
    andl    $-8, %esp
    movl    $3, %eax
    pushl   -4(%ecx)
    pushl   %ebp
    movl    %esp, %ebp
    pushl   %ecx
    subl    $12, %esp
    movl    a, %ecx

.L2:
    testl   %ecx, %ecx
    movl    262124(%ebp), %edx
    #FIX: the above instruction should
    #be sunk to the beginning of .L3
    js      .L3

.L5:
    subl    $1, %eax
    jne     .L2
    addl    $12, %esp
    xorl    %eax, %eax
    popl    %ecx
    popl    %ebp
    leal    -4(%ecx), %esp
    ret

.L3:
    #FIX: movl 262124(%ebx),%edx
    #      should be here
    testl   %edx, %edx
    je      .L5
    jmp     .L3

```

Fig. 13. GCC-4.9.2 bug reproduced from Figure 1 of [Sun et al. 2016]. The assembly code is generated using -O3 for 32-bit x86.

```

struct S {
    int f0;
    int f1;
};
int b;
int main()
{
    struct S a[2] = { 0 };
    struct S d = { 0, 1 };
    for (b = 0; b < 2; b++) {
        a[b] = d;
        d = a[0];
    }
    return d.f1 != 1;
}

```

```

main:
    subl    $16, %esp
    movl    $1, %eax #FIX: 1->0
    movl    $2, b
    addl    $16, %esp
    ret

```

Fig. 14. GCC-4.9.2 bug reproduced from Figure 9f of [Sun et al. 2016]. The assembly code is generated using -O3 for 32-bit x86.

compiler fully unrolls the loop in this program to generate a straight-line sequence of assembly instructions that directly sets the return values to the statically-computed constants. However, the correct return value in the `eax` register should be 0 while the generated assembly code sets it to 1. Our validator fails to compute equivalence for this pair of programs because it is unable to prove the observable equivalence of return values.

When the assembly code is fixed to set `eax` to 0 (instead of 1), the validator is correctly able to prove equivalence at unroll factors of three or higher. The validator is able to compute equivalence for the fixed assembly program within around two minutes and the resulting product-graph has six nodes and six edges. There are no cycles in the resulting product-graph, i.e., all the loops are fully unrolled in the product-graph (at an unroll factor of three or higher).

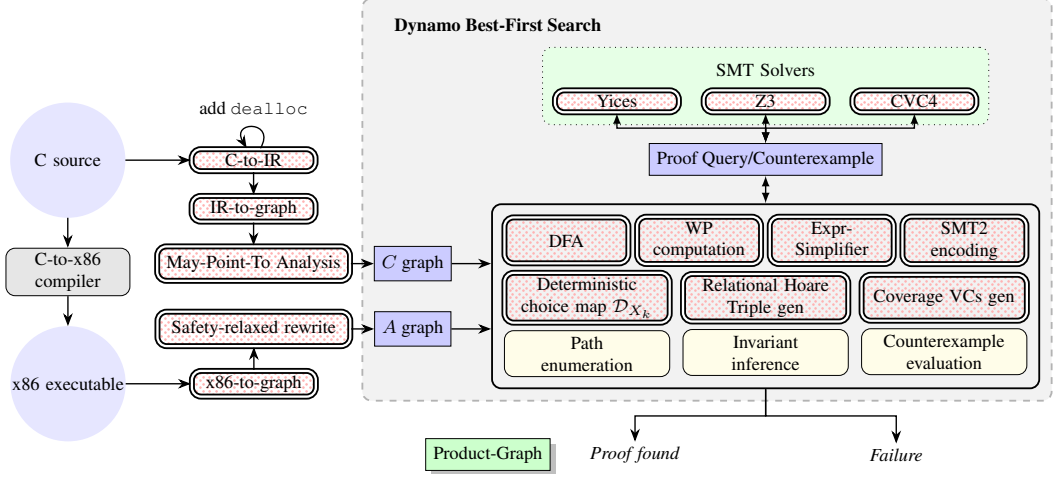


Fig. 15. High-level components, including the TCB, of our counterexample-guided best-first search algorithm.

A.13 System components, trusted computing base, and overview of contributions

The soundness of a verification effort is critically dependent on the correctness of the *trusted computing base* (TCB) of the verifier. Figure 15 shows the high-level components and the flowchart of our best-first search algorithm, where the components belonging to the TCB are marked with double borders and a dotted background pattern. Roughly speaking, Dynamo is around 400K Source Lines of Code (SLOC) in C/C++, of which the TCB is around 70K SLOC. Within the TCB, around 30K SLOC is due to the expression handling and simplification logic (Simplifier and SMT encoding logic in fig. 15), less than 10K SLOC for the graph representation and the weakest-precondition logic (WP computation in fig. 15), less than 3K SLOC for the may-point-to analysis and simplifications, and less than 1K SLOC for a common dataflow analysis framework. The x86-to-graph translation is around 18K SLOC of C code (for disassembly) and 5K SLOC of OCaml code (for logic encoding), and the IR-to-graph translation is around 3K SLOC of C++ code (including the addition of `dealloc`). We rely on the Clang framework for the C-to-IR translation — one can imagine replacing this with a verified frontend, such as CompCert’s. The modeling of the deterministic choice map, Hoare triple and coverage verification conditions is relatively simple (less than 1K SLOC total).

A soundness bug is a bug that causes the equivalence proof to succeed incorrectly. Over several person years of development, we have rarely encountered soundness bugs in x86-to-graph or IR-to-graph — it is unlikely that both pipelines, written independently, have the same bug that results in an unsound equivalence proof. Similarly, it has been rare to find a soundness bug in the SMT solvers — we once discovered a bug in Yices v2.6.1, but it was easily caught because the other SMT solvers disagreed with Yices’s result. The Yices bug was fixed upon our reporting. For each proof obligation generated by the equivalence checker as a Hoare triple, we check the weakest-precondition and SMT encoding logic by confirming that the counterexamples generated by the SMT solver satisfy the pre- and post-conditions of the Hoare triple. A rare soundness bug in the expression simplification, may-point-to analysis, and graph translation was relatively more common in the early stages of Dynamo’s development. As development matures, soundness bugs in an equivalence checker become scarce. Compared to a modern optimizing compiler, an equivalence checker’s TCB is roughly 1000x smaller.

A.14 Command-line used for compiling benchmarks in experiments

(1) Programs in table 3

- Clang/LLVM v12.0.0

```
clang -m32 -S -no-integrated-as -g -Wl,--emit-relocs -fdata-sections -g -fno-builtin -
fno-strict-aliasing -fno-optimize-sibling-calls -fwrapv -fno-strict-overflow -
ffreestanding -fno-jump-tables -fcf-protection=none -fno-stack-protector -fno-inline -
fno-inline-functions -D_FORTIFY_SOURCE=0 -D__noreturn__=__no_reorder__ -I/usr/include/
x86_64-linux-gnu/c++/9/32 -I/usr/include/x86_64-linux-gnu/c++/9 -mllvm -enable-tail-
merge=false -mllvm -nomerge-calls -std=c11 -O3 <file.c> -o <file.s>
```

- GCC v8.4.0

```
gcc-8 -m32 -S -g -Wl,--emit-relocs -fdata-sections -g -no-pie -fno-pie -fno-strict-
overflow -fno-unit-at-a-time -fno-strict-aliasing -fno-optimize-sibling-calls -fkeep-
inline-functions -fwrapv -fno-reorder-blocks -fno-jump-tables -fno-caller-saves -fno-
inline -fno-inline-functions -fno-inline-small-functions -fno-indirect-inlining -fno-
partial-inlining -fno-inline-functions-called-once -fno-early-inlining -fno-whole-
program -fno-ipa-sra -fno-ipa-cp -fcf-protection=none -fno-stack-protector -fno-stack-
clash-protection -D_FORTIFY_SOURCE=0 -D__noreturn__=__no_reorder__ -fno-builtin-printf
-fno-builtin-malloc -fno-builtin-abort -fno-builtin-exit -fno-builtin-fscanf -fno-
builtin-abs -fno-builtin-acos -fno-builtin-asin -fno-builtin-atan2 -fno-builtin-atan -
fno-builtin-calloc -fno-builtin-ceil -fno-builtin-cosh -fno-builtin-cos -fno-builtin-
exp -fno-builtin-fabs -fno-builtin-floor -fno-builtin-fmod -fno-builtin-fprintf -fno-
builtin-fputs -fno-builtin-frex -fno-builtin-isalnum -fno-builtin-isalpha -fno-
builtin-iscntrl -fno-builtin-isdigit -fno-builtin-isgraph -fno-builtin-islower -fno-
builtin-isprint -fno-builtin-ispunct -fno-builtin-isspace -fno-builtin-isupper -fno-
builtin-isxdigit -fno-builtin-tolower -fno-builtin-toupper -fno-builtin-labs -fno-
builtin-ldexp -fno-builtin-log10 -fno-builtin-log -fno-builtin-memchr -fno-builtin-
memcmp -fno-builtin-memcpy -fno-builtin-memset -fno-builtin-modf -fno-builtin-pow -fno-
builtin-putchar -fno-builtin-puts -fno-builtin-scanf -fno-builtin-sinh -fno-builtin-
sin -fno-builtin-sprintf -fno-builtin-sprintf -fno-builtin-sqrt -fno-builtin-sscanf -
fno-builtin-strcat -fno-builtin-strchr -fno-builtin-strcmp -fno-builtin-strcpy -fno-
builtin-strcspn -fno-builtin-strlen -fno-builtin-strncat -fno-builtin-strncmp -fno-
builtin-strncpy -fno-builtin-strpbrk -fno-builtin-strrchr -fno-builtin-strspn -fno-
builtin-strstr -fno-builtin-tanh -fno-builtin-tan -fno-builtin-vfprintf -fno-builtin-
vsprintf -fno-builtin -I/usr/include/x86_64-linux-gnu/c++/9/32 -I/usr/include/x86_64-
linux-gnu/c++/9 -fno-tree-tail-merge --param max -tail-merge-comparisons=0 --param max
-tail-merge-iterations=0 -std=c11 -O3 <file.c> -o <file.s>
```

- ICC v2021.8.0

```
icc -m32 -D_Float32=__Float32 -D_Float64=__Float64 -D_Float32x=__Float32x -D_Float64x=
__Float64x -S -g -Wl,--emit-relocs -fdata-sections -g -no-ip -fno-optimize-sibling-
calls -fargument-alias -no-ansi-alias -falias -fno-jump-tables -fno-omit-frame-pointer
-fno-strict-aliasing -fno-strict-overflow -fwrapv -fabi-version=1 -nolib-inline -
inline-level=0 -fno-inline-functions -finline-limit=0 -no-inline-calloc -no-inline-
factor=0 -fno-builtin-printf -fno-builtin-malloc -fno-builtin-abort -fno-builtin-exit -
fno-builtin-fscanf -fno-builtin-abs -fno-builtin-acos -fno-builtin-asin -fno-builtin-
atan2 -fno-builtin-atan -fno-builtin-calloc -fno-builtin-ceil -fno-builtin-cosh -fno-
builtin-cos -fno-builtin-exp -fno-builtin-fabs -fno-builtin-floor -fno-builtin-fmod -
fno-builtin-fprintf -fno-builtin-fputs -fno-builtin-frexp -fno-builtin-isalnum -fno-
builtin-isalpha -fno-builtin-isctrl -fno-builtin-isdigit -fno-builtin-isgraph -fno-
builtin-islower -fno-builtin-isprint -fno-builtin-ispunct -fno-builtin-isspace -fno-
builtin-isupper -fno-builtin-isxdigit -fno-builtin-tolower -fno-builtin-toupper -fno-
builtin-labs -fno-builtin-ldexp -fno-builtin-log10 -fno-builtin-log -fno-builtin-memchr
-fno-builtin-memcmp -fno-builtin-memcpy -fno-builtin-memset -fno-builtin-modf -fno-
builtin-pow -fno-builtin-putchar -fno-builtin-puts -fno-builtin-scanf -fno-builtin-
sinh -fno-builtin-sin -fno-builtin-sprintf -fno-builtin-sqrt -fno-builtin-sqrt -
fno-builtin-sscanf -fno-builtin-strcat -fno-builtin-strchr -fno-builtin-strcmp -fno-
builtin-strcpy -fno-builtin-strcspn -fno-builtin-strlen -fno-builtin-strncat -fno-
builtin-strncmp -fno-builtin-strncpy -fno-builtin-strpbrk -fno-builtin-strrchr -fno-
builtin-strspn -fno-builtin-strstr -fno-builtin-tanh -fno-builtin-tan -fno-builtin-
vfprintf -fno-builtin-vsprintf -fno-builtin -D_FORTIFY_SOURCE=0 -D__noreturn__=
__no_reorder__ -qno-opt-multi-version-aggressive -ffreestanding -unroll0 -no-vec -I/usr
/include/x86_64-linux-gnu/c++/9/32 -I/usr/include/x86_64-linux-gnu/c++/9 -std=c11 -O3
<file.c> -o <file.s>
```

(2) TSVC

```
clang -m32 -S -no-integrated-as -g -Wl,--emit-relocs -fdata-sections -g -fno-builtin -fno-
strict-aliasing -fno-optimize-sibling-calls -fwrapv -fno-strict-overflow -ffreestanding -
fno-jump-tables -fcf-protection=none -fno-stack-protector -fno-inline -fno-inline-
functions -D_FORTIFY_SOURCE=0 -D__noreturn__=__no_reorder__ -I/usr/include/x86_64-linux-
gnu/c++/9/32 -I/usr/include/x86_64-linux-gnu/c++/9 -msse4.2 -mllvm -enable-tail-merge=
false -mllvm -nomerge-calls -std=c11 -O3 <file.c> -o <file.s>
```

(3) bzip2 01-

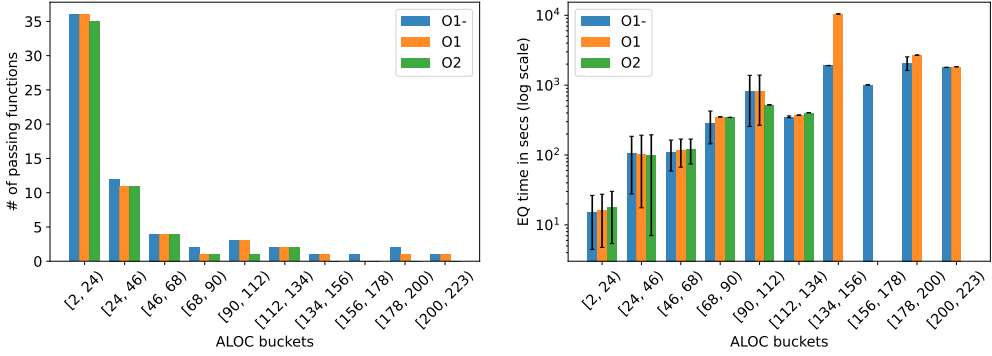
```
clang bzip2.c -Wl,--emit-relocs -fno-unroll-loops -fdata-sections -fno-inline -fno-inline-
functions -fcf-protection=none -fno-stack-protector -mllvm -enable-tail-merge=false -O1 -
mllvm -nomerge-calls -mllvm -no-early-cse -mllvm -no-licm -mllvm -no-machine-licm -mllvm -
no-dead-arg-elim -mllvm -no-ip-sparse-conditional-constant-prop -mllvm -no-dce-fcalls -
mllvm -replexitval=never -std=c11 -fno-builtin -fno-strict-aliasing -fno-optimize-sibling-
calls -fwrapv -fno-strict-overflow -ffreestanding -fno-jump-tables -D_FORTIFY_SOURCE=0 -
D__noreturn__=__no_reorder__ -fno-builtin-printf -fno-builtin-malloc -fno-builtin-abort -
fno-builtin-exit -fno-builtin-fscanf -fno-builtin-abs -fno-builtin-acos -fno-builtin-asin
-fno-builtin-atan2 -fno-builtin-atan -fno-builtin-calloc -fno-builtin-ceil -fno-builtin-
cosh -fno-builtin-cos -fno-builtin-exp -fno-builtin-fabs -fno-builtin-floor -fno-builtin-
fmod -fno-builtin-fprintf -fno-builtin-fputs -fno-builtin-frexp -fno-builtin-isalnum -fno-
builtin-isalpha -fno-builtin-iscntrl -fno-builtin-isdigit -fno-builtin-isgraph -fno-
builtin-islower -fno-builtin-isprint -fno-builtin-ispunct -fno-builtin-isspace -fno-
builtin-isupper -fno-builtin-isxdigit -fno-builtin-tolower -fno-builtin-toupper -fno-
builtin-labs -fno-builtin-ldexp -fno-builtin-log10 -fno-builtin-log -fno-builtin-memchr -
fno-builtin-memcmp -fno-builtin-memcpy -fno-builtin-memset -fno-builtin-modf -fno-builtin-
pow -fno-builtin-putchar -fno-builtin-puts -fno-builtin-scanf -fno-builtin-sinh -fno-
builtin-sin -fno-builtin-sprintf -fno-builtin-sqrt -fno-builtin-
sscanf -fno-builtin-strcat -fno-builtin-strchr -fno-builtin-strcmp -fno-builtin-strcpy -
fno-builtin-strcspn -fno-builtin-strlen -fno-builtin-strncat -fno-builtin-strncmp -fno-
builtin-strncpy -fno-builtin-strpbrk -fno-builtin-strrchr -fno-builtin-strspn -fno-builtin-
strstr -fno-builtin-tanh -fno-builtin-tan -fno-builtin-vfprintf -fno-builtin-vsprintf -
fno-builtin -I/usr/include/x86_64-linux-gnu/c++/9/32 -I/usr/include/x86_64-linux-gnu/c++/9
-o bzip2.c.o -c -g -m32
```

(4) bzip2 01

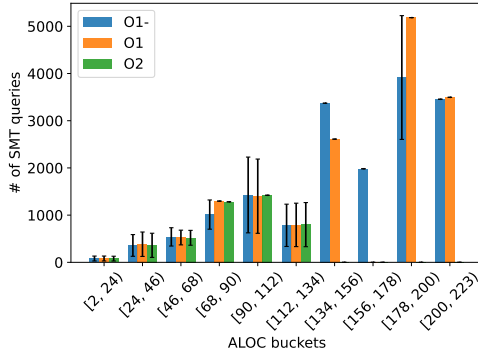
```
clang -m32 -S -no-integrated-as -g -Wl,--emit-relocs -fdata-sections -g -fno-builtin -fno-
strict-aliasing -fno-optimize-sibling-calls -fwrapv -fno-strict-overflow -ffreestanding -
fno-jump-tables -fcf-protection=none -fno-stack-protector -fno-inline -fno-inline-
functions -D_FORTIFY_SOURCE=0 -D__noreturn__=__no_reorder__ -I/usr/include/x86_64-linux-
gnu/c++/9/32 -I/usr/include/x86_64-linux-gnu/c++/9 -fno-unroll-loops -mllvm -enable-tail-
merge=false -mllvm -nomerge-calls -std=c11 -O1 bzip2.c -o bzip2.s
```

(5) bzip2 02

```
clang -m32 -S -no-integrated-as -g -Wl,--emit-relocs -fdata-sections -g -fno-builtin -fno-
strict-aliasing -fno-optimize-sibling-calls -fwrapv -fno-strict-overflow -ffreestanding -
fno-jump-tables -fcf-protection=none -fno-stack-protector -fno-inline -fno-inline-
functions -D_FORTIFY_SOURCE=0 -D__noreturn__=__no_reorder__ -I/usr/include/x86_64-linux-
gnu/c++/9/32 -I/usr/include/x86_64-linux-gnu/c++/9 -fno-unroll-loops -mllvm -enable-tail-
merge=false -mllvm -nomerge-calls -std=c11 -O2 bzip2.c -o bzip2.s
```



(a) Histogram for the number of equivalence check passing (b) Graph for ALOC range vs mean equivalence time (in functions in an ALOC range for bzip2 functions compiled seconds) for bzip2 functions compiled with three different optimization levels: O1-, O1, O2 optimization levels: O1-, O1, O2. Y-axis is logarithmically scaled. The black lines indicate standard deviation.



(c) Graph for ALOC range vs mean number of SMT queries made for bzip2 functions compiled with three different optimization levels: O1-, O1, O2. The black lines indicate standard deviation.

A.15 More details on bzip2 experiments

Figure 16a shows the histogram for the number of equivalence check passing functions in a given ALOC (assembly lines of code) range for SPEC CPU2000's bzip2 functions compiled with three different optimization levels: O1-, O1, and O2 (the optimization levels are discussed in section 5). The number of successful equivalence check passes start falling with the increase in optimization level and ALOC: at -O2, we do not get any passes beyond 134 ALOCs.

Figures 16b and 16c show the mean equivalence time (in seconds) and mean number of SMT queries made by bzip2 functions grouped by ALOC ranges for each of the three optimization levels. A missing bar indicates that no equivalence check passing function lies in that range for that particular optimization level. The time taken for successful passes is almost similar across all three optimization levels (with the exception of a single function in the [134, 156) range). A similar pattern is observed for the number of SMT queries made.

Table 9 shows the full list of bzip2 functions with their assembly lines of code (ALOC) and equivalence check times (in seconds) for the three Clang/LLVM compiler configurations (O1-, O1, O2).

Name	ALOC			Equivalence time (seconds)		
	01-	01	02	01-	01	02
allocateCompressStructures	47	47	51	43.2	47.2	50.6
badBGLengths	13	13	13	23.2	25.3	28.5
badBlockHeader	13	13	13	21.9	23.0	27.3
bitStreamEOF	13	13	13	22.7	21.2	26.1
blockOverrun	13	13	13	23.5	25.3	27.2
bsFinishedWithStream	22	22	25	24.0	23.2	26.0
bsGetInt32	4	4	4	6.0	6.0	7.2
bsGetIntVS	6	6	6	7.3	8.1	9.8
bsGetUChar	5	5	5	6.0	7.4	7.1
bsGetUInt32	24	24	24	13.3	16.9	20.6
bsPutInt32	6	6	6	6.6	7.6	9.0
bsPutIntVS	6	6	6	9.6	9.8	11.1
bsPutUChar	8	8	8	7.8	8.4	10.9
bsPutUInt32	32	32	32	30.8	30.7	36.4
bsR	46	46	46	42.8	42.8	51.0
bsSetStream	9	9	9	3.7	3.7	4.7
bsW	31	32	36	34.4	33.8	40.0
cadvise	6	6	6	20.3	20.2	26.9
cleanUpAndFail	48	46	46	187.9	179.0	227.8
compressOutOfMemory	14	14	14	33.6	33.0	42.6
compressStream	124	124	124	342.0	369.2	402.6
compressedStreamEOF	16	16	16	21.5	24.0	27.6
crcError	15	15	15	31.4	30.9	36.6
debug_time	2	2	2	1.6	1.8	2.0
doReversibleTransformation	48	49	47	93.3	102.9	129.2
fullGtU	120	113	113	363.0	375.4	404.4
generateMTFValues	144	144	166	1909.3	10441.4	✗
getAndMoveToFrontDecode	299	296	305	✗	✗	✗
getFinalCRC	3	3	3	1.9	2.2	2.3
getGlobalCRC	2	2	2	2.1	1.8	2.2
getRLEpair	72	73	73	144.6	✗	✗
hbAssignCodes	37	37	37	296.4	325.4	330.7
hbCreateDecodeTables	94	94	107	1610.3	1622.3	✗
hbMakeCodeLengths	261	249	292	✗	✗	✗
indexIntoF	23	23	23	30.6	32.0	41.2
initialiseCRC	2	2	2	2.3	1.9	2.3
ioError	15	15	15	17.9	18.3	23.1
loadAndRLEsource	96	96	96	336.2	366.7	✗
main	190	132	183	✗	✗	✗
makeMaps	16	16	16	14.5	15.8	17.9
med3	14	14	14	3.8	4.1	4.2
moveToFrontCodeAndSend	9	9	9	15.1	16.0	15.5
mySIGSEGVorSIGBUScatcher	35	23	23	178.3	✗	✗
mySignalCatcher	10	10	10	16.9	18.9	25.2
panic	13	13	13	32.3	36.1	30.3
qSort3	297	297	363	✗	✗	✗
randomiseBlock	35	37	38	155.1	177.9	✗
recvDecodingTables	199	193	295	2539.8	2690.8	✗
sendMTFValues	691	692	832	✗	✗	✗
setDecompressStructureSizes	79	79	81	426.1	351.8	345.0
setGlobalCRC	3	3	3	2.8	3.0	3.1
showFileNames	8	8	8	15.6	18.4	17.0
simpleSort	194	185	215	✗	✗	✗

sortIt	409	406	421	✗	✗	✗
spec_compress	11	11	11	16.0	16.0	16.0
spec_getc	29	29	29	40.6	43.7	46.6
spec_init	48	49	49	120.4	134.1	123.7
spec_initbufs	9	9	9	11.0	9.6	11.0
spec_load	110	105	105	512.4	499.8	524.1
spec_putc	29	29	29	52.5	51.2	57.3
spec_read	44	46	46	133.5	131.2	166.7
spec_reset	16	16	16	21.8	20.1	23.4
spec_rewind	5	5	5	3.4	3.3	3.5
spec_uncompress	10	10	10	15.0	16.4	14.3
spec_ungetc	45	48	48	176.1	188.2	183.7
spec_write	34	34	34	73.3	77.0	73.8
testStream	195	194	196	1619.5	✗	✗
uncompressOutOfMemory	14	14	14	48.6	50.5	45.8
uncompressStream	169	174	176	1010.5	✗	✗
undoReversibleTransformation_fast	221	223	248	1794.0	1836.8	✗
undoReversibleTransformation_small	273	271	281	✗	✗	✗
vswap	27	27	27	63.3	61.1	54.0

Table 9. List of bzip2 functions with their assembly lines of code (ALOC) and equivalence check times (in seconds) for the three Clang/LLVM compiler configurations (O1-, O1, O2).

✗ denotes equivalence check failure for that function-compiler pair.

A.16 Using a translation validator for checking alignment

A translation validator has more applications than just compiler validation. For example, compilers often use higher alignment factors than those necessitated by the C standard, e.g., the “long long” type is often aligned at eight-byte boundaries to reduce cache misses. This is easily checked by changing the well-formedness condition for alignment (section 2.3) to reflect the higher alignment value. Using our first set of benchmarks (containing different programming patterns), we validated that all the three production compilers ensure that long long variables are eight-byte aligned for these benchmarks. In contrast, using the validator, we found that the ACK compiler [Tanenbaum et al. 1983] only ensures four-byte alignment.

A.17 Full source code for discussed benchmarks

We provide the full source code of the benchmarks from table 3 in figs. 17 to 20 below (the source code for fib is already listed in fig. 1a).

The loops of validated bzip2 benchmarks are shown in fig. 21.

```

int vs1(int n)
{
    if (n <= 0)
        return 0;
    int v[n];
    for (int i = 0; i < n; ++i) {
        v[i] = i*(i+1);
    }
    return v[0]+v[n-1];
}

int vc1(int n, int k)
{
    int a[n];
    if (k > 0 && k <= n) {
        a[0] = 0;
        a[k-1] = 10;
        return a[0];
    }
    return 0;
}

// substitute  $\mathcal{N}$  with 1, 2, 3
// to obtain vil1, vil2, vil3
int vil $\mathcal{N}$ (unsigned n)
{
    int r = 0;
    for (unsigned i = 1; i < n; ++i) {
        int v1[4*i], v2[4*i], ..., v $\mathcal{N}$ [4*i];
        r += foo $\mathcal{N}$ (v1,v2,...,v $\mathcal{N}$ , i);
    }
    return r;
}

int vilcc(int n)
{
    int ret = 0;
    int i = 1;
    while (i < n) {
        char t[i];
        if (init(t, i) < 0)
            continue;
        ret += t[i-1];
        ++i;
    }
    return ret;
}

int vilce(int n)
{
    int ret = 0;
    int i = 1;
    while (i < n) {
        char t[i];
        if (init(t, i) < 0)
            break;
        ret += t[i-1];
        ++i;
    }
    return ret;
}

```

Fig. 17. Benchmarks with VLAs.

```

#include <alloca.h>
int as(int n)
{
    if (n < 1) {
        return 0;
    }
    int* p = alloca(n*sizeof(n));
    for (int i = 0; i < n; ++i) {
        p[i] = i*i;
    }
    return p[0]*p[n-1];
}

int ac(char* s, int fd, int* a)
{
    int n;
    if (!s || (n = strlen(s)) <= 0)
        return 0;
    if (!a) {
        a = alloca(sizeof(int)*n);
    }
    for (int i = 0; i < n; ++i) {
        a[i] = s[i] + 32;
    }
    return write(fd, a, n);
}

#include <alloca.h>
int n;
int all()
{
    typedef struct llNode {
        int data;
        struct llNode* next;
    } Node;
    if (n > 4096)
        return 0;
    Node* hd = 0;
    for (int i = 0; i < n; ++i) {
        Node* t = alloca(sizeof(Node));
        t->data = next_data();
        t->next = hd; hd = t;
    }
    Node* t = hd;
    int ret = 0;
    while (t != 0) {
        ret += t->data;
        t = t->next;
    }
    return ret;
}

```

Fig. 18. Benchmarks with use of alloca

```

const int cts[] = { 0x66, 0x65, 0x67, 0x60 };
int rod(int n)
{
    char zz[] = "0123456789";
    printf("Scanning_%d_chars", n);
    char t[n];
    scanf("%s", t);
    int ret = 0;
    for (int i = 0, j = 0; i < n; ++i) {
        printf("Round_#...\n", i);
        zz[j] ^= t[i];
        if (++j >= sizeof zz) j = 0;
    }
    ret += zz[0] + cts[n%((sizeof cts)/sizeof(cts[0]))];
    printf("Returning_%d", ret);
    return ret;
}

```

Fig. 19. rod with mixed use of VLA and address-taken variable

```

#include <stdarg.h>
void minprintf(char *fmt, ...)
{
    va_list ap;
    char *p, *sval;
    int ival;
    va_start(ap, fmt);
    for (p = fmt; *p; p++) {
        check(p);
        if (*p != '%') {
            putchar(*p);
            continue;
        }
        switch (p++) {
            case 'd':
                ival = va_arg(ap, int);
                print_int(ival);
                break;
            case 's':
                for (sval = va_arg(ap, char*); *sval; sval++)
                    putchar(*sval);
                break;
            default:
                break;
        }
    }
    va_end(ap);
}

```

Fig. 20. minprintf with variable argument list. Adapted from K&R

```

void recvDecodingTables() {
    unsigned char inUse16[16];
    for (...) { /* write:inUse16 ... */ }
    for (...) { /* ... */ }
    for (...) { /* read:inUse16 ... */ }
        for (...) { /* ... */ }
    }
    for (...) { while (...) { /* ... */ } }
    { unsigned char pos[6];
      for (...) { /* write:pos ... */ }
      for (...) { /* read,write:pos ... */ }
        while (...) { /* ... */ }
    }
    for (...) {
        for (...) {
            while (...) { /* ... */ }
        }
    }
    for (...) { for (...) { /* ... */ } }
}

```

(a) Loops in recvDecodingTables()

```

void generateMTFValues() {
    unsigned char yy[256];
    for (...) { /* ... */ }
    for (...) { /* write:yy ... */ }
    for (...) { /* read,write:yy ... */ }
        while (...) { /* ... */ }
        while (...) { /* ... */ }
    }
    while (...) { /* ... */ }
}

```

(b) Loops in generateMTFValues()

```

void undoReversibleTransformation_fast() {
    int cftab[257];
    for (...) { /* write:cftab ... */ }
    for (...) { /* read,write:cftab ... */ }
    for (...) { /* read,write:cftab ... */ }
    if (...) { while (...) for (...) { /* ... */ } }
    else { while (...) for (...) { /* ... */ } }
}

```

(c) Loops in undoReversibleTransformation_fast()

Fig. 21. Structure of bzip2's functions