# Large Language Models are In-Context Molecule Learners

Jiatong Li<sup>1</sup> Wei Liu<sup>2,3</sup> Zhihao Ding<sup>1</sup> Wenqi Fan<sup>1</sup> Yuqiang Li<sup>3</sup> Qing Li<sup>1</sup>

<sup>1</sup>The Hong Kong Polytechnic University <sup>2</sup>Shanghai Jiao Tong University

<sup>3</sup>Shanghai AI Lab

jiatong.li@connect.polyu.hk
 wenqifan03@gmail.com

captain.130@sjtu.edu.cn
liyuqiang@pjlab.org.cn

tommy-zh.ding@connect.polyu.hk
 csqli@comp.polyu.edu.hk

### Abstract

Large Language Models (LLMs) have demonstrated exceptional performance in biochemical tasks, especially the molecule caption translation task, which aims to bridge the gap between molecules and natural language texts. However, previous methods in adapting LLMs to the molecule-caption translation task required extra domain-specific pre-training stages, suffered weak alignment between molecular and textual spaces, or imposed stringent demands on the scale of LLMs. To resolve the challenges, we propose In-Context Molecule Adaptation (ICMA), as a new paradigm allowing LLMs to learn the molecule-text alignment from context examples via In-Context Molecule Tuning. Specifically, ICMA incorporates the following three stages: Hybrid Context Retrieval, Postretrieval Re-ranking, and In-context Molecule Tuning. Initially, Hybrid Context Retrieval utilizes BM25 Caption Retrieval and Molecule Graph Retrieval to retrieve informative context examples. Additionally, we also propose Post-retrieval Re-ranking with Sequence Reversal and Random Walk to further improve the quality of retrieval results. Finally, In-Context Molecule Tuning unlocks the incontext molecule learning capability of LLMs with retrieved examples and adapts the parameters of LLMs for the molecule-caption translation task. Experimental results demonstrate that ICMA can empower LLMs to achieve stateof-the-art or comparable performance without extra training corpora and intricate structures, showing that LLMs are inherently in-context molecule learners.

## 1 Introduction

Molecules play a crucial role across various fields, such as medicine (Ding et al., 2019), agriculture (Twyman et al., 2003), and material science (Higuchi et al., 2023), as they are widely used in the development of drugs, fertilizers, and advanced materials. Recently, LLMs have demon-

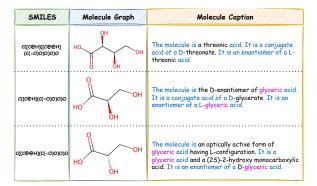


Figure 1: An illustration of three similar molecules alongside their molecule captions. The molecules are represented as both SMILES strings and graphs, while the molecule captions elucidate their structures and functions. Here, the three molecules are similar, considering their 2D graph embeddings, and the overlaps in their captions are highlighted in blue and pink.

strated remarkable success in the molecular domain, as molecules can be represented as Simplified Molecular-Input Line-Entry System (SMILES) strings (Weininger, 1988), which can be comprehended and generated by LLMs in a similar manner to natural languages. To further bridge the gap between the molecules and natural languages, Edwards et al. (2022) proposes the molecule-caption translation task, which comprises two sub-tasks: molecule captioning (Mol2Cap) and text-based de novo molecule generation (Cap2Mol). Specifically, Mol2Cap involves generating a textual description that elucidates the features of the given molecule, while Cap2Mol focuses on predicting the exact molecule based on the textual caption. The study of the molecule-caption translation task offers an accessible and chemist-friendly venue for molecule discovery, which has raised wide research focus.

Generally, there are two main paradigms for adapting LLMs to the molecule-caption retrieval task. The first paradigm is the domain-specific pretraining & fine-tuning. For instance, MolT5 (Edwards et al., 2022) first proposes and handles the molecule-caption translation task as the language translation task, pre-training the MolT5 model with chemical corpora like PubChem (Kim et al., 2019) and then fine-tuning the model on the ChEBI-20 dataset (Edwards et al., 2021). Additionally, MoMu (Su et al., 2022) and MolCA (Liu et al., 2023b) introduce an extra modality alignment stage before fine-tuning on downstream tasks, which aligns the output of 2D molecule graph encoder with the input space of LLMs. In contrast, the other paradigm involves prompting and utilizing the in-context learning capability of LLMs. For example, MolReGPT (Li et al., 2023) introduces In-Context Few-Shot Molecule Learning, prompting general LLMs like GPT-3.5 and GPT-4 to achieve competitive performance without extra parameter adaptations.

However, the current paradigms still face challenges. On one hand, the domain-specific pretraining & fine-tuning paradigm requires extra pretraining stages (i.e., domain-specific pre-training and modality alignment), which is challenging due to the scarcity of high-quality chemical datasets, especially molecule-caption pairs, making this paradigm difficult to scale up to the most advanced LLMs with billion parameters. Besides, the domain-specific pre-training & fine-tuning paradigm also suffers from weak alignment between molecules and texts, as phrases in molecule captions often indicate specific sub-structures of molecules rather than the entire molecule. Despite attempts to introduce extra modalities for better alignment (Su et al., 2022; Liu et al., 2023b), the integration of the additional modalities (e.g., 2D molecule graph) is still focused on the entire graph level and can only be applied to the molecule captioning task, while ignoring the text-based generation of molecules, which is much more valuable for drug discovery. On the other hand, the in-context learning & prompting paradigm puts a harsh requirement on LLMs' emergent capabilities, such as reasoning and in-context learning abilities. However, LLMs with these emergent capabilities usually have billions of parameters, making them computationally expensive. Consequently, there is a demand for a unified and efficient approach that effectively enhances the performance of the most advanced LLMs in both two sub-tasks of moleculecaption translation.

In this case, we propose In-Context Molecule Adaptation (ICMA) as a new paradigm for adapting LLMs in molecule-caption translation. Different from previous paradigms, ICMA aims to instruct LLMs to derive knowledge from informative context examples, especially the alignment between molecule SMILES representations and captions, via In-Context Molecule Tuning. As shown in Figure 1, similar molecules often share similar properties, as indicated by the overlaps among molecule captions. Conversely, similar captions tend to describe molecules with similar SMILES representations. In this case, with ICMA, general LLMs could fulfill their reasoning and in-context learning capability to better grasp the alignment between molecules and textual captions from context examples, thereby achieving better performance.

Specifically, ICMA incorporates three stages: Hybrid Context Retrieval, Post-retrieval Reranking, and In-context Molecule Tuning. In the initial stage, Hybrid Context Retrieval, we employ Caption Retrieval and Molecule Graph Retrieval to fetch similar captions and molecules, respectively. Subsequently, we introduce the Post-retrieval Reranking stage to enhance the quality of the retrieval algorithms. This stage incorporates two innovative strategies: Sequence Reversal and Random Walk, which aim to refine and reprioritize the retrieved examples. Finally, we apply In-context Molecule Tuning to adapt the parameters of LLMs, enabling them to learn from the contextual mappings and effectively utilize the learned knowledge for the current generation task. Experiments are conducted across two real-world molecule-caption translation datasets, ChEBI-20 and PubChem324k. Results show that ICMA could enable LLMs to achieve state-of-the-art or comparable performance in both the two sub-tasks (i.e., Mol2Cap and Cap2Mol). Meanwhile, we also study the factors related to the model performance, including retrieval algorithms, context settings (i.e., context example number and maximum input length), and model scales. Lastly, ablation studies are conducted to justify the effectiveness of Post-retrieval Re-ranking components.

Our contribution mainly lies in:

- We propose In-context Molecule Adaptation (ICMA) to improve the performance of LLMs in the molecule-caption translation task. ICMA could empower the reasoning and incontext learning capabilities of LLMs for better alignment between molecules and texts.
- We implement ICMA through three stages, including Hybrid Context Retrieval, Postretrieval Re-ranking, and In-Context Molecule

Tuning, significantly enhancing the informativeness of context examples.

• We conduct synthetic experiments, and the results show that our method enables LLMs to outperform previous paradigms, enabling better alignment between molecules and texts. Notably, our approach elevates the Mistral-7b model to establish state-of-the-art or comparable performance across both the two subtasks of molecule-caption translation, achieving 0.581 BLEU-4 score in Mol2Cap and 0.460 exact-matched score in Cap2Mol. Additionally, we comprehensively study the mechanism and influential factors of ICMA, showing that LLMs are inherently in-context molecule learners.

## 2 Related Work

In this section, we discuss the related work of molecule-caption translation and the development of in-context learning.

### 2.1 Molecule-Caption Translation

Inspired by the image captioning task, Edwards et al. (2021) introduces a new dataset, ChEBI-20, with pairs of molecules and manually labeled captions that describe the molecular properties. The molecule-caption translation task was initially proposed in MolT5 (Edwards et al., 2022). Meanwhile, MolT5 proposes a T5 model that is jointly pre-trained on molecule SMILES and general text corpus. MolXPT (Liu et al., 2023a) pre-trains a GPT model by introducing extra-wrapped texts as the pre-training corpus, demonstrating better molecule-text alignment. However, the generation of SMILES strings suffers from the problem of invalid SMILES due to the mismatches of brackets. To overcome the generation issue of SMILES strings, BioT5 (Pei et al., 2023) introduces Self-referencing Embedded Strings (SELF-IES) (Krenn et al., 2020) instead of SMILES strings to represent molecules in LLMs and proposes the BioT5 model that is jointly trained on single-modal data, wrapped text data, and molecule/protein-description pairs. Meanwhile, as molecules can also be represented as graphs, some methods focus on molecule understanding by introducing molecule graph information. For example, MoMu (Su et al., 2022) first proposes a graph encoder to encode molecule graph information and utilizes contrastive learning to bridge

the semantic gap between the graph encoder and the LLM. To better fuse the molecule graph information, MolCA (Liu et al., 2023b) follows the BLIP-2 and utilizes a Q-Former to project the output of the graph encoder into the LLMs, showing better molecule understanding performance. However, most of these methods still adhere to the pretraining & fine-tuning paradigm, which necessitates the joint pre-training of LLMs on both general text and extra chemical domain corpora. As the size of the training corpora and model weights of LLMs continue to increase, this approach has become extremely inefficient. To address this issue, MolReGPT (Li et al., 2023) proposes the In-Context Few-Shot Molecule Learning to enable LLMs to learn the molecule-caption translation task from the context examples without modifying the model weights while still achieving comparable performance to these fine-tuned methods.

### 2.2 In-Context Learning

With the scaling of model size and corpus size (Brown et al., 2020; Chowdhery et al., 2023), LLMs emerge the in-context learning capability (Wang et al., 2022), which enables LLMs to learn from contexts augmented with several examples (Dong et al., 2022). By utilizing the capability of ICL, LLMs can solve complex tasks without the necessity of being fine-tuned. For instance, with a few examples, GPT-3 could demonstrate similar performance to fine-tuned models in unseen tasks (Brown et al., 2020). What's more, based on context examples, LLMs could achieve better mathematical reasoning ability with the assistance of chain-of-thought (CoT) (Wei et al., 2022). With the powerful in-context learning capabilities, Edwards et al. (2023) proposes in-context drug synergy learning to apply LLMs for personalized drug synergy prediction and drug design, while Jablonka et al. (2024) fine-tunes LLMs such as GPT-3 with chemical questions and answers to solve predictive tasks In the scenario of moleculecaption translation, MolReGPT (Li et al., 2023) proves the retrieval quality is closely related to the model performance, while it still imposes strict requirements on the model scale, as the in-context learning capability only becomes apparent when the model weights reach a certain size.

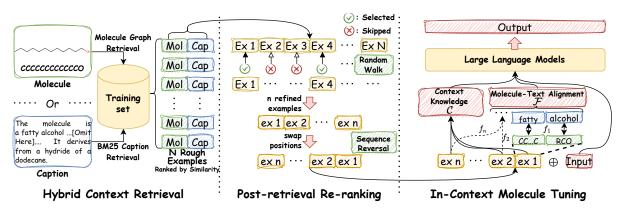


Figure 2: Framework of In-Context Molecule Adaptation (ICMA). Generally, ICMA consists of three stages, Hybrid Context Retrieval, Post-retrieval Re-ranking, and In-Context Molecule Tuning.

#### **3** In-Context Molecule Adaptation

In this section, we introduce In-Context Molecule Adaptation (ICMA) as a novel paradigm to adapt LLMs to molecule-caption translation. As shown in Figure 2, ICMA incorporates three stages, including Hybrid Context Retrieval, Post-retrieval Re-ranking, and In-context Molecule Tuning. Specifically, Hybrid Context Retrieval first retrieves N rough examples from the training set  $\mathcal{D}$  by calculating the similarity between the current query and molecule-caption pairs. After that, Post-retrieval Re-ranking with Random Walk and Sequence Reversal is adopted to obtain n refined examples from the N rough examples. Finally, the In-context Molecule Tuning can be performed to update the parameters of LLMs to learn the molecule-text alignment from refined context examples.

### 3.1 Hybrid Context Retrieval

The retrieval quality is closely related to the informativeness of context examples. For example, if the retrieved molecules are more similar to the current query molecule, they are likely to exhibit more overlaps in their respective caption, which could enable better alignments between molecules and texts. Therefore, the development of retrieval algorithms plays a crucial role in ICMA. In this work, we introduce Hybrid Context Retrieval, which adopts hybrid modalities (i.e., 2D molecule graph and text), as well as hybrid retrieval algorithms designed for the specific tasks (i.e., Molecule Graph Retrieval for Mol2Cap and BM25 Caption Retrieval for Cap2Mol).

For the **Mol2Cap** task, ICMA adopts Molecule Graph Retrieval to better refine the retrieval quality. Previously, MolReGPT (Li et al., 2023) utilizes the Morgan Fingerprints (Morgan FTS) and Dice similarity to evaluate the similarity between molecules, which encodes the pre-defined handcraft structures as the embedding of the molecule. However, Morgan FTS are typically based on handcrafted chemical feature extraction, which may have limited capability to capture the comprehensive information of complex molecule structures and properties. On the other side, Graph Neural Networks (GNNs), pre-trained on millions of molecules, could effectively capture topological structures of molecule graphs, providing complete chemical semantics (Xia et al., 2023). This makes GNNs a better option for molecule similarity calculation. In ICMA, we adopt a pre-trained GNN encoder to obtain the molecule graph embeddings:

$$\mathbf{e}_m = GNN(g_m),\tag{1}$$

where  $\mathbf{e}_m$  denotes the embedding of the given 2D graph  $g_m$  of the molecule m. Specifically, we adopt Mole-BERT (Xia et al., 2022) as the GNN encoder.

Subsequently, cosine similarity is leveraged to evaluate the similarity between the current query molecule graph  $m^q$  and the other molecule graphs  $m^i$  in the training set of molecules ( $m^i \in D_m$ ). Thus, the molecule similarity ranking function  $\mathcal{R}^m$ can be represented as:

$$\mathcal{R}^m(m^q, m^i) = \cos\left(\mathbf{e}_{m^q}, \mathbf{e}_{m^i}\right). \tag{2}$$

In the **Cap2Mol** task, we inherit the BM25 Caption Retrieval (Robertson et al., 2009) from MolReGPT (Li et al., 2023) as it focuses on the detail matching of molecule captions, showing competitive performance and is much faster than LLM-based methods like Sentencebert (Reimers and Gurevych, 2019). Specifically, given captions in the test set as query captions  $Q_c$  and the training set of captions  $\mathcal{D}_c$ , the caption similarity ranking function  $\mathcal{R}^c$  can be denoted as:

$$\mathcal{R}^{c}(Q_{c}\mathcal{D}_{c}) = \sum_{i=1}^{T} IDF(c_{i}^{q}) * \frac{tf(c_{i}^{q},\mathcal{D}_{c}) * (k_{1}+1)}{tf(c_{i}^{q},\mathcal{D}_{c}) + k_{1} * (l-b+b*\frac{|\mathcal{D}_{c}|}{avgdl})},$$
(3)

where T is the number of query terms in the query caption,  $c_i^q$  is the *i*-th query term,  $IDF(c_i^q)$  is the inverse document frequency of  $c_i^q$ ,  $tf(c_i^q, \mathcal{D}_c)$  is the term frequency of  $c_i^q$  in  $\mathcal{D}_c$ ,  $k_1$  and b are hyperparameters,  $|\mathcal{D}_c|$  is the length of  $\mathcal{D}_c$ , and avgdl is the average caption length in the corpus.

## 3.2 Post-retrieval Re-ranking

Although refined retrieval algorithms could bring better retrieval quality, there are still some problems considering the arrangement of context examples. Thus, we propose Post-retrieval Re-ranking with Random Walk and Sequence Reversal to rerank the priorities and positions of context examples, thus enhancing In-Context Molecule Tuning quality.

# 3.2.1 Random Walk

The molecules ranked top by retrieval algorithms can sometimes share too many overlaps, impairing the informativeness of context examples. In this case, for the context diversity and generalization performance of ICMA, it is necessary to give these less similar examples a chance to be visited. Inspired by the random walk mechanism in graph theory, we propose random walk as a post-retrieval method to select examples from the top-N retrieved results so that examples with lower rank still have a chance to be selected, which provides more useful information and complements the context diversity. Mathematically, we adopt a dynamic chance for examples with different ranks. Specifically, for the *j*-th example in the N rough results, where  $1 \leq j \leq N$ , the possibility of skipping is represented as  $(9 * \frac{N-j}{N-1})\%$ , which reduces as the rank moves down to ensure that at least one example is selected for the context. If the *j*-th example is skipped, then it will perform a Random Walk in the remaining examples until an example is selected. Practically, if N is too large (i.e.,  $N \gg n$ ), the retrieval quality will be impaired, while if N is too small (i.e.,  $N \approx n$ ), it might hurt the diversity. Therefore, considering n is not quite large and usually less than 5 due to the context length limitation, N is set to 10 in this work.

### 3.2.2 Sequence Reversal

Due to the training strategy and the inherent characteristic of natural languages, LLMs have difficulty capturing long-range dependencies or relationships between words that are far apart in the input text, namely the distance dependency. The positions of examples in the context might influence the generation results due to the distance dependency of LLMs (Frermann et al., 2023). In this case, it is of significance to put the most informative example exactly near the current input query.

Formally, given the context examples, previous works like MolReGPT tend to organize the input text by directly fitting them into the context. Therefore, the context could be represented as:

$$\mathcal{P}(x_1, y_1) \oplus \mathcal{P}(x_2, y_2) \oplus ... \oplus \mathcal{P}(x_n, y_n),$$
 (4)

where  $\mathcal{P}$  denotes the prompt template and  $(x_i, y_i)$  is the *i*-th refined similar molecule-caption pair, while  $\oplus$  represents the concatenation. Obviously,  $(x_n, y_n)$  is generally the least informative molecule-caption pair among *n* refined examples, while it is the closest example to the current input query. Here, we propose Sequence Reversal to resolve this question by simply reversing the sequence of examples. Specifically, the context can be represented as:

$$\mathcal{P}(x_n, y_n) \oplus \mathcal{P}(x_{n-1}, y_{n-1}) \oplus \dots \oplus \mathcal{P}(x_1, y_1).$$
 (5)

### 3.3 In-Context Molecule Tuning

As shown in Figure 1, similar molecules typically share similar structures and chemical properties. Building on this principle, MolReGPT (Li et al., 2023) has demonstrated the effectiveness of incontext learning, which aims to prompt Large Language Models (LLMs) to learn from similar examples without the need for domain-specific pretraining and fine-tuning. However, MolReGPT heavily relies on the reasoning and in-context learning capabilities of LLMs, resulting in poor performance with relatively small language models. To address the deficits, we propose In-Context Molecule Tuning to fine-tune the parameters of LLMs, enabling them to learn from context examples and reason on the current input. Notably, In-Context Molecule Tuning can be easily adapted to any LLM, allowing even smaller language models to unlock their in-context molecule learning capability by learning the differences and similarities between molecule-caption pairs in the context.

Formally, given the training dataset  $\mathcal{D}$  and the parameters of the LLM  $\theta$ , let the current input of the LLM be x and the target output be y, where  $(x, y) \in D$  denotes the molecule-caption pair. Traditional supervised fine-tuning methods directly

learn the mapping from the input to the output  $f: x \to y$  and the loss function  $\mathcal{L}^{ft}(\theta)$  could be denoted as:

$$\mathcal{L}^{ft}(\theta) = \sum_{(x,y)\in\mathcal{D}} [-\log p_{\theta}(y|x)].$$
(6)

In contrast, ICMA does not simply conduct the next token prediction on the output part but learns the entire input in an auto-regressive manner. ICMA first employs the Hybrid Context Retrieval and Post-retrieval Re-ranking to obtain a subset  $D_{(x,y)} \subset D$  containing *n* similar examples  $\{(x_i, y_i)|1 \le i \le n\}$ , from the training set. Different from the previous ICL objective, ICMA is also motivated to learn the mapping  $f_i: x_i \to y_i$ inside the context examples in an obvious manner. Notably, molecule-caption mapping is the most informative part in the context examples because similar molecule sub-structures inherit similar characteristics. For example, RCOOH (carboxyl group) usually indicates that the molecule is an acid. In this way, learning the alignment between functional groups and molecule captions in the context examples could benefit the final prediction. For simplicity, we could assume that context examples are independent of each other as the molecule-caption mapping plays the most important role in the prediction. In this case, the aggregation of mappings  $\mathcal{F}_{(x,y)} = \{f_1, f_2, ..., f_n\}$  could be learned from context and will altogether contribute to the final prediction with the corresponding context  $C_{(x,y)}$ , which wraps the context examples into the input text. Therefore, the objective of ICMA can be represented as:

$$\mathcal{L}(\mathcal{F}_{(x,y)}) = \sum_{(x_i, y_i) \in D_{(x,y)}} -\log p_\theta(y_i | x_i), \qquad (7)$$

$$\mathcal{L}^{ICMA}(\theta) = \sum_{(x,y)\in D} \left( -\log p_{\theta}(y|x, C_{(x,y)}) + \mathcal{L}(\mathcal{F}_{(x,y)}) \right),$$
(8)

where  $\mathcal{L}(\mathcal{F}_{(x,y)})$  represents the aggregated mapping loss for molecule-caption pair (x, y), while  $\mathcal{L}^{ICMA}(\theta)$  denotes the overall loss function.

By learning the context examples as well as the corresponding mappings, ICMA enables LLMs to learn the alignment between molecular and textual spaces in a more explainable manner. Moreover, ICMA could effectively harness the reasoning capabilities of LLMs and seamlessly adapt general LLMs to the task of molecule-caption translation.

## 4 **Experiments**

In this section, we aim to evaluate the effectiveness of ICMA. Firstly, we introduce the experimental settings. Then, we compare ICMA with selected baseline models on the ChEBI-20 dataset and further test ICMA on a smaller dataset, Pub-Chem324k. Furthermore, we also study the factors that will affect the performance of IMCA, including different foundation models, retrieval algorithms, context settings, and model scales. Lastly, an ablation study is also conducted to justify the design of Post-retrieval Re-ranking components.

### 4.1 Experimental Settings

We will first detail our experiment settings. All the hyper-parameters are illustrated in Appendix A Table 10. If not specifically stated, the cutoff length is set to 1024 and n\_shot is set to 2 to control variable. Notably, for LLMs with over 7 billion parameters, we apply LoRA (Hu et al., 2021) to save the GPU memory and accelerate computation. Otherwise, we fine-tune the full model of LLMs. For the dataset, we apply two different moleculecaption translation datasets, ChEBI-20 (Edwards et al., 2021) and PubChem324k (Liu et al., 2023b). The details of the datasets are shown in Table 1.

Dataset	Train	Validation	Test
ChEBI-20	26,407	3,001	3,000
PubChem324k	12,000		2,000

Table 1: Details of the datasets, ChEBI-20 and Pub-Chem324k. For PubChem324k, we follow the split in Liu et al. (2023b), while ignoring the *Pretrain* fold.

For comparison, we select two different foundation LLMs as the backbones of ICMA, namely Galactica-125M (Taylor et al., 2022) and Mistral-7B-instruct-v0.2 (Jiang et al., 2023). The former is a representative and smaller LLM that has been pretrained on unstructured scientific corpora, which have been aware of the molecular knowledge from the pre-training stage, while the latter is a general LLM with 7 billion parameters, whose capabilities are comparable to GPT-3.5-turbo. Notably, in the factor analysis and ablation study parts, we select Galactica-125M for experiments to reduce the computational costs. Additionally, considering baseline models, we mainly select MolT5-base, MolT5large from Edwards et al. (2022) and MolReGPT (GPT-3.5-turbo and GPT-4-0314) from Li et al. (2023) for comparison on the ChEBI-20 dataset.

### 4.2 Performance Comparison

We compare and analyse the performance of ICMA with previous baselines and their original foun-

Methods	BLEU-2↑	BLEU-4↑	ROUGE-1↑	ROUGE-2↑	ROUGE-L↑	METEOR↑
MolT5-base (Edwards et al., 2022)	0.540	0.457	0.634	0.485	0.578	0.569
MolReGPT (GPT-3.5-turbo)	0.565	0.482	0.623	0.450	0.543	0.585
MolT5-large (Edwards et al., 2022)	0.594	0.508	0.654	0.510	0.594	0.614
MolReGPT (GPT-4-0314)	0.607	0.525	0.634	0.476	0.562	0.610
Galactica-125M	0.585	0.501	0.630	0.474	0.568	0.591
ICMA(Galactica-125M) <sub>2,2048</sub>	0.636	<u>0.565</u>	<u>0.674</u>	<u>0.536</u>	<u>0.615</u>	<u>0.648</u>
Mistral-7B	0.566	0.478	0.614	0.449	0.547	0.572
ICMA(Mistral-7B) <sub>2,2048</sub>	0.651	0.581	0.686	0.550	0.625	0.661

Table 2: Mol2Cap results on ChEBI-20 dataset (**Best**, <u>Second Best</u>). Here, the results of MolT5-base and MolT5-large are domain-specific pre-training & fine-tuning results retrieved from Edwards et al. (2022), while MolReGPT(GPT-3.5-turbo) and MolReGPT(GPT-4-0314) are prompting & in-context learning results retrieved from Li et al. (2023). More importantly, Galactica-125M and Mistral-7B demonstrate vanilla supervised fine-tuned results, while ICMA(Galactica-125M) and ICMA(Mistral-7B) illustrate the ICMA results.

Method	BLEU↑	EM↑	Levenshtein↓	MACCS FTS↑	RDK FTS↑	Morgan FTS↑	Validity↑
MolT5-base (Edwards et al., 2022)	0.769	0.081	24.458	0.721	0.588	0.529	0.772
MolReGPT(GPT-3.5-turbo)	0.790	0.139	24.91	0.847	0.708	0.624	0.887
MolT5-large (Edwards et al., 2022)	0.854	0.311	16.071	0.834	0.746	0.684	0.905
MolReGPT(GPT-4-0314)	0.857	0.280	<u>17.14</u>	<u>0.903</u>	0.805	0.739	0.899
Galactica-125M	0.781	0.173	26.34	0.836	0.708	0.631	0.916
ICMA(Galactica-125M) <sub>4,2048</sub>	0.836	<u>0.342</u>	21.48	0.893	<u>0.809</u>	<u>0.743</u>	0.934
Mistral-7B	0.767	0.234	27.39	0.852	0.718	0.649	0.918
ICMA(Mistral-7B) <sub>4,2048</sub>	<u>0.855</u>	0.460	18.73	0.916	0.837	0.789	0.958

Table 3: Cap2Mol results on ChEBI-20 dataset (**Best**, <u>Second Best</u>). Here, the results of MolT5-base and MolT5-large are domain-specific pre-training & fine-tuning results retrieved from Edwards et al. (2022), while MolReGPT(GPT-3.5-turbo) and MolReGPT(GPT-4-0314) are prompting & in-context learning results retrieved from Li et al. (2023). More importantly, Galactica-125M and Mistral-7B demonstrate vanilla supervised fine-tuned results, while ICMA(Galactica-125M) and ICMA(Mistral-7B) illustrate the ICMA results.

dation models with naive supervised fine-tuning (SFT) from the two subtasks of molecule caption translation, namely Mol2Cap and Cap2Mol.

Mol2Cap. As illustrated in Table 2, Galactica-125M with SFT has already shown competitive performance to previous baselines due to its pretraining on scientific corpora. However, ICMA could still improve the performance of Galactica-125M by 12.8% and 8.3% considering the BLEU-4 and ROUGE-L scores on ChEBI-20 dataset. With only 125 million parameters, ICMA(Galactica-125M) can beat MolT5-large, which owns 780 million parameters. Meanwhile, the general LLM, Mistral-7B with naive SFT, only achieves a performance that is slightly better than MolT5-base, despite the fact that Mistral-7B is 70 times larger than MolT5-base. This outcome is not surprising because Mistral-7B is not specifically designed or pre-trained for biomolecular purposes. It also reveals that although general LLMs have illustrated powerful capabilities with billions of parameters, few works have adapted them to the biomolecular domain due to their unsatisfactory fine-tuning performance. However, with ICMA, Mistral-7B could easily demonstrate its superior in-context learning and reasoning capabilities and perform its advantage of parameters. As a result, ICMA(Mistral-7B) achieves the best performance across all the

models, obtaining 0.581 BLEU-4 and 0.661 ME-TEOR scores on the ChEBI-20 dataset, which is even better than the domain-specific pre-trained Galactica-125M.

**Cap2Mol.** Similarly, as shown in Table 3, compared to their original foundation models with SFT, ICMA significantly boosts the molecule generation performance. Notably, ICMA (Mistral-7B) achieves state-of-the-art molecule generation performance, generating 46.0% exactly matched molecules, which nearly doubles the results of naive supervised fine-tuned Mistral-7B. Meanwhile, ICMA(Mistral-7B) also achieves superior performance on the three molecule fingerprints scores and obtains the best validity score, illustrating better molecule generation quality with ICMA.

Additionally, experiments are also conducted on a smaller dataset, PubChem324k. As shown in Table 4, ICMA could still boost the Mol2Cap performance of LLMs like Galactica-125M and Mistral-7B under the low-data scenario. However, due to the lack of similar examples, Table 5 demonstrates that the molecule generation capability can be influenced when context examples are not sufficient to support LLMs in making a correct decision.

Method	BLEU-2↑	BLEU-4↑	ROUGE-1↑	ROUGE-2↑	ROUGE-L↑	METEOR↑
Galactica-125M	0.333	0.265	0.465	0.322	0.417	0.406
ICMA(Galactica-125M) <sub>2,1024</sub>	0.383	0.311	<u>0.479</u>	0.341	0.428	0.438
Mistral-7B	0.361	0.288	0.471	0.325	0.419	0.421
ICMA(Mistral-7B) <sub>2,2048</sub>	0.386	0.314	0.483	0.345	0.431	0.443

Table 4: Mol2Cap results on PubChem324k dataset (**Best**, <u>Second Best</u>). Here, Galactica-125M and Mistral-7B demonstrate vanilla supervised fine-tuned results, while ICMA(Galactica-125M) and ICMA(Mistral-7B) illustrate the ICMA results.

Method	BLEU↑	EM↑	Levenshtein↓	MACCS FTS↑	RDK FTS↑	Morgan FTS↑	Validity↑
Galactica-125M	0.485	0.031	62.08	0.681	0.510	0.403	0.835
ICMA(Galactica-125M) <sub>1,1024</sub>	0.569	0.035	52.75	0.719	<u>0.579</u>	0.652	0.825
Mistral-7B	0.438	0.082	74.16	<u>0.731</u>	0.577	0.472	<u>0.866</u>
ICMA(Mistral-7B) <sub>1,2048</sub>	0.450	<u>0.065</u>	77.01	0.764	0.624	<u>0.504</u>	0.891

Table 5: Cap2Mol results on PubChem324k dataset (**Best**, <u>Second Best</u>). Here, Galactica-125M and Mistral-7B demonstrate vanilla supervised fine-tuned results, while ICMA(Galactica-125M) and ICMA(Mistral-7B) illustrate the ICMA results.

Method	BLEU-2↑	BLEU-4↑	ROUGE-1↑	ROUGE-2↑	ROUGE-L↑	METEOR↑
Random Morgan FTS	0.573	0.496 0.526	0.634 0.650	0.484 0.508	0.572 0.590	0.596
Mole-BERT	0.618	0.545	0.662	0.521	0.602	0.637

Table 6: Performance comparison of different retrieval algorithms for Mol2Cap task (**Best**, <u>Second Best</u>). The backbone is ICMA(Galactica-125M)<sub>2.1024</sub>.

Method	BLEU↑	EM↑	Levenshtein↓	MACCS FTS↑	RDK FTS $\uparrow$	Morgan FTS↑	Validity↑
Random	0.802	0.286	25.29	0.867	0.763	0.699	0.923
SBERT	0.795	0.245	26.05	0.868	0.765	0.691	0.926
BM25	0.818	0.293	24.20	0.881	0.784	0.717	0.927

Table 7: Performance comparison of different retrieval algorithms for Cap2Mol task (**Best**, <u>Second Best</u>). The backbone is ICMA(Galactica-125M)<sub>2,1024</sub>.

## 4.3 Study of Retrieval Algorithms

We study the influence of retrieval algorithms to illustrate the importance of retrieval qualities. For molecule retrieval, we compare the new proposed Molecule Graph Retrieval using Mole-BERT with random retrieval and the Morgan FTS retrieval. As shown in Table 6, Molecule Graph Retrieval using Mole-BERT achieves the best results on all of the metrics, proving its superiority in molecule retrieval. For the caption retrieval, we compare BM25 Caption Retrieval with random retrieval and SBERT retrieval under the framework of ICMA. As depicted in Table 7, BM25 Caption Retrieval illustrates its excellent performance among the three caption retrieval methods. Notably, SBERT retrieval achieves a worse score than random retrieval because it loses detailed information during the compression, further proving the importance of details in caption retrieval.

# 4.4 Study of Context Settings

In ICMA, the context settings, including the example number and cutoff length, are also important to its performance. The increase of context example number will also drastically add to the context

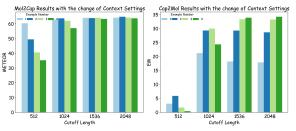


Figure 3: The model performance with the change of context settings, including the number of examples (i.e., n\_shot) and cutoff length. Mol2Cap Results (Left) and Cap2Mol Results (Right).

length. However, if the context length is larger than the cutoff length, then the training will be insufficient because most of the inputs are cropped, and the information is lost. In this case, we want to make sure that most of the context examples fit in the cutoff length. Considering that the input length limitation of Galactica-125M is 2048, we test the cutoff length within the range of {512, 1024, 1536, 2048} and the example number from 1 to 4 for analysis. As illustrated in Figure 3, when the example number increases, the performance becomes worse if the cutoff length is too short. For example, when the cutoff length is set to 512, the context is not complete for LLMs to consistently learn valuable knowledge from it, leading to worse results. However, when the cutoff length is long enough, the performance mainly becomes better as the increased example number provides more information to help LLMs make accurate predictions.

# 4.5 Study of Scaling Law

As ICMA creates a new paradigm for adapting powerful LLMs with billion parameters to the moleculecaption translation task, it is interesting to study the relationship between the performance and model

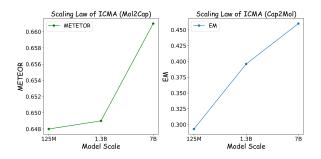


Figure 4: The scaling law of ICMA. Three models with different levels of parameters are selected, including Galactica-125M, Galactica-1.3B, and Mistral-7B. Mol2Cap Results (Left) and Cap2Mol Results (Right).

scales. In this case, we select LLMs with different scales of parameters, ranging from 125 million to 7 billion, to study the scaling law of ICMA. Specifically, we select Galactica-125M, Galactica-1.3B, and Mistral-7B for demonstration.

As illustrated in Figure 4, with the increase of model scale, the performance of ICMA also improves. Especially in Mol2Cap task, the ME-TEOR score has been drastically improved when the model parameters scale from 1.3 billion to 7 billion. The improvement of molecule understanding significantly benefits from the language generation capability as the model scale reaches a certain level. Meanwhile, for Cap2Mol task, the accuracy for predicting exactly matched molecules demonstrates a slightly different pattern from the Mol2Cap task. The model's performance in generating exact-matched molecules seems to have a log-linear relationship with the model scales, showing that larger language models could explore the molecular space better owing to their more powerful capabilities. Overall, ICMA allows general LLMs with billion parameters to achieve similar or better performance to these domain-specific pretrained LLMs in the molecule-caption translation task, showing that LLMs are inherently in-context molecule learners.

#### 4.6 Ablation Study

Method	BLEU-2↑	BLEU-4↑	ROUGE-1↑	ROUGE-2↑	ROUGE-L↑	$\text{METEOR} \uparrow$
ICMA	0.618	0.545	0.662(4)	0.521(1)	0.602(3)	0.637(3)
w/o Random Walk	0.603	0.534	0.661(9)	0.523(3)	0.602(1)	0.638(1)
w/o Sequence Reverse	0.597	0.528	0.661(8)	0.522(5)	0.601(8)	0.638(0)

Table 8: Ablating components of Post-retrieval Reranking for Mol2Cap task (**Best**, <u>Second Best</u>). The backbone is ICMA(Galactica-125M)<sub>2,1024</sub>.

Lastly, the ablation study is also conducted to illustrate how the Post-retrieval Re-ranking components affect the predictions. We conduct ablation experiments for the Mol2Cap and Cap2Mol sub-tasks by deactivating the Random Walk and

Method	BLEU↑	EM↑	Levenshtein↓	MACCS FTS↑	RDK FTS↑	Morgan FTS↑	Validity↑
ICMA	0.818	0.293	24.20	0.881	0.784	0.717	0.927
w/o Random Walk	0.771	0.103	28.99	0.838	0.749	0.654	0.925
w/o Sequence Reverse	0.807	<u>0.279</u>	24.65	0.876	0.782	0.713	0.929

Table 9: Ablating components of Post-retrieval Reranking for Cap2Mol task (**Best**, <u>Second Best</u>). The backbone is ICMA(Galactica-125M)<sub>2,1024</sub>.

Sequence Reversal. As shown in Table 8 and 9, without Random Walk or Sequence Reversal, the performance of ICMA drops in both tasks, proving the effectiveness of Post-retrieval Re-ranking.

## 5 Conclusion

In this work, we propose In-Context Molecule Adaptation (ICMA), as a new paradigm for adapting LLMs to the molecule-caption translation task. Instead of domain-specific pre-training and finetuning, ICMA enables LLMs to utilize their incontext learning capability to learn molecule-text alignment via In-Context Molecule Tuning, which significantly improves the performance of LLMs in the molecule-caption translation task, demonstrating that LLMs are inherently in-context molecule learners. More importantly, our study provides a viable framework for deploying advanced LLMs with billion-level parameters in the scientific field.

### 6 Limitations

The limitation of this work primarily lies in the following aspects:

- Firstly, we limited the retrieval range to the training split of the dataset, which might be insufficient, given the vastness of the molecular space.
- Secondly, this work is limited to the moleculecaption translation task. However, it is worth noting that there are various molecule-related downstream tasks, such as molecule property prediction, which is also important to verify the generalization capability of ICMA.
- Lastly, due to the limitation of hardware, we were unable to investigate the potential of language models with more than 7 billion parameters with ICMA. It would be interesting to explore the capabilities of larger, more sophisticated language models under the framework of ICMA.

## 7 Acknowledgement

We thank any anonymous reviewers for their valuable suggestions. We also thank ChatGLM-4<sup>1</sup> and Github Copilot<sup>2</sup> for assistance in the paper revision and code writing.

## References

- Tom Brown, Benjamin Mann, Nick Ryder, Melanie Subbiah, Jared D Kaplan, Prafulla Dhariwal, Arvind Neelakantan, Pranav Shyam, Girish Sastry, Amanda Askell, et al. 2020. Language models are few-shot learners. Advances in neural information processing systems, 33:1877–1901.
- Aakanksha Chowdhery, Sharan Narang, Jacob Devlin, Maarten Bosma, Gaurav Mishra, Adam Roberts, Paul Barham, Hyung Won Chung, Charles Sutton, Sebastian Gehrmann, et al. 2023. Palm: Scaling language modeling with pathways. *Journal of Machine Learning Research*, 24(240):1–113.
- Bo Ding, Yue Weng, Yunqing Liu, Chunlan Song, Le Yin, Jiafan Yuan, Yanrui Ren, Aiwen Lei, and Chien-Wei Chiang. 2019. Selective photoredox trifluoromethylation of tryptophan-containing peptides. *European Journal of Organic Chemistry*, 2019(46):7596–7605.
- Qingxiu Dong, Lei Li, Damai Dai, Ce Zheng, Zhiyong Wu, Baobao Chang, Xu Sun, Jingjing Xu, and Zhifang Sui. 2022. A survey for in-context learning. *arXiv preprint arXiv:2301.00234*.
- Carl Edwards, Tuan Lai, Kevin Ros, Garrett Honke, Kyunghyun Cho, and Heng Ji. 2022. Translation between molecules and natural language. In *Proceedings of the 2022 Conference on Empirical Methods in Natural Language Processing*, pages 375–413, Abu Dhabi, United Arab Emirates. Association for Computational Linguistics.
- Carl Edwards, ChengXiang Zhai, and Heng Ji. 2021. Text2mol: Cross-modal molecule retrieval with natural language queries. In Proceedings of the 2021 Conference on Empirical Methods in Natural Language Processing, pages 595–607.
- Carl N Edwards, Aakanksha Naik, Tushar Khot, Martin D Burke, Heng Ji, and Tom Hope. 2023. Synergpt: In-context learning for personalized drug synergy prediction and drug design. *bioRxiv*, pages 2023–07.
- Lea Frermann, Jiatong Li, Shima Khanehzar, and Gosia Mikolajczak. 2023. Conflicts, villains, resolutions: Towards models of narrative media framing. In *Proceedings of the 61st Annual Meeting of the Association for Computational Linguistics (Volume 1: Long Papers)*, pages 8712–8732, Toronto, Canada. Association for Computational Linguistics.

- Akon Higuchi, Tzu-Cheng Sung, Ting Wang, Qing-Dong Ling, S Suresh Kumar, Shih-Tien Hsu, and Akihiro Umezawa. 2023. Material design for nextgeneration mrna vaccines using lipid nanoparticles. *Polymer Reviews*, 63(2):394–436.
- Edward J Hu, Phillip Wallis, Zeyuan Allen-Zhu, Yuanzhi Li, Shean Wang, Lu Wang, Weizhu Chen, et al. 2021. Lora: Low-rank adaptation of large language models. In *International Conference on Learning Representations*.
- Kevin Maik Jablonka, Philippe Schwaller, Andres Ortega-Guerrero, and Berend Smit. 2024. Leveraging large language models for predictive chemistry. *Nature Machine Intelligence*, pages 1–9.
- Albert Q Jiang, Alexandre Sablayrolles, Arthur Mensch, Chris Bamford, Devendra Singh Chaplot, Diego de las Casas, Florian Bressand, Gianna Lengyel, Guillaume Lample, Lucile Saulnier, et al. 2023. Mistral 7b. arXiv preprint arXiv:2310.06825.
- Sunghwan Kim, Jie Chen, Tiejun Cheng, Asta Gindulyte, Jia He, Siqian He, Qingliang Li, Benjamin A Shoemaker, Paul A Thiessen, Bo Yu, et al. 2019. Pubchem 2019 update: improved access to chemical data. *Nucleic acids research*, 47(D1):D1102–D1109.
- Mario Krenn, Florian Häse, AkshatKumar Nigam, Pascal Friederich, and Alan Aspuru-Guzik. 2020. Selfreferencing embedded strings (selfies): A 100% robust molecular string representation. *Machine Learning: Science and Technology*, 1(4):045024.
- Jiatong Li, Yunqing Liu, Wenqi Fan, Xiao-Yong Wei, Hui Liu, Jiliang Tang, and Qing Li. 2023. Empowering molecule discovery for molecule-caption translation with large language models: A chatgpt perspective. arXiv preprint arXiv:2306.06615.
- Zequn Liu, Wei Zhang, Yingce Xia, Lijun Wu, Shufang Xie, Tao Qin, Ming Zhang, and Tie-Yan Liu. 2023a. Molxpt: Wrapping molecules with text for generative pre-training. *arXiv preprint arXiv:2305.10688*.
- Zhiyuan Liu, Sihang Li, Yanchen Luo, Hao Fei, Yixin Cao, Kenji Kawaguchi, Xiang Wang, and Tat-Seng Chua. 2023b. Molca: Molecular graph-language modeling with cross-modal projector and uni-modal adapter. In *Proceedings of the 2023 Conference on Empirical Methods in Natural Language Processing*, pages 15623–15638.
- Qizhi Pei, Wei Zhang, Jinhua Zhu, Kehan Wu, Kaiyuan Gao, Lijun Wu, Yingce Xia, and Rui Yan. 2023. Biot5: Enriching cross-modal integration in biology with chemical knowledge and natural language associations. In *Proceedings of the 2023 Conference on Empirical Methods in Natural Language Processing*, pages 1102–1123.
- Nils Reimers and Iryna Gurevych. 2019. Sentence-bert: Sentence embeddings using siamese bert-networks. In Proceedings of the 2019 Conference on Empirical Methods in Natural Language Processing and the 9th

<sup>&</sup>lt;sup>1</sup>https://chatglm.cn

<sup>&</sup>lt;sup>2</sup>https://github.com/features/copilot

International Joint Conference on Natural Language Processing (EMNLP-IJCNLP), pages 3982–3992.

- Stephen Robertson, Hugo Zaragoza, et al. 2009. The probabilistic relevance framework: Bm25 and beyond. *Foundations and Trends*® *in Information Retrieval*, 3(4):333–389.
- Bing Su, Dazhao Du, Zhao Yang, Yujie Zhou, Jiangmeng Li, Anyi Rao, Hao Sun, Zhiwu Lu, and Ji-Rong Wen. 2022. A molecular multimodal foundation model associating molecule graphs with natural language. *arXiv preprint arXiv:2209.05481*.
- Ross Taylor, Marcin Kardas, Guillem Cucurull, Thomas Scialom, Anthony Hartshorn, Elvis Saravia, Andrew Poulton, Viktor Kerkez, and Robert Stojnic. 2022. Galactica: A large language model for science. *arXiv preprint arXiv:2211.09085*.
- Richard M Twyman, Eva Stoger, Stefan Schillberg, Paul Christou, and Rainer Fischer. 2003. Molecular farming in plants: host systems and expression technology. *TRENDS in Biotechnology*, 21(12):570–578.
- Yizhong Wang, Yeganeh Kordi, Swaroop Mishra, Alisa Liu, Noah A Smith, Daniel Khashabi, and Hannaneh Hajishirzi. 2022. Self-instruct: Aligning language model with self generated instructions. arXiv preprint arXiv:2212.10560.
- Jason Wei, Xuezhi Wang, Dale Schuurmans, Maarten Bosma, Fei Xia, Ed Chi, Quoc V Le, Denny Zhou, et al. 2022. Chain-of-thought prompting elicits reasoning in large language models. *Advances in Neural Information Processing Systems*, 35:24824–24837.
- David Weininger. 1988. Smiles, a chemical language and information system. 1. introduction to methodology and encoding rules. *Journal of chemical information and computer sciences*, 28(1):31–36.
- Jun Xia, Chengshuai Zhao, Bozhen Hu, Zhangyang Gao, Cheng Tan, Yue Liu, Siyuan Li, and Stan Z Li. 2022. Mole-bert: Rethinking pre-training graph neural networks for molecules. In *The Eleventh International Conference on Learning Representations*.
- Jun Xia, Yanqiao Zhu, Yuanqi Du, and Stan Z. Li. 2023. A systematic survey of chemical pre-trained models. In Proceedings of the Thirty-Second International Joint Conference on Artificial Intelligence, IJCAI-23, pages 6787–6795.

# A Appendix

#### A.1 Hyper Parameters

Table 10 illustrates all the hyperparameters and their corresponding value ranges. The first part is about the general training settings and ICMA settings. Notably, if not specifically stated, the default cutoff length is set to 1024, and the n\_shot (i.e., number of context examples) is set to 2. Next, Lora and acceleration settings are listed. Lastly, we also provide the hyperparameters for controlling the generation.

Item	Value
batch size	32
epochs	10
warm-up steps	1000
cutoff length	512, 1024, 1536, 2048
n_shot	1,2,3,4
learning rate	2e-4
lora_r	32
lora_alpha	64
lora_dropout	0.1
int8	True
fp16	True
temperature	0.7
top_p	0.85
top_k	40
num_beams	1
max_new_tokens	256

Table 10: Hyper-Parameters

#### A.2 Context Templates

Next, we introduce the context templates adopted to form the input of LLMs. Generally, the context templates are much simpler than those in Mol-ReGPT because LLMs are fine-tuned in ICMA, which makes it easier for output-format control. In this case, the format control prompts could be omitted. At the same time, we still add proper prompts before generation to motivate LLMs to learn from the context examples, especially identifying the similarities and differences within these context examples.

#### Cap2Mol ICMA Prompt

Generate a caption for the molecule: {Place-Holder}

Caption: {PlaceHolder}

•••

Based on the above examples, analyse the similarities and differences between the examples and finally generate a caption for the molecule: {Place-Holder}.

Caption: {For Generation}

### Mol2Cap ICMA Prompt

Generate a molecule for the caption: {Place-Holder}

Molecule: {PlaceHolder}

...

Based on the above examples, analyse the similarities and differences between the examples and finally generate a molecule for the caption: {Place-Holder}.

Molecule: {For Generation}

### A.3 Further Discussion

In this section, we conduct some further experiments to provide extra insights and support our method. First, we test and compare the performances of different backbone LLMs with and without ICMA. Then, we compare ICMA with some other baseline models.

## A.3.1 Results with More Backbone LLMs

To highlight the model agnosticism of ICMA, we have expanded our experiments on two more backbone LLMs, Galactica-1.3B and Llama-2-7b-chathf. The results are shown in Tables 11 and 12. It is evident that ICMA enhances the performance of both models, which further proves the versatility of ICMA.

Backbone	BLEU-2↑	BLEU-4↑	ROUGE-1↑	ROUGE-2 $\uparrow$	ROUGE-L↑	<b>METEOR</b> ↑
Galactica-1.3B	0.589	0.507	0.638	0.484	0.574	0.597
ICMA(Galactica-1.3B)	0.602	0.534	0.668	0.530	0.607	0.649
Llama2-7B	0.515	0.423	0.583	0.412	0.518	0.528
ICMA(Llama2-7B)	0.629	0.553	0.663	0.518	0.601	0.635

Table 11: Performance comparison of more backbone LLMs for Mol2Cap task on ChEBI-20 dataset. Here, we select Galactica-1.3B and Llama-2-7b-chat-hf for demonstration.

Backbone	BLEU↑	EM↑	Levenshtein.	MACCS FTS↑	RDK FTS↑	Morgan FTS↑	Validity↑
Galactica-1.3B	0.812	0.292	22.47	0.882	0.777	0.709	0.950
ICMA(Galactica-1.3B)	0.839	0.396	21.61	0.910	0.829	0.770	0.946
Llama2-7B	0.663	0.130	37.24	0.801	0.649	0.572	0.861
ICMA(Llama2-7B)	0.783	0.319	27.74	0.888	0.792	0.727	0.923

Table 12: Performance comparison of more backbone LLMs for Cap2Mol task on ChEBI-20 dataset. Here, we select Galactica-1.3B and Llama-2-7b-chat-hf for demonstration.

## A.3.2 Comparison with Other Baseline Models

In our pursuit to comprehensively evaluate the efficacy of ICMA, we have extended our comparative analysis to include additional baseline models. Specifically, we first compare ICMA(Mistral-7B) with BioT5 (Pei et al., 2023), (Liu et al., 2023a), and MolCA (Liu et al., 2023b) in the **Mol2Cap** task. The results, as detailed in Table 13, indicate that ICMA outperforms all the baseline models in terms of BLEU-2, BLEU-4, and METEOR scores, while also achieving the second-highest ROUGE scores, which further prove that ICMA could empower Mistral-7B to achieve SOTA or comparable performance.

Notably, compared to MolCA, a multi-modal method that leverages 2D molecular graphs to augment LLMs for the Mol2Cap task, our ICMA is capable of refining the alignment between molecular and textual representations not only for Mol2Cap task but also for Cap2Mol task, which is more important to the field of molecule discovery.

Furthermore, for the **Cap2Mol** task, we have included BioT5 (Pei et al., 2023) and MolXPT (Liu et al., 2023a) in our comparative analysis. As presented in Table 14, ICMA achieves the highest scores in exact match and molecule fingerprints metrics, indicative of superior quality in molecule generation. However, it is also important to note that since the Mistral-7B model was not pre-trained on a large-scale chemical corpus, the validity of the generation is slightly below the two baseline models due to a deficiency in molecular knowledge.

### A.4 Case Study

Here, we demonstrate the performance of different methods by introducing detailed examples in both the Cap2Mol and Mol2Cap sub-tasks.

Cap2Mol Figure 5 showcases a series of molecule examples produced by various baseline methods and our proposed approach, ICMA. In the first example, both MolT5 and MolReGPT exhibited errors in the positions of functional groups, while ICMA precisely replicated the correct structure. Meanwhile, in the third example, MolT5 and MolReGPT made a mistake in the type of functional groups, generating an  $[NH_2]^+$  instead of the [NH]. What's more, across the remaining examples, ICMA could even better match the number of carbon atoms in the SMILES representations of molecules, which consistently demonstrated superior proficiency in capturing the intricate alignment between natural language descriptions and molecule structures, thereby proving the efficacy of our proposed method.

Mol2Cap Figure 6 presents a set of caption exam-

Backbone	BLEU-2↑	BLEU-4↑	ROUGE-1↑	ROUGE-2↑	ROUGE-L↑	METEOR↑
BioT5 (Pei et al., 2023)	0.635	0.556	0.692	0.559	0.633	0.656
MolXPT (Liu et al., 2023a)	0.594	0.505	0.660	0.511	0.597	0.626
MolCA (Liu et al., 2023b)	0.620	0.531	0.681	0.537	0.618	0.651
ICMA(Mistral-7B)	0.651	0.581	<u>0.686</u>	<u>0.550</u>	0.625	0.661

Table 13: Performance comparison with more baseline models for Mol2Cap task on ChEBI-20 dataset. Here, we select BioT5 (Pei et al., 2023), MolXPT (Liu et al., 2023a), and MolCA (Liu et al., 2023b) for comparison.

Backbone	BLEU↑	EM↑	Levenshtein↓	MACCS FTS↑	RDK FTS↑	Morgan FTS↑	Validity↑
BioT5 (Pei et al., 2023)	0.867	0.413	15.10	0.886	<u>0.801</u>	<u>0.734</u>	1.000
MolXPT (Liu et al., 2023a)	-	0.215	22.47	0.859	0.757	0.667	0.983
ICMA(Mistral-7B)	<u>0.855</u>	0.460	<u>18.73</u>	0.916	0.837	0.789	0.958

Table 14: Performance comparison of more baseline models for Cap2Mol task on ChEBI-20 dataset. Here, we include the results from BioT5 (Pei et al., 2023) and MolXPT (Liu et al., 2023a) for comparison.

ples produced by two baseline methods and our ICMA. In the first example, MolT5 incorrectly equated D-tartrate(2-) with L-tartrate(2-) and L*tartrate(1-)* with *D*-*tartrate(1-)*, while MolReGPT introduced an excessive amount of irrelevant information. In contrast, ICMA could accurately empower backbone models to generate precise answers. Meanwhile, in the second example, ICMA accurately recognized that the molecule in question "has a role as an antibacterial drug", whereas MolReGPT failed. Moreover, in the fourth example, ICMA meticulously captured all the essential details in describing the molecule structures without a single mistake, demonstrating that contextual examples can significantly enhance the understanding of molecule structures, especially the types and positions of functional groups.

To summarize, ICMA could fine-grain the detailed alignment between molecule captions and molecule SMILES representations via learning from context examples. ICMA could match the types and positions of functional groups, the number of carbon atoms, as well as the overall structures more accurately, showing that LLMs are inherently in-context molecule learners.

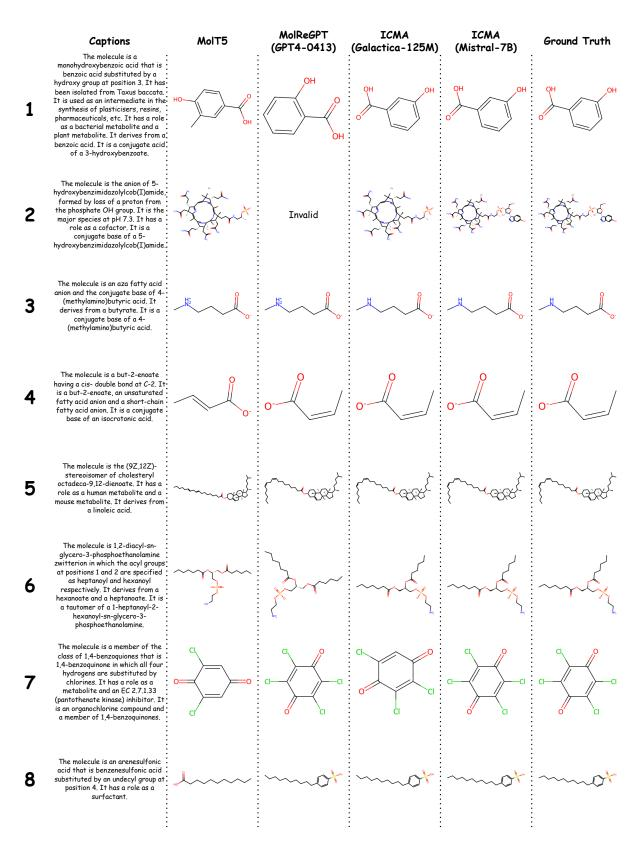


Figure 5: Molecule examples generated by different models based on the given captions in the Cap2Mol task.

	Molecules MolT5		MolReGPT (GPT4-0413) • The molecule is a semi-synthetic	ICMA (Galactica-125M)	ICMA (Mistral-7B)	Ground Truth	
1	о ОН ОН	The molecule is a tartrate(1-). It is a conjugate base of a D- tartaric acid. It is a conjugate acid of a D-tartrate(2-). It is an enontiomer of a L- tartrate(1-).	second-generation cephamycin antibiotic with [(1-methyl-1H- tetrazol-5-yl)sulfamy]methyl, methoxy and [4-(2-amino-1- carboxy-2-oxoethyl/diene)-1,3- dithietan-2-yl]carbonylamino groups at the 3, 7alpha, and 7beta positions, respectively, of the Cephem skeleton. It is resistant to a wide range of beta-lactamases and is active against a broad spectrum of aerobic and anaerobic foram-positive and Gram-negative microorganisms. It has a role as an antibacterial drug. It is a	acid of a L-tartrate(2-). It is an enantiomer of a D- tartrate(1-).	The molecule is a tartrate(1-). It is a conjugate base of a L- tartaric acid. It is a conjugate acid of a L-tartrate(2-). It is an enantiomer of a D- tartarate(1-).	The molecule is a tartrate(1-), It is a conjugate base of a L- tartaric acid. It is a conjugate acid of a L-tartrate(2-). It is an enantiomer of a D- tartrate(1-).	
2	o tore	The molecule is a semi- synthetic second-generation cephamycin antibiotic with [[1- methyl-IH-tetrazol-5- v]sulfary]]methyl, methoxy and [4-(2-amino-1-carboxy-2- oxoethylidene)-1,3-dithistan-2- yl]carbonylamino groups at the 3, Talpha, and Tbeta positions, respectively, of the cephem skeleton. It is resistant to a wide range of beta-lactamases and is active against a broad spectrum of aerobic and anaerobic Gram-positive and Gram-negative microorganisms. It has a role as an antibacterial drug. It is a conjugate acid of a cefotetan(2-).	The molecule is a cephalosporin antibiotic with a nitrocefin core structure. It has a role as an antibacterial agent. It is an organic heterotrimeric compound, an aromatic amide and an aviniso.heterodatic	The molecule is a second-generation cephamycin antibiotic having N(1)- methyltetrazol-5-ylthiomethyl, [[(cyanomethyl)sulfanyl]acctyl]anin and methaxy side-groups at positions 3, 7beta and 7alpha respectively of the parent cephem bicyclic structure. It has a role as an antibacterial drug. It is a ponjugate acid of a cefmetazole(1-)	The molecule is a second- generation cephanycin antibiotic with [[1-methyl-1H- tetrazol-5-y])suffany]methyl, (2R)-2(4-hydroxypheryl)-2- oxo-2-phenylacetyl and methoxy side-groups at positions 3, 7beta and 7alpha respectively. It is resistant to beta-lactamase. It has a role as an antibacterial drug. It is a cephalosporin and a cephanycin.	The molecule is a broad- spectrum oxacephem antibiotic in which the oxazine ring is substituted with a tetrazolylthiomethyl group and the azetidinone ring carries methoxy and 2-carboxy-2-(4- hydroxyphenyl)acetamido substituents. It has a role as an antibacterial drug. It is an oxacephem and a cephalosporin.	
3	HOL HALL	The molecule is an alpha,omega- dicarboxylic acid that is azelaic acid substituted by amino groups at positions 2 and 6. It has a role as a plant metabolite. It is a non-proteinogenic alpha- amino acid, a 3-hydroxy carboxylic acid, a gamma-amino acid, a diamino acid and an alpha,omega-dicarboxylic acid.	The molecule is an alpha, omega-diamino dicarboxylic acid that is hexanedioic acid substituted by amino groups at positions 1 and 6. It is an alpha, omega-diamino dicarboxylic acid and a hexanedioate. It derives from a hexanedioic acid.	The molecule is an amino dicarboxylic acid consisting of glutaric acid having an amino group at the 2-position. It derives from a glutaric acid.	The molecule is an amino dicarboxylic acid that is pertanedicia acid with a hydrogen at position 3 replaced by an amino group. It has a role as a human metabolite and an Escherichia coli metabolite. It derives from a pimelic acid. It is a conjugate acid of a 3- aminopimelate.	The molecule is an amino dicarboxylic acid that is adipic acid in which one of the hydrogens at position 3 is replaced by an amino group. It is a beta-amino acid, an amino dicarboxylic acid and agamma- amino acid. It derives from an adipic acid.	
4		The molecule is a hydroperoxy fatty acid that is (14R,155)- epoxy-(6E,82,112)- icosatrienoic acid in which the hydroperoxy group is located at position 55. It has a role as a human xenobiotic metabolite and a mouse metabolite. It is a conjugate acid of a (55)- hydroperoxy-(14R,155)-epoxy- (6E,8Z,112)-icosatrienoate.	The molecule is a hydroperoxy fatty acid that is (6E,8Z,10E)- icosatrienci acid in which the hydroperoxy group is located at position 125. It has a role as a human xenobiotic metabolite and a mouse metabolite. It is a conjugate acid of a (125)- hydroperoxy-(6E,8Z,10E)- icosatriencate.	The molecule is a polyunsaturated fatty acid that is (52,82,10E)-icosatrienoic acid in which the hydroperoxy group is located at the 12(S)- position. It derives from an all- cis-icosa-5,8,10,14-tetraenoic acid. It is a conjugate acid of a (12S)-hydroperoxy- (5Z,8Z,10E)-icosatrienoate.	The molecule is a hydroperoxy fatty acid that is (14R,15S)- epoxy-(5Z,8Z,10E)- icosatrienoic acid in which the hydroperoxy group is located at position 12S. It has a role as a human xenobiotic metabolite and a mouse metabolite. It is a conjugate acid of a (12S)- hydroperoxy-(14R,15S)-peoxy- (5Z,8Z,10E)-icosatrienoate.	The molecule is a hydroperoxy fatty acid that is (148,155)- epoxy-(52,82,10E)- icosatrienoic acid in which the hydroperoxy group is located at position 125. It has a role as a human xenobiotic metabolite and a mouse metabolite. It is a conjugate acid of a (125)- hydroperoxy-(148,155)-epoxy- (52,82,10E)-icosatrienoate.	
5	myland	The molecule is a 9,10- dihydroxyoctadecanoic acid diastereoisomer in which both stereocentres have R configuration. It is a conjugate acid of a (R,R)-9,10- dihydroxyoctadecanoate.	The molecule is a dihydroxy monocarboxylic acid that is octadecancia acid in which the two hydroxy groups are located at positions 95 and 10R. It has a role as a Brassica napus metabolite. It is a dihydroxy memocarboxylic acid and a hydroxyoctadecanoic acid. It derives from an octadecanoic acid. It is an enantiomer of a (9R, 10S)- dihydroxyoctadecanoic acid.	The molecule is a 9,10- dihydroxyoctadecanoic acid diastereoisoner in which both stereocentres have R configuration. It is a conjugate acid of a (98,105)- dihydroxyoctadecanoate.	The molecule is a dihydroxy monocarboxylic acid that is octadecanoic acid in which the two hydroxy groups are located at positions 9R and 10R. It is a dihydroxy monocarboxylic acid and a hydroxyoctadecanoic acid. It is a conjugate acid of a (9R.10R)- dihydroxyoctadecanoate.	The molecule is a hydroxy fatty acid that is octadecanoic acid carrying two hydroxy substituents at positions 9 and 10. It is a dihydroxy monocarboxylic acid and a hydroxyoctadecanoic acid. It derives from an octadecanoic acid. It is a conjugate acid of a (95,108)- dihydroxyoctadecanoate. It is an enantiomer of a (98,105)- dihydroxyoctadecanoic acid.	
6	но	The molecule is a tetracyclic diterpenoid isolated from the stems of Aglaia abbreviata. It has a role as a plant metabolite. It is a tetracyclic diterpenoid, a cyclic ether, a member of phenols and a primary alcohol.	The molecule is an abietane diterprenoid that is podocarpan- 8,11,13-trines substituted by a 2-propanol group at position 14 and a hydroxy group at position 18. It is isolated from the leaves of Salvia multicaulis. It has a role as a plant metabolite and an immunosuppressive agent. It is an abietane diterpenoid, an organic heterotetracyclic compound, and a cyclic ether.	The molecule is an abietane diterprenoid that is ent-abieta- 2(3),13(15)-dines substituted by a hydroxy group at position 12, a methoxy group at position 14 and an ethoxy group at position 7. Isolated from the stem bark of Fraxinus sieboldiana, it exhibits anti- HIV activity. It has a role as a metabolite and an anti-HIV agent. It is an abietane diterprenoid, a member of phenols, a tertiary alcohol, an aromatic ether and a carbobicyclic compound.	The molecule is an abietane diterpenoid isolated from the stem bark of Fraxinus sieboliano. It has a role as a plant metabolite. It is an abietane diterpenoid, a cyclic ether and a tetracyclic diterpenoid.	The molecule is an abietane diterpenoid isolated from the stem bark of Fraxinus sieboldiana. It has a role as a plant metabolite. It is an abietane diterpenoid, a cyclic ether and a tetracyclic diterpenoid.	

Figure 6: Caption examples generated by different models based on the given molecules in Mol2Cap task.