PowerFlowMultiNet: Multigraph Neural Networks for Unbalanced Three-Phase Distribution Systems

Salah GHAMIZI, Jun CAO, Member, IEEE, Aoxiang MA, Pedro RODRIGUEZ, Fellow, IEEE

Abstract—Efficiently solving unbalanced three-phase power flow in distribution grids is pivotal for grid analysis and simulation. There is a pressing need for scalable algorithms capable of handling large-scale unbalanced power grids that can provide accurate and fast solutions. To address this, deep learning techniques, especially Graph Neural Networks (GNNs), have emerged. However, existing literature primarily focuses on balanced networks, leaving a critical gap in supporting unbalanced three-phase power grids.

This letter introduces PowerFlowMultiNet, a novel multigraph GNN framework explicitly designed for unbalanced three-phase power grids. The proposed approach models each phase separately in a multigraph representation, effectively capturing the inherent asymmetry in unbalanced grids. A graph embedding mechanism utilizing message passing is introduced to capture spatial dependencies within the power system network.

PowerFlowMultiNet outperforms traditional methods and other deep learning approaches in terms of accuracy and computational speed. Rigorous testing reveals significantly lower error rates and a notable hundredfold increase in computational speed for large power networks compared to model-based methods.

Index Terms—Unbalanced three-phase Power Flow, Graph Neural Network, Multigraph GNN, Graph Emmbedding, distribution grids.

I. INTRODUCTION

The unbalanced three-phase power flow problem stands as a critical imperative within the domain of analysis and simulation of the distribution grids with huge amounts of distributed energy resources (DERs). Traditional model-based methods using linearized models such as DistFlow [1] and its variants or data-driven aided linear models [2] to solve the unbalanced three-phase power flow. Despite their convergence guarantees in providing accurate solutions for unbalanced three-phase power flow problems in small to moderately sized networks, the scalability of computational methods becomes a critical concern when applied to large power grids [3].

To speed up and provide accurate power flow solutions for large-scale power systems, researchers have turned to deep learning techniques as a promising alternative. Although most deep learning (DL) techniques traditionally employ fully connected neural networks (FCNN) [4] or deep convolutional neural networks [5], there is a burgeoning body of literature exploring the applications of Graph Neural Networks (GNNs) to account for the underlying network topology and reduce the model's size [6]. These approaches leverage the graph structure to capture the dependencies between different components of the power system, providing an accurate and efficient solution for power flow problems in large networks.

While numerous approaches [6] have demonstrated success in handling balanced networks, a critical gap exists concerning the support for unbalanced three-phase power grids—a prevalent scenario in most distribution grids. Unbalanced grids, characterized by asymmetry in the three phases, present unique challenges that traditional DL methods struggle to address adequately.

To address the existing gap in unbalanced three-phase power grids using GNNs, in this letter, we propose a novel multigraph GNNs, namely PowerFlowMultiNet, which stands as the first multigraph GNN framework explicitly designed for unbalanced three-phase power grids. Our approach tackles the challenges of unbalanced systems by modeling each of the three phases separately in a multigraph representation. This nuanced approach allows us to capture the inherent asymmetry in unbalanced grids more effectively. Additionally, we introduce a graph embedding mechanism that leverages message passing to capture the spatial dependencies and relationships within the power system network.

Our proposed approach, PowerFlowMultiNet, demonstrates compelling effectiveness compared to the traditional model-based and deep learning methods. Through rigorous testing and evaluation, PowerFlowMultiNet achieved significantly lower errors than other deep learning approaches while providing a notable hundredfold increase in computational speed for large power networks compared to model-based methods.

In summary, our contributions in this letter are two-fold:

- An automated framework for converting unbalanced three-phase modelling of components from OpenDSS to PyTorch graph representations. The framework uniquely supports multiphase transformers, lines, and loads, providing a robust tool for unbalanced power grid analysis.
- 2) The development and implementation of a novel training architecture for multigraph Graph Neural Networks (GNNs), specifically tailored for the estimation of unbalanced power flow. This architecture leverages the strengths of GNNs in handling complex network structures, making it particularly suitable for unbalanced distribution grids applications.

II. OUR APPROACH

PowerFlowMultiNet framework includes two stages: (1) An unbalanced power grid to graph embedding and (2) a powerflow learning with a novel GNN and training algorithm.

A. Graph Embedding

PowerFlowMultiNet uses PyDSS¹, the Python wrapper for OpenDSS to parse OpenDSS files, and interact with its API.

¹https://nrel.github.io/PyDSS/index.html

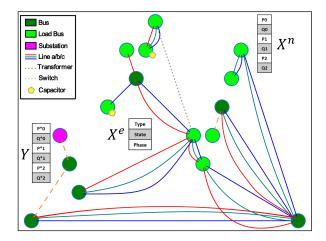


Fig. 1: PowerFlowMultiNet graph embedding for a 13-bus grid

For example, given the IEEE Case 13 OpenDSS definition (Fig.1), we build an undirected multigraph representation $\mathcal{G}(\mathcal{N},\mathcal{E})$ of the power grid topology. The set of nodes of the graphs \mathcal{N} are the substation (purple in Fig.1), load (light green), and normal buses (dark green), and the set of edges of the graph \mathcal{E} are the lines and transformers. To support unbalanced grids, each node stores its active power P and reactive power Q for each phase a, b, and c as a feature $X^n \in \mathbb{R}^{N \times F_n}$. Two nodes are connected by one, two or three edges depending on the number of phases of the connection. Each edge also stores in its features denoted as $X^e \in \mathbb{R}^{E \times F_e}$, the phase, the type (line or transformer), and the state of its optional tap.

OpenDSS is used to estimate the unbalanced powerflow by updating the taps and capacitors' states accordingly. We update our graph features (load nodes P and Q, state of capacitors and transformers), and record the P and Q of the substation as a node regression objective (target features).

The features of the nodes and edges are processed in a TorchGeometric representation, their associated adjacency matrices computed and concatenated in a mini-batch pipeline.

B. GNN Training

We demonstrate the training in Fig.2. Given a batch of N sub-graphs, the state of the capacitors and transformers s^0 are encoded in (step 1 in figure) by a multi-layer perceptron (MLP), the edge features \mathbf{e}_{ij}^0 are one-hot encoded then processed by an MLP (step 2). Similarly, the node features \mathbf{h}_{ij}^0 are normalized by kVA then fed to an embedding MLP (step 3). Both edge embeddings and feature embedding are concatenated. We refer to the concatenated vector as h_v^0 .

Learning a graph representations usually learn latent features or representations for graphs using Message Passing (GCN) [3]. The traditional GCN message passing operator \mathcal{F} applied to node $i \in \mathcal{N}$ at the l-th layer is defined as follows:

$$\mathbf{m}_{ij}^{(l)} = \rho^{(l)}(\mathbf{h}_i^{(l)}, \mathbf{h}_j^{(l)}, \mathbf{e}_{ij}^{(l)}), \ j \in \mathcal{N}(i)$$

$$\mathbf{m}_{i}^{(l)} = \zeta^{(l)}(\mathbf{m}_{ij}^{(l)}|u \in \mathcal{N}(i)) \tag{2}$$

$$\mathbf{h}_{i}^{(l+1)} = \phi^{(l)}(\mathbf{h}_{i}^{(l)}, \mathbf{m}_{i}^{(l)}), \tag{3}$$

where $\rho^{(l)}, \zeta^{(l)}$, and $\phi^{(l)}$ are all differentiable functions for message construction, message aggregation, and feature

update at the l-th layer, respectively. For each node i, the message construction and aggregation takes into account all the nodes j in its neighbor $\mathcal{N}(i)$. The node update function $\phi^{(l)}$ combines the original node features $\mathbf{h}_i^{(l)}$ and the aggregated message $\mathbf{m}_i^{(l)}$ to obtain the transformed node features $\mathbf{h}_i^{(l+1)}$.

In our approach, we use $L \times GEN$ eralized CONV olution layers [7]. A GENCONV layer extends the previous operators with a generalized message construction mechanism (MsgCon, (step 4)), a generalized message aggregator (MsgAgg, (step 5)) mechanism, and a message normalization mechanism (MsgNorm, (step 6)).

a) Message Construction: We define the message construction function $\rho^{(l)}$ as follows:

$$\mathbf{m}_{ij}^{(l)} = \rho^{(l)}(\mathbf{h}_i^{(l)}, \mathbf{h}_j^{(l)}, \mathbf{e}_{ij}^{(l)})$$

$$= \text{ReLU}(\mathbf{h}_j^{(l)} + \mathbf{e}_{ij}^{(l)}) + \epsilon, \ j \in \mathcal{N}(i), \tag{4}$$

where the ReLU(·) function is a rectified linear unit that bounds the output values to be greater or equal to zero, ϵ is a small positive constant chosen as 10^{-7} .

b) Message Aggregation: We use as a generalized message aggregator operator a generalized mean-max aggregation function, denoted as PowerMean_Agg $_p(\cdot)$. This aggregation is valid, as the message construction method above always outputs positive values. The message aggregation $\zeta^{(l)}(\cdot)$ becomes:

$$\begin{aligned} \mathbf{m}_{i}^{(l)} &= \zeta^{(l)}(\mathbf{m}_{ij}^{(l)}|u \in \mathcal{N}(i)) \\ &= \text{PowerMean_Agg}_{p}(\mathbf{m}_{ij}^{(l)}|u \in \mathcal{N}(i)) \\ &= (\frac{1}{|\mathcal{N}(i)|} \sum_{j \in \mathcal{N}(i)} \mathbf{m}_{ij}^{p})^{1/p}, \end{aligned} \tag{5}$$

Where p is a non-zero, continuous variable denoting the q-th power. It is a learnable parameter initialized at 1.

c) Message Normalization: The main idea of MsgNorm [7] is to normalize the features of the aggregated message $\mathbf{m}_i^{(l)} \in \mathbb{R}^D$ by combining them with the other features during the update phase. The update function becomes as follows:

$$\mathbf{h}_{i}^{(l+1)} = \phi^{(l)}(\mathbf{h}_{i}^{(l)}, \mathbf{m}_{i}^{(l)})$$

$$= MLP(\mathbf{h}_{i}^{(l)} + s \cdot ||\mathbf{h}_{i}^{(l)}||_{2} \cdot \frac{\mathbf{m}_{i}^{(l)}}{||\mathbf{m}_{i}^{(l)}||_{2}}), \quad (6)$$

where $MLP(\cdot)$ is a multi-layer perceptron and s is a learnable scaling factor. Residual connections allow the training of very deep GCN architectures without gradient vanish, they also improve the stability of the learning. We implement the residual connections between the input of MsgConv and the final addition of the layer (green arrow, step 7 in Fig.2).

d) State Concatenation: After the graph embedding is processed by $L \times \text{GENCONV}$ layers, the embedding is concatenated with the state embedding (obtained in step 1). The concatenated vector is then processed by one fully connected layer to output the substation active and reactive powers for each phase a, b, and c (step 8).

III. EMPIRICAL STUDY

a) Use cases: We evaluate two commonly used unbalanced topologies: IEEE 13-Bus and 123-Bus feeder systems.

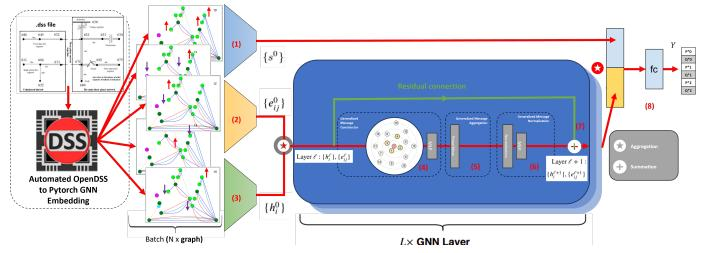


Fig. 2: Training of PowerFlowMultiNet: The embedding from Fig.1 is generated with OpenDSS, then concatenated into batches

- b) Simulation tool: We use OpenDSS [8] for topology validation and power flow simulation as ground truth. For each case, we mutate the network by varying the loads to generate the training and validation set. We use 8,000 training mutants and 2,000 validation mutants. We evaluate loads following a uniform distribution, with $\pm 10\%$ and $\pm 50\%$ variations.
- c) Training and optimization: We train all the models for 500 epochs and batch size of 128 with MSE loss, Adam optimizer and a multistep learning rate starting at 0.001
- d) Metrics: We report the mean and standard deviation of two metrics: the Relative Squared Error to the active powers $(P_{MEAN(STD)})$ and reactive powers $(Q_{MEAN(STD)})$ obtained with the power flow simulation (OpenDSS). We also report the execution time for OpenDSS and our approach for powerflow estimation over the validation graphs.
- e) Results: We summarize the performance of our approach in Table I. PowerFlowMultiNet is always more precise than FCNN, and even 100 times more precise on the larger 123-bus topology. Overall, our approach achieves very low error compared to the OpenDSS ground truth.

Next, we evaluate the efficiency of our approach in Figure 3. Our approach is 100 times faster than Model-based, with a mean execution time of 7.75e-6 on 123-bus compared to 6.52e-4 required by model-based. More notably, our approach achieves stable execution time between 13-bus and 123-bus cases and a very low standard deviation, confirming its stability and scalability compared to model-based. Our approach behaves similarly even for cases hard to optimize by model-based.

TABLE I: Comparison of relative error of PowerFlowMultiNet and FCNN with load perturbation of $\pm 10\%$ and $\pm 50\%$.

Load	Approach	Case	$P_{MEAN(STD)}$	$Q_{MEAN(STD)}$
$\pm 10\%$	OURS	13-Bus		$2.80e^{-4}$ _(4.48e⁻⁴)
		123-Bus	$5.77e^{-7}_{(1.00e^{-6})}$	$7.29e^{-7}$ _(1.11e⁻⁶)
	FCNN	13-Bus	$7.96e^{-4}_{(1.44e^{-3})}$	
		123-Bus	$1.24e^{-4}_{(1.89e^{-4})}$	$1.25e^{-4}$ _(1.82e^{-4})
$\pm 50\%$	OURS	13-Bus	$1.21e^{-3}_{(2.45e^{-3})}$	
		123-Bus	$9.13e^{-6}$ _(1.69e^{-5})	
	FCNN	13-Bus	$4.15e^{-3}$ _(1.38e^{-2})	$8.09e^{-3}$ _(1.61e⁻²)
		123-Bus	$6.97e^{-4}$ _(1.12e^{-3})	$7.75e^{-4}_{(1.28e^{-3})}$

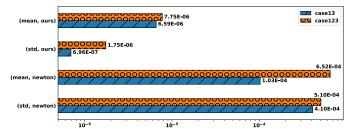


Fig. 3: CPU Run time for our approach and OpenDSS CONCLUSION

This paper is the first to tackle the unbalanced three-phase power flow problem as a multi-graph neural network. Our framework, PowerFlowMultiNet, includes a novel graph embedding of unbalanced distribution grids and an efficient GNN training algorithm for power flow prediction. Our preliminary empirical study on 13-bus and 123-bus distribution grids demonstrates both its effectiveness compared to traditional Deep learning methods and its efficiency compared to Modelbased methods. We believe our work paves the way for novel applications of GNN for distribution grid optimizations and operations.

REFERENCES

- M. Baran and F. Wu, "Network reconfiguration in distribution systems for loss reduction and load balancing," *IEEE Transactions on Power Delivery*, vol. 4, no. 2, pp. 1401–1407, 1989.
- [2] Y. Liu, Z. Li, and Y. Zhou, "Data-driven-aided linear three-phase power flow model for distribution power systems," *IEEE Transactions on Power Systems*, vol. 37, no. 4, pp. 2783–2795, 2022.
- [3] N. Lin, S. Orfanoudakis, N. O. Cardenas, J. S. Giraldo, and P. P. Vergara, "Powerflownet: Leveraging message passing gnns for improved power flow approximation," 2023.
- [4] F. Hasan, A. Kargarian, and A. Mohammadi, "A Survey on Applications of Machine Learning for Optimal Power Flow," in 2020 IEEE Texas Power and Energy Conference, pp. 1–6, Feb. 2020.
- [5] Y. Du, F. Li, J. Li, and T. Zheng, "Achieving 100x acceleration for n-1 contingency screening with uncertain scenarios using deep convolutional neural network," *IEEE Transactions on Power Systems*, vol. 34, no. 4, pp. 3303–3305, 2019.
- [6] W. Liao, B. Bak-Jensen, J. Radhakrishna Pillai, Y. Wang, and Y. Wang, "A Review of Graph Neural Networks and Their Applications in Power Systems," *Journal of Modern Power Systems and Clean Energy*, 2022.
- Systems," Journal of Modern Power Systems and Clean Energy, 2022.
 G. Li, C. Xiong, A. Thabet, and B. Ghanem, "Deepergen: All you need to train deeper gens," arXiv preprint arXiv:2006.07739, 2020.
- [8] D. Montenegro and R. C. Dugan, "Opendss and opendss-pm open source libraries for ni labview," in 2017 IEEE Workshop on Power Electronics and Power Quality Applications (PEPQA), pp. 1–5, 2017.