Trained Random Forests Completely Reveal your Dataset

Julien Ferry ¹ Ricardo Fukasawa ² Timothée Pascal ³ Thibaut Vidal ¹

Abstract

We introduce an optimization-based reconstruction attack capable of completely or nearcompletely reconstructing a dataset utilized for training a random forest. Notably, our approach relies solely on information readily available in commonly used libraries such as scikit-learn. To achieve this, we formulate the reconstruction problem as a combinatorial problem under a maximum likelihood objective. We demonstrate that this problem is \mathcal{NP} -hard, though solvable at scale using constraint programming – an approach rooted in constraint propagation and solution-domain reduction. Through an extensive computational investigation, we demonstrate that random forests trained without bootstrap aggregation but with feature randomization are susceptible to a complete reconstruction. This holds true even with a small number of trees. Even with bootstrap aggregation, the majority of the data can also be reconstructed. These findings underscore a critical vulnerability inherent in widely adopted ensemble methods, warranting attention and mitigation. Although the potential for such reconstruction attacks has been discussed in privacy research, our study provides clear empirical evidence of their practicability.

1. Introduction

Machine learning (ML) techniques are increasingly used on sensitive data, such as medical records for kidney exchange (Aziz et al., 2021), criminal records (Angwin et al., 2016) or credit history. As this raises significant ethical and societal challenges, the use of such private data is directly regulated by several legal texts, such as the recent European Union General Data Protection Regulation* or the forthcoming AI Act**. Privacy has attracted significant

attention during the last decades (Liu et al., 2021a) in order to protect sensitive or personal information about individual users while still being able to extract useful patterns from data. Moreover, privacy risks may further be exacerbated by the consideration of other ethical desiderata, e.g., while releasing a trained ML model for the sake of transparency.

In this work, we specifically study such privacy concerns in the white-box setting in which a trained random forest (RF) is publicly released. More precisely, we attempt to reconstruct the entire dataset used to train the RF by only using information available by default in widespread libraries such as scikit-learn (Pedregosa et al., 2011), namely the structure of the trees within the forest and the class cardinalities provided within each node.

While reconstruction attacks have been previously studied (Dwork et al., 2017), to the best of our knowledge, no work could consistently reconstruct an entire dataset from a trained RF. While some information can be extracted from single trees regarding the number of examples with specific combinations of features, the path taken by each individual example in each tree is unknown. Consequently, it is challenging to combine the information provided by different trees to effectively narrow down the potential datasets. To achieve this goal, we formalize the maximum-likelihood dataset reconstruction problem and formulate it as a unified Constraint Programming (CP) model over the forest. With this, we can leverage the solution capabilities of modern CP algorithms based on constraint propagation, solution domain reduction, exploration, and backtracking. In an extensive computational campaign, we show that our methodology achieves nearly flawless recovery for RFs trained without bootstrap aggregation but with feature randomization. Even in cases where bootstrap aggregation is employed, our approach successfully recovers the majority of the data. In summary, the main contributions of this study are:

- A formalization of the *maximum-likelihood dataset* reconstruction problem for random forests
- A proof of \mathcal{NP} -hardness for this problem. This is, however, a limited safeguard since the relentless progress of generalist combinatorial optimization algorithms (i.e., based on CP or mixed-integer programming) permits solving many \mathcal{NP} -hard problems at scale nowadays.
- The proposal of a CP formulation amenable to an effi-

¹Department of Mathematics and Industrial Engineering, Polytechnique Montréal, Canada ²Department of Combinatorics and Optimization, University of Waterloo, Canada ³Ecole Nationale des Ponts et Chaussées, Paris, France. Correspondence to: Thibaut Vidal chibaut.vidal@polymtl.ca.

^{*}https://gdpr-info.eu/

^{**}https://artificialintelligenceact.eu/

- cient solution using state-of-the-art algorithms.
- Extensive computational experiments demonstrating how even a reasonably small number of trees reveal the quasi-totality of the datasets on standard applications. Our source code is openly accessible at https://github.com/vidalt/DRAFT in the form of a user-friendly Python module named DRAFT (Dataset Reconstruction Attack From Trained ensembles), under a MIT license.

2. Technical Background

Supervised Machine Learning (ML). Let $\{\mathbf{x}_k; c_k\}_{k=1}^N$ be a training set in which each example k is characterized by a vector $\mathbf{x}_k \in \{0,1\}^M$ of M binary attributes and a class $c_k \in \mathcal{C}$. We let z_{kc} be a one-hot encoding of the classes, which is 1 if $c_k = c$, and 0 otherwise. Moreover, in some situations, several binary features are used to one-hot encode a single original numerical or categorical attribute. In such case, precisely one of these binary features is 1, and the others are 0. We let vects be the list of the different groups (if any) of binary attributes one-hot encoding the same original feature.

Random Forests (RFs). The training dataset is used to build a random forest \mathcal{T} in which each tree $t \in \mathcal{T}$ is made of a set of internal nodes \mathcal{V}_t^I and a set of leaves \mathcal{V}_t^L . Each internal node $v \in \mathcal{V}_t^I$ corresponds to a binary condition over the value of a given attribute. If the condition is satisfied, the example being classified descends towards the left child l(v)of the node, otherwise it descends towards its right child r(v). Once the example reaches a leaf $v \in \mathcal{V}_t^L$ (terminal node), it is classified according to the class associated with this leaf. Such class corresponds to the majority class among the training examples captured by the leaf. To compute it (and eventually assign class probabilities), each leaf contains the per-class number of training examples it captures. In popular ML libraries such as scikit-learn, such counts are also provided in the internal nodes, as shown in Figure 1. Then, for every node $v \in \mathcal{V}_t^I \bigcup \mathcal{V}_t^L$, let nb_{tvc} denote the number of training examples of class c that went through v.

Training RFs. To encourage diversity between the different trees within an RF, several randomization mechanisms are used during training. For instance, when building each individual tree, only a random subset of the M features is considered to determine the best split at each node. Note that this mechanism is used in all our experiments, although we do not explicitly leverage it. Bootstrap aggregation (bagging) is another popular and successful mechanism in RF training (Zhou, 2012). It consists in building $|\mathcal{T}|$ separate training sets, one for each tree, by performing random sampling with replacement from the original training set $\{\mathbf{x}_k; c_k\}_{k=1}^N$. In consequence, not all examples of the

original dataset are used for training each tree, while some appear multiple times. Algorithmic implementations for learning RFs are available within popular libraries such as scikit-learn. While bagging is not mandatory, it is often used by default, as it lowers variance and enhances generalization. Finally, some support or size constraints are often set when training each tree. In particular, it is possible to set a maximum depth constraint ensuring that each tree has depth at most d_{max} .

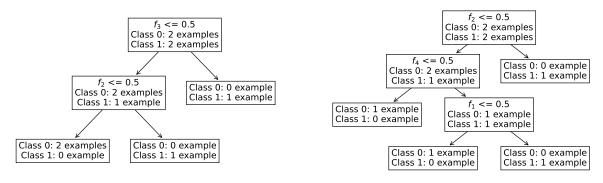
In our framework, we leverage both the structure of the trees within the forest and the counts provided within each node to conduct a dataset reconstruction attack. We additionally take advantage of the theoretical probability distributions of the number of occurrences of each example within each tree's training set.

Constraint Programming (CP). CP is a generic approach to finding feasible or optimal solutions to a wide variety of problems, including \mathcal{NP} -hard ones. The basic principle is to define a set of *decision variables* – each allowed to take values within a given (discrete) domain – and *constraints* that express relationships between variables. Optionally, an *objective function* may be provided to be maximized or minimized. The types of allowed constraints depend on which specific CP solver is used, but linear and logical/implication constraints are typical examples.

CP solvers then combine several techniques (constraint propagation, backtracking, local search) to efficiently explore the search space and find a feasible/optimal solution. An overview of fundamental ideas/techniques in CP can be found in Rossi et al. (2008). While solving CP models is theoretically \mathcal{NP} -hard, state-of-the-art solvers can handle very large-scale problems in practice, and the performance of state-of-the-art solvers has dramatically increased.

3. Related Works

ML methods often exploit private data during training. Consequently, it is crucial to ensure that their outputs – which may be released directly or accessed through a dedicated API - do not leak information regarding their inputs (Dinur & Nissim, 2003). Inference attacks against ML models (Rigaki & Garcia, 2020) precisely aim at exploiting the output of a learning algorithm to infer information regarding the training dataset. Different attacks can be distinguished, depending on their specific objective. For instance, membership inference attacks aim to infer whether an example was part of a model's training data or not (Shokri et al., 2017; Carlini et al., 2022). In this work, we are interested in dataset reconstruction attacks, which aim at reconstructing (entirely or partially) a model's training dataset (Dwork et al., 2017). We consider the white-box setup, in which the adversary has complete knowledge of the model's parameters instead of a black-box API access to it (Cristofaro,



(a) Tree t_1 (trained without using attribute f_1)

(b) Tree t_2 (trained without using attribute f_3)

Figure 1: Example decision trees trained using scikit-learn on a small dataset (Table 1).

2020). Moreover, we specifically target RF models.

RECONSTRUCTION ATTACK. Given a trained RF, find a reconstructed version of its training set – a value for each feature of each example – that is feasible and likely w.r.t. the training process. Ideally, the reconstructed dataset should closely match the actual training data $\{\mathbf{x}_k; c_k\}_{k=1}^N$.

Reconstruction attacks are one of the most ambitious inference attacks against ML models, as they directly aim to recover entire parts of the training data. However, instead of attempting to reconstruct the whole training set, most reconstruction attacks only target retrieving part of it. For instance, the first reconstruction attacks (originally proposed against database access mechanisms) only aimed at retrieving one private binary attribute for all the database examples - assuming all other attributes were publicly known (Dinur & Nissim, 2003; Dwork et al., 2007; 2017). Some other studies only target reconstructing part of one particular example, given some public information about it (Fredrikson et al., 2014; 2015). Other approaches require additional knowledge, such as intermediate gradients computed during collaborative (Phong et al., 2017) or online (Salem et al., 2020) learning, or information related to the model's fairness (Hu & Lan, 2020; Aalmoes et al., 2022; Hamman et al., 2022; Ferry et al., 2023).

The most closely related works are those of Gambs et al. (2012) and Ferry et al. (2024). More precisely, Gambs et al. (2012) showed that the structure of a single trained decision tree can be leveraged to build a probabilistic dataset encoding the whole set of reconstructions of the training data that are compatible with the provided tree's structure. This approach was later generalized in Ferry et al. (2024) to consider other simple interpretable models. Compared to previous studies, one of the key challenges addressed by our approach is to combine the information provided by several trees to achieve a feasible and accurate reconstruction. This is especially difficult since the number of occurrences (due

Table 1: Example binary dataset with N=4 and M=4.

$\overline{f_1}$	f_2	f_3	f_4	\overline{c}
0	0	0	1	0
1	0	0	0	0
0	1	0	0	1
1	0	1	1	1

to *bagging*) and the path taken by each individual example in each tree is unknown. Consequently, we specifically design our method to handle the random selection of examples within each tree and formulate a maximum log-likelihood objective to guide the search.

4. Illustrative Example

We first give an intuition of the reconstruction problem on a small dataset (Table 1) with 4 examples described by 4 binary attributes $f_{i \in \{1..4\}}$ and a binary class c. Figure 1 provides two decision trees trained on this dataset. Tree t_1 was trained without using f_1 , while tree t_2 was trained without using f_3 (though this information is unknown to the reconstruction algorithm). For presentation simplicity, bagging is not used here, and therefore each training example is used a single time in each tree. By following the paths from the root to each leaf within t_1 (Figure 1a), one can set the value of some attributes within the reconstructed dataset by leveraging the performed splits and the per-node cardinalities. For instance, following the leftmost path, we can observe that the two examples belonging to class 0 have value 0 for both f_3 and f_2 . Such information permits to directly fix some attributes' values. In a similar fashion, according to t_2 , there exists exactly one example of class 1 with value 0 for f_2 , and another one with value 1.

The main issue with such manual reasoning is that, except in some obvious cases (i.e., when *all* examples of a certain class respect a given splitting condition), splits will permit quantifying how many examples respect a certain condition without telling which are these examples. Therefore, the biggest challenge of dataset reconstruction is to individually link the examples between the different trees and find a compatible dataset that respects all the cardinality constraints. This challenge is exacerbated by the bagging process, as in this case, the cardinalities within the trees' nodes may count some examples several times (and ignore some others).

5. NP-Hardness Result

In this section, we formally define the dataset reconstruction problem (DRP) and show its \mathcal{NP} -completeness. Part of the input data for (DRP) has already been defined before: the set of classes C, the number N of examples, the number Mof binary attributes, and the forest \mathcal{T} , where each $t \in \mathcal{T}$ is a binary tree. Also, for each class $c \in \mathcal{C}$, tree $t \in \mathcal{T}$ and each $v \in \mathcal{V}_t^I \cup \mathcal{V}_t^L$, we are given an amount $nb_{tvc} \in \mathbb{Z}_+$ of examples of class c that are classified in node v of tree t.

In addition, we are given as input:

- for every $v \in \mathcal{V}_t^I$, an attribute $f_v \in \{1..M\}$.
- lower/upper bounds $l_k, u_k \in \mathbb{Z}_+, \forall k \in \{1..N\}.$

We assume that the data satisfies the following properties:

- For each class $c \in \mathcal{C}$, tree $t \in \mathcal{T}$ and each $v \in \mathcal{V}_t^I$, we
- have that $nb_{tvc} = nb_{tl(v)c} + nb_{tr(v)c}$.

 For each tree $t \in \mathcal{T}$, we have $\sum_{v \in \mathcal{V}_t^L} \sum_{c \in \mathcal{C}} nb_{tvc} = N$.

For each tree $t \in \mathcal{T}$, we let $\Phi_v \subset \{1..M\}$ denote the set of indices of the boolean attributes that must be TRUE for an example to fall into node $v \in \mathcal{V}_t^L \cup \mathcal{V}_t^I$. Similarly, $\overline{\Phi_v} \subseteq \{1..M\}$ is the set of indices of the boolean attributes that must be FALSE for an example to fall into v (hence $\Phi_v \cap \overline{\Phi_v} = \emptyset$). Both represent the splits that are found along the path from the root node of tree $t \in \mathcal{T}$ to v. Formally, if v is the root node of the tree, then $\Phi_v = \overline{\Phi_v} = \emptyset$. For every $v \in \mathcal{V}_t^I$, we can define such sets for its children as $\Phi_{l(v)} = \Phi_v$ and $\overline{\Phi_{l(v)}} = \overline{\Phi_v} \cup \{f_v\}$; $\Phi_{r(v)} = \Phi_v \cup \{f_v\}$ and $\overline{\Phi_{r(v)}} = \overline{\Phi_v}$

The goal of (DRP) is to find N vectors $x_1, ..., x_N \in \{0, 1\}^M$, respective classifications $z_1,..,z_N \in \mathcal{C}$ and node incidences $y_{tvk} \in \mathbb{Z}_+, \forall t \in \mathcal{T}, v \in \mathcal{V}_t^L, k \in \{1..N\}$ such that:

- $\sum_{v \in \mathcal{V}_{-}^{L}} y_{tvk} \in [l_k, u_k], \forall t \in \mathcal{T}, k \in \{1..N\}$
- $\sum_{k \in \{1, \dots, N\}: z_k = c} y_{tvk} = nb_{tvc}, \forall t \in \mathcal{T}, v \in \mathcal{V}_t^L$
 - For all $k \in \{1..N\}$, $\underline{t} \in \mathcal{T}$, $v \in \mathcal{V}_t^L$, if $y_{tvk} > 0$, then $(x_k)_i = 0$ for all $i \in \overline{\Phi_v}$ and $(x_k)_i = 1$ for all $i \in \Phi_v$.

We note that the last constraint implies that for every $t \in \mathcal{T}$ and $k \in \{1..N\}$, at most one variable in the set $\{y_{tvk} : v \in \}$ \mathcal{V}_{t}^{L} is nonzero. This is due to the fact that, from the way Φ_v and $\overline{\Phi_v}$ are constructed, all other leaves $v' \in \mathcal{V}_t^L \setminus \{v\}$ must have at least one attribute $i \in \Phi_v \cup \overline{\Phi_v}$ switching its required TRUE/FALSE value in v'.

Note that if we set $l_k = u_k = 1, \forall k \in \{1..N\}$, we impose that each example must appear exactly once in every tree, which corresponds to the situation when no bagging is used. If we set $l_k = 0, u_k = N, \forall k \in \{1..N\}$, we get that each example can appear any number of times in a tree, which corresponds to the situation when bagging is used.

Theorem 5.1. (DRP) is \mathcal{NP} -complete, even for N=1, $|\mathcal{C}| = 1$ and trees of depth at most 3.

Proof. First, the feasibility of any solution (x, z, y) can be checked in polynomial time, so $(DRP) \in \mathcal{NP}$.

Next, consider an instance of the \mathcal{NP} -complete problem 3-SAT, given by a set of \mathcal{T} clauses with 3 literals each. Furthermore, each literal is one of M possible ones. We construct an instance of (DRP) with N=1, $|\mathcal{C}|=1$ that can solve 3-SAT. For each clause $t \in \mathcal{T}$, build a perfect binary tree t of depth 3. For every $v \in \mathcal{V}_t^I$ at depth d, let f_v be the (d+1)-th literal of clause t.

In this way, the fixed attributes Φ_v and $\overline{\Phi_v}$ of the leaves vof the tree t will correspond to every possible assignment of the literals in t to 0 or 1. So we set $nb_{tvc} = 1$ for the leaf corresponding to the assignment of literals that would make clause t true, and 0 to all other leaves. The other nb_{tvc} can be set to satisfy the assumptions on the data.

With this, we observe that (DRP) is feasible if and only if one can assign literals $x_{11},...,x_{1M}$ to satisfy all clauses in \mathcal{T} . Note that it does not matter what values l_k and u_k are set to, as long as $l_k \leq 1 \leq u_k$, so this proves hardness for both models with and without bagging.

The optimization version of the problem is to search for the solution that has the largest likelihood, called the maximum likelihood dataset reconstruction problem (MLDRP). This problem is \mathcal{NP} -hard since even reconstructing one feasible solution is \mathcal{NP} -complete. The maximum likelihood objective function will be formally introduced in the next section.

6. Constraint Programming Approach

As seen in Section 4, an inspection of the different trees gives sets of restrictions over feature values that concern a known number of examples of each class. However, it does not tell which example specifically satisfies which condition. Testing feasible combinations by inspection would require extensive trial and error, leading to an intractable process. Instead, we propose to formulate this search problem as a constraint programming (CP) model, permitting the use

of efficient out-of-the-shelf solvers for such models. The model we design covers the most general case where bagging is used to train the forest, and includes discretization strategies specifically designed to help the solution process. Note that, while we focus on CP, Mixed-Integer Linear Programming (MILP) could also be employed instead. However, having conducted experiments with both techniques, and as demonstrated in Appendix A, CP generally achieved better performance and permitted to handle bagging much more effectively.

For our mathematical formulation, we define three sets of decision variables. The first one assigns training examples to a corresponding class. The second assigns the training examples to the trees' leaves, and the third connects the attributes' values to the splits leading to their assigned leaf.

- $\forall k \in \{1..N\}, \forall c \in \mathcal{C}: z_{kc} \text{ is } 1 \text{ if training example } k \text{ is considered as part of class } c, \text{ else } 0.$
- $\forall t \in \mathcal{T}, \forall v \in \mathcal{V}_t^L, \forall k \in \{1..N\}, \forall c \in \mathcal{C}: y_{tvkc} \in \mathbb{Z}_+$ is the number of times training example k is classified by leaf v within tree t as class c.
- $\forall k \in \{1..N\}, \forall i \in \{1..M\}: x_{ki} \in \{0,1\}$ is the value of feature i for example k in the reconstruction.

To define the objective function, we will assume that a training example can only appear at most 7 times in any tree*. With the default parameters of scikit-learn, the probability of any example appearing more than 7 times in a tree is less than 10^{-4} . With this, we define $\mathcal{B} := \{0, \dots, 7\}$. We now define a binary variable to capture how many times an example is used:

• $\forall t \in \mathcal{T}, \forall k \in \{1..N\}, \forall b \in \mathcal{B}: q_{tkb} \text{ is } 1 \text{ if training example } k \text{ is used } b \text{ times in tree } t \text{ and } 0 \text{ otherwise}$

The constraints of our model are as follows.

One-hot encoding:

•
$$\forall k \in \{1..N\}, \forall w \in vects : \sum_{i \in w} x_{ki} = 1$$

Each example is assigned to exactly one class:

•
$$\forall k \in \{1..N\}$$
: $\sum_{c \in C} z_{kc} = 1$

If an example is not assigned a given class, it cannot be used as that class in any tree:

$$\begin{split} \bullet \ \forall k \in \{1..N\}, \forall c \in \mathcal{C}: \\ \text{if } z_{kc} = 0 \text{ then } \sum_{t \in \mathcal{T}, v \in \mathcal{V}_t^L} y_{tvkc} = 0 \end{split}$$

Each leaf must capture exactly the defined number of examples from each class:

•
$$\forall t \in \mathcal{T}, \forall v \in \mathcal{V}_t^L, \forall c \in \mathcal{C} : nb_{tvc} = \sum_{k \in \{1..N\}} y_{tvkc}$$

If an example is captured by a leaf, the associated conditions must be enforced on its features:

•
$$\forall t \in \mathcal{T}, \forall k \in \{1..N\}, \forall v \in \mathcal{V}_t^L :$$

if $\sum_{c \in \mathcal{C}} y_{tvkc} \geq 1$ then $\left(\bigwedge_{i \in \Phi_v} x_{ki} = 1 \right) \wedge \left(\bigwedge_{i \in \overline{\Phi_v}} x_{ki} = 0 \right)$

The number of times a sample is used in a tree is consistent:

•
$$\forall t \in \mathcal{T}, \forall b \in \mathcal{B}, \forall k \in \{1..N\} :$$

$$\sum_{v \in \mathcal{V}_{t}^{L}, c \in \mathcal{C}} y_{tvkc} = b \iff q_{tkb} = 1$$

We implemented this model using the OR-Tools CP-SAT solver (Perron & Didier), which requires extra variables and constraints to be introduced to model some of the above conditions. These details are presented in Appendix C.

Maximum log-likelihood objective. Since the above model could have many possible solutions when using bagging, we orient the search towards the solutions (datasets) that are the most likely. For a given tree t, let p_b be the probability that a sample k is chosen exactly b times to train that tree. By defining $p_{tkb}^q = p_b$ if $q_{tkb} = 1$ and $p_{tkb}^q = 1$ otherwise, we can calculate the probability that the samples were chosen for the tree according to the q_{tkb} variables as $\prod_{k \in \{1...N\}} \prod_{b \in \mathcal{B}} p_{tkb}^q$. Therefore, considering the whole RF, the probability of a given solution is:

$$\prod_{t \in \mathcal{T}} \prod_{k \in \{1..N\}} \prod_{b \in \mathcal{B}} p_{tkb}^q.$$

Maximizing this probability is equivalent to maximizing its logarithm; in other words, maximizing:

$$\sum_{t \in \mathcal{T}} \sum_{k \in \{1..N\}} \sum_{b \in \mathcal{B}} \log \left(p_{tkb}^q \right) = \sum_{t \in \mathcal{T}} \sum_{k \in \{1..N\}} \sum_{b \in \mathcal{B}} \log \left(p_b \right) q_{tkb}.$$

Model simplifications when bagging is deactivated. RFs can be trained using random subsets of features for each split

^{*}Moreover, if no feasible solution is found using such value, it is still possible to increase it and run the solver again.

but considering all the examples in each tree. In such situations without bagging, the CP model can be significantly simplified. Variables y_{tvkc} will become binary and sum up to 1 for each tree $t \in \mathcal{T}$ and each example $k \in \{1..N\}$, since each example will be used exactly once in each tree. Also, we know in advance how many examples are of each class $c \in \mathcal{C}$. Therefore, to match that data, we may fix the variables z_{kc} in advance. Finally, q_{tkb} are always fixed since every example is used exactly once in each tree. Thus, the objective function becomes constant and the problem reduces to the search of a feasible solution.

7. Experimental Study

Through extensive experimental analyses, we aim to evaluate the effectiveness and accuracy of the proposed reconstruction attack, named DRAFT (*Dataset Reconstruction Attack From Trained ensembles*). We first detail the experimental setup before discussing the results.

7.1. Experimental Setup

Datasets. We rely on three popular datasets for binary classification in our experiments. We discretize each dataset's numerical attributes, and one-hot encode the categorical ones. To keep a reasonably small number of features, we remove some attributes with the smallest support[†]. First, the COMPAS dataset (analyzed by Angwin et al. (2016)) gathers records about criminal offenders in the Broward County of Florida collected from 2013 and 2014, with the task being recidivism prediction. Our preprocessed version includes 7, 206 examples described by 15 binary attributes. Second, the UCI Adult Income dataset (Dua & Graff, 2017) contains data regarding the 1994 U.S. census to predict whether a person earns more than \$50K/year. After preprocessing, our dataset includes 48,842 examples and 20 binary features. Finally, we use the Default of Credit Card Client dataset (Yeh & hui Lien, 2009), to predict whether a person will default in payment (the next time they use their credit card). Our preprocessed version includes 29, 986 examples and 22 binary attributes.

Reconstruction error evaluation. To assess the attack's success, we first compute the Manhattan distance between each reconstructed and original example. The resulting distance matrix then instantiates a minimum weight matching in bipartite graphs, also known as linear sum assignment problem, which we solve using the Scipy (Virtanen et al., 2020) Python library. Once the datasets are aligned, we then measure the proportion of binary attributes that differ between both.

Random reconstruction baseline. As mentioned in Section 3, reconstruction attacks rarely target reconstructing an entire training set, and none of them apply to our setup (i.e., leveraging an RF to rebuild its complete training set). We then consider a baseline adversary with the same knowledge as ours (in particular, the number of examples N, the different attributes M including their one-hot encoding vects) except for the RF itself. The adversary then randomly guesses each attribute of each example, remaining consistent with the one-hot encoding information. The reconstruction error is finally assessed, as described in the previous paragraph. We average such computation over 100 random runs and report the average value. By comparing this baseline with the performances of our approach, one can then quantify how much additional information can be extracted from the RF.

Target RFs. To train our target models (*i.e.*, the RFs from which we attempt to reconstruct the training data), we use the popular implementation provided by the scikit-learn library. For each dataset, we learn RFs with varying parameters. More precisely, we use a number of trees $|\mathcal{T}| \in \{1, 5, 10, 20, 30, 40, 50, 60, 70, 80, 90, 100\}$ with maximum depth $d_{max} \in \{\text{None}, 2, 3, 4, 5, 10\}$ (where None stands for no maximum depth constraint). For each experiment, we randomly sample 100 examples from the entire dataset to form a training set, and use the remaining ones as a test set to verify to what extent the models generalize. We repeat the experiment five times using different seeds for the random sampling, and report the average results and their standard deviation across the five runs.

Dataset reconstruction. The proposed CP models described in Section 6 are solved using the OR-Tools CP-SAT solver (Perron & Didier) (v9). Each model resolution is limited to a maximum of five hours of CPU time using 16 threads with up to 6 GB of RAM for each thread. Note, however, that while the CP models handling bagging often reached this time limit, they usually were able to find feasible solutions in a much shorter time. All experiments are run on a computing cluster over a set of homogeneous nodes using Intel Platinum 8260 Cascade Lake @ 2.4GHz CPU.

All the material (source code and data sets) needed to reproduce our experiments is accessible at https://github.com/vidalt/DRAFT under a MIT license.

7.2. Results

The results of our experiments are reported in Figure 2 for all three datasets, with or without the use of bagging to train the target RFs. More precisely, we plot the average reconstruction error as a function of the number of trees $|\mathcal{T}|$, for several values of the trees' maximum depth d_{max} . We observe several trends that are consistent across all three datasets. In all cases, as expected, increasing the trees'

[†]Our binarized versions of these datasets are available in the supplementary material and will be available on our online repository upon publication.

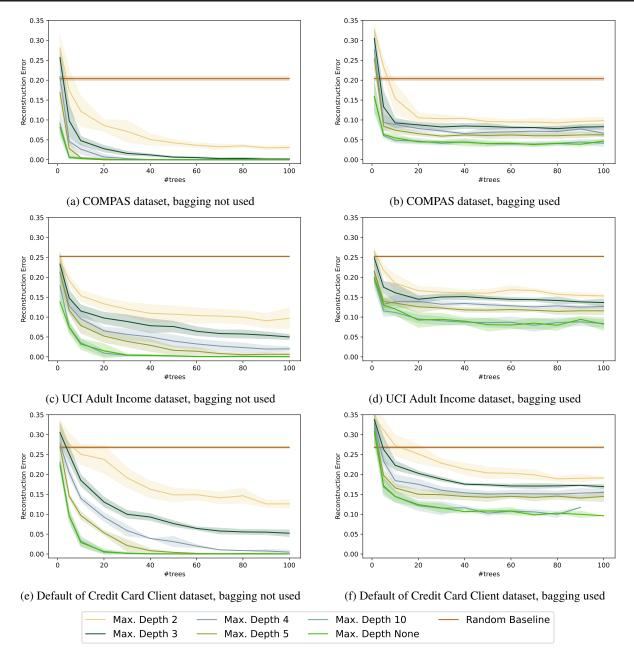


Figure 2: Average reconstruction error as a function of the number of trees $|\mathcal{T}|$ within the target forest \mathcal{T} , for different maximum depth values d_{max} and for the random baseline.

depth or the number of trees in the forest decreases the reconstruction error as it provides more information regarding the training data. When bagging is not used to train the RFs, the reconstruction error reaches 0 in all cases for the deepest forests (recall that the default parameters of the scikit-learn library is no maximum depth constraint). This is not the case when using bagging. In such cases, the reconstruction error reaches a threshold and stops improving even for larger forests. In Appendix B, we further

investigate the effect of bagging on protecting the training data against reconstruction attacks and conduct additional experiments. Our main finding is that this performance drop precisely comes from the difficulty of guessing how many times each example went through each tree: bagging intrinsically provides a form of protection regarding the training data. This is consistent with theoretical results stating that bagging provides (weak) differential privacy guarantees (Liu et al., 2021b).

Table 2: Average run time and number of runs for which the solver did not come up with a feasible solution (**#Runs**), for a fixed number of trees $|\mathcal{T}| = 100$ (default value).

	Max.	No Bag	Bagging	
	Depth	Avg. T (s)	#Runs	#Runs
	2	9.5	0	0
S	3	36.5	0	0
IPA	4	45.7	0	0
COMPAS	5	70.0	0	0
\mathbf{c}	10	110.9	0	0
	None	100.8	0	0
	2	20.2	0	0
	3	81.5	0	0
ult	4	1943.5	0	0
Adult	5	1290.7	0	0
	10	346.4	0	1/5
	None	196.3	0	1/5
it	2	35.5	0	0
ed	3	300.8	1/5	0
ū	4	6040.0	2/5	0
ult	5	1358.5	0	0
Default Credit	10	382.8	0	0
Ď	None	165.0	0	4/5

We report in Tables 2 and 3 (respectively for a fixed number of trees $|\mathcal{T}| = 100$ and no fixed maximum depth, both corresponding to scikit-learn's default values) the average run times for the reconstruction model without bagging, along with the number of times (#Runs) the solver was unable to find a feasible solution before timeout. When bagging is used, most runs attain the time limit and return a solution but cannot prove optimality. Run times in this context are not informative, so we only report the number of times the solver did not find any feasible solution before the time limit. Note that the few runs that did not produce a feasible solution are excluded from Figure 2. We observe from Table 2 that the formulation without bagging efficiently handles the problems that are under-constrained (shallow trees) or over-constrained (deep trees). Intermediate cases seem to require more computational effort, and in a few cases, the solver did not find a feasible solution. When using bagging, the size of the models seems to matter the most, as the solver only failed to find feasible solutions with the deepest forests. The same observation holds from Table 3, as the only runs for which the solver did not find a feasible solution are those with the largest numbers of trees. When not using bagging, the solution times scale approximately linearly with the number of trees.

As discussed in Section 3, most works in the reconstruction attacks literature only target reconstructing part of the dataset attributes (generally, a single one), assuming the others are publicly known. In the Appendix D, we perform complementary experiments on such partial reconstruction.

Table 3: Average run time and number of runs for which the solver did not come up with a feasible solution (**#Runs**), for no maximum depth constraint (default value).

	$ \mathcal{T} $	No Bag	Bagging	
	/	Avg. T (s)	#Runs	#Runs
COMPAS	1	0.7	0	0
	10	8.4	0	0
	30	39.8	0	0
	50	53.0	0	0
	80	89.7	0	0
	100	100.8	0	0
Adult	1	0.8	0	0
	10	74.2	0	0
	30	84.9	0	0
	50	85.1	0	0
	80	119.9	0	0
	100	196.3	0	1/5
it	1	0.9	0	0
Default Credit	10	129.7	0	0
	30	47.7	0	0
	50	66.2	0	2/5
	80	161.3	0	4/5
	100	165.0	0	4/5

The results show that our approach successfully leverages knowledge of part of the dataset attributes, which results in lower error rates for the other ones.

8. Discussion and Conclusions

This study has shown that the structure of a trained RF can be exploited to reconstruct most (if not all) of its training data. It introduced an attack leveraging mathematical programming tools to encode the structure of an RF and rely on a general-purpose CP solver to find the most likely reconstructions of the training data. Due to the high redundancy of RFs built using off-the-shelf ML libraries along with their default parameters, the resulting problem is often strongly constrained, resulting in a high reconstruction rate. While theoretical \mathcal{NP} -completeness theorems indicate that such an attack may not be computationally tractable at scale, the tremendous progress in CP/MILP solvers has made it practical to solve larger and larger problems over time. Therefore, it may just be a question of time until data breaches happen for large datasets.

The fact that the proposed framework is based on mathematical programming techniques opens the door to many promising research perspectives. For instance, the approach could be extended to handle other types of attributes (numerical, categorical) without the need for feature binarization. Performance improvements could also be achieved through different problem reformulations or additional valid inequalities. Notably, one could leverage the information gain

criterion used to select the splits while building the decision tree to eliminate combinations of attributes' values leading to different splits.

Our framework can also be used as a building block for other types of inference attacks, such as membership inference or property inference. Furthermore, we considered canonical RFs trained without privacy-preserving techniques, representing most of what popular libraries do by default. Investigating the effectiveness of common privacy-preserving mechanisms, such as the widely used differential privacy (Dwork et al., 2014), would bring additional insights. Though this may lead to difficult models, the proposed CP (or MILP) formulations could be extended to infer the noise added by the protection mechanisms on the released per-node counts (Fletcher & Islam, 2019; Dinur & Nissim, 2003). Finally, another interesting direction is to apply the proposed methodology to other types of ensembles and ML models.

Impact Statement

ML models are commonly trained using large amounts of data, often including personal or private information. The flourishing literature on inference attacks against ML models showed that models might jeopardize their training data even when accessed in a black-box manner (*i.e.*, through a prediction API). Furthermore, transparency requirements encourage practitioners to either provide additional explanations for their model's decisions or to entirely release such models, potentially opening up to new attacks.

In this study, we have demonstrated that the structure of a trained RF can be leveraged to reconstruct most (if not all) of its training data. Importantly, our proposed method only leverages the information provided by popular libraries such as scikit-learn. While NP-harness theorems and scalability issues limit the current applicability of our approach, our results already demonstrate its effectiveness on datasets of practical significance. These findings underscore a critical vulnerability inherent to widely adopted ensemble methods, warranting attention and mitigation. The methods and experiments developed in this study have two main implications: (i) raising awareness against the privacy vulnerabilities of ensemble methods and (ii) providing promising research paths to stress test privacy-preserving mechanisms, aiming to protect such models before releasing them.

References

Aalmoes, J., Duddu, V., and Boutet, A. Dikaios: Privacy auditing of algorithmic fairness via attribute inference attacks. *arXiv preprint arXiv:2202.02242*, 2022.

Angwin, J., Larson, J., Mattu, S., and Kirchner, L. Machine

bias: There's software used across the country to predict future criminals. and it's biased against blacks. propublica (2016). *ProPublica*, *May*, 23, 2016.

Aziz, H., Cseh, Á., Dickerson, J. P., and McElfresh, D. C. Optimal kidney exchange with immunosuppressants. In Thirty-Fifth AAAI Conference on Artificial Intelligence, AAAI 2021, Thirty-Third Conference on Innovative Applications of Artificial Intelligence, IAAI 2021, The Eleventh Symposium on Educational Advances in Artificial Intelligence, EAAI 2021, Virtual Event, February 2-9, 2021, pp. 21–29. AAAI Press, 2021. doi: 10.1609/AAAI.V35I1. 16073. URL https://doi.org/10.1609/aaai.v35i1.16073.

Carlini, N., Chien, S., Nasr, M., Song, S., Terzis, A., and Tramèr, F. Membership inference attacks from first principles. In *43rd IEEE Symposium on Security and Privacy, SP 2022, San Francisco, CA, USA, May 22-26, 2022*, pp. 1897–1914. IEEE, 2022. doi: 10.1109/SP46214.2022.9833649. URL https://doi.org/10.1109/SP46214.2022.9833649.

Cristofaro, E. D. An overview of privacy in machine learning. *CoRR*, abs/2005.08679, 2020. URL https://arxiv.org/abs/2005.08679.

Dinur, I. and Nissim, K. Revealing information while preserving privacy. In Neven, F., Beeri, C., and Milo, T. (eds.), *Proceedings of the Twenty-Second ACM SIGACT-SIGMOD-SIGART Symposium on Principles of Database Systems, June 9-12, 2003, San Diego, CA, USA*, pp. 202–210. ACM, 2003. doi: 10.1145/773153.773173. URL https://doi.org/10.1145/773153.773173.

Dua, D. and Graff, C. UCI machine learning repository, 2017. URL http://archive.ics.uci.edu/ml.

Dwork, C., McSherry, F., and Talwar, K. The price of privacy and the limits of lp decoding. In *Proceedings of the Thirty-Ninth Annual ACM Symposium on Theory of Computing*, STOC '07, pp. 85–94, New York, NY, USA, 2007. Association for Computing Machinery. ISBN 9781595936318. doi: 10.1145/1250790.1250804. URL https://doi.org/10.1145/1250790.1250804.

Dwork, C., Roth, A., et al. The algorithmic foundations of differential privacy. *Foundations and Trends® in Theoretical Computer Science*, 9(3–4):211–407, 2014.

Dwork, C., Smith, A., Steinke, T., and Ullman, J. Exposed! a survey of attacks on private data. *Annual Review of Statistics and Its Application*, 4(1):61–84, 2017. doi: 10.1146/annurev-statistics-060116-054123. URL https://doi.org/10.1146/annurev-statistics-060116-054123.

- Ferry, J., Aïvodji, U., Gambs, S., Huguet, M.-J., and Siala, M. Exploiting fairness to enhance sensitive attributes reconstruction. In *First IEEE Conference on Secure and Trustworthy Machine Learning*, 2023. URL https://openreview.net/forum?id=toVr0HLaFz0.
- Ferry, J., Aïvodji, U., Gambs, S., Huguet, M.-J., and Siala, M. Probabilistic Dataset Reconstruction from Interpretable Models. In 2nd IEEE Conference on Secure and Trustworthy Machine Learning, Toronto, Canada, April 2024. URL https://hal.science/hal-04189566.
- Fletcher, S. and Islam, M. Z. Decision tree classification with differential privacy: A survey. *ACM Comput. Surv.*, 52(4), aug 2019. ISSN 0360-0300. doi: 10.1145/3337064. URL https://doi.org/10.1145/3337064.
- Fredrikson, M., Lantz, E., Jha, S., Lin, S. M., Page, D., and Ristenpart, T. Privacy in pharmacogenetics: An end-to-end case study of personalized warfarin dosing. In Fu, K. and Jung, J. (eds.), *Proceedings of the 23rd USENIX Security Symposium, San Diego, CA, USA, August 20-22, 2014*, pp. 17–32. USENIX Association, 2014. URL https://www.usenix.org/conference/usenixsecurity14/technical-sessions/presentation/fredrikson_matthew.
- Fredrikson, M., Jha, S., and Ristenpart, T. Model inversion attacks that exploit confidence information and basic countermeasures. In Ray, I., Li, N., and Kruegel, C. (eds.), *Proceedings of the 22nd ACM SIGSAC Conference on Computer and Communications Security, Denver, CO, USA, October 12-16, 2015*, pp. 1322–1333. ACM, 2015. doi: 10.1145/2810103.2813677. URL https://doi.org/10.1145/2810103.2813677.
- Gambs, S., Gmati, A., and Hurfin, M. Reconstruction attack through classifier analysis. In Cuppens-Boulahia, N., Cuppens, F., and García-Alfaro, J. (eds.), *Data and Applications Security and Privacy XXVI 26th Annual IFIP WG 11.3 Conference, DBSec 2012, Paris, France, July 11-13,2012. Proceedings*, volume 7371 of *Lecture Notes in Computer Science*, pp. 274–281. Springer, 2012. doi: 10.1007/978-3-642-31540-4_21. URL https://doi.org/10.1007/978-3-642-31540-4_21.
- Gurobi Optimization, LLC. Gurobi Optimizer Reference Manual, 2023. URL https://www.gurobi.com.
- Hamman, F., Chen, J., and Dutta, S. Can querying for bias leak protected attributes? achieving privacy with smooth sensitivity. In *NeurIPS 2022 Workshop on Algorithmic Fairness through the Lens of Causality and Privacy*, 2022.
- Hu, H. and Lan, C. Inference attack and defense on the distributed private fair learning framework. In *The AAAI*

- Workshop on Privacy-Preserving Artificial Intelligence, 2020.
- Liu, B., Ding, M., Shaham, S., Rahayu, W., Farokhi, F., and Lin, Z. When machine learning meets privacy: A survey and outlook. *ACM Computing Surveys (CSUR)*, 54(2): 1–36, 2021a.
- Liu, H., Jia, J., and Gong, N. Z. On the intrinsic differential privacy of bagging. In Zhou, Z. (ed.), *Proceedings of the Thirtieth International Joint Conference on Artificial Intelligence, IJCAI 2021, Virtual Event / Montreal, Canada, 19-27 August 2021*, pp. 2730–2736. ijcai.org, 2021b. doi: 10.24963/IJCAI.2021/376. URL https://doi.org/10.24963/ijcai.2021/376.
- Parmentier, A. and Vidal, T. Optimal counterfactual explanations in tree ensembles. In *International Conference on Machine Learning*, pp. 8422–8431. PMLR, 2021.
- Pedregosa, F., Varoquaux, G., Gramfort, A., Michel, V.,
 Thirion, B., Grisel, O., Blondel, M., Prettenhofer, P.,
 Weiss, R., Dubourg, V., Vanderplas, J., Passos, A., Cournapeau, D., Brucher, M., Perrot, M., and Duchesnay, E.
 Scikit-learn: Machine learning in Python. *Journal of Machine Learning Research*, 12:2825–2830, 2011.
- Perron, L. and Didier, F. CP-SAT. URL https: //developers.google.com/optimization/ cp/cp_solver/.
- Phong, L. T., Aono, Y., Hayashi, T., Wang, L., and Moriai, S. Privacy-preserving deep learning: Revisited and enhanced. In Batten, L., Kim, D. S., Zhang, X., and Li, G. (eds.), Applications and Techniques in Information Security 8th International Conference, ATIS 2017, Auckland, New Zealand, July 6-7, 2017, Proceedings, volume 719 of Communications in Computer and Information Science, pp. 100–110. Springer, 2017. doi: 10.1007/978-981-10-5421-1_9. URL https://doi.org/10.1007/978-981-10-5421-1_9.
- Rigaki, M. and Garcia, S. A survey of privacy attacks in machine learning. *CoRR*, abs/2007.07646, 2020. URL https://arxiv.org/abs/2007.07646.
- Rossi, F., Van Beek, P., and Walsh, T. Constraint programming. *Foundations of Artificial Intelligence*, 3:181–211, 2008.
- Salem, A., Bhattacharya, A., Backes, M., Fritz, M., and Zhang, Y. Updates-leak: Data set inference and reconstruction attacks in online learning. In Capkun, S. and Roesner, F. (eds.), 29th USENIX Security Symposium, USENIX Security 2020, August 12-14, 2020, pp. 1291–1308. USENIX Association, 2020. URL https://www.usenix.org/conference/usenixsecurity20/presentation/salem.

- Shokri, R., Stronati, M., Song, C., and Shmatikov, V. Membership inference attacks against machine learning models. In 2017 IEEE Symposium on Security and Privacy, SP 2017, San Jose, CA, USA, May 22-26, 2017, pp. 3–18. IEEE Computer Society, 2017. doi: 10.1109/SP.2017.41. URL https://doi.org/10.1109/SP.2017.41.
- Virtanen, P., Gommers, R., Oliphant, T. E., Haberland, M., Reddy, T., Cournapeau, D., Burovski, E., Peterson, P., Weckesser, W., Bright, J., van der Walt, S. J., Brett, M., Wilson, J., Millman, K. J., Mayorov, N., Nelson, A. R. J., Jones, E., Kern, R., Larson, E., Carey, C. J., Polat, İ., Feng, Y., Moore, E. W., VanderPlas, J., Laxalde, D., Perktold, J., Cimrman, R., Henriksen, I., Quintero, E. A., Harris, C. R., Archibald, A. M., Ribeiro, A. H., Pedregosa, F., van Mulbregt, P., and SciPy 1.0 Contributors. SciPy 1.0: Fundamental Algorithms for Scientific Computing in Python. *Nature Methods*, 17:261–272, 2020. doi: 10.1038/s41592-019-0686-2.
- Yeh, I.-C. and hui Lien, C. The comparisons of data mining techniques for the predictive accuracy of probability of default of credit card clients. *Expert Systems with Applications*, 36(2, Part 1):2473–2480, 2009. ISSN 0957-4174. doi: 10.1016/j.eswa.2007.12.020.
- Zhou, Z.-H. Ensemble Methods: Foundations and Algorithms. Chapman & Hall/CRC, 1st edition, 2012. ISBN 1439830037.

A. Mixed-Integer Linear Programming Formulation

We show how the reconstruction problem can be alternatively formulated as a Mixed-Integer Linear Program (MILP), permitting the use of alternative solution algorithms. In a MILP, all variables can be continuous or integers, but all constraints and the (optional) objective function must be linear in the decision variables. This restriction is not imposed in Constraint Programming (CP). Consequently, we must *linearize* some of the expressions required to model our reconstruction problem using additional variables. We describe the MILP formulation for the scenario where bagging is not used to train the target random forests, before performing some empirical evaluation of its performance.

A.1. Model Formulation (Without Bagging)

We present here a MILP model for the DRP. Our MILP model for reconstructing the training set of a given random forest extends the OCEAN framework (Parmentier & Vidal, 2021), which was proposed to generate optimal counterfactual explanations for tree ensembles. In a nutshell, OCEAN leverages MILP to encode the structure of the trees within the forest, and aims at finding an example as close as possible from a query example \mathbf{x}_k but with a different classification. Rather than determining the attributes' vector of a single example (the generated counterfactual), we aim to reconstruct the features' vector of all the N training examples simultaneously.

We now introduce some additional notation. For each tree $t \in \mathcal{T}$, we define \mathcal{D}_t as the set of all the depths reached in t, and $\forall d \in \mathcal{D}_t$, \mathcal{V}_{td}^I is the set of internal nodes at depth d in t. As mentioned in Section 6, without bagging, one can fix in advance the set of decisions z_{kc} (i.e., if an example k is from class c). Let $Z_c = \{k \in \{1..N\} : z_{kc} = 1\}$ be the set of indices of examples belonging to class c, and \mathcal{V}_{ti}^I be the set of nodes within tree t splitting on feature t. W.l.o.g., we assume that the indices in Z_c are consecutive.

We first define decision variables that will model the path of each example through each tree:

- $\forall t \in \mathcal{T}, \forall d \in \mathcal{D}_t, \forall k \in \{1..N\} : \lambda_{tdk} \in \{0,1\}$ takes value 1 if example k takes the left path at depth d of the tree t, and 0 otherwise. The value is free if the path doesn't go this deep.
- $\forall t \in \mathcal{T}, \forall v \in \mathcal{V}_t^I \bigcup \mathcal{V}_t^L, \forall k \in \{1..N\}: y_{tvk} \in [0;1]$ takes value 1 if example k reaches node v of the tree t, 0 otherwise (note that the integrality is forced by the previous variables)
- $\forall k \in \{1..N\}, \forall i \in \{1..M\}: x_{ki} \in \{0,1\}$ is the value of feature i for example k in the reconstruction

First, the following constraints correspond to the one-hot encoding of the features:

$$\sum_{i \in w} x_{ki} = 1$$
 $\forall k \in \{1..N\}, \forall w \in vects$

We then use the following constraints to model the flow of the examples through the trees:

$$y_{t1k} = 1 \qquad \forall t \in \mathcal{T}, \forall k \in \{1..N\} \qquad (1)$$

$$y_{tvk} = y_{tl(v)k} + y_{tr(v)k} \qquad \forall t \in \mathcal{T}, \forall k \in \{1..N\} \qquad (2)$$

$$\sum_{v \in \mathcal{V}_{td}^{I}} y_{tl(v)k} \leq \lambda_{tdk} \qquad \forall t \in \mathcal{T}, \forall d \in \mathcal{D}_{t}, \forall k \in \{1..N\} \qquad (3)$$

$$\sum_{v \in \mathcal{V}_{td}^{I}} y_{tr(v)k} \leq 1 - \lambda_{tdk} \qquad \forall t \in \mathcal{T}, \forall d \in \mathcal{D}_{t}, \forall k \in \{1..N\} \qquad (4)$$

In a nutshell, because we consider the case without the use of bagging, each example has one associated unit of flow at the root of each tree. This flow is encoded by continuous variables (which are easier to handle for the solver than integer/binary ones). All the flow is then directed through the tree, by going either left or right at each split node, until it reaches a leaf.

We then link these flows to the values taken by the features of the examples through the following constraints:

$$x_{ki} \leq 1 - y_{tl(v)k} \qquad \forall k \in \{1..N\}, \forall i \in \{1..M\}, \forall t \in \mathcal{T}, \forall v \in \mathcal{V}_{ti}^{I} \quad (5)$$
$$y_{tr(v)k} \leq x_{ki} \qquad \forall k \in \{1..N\}, \forall i \in \{1..M\}, \forall t \in \mathcal{T}, \forall v \in \mathcal{V}_{ti}^{I} \quad (6)$$

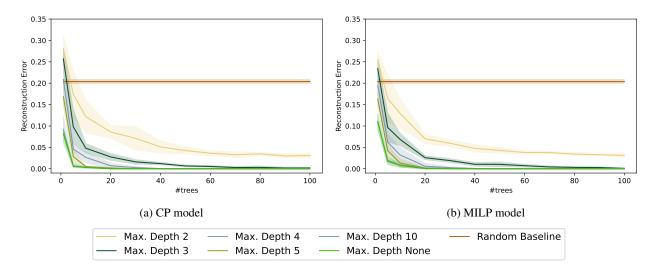


Figure 3: Average reconstruction error as a function of the number of trees $|\mathcal{T}|$ within the attacked forest \mathcal{T} , for different maximum depth values d_{max} and for the random baseline. For the experiments on the COMPAS dataset, not using bagging, we report the results obtained using either the CP model (Section 6) or the MILP one (Section A.1).

Finally, we connect these flows to the support of each node within the trees (recall that because we consider the case without bagging, z_{kc} is a prefixed constant, and hence the computation is linear in the decision variables y_{tvk}):

$$nb_{tvc} = \sum_{k \in \{1..N\}} y_{tvk} z_{kc}, \qquad \forall t \in \mathcal{T}, \forall v \in \mathcal{V}_t^I \bigcup \mathcal{V}_t^L, \forall c \in \mathcal{C}$$
 (7)

Note that we additionally use the following constraints for symmetry breaking in each class:

$$\sum_{i \in \{1..M\}} 2^{i-1} x_{ki} \le \sum_{i \in \{1..M\}} 2^{i-1} x_{(k+1)i}$$
 $\forall c \in \mathcal{C}, \forall k \in Z_c \setminus \{\ell_c\}$ (8)

where ℓ_c is the last index in Z_c .

In the next subsection, we empirically evaluate our proposed MILP model and compare it to the CP formulation introduced in the main paper. Note that extending the proposed MILP to handle bootstrap sampling is possible, but the number of required variables increases prohibitively in order to preserve linearity, limiting the scalability of the approach.

A.2. Empirical Evaluation

We run the reconstruction experiments on the COMPAS dataset without bagging as described in Section 7.1, using our MILP formulation, and compare the results with those obtained using our CP model (which are reported in Section 7.2). The MILP models are solved using the Gurobi solver (Gurobi Optimization, LLC, 2023) through its Python binding[‡], all the other experimental parameters remaining unchanged.

The results are reported in Figure 3, and their run times are compared in Table 4. Note that the results for the CP model are those presented in Figure 2a, repeated here to ease comparison. Comparing the different curves (which correspond to different maximum depth constraints) between Figures 3a and 3b, we see that both approaches successfully solve the dataset reconstruction problem on COMPAS without the use of bagging to train the target random forests. Intuitively, the two feasibility models encode the same information, and define the same set of feasible reconstructions. Because they use different techniques to represent and explore it, they may end up with different reconstructions, but there is no *a priori* reason for one to outperform the other systematically, and as observed in our experiments, their reconstruction performances are generally similar.

[†]https://pypi.org/project/gurobipy/

Table 4: Reconstruction times for the experiments on the COMPAS dataset, without the use of bagging to train the target random forests. For both the CP and the MILP models, we consider all the measured runtimes (*i.e.*, for the 5 seeds and the 12 different numbers of trees within the forests) for a given maximum depth constraint. We report their average value, along with the standard deviation, the minimum time and the maximum one.

Method	Reconstruction Times (s)			
Method	Avg	Std	Min	Max
СР	4.7	3.8	0.1	17.0
MILP	5.4	6.1	0.1	31.2
CP	14.1	12.9	0.1	48.4
MILP	10.3	21.9	0.2	162.5
CP	25.2	18.9	0.2	58.9
MILP	24.7	52.6	0.2	302.7
CP	34.3	23.4	0.3	85.8
MILP	26.4	60.4	0.3	418.6
СР	53.7	39.2	0.5	160.6
MILP	77.6	312.7	2.6	2471.2
СР	49.7	35.5	0.6	142.0
MILP	188.3	791.2	3.3	4521.8
	MILP CP MILP CP MILP CP MILP CP MILP CP CP	CP 4.7 MILP 5.4 CP 14.1 MILP 10.3 CP 25.2 MILP 24.7 CP 34.3 MILP 26.4 CP 53.7 MILP 77.6 CP 49.7	CP 4.7 3.8 MILP 5.4 6.1 CP 14.1 12.9 MILP 10.3 21.9 CP 25.2 18.9 MILP 24.7 52.6 CP 34.3 23.4 MILP 26.4 60.4 CP 53.7 39.2 MILP 77.6 312.7 CP 49.7 35.5	CP 4.7 3.8 0.1 MILP 5.4 6.1 0.1 CP 14.1 12.9 0.1 MILP 10.3 21.9 0.2 CP 25.2 18.9 0.2 MILP 24.7 52.6 0.2 CP 34.3 23.4 0.3 MILP 26.4 60.4 0.3 CP 53.7 39.2 0.5 MILP 77.6 312.7 2.6 CP 49.7 35.5 0.6

Nevertheless, Table 4 highlights significant solution-time differences between the CP and MILP approaches. The solution times of both approaches are of the same order of magnitude for shallow trees. However, as the depth of the trees grows, the solution time increases more quickly with the MILP than with the CP model. For instance, on average, the MILP formulation requires over three times more CPU time than the CP one when no maximum depth constraint is set. More importantly, the solution times are considerably less stable when using the MILP, resulting in larger maximum run times. In the most extreme case, the MILP exceeds 75 minutes, contrasting sharply with the CP model's consistently modest durations, never surpassing three minutes. As discussed in the previous subsection, the MILP is also less prone to be extended to the setup where bagging is used to train the target random forests. These observations led us to rely on the CP model in the main paper.

B. The Impact of Bagging on Data Protection

Our results (reported in Section 7) show that if bagging is not used, then all of the data can be recovered with just a few trees in the RF. However, with bagging, the CP model from Section 6 can recover around 90-95% of the data, even with many trees. In this appendix, we present experiments designed to understand why we could not recover 100% of the data with bagging.

One of the complicating aspects of bagging is that the knowledge of how many times a sample has been classified within a given leaf v of a given tree t is lost. With this in mind, we posed the following question:

• Considering the CP model from Section 6, if we know in advance the values of y_{tvkc} (that is, how many times sample k is classified within a given leaf v of tree t as part of class c) how much reduction can be observed in the reconstruction error?

Note that, if the values of y_{tvkc} are given, then the values of z_{kc} and q_{tkb} can be deducted. So the only remaining issue is to determine the x_{ki} values and the only constraints that need to be enforced on those are the one-hot encoding constraints and the *leaf-consistency* constraints:

•
$$\forall t \in \mathcal{T}, \forall k \in \{1..N\}, \forall v \in \mathcal{V}_t^L : \text{if } \sum_{c \in \mathcal{C}} y_{tvkc} \geq 1 \text{ then } \left(\bigwedge_{i \in \Phi_v} x_{ki} = 1 \right) \land \left(\bigwedge_{i \in \overline{\Phi_v}} x_{ki} = 0 \right)$$

Let $\phi^y_{tk} := \left\{v \in \mathcal{V}^L_t : \sum_{c \in \mathcal{C}} y_{tvkc} \geq 1\right\}$ be the (possibly empty) set of leaves of tree t for which example k has been used.

While the leaf-consistency constraints fix all attributes i in $\Phi_v \cup \overline{\Phi_v}$ for $v \in \phi^y_{tk}$, any feature that does not appear in any such sets (call them *free attributes*) can be arbitrarily set without changing the likelihood of the solution. And so, the fact that a free attribute is guessed correctly can be attributed to luck and should not be seen as a positive aspect of the CP model.

Formally, the fixed attributes for example $k \in \{1..N\}$ are

$$\mathcal{F}_k := \bigcup_{t \in \mathcal{T}} \bigcup_{v \in \phi_{tk}^y} \left(\Phi_v \cup \overline{\Phi_v} \right)$$

and the free attributes are $\bar{\mathcal{F}}_k := \{1..M\} \setminus \mathcal{F}_k$.

Let $\{\mathbf{x}_k; c_k\}_{k=1}^N$ be the training set which was used to train the random forest (and which we are trying to recover). With this we define x_k^y as follows:

$$x_{ki}^{y} := \begin{cases} 1, & \text{if } i \in \mathcal{F}_{k} \cap \Phi_{v} \text{ for some } t \in \mathcal{T}, v \in \phi_{tk}^{y} \\ 0, & \text{if } i \in \mathcal{F}_{k} \cap \overline{\Phi_{v}} \text{ for some } t \in \mathcal{T}, v \in \phi_{tk}^{y} \\ 1 - \mathbf{x}_{ki}, & \text{otherwise} \end{cases}$$

 x_k^y can be thought of as the solution that is consistent with the y variables on all fixed attributes and incorrectly guesses the values of all free attributes, so the worst possible solution that is consistent with y.

Our benchmark experiment can now be described as follows:

- Run the CP model of Section 6 with $x_{ki} = \mathbf{x}_{ki}$ and $z_{kc_k} = 1$ for all $k \in \{1..N\}, i \in \{1..M\}$.
- Obtain from the solution of such model the values of the y_{tvkc} variables, for all $t \in \mathcal{T}, v \in \mathcal{V}_t^L, k \in \{1..N\}, c \in \mathcal{C}$.
- Output the set of solutions $\{x_k^y\}_{k=1}^N$.

Intuitively, we get the best possible guess for the y_{tvkc} variables by solving the maximum likelihood problem when the training set is given. Subsequently, we get the worst possible solution that is consistent with that guess. It is worth noting that the knowledge of the training set is used in an advantageous way only to obtain the best possible guess for the y_{tvkc} variables.

The results of the benchmark experiments for the three considered datasets are shown in Figures 4b, 4d and 4f. The results without bagging are also repeated in Figures 4a, 4c and 4e (from Figures 2a, 2c and 2e) for reference and easy comparison.

The results show that, if one can correctly guess the y_{tvkc} variables, one can get much closer to recovering 100% of the data, as in the situation without bagging. Accordingly, the key difficulty in recovering the data is guessing which examples were used in each tree. This corroborates the fact that bagging can help prevent data reconstruction. It also answers the question posed at the beginning of this section. Note that bagging was theoretically shown to intrinsically provide some differential privacy guarantees (Liu et al., 2021b), which is consistent with our findings.

It is also interesting to note that the number of trees needed to recover the data without bagging seems to be lower than in the benchmark runs, except for very shallow trees. This makes sense since, without bagging, every tree t provides some information about every example k via the sets ϕ_{tk}^y , while this is not true with bagging.

One can observe another surprising trend when comparing the curves corresponding to shallow trees (e.g., maximum depth of 2). Indeed, without bagging, the reconstruction error decreases until a certain value and remains more or less constant, even when increasing the number of trees further. This does not happen in the benchmark runs, and even with very shallow trees, the reconstruction error (which in this experiment is the worst we can expect) converges close to 0. In fact, a large number of trees trained with bagging seems to provide more information (with the knowledge of the values of y_{tvkc}) than

the same number of trees trained without bagging. An explanation for this behavior could lie in the trees' intrinsic diversity and in the fact that each of them contains more information about some training samples, namely those that appeared several times in their training data.

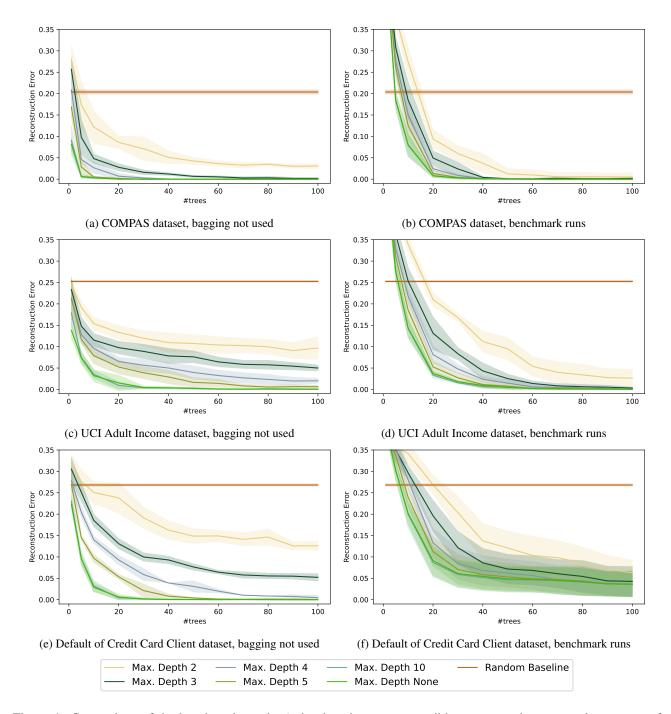


Figure 4: Comparison of the benchmark results (using bagging, worst possible reconstruction error using our set of constraints if the number of occurrences of each example within each tree are known) with the "no-bagging" ones

C. Implementation details for the CP model

As mentioned in Section 6, in order to implement the CP model using the OR-Tools CP-SAT solver, some other variables and constraints are needed due to the specificities of the solution software. We discuss these technical aspects in this appendix.

First, CP-SAT only allows implication constraints with a literal being the cause of the implication. Therefore, we had to rely on auxiliary binary variables:

• For all $t \in \mathcal{T}$, $v \in \mathcal{V}_t^L$, $k \in \{1..N\}$: w_{tvk} is 1 if example k is classified by leaf v of tree t; 0 otherwise.

Second, the relationship between the q_{tkb} and y_{tvkc} also cannot be enforced directly. It can only be done via another set of auxiliary variables:

• $\eta_{tk} \in \mathbb{Z}_+$ represents the number of times example k is used in tree t

To model the relationship between w and y, we add the constraints:

• if
$$w_{tvk} = 0$$
 then $y_{tvkc} = 0, \forall t \in \mathcal{T}, v \in \mathcal{V}_t^L, k \in \{1..N\}, c \in \mathcal{C}$

• if
$$w_{tvk} = 1$$
 then $\sum_{c \in \mathcal{C}} y_{tvkc} \ge 1, \forall t \in \mathcal{T}, v \in \mathcal{V}_t^L, k \in \{1..N\}$

These are explicitly added in CP-SAT using the OnlyEnforceIf function that allows a linear constraint only to be enforced if a boolean variable is True.

With these variables, the constraints that were presented before as

if
$$\sum_{c \in \mathcal{C}} y_{tvkc} \ge 1$$
 then $\left(\bigwedge_{i \in \Phi_v} x_{ki} = 1 \right) \land \left(\bigwedge_{i \in \overline{\Phi_v}} x_{ki} = 0 \right)$

will now be implemented as:

•
$$\forall t \in \mathcal{T}, \forall k \in \{1..N\}, \forall v \in \mathcal{V}_t^L : \text{if } w_{tvk} = 1 \text{ then } \left(\bigwedge_{i \in \Phi_v} x_{ki} = 1 \right) \land \left(\bigwedge_{i \in \overline{\Phi_v}} x_{ki} = 0 \right)$$

These also can be explicitly added in CP-SAT using the OnlyEnforceIf function.

To model the correct relationship between y_{tvkc} and η_{tk} variables, we add the constraints:

• For all
$$k \in \{1..N\}$$
, $t \in \mathcal{T}$: $\eta_{tk} = \sum_{c \in \mathcal{C}} \sum_{v \in \mathcal{V}^L} y_{tvkc}$

Now, the constraints

$$\sum_{v \in \mathcal{V}_t^L, c \in \mathcal{C}} y_{tvkc} = b \iff q_{tkb} = 1$$

can be implemented in CP-SAT using the constraints

• For all $t \in \mathcal{T}$, $k \in \{1..N\}$: AddMapDomain $(\eta_{tk}, [q_{tkb}]_{b \in \mathcal{B}})$

These constraints receive the integer variable η_{tk} and the vector of binary variables $[q_{tkb}]_{b\in\mathcal{B}}$ and enforce that $\eta_{tk}=b$ if and only if $q_{tkb}=1$.

D. Additional Experiments on Partial Reconstruction

In this appendix section, we perform complementary experiments on partial dataset reconstruction. More precisely, we consider the scenario where part of the training set attributes are known (for each training example). This scenario corresponds to the case where some of the attributes are publicly known, and the adversary's objective is only to retrieve the unknown (private) ones. As discussed in Section 3, this setup corresponds to most of the reconstruction attacks found in the literature, where many works only attempt to reconstruct a single private attribute with knowledge of all the remaining ones (Dinur & Nissim, 2003; Dwork et al., 2017).

For each of the three datasets considered in our experiments (introduced in Section 7.1), we vary the number of known attributes between 0 and M-1. The former case corresponds to the setup studied in Section 7 (in which the adversary reconstructs the whole dataset), while in the latter case, only one attribute is unknown. Between these two situations, our objective is also to characterize whether the knowledge of a number of attributes helps reconstruct the others, and to what extent. Note that because binary attributes that are a one-hot encoding of the same original feature are not independent from each other, knowledge of one of them can fix the value of the others, which could bias the reconstruction results. For this reason, we consider each set of binary attributes that one-hot encode the same original feature as a single one. Then, the COMPAS dataset has 7 such original features, the UCI Adult Income dataset has 14, and the Default of Credit Card Client dataset has 16. For each $M' \in \{0..M - \sum_{w \in vects} (|w| - 1)\}$, we randomly pick M' original attributes (i.e., either a binary attribute or a group of binary attributes one-hot encoding the same feature) that we assume are known. For such known attributes, their values for all the training set examples are fixed in the CP model introduced in Section 6. In other words, for each known attribute i, we assign the corresponding variables x_{ki} ($\forall k \in \{1..N\}$) to their true value. The solver's task is then to find the value of the other attributes only.

To evaluate the proposed reconstruction, we first perform the examples' matching (with the actual training set) as described in Section 7.1, using all the attributes. Then, the resulting reconstruction error is measured only on the unknown attributes. Note that performing the matching only using the unknown attributes would (artificially) result in lower reconstruction error rates, but would not make sense, as it would only evaluate whether the correct values for the unknown features are found (and not whether they are assigned to the correct example as indicated by the known attributes). For these experiments, we focus on scikit-learn's default configuration (i.e., $|\mathcal{T}|=100$ trees and no maximum depth constraint). Moreover, we restrict our attention to the general case where bagging is used, as the (simpler) case without bagging is already successfully handled even without knowledge of any attribute. The experimental parameters are as described in Section 7.1, and in particular, each run is averaged over five different random seeds. Finally, as already observed in Section 7, in a few experiments, the solver does not find any feasible reconstruction within the given time frame. Thus, we removed the experiments for which less than three runs were completed. This occurs in two cases, i.e., on the Default of Credit Card Client dataset, when the number of fixed attributes is at most 2.

The reconstruction error (measured on the unknown attributes as aforementioned) is reported in Figure 5 for all three datasets. The results consistently show that knowledge of some attributes helps reconstructing the others. Moreover, the more attributes are known, the lower the error on the remaining (unknown) ones. This suggests that considering the scenarios commonly used in the reconstruction literature only improves the results of our attack, as it successfully leverages knowledge of part of the dataset attributes.

It is worth noting that we also performed partial reconstruction experiments (not reported here) in which part of the training set examples (rather than attributes) are known by the attacker. Interestingly, we observed a different trend as knowledge of some examples did not really improve the reconstruction error for the others. A possible explanation for that (related to our findings of Section B) lies in the Differential Privacy (DP) protection intrinsically offered by bagging (Liu et al., 2021b). Indeed, DP ensures that the trained forest does not depend too strongly on any single example, hence protecting each individual row within the training set. On the contrary, it does not directly protect the training set columns.

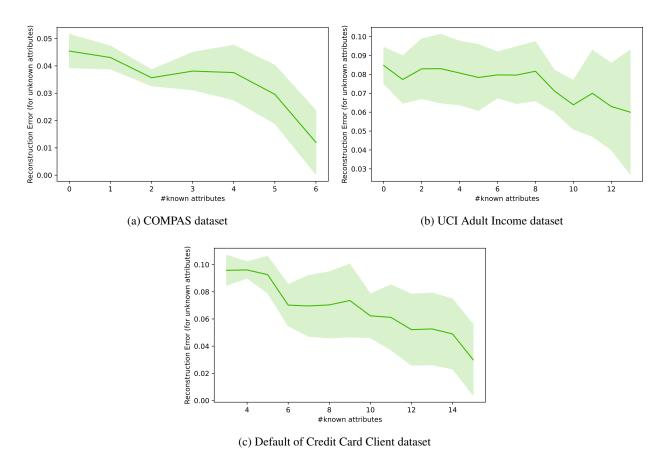


Figure 5: Results of reconstruction experiments with knowledge of some of the attributes. We report the reconstruction error (for the unknown attributes) as a function of the number of known attributes in the forest's training set. For these experiments, all forests are learnt using scikit-learn's default configuration (i.e., $|\mathcal{T}| = 100$ and no maximum depth constraint). Reconstruction errors are averaged over 5 different random seeds and we also report the standard deviation.