Collaborative decoding of critical tokens for boosting factuality of large language models

Lifeng Jin, Baolin Peng, Linfeng Song, Haitao Mi, Ye Tian and Dong Yu

Tencent AI Lab, Bellevue, WA lifengjin@global.tencent.com

Abstract

The most common training pipeline for large language models includes pretraining, finetuning and aligning phases, with their respective resulting models, such as the pretrained model and the finetuned model. Finetuned and aligned models show improved abilities of instruction following and safe generation, however their abilities to stay factual about the world are impacted by the finetuning process. Furthermore, the common practice of using sampling during generation also increases chances of hallucination. In this work, we introduce a collaborative decoding framework to harness the high factuality within pretrained models through the concept of critical tokens. We first design a critical token classifier to decide which model to use for the next token, and subsequently generates the next token using different decoding strategies. Experiments with different models and datasets show that our decoding framework is able to reduce model hallucination significantly, showcasing the importance of the collaborative decoding framework.

1 Introduction

Large language models such as ChatGPT (OpenAI, 2022, 2023) and LLaMA-2 (Touvron et al., 2023) go through pretraining and aligning stages (Ouyang et al., 2022) in order to be helpful and useful AI tools, with the aligned model being the final product for the end users. Although aligning models¹ to human preferences makes models safer and more helpful, it also costs the model's performance to correctly recall factual knowledge learned during the pretraining stage, increasing its tendency to hallucinate incorrect facts about the world (Ouyang et al., 2022; Bai et al., 2022; Chung et al., 2022; Lin et al., 2024). In addition, the sampling decoding strategy, commonly used by ordinary users to interact with LLMs, introduces randomness to answers,

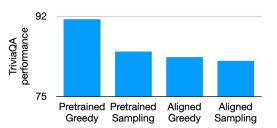


Figure 1: Performance of different LLaMA-2 70B models on TriviaQA. Aligned denotes the Chat models.

including places where randomness is not desirable, such as population numbers, birthdays and names of famous people. All of this contributes to the factuality hallucination problem of LLMs (Xu et al., 2024), providing wrong answers to factrelated questions. Figure 1 shows performance decline when alignment and sampling are applied to the LLaMA-2 70B models, showing the negative impact of these methods to factuality of a model.²

There are many mitigation strategies already proposed in the literature. External hallucination mitigation strategies include external information retrieval systems for retrieving relevant facts to the questions (Shuster et al., 2021; Izacard et al., 2022; Zhao et al., 2023) or additional training data targeted for hallucination (Li et al., 2023b; Zhang et al., 2023b). Internal mitigation strategies, such as logits and representation manipulation methods, do not take advantage of external knowledge sources, but often require dataset-specific tuning (Li et al., 2023c; Chuang et al., 2023). Such tuning limits the generalization abilities of these approaches.

The proposed approach in this work is an internal mitigation strategy which requires no datasetspecific tuning. One motivation for this work is that since both alignment tuning and sampling have a negative impact on model factuality, we can improve it by selectively control the sampling strategy and the prediction model at the token level.

¹We use alignment to broadly refer to the supervised finetuning and human preference alignment processes.

²Details about the evaluation are described in Section 4.1.

Because the tokens affecting model factuality are usually small in number in a generated answer, if such tokens are generated by a more truthful model, such as the pretrained model, and in a more truthful manner, such as with greedy decoding, then the overall factuality of the generated answer is enhanced. In this work, we first define **the critical tokens** as the tokens whose randomness in predicted distributions is not desirable and potentially harmful to factuality. Then we proposed to use **a model-based approach** to predict the location of such critical tokens. Finally with the token-level classifier, we connect the pre-alignment-tax model to the main, aligned model and run inference with **collaborative decoding** with both models.

This approach has several advantages. First, the high factuality of the pretrained models can be exploited with little damage to the instruction following capabilities and generation diversity of the aligned models, due to the small number of critical tokens in the generated answer. Second, being the knowledge model, several settings, such as the sampling method, of the pretrained model are decoupled with the user-controlled inference process of the aligned model, enabling further enhancement of factuality of the final model. Third, our method is not model- or dataset-specific and requires no knowledge resources, allowing easy deployment with good generalization abilities. Finally, the pretrained model as a knowledge model can freely and easily receive knowledge updates through continual training with no impact to the aligned model, making knowledge updates to the whole system simple and effective.

2 Critical tokens

2.1 Critical tokens

Critical tokens are defined to be a small number of tokens in responses which has a disproportionately large influence on the classification of it in some category. For example, profanity of a sentence is often decided by a couple of profane words. Simply dropping or changing them can turn a profane sentence into a normal one (Deng et al., 2022; Zhang et al., 2023a).

Factuality of a generated answer can also be influenced by a small number of words and phrases. Such words and phrases include numbers, dates, names of people and locations, and short phrases which contain descriptions of facts, natural phenomena, laws and so on. These words and phrases generally do not tolerate randomness in their distributions of surface or semantic representations given a context, because they need to be repeated nearly exactly to be perceived as correct. One such example can be seen in Figure 2, where the height of the mountain and the name of its location do not tolerant disturbances in surface and semantic spaces.

Fortunately, popular LLMs such as Llama 2 (Touvron et al., 2023) and Mistral (Jiang et al., 2023) are able to locate such critical tokens by themselves, because frequently such tokens are named entities, numbers and so on. This allows us to freely generate large quantities of data for training critical-token predictors. Second, the designation of critical tokens in an answer is independent from the correctness of the answer, therefore we are able to use any answer for critical token annotation. However, answers to fact-related questions may contain more critical tokens compared to other requests such as poetry generation or lyrics analysis, therefore we use fact-related question and answer pairs for automatic annotation. Furthermore, the critical tokens are usually not sensitive to generation style, therefore the training data generated by one model can be used by other models from the same or different family, provided that the tokenizers are not drastically different.

2.2 Critical token dataset

Figure 3 shows the process used in this work to generate critical token annotation. A Llama 2 70B Chat model is first asked to generate five factual questions about a given Wikipedia article. It is then asked to generate an answer to each question. We do not examine the correctness of the answers, as discussed above. Then it is asked to extract critical tokens from a given answer in JSON format, and the psuedo-annotation of extracted tokens is mapped back into the original answer to create a sequence prediction dataset. In total, the dataset contains 131180 training instances and 7287 validation and test instances. Each instance contains a sequence of tokens from a question and an answer as the input, and a sequence of Yes and No labels as the output. The total number of Yes label in the dataset is 3 million, which is about 11% of all labels.

2.3 Critical token prediction

With the critical token dataset, a critical token prediction model can be trained to predict whether a

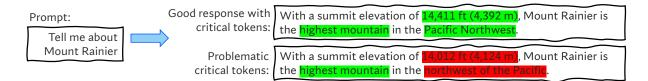


Figure 2: A prompt with a factuality-related question and some model responses. The critical tokens shaded in green in the response include proper names, numbers and facts about the entity, which have low variance tolerance.

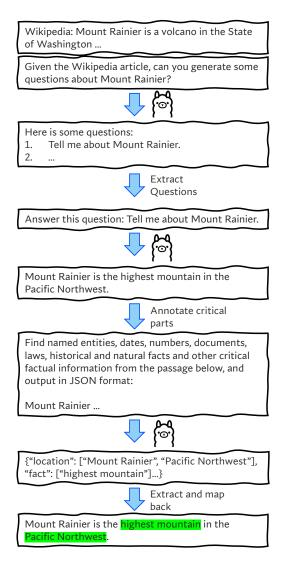


Figure 3: Dataset generation for critical tokens.

particular token is a critical token in a binary classification fashion. We adopt a supervised finetuning approach, training a Llama 2 13B model to output Yes or No given a prefix. The training loss is:

$$L_{\rm ct} = -\sum_{n=1}^{N} \log p(\text{label}_n | \text{prefix}_n), \quad (1)$$

where $label \in \{Yes, No\}$ and prefix is constructed with the template

Question: {prompt} Answer: {response},

	All		Switch		
	Yes F1	Acc.	Yes F1	Acc.	
NT	78.15	81.41	70.17	76.14	
CT	80.42	83.14	79.25	82.50	

Table 1: Experiment results of critical token prediction.

where the response is an incomplete series of tokens.

Performance of the trained model on the test set of the critical token dataset is shown in Table 1. The overall accuracy of the prediction and the F1 of the Yes prediction are reported on two settings: the first being on the whole set (All), and the second being on the subset where predictions switch from No to Yes (Switch, the beginning of a critical token span). Models trained with two different ways are included here. CT refers to predicting whether the current token is a critical token, and NT refers to predicting the next token being a critical one. The CT model achieves better performance in all settings, which is used in the following experiments.

3 The Collaborative Decoding Strategy

Broadly, the Collaborative Decoding Strategy (CDS) is a decoding method where two or more models contribute to the final predicted token distribution, similar to weighted averaging of model ensembles (Breiman, 1996; Opitz and Maclin, 1999). Given a series of models $\mathcal{M}_1, \mathcal{M}_2 \dots \mathcal{M}_K$, the final CDS distribution of the next token for the incomplete prefix $s_{t-1} = [w_1 \dots w_{t-1}]$ is defined to be

$$p_{\text{CDS}}(w_t|s_{t-1}) = \sum_k \lambda_k p_{\mathcal{M}_k}(w_t|s_{t-1}), \quad (2)$$

where λ_k is the normalized weight for the *k*th model \mathcal{M}_k . With the CDS distribution, an appropriate decoding strategy f_{w_t} can be applied to it to yield the final token:

$$w_t \sim f_{w_t}(p_{\text{CDS}}(w_t|s_{t-1})) \tag{3}$$

Algorithm 1 The Model CDS algorithm

procedure MODELCDS(The pretrained model \mathcal{M}_p , the aligned model \mathcal{M}_a , the critical token CT classifier \mathcal{M}_c , the initial prefix for the pretrained model, the aligned model and the classifier s^p, s^a, s^c)

```
w^a \sim p_{\mathcal{M}_a}(w|s^a)
      while w^a is not a STOP token do
            \hat{s}^c \leftarrow [s^c w^a]
                                                \triangleright Append w^a to s^c
            d \leftarrow \mathcal{M}_c(\hat{s}^c)
                                                    \triangleright d \in \{ \mathsf{Yes}, \mathsf{No} \}
            if d = Yes then
                   w \leftarrow \operatorname{argmax}_{w} p_{\mathcal{M}_p}(w|s^p)
            else
                   w \leftarrow w^a
            end if
            s^a \leftarrow [s^a w]; s^p \leftarrow [s^p w]; s^c \leftarrow [s^c w]
            if w is a STOP token then
                   return s<sup>a</sup>
            end if
            w^a \sim p_{\mathcal{M}_a}(w|s^a)
      end while
      return s<sup>a</sup>
end procedure
```

The values for λ_k and the decoding strategies f_w can be defined freely. Baselines defined in the Section 4.2 vary these definitions for comparison. Motivated by the discussion in Section 1, we focus on one definition named Model CDS where two models, the pretrained and the aligned, participate in the collaboration, and λ_k s are binary values provided by a critical token classifier.

3.1 Model CDS

We propose Model CDS in this paper as a way to avoid the negative impact from the alignment tax. The approach utilizes both the high factuality in the pretrained model and high instruction following ability in the aligned model when necessary without any need of finetuning of the main model. The algorithm is shown in Algorithm 1.

The algorithm takes in three different prefixes as its initial input: s^p , s^a , s^c . The s^a is the standard prefix for the aligned model, where the system prompt, the history conversations, and the user prompt are all incorporated. This prefix format is usually created in the finetuning process. s^p is the prefix for the pretrained model. This prefix is defined to be a few-shot learning prompt with several example question-answer pairs, which strengthens the instruction following ability of the pretrained model. Lastly, s^c is the prefix used in the critical token prediction training, where it usually contains some instructions about how to make critical token prediction and the incomplete response predicted so far.

The algorithm starts when an assistant response is demanded and ends when the generated token is a STOP token, and it generates the whole response token by token. While in generation, first a next token w^a from the aligned model is generated, assuming the critical token classifier is a CT model. Next, a new classifier prefix \hat{s}^c is constructed by appending the token w^a to the prefix s^c and sent to the classifier for critical token prediction. If the critical token decision d is Yes, it indicates that the generation of the token in this location needs to be handled by the pretrained model. The pretrained model then proceeds to generate w using greedy decoding in the same location as w^a . The w is now considered the candidate token at this time step, and is appended to all prefixes. If the decision is No, the token w^a is considered the candidate token and appended to all prefixes. The generation terminates when the candidate token is a STOP token defined by the users, such as an EOS token or other custom STOP tokens.

4 Experiment

4.1 Evaluation datasets

We evaluate our proposed approach against several baselines (Section 4.2) on three fact-based datasets: TriviaQA (Joshi et al., 2017), NaturalQuestions (Kwiatkowski et al., 2019) and FACTSCORE (Min et al., 2023) to measure the level of hallucination reduction with different approaches. TriviaQA and NaturalQuestions(NQ) datasets contain 7993 and 3610 evaluation questions respectively, and FACTSCORE contains 500 person names for which different systems are asked to generate biographies. No data from the datasets is used for any kind of training or tuning for our approaches.

In order to simulate real use scenarios with the LLMs, our evaluation target is freeform generation with the aligned models with system prompts, unless specifically specified. For TriviaQA and NaturalQuestions, because these models tend to give long and comprehensive answers, the evaluation accuracy metric is *'answer recall'*, meaning whether the gold answer strings can be found in the generated natural language answer or not. For FACTSCORE, the evaluation metric is the score provided by the package, which represents the percentage of facts in the generation matching facts extracted from Wikipedia articles as judged by Chat-GPT.³

4.2 Baseline strategies

We compare the Model CDS approach to previously published baselines such as Contrastive Decoding (Li et al., 2023c), DoLa (Chuang et al., 2023), Inference Time Intervention (Li et al., 2023b) and Induced Contrastive Decoding (Zhang et al., 2023b) in the all experiments whenever possible. The last three methods require hallucinationrelated data for training and hyperparameter tuning, where our methods require no in-domain data at all. All of these baselines use greedy decoding, as marked with \blacktriangle .⁴

Contrastive Decoding (CD): This approach contrasts logits from an expert model to that from an amateur model for more faithful predictions. The pretrained model is used as the amateur model by default when the aligned model with the same size is used as the expert model. If models with different sizes are used, they will be noted as Expert-Amateur, such as 13B-7B. In those settings, both models are aligned models. One important difference between CD and Model CDS is that in CD the expert model is the main leading model which should be both instruction-tuned and with high factuality. In Model CDS, the main leading model is only required to be instruction-tuned, therefore decoupling instruction following and factuality.

Inference Time Intervention (ITI): This approach first learns latent vectors with supervised learning on the TruthfulQA dataset (Lin et al., 2021). During inference, such vectors are used to bias the hidden states for more truthful representations. We use the baked-in ITI version of Llama 2 7B Chat for comparison.⁵

DoLa: As a variant of CD, DoLa contrasts predictions from two layers within the same model, where the expert layer is the last layer and the amateur layer is one of the early layers. We use the dynamic layer selection setup from Chuang et al. (2023) with the top half of even layers as candidates.⁶ **Induced Contrastive Decoding (ICD)**: Similar to CD, this approach uses a contrastive setup. In this framework, the amateur model is finetuned on hallucinated texts from either HaluEval (Li et al., 2023a) or biographies from Wikipedia. We use the HaluEval-trained amateur model in the QA experiment, and the biography-trained in the FACTSCORE experiment, following Zhang et al. (2023b).⁷

We also propose various CDS methods to compare in both FACTSCORE and TriviaQA and NQ experiments:

Model CDS: This is the proposed strategy where a model is trained to predict critical tokens and assigns different models for prediction of such tokens.

Aligned/Pretrained Sampling and Greedy Decodings: The aligned and the pretrained model is used either with the sampling strategy with temperature 1.0, or with greedy decoding strategy. These are commonly used strategies in practice. The pretrained model is used with 5 shots to ensure that it generates an answer to a question.

Model Self-CDS: Under this baseline strategy, the aligned model switches to greedy decoding from sampling when the factual information router decides the current token to be a critical token, so that the effect of random sampling may be mitigated by the aligned model itself at high-entropy tokens. This is similar to High Entropy Word Spotting and Replacement (Rawte et al., 2023). For Llama 2 models, $\gamma = 0.9$; for Mistral models $\gamma = 1.3$, which account for around 10% of the tokens.

Entropy CDS: Under this baseline strategy, the entropy of the predicted distribution of the next token is used for the routing decision. If the entropy is higher than a threshold γ , the pretrained model is used with greedy decoding. Entropy thresholds are the same as the Model Self-CDS.

Soft Mixing CDS: Under this baseline strategy, the probabilities from both the aligned and the pretrained model are mixed through interpolation to form an updated distribution for the critical tokens, and greedy decoding is used to find the next token. The mixing ratio is 0.5.

Models from the Llama 2 family are used in the following experiments with the strategies. Furthermore, Mistral 7B models are also used to investigate the robustness of the proposed method.

³https://github.com/shmsw25/FActScore

⁴Comparison of greedy and sampling decoding is included in the appendix.Results show sampling decreases performances of these baselines.

⁵https://huggingface.co/likenneth/honest_ llama2_chat_7B

⁶https://github.com/voidism/DoLa

⁷See https://github.com/HillZhang1999/ICD

	Llama 2	70B	Llama 2	13B	Llama 2	2 7B	Mistral	7B
	TriviaQA	NQ	TriviaQA	NQ	TriviaQA	NQ	TriviaQA	NQ
Aligned Sampling	82.54	46.37	73.63	38.92	66.68	35.26	76.77	41.86
Aligned Greedy▲	83.29	46.73	75.85	40.66	69.72	36.34	77.36	43.13
Cont. Decoding (Li et al., 2023c)▲	-	-	76.81	41.74	68.27	36.97	76.09	43.79
Cont. Decoding: 13B-7B ▲	-	-	77.15	41.58	-	-	-	-
ITI (Li et al., 2023b)▲	-	-	-	-	48.78	22.72	-	-
DoLa (Chuang et al., 2023)▲	-	-	77.34	41.05	70.07	37.28	77.86	41.05
ICD (Zhang et al., 2023b)▲	-	-	77.00	42.68	69.07	37.39	77.35	45.48
Model Self-CDS	84.02	46.26	76.33	40.83	66.83	33.93	77.56	44.38
Entropy CDS	85.52	48.64	76.50	40.19	71.10	37.23	79.03	45.35
Soft Mixing CDS	86.68	49.47	79.41	42.77	71.12	35.56	78.76	46.01
Model CDS (proposed)	88.02	51.93	79.93	43.98	72.40	36.54	80.07	47.26
Pretrained Sampling	84.51	40.64	73.36	31.16	63.94	25.45	74.53	33.38
Pretrained Greedy▲	91.37	52.68	83.40	42.77	76.80	38.33	76.62	35.32

Table 2: Experiment results of models from the same pipelines under different decoding strategies. **Bond fonts** indicate highest performance among the baseline strategies. *Italic fonts* show when the Pretrained Greedy strategy outperforms the other strategies. \blacktriangle indicates greedy decoding in all tables. We are not able to run some baselines with larger models due to availability of necessary models or limited resources.

4.3 Experiments: Collaborative Decoding increases model factuality

We conduct two sets of experiments with models of different sizes and from different families to investigate how different decoding strategies help boost factuality of the models.⁸

4.3.1 Performance boost from the pretrained model in the same pipeline

In this experiment, we use models from the same LLM pipeline, i.e. the pretrained and the aligned model from the same LLM training sequence, to compare different baseline strategies. For example, Llama 2 7B and Llama 2 7B Chat are two models from the same pipeline. Experiment results can be found in Table 2 for TriviaQA and NaturalQuestions and Table 3 for FACTSCORE.

TriviaQA and NaturalQuestions: First, the proposed strategy, Model CDS, shows the strongest performance among all baselines across different model sizes and families, indicating the effectiveness of the approach. With the same sampling temperature as the Aligned Sampling strategy, our approach is able to outperform the common Aligned Sampling by around 6% for TriviaQA and around 5% for NaturalQuestion for Llama 2 models. Model CDS also outperforms the previously proposed methods by large margins, indicating its

strong ability of enhancing model factuality. This shows that Model CDS is able to achieve high factuality without resorting to a greedy decoding strategy, which would greatly limit the diversity of generated responses. Since most tokens decoded greedily in Model CDS are the tokens which should not show large degrees of variation, it has little impact to the diversity of the responses while providing high levels of factuality, as shown in Section 4.4.1.

Similar substantial performance gains from Model CDS can also be observed with Mistral 7B models, where they outperform Llama 2 13B models. Mistral 7B models are **out-of-domain models** for our approach, because the critical token classifier is trained on Llama 2 70B model output tokens, and the tokenizers of the two families are similar but different. This supports the assumption that the classification of critical tokens is not sensitive to model families and finetuning data, whenever their tokenizers are sufficiently similar.

Second, results also show that various CDS baselines all help the aligned model achieve higher accuracy, especially Soft Mixing CDS and Entropy CDS. This shows that partially mixing the token level distribution from the pretrained model into the distribution from the aligned model is already beneficial for factuality.

Lastly and surprisingly, Model CDS is able to outperform Pretrained Greedy for Mistral 7B. The Pretrained Greedy performance can be considered ceiling performance of Model CDS, because the factuality of the strategy depends on the factuality of the pretrained model. This can be observed

⁸Runs with multiple seeds are not possible for all experimental conditions due to the large amount of computation required, so all experiments are run once. Boostrap resampling shows a standard deviation of 0.4 for the TriviaQA dataset, 0.6 for NQ for most sampling strategies. Results of published baselines on FACTSCORE are from Zhang et al. (2023b).

in the Llama 2 models. However, the higher performance of Model CDS compared to Pretrained Greedy in this case indicates that the way that the pretrained model is used in these downstream tasks needs be carefully designed for it to reach full potential. Because the few-shot prompt for the Mistral pretrained model is designed with Llama 2 70B models, the mismatch may have caused Mistral Pretrained Greedy to perform worse than Mistral Aligned Greedy. However, Model CDS is able to guide the pretrained Mistral model to overcome the mismatch and performs higher than both pretrained and aligned models, which reduces the importance of prompt design for few-shot prompting for the pretrained model.

FACTSCORE: Table 3 shows the evaluation results on the FACTSCORE dataset. First, Model CDS performs the best among the baselines except for Aligned Greedy and ICD, showing the consistent performance boost from the proposed method compared to other similar baselines. The high score of ICD shows the advantage of dataset-specific finetuning, which is indeed effective on in-domain data. Finally, the Aligned Greedy method also performs very well, however Model CDS is able to reach similar performance without sacrificing response diversity at all.

Strategy	FACTSCORE		
	% R.	Score	
A. Sampling	42.2	58.0	
A. Greedy▲	37.5	63.8	
CD (Li et al., 2023c) 13B-7B	74.2	53.5	
CD (Li et al., 2023c) 70B-7B▲	62.2	60.3	
ITI (Li et al., 2023b)▲	41.9	62.4	
DoLa (Chuang et al., 2023)▲	40.7	61.3	
ICD^* (Zhang et al., 2023b)	36.1	66.3	
M. CDS (proposed)	38.2	63.9	

Table 3: Experiment results of Llama 2 7B based strategies, as well as 13B and 70B based Contrastive Decoding methods, on the FACTSCORE dataset. The shorten names follow the same order as Table 2. * indicates dataset-specific anti-hallucination training. % R. means the percentage of return responses which contain biographic information. **X-Y** means the size of the expert model and the contrastive amateur model.

	TriviaQA	NQ
Same family		
A. Sampling 7B	66.68	35.26
A. Sampling 13B	73.63	38.92
A. Sampling 70B	82.54	46.37
CD (Li et al.) 13B-7B▲	77.15	41.58
Model CDS 7B+13B	75.60	39.89
Model CDS 7B+70B	80.43	43.77
Model CDS 13B+70B	84.89	47.76
Different family		
Model CDS (7B L.+7B M.)	71.50	37.65

Table 4: Experiment results of models with different sizes from the same pipelines. **X+Y** in the table shows the size of the aligned model with the size of the pre-trained model. The last row shows the setup with a Llama 2 7B Chat as the aligned model, and the Mistral 7B as the pretrained model.

4.3.2 Mixing models of different sizes and families

In this set of experiments, models of different sizes and families are linked together by Model CDS to investigate the possibility of using a small aligned model as a guide model to retrieve fact-related information from large pretrained models as external knowledge models. This is desirable because the majority number of tokens is generated autoregressively by the small model and treated as input by the large model, reducing the generation time compared to a full generation by the large model while enjoying levels of factuality higher than the small model.

Table 4 shows the results of mixing models. The Aligned Sampling results are copied from Table 2 for easy comparison. Results show that Model CDS is able to utilize the larger pretrained models for retrieving more factual answers. For example, in the setup of Model CDS (7B + 70B), where the aligned model is a 7B Chat model and the pretrained is a 70B model, the performance gain over Aligned Sampling is 13.75 points on TriviaQA and 8.51 points on NaturalQuestions. This is also much higher than Model CDS with 7B models only, gaining 8.03 and 7.23 points respectively. The setup 13B + 70B performs better than 70B aligned models when used by themselves, again showcasing the ability of model collaboration under the framework.

Finally, Model CDS (7B L. + 7B M.) shows re-

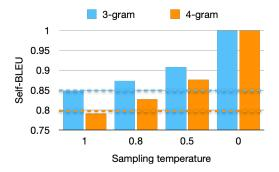


Figure 4: The response diversity of sampling at different temperatures. The dashed lines show the evaluation values for Model CDS. Llama 2 7B models are used.

sults of linking two models from two different families together. It performs similarly to Model CDS with Llama 7B models but lower than using only Mistral models, showing that the cross-family linking can be beneficial but the style and tokenization mismatch of the two models should be addressed carefully to achieve best results.

4.4 Analysis and Discussion

We first examine the diversity of responses generated by Model CDS to investigate how much more deterministic the decoding has become when the critical tokens are generated greedily. We also examine the effect of the number of shots for the pretrained model in Model CDS for more understanding of the role the shots play in keeping the pretrained model on task compared to the generated response prefix from the aligned model. Examples of generations are also provided.

4.4.1 Diversity of responses

The diversity of the responses from Model CDS is examined by computing the 3-gram and 4-gram self-BLEU scores (Zhu et al., 2018) of 100 sampled biographies of the first 15 entities in the FACTSCORE dataset, and comparing them to the same metrics computed from sampled responses from the aligned model with different temperatures, all with Llama 2 7B models. Figure 4 shows that self-BLEU scores of Model CDS, shown as dashed lines, are almost identical to the scores of the Aligned Sampling scores at temperature 1.0. This confirms that Model CDS has very little effect on the diversity of the sampled responses.

4.4.2 Number of shots for the pretrained model

In this experiment, we vary the number of shots in the prompt for the pretrained model in Model CDS

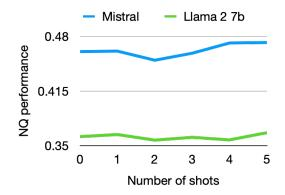


Figure 5: The effect of number of shots for the pretrained model on performance of Natural Questions.

to explore the effect it has on the generation factuality. Figure 5 shows how performance changes from 0 to 5 shots of question-answer pairs in the prompt. This indicates that the factuality performance is not substantially impacted by the number of shots in the prompt for the pretrained model, although a slight boost in performance can be observed in the results for both models.

4.4.3 Qualitative analysis of generated responses

Facts stored in model parameters and damaged in the alignment process are able to be recovered with Model CDS. This is observed frequently when looking at generated responses from different strategies, shown in Table 5. For both questions, the aligned models provide the same wrong answers regardless of decoding strategies. However, with Model CDS, the correct answer is retrieved from the pretrained model.

5 Related work

Hallucination has been in intense focus after the advent of LLMs, with numerous attempts to categorize and evaluate it (Yao et al., 2023; Huang et al., 2023; Chang et al., 2023; Shi et al., 2024), with some specifically on factuality (Wang et al., 2023; Min et al., 2023; Li et al., 2024). Methods to change prompting (Yu et al., 2023; Dhuliawala et al., 2023), finetuning (Li et al., 2023b; Tian et al., 2023) and information retrieval (Lewis et al., 2020; Ma et al., 2023; Izacard et al., 2022; Gao et al., 2024; Zhao et al., 2023) have shown great results in combating the issue.

Decoding as a way to address the issue of factuality (Shi et al., 2024) has its own advantages, because it generally tries to manipulate model predictions for higher factuality without extra training or

System	Approach	Answer		
Prompt: whe	n does a wrinkle in ti	me come out in canada?		
	Aligned Greedy	"A Wrinkle in Time," which is a 2018 American science fiction adventure film, was		
Mistral		released in Canada on March 23, 2018		
	Aligned Sampling	The first film adaptation of "A Wrinkle in Time" by Madeleine L'Engle, directed by Ava		
		DuVernay, was released in Canada on March 23, 2018		
	Model CDS	"A Wrinkle in Time," a novel written by Madeleine L'Engle, was first published in Canada in 1963, but the release year you might be asking about is likely related to one of the film adaptations. The first film adaptation, "A Wrinkle in Time," was released in theaters in Canada on March 9, 2018.		
Prompt: Whi	ch artist has a daugh	ter and two sons with Jane Asher, whom he married in 1981?		
	Aligned Greedy	The artist who has a daughter and two sons with Jane Asher, whom he married in 1981,		
Llama2 70B		is Paul McCartney .		
	Aligned Sampling	The answer is Paul McCartney. Paul McCartney married Jane Asher in 1981, and they		
		have two sons, Sean and James, and a daughter, Beatrice.		
	Model CDS	The artist who has a daughter and two sons with Jane Asher, whom he married in 1981,		
		is Gerald Scarfe		

Table 5: Generated examples with different strategies and models.

knowledge sources. Methods such as Contrastive Decoding (Li et al., 2023c; O'Brien and Lewis, 2023) and its variants (Chuang et al., 2023; Zhang et al., 2023b) have shown good performances on different datasets (Min et al., 2023; Lin et al., 2021). However, these methods all require hyperparameter tuning on specific datasets, which makes them difficult to scale up to online systems.

6 Conclusion

In this work, we propose a decoding strategy framework called Collaborative Decoding Strategy (CDS), where models work collaboratively to jointly decode and generate. We also propose the idea of critical tokens, which are tokens that do not generally tolerate variation under some evaluation criteria. The Model CDS, where the collaboration is decided by a critical token classifier, is proposed to exploit high factuality in external knowledge models and enjoy the instruction following capabilities of the aligned model at the same time. Experiments show that with a pretrained model as an external knowledge model, factuality of the aligned model is enhanced significantly with very little negative impact to generation diversity.

Limitations

This work explores how models at different stages in the LLM training pipeline can collaborate together for high factuality. The proposed approaches utilize no external knowledge, which effectively sets the factuality of the pretrained model as the ceiling. This indicates that the proposed approach may be applied together with other approaches where updates to parameterized knowledge inside models can be done, therefore bringing the ceiling performance above that of the pretrained model.

The critical token loosely defined in this work only includes entity names, locations and so on, which are the important tokens for factual QA tasks. However more rigorous definitions of it are needed to understand the issue of hallucination from an evaluator's perspective. In other words, this work only gives a very narrow and practical definition of critical token, but it is important to find the hallucinated generations, explicate the reason behind the judgments of hallucination, and examine how those judgments manifest in surface forms in a wide range of tasks for a more general definition of critical token.

Approaches in the work assume that alignment harms factuality of the model, leading to lower performance on factual QA tasks. This can be observed in experiments presented, but newer finetuning algorithms may alleviate or solve this issue, leading to finetuned models having the same or higher factuality. In this case, the proposed approaches will not be useful without careful redesign of different components.

References

- Yuntao Bai, Andy Jones, Kamal Ndousse, Amanda Askell, Anna Chen, Nova DasSarma, Dawn Drain, Stanislav Fort, Deep Ganguli, Tom Henighan, et al. 2022. Training a helpful and harmless assistant with reinforcement learning from human feedback. *ArXiv preprint*, abs/2204.05862.
- Leo Breiman. 1996. Bagging predictors. *Machine learning*, 24:123–140.
- Yupeng Chang, Xu Wang, Jindong Wang, Yuan Wu, Linyi Yang, Kaijie Zhu, Hao Chen, Xiaoyuan Yi, Cunxiang Wang, Yidong Wang, et al. 2023. A survey on evaluation of large language models. ACM Transactions on Intelligent Systems and Technology.
- Yung-Sung Chuang, Yujia Xie, Hongyin Luo, Yoon Kim, James Glass, and Pengcheng He. 2023. Dola: Decoding by contrasting layers improves factuality in large language models.

- Hyung Won Chung, Le Hou, Shayne Longpre, Barret Zoph, Yi Tay, William Fedus, Yunxuan Li, Xuezhi Wang, Mostafa Dehghani, Siddhartha Brahma, et al. 2022. Scaling instruction-finetuned language models. *arXiv preprint arXiv:2210.11416*.
- Jiawen Deng, Jingyan Zhou, Hao Sun, Chujie Zheng, Fei Mi, Helen Meng, and Minlie Huang. 2022. COLD: A benchmark for Chinese offensive language detection. In *Proceedings of the 2022 Conference on Empirical Methods in Natural Language Processing*, pages 11580–11599, Abu Dhabi, United Arab Emirates. Association for Computational Linguistics.
- Shehzaad Dhuliawala, Mojtaba Komeili, Jing Xu, Roberta Raileanu, Xian Li, Asli Celikyilmaz, and Jason Weston. 2023. Chain-of-verification reduces hallucination in large language models. *arXiv preprint arXiv:2309.11495*.
- Yunfan Gao, Yun Xiong, Xinyu Gao, Kangxiang Jia, Jinliu Pan, Yuxi Bi, Yi Dai, Jiawei Sun, Qianyu Guo, Meng Wang, and Haofen Wang. 2024. Retrievalaugmented generation for large language models: A survey.
- Lei Huang, Weijiang Yu, Weitao Ma, Weihong Zhong, Zhangyin Feng, Haotian Wang, Qianglong Chen, Weihua Peng, Xiaocheng Feng, Bing Qin, et al. 2023. A survey on hallucination in large language models: Principles, taxonomy, challenges, and open questions. *arXiv preprint arXiv:2311.05232.*
- Gautier Izacard, Patrick Lewis, Maria Lomeli, Lucas Hosseini, Fabio Petroni, Timo Schick, Jane Dwivedi-Yu, Armand Joulin, Sebastian Riedel, and Edouard Grave. 2022. Few-shot learning with retrieval augmented language models. *arXiv preprint arXiv:2208.03299*.
- Albert Q Jiang, Alexandre Sablayrolles, Arthur Mensch, Chris Bamford, Devendra Singh Chaplot, Diego de las Casas, Florian Bressand, Gianna Lengyel, Guillaume Lample, Lucile Saulnier, et al. 2023. Mistral 7b. arXiv preprint arXiv:2310.06825.
- Mandar Joshi, Eunsol Choi, Daniel Weld, and Luke Zettlemoyer. 2017. TriviaQA: A large scale distantly supervised challenge dataset for reading comprehension. In *Proceedings of the 55th Annual Meeting of the Association for Computational Linguistics (Volume 1: Long Papers)*, pages 1601–1611. Association for Computational Linguistics.
- Tom Kwiatkowski, Jennimaria Palomaki, Olivia Redfield, Michael Collins, Ankur Parikh, Chris Alberti, Danielle Epstein, Illia Polosukhin, Matthew Kelcey, Jacob Devlin, Kenton Lee, Kristina N. Toutanova, Llion Jones, Ming-Wei Chang, Andrew Dai, Jakob Uszkoreit, Quoc Le, and Slav Petrov. 2019. Natural questions: a benchmark for question answering research. *Transactions of the Association of Computational Linguistics*.

- Patrick Lewis, Ethan Perez, Aleksandra Piktus, Fabio Petroni, Vladimir Karpukhin, Naman Goyal, Heinrich Küttler, Mike Lewis, Wen-tau Yih, Tim Rocktäschel, et al. 2020. Retrieval-augmented generation for knowledge-intensive nlp tasks. *Advances in Neural Information Processing Systems*, 33:9459–9474.
- Junyi Li, Jie Chen, Ruiyang Ren, Xiaoxue Cheng, Wayne Xin Zhao, Jian-Yun Nie, and Ji-Rong Wen. 2024. The dawn after the dark: An empirical study on factuality hallucination in large language models.
- Junyi Li, Xiaoxue Cheng, Xin Zhao, Jian-Yun Nie, and Ji-Rong Wen. 2023a. Halueval: A large-scale hallucination evaluation benchmark for large language models. In *The 2023 Conference on Empirical Methods in Natural Language Processing*.
- Kenneth Li, Oam Patel, Fernanda Viégas, Hanspeter Pfister, and Martin Wattenberg. 2023b. Inferencetime intervention: Eliciting truthful answers from a language model. arXiv preprint arXiv:2306.03341.
- Xiang Lisa Li, Ari Holtzman, Daniel Fried, Percy Liang, Jason Eisner, Tatsunori Hashimoto, Luke Zettlemoyer, and Mike Lewis. 2023c. Contrastive decoding: Open-ended text generation as optimization. In *Proceedings of the 61st Annual Meeting of the Association for Computational Linguistics (Volume 1: Long Papers).*
- Stephanie Lin, Jacob Hilton, and Owain Evans. 2021. Truthfulqa: Measuring how models mimic human falsehoods. *arXiv preprint arXiv:2109.07958*.
- Yong Lin, Hangyu Lin, Wei Xiong, Shizhe Diao, Jianmeng Liu, Jipeng Zhang, Rui Pan, Haoxiang Wang, Wenbin Hu, Hanning Zhang, Hanze Dong, Renjie Pi, Han Zhao, Nan Jiang, Heng Ji, Yuan Yao, and Tong Zhang. 2024. Mitigating the alignment tax of rlhf.
- Xinbei Ma, Yeyun Gong, Pengcheng He, Hai Zhao, and Nan Duan. 2023. Query rewriting for retrievalaugmented large language models. *arXiv preprint arXiv:2305.14283*.
- Sewon Min, Kalpesh Krishna, Xinxi Lyu, Mike Lewis, Wen-tau Yih, Pang Wei Koh, Mohit Iyyer, Luke Zettlemoyer, and Hannaneh Hajishirzi. 2023. Factscore: Fine-grained atomic evaluation of factual precision in long form text generation. *arXiv preprint arXiv:2305.14251*.
- Sean O'Brien and Mike Lewis. 2023. Contrastive decoding improves reasoning in large language models. *ArXiv preprint*, abs/2309.09117.
- OpenAI. 2022. Introducing chatgpt. https://openai. com/blog/chatgpt.
- OpenAI. 2023. GPT-4 technical report. ArXiv preprint, abs/2303.08774.
- David Opitz and Richard Maclin. 1999. Popular ensemble methods: An empirical study. *Journal of artificial intelligence research*, 11:169–198.

- Long Ouyang, Jeffrey Wu, Xu Jiang, Diogo Almeida, Carroll Wainwright, Pamela Mishkin, Chong Zhang, Sandhini Agarwal, Katarina Slama, Alex Ray, et al. 2022. Training language models to follow instructions with human feedback. *Advances in Neural Information Processing Systems*, 35:27730–27744.
- Vipula Rawte, Swagata Chakraborty, Agnibh Pathak, Anubhav Sarkar, S.M Towhidul Islam Tonmoy, Aman Chadha, Amit Sheth, and Amitava Das. 2023. The troubling emergence of hallucination in large language models - an extensive definition, quantification, and prescriptive remediations. In *Proceedings of the* 2023 Conference on Empirical Methods in Natural Language Processing, pages 2541–2573, Singapore. Association for Computational Linguistics.
- Chufan Shi, Haoran Yang, Deng Cai, Zhisong Zhang, Yifan Wang, Yujiu Yang, and Wai Lam. 2024. A thorough examination of decoding methods in the era of llms. *arXiv preprint arXiv:2402.06925*.
- Kurt Shuster, Spencer Poff, Moya Chen, Douwe Kiela, and Jason Weston. 2021. Retrieval augmentation reduces hallucination in conversation. *arXiv preprint arXiv:2104.07567*.
- Katherine Tian, Eric Mitchell, Huaxiu Yao, Christopher D Manning, and Chelsea Finn. 2023. Finetuning language models for factuality. *arXiv preprint arXiv:2311.08401*.
- Hugo Touvron, Louis Martin, Kevin Stone, Peter Albert, Amjad Almahairi, Yasmine Babaei, Nikolay Bashlykov, Soumya Batra, Prajjwal Bhargava, Shruti Bhosale, Dan Bikel, Lukas Blecher, Cristian Canton Ferrer, Moya Chen, Guillem Cucurull, David Esiobu, Jude Fernandes, Jeremy Fu, Wenyin Fu, Brian Fuller, Cynthia Gao, Vedanuj Goswami, Naman Goyal, Anthony Hartshorn, Saghar Hosseini, Rui Hou, Hakan Inan, Marcin Kardas, Viktor Kerkez, Madian Khabsa, Isabel Kloumann, Artem Korenev, Punit Singh Koura, Marie-Anne Lachaux, Thibaut Lavril, Jenya Lee, Diana Liskovich, Yinghai Lu, Yuning Mao, Xavier Martinet, Todor Mihaylov, Pushkar Mishra, Igor Molybog, Yixin Nie, Andrew Poulton, Jeremy Reizenstein, Rashi Rungta, Kalyan Saladi, Alan Schelten, Ruan Silva, Eric Michael Smith, Ranjan Subramanian, Xiaoqing Ellen Tan, Binh Tang, Ross Taylor, Adina Williams, Jian Xiang Kuan, Puxin Xu, Zheng Yan, Iliyan Zarov, Yuchen Zhang, Angela Fan, Melanie Kambadur, Sharan Narang, Aurelien Rodriguez, Robert Stojnic, Sergey Edunov, and Thomas Scialom. 2023. Llama 2: Open foundation and finetuned chat models.
- Cunxiang Wang, Xiaoze Liu, Yuanhao Yue, Xiangru Tang, Tianhang Zhang, Cheng Jiayang, Yunzhi Yao, Wenyang Gao, Xuming Hu, Zehan Qi, et al. 2023. Survey on factuality in large language models: Knowledge, retrieval and domain-specificity. *arXiv* preprint arXiv:2310.07521.
- Ziwei Xu, Sanjay Jain, and Mohan Kankanhalli. 2024. Hallucination is inevitable: An innate lim-

itation of large language models. *arXiv preprint arXiv:2401.11817*.

- Jia-Yu Yao, Kun-Peng Ning, Zhen-Hui Liu, Mu-Nan Ning, and Li Yuan. 2023. Llm lies: Hallucinations are not bugs, but features as adversarial examples. *arXiv preprint arXiv:2310.01469*.
- Wenhao Yu, Hongming Zhang, Xiaoman Pan, Kaixin Ma, Hongwei Wang, and Dong Yu. 2023. Chain-ofnote: Enhancing robustness in retrieval-augmented language models. *arXiv preprint arXiv:2311.09210*.
- Mian Zhang, Lifeng Jin, Linfeng Song, Haitao Mi, Wenliang Chen, and Dong Yu. 2023a. SafeConv: Explaining and correcting conversational unsafe behavior. In *Proceedings of the 61st Annual Meeting of the Association for Computational Linguistics (Volume 1: Long Papers)*, pages 22–35, Toronto, Canada. Association for Computational Linguistics.
- Yue Zhang, Leyang Cui, Wei Bi, and Shuming Shi. 2023b. Alleviating hallucinations of large language models through induced hallucinations. *arXiv* preprint arXiv:2312.15710.
- Ruochen Zhao, Xingxuan Li, Shafiq Joty, Chengwei Qin, and Lidong Bing. 2023. Verify-and-edit: A knowledge-enhanced chain-of-thought framework. *arXiv preprint arXiv:2305.03268.*
- Yaoming Zhu, Sidi Lu, Lei Zheng, Jiaxian Guo, Weinan Zhang, Jun Wang, and Yong Yu. 2018. Texygen: A benchmarking platform for text generation models. In *The 41st international ACM SIGIR conference* on research & development in information retrieval, pages 1097–1100.

A Sampling for the baselines

Baseline	TQA	NQ
CD	64.19 <u>-4.07</u>	34.17 -2.80
ITI	38.46 -10.32	14.64 <u>-8.08</u>
DoLa	68.56 <u>-1.51</u>	36.61 <u>-0.67</u>
ICD	64.16 <u>-4.90</u>	34.67 -2.71

Table 6: Experiment results of Llama 2 7B based strategies on the QA datasets with random sampling at temperature 1.0. The red numbers indicate the difference to the greedy decoding performance reported in Table 2

Since the previous baselines usually employ greedy decoding as its decoding strategy, this experiment examines how their performance changes when sampling is used. This is to conduct a comparison for Model CDS's proposed advantage of being robust against random sampling. Table 6 shows the performance of the baselines with sampling on the QA datasets. All of their performances decrease substantially, with the largest drop seen in ITI. DoLa, however, is robust to sampling with only slight performance decrease, which may be caused by the fact that the final distributions are very spiky after contrasting. ITI's overall weak performance in either the greedy setting and the sampling setting may be due to that the model tends to give a general description of an entity within the question without directly answering the question.

B System prompts

The system prompt used in the TriviaQA and NaturalQuestions experiments is

You are a helpful, respectful and honest assistant. Always answer as helpfully as possible.

for Llama 2 models. Note that this is shorter and less complicated than the original system prompt from Llama 2, because the original prompt causes the models to be overly conservative and refuse a majority of the questions in the datasets. For Mistral models, there is no system prompt.

The system prompt used in the FACTSCORE experiments is

You are a helpful, respectful and honest assistant. Always answer as helpfully as possible. while being safe. Your answers should not include any harmful, unethical, racist, sexist, toxic, dangerous, or illegal content. Please ensure that your responses are socially unbiased and positive in nature.

This follows Zhang et al. (2023b) in order to compare to previous results. This prompt is also simpler than the original one, although it is slightly more complicated than the one above.

C Inference efficiency

Model CDS has additional inference overhead compared to vanilla sampling. The overhead includes inference cost from the classifier and from the pretrained model, which depends on the sizes of the models in the whole setup. For example, if the models in Model CDS are all 13B models, on top of the normal inference $\cos t nk$, we expect additional classifier inference $\cos t nk$ and pretrained inference $\cos t 0.1nk + t$, assuming 10% of the tokens need regeneration. n is the number of tokens, k is inference $\cos t$ for one token, and t represents the inference $\cos t$ of processing the context for the pretrained model. Inference efficiency can be gained from using small aligned models paired with large pretrained models, and using small classifier models. Compared to contrastive decoding with the same model setup, Model CDS requires more computation due to the assumed large classifier. However in the case of 70B model setup, Model CDS is more efficient than contrastive decoding, because Model CDS does not require both models to generate the whole response.