Debiased Model-based Interactive Recommendation

Zijian Li^{a,d}, Ruichu Cai^{*a}, Haiqin Huang^a, Sili Zhang^a, Yuguang Yan^a, Zhifeng Hao^b, Zhenhua Dong^c

^aGuangdong University of Technology, School of Computer Science, Guangzhou City, 510006, China

 ^bShantou University, College of Science, Shantou City, 515063, China
 ^cHuawei Technology, Shenzhen City, China
 ^dMohamed bin Zayed University of Artificial Intelligence, Masdar City, Abu Dhabi, United Arab Emirates

Abstract

Existing model-based interactive recommendation systems are trained by querying a world model to capture the user preference, but learning the world model from historical logged data will easily suffer from bias issues such as popularity bias and sampling bias. This is why some debiased methods have been proposed recently. However, two essential drawbacks still remain: 1) ignoring the dynamics of the time-varying popularity results in a false reweighting of items. 2) taking the unknown samples as negative samples in negative sampling results in the sampling bias. To overcome these two drawbacks, we develop a model called identifiable **D**ebiased **M**odelbased Interactive Recommendation (iDMIR in short). In iDMIR, for the first drawback, we devise a debiased causal world model based on the causal mechanism of the time-varying recommendation generation process with identification guarantees; for the second drawback, we devise a debiased contrastive policy, which coincides with the debiased contrastive learning and avoids sampling bias. Moreover, we demonstrate that the proposed method not only outperforms several latest interactive recommendation algorithms

^{*}This research was supported in part by the National Key R&D Program of China (2021ZD0111501), National Science Fund for Excellent Young Scholars (62122022), Natural Science Foundation of China (61876043, 61976052), the major key project of PCL (PCL2021A12).

^{*}Corresponding author

Email addresses: leizigin@gmail.com (Zijian Li), cairuichu@gmail.com (Ruichu Cai*), huanghaiqin-hhq@gmail.com (Haiqin Huang), huanghaiqin-hhq@gmail.com (Sili Zhang), huanghaiqin-hhq@gmail.com (Yuguang Yan), haozhifeng@stu.edu.cn (Zhifeng Hao), haozhifeng@stu.edu.cn (Zhenhua Dong)

but also enjoys diverse recommendation performance.

Keywords: Recommendation System, Causal Learning, Reinforcement Learning, Identification

1. Introduction

The interactive recommendation system [78, 79, 40], which is trained with the historical logged data, is a special type of interactive information retrieval [68] and is naturally suitable for being modeled by reinforcement learning. One of the most predominant methods is the *model-based method*, which employs a world model [15] to simulate the user behaviors from the logged data, avoiding the intractable *Deadly Triad* [71], i.e. the instability and divergence under the offline scenario.

However, model-based interactive recommendation algorithms [29, 57, 75] usually suffer from biased estimation because the world model is trained on the historical logged data with different types of bias such as the popularity bias. As a result, a biased world model generates biased rewards for policy and consequently results in suboptimal recommendation results. Inspired by the power of causal effect in debiasing, recent advances in model-based interactive recommendation methods [20] leverage the technologies of causal effect like sample reweighting (e.g. reducing the weights of the popular items) or Inverse Propensity Scoring (IPS) to build a debiased world model.

Despite their general efficacy in building a debiased world model, these methods may be still constrained by two bottlenecks. First, existing modelbased interactive recommendation algorithms usually ignore the dynamic of popularity as shown in Figure 1(a). For example, pumpkins and Christmas trees have a similar aggregated mean of popularity over time, but their popularity is different on different holidays (Christmas and Thanksgiving Day occur at the peak of the popularity in the pink line and green line respectively). If we straightforwardly employ the sample reweighting methods, due to the static aggregated mean of pumpkins' popularity, the weights of pumpkins will be overly reduced on Christmas, which is unreasonable. Second, as shown in Figure 1 (c), the negative sampling in recommendation might take the unknown samples as the negative samples [72], which results in the sampling bias. Since the sampling bias might falsely take some unpopular but positive items as negative items, it indirectly amplifies the popularity bias. Therefore, these two drawbacks result in bias estimation, i.e., overly recommending the Christmas tree at t+1, as shown in Figure 1 (b). Besides




Figure 1: The illustration of two drawbacks that lead to biased estimation. (a) The popularity of items changes over time. (b) The estimated probability of different items is gradually degenerated by ignoring the dynamic popularity and sampling bias. (c) The negative sampling technique, which uses unknown samples as negative samples, will result in sampling bias. (*Best view in color*.)

the drawbacks above, the existing methods can rarely handle the case with latent confounders

To overcome the aforementioned drawbacks, we develop the identifiable Debiased Model-based Interactive Recommendation model (iDMIR in short). First, we build a causal generation process that simultaneously considers the latent user preference confounders and time-varying popularity. To model the dynamics of popularity, we consider the popularity in different successive time intervals. Moreover, different from other debiased methods that require all observed confounders, we break this limitation by modeling the latent user variables via stochastic variational inference (SVI) [46, 33] with identification guarantees. Second, to avoid the sampling bias, we devise a debiased contrastive policy. By separately processing the positive and negative sequences, the debiased contrastive policy can achieve the goal of debiasing and aggregating the user states. We also provide the theoretical analysis of intervention distribution and the latent variables to show the unbiasedness of the world model and policy. Extensive experimental studies demonstrate that the proposed iDMIR approach outperforms several latest interactive and debiased recommendation algorithms.

2. Related Works

In this section, we first review the works about interactive recommendation systems based on reinforcement learning and debiased recommendation systems. Then we review the works about the identification of latent variables in causal models.

2.1. Interactive Recommendation Systems

Many researchers leverage reinforcement learning [63, 32, 7, 1, 2] to address the interactive recommendation problem, which can be categorized into the bandit-based methods, model-free methods and the model-based method. The bandit-based methods [43, 38] use the contextual bandit for building interactive recommendation systems. Li et.al [38] propose the contextual bandit-based method that sequentially selects articles to serve users based on contextual information. Recently, Song et.al [79] use the natural exploration in bandit to solve the click-through rate (CTR) underestimation problem. And Yang et.al [65] propose HATCH to conduct the policy learning of contextual bandits with a budget constraint. The model-free methods [13, 73, 80] employ the ideas of model-free reinforcement learning like Monte Carlo (MC) [37] and Temporal Difference (TD) [59]. Chen et.al [5] propose a tree-structured RL framework where items are sought from a balanced tree. Teng et.al [63] propose a general offline framework. Chen et.al [8] use the deterministic policy gradient [58] to model the multi-aspect preference of users. Model-based methods [81, 42, 48] simulate the behaviors of customers and sequentially learn a policy via planning. Zhao et.al [74] develop a user simulator based on Generative Adversarial Networks. Aiming to devise an unbiased simulator, Zou et.al [81] leverage the sample reweighting technique to correct the discrepancy between recommendation policy and logging policy, and Huang et.al [20] use the Inverse Propensity Scoring (IPS) for unbiased estimation. In this paper, the proposed debiased causal world model explicitly models the dynamics of popularity instead of the static popularity in existing methods.

2.2. Debiased Recommendation Systems

The proposed method is also related to the debiased recommendation system [6, 41, 21], which usually borrows the solutions of causal effect [9, 4]. Sharma et al. [56] estimate the causal effect of the recommendation system from observed data. Bonner et.al [3] propose the CausE to generate unbiased predictions under random exposure. Recently, Zhang et.al [72] proposed the popularity-bias deconfounding and adjusting method to remove or adjust the popularity via causal intervention. And Wang et.al [62] use the backdoor adjustment to address the impact of confounders. In this paper, we overcome the constraint of observed confounders and generate unbiased estimations via VAE [33]. However, these methods seldom consider the effect of latent variables. Hence other researchers investigated the debiased recommendation system with the prior causal generation process with latent variables. Recently, Cai et.al [4] consider the exposure strategies as latent variables and reconstruct these latent variables via variational autoencoder. However, without identifying the latent variables, it is hard to guarantee that the model reconstructs the true causal generation process. In this paper, we devise a causal world model and model it with identification guarantees.

2.3. Identification in Causal Models

Causal representation learning [54, 36, 44, 45, 77, 60, 39] is gaining increasing attention as a means to enhance explanations of generative models. This approach focuses on capturing latent variables of causal generation processes. One prominent contender is independent component analysis (ICA) [23, 22, 70, 69, 64, 12], a classical avenue for learning causal representations. ICA assumes a linear mixture function for the generation process. Yet. nonlinear ICA poses a formidable challenge due to the non-identifiability of latent variables unless extra assumptions are imposed on either the latent variable distribution or the generation process [27, 77, 24, 31]. Notably, recent work by Aapo et al. [25, 26, 28, 30, 17, 16] has introduced identification theories that introduce auxiliary variables such as domain indexes, time indexes, and class labels. These approaches typically assume conditional independence of latent variables and adherence to exponential families. In a departure from this exponential families assumption, Zhang et al. [35, 64] have extended identification outcomes for nonlinear ICA to include a specific number of auxiliary variables on a component-wise basis. Building upon these theoretical foundations, Yao et al. [66, 67] have successfully extracted time-delay latent causal variables and their interrelationships from sequential data, even in scenarios with stationary settings and varying distribution shifts. Additionally, Xie et al. [64] have harnessed nonlinear ICA for reconstructing joint distributions of images from disparate domains. Meanwhile, Kong et al. [35] have tackled domain adaptation challenges through component-wise identification results. In this paper, we take time-varying social networks as a special type of supervised signal and reconstruct the latent user preference with an identification guarantee.

3. Preliminaries

In this section, we first model the interactive recommendation system as a problem of model-based reinforcement learning. The t-th interaction of interactive recommendation can be separated into three steps: 1) the recommendation system suggests an item $a_t \in \mathcal{A}$ to a user $u \in \mathcal{U}^1$; 2) the user u provides feedback y_t ; 3) the future user preference is influenced by the feedback of neighbors and the historical user preference. The goal of the interactive recommendation system is to learn a model that can suggest as many as acceptable items to users in limited interactions.

Online Interactive Recommendation. Based on the aforementioned process of interaction, we can consider the process of interactive recommendation as a Markov Decision Process (MDP), which is denoted by a tuple $\mathcal{M} = (\mathcal{S}^u, \mathcal{A}, \rho, R, H, \gamma)$. Here, we let \mathcal{S}^u be the latent state space of users, which models the preference of users and is influenced by the behaviors of neighbors and their historical preference; \mathcal{A} denotes the action space which consists of items; $\rho : \mathcal{S}^u \times \mathcal{A} \to \mathcal{S}^u$ is the transition function and $R: \mathcal{S}^u \times \mathcal{A} \to y \in \{0,1\}$ is the reward function; H is the horizon and γ is the discount factor to balance the immediate rewards and future rewards. In this way, we model interactive recommendation as a reinforcement learning problem. The object of the interactive recommendation system is to optimize a policy $\pi: \mathcal{S}^u \to \mathcal{A}$ to maximize the expected γ -discounted cumulative reward $J_{\rho}(\pi) := \mathbb{E}_{\tau \sim P(\tau|\pi,\rho)} \left[\sum_{t=0}^{H} \gamma_t R_t \right]$, in which $P(\tau|\pi,\rho)$ denotes the probability of generating a trajectory $\tau := [w_0, a_0, y_0, \cdots, w_H, a_H, y_H]$ under the policy π and the transition function ρ , and $w_t = \{z_t, G_t\}$ denotes global attributes including popularity and behaviors of neighbors.

Offline Interactive Recommendation. Due to the expensive cost, it is unrealistic to directly access the real environment to obtain the rewards. As a result, the offline reinforcement learning setting is often employed to learn a policy with the historical trajectory $\mathcal{D} = \{\tau^1, \dots, \tau^N\}$, in which Nis the number of users. In the case of model-based reinforcement learning, we aim to optimize $J_{\rho}(\pi)$ by accessing the simulated environment modeled via \mathcal{D} .

4. identifiable Debiased Model-based Interactive Recommendation

4.1. Model Overview

The framework of the proposed **iDMIR** model is shown in Figure 2, including the debiased causal world model and the debiased contrastive policy. The debiased causal world model, which is developed based on the causal

¹With the abuse of notation, we let a be the items or its embedding for easy comprehension, and the same as user u.

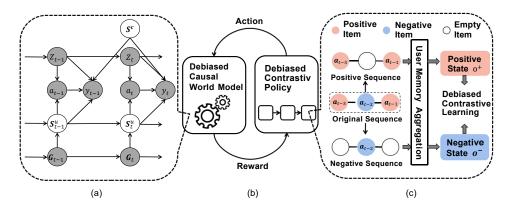


Figure 2: An illustration of iDMIR. (b) illustrates how the debiased contrastive policy and the debiased causal world model are under the framework of model-based reinforcement learning. (a) Causal graph of debiased causal world model in the interactive recommendation. (c) The debiased contrastive policy respectively use the positive and negative sequence for unbiased policy.

mechanism shown in Figure 2(a), is used to remove the bad impact of the popularity bias according to the dynamic popularity and imitate unbiased feedback. The debiased contrastive policy shown in Figure 2 (c), which is in agreement with the debiased contrastive learning, is used to avoid the bad impact of sampling bias and further select the optimum items. Hence, as shown in Figure 2(b), the proposed **iDMIR** works under the framework of model-based reinforcement learning, where the debiased contrastive policy (**policy**) suggests unbiased items (**actions**) and the debiased causal world model (**simulated environment**) provides unbiased feedback (**rewards**).

4.2. Learning Debiased Causal World Model with Identification Guarantees

Since it is too expensive to directly access the real environment, a world model [15] is desired to answer the question like "What would the feedback y_t be if a policy suggested an item a_t under user preference s_t^u and context s^{c} ". To this end, we propose the causal mechanism of the interactive recommendation shown in Figure 2 (a). First, $s_t^u, a_t, z_t, s^c \to y_t$ denotes the reward function R and describes a decision process, where the feedback y_t is determined by the user preference s_t^u , the suggested item a_t , the t-th popularity z_t and the other time-invariant context information s^c . Second, $G_t, s_{t-1}^u \to s_t^u$ denotes the transition function ρ and describes the user preference transformation process, where users preference is influenced by the preference of neighbors and their historical preference. Third, $z_{t-1} \to z_t$ and $G_{t-1} \rightarrow G_t$ denote the dynamic of popularity and preference of neighbors, respectively. This causal mechanism explicitly includes the necessary elements of the environment of reinforcement learning (R and ρ), so it is suitable to build the world model. In summary, the data generation process is formalized as Equation (1):

$$\underbrace{\mathbf{s}^{c} \sim p_{c}(\mathbf{s}^{c})}_{\text{context information}}, \underbrace{\mathbf{s}^{u}_{t} = \rho(\mathbf{s}^{u}_{t-1}, \mathbf{G}_{t})}_{\text{state transition}}, \underbrace{y_{t} = g(\mathbf{s}^{u}_{t}, a_{t}, z_{t}, \mathbf{s}^{c})}_{\text{reward generation}}, \underbrace{z_{t} = f_{z}(z_{t-1})}_{\text{popularity transition social networks transition}}, \underbrace{\mathbf{G}_{t} = f_{G}(\mathbf{G}_{t-1})}_{\text{popularity transition social networks transition}}$$
(1)

where ρ denotes the transition function and g denotes the function of reward generation. Based on the above generation process, answering the aforementioned question equals to estimating the following intervention distribution:

$$P(y_t|y_{t-1}, \boldsymbol{G}_t, \boldsymbol{G}_{t-1}, z_t, z_{t-1}, a_{t-1}, \boldsymbol{s}_{t-1}^u, do(a_t)),$$
(2)

where $do(\cdot)$ denotes the *do-calculus* [49]. Note that s_{t-1}^u can be estimated recursively based on the state transition function which will be introduced in the implementation details of the debiased causal world model.

Several methods [6, 41, 21] employ the causal generation process for debiased estimation, but these methods usually do not take the latent variables into account, leading to the negative influence of unobserved confounders in real-world scenarios. Recently, Cai et.al. [4] involve the exposure strategies as latent variables for the debiased social recommendation. However, they do not provide any identification guarantees for the latent variables, which cannot ensure the theoretical correctness in reconstructing latent variables and further the debiased estimation. To identify the debiased estimation as shown in Equation (2), we provide a series of theories as shown in Figure 3. Specifically, we use Theorem 1 to make sure that Equation (2) can be well reconstructed when the causal generation process can be well learned. Moreover, to guarantee that the causal generation process can be well learned, we propose Theorem 2 and Lemma 3 to make sure that the latent variables s_t^u and s^c are identifiable, respectively.

4.2.1. Identification of Debiased Estimation

We first show how the intervention distribution in Equation (2) can be identified up to the estimated causal generation process. More formally, the conditional distribution with do-calculus can be inferred from the observation data [50]. Therefore, by modeling the joint distribution of observation

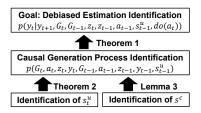


Figure 3: An illustration of theoretical framework for debiased estimation identification.

of two successive timestamps 2 i.e., t-1 and t, we can identify the debiased estimation as follows:

Theorem 1 (Identification of Debiased Estimation in Interactive Recommendation)

Suppose that the joint distribution $P(\mathbf{G}_t, a_t, z_t, y_t, \mathbf{G}_{t-1}, a_{t-1}, z_{t-1}, y_{t-1}, \mathbf{s}_{t-1}^u)$ is recovered, then the Equation (2) can be estimated under the causal model shown in Figure 2 (a).

Sketch of proof: (See Appendix A for full proof). The basic idea is that when the joint distribution is recovered, the intervention distribution can be estimated by the integral of latent variables, which is shown as follows:

$$P(y_{t}|y_{t-1}, \boldsymbol{G}_{t}, \boldsymbol{G}_{t-1}, z_{t}, z_{t-1}, a_{t-1}, \boldsymbol{s}_{t-1}^{u}, do(a_{t})) = \int \underbrace{P(y_{t}|\boldsymbol{s}^{c}, z_{t}, a_{t}, \boldsymbol{s}_{t}^{u})}_{(i)} \underbrace{P(\boldsymbol{s}^{u}_{t}|\boldsymbol{s}_{t-1}^{u}, \boldsymbol{G}_{t}, a_{t}, z_{t})}_{(ii)} \underbrace{P(\boldsymbol{s}^{c}_{t}|y_{t-1}, \boldsymbol{s}_{t-1}^{u}, z_{t-1}, a_{t-1})}_{(iii)} d\boldsymbol{s}^{u}_{t} d\boldsymbol{s}^{c}.$$

$$(3)$$

By doing this, we can leverage terms $(i) \sim (iii)$ to estimate the intervention distribution shown in Equation (3). The implementation details will be introduced by recovering the joint distribution. Technologically, we approximate the latent user preference s_t^u of terms (ii) by Equation (7), and approximate the time-invariant context information s^c of term (iii) by Equation (8). Sequentially, we can estimate unbiased feedback of term (i) by Equation (9). In summary, the intervention distribution is theoretically computable based on the debiased causal world model.

²In any successive timestamps (i.e., t-1 and t), we assume that s_{t-1}^{u} is observed since it can be estimated recursively based on the causal mechanism and s_0 is assumed to be known.

Based on the causal mechanism, we model the joint distribution with the help of stochastic variational inference and derive the evidence lower bound (ELBO) as shown in Equal (4) (See more details in Appendix B).

$$\mathcal{L}_{ELBO} = -D_{KL}(\hat{P}(\boldsymbol{s}_{t}^{u}|\boldsymbol{s}_{t-1}^{u},\boldsymbol{G}_{t},z_{t},a_{t})||P(\boldsymbol{s}_{t}^{u}|\boldsymbol{s}_{t-1}^{u},\boldsymbol{G}_{t},z_{t},a_{t})) -D_{KL}(\hat{P}(\boldsymbol{s}^{c}|z_{t-1},a_{t-1},y_{t-1},\boldsymbol{s}_{t-1}^{u})||P(\boldsymbol{s}^{c}|z_{t-1},a_{t-1},y_{t-1},\boldsymbol{s}_{t-1}^{u})) +E_{\hat{P}(\boldsymbol{s}_{t}^{u}|\boldsymbol{s}_{t-1}^{u},\boldsymbol{G}_{t},a_{t},z_{t})}E_{\hat{P}(\boldsymbol{s}^{c}|z_{t-1},a_{t-1},y_{t-1},\boldsymbol{s}_{t-1}^{u})}\ln P(y_{t}|z_{t},a_{t},\boldsymbol{s}_{t}^{u},\boldsymbol{s}^{c}) +E_{\hat{P}(\boldsymbol{s}_{t}^{u}|\boldsymbol{s}_{t-1}^{u},\boldsymbol{G}_{t},a_{t},z_{t})}E_{\hat{P}(\boldsymbol{s}^{c}|z_{t-1},a_{t-1},y_{t-1},\boldsymbol{s}_{t-1}^{u})}\ln P(y_{t-1}|z_{t-1},a_{t-1},\boldsymbol{s}_{t-1}^{u}),$$

$$(4)$$

where $D_{KL}(\cdot|\cdot)$ denotes the Kullback-Leibler divergence; $\hat{P}(\mathbf{s}^c|y_{t-1}, \mathbf{s}_{t-1}^u, z_{t-1}, a_{t-1})$ and $\hat{P}(\mathbf{s}_t^u|\mathbf{s}_{t-1}^u, \mathbf{G}_t, a_t, z_t)$ are used to approximate the distribution of \mathbf{s}^c and \mathbf{s}_t^u ; In addition, $P(y_{t-1}|z_{t-1}, a_{t-1}, \mathbf{s}_{t-1}^u, \mathbf{s}^c)$ and $P(y_t|z_t, a_t, \mathbf{s}_t^u, \mathbf{s}^c)$ denote the feedback predictors.

However, simply optimizing the ELBO cannot make sure that the latent variables i.e. s_t^u and s_c can be correctly reconstructed with theoretical guarantees. To solve this problem, we further propose Theorem 2 and Lemma 3 to show these latent variables can be reconstructed with theoretical guarantees in the following subsections.

4.2.2. Identification of user preference latent variables s_t^u

In this subsection, we first show that the user preference latent variables can be identified up to component-wise transformations. Formally, for each true latent variable $\mathbf{s}_{t,i}^u$, there exists a corresponding estimated latent variables $\hat{\mathbf{s}}_{t,i}^u$ and an invertible function $h_{u,i} : \mathbb{R} \to \mathbb{R}$, such that $\hat{\mathbf{s}}_{t,i}^u = h_{u,i}(\mathbf{s}_{t,i}^u)$. For better understanding, we suppose that the \mathbf{s}^c and \mathbf{s}_t^u correspond to components in \mathbf{s}_t with indices $\{1, \dots, n_c\}$ and $\{n_c + 1, \dots, n\}$, respectively. More specifically, we let $\mathbf{s}^c = (\mathbf{s}_{t,i})_{i=1}^{n_c}$ and $\mathbf{s}_t^u = (\mathbf{s}_{t,i})_{i=n_c+1}^n$ ³. Then we leverage Theorem 2 to show that the user preference latent variables are component-wise identification as follows.

Theorem 2 We follow the data generation process in Figure 2(a) and make the following assumptions:

• A1 (Smooth and Positive Density): The probability density function of latent variables is smooth and positive, i.e., $p(\mathbf{s}_t|\mathbf{s}_{t-1}, G_t, a_t, z_t)$ is smooth and $p(\mathbf{s}_t|\mathbf{s}_{t-1}, G_t, a_t, z_t) > 0$.

³For convenience, we let $s_t = [s^c; s_t^u]$ and the size of s_c and s_u be n_c and n_u , respectively.

- A2 (Conditional Independence): Conditioned on G_t and \mathbf{s}_{t-1} , $\mathbf{s}_{t,i}$ is independent of any other $\mathbf{s}_{t,j}$ for $i, j \in [n], i \neq j$, i.e., $\log p(\mathbf{s}_t | \mathbf{s}_{t-1}, G_t, a_t, z_t) = \sum_{i=1}^{n} q_i(\mathbf{s}_{t,i}, \mathbf{s}_{t-1}, G_t, a_t, z_t)$, where q_i denotes the log density of the conditional distribution, i.e., $q_i := \log p(\mathbf{s}_{t,i} | \mathbf{s}_{t-1}, G_t, a_t, z_t)$
- A3 (Linear Independence): For any $\mathbf{s}_t^u \in \mathcal{Z}_t \subseteq \mathbb{R}^{n_u}$, there exist $2n_u + 1$ values of \mathbf{G}_t , i.e., $\mathbf{G}_{t,j}$ with $j = 0, 1, \dots, 2n_u$, such that the $2n_u$ vectors $\mathbf{w}(\mathbf{s}_t^u, \mathbf{s}_{t-1}^u, G_{t,j}, a_t, z_t) \mathbf{w}(\mathbf{s}_t^u, \mathbf{s}_{t-1}^u, G_{t,0}, a_t, z_t)$ with $j = 1, \dots, 2n_u$, are linearly independent, where vector $\mathbf{w}(\mathbf{s}_t^u, \mathbf{s}_{t-1}^u, G_{t,j}, a_t, z_t)$ is defined as follows:

$$w(\boldsymbol{s}_{t}^{u}, \boldsymbol{s}_{t-1}^{u}, G_{t,j}, a_{t}, z_{t})$$

$$= \left(\frac{\partial q_{0}(\boldsymbol{s}_{t,0}^{u}, \boldsymbol{s}_{t-1}^{u}, \boldsymbol{G}_{t}, a_{t}, z_{t})}{\partial \boldsymbol{s}_{t,0}^{u}}, \cdots, \frac{\partial q_{n-1}(\boldsymbol{s}_{t,n-2}^{u}, \boldsymbol{s}_{t-1}^{u}, \boldsymbol{G}_{t}, a_{t}, z_{t})}{\partial \boldsymbol{s}_{t,n-1}^{u}}, \cdots, \frac{\partial^{2} q_{0}(\boldsymbol{s}_{t,0}^{u}, \boldsymbol{s}_{t-1}^{u}, \boldsymbol{G}_{t}, a_{t}, z_{t})}{\partial (\boldsymbol{s}_{t,0}^{u})^{2}}, \cdots \right)$$

$$\frac{\partial^{2} q_{0}(\boldsymbol{s}_{t,0}^{u}, \boldsymbol{s}_{t-1}^{u}, \boldsymbol{G}_{t}, a_{t}, z_{t})}{\partial (\boldsymbol{s}_{t,0}^{u})^{2}}, \cdots \frac{\partial^{2} q_{n-1}(\boldsymbol{s}_{t,n-2} \boldsymbol{s}_{t,0}^{u}, \boldsymbol{s}_{t-1}, \boldsymbol{s}_{t,0}^{u}, \boldsymbol{G}_{t}, a_{t}, z_{t})}{\partial (\boldsymbol{s}_{t,n-1}^{u})^{2}} \right).$$

$$(5)$$

By learning the data generation process, s_t^u is component-wise identifiable.

Proof sketch. More proof is provided in Appendix C. The proof of Theorem 2 can be separated into three steps. First, we construct an invertible transformation h between the ground-truth user preference latent variables s_t^u and the estimated ones \hat{s}_t^u . Second, we leverage the variance of the time-varying social networks to construct a full-rank linear system, which contains only zero solutions. Finally, we show that the user preference latent variables are component-wise identifiable by leveraging the invertibility of the Jacobian of h.

Discussion. Theorem 2 shows that we can identify the user preference latent variables by using sufficiently varying social networks (i.e., $2n_u + 1$ different values of network structures). We can explain this conclusion in a heuristic real-world observation: The more abundant the user behaviors are, the more complex the social networks become, and the easier and more accurately the model can capture the user preference information.

4.2.3. Identification of user context latent variables s^c

Based on the component-wise identification of user preference latent variables, we further show that the user context latent variables are block-wise identifiable, meaning that the estimated context latent variables have preserved the information of the ground-truth context latent variables. Formally, we aim to show that there exists an invertible mapping $h'_c: \mathcal{S}^c \to \mathcal{S}^c$ between the estimated context latent variables and the true part.

Lemma 3 We follow the data generation process in Figure 2(a) and make assumptions A1-A3. Moreover, we make the following assumption. For any set $A_s \in S$ with the following two properties:

- A_s has nonzero probability measure, i.e., P[{s ∈ A_s}|{G_t = G'}] > 0 for any G' ∈ G.
- A_s cannot be expressed as $B_{s^c} \times S^u$ for any $B_{s^c} \subset S^c$.

 $\exists G_1, G_2 \in \mathcal{G}, such that$

$$\int_{s \in A_s} P(s|G_1) ds \neq \int_{s \in A_s} P(s|G_2) ds.$$
(6)

By modeling the data generation process, s^c is block-wise identifiable.

The proof of Lemma 3 can be found in the Appendix Appendix D. Lemma 3 shows that the context latent variables can be block-wise identifiable when the p(s|G) changes sufficiently across different timestamps. In summary, we can identify the user preference and context latent variables and further identify the intervention probability.

4.3. Implementation of identifiable Debiased Model-based Interactive Recommendation System

Based on the theoretical results, we propose the identifiable Debiased Model-based Interactive Recommendation System (iDMIR) as shown in Figure 2, which contains a debiased causal world model and a debiased contrastive policy.

4.3.1. Implementation of $\hat{P}(\boldsymbol{s}_t^u | \boldsymbol{s}_{t-1}^u, \boldsymbol{G}_t, a_t, z_t)$.

We can find that $\hat{P}(s_t^u | s_{t-1}^u, G_t, a_t, z_t)$ contains a recursive form, reflecting that the current user preference is controlled by the historical user's and neighbors' preference, the popularity as well as suggested items, so we employ a recursive neural architecture to reconstruct the latent user preference and let s_0^u be a zero vector. Formally, we have:

$$\boldsymbol{s}_t^u = f_s(\boldsymbol{s}_{t-1}^u, \boldsymbol{G}_t, \boldsymbol{a}_t, \boldsymbol{z}_t; \boldsymbol{\theta}_s), \tag{7}$$

in which θ_s is the training parameter. $f_s(\cdot)$ consists of a self-attention network, two feed-forward networks (FFN), a gated recurrent neural network (GRU), two linear layers, and layer normalization with a hidden state size of 64 dimensions.

Please note that Equation (7) can reconstruct s_t^u recursively, so it is a special type of recursive neural networks and can be considered as a cell function. We further assume that $P(s_t^u | s_{t-1}^u, G_t, a_t, z_t)$ are delta distributions, so the value of $D_{KL}(\hat{P}(s_t^u | \cdot) || P(s_t^u | \cdot)$ (we ignore the conditional variables for convenience) equals to 0 according to Proposition 4. The proof is provided in supplementary materials.

Proposition 4 (*KL-Divergence under Delta Distribution Assumption.*) The *KL-divergence* $D_{KL}(\hat{P}(\boldsymbol{s}_t^u|\cdot)||P(\boldsymbol{s}_t^u|\cdot)$ is zero if $P(\boldsymbol{s}_t^u|\cdot)$ is a delta distribution with the optimal parameters $\hat{P}^* = \operatorname{argmax}_{\hat{P}} \mathcal{L}_{ELBO}$.

Proof We are proof by contradiction. First, we suppose that $D_{KL}(Q(\mathbf{s}_t^u|\cdot)||P(\mathbf{s}_t^u|\cdot) \neq 0$. Then, given the delta distribution $P(\mathbf{s}_t^u|\cdot)$, there must exist an instance \mathbf{s}_t^u such that $Q*(\mathbf{s}_t^u|\cdot) \neq 0$, $P(\mathbf{s}_t^u|\cdot) = 0$. It follows that $D_{KL}(Q(\mathbf{s}_t^u|\cdot)||P(\mathbf{s}_t^u|\cdot) \rightarrow \infty$ and results in an under-optimized score $\mathcal{L}_{ELBO} \rightarrow -\infty$, which is a contradiction.

4.3.2. Implementation of $\hat{P}(\mathbf{s}^{c}|z_{t-1}, a_{t-1}, y_{t-1}, \mathbf{s}_{t-1}^{u})$.

Similar to Equation (7), we employ another to approximate $P(\mathbf{s}^c | z_{t-1}, a_{t-1}, y_{t-1}, \mathbf{s}^u_{t-1})$. Different from $P(\mathbf{s}^u_t | \cdot)$, we assume $P(\mathbf{s}^c) \sim \mathcal{N}(0, 1)$. So we have:

$$\boldsymbol{\mu}^{c}, \boldsymbol{\sigma}^{c} = f_{c}(y_{t-1}, \boldsymbol{G}_{t-1}, z_{t-1}, a_{t-1}; \theta_{c})$$
$$\boldsymbol{s}^{c} = \boldsymbol{\mu}^{c} + \delta \boldsymbol{\sigma}^{c}, \tag{8}$$

in which θ_c is the training parameter; μ^c and σ^c denote the mean and variance. δ is a noise variable $\delta \sim \mathcal{N}(0, 1)$. $f_c(\cdot)$ consists of a self-attention network, an FFN, two linear layers, and layer normalization with a hidden state size of 64 dimensions.

4.3.3. Implementation of $P(y_{t-1}|z_{t-1}, a_{t-1}, s_{t-1}^u)$ and $P(y_t|z_t, a_t, s_{t-1}^u, s^c)$.

Since $P(y_{t-1}|z_{t-1}, a_{t-1}, s_{t-1}^u, s^c)$ and $P(y_t|z_t, a_t, s_{t-1}^u, s^c)$ share a similar form, we also employ the same neural architecture to reconstruct the feedback. Formally, we have:

$$y_t = f_y(z_t, a_t, \boldsymbol{s}_t^u, \boldsymbol{s}^c; \theta_y), \tag{9}$$

in which θ_y is the training parameter. When predicting y_t , we take s^c as input, when predicting y_{t-1} , we take a zero vector to replace s^c . In summary,

we can learn the debiased causal world model by optimizing Equation (4). During inference, we first reconstruct the s_t^u and s^c , and then predict the feedback of users given z_t and a_t as shown in Equation (3).

4.4. Debiased Contrastive Policy

It is important to build negative samples for recommendation algorithms. There are mainly two approaches: using the true negative samples and taking the unknown samples as negative samples. On one hand, we train the model with the true negative samples, but the limited negative samples have exposure bias caused by the previous recommendation model, and make it hard to aggregate the ideal state for the policy. On the other hand, the unknown samples are treated as negative ones, which is unreasonable, since we do not know the users' preference for the unobserved items.

To address these problems, we propose a debiased contrastive policy, which not only avoids the sampling bias but also well aggregates the information about what the users like and dislike. In detail, we first split a historical selected item sequence into a positive sequence and a negative sequence. For example, we split $seq = (a_{t-3}^+, a_{t-2}^-, a_{t-1}^+)$ into a positive sequence $seq^+ = (a_{t-3}^+, a_{0}, a_{t-1}^-)$ and a negative sequence $seq^- = (a_{0}, a_{t-2}^-, a_{0})$, where a^+, a^-, a_{0} denotes the positive, negative and empty items respectively. After that, we can obtain the contrastive o_{t-1} with a shared gated recurrent unit (GRU) [11] function shown in Equation (10).

$$o_{t-1} = o_{t-1}^+ - o_{t-1}^- = GRU(seq^+) - GRU(seq^-),$$
(10)

where o_{t-1} denotes the policy state at t-1 timestamp. And we formalize the Q-function as follows:

$$Q(o_{t-1}, a_{t-1}; \theta_q) = e^{a_t^{\mathsf{T}}(o_{t-1})},\tag{11}$$

where θ_q is the training parameters of the state value function. This Q-function consists of a self-attention network, two FFNs, a GRU, four linear layers, and layer normalization with a hidden state size of 64 dimensions. In addition, we follow the paradigm of DQN [47] and train the Q-network by minimizing the following loss function:

$$\mathcal{L}_{\theta_q} = \mathbb{E}_{(o_t, a_t, y_t, o_{t+1})}[(r_t - Q(o_t, a_t; \theta_q))^2], r_t = y_t + \gamma \max_a Q(o_{t+1}, a_{t+1}; \theta_q),$$
(12)

in which the r_t is the target value and θ_q is the training parameter of the Qnetwork. We can also follow the paradigm of double-DQN [61] and rewrite the target values. In order to prove that the Q function in Equation (11) is unbiased, we raise Proposition 5 based on the unbiased loss in contrastive learning [10]. This theoretical result shows that the implementation of the debiased contrastive policy can favor the learning of unbiased item embedding and further the learning of the debiased policy.

Definition 1 (Unbaised Loss in contrastive Learning [10]) We let (a, o^+) and (a, o^-) be the similar and dissimilar pairs respectively, and the unbiased loss can be formalized as $\mathcal{L}_u = -\log \frac{e^{a_t^T o_t^+}}{e^{a_t^T o_t^+} + e^{a_t^T o_t^-}}$.

Proposition 5 (Unbiased Q-function) Given positive trajectory and negative trajectory, Equation (11) can estimate debiased results with the optimal parameters $Q^* = \arg \min_Q \mathcal{L}_{\theta_a}$.

Proof Since sigmoid(·) is a monotone increasing function, we have $e^{a_t^{\mathsf{T}}(o_t^+ - o_t^-)} \propto \log(siqmoid(e^{a_t^{\mathsf{T}}(o_t^+ - o_t^-)})))$. Moreover, we have:

$$-\log(sigmoid(e^{a_t^{\mathsf{T}}(o_t^+ - o_t^-)}))) = -\log\frac{e^{a_t^{\mathsf{T}}o_t^+ - a_t^{\mathsf{T}}o_t^-}}{e^{a_t^{\mathsf{T}}o_t^+ - a_t^{\mathsf{T}}o_t^-} + 1} = -\log\frac{e^{a_t^{\mathsf{T}}o_t^+}}{e^{a_t^{\mathsf{T}}o_t^+} + e^{a_t^{\mathsf{T}}o_t^-}},$$
(13)

Hence, minimizing \mathcal{L}_{θ_q} equals to employ the unbias loss in contrastive learning.

According to proposition 5, we can find that predicting the feedback by simply subtracting the negative state from the positive state is equivalent to the unbiased contrastive loss. So optimizing \mathcal{L}_{θ_q} is propitious to learning an unbiased embedding of a_t .

4.5. Model Summary

By combining the debiased causal world model and the debiased contrastive policy, we train the whole model under the framework of modelbased reinforcement learning as shown in Algorithm 1. The training procedure can be summarized into four steps. First, we pretrain the debiased causal world model with the logged dataset. Second, for each user, the debiased contrastive policy chooses items a_t under the ϵ -greedy policy and interacts with the debiased causal world model to collect simulated trajectory τ^u . Third, we use the simulated trajectory τ^u to optimize the state value function. Forth, since it is hard to obtain an ideal pretrained debiased causal world model, we further finetune it after optimizing the state value function.

Algorithm 1 debiased model-based interactive recommendation (DMIR).

```
Initialization:
    set \leftarrow \{\mathcal{D}, \mathcal{K}_c, \mathcal{K}_q\}
    \{k, u, i\} \leftarrow 1
Repeat
     \{w_t, a_t, y_t, w_{t+1}\} \leftarrow \mathcal{D}
    optimize \theta_s, \theta_c, \theta_y by minimizing \mathcal{L}_{ELBO}.
Until k = \mathcal{K}_c
While (not convergence):
    Initialize a empty simulated trajectory set \mathcal{D}_s = \emptyset
    Repeat
        Collect \tau^{u} for each user by interacting with the debiased causal world
model and add it into \mathcal{D}_s;
   Until u = N
   Repeat
        \{w_t, a_t, y_t, w_{t+1}\} \leftarrow \mathcal{D}_s
        optimize \theta_q by minimizing \mathcal{L}_{\theta_q}.
     Until i = \mathcal{K}_q
   Repeat
        \{w_t, a_t, y_t, w_{t+1}\} \leftarrow \mathcal{D}_s
        optimize \theta_s, \theta_c, \theta_y by minimizing ELBO.
     Until i = \mathcal{K}_c
End
```

5. Experiments

5.1. Setup

5.1.1. Datasets

In order to evaluate the performance of our method, we conduct experiments on three published datasets (including Ciao, Epinions, and Yelp) with explicit feedback.

- **Ciao** is a published dataset for social recommendation. The source cites of Ciao allows users to add friends to their 'Circle of Trust', and rate items.
- **Epinions** is a benchmark dataset for the social recommendation In Epinions, a user can rate and give comments on items. Besides, a user can also select other users as their trusters. Note that we treat the trust graphs as social networks.

• Yelp is an online review platform where users review local businesses (e.g., restaurants and shops). The user-item interactions and the social networks are extracted in the same way as Epinions.

5.1.2. Evaluation Setting and Metrics

To evaluate the performance of recommendation algorithms based on reinforcement learning, one should evaluate the trained policy through the online A/B test. But it is too difficult and expensive to conduct the experiment on the real platform. Hence we follow [5, 13, 52, 81] and simulate the real-world environment with the logging data. In detail, we simulate the ground truth item embedding and user preference. For the ground truth item embedding, we follow [81] and use a standard rank-H-restricted matrix factorization model [51] to train the ground truth user embedding \boldsymbol{u}_g and the item embedding \boldsymbol{a}_g , i.e., $P(1|\boldsymbol{u}_g, \boldsymbol{a}_g) = \text{sigmoid}(\boldsymbol{u}_g^{\mathsf{T}}\boldsymbol{a}_g)$. Since the users might lose patience when similar items are repeatedly recommended, the probability that user \boldsymbol{u}_g will buy \boldsymbol{a}_g can be formalized as $P(1|\boldsymbol{u}_g, \boldsymbol{a}_g) = \text{sigmoid}(\boldsymbol{u}_g^{\mathsf{T}}\boldsymbol{a}_g) * \alpha^c$, in which α is the decay rate of interest and c denotes how many times user \boldsymbol{u} has been recommended item \boldsymbol{a}_g .

To measure the performance of recommendation algorithms, we consider the widely-used evaluation metrics like Hit Ratio (HR) and Normalized Discounted Cumulative Gain (NDCG) within the top-K positions (we report K=20 and K=50 in our experiments). In addition, we use the diversity to measure the richness of recommendation results and the F-measure as a combined metric of diversity and hit ratio.

5.1.3. Implementation Details

We use the Pytorch framework to implement all the methods and deploy them on NVIDIA A100. The hyperparameters used in all the datasets are shown in Table 1, in which buffer size denotes the size of the experience replay buffer of reinforcement learning; update size denotes the policy will be updated when the amount of data in the experience replay buffer is greater than the update size; γ denotes the discount factor to balance the immediate rewards and future rewards; target update denotes the update frequency of the target network in the policy; memory size denotes the number of items that the policy can memorize; epsilon start denotes the value of ϵ at the beginning of the experiment. We repeat each experiment over 5 random seeds.

5.1.4. Compared Methods

We compare the proposed debiased model-based interactive recommendation model with model-free methods like **DQN-r** [76], **DoubleDQN-**

Table 1: Hyperparameters setting under three datasets.

	Ciao	Epinions	Yelp
learning rate	0.001	0.001	0.001
batch size	1024	1024	1024
buffer size	50000	50000	50000
update size	10000	10000	10000
γ	0.95	0.95	0.95
target update	1000	1000	1000
droprate	0.3	0.3	0.3
dimension	64	64	64
memory size	20	20	20
epsilon start	0.3	0.5	0.7

r [61], **GAIL** [19], **DC** [63] and consider model-based methods including **SOFA**, [20], **DEMER** [55] and **PDQ** [81]. We also consider the banditbased method **HATCH** [65]. Apart from this, the recommendation method based on graph neural networks like **LightGCN** [18] is considered. We also consider the causality-based methods: Popularity-bias Deconfounding and Adjusting (**PDA**) [72], IPS Estimator (**MF-IPS**) [53] and doubly robust estimator (**MRDR-DL**) [14].

5.2. Experiment Results

In this subsection, we conduct experiments to answer the following three **R**esearch **Q**uestions (**RQ**): **RQ1**: How is the performance of the proposed method compared with existing methods? **RQ2**: How the usage of unknown samples in negative sampling aggravates the impact of bias? Can the proposed debiased contrastive policy mitigate the harmful effect caused by the negative bias? **RQ3**: Can the proposed debiased causal world model be equipped with other reinforcement learning methods and promote their performances?

5.2.1. Debiased Performance (RQ1)

In this part, we first investigate the debiased performance of the proposed DMIR method, which is shown in Table 1. According to the experiment results, we can find that:

- DMIR outperforms the other methods on most of the metrics with a large room for improvement, which is attributed to both the debiased causal world model and the debiased contrastive policy.
- The model-based methods perform better, since these models simulate the debiased estimation and benefit the policy learning. Note that DMIR outperforms GAIL in nearly all metrics, except the diversity,

Methods	F-measure	Diversity	$\mathrm{HR}@20$	$\mathrm{HR}@50$	NDCG@20	NDCG@50
LightGCN	-	-	0.2279	0.0909	0.3399	0.1845
PDA	-	-	0.2659	0.1064	0.3928	0.2144
MF-IPS	-	-	0.2635	0.1039	0.3902	0.2123
MRDR-DL	-	-	0.2675	0.1047	0.3972	0.2174
DGRec	-	-	0.1973	0.2587	0.3376	0.4692
HATCH	0.2054	0.1438	0.3593	0.3484	0.3912	0.3689
SOFA	0.1251	0.0770	0.3340	0.1752	0.3867	0.2437
DC	0.1343	0.0833	0.3458	0.1924	0.3906	0.2543
DQN-r	0.1177	0.0721	0.3208	0.1706	0.3715	0.2352
DDQN-r	0.1460	0.0914	0.3623	0.2042	0.4025	0.2661
PDQ	0.2106	0.1418	0.4091	0.2859	0.4335	0.3307
DEMER	0.2341	0.1549	0.4789	0.3531	0.4888	0.3913
GAIL	0.2314	0.1545	0.4605	0.3228	0.4763	0.3682
GSA-M	0.3134	0.3019	0.3594	0.1716	0.4132	0.2342
DMIR	0.4076	0.3440	0.5000	0.3722	0.5244	0.4183

Table 2: Experiment results of Ciao Datasets.

Table 3: Experiment results of Epinion Dataset.

Methods	F-measure	Diversity	HR@20	HR@50	NDCG@20	NDCG@50
LightGCN	-	-	0.2198	0.0873	0.3250	0.1770
PDA	-	-	0.2053	0.0821	0.3032	0.1655
MF-IPS	-	-	0.1966	0.0766	0.2912	0.1579
MRDR-DL	-	-	0.2224	0.0871	0.3298	0.1786
DGRec	-	-	0.1916	0.2709	0.3162	0.4828
HATCH	0.3511	0.2761	0.4819	0.4825	0.4817	0.4823
SOFA	0.1325	0.0854	0.2953	0.1612	0.3530	0.2266
DC	0.1915	0.1321	0.3481	0.2029	0.3867	0.2605
DQN-r	0.1427	0.0955	0.2822	0.1588	0.3390	0.2210
DDQN-r	0.2347	0.1713	0.3727	0.2416	0.4099	0.2953
PDQ	0.2932	0.2028	0.5288	0.3962	0.5329	0.4324
DEMER	0.2933	0.2221	0.4316	0.3641	0.4399	0.3865
GAIL	0.2938	0.2252	0.4226	0.3677	0.4308	0.3864
GSA-M	0.3213	0.2916	0.3677	0.2066	0.4342	0.2401
DMIR	0.5176	0.4727	0.5719	0.5203	0.5794	0.5379

showing that DMIR can well keep a balance between diversity and accuracy.

- Among the static methods, PDA achieves better results than Light-GCN, verifying the efficacy of deconfounding. Other causality-based methods do not perform well, this is because the propensity score is hard to be estimated and might be influenced by the high variance and latent confounders.
- Note that we do not report the F-measure and the diversity for the static methods since these methods might repeatedly recommend similar items in multi-turn interactions, their performance on diversity

Methods	F-measure	Diversity	HR@20	HR@50	NDCG@20	NDCG@50
LightGCN	-	-	0.1797	0.0712	0.2656	0.1445
PDA	-	-	0.2836	0.1134	0.4188	0.2286
MF-IPS	-	-	0.1984	0.0776	0.2938	0.1595
MRDR-DL	-	-	0.1791	0.0701	0.2653	0.1436
DGRec	-	-	0.2351	0.3968	0.3539	0.6847
HATCH	0.4475	0.4219	0.4763	0.4756	0.4756	0.4748
SOFA	0.3421	0.2949	0.4073	0.3200	0.4421	0.3619
DC	0.2530	0.2023	0.3376	0.1983	0.3751	0.2539
DQN-r	0.2487	0.1971	0.3372	0.1948	0.3747	0.2510
DDQN-r	0.3703	0.3478	0.3991	0.3543	0.4154	0.3755
PDQ	0.4337	0.3301	0.6319	0.5856	0.6129	0.5872
DEMER	0.4287	0.4006	0.4610	0.4598	0.4634	0.4615
GAIL	0.4468	0.4233	0.4731	0.4728	0.4731	0.4731
GSA-M	0.3707	0.3174	0.3826	0.2478	0.4459	0.3078
DMIR	0.4546	0.3523	0.6406	0.6057	0.6306	0.6091

Table 4: Experiment results of Yelp Dataset.

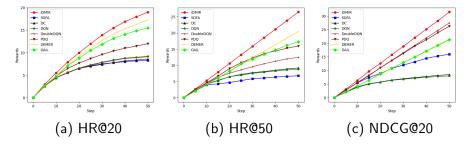


Figure 4: Evaluation of reward curve results on different datasets.

can be very low and close to zero.

Moreover, we also provide qualitative results as shown in Figure 4. According to the experiment results, we can find that iDMIR outperforms the other methods on the cumulative reward curve, which is attributed to both the debiased causal world model and the debiased contrastive policy.

5.2.2. Efficacy of the Debiased contrastive Policy (RQ2)

In this part, we aim to verify the effectiveness of the debiased contrastive policy. We first answer the question of how the usage of unknown samples in negative sampling aggravates the bad impact of bias. Hence we testify to this assumption on three reinforcement learning based methods by keeping and removing the negative sampling. According to Figure 4 on Ciao dataset, most of the reinforcement learning based methods that remove negative

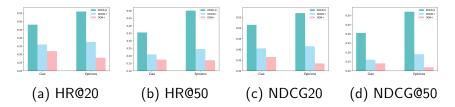


Figure 5: Experiment results among DMIR-D and other model-free based methods

sampling perform better than those that keep negative sampling, validating that the involving unknown samples in negative sampling leads to sampling bias and further degenerates the model performance.

Then we further validate the effectiveness of the debiased contrastive policy. Since both the debiased causal world model and debiased contrastive policy can mitigate the bad influence of bias, we compare the DMIR-D (the standard DMIR model without debiased causal world model) with the model-free based methods for excluding the effect of world models. According to the experiment results on the Ciao and Epinions dataset shown in Figure 3, we find that the debiased contrastive policy outperforms the other model-free based methods, reflecting that the debiased contrastive policy can well aggregate the historical item information.

5.2.3. Efficacy of the Counterfactual World Model (RQ3)

To verify the efficacy of the debiased causal world model, we consider it as an off-the-shelf plug-in. Hence we combine the debiased causal world model with the conventional model-free methods like DQN. According to the experiment results shown in Figure 5 (Figure 5 (a)-(d) and Figure 5 (e)-(h) are results of different metrics from Ciao and Epinions), we learn the following lessons: 1) Compared with the standard DMIR model and DMIR without world model, the standard DMIR model always performs better than that without the debiased causal world model. 2) the performance of the model-free based method has been improved after combining with the debiased causal world model, showing that debiased causal world model can be taken as a flexible plug-in.

6. Conclusion

This paper presents a debiased model-based interactive recommendation model under the offline scenario. For one thing, to simultaneously consider

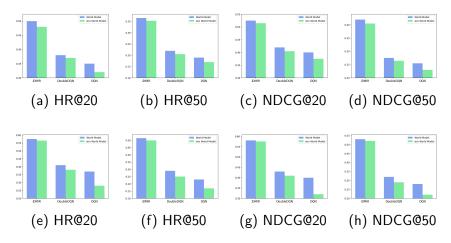


Figure 6: Experiments results between methods that use or remove the debiased causal world model.

the dynamics of popularity and remove the bad impact of popularity bias, the proposed method develops a debiased causal world model based on the causal mechanism. In addition, the identification theory guarantees the feasible unbiased estimation. For the other thing, to remove the sample bias of negative sampling, we devise the debiased contrastive policy, which coincides with the debiased contrastive learning. The success of the proposed model not only provides an effective solution for the model-based interactive recommendation problem, but also provides an off-the-shelf plug-in to enhance the performance of model-free methods.

Appendix A. Proof of Identification of Debiased Estimation

Theorem 1 (Identification of Debiased Estimation in Interactive Recommendation) Suppose that the joint distribution $P(\mathbf{G}_t, a_t, z_t, y_t, \mathbf{G}_{t-1}, a_{t-1}, z_{t-1}, y_{t-1}, \mathbf{s}_{t-1}^u)$ is recovered, then the Equation (2) can be estimated under the causal model shown in Figure 2 (a).

Proof 1 We prove that $P(y_t|y_{t-1}, G_t, G_{t-1}, z_t, z_{t-1}, a_{t-1}, s_{t-1}^u, do(a_t))$ is identifiable under the premise of the theorem with the help of the following equa-

tion:

$$P(y_t|y_{t-1}, \boldsymbol{G}_t, \boldsymbol{G}_{t-1}, z_t, z_{t-1}, a_{t-1}, \boldsymbol{s}_{t-1}^u, do(a_t)) = \int P(y_t, \boldsymbol{s}_t^u, \beta|C) d\boldsymbol{s}_t^u d\boldsymbol{s}^c$$

$$= \int P(y_t|\boldsymbol{s}_t^u, \boldsymbol{s}^c, C) P(\boldsymbol{s}_t^u|\boldsymbol{s}^c, C) P(\boldsymbol{s}^c|C) d\boldsymbol{s}_t^u d\boldsymbol{s}^c$$

$$\stackrel{(i)}{=} \int P(y_t|\boldsymbol{s}^c, z_t, a_t, \boldsymbol{s}_t^u) P(\boldsymbol{s}_t^u|\boldsymbol{s}_{t-1}^u, \boldsymbol{G}_t, a_t, z_t) P(\boldsymbol{s}^c|y_{t-1}, \boldsymbol{s}_{t-1}^u, z_{t-1}, a_{t-1}) d\boldsymbol{s}_t^u d\boldsymbol{s}^c$$
(A.1)

where $C = \{y_{t-1}, G_t, G_{t-1}, z_t, z_{t-1}, a_{t-1}, s_{t-1}^u, do(a_t)\}$ and equality $\stackrel{(i)}{=}$ is by the rule of do-calculus applied to the causal graph shown in Figure 2 (a).

Appendix B. Proof of Evidence Lower Bound

The joint distribution $P(G_t, a_t, z_t, y_t, G_{t-1}, a_{t-1}, z_{t-1}, y_{t-1}, s_{t-1}^u)$ can be modeled by optimizing the ELBO as shown in Equation (B.1).

$$\ln P(\boldsymbol{G}_{t}, a_{t}, z_{t}, y_{t}, \boldsymbol{G}_{t-1}, a_{t-1}, z_{t-1}, y_{t-1}, \boldsymbol{s}_{t-1}^{u}) \geq ELBO$$

$$ELBO = -D_{KL}(\hat{P}(\boldsymbol{s}_{t}^{u}|\boldsymbol{s}_{t-1}^{u}, \boldsymbol{G}_{t}, z_{t}, a_{t})||P(\boldsymbol{s}_{t}^{u}|\boldsymbol{s}_{t-1}^{u}, \boldsymbol{G}_{t}, z_{t}, a_{t}))$$

$$- D_{KL}(\hat{P}(\boldsymbol{s}^{c}|z_{t-1}, a_{t-1}, y_{t-1}, \boldsymbol{s}_{t-1}^{u})||P(\boldsymbol{s}^{c}|z_{t-1}, a_{t-1}, y_{t-1}, \boldsymbol{s}_{t-1}^{u}))$$

$$+ E_{\hat{P}(\boldsymbol{s}_{t}^{u}|\boldsymbol{s}_{t-1}^{u}, \boldsymbol{G}_{t}, a_{t}, z_{t})}E_{\hat{P}(\boldsymbol{s}^{c}|z_{t-1}, a_{t-1}, y_{t-1}, \boldsymbol{s}_{t-1}^{u})} \ln P(y_{t}|z_{t}, a_{t}, \boldsymbol{s}_{t}^{u}, \boldsymbol{s}^{c})$$

$$+ E_{\hat{P}(\boldsymbol{s}_{t}^{u}|\boldsymbol{s}_{t-1}^{u}, \boldsymbol{G}_{t}, a_{t}, z_{t})}E_{\hat{P}(\boldsymbol{s}^{c}|z_{t-1}, a_{t-1}, y_{t-1}, \boldsymbol{s}_{t-1}^{u})} \ln P(y_{t-1}|z_{t-1}, a_{t-1}, \boldsymbol{s}_{t-1}^{u})$$

$$(B.1)$$

Proof The proof of the ELBO is composed of three steps. First, we factorize the conditional distribution according to the Bayes theorem.

$$\begin{aligned} &\ln P(\boldsymbol{G}_{t}, a_{t}, z_{t}, y_{t}, \boldsymbol{G}_{t-1}, a_{t-1}, z_{t-1}, y_{t-1}, \boldsymbol{s}_{t-1}^{u}) \\ &= \ln \frac{P(\boldsymbol{G}_{t}, a_{t}, z_{t}, y_{t}, \boldsymbol{G}_{t-1}, a_{t-1}, z_{t-1}, y_{t-1}, \boldsymbol{s}_{t}^{u}, \boldsymbol{s}_{t-1}^{u}, \boldsymbol{s}^{c})}{P(\boldsymbol{s}_{t}^{u}, \boldsymbol{s}^{c} | \boldsymbol{G}_{t}, a_{t}, z_{t}, y_{t}, \boldsymbol{G}_{t-1}, a_{t-1}, z_{t-1}, y_{t-1}, \boldsymbol{s}_{t-1}^{u})} \\ &= \ln \frac{P(\boldsymbol{G}_{t}, a_{t}, z_{t}, y_{t}, \boldsymbol{G}_{t-1}, a_{t-1}, z_{t-1}, y_{t-1}, \boldsymbol{s}_{t-1}^{u})}{P(\boldsymbol{s}^{c} | \boldsymbol{s}_{t}^{u}, a_{t}, z_{t}, y_{t}, \boldsymbol{s}_{t-1}^{u}, a_{t-1}, z_{t-1}, y_{t-1}, \boldsymbol{s}_{t}^{u}, \boldsymbol{s}_{t-1}^{u}, \boldsymbol{s}^{c})} \end{aligned}$$

Second, we add the expectation operator on both sides of the equation and

reformalize the equation as follows:

$$\begin{aligned} &\ln P(\boldsymbol{G}_{t}, a_{t}, z_{t}, y_{t}, \boldsymbol{G}_{t-1}, a_{t-1}, z_{t-1}, y_{t-1}, \boldsymbol{s}_{t-1}^{u}) \\ &= D_{KL}(\hat{P}(\boldsymbol{s}_{t}^{u} | \boldsymbol{s}_{t-1}^{u}, \boldsymbol{G}_{t}, a_{t}, z_{t}) || P(\boldsymbol{s}_{t}^{u} | \boldsymbol{s}_{t-1}^{u}, \boldsymbol{G}_{t}, a_{t}, z_{t}, y_{t})) \\ &+ D_{KL}(\hat{P}(\boldsymbol{s}^{c} | z_{t-1}, a_{t-1}, y_{t-1}, \boldsymbol{s}_{t-1}^{u}) || P(\boldsymbol{s}^{c} | \boldsymbol{s}_{t}^{u}, a_{t}, z_{t}, y_{t}, \boldsymbol{s}_{t-1}^{u}, a_{t-1}, z_{t-1}, y_{t-1})) \\ &+ \ln \frac{P(\boldsymbol{G}_{t}, a_{t}, z_{t}, y_{t}, \boldsymbol{G}_{t-1}, a_{t-1}, z_{t-1}, y_{t-1}, \boldsymbol{s}_{t}^{u}, \boldsymbol{s}_{t-1}^{u}, \boldsymbol{s}^{c})}{\hat{P}(\boldsymbol{s}_{t}^{u} | \boldsymbol{s}_{t-1}^{u}, \boldsymbol{G}_{t}, a_{t}, z_{t}) \hat{P}(\boldsymbol{s}^{c} | z_{t-1}, a_{t-1}, y_{t-1}, \boldsymbol{s}_{t-1}^{u}, \boldsymbol{s}_{t-1}^{u})} \end{aligned}$$

Third, we obtain the last equality with the help of $D_{KL}(\cdot||\cdot) \ge 0$

$$\begin{split} &\ln P(\boldsymbol{G}_{t}, a_{t}, z_{t}, y_{t}, \boldsymbol{G}_{t-1}, a_{t-1}, z_{t-1}, y_{t-1}, \boldsymbol{s}_{t-1}^{u}) \\ &\geq \ln \frac{P(\boldsymbol{G}_{t}, a_{t}, z_{t}, y_{t}, \boldsymbol{G}_{t-1}, a_{t-1}, z_{t-1}, y_{t-1}, \boldsymbol{s}_{t}^{u}, \boldsymbol{s}_{t-1}^{u}, \boldsymbol{s}_{c}^{c})}{\hat{P}(\boldsymbol{s}_{t}^{u} | \boldsymbol{s}_{t-1}^{u}, \boldsymbol{G}_{t}, a_{t}, z_{t}) \hat{P}(\boldsymbol{s}^{c} | z_{t-1}, a_{t-1}, y_{t-1}, \boldsymbol{s}_{t-1}^{u})} \\ &= \ln \frac{P(y_{t} | z_{t}, a_{t}, \boldsymbol{s}_{t}^{u}, \boldsymbol{s}^{c}) P(\boldsymbol{G}_{t}, a_{t}, z_{t}, \boldsymbol{G}_{t-1}, a_{t-1}, y_{t-1}, \boldsymbol{s}_{t-1}^{u})}{\hat{P}(\boldsymbol{s}_{t}^{u} | \boldsymbol{s}_{t-1}^{u}, \boldsymbol{G}_{t}, a_{t}, z_{t}) \hat{P}(\boldsymbol{s}^{c} | z_{t-1}, a_{t-1}, y_{t-1}, \boldsymbol{s}_{t-1}^{u}, \boldsymbol{s}_{t-1}^{u})} \\ &= \ln \frac{P(y_{t} | z_{t}, a_{t}, \boldsymbol{s}_{t}^{u}, \boldsymbol{s}^{c}) P(\boldsymbol{G}_{t}, a_{t}, z_{t}, \boldsymbol{G}_{t-1}, a_{t-1}, y_{t-1}, \boldsymbol{s}_{t-1}^{u})}{\hat{P}(\boldsymbol{s}_{t}^{u} | \boldsymbol{s}_{t-1}^{u}, \boldsymbol{G}_{t}, z_{t}, a_{t}) \hat{P}(\boldsymbol{G}_{t}, a_{t}, z_{t}, \boldsymbol{G}_{t-1}, a_{t-1}, z_{t-1}, y_{t-1}, \boldsymbol{s}_{t-1}^{u})} \\ &= \ln \frac{P(y_{t} | z_{t}, a_{t}, \boldsymbol{s}_{t}^{u}, \boldsymbol{s}^{c}) P(\boldsymbol{s}_{t}^{u} | \boldsymbol{s}_{t-1}^{u}, \boldsymbol{G}_{t}, z_{t}, a_{t}) \hat{P}(\boldsymbol{G}_{t}, a_{t}, z_{t}, \boldsymbol{G}_{t-1}, a_{t-1}, z_{t-1}, y_{t-1}, \boldsymbol{s}_{t-1}^{u}, \boldsymbol{s}_{t-1}^{v})}{\hat{P}(\boldsymbol{s}_{t}^{u} | \boldsymbol{s}_{t-1}^{u}, \boldsymbol{G}_{t}, a_{t}, z_{t}) \hat{P}(\boldsymbol{G}_{t}, a_{t}, z_{t}, \boldsymbol{G}_{t-1}, a_{t-1}, z_{t-1}, y_{t-1}, \boldsymbol{s}_{t-1}^{u}, \boldsymbol{s}_{t-1}^{v}, \boldsymbol{s}_{t-1}^{v})}) \\ &= - D_{KL}(\hat{P}(\boldsymbol{s}_{t}^{u} | \boldsymbol{s}_{t-1}^{u}, \boldsymbol{G}_{t}, z_{t}, a_{t}) || P(\boldsymbol{s}_{t}^{u} | \boldsymbol{s}_{t-1}^{u}, \boldsymbol{G}_{t}, z_{t}, a_{t})) \\ &- D_{KL}(\hat{P}(\boldsymbol{s}^{c} | z_{t-1}, a_{t-1}, y_{t-1}, \boldsymbol{s}_{t-1}^{u}) || P(\boldsymbol{s}^{c} | z_{t-1}, a_{t-1}, y_{t-1}, \boldsymbol{s}_{t-1}^{u})) \\ &+ E_{\hat{P}(\boldsymbol{s}_{t}^{u} | \boldsymbol{s}_{t-1}^{u}, \boldsymbol{G}_{t}, a_{t}, z_{t})} E_{\hat{P}(\boldsymbol{s}^{c} | z_{t-1}, a_{t-1}, y_{t-1}, \boldsymbol{s}_{t-1}^{u})} \ln P(y_{t} | z_{t}, a_{t}, \boldsymbol{s}_{t}^{u}, \boldsymbol{s}^{c}) \\ &+ E_{\hat{P}(\boldsymbol{s}_{t}^{u} | \boldsymbol{s}_{t-1}^{u}, \boldsymbol{G}_{t}, a_{t}, z_{t})} E_{\hat{P}(\boldsymbol{s}^{c} | z_{t-1}, a_{t-1}, \boldsymbol{s}_{t-1}^{u}, z_{t-1}, \boldsymbol{s}_{t-1}^{u})} \ln P(y_{t-1} | z_{t-1}, a_{t-1}, \boldsymbol{s}_{t-1}^{u}) \\ &+ \ln P(\boldsymbol{G}_{t}, a_{t}, z_{t}, \boldsymbol{G}_{t-1}, a_{t-1}, z_{t-1}, \boldsymbol{s}_{t-1}^{u}). \end{split}$$

Since $\ln P(\mathbf{G}_t, a_t, z_t, \mathbf{G}_{t-1}, a_{t-1}, z_{t-1}, \mathbf{s}_{t-1}^u)$ is the joint distribution of observed variables which can be considered as a constant, we remove this term when optimizing the ELBO. Therefore, assuming \mathbf{s}_0^u is observed and \mathbf{s}_{t-1}^u can be calculated recursively, we finish deriving the evidence lower bound.

Appendix C. Proof of Theorem 2

Theorem 2 We follow the data generation process in Figure 2(a) and make the following assumptions:

• A1 (Smooth and Positive Density): The probability density function of latent variables is smooth and positive, i.e., $p(\mathbf{s}_t | \mathbf{s}_{t-1}, G_t, a_t, z_t)$ is smooth and $p(\mathbf{s}_t | \mathbf{s}_{t-1}, \mathbf{G}_t, a_t, z_t) > 0$.

- A2 (Conditional Independence): Conditioned on G_t and s_{t-1} , $s_{t,i}$ is independent of any other $s_{t,j}$ for $i, j \in [n], i \neq j$, i.e., $\log p(s_t | s_{t-1}, G_t, a_t, z_t) = \sum_{i=1}^{n} q_i(s_{t,i}, s_{t-1}, G_t, a_t, z_t)$, where q_i denotes the log density of the conditional distribution, i.e., $q_i := \log p(s_{t,i} | s_{t-1}, G_t, a_t, z_t)$
- A3 (Linear Independence): For any $\mathbf{s}_t \in \mathcal{Z}_t \subseteq \mathbb{R}^n$, there exist 2n + 1 values of \mathbf{G}_t , i.e., $\mathbf{G}_{t,j}$ with $j = 0, 1, \dots, 2n$, such that the 2n vectors $\mathbf{w}(\mathbf{s}_t, \mathbf{s}_{t-1}, G_{t,j}, a_t, z_t) \mathbf{w}(\mathbf{s}_t, \mathbf{s}_{t-1}, G_{t,0}, a_t, z_t)$ with $j = 1, \dots, 2n$, are linearly independent, where vector $\mathbf{w}(\mathbf{s}_t, \mathbf{s}_{t-1}, G_{t,j}, a_t, z_t)$ is defined as follows:

$$w(s_{t}, s_{t-1}, G_{t,j}, a_{t}, z_{t}) = \left(\frac{\partial q_{0}(s_{t,0}, s_{t-1}, G_{t}, a_{t}, z_{t})}{\partial s_{t,0}}, \cdots, \frac{\partial q_{n-1}(s_{t,n-2}, s_{t-1}, G_{t}, a_{t}, z_{t})}{\partial s_{t,n-1}}, \cdots, \frac{\partial^{2} q_{0}(s_{t,0}, s_{t-1}, G_{t}, a_{t}, z_{t})}{\partial s_{t,0}^{2}}, \cdots, \frac{\partial^{2} q_{n-1}(s_{t,n-2}, s_{t-1}, G_{t}, a_{t}, z_{t})}{\partial s_{t,n-1}^{2}}\right).$$
(C.1)

By learning the data generation process, s_t is component-wise identifiable.

Proof Our proof of component-wise identifiability starts from deriving relations on estimated latent space from observational equivalence, i.e., the joint distribution of the observed variables $p_{\hat{g},\hat{\rho},\hat{p}_{\hat{\beta}}}(a_t, z_t, y_t, \mathbf{G}_t, a_{t-1}, z_{t-1}, y_{t-1}, \mathbf{G}_{t-1})$ matches $p_{g,\rho,p_{\beta}}(a_t, z_t, y_t, \mathbf{G}_t, a_{t-1}, z_{t-1}, y_{t-1}, \mathbf{G}_{t-1})$ everywhere. Let g and \hat{g} be the true and estimated reward generation function, respectively. Then we can rewrite the reward generation function $y_t = (g \circ g^{-1} \circ \hat{g})(\mathbf{s}_t^u, a_t, z_t, \mathbf{s}^c)$ because of injective properties of g, \hat{g} , we can see that $\hat{g} = g \circ ((g)^{-1} \circ \hat{g}) = g \circ h$ for some function $h = (g)^{-1} \circ \hat{g}$ on the latent space. According to the data generation process in Figure 2, we can develop the relationship between sand \hat{s} with the help of the change of variables formula as follows:

$$p(\mathbf{s}_{t}^{u}, \mathbf{s}_{t-1}^{u}, \mathbf{G}_{t}) = p(h^{-1}(\hat{\mathbf{s}}_{t}^{u}), h^{-1}(\hat{\mathbf{s}}_{t-1}^{u}), \mathbf{G}_{t}) |det \frac{\partial h^{-1}(\hat{\mathbf{s}}_{t}^{u})}{\partial \mathbf{s}_{t}^{u}} ||det \frac{\partial h^{-1}(\hat{\mathbf{s}}_{t-1}^{u})}{\partial \mathbf{s}_{t-1}^{u}}|,$$
(C.2)

$$p(\boldsymbol{s}_t^u) = p(h^{-1}(\hat{\boldsymbol{s}}_t^u)) |det \frac{\partial h^{-1}(\hat{\boldsymbol{s}}_t^u)}{\partial \boldsymbol{s}_t^u}|, \qquad (C.3)$$

$$p(\mathbf{s}_{t-1}^{u}, \mathbf{G}_{t}) = p(h^{-1}(\hat{\mathbf{s}}_{t-1}^{u})) |det \frac{\partial h^{-1}(\hat{\mathbf{s}}_{t-1}^{u})}{\partial \mathbf{s}_{t-1}^{u}}|.$$
 (C.4)

Solving for the determinant terms in Equation (C.3) and Equation (C.4) and plugging them into Equation (C.2), we have:

$$p(\boldsymbol{s}_t^u | \boldsymbol{s}_{t-1}^u, \boldsymbol{G}_t) = p(h^{-1}(\hat{\boldsymbol{s}}_t^u) | h^{-1}(\hat{\boldsymbol{s}}_{t-1}^u), \boldsymbol{G}_t) \frac{p(\boldsymbol{s}_t^u)}{p(h^{-1}(\boldsymbol{s}_t^u))}.$$
 (C.5)

Sequentially, we define $q(s_t^u) = \log p(s_t^u | s_{t-1}^u, G_t)$ as the marginal log-density of the components s_t^u , and $\overline{q}(s_t^u) = \log p(s_t^u)$ We then have:

$$q(\mathbf{s}_{t}^{u}|\mathbf{s}_{t-1}^{u}, \mathbf{G}_{t}) - q(h^{-1}(\hat{\mathbf{s}}_{t}^{u})|h^{-1}(\hat{\mathbf{s}}_{t-1}^{u}), \mathbf{G}_{t}) = \overline{q}(\mathbf{s}_{t}^{u}) - \overline{q}(h^{-1}(\mathbf{s}_{t}^{u})).$$
(C.6)

Based on the conditional independence assumption, we can further have:

$$\sum_{i} \left(q_i(\boldsymbol{s}_t^u | \boldsymbol{s}_{t-1}^u, \boldsymbol{G}_t) - q_i(h^{-1}(\hat{\boldsymbol{s}}_t^u) | h^{-1}(\hat{\boldsymbol{s}}_{t-1}^u), \boldsymbol{G}_t) \right) = \overline{q}(\boldsymbol{s}_t^u) - \overline{q}(h^{-1}(\hat{\boldsymbol{s}}_t^u)).$$
(C.7)

For the ease of exposition, we adopt the following notation:

$$q_{i}^{1}(\boldsymbol{s}_{t}^{u}|\boldsymbol{s}_{t-1}^{u},\boldsymbol{G}_{t}) = \frac{\partial q_{i}(\boldsymbol{s}_{t,i}^{u}|\boldsymbol{s}_{t-1}^{u},\boldsymbol{G}_{t})}{\partial \boldsymbol{s}_{t,i}^{u}}, \quad q_{i}^{2}(\boldsymbol{s}_{t}^{u}|\boldsymbol{s}_{t-1}^{u},\boldsymbol{G}_{t}) = \frac{\partial^{2}q_{i}(\boldsymbol{s}_{t,i}^{u}|\boldsymbol{s}_{t-1}^{u},\boldsymbol{G}_{t})}{\partial (\boldsymbol{s}_{t,i}^{u})^{2}},$$
(C.8)

and take derivatives of both sides of the Equation (C.7) with respective $s_{t,j}^u$ and we have:

$$q_{j}^{1}(\boldsymbol{s}_{t,j}^{u}|\boldsymbol{s}_{t-1}^{u},\boldsymbol{G}_{t}) - \sum_{i=n_{c}+1}^{n} q_{i}^{1}(h_{i}^{-1}(\boldsymbol{s}_{t}^{u})|h^{-1}(\boldsymbol{s}_{t-1}^{u}),\boldsymbol{G}_{t}) \frac{\partial h_{i}^{-1}(\boldsymbol{s}_{t}^{u})}{\partial \boldsymbol{s}_{t,j}^{u}} = \frac{\partial \overline{q}_{\boldsymbol{s}_{t}^{u}}}{\partial \boldsymbol{s}_{t,j}^{u}} - \frac{\partial \overline{q}(h^{-1}(\hat{\boldsymbol{s}}_{t}^{u}))}{\partial \boldsymbol{s}_{t,j}^{u}}$$
(C.9)

Then we take another derivative with respect to $s_{t,k}^u$, where $j \neq k$, and we have:

$$\sum_{i=n_{c}+1}^{n} \left(q_{i}^{2}(h_{i}^{-1}(s_{t}^{u})|h^{-1}(s_{t-1}^{u}), \mathbf{G}_{t}) \frac{\partial h_{i}^{-1}(s_{t}^{u})}{\partial s_{t,j}^{u}} \frac{\partial h_{i}^{-1}(s_{t}^{u})}{\partial s_{t,k}^{u}} + q_{i}^{1}(h_{i}^{-1}(s_{t}^{u})|h^{-1}(s_{t-1}^{u}), \mathbf{G}_{t}) \frac{\partial^{2}h_{i}^{-1}(s_{t}^{u})}{\partial s_{t,j}^{u} \partial s_{t,k}^{u}} \right) = \frac{\partial^{2}\overline{q}_{s_{t}^{u}}}{\partial s_{t,j}^{u} \partial s_{t,k}^{u}} - \frac{\partial^{2}\overline{q}(h^{-1}(\hat{s}_{t}^{u}))}{\partial s_{t,j}^{u} \partial s_{t,k}^{u}},$$
(C.10)

where $\frac{\partial^2 \bar{q}_{s_t^u}}{\partial s_{t,j}^u \partial s_{t,k}^u} - \frac{\partial^2 \bar{q}(h^{-1}(\hat{s}_t^u))}{\partial s_{t,j}^u \partial s_{t,k}^u}$ does not depend on G_t . Therefore, for $G_t = G_t^0, \dots, G_t^{2n_u}$, we have $2n_u + 1$ such equations. Subtracting each equation corresponding to G_1, \dots, G_{2n_u} with the equation corresponding to G_0 results

in $2n_u$ equations:

$$\sum_{i=n_{c}+1}^{n} \left(\left(q_{i}^{2}(h_{i}^{-1}(\boldsymbol{s}_{t}^{u})|h^{-1}(\boldsymbol{s}_{t-1}^{u}), \boldsymbol{G}_{t}^{j}) - q_{i}^{2}(h_{i}^{-1}(\boldsymbol{s}_{t}^{u})|h^{-1}(\boldsymbol{s}_{t-1}^{u}), \boldsymbol{G}_{t}^{0}) \right) \frac{\partial h_{i}^{-1}(\boldsymbol{s}_{t}^{u})}{\partial \boldsymbol{s}_{t,j}^{u}} \frac{\partial h_{i}^{-1}(\boldsymbol{s}_{t}^{u})}{\partial \boldsymbol{s}_{t,k}^{u}} + \left(q_{i}^{1}(h_{i}^{-1}(\boldsymbol{s}_{t}^{u})|h^{-1}(\boldsymbol{s}_{t-1}^{u}), \boldsymbol{G}_{t}^{j}) - q_{i}^{1}(h_{i}^{-1}(\boldsymbol{s}_{t}^{u})|h^{-1}(\boldsymbol{s}_{t-1}^{u}), \boldsymbol{G}_{t}^{0}) \right) \frac{\partial^{2}h_{i}^{-1}(\boldsymbol{s}_{t}^{u})}{\partial \boldsymbol{s}_{t,j}^{u}\partial \boldsymbol{s}_{t,k}^{u}} + \left(q_{i}^{1}(h_{i}^{-1}(\boldsymbol{s}_{t}^{u})|h^{-1}(\boldsymbol{s}_{t-1}^{u}), \boldsymbol{G}_{t}^{j}) - q_{i}^{1}(h_{i}^{-1}(\boldsymbol{s}_{t}^{u})|h^{-1}(\boldsymbol{s}_{t-1}^{u}), \boldsymbol{G}_{t}^{0}) \right) \frac{\partial^{2}h_{i}^{-1}(\boldsymbol{s}_{t}^{u})}{\partial \boldsymbol{s}_{t,j}^{u}\partial \boldsymbol{s}_{t,k}^{u}} \right) = 0.$$
(C.11)

Under the linear independence condition in A3, the linear system is a $2n_u \times 2n_u$ full-rank system. Therefore, $\frac{\partial h_i^{-1}(\mathbf{s}_t^u)}{\partial \mathbf{s}_{t,j}^u} \frac{\partial h_i^{-1}(\mathbf{s}_t^u)}{\partial \mathbf{s}_{t,k}^u} = 0$ and $\frac{\partial^2 h_i^{-1}(\mathbf{s}_t^u)}{\partial \mathbf{s}_{t,j}^u} \frac{\partial h_i^{-1}(\mathbf{s}_t^u)}{\partial \mathbf{s}_{t,k}^u} = 0$ are the only solutions. Note that $\frac{\partial h_i^{-1}(\mathbf{s}_t^u)}{\partial \mathbf{s}_{t,j}^u} \frac{\partial h_i^{-1}(\mathbf{s}_t^u)}{\partial \mathbf{s}_{t,k}^u} = 0$ means that there are at most one non-zero entry in each row in the Jacobian matrix J_h . Since h is invertible, there is only one non-zero entry in each row in the Jacobian matrix J_h , meaning that s_u^t is component-wise identification.

Appendix D. Proof of Lemma 3

Lemma 3 [35] We follow the data generation process in Figure 2(a) and make assumptions A1-A3. Moreover, we make the following assumption. For any set $A_s \in S$ with the following two properties:

- A_s has nonzero probability measure, i.e., P[{s ∈ A_s}|{G_t = G'_t}] > 0 for any G'_t ∈ G.
- A_s cannot be expressed as $B_{s^c} \times S^u$ for any $B_{s^c} \subset S^c$.

 $\exists G_1, G_2 \in \mathcal{G}, such that$

$$\int_{s \in A_s} P(s|\boldsymbol{G}_1) ds \neq \int_{s \in A_s} P(s|\boldsymbol{G}_2) ds.$$
 (D.1)

By modeling the data generation process, s^c is block-wise identifiable.

Proof We split the proof into four steps for better understanding.

In Step1, we leverage the properties of the data generation process and the marginal distribution matching condition to express the marginal invariance with the indeterminacy transformation $\overline{h}: S \to S$ between the estimated and the true latent variables. The introduction of $\overline{h}(\cdot)$ allows us to formalize the block-wise identifiability condition.

In Step 2 and Step 3, we show that the estimated context latent variables \hat{s}^c do not depend on the true user preference variables s_t^u , that is, $\overline{h}(s^c)$ does not depend on the input s_t^u . To this end, in Step 2, we derive its equivalent statements which can ease the rest of the proof and avert technical issues (e.g., sets of zero probability measures). In Step 3, we prove the equivalent statement by contradiction. Specifically, we show that if \hat{s}^c depends on s_t^u , the invariance derived in Step 1 would break.

In Step 4, we use the conclusion in Step 3, the smooth and bijective properties of $h(\cdot)$, and the conclusion in Theorem 2, to show the invertibility of the indeterminacy function between the context variables, i.e., the mapping $\hat{s}^c = \overline{h}_c(s^c)$ being invertible.

Step 1. According to the data generation process in Figure 2(a), s^c is independent of G_t , it follows that for any $A_{s^c} \subseteq S^c$,

$$\mathbb{P}[\{\hat{g}_{1:n_{c}}^{-1}(\hat{y}|a_{t},z_{t})\in A_{s^{c}}\}|\{\boldsymbol{G}_{t}=\boldsymbol{G}_{t}^{1}\}] = \mathbb{P}[\{\hat{g}_{1:n_{c}}^{-1}(\hat{y}|a_{t},z_{t})\in A_{s^{c}}\}|\{\boldsymbol{G}_{t}=\boldsymbol{G}_{t}^{2}\}], \forall \boldsymbol{G}_{t}^{1}, \boldsymbol{G}_{t}^{2}\in \mathcal{G}$$

$$\longleftrightarrow$$

$$\mathbb{P}[\{\hat{y}_{t}\in(\hat{g}_{1:n_{c}}^{-1})^{-1}(A_{s^{c}}|a_{t},z_{t})\}|\{\boldsymbol{G}_{t}=\boldsymbol{G}_{t}^{1}\}] = \mathbb{P}[\{\hat{y}_{t}\in(\hat{g}_{1:n_{c}}^{-1})^{-1}(A_{s^{c}}|a_{t},z_{t})\}|\{\boldsymbol{G}_{t}=\boldsymbol{G}_{t}^{2}\}], \forall \boldsymbol{G}_{t}^{1}, \boldsymbol{G}_{t}^{2}\in \mathcal{G},$$

$$(D.2)$$

where $\hat{g}_{1:n_c}^{-1}: \mathcal{Y} \to \mathcal{S}^c$ denotes the estimated transformation from the reward to the context latent variables and $(\hat{g}_{1:n_c}^{-1})^{-1}(A_{s^c}|a_t, z_t) \subseteq \mathcal{Y}$ is the preimage set of A_{s^c} , that is, the set of estimated reward \hat{y}_t originating from context variables \hat{s}^c in A_{s^c} .

Because of the matching observation distributions between the estimated model and the true model in Equation (1), the relation in Equation (D.2) can be extended to observation y_t from the true generating process, i.e.,

Since g and \hat{g} are smooth and injective, there exists a smooth and injective $\overline{h} = \hat{g}^{-1} \circ g : S \to S$. We note that by definition $\overline{h} = h^{-1}$ where h is introduced in the proof of Theorem 2. Expressing $\hat{g}^{-1} = \overline{h} \circ g^{-1}$ and

 $\overline{h}_c: \mathcal{S} \to \mathcal{S}^c$ in Equation (D.3) yields

$$\mathbb{P}[\{\overline{h}_{c}(s) \in A_{s^{c}}\} | \{\boldsymbol{G} = \boldsymbol{G}_{t}^{1}\}] = \mathbb{P}[\{\overline{h}_{c}(s) \in A_{s^{c}}\} | \{\boldsymbol{G} = \boldsymbol{G}_{t}^{2}\}] \\ \iff \\\mathbb{P}[\{\boldsymbol{s}^{c} \in \overline{h}_{c}^{-1}(s) \in A_{s^{c}}\} | \{\boldsymbol{G} = \boldsymbol{G}_{t}^{1}\}] = \mathbb{P}[\{\boldsymbol{s}^{c} \in \overline{h}_{c}^{-1}(s) \in A_{s^{c}}\} | \{\boldsymbol{G} = \boldsymbol{G}_{t}^{2}\}] \\ \iff \\ \int_{s \in \overline{h}_{c}^{-1}(A_{s^{c}})} p(s|\boldsymbol{G}_{t}^{1}) ds = \int_{s \in \overline{h}_{s}^{-1}(A_{s^{c}})} p(s|\boldsymbol{G}_{t}^{2}) ds,$$
(D.4)

where $\overline{h}_c^{-1}(A_{s^c}) = \{s \in S : \overline{h}_c(s) \in A_{s^c}\}$ is the preimage of A_{s^c} , i.e., those latent variables containing context variables in A_{s^c} after indeterminacy transformation h.

Based on the generating process in Equation 1, we can rewrite Equation (D.4) as follows:

$$\forall A_{\boldsymbol{s}^c} \subseteq \mathcal{S}^c, \int_{[\boldsymbol{s}_t^{u^{\top}}, \boldsymbol{s}^{c^{\top}}]^{\top} \in \overline{h}_c^{-1}(A_{\boldsymbol{s}^c})} p(\boldsymbol{s}^c) \left(p(\boldsymbol{s}_t^u | \boldsymbol{G}_t^1) - p(\boldsymbol{s}_t^u | \boldsymbol{G}_t^2) \right) d\boldsymbol{s}^c d\boldsymbol{s}_t^u = 0.$$
(D.5)

Step 2. In order to show the block-identifiability of \mathbf{s}^c , we would like to prove that $\mathbf{s}^c := \overline{h}_c([\mathbf{s}^{c^{\top}}, s^{u^{\top}}_t]^{\top})$ does not depend on s^u_t . To this end, we first develop one equivalent statement (i.e., Statement 3 below) and prove it later step instead. By doing so, we are able to leverage the full-supported density function assumption to avert technical issues.

- Statement 1: $\overline{h}_c([s^{c\top}, s^{u\top}_t]^{\top})$ does not depend on s^u .
- Statement 2: $\forall s^c \in S^c$, it follows that $\overline{h}_c^{-1}(s^c) = B_{s^c} \times S^u$, where $B_{s^c} \neq \emptyset$ and $B_{s^c} \subseteq S^c$.
- Statement 3: $\forall s^c \in \mathcal{S}^c, r \in \mathbb{R}^+$, it follows that $\overline{h}_c^{-1}(\mathcal{B}_{\nabla}(s^c)) = B_{s^c}^+ \times \mathcal{S}^u$, where $\mathcal{B}_r(s^c) := \{s^{c'} \in \mathcal{S}^c : ||s^{c'} s^c||^2 < r, B_{s^c}^+ \neq \emptyset\}$, and $B_{s^c}^+ \subseteq \mathcal{S}^c$.

Statement 2 is a mathematical formulation of Statement 1. Statement 3 generalizes singletons \mathbf{s}^c in Statement 2 to open, non-empty balls $\mathcal{B}_r(\mathbf{s}^c)$. Later, we use Statement 3 in Step 3 to show the contraction to the Equation (D.5).

Using the continuity of $\overline{h}_c(\cdot)$, we can show the equivalence between Statement 2 and Statement 3 as follows. We first show that Statement 2 implies Statement 3. $\forall \mathbf{s}^c \in \mathcal{S}^c, r \in \mathbb{R}^+, \overline{h}_c^{-1}(\mathbf{s}^{c'}) = B'_{\mathbf{s}^c} \times \mathcal{S}^u$, thus the union $\overline{h}_c^{-1}(\mathcal{B}_r(\mathbf{s}^c))$ also satisfies this property, which is Statement 3. Then we show that Statement 3 implies Statement 2 by contradiction. Suppose that Statement 2 is false, then $\exists \hat{s}^c \in S^c$ such that there exist $\hat{s}^{c,B} \in \{s_{1:n_c} : s \in \overline{h}_c^{-1}(\hat{s}_c)\}$ and $\hat{s}^{u,B} \in S^u$ resulting in $\overline{h}_c(\hat{s}^B) \neq \hat{s}_c$, where $\hat{s}^B = [(\hat{s}^{c,B})^\top, (\hat{s}^{u,B})^\top]^\top$. As $\overline{h}_c(\cdot)$ is continuous, there exists $\hat{r} \in \mathbb{R}^+$ such that $\overline{h}_c(\hat{s}^B) \notin \mathcal{B}_{\hat{r}}(\hat{s}^c)$. That is, $\hat{s}^B \notin h_c^{-1}(\mathcal{B}_{\hat{r}}(\hat{s}^c))$. Also, Statement 3 suggests that $h_c^{-1}(\mathcal{B}_{\hat{r}}(\hat{s}^c)) = \hat{B}_{s^c} \times S^u$. By definition of \hat{s}^B , it is clear that $\hat{s}_{1:n_c}^B \in \hat{B}_{s^c}$. The fact that $\hat{z}^B \notin h_c^{-1}(\mathcal{B}_{\hat{r}}(\hat{s}^c))$ contradicts Statement 3. Therefore, Statement 2 is true under the premise of Statement 3. We have shown that Statement 3 implies State 2. In summary, Statement 2 and Statement 3 are equivalent, and therefore proving Statement 3 suffices to show Statement 1.

Step 3. In this step, we prove Statement 3 by contradiction. Intuitively, we show that if $\overline{h}_c(\cdot)$ depended on \hat{s}^u , the preimage $\overline{h}_c^{-1}(\mathcal{B}_r(\mathbf{s}^c))$ could be partitioned into two parts (i.e. B_s^* and $\overline{h}_c^{-1}(A_{\mathbf{s}^c}^*) B_s^*$ defined below.) The dependency between $\overline{h}_c(\cdot)$ and \hat{s}^u is captured by B_s^* , which would not emerge otherwise. In contrast, $\overline{h}_c^{-1}(A_{\mathbf{s}^c}^*) B_s^*$ also exists when $\overline{h}_c(\cdot)$ does not depend on \hat{s}^u . We evaluate the invariance relation Equation (D.5) and show that the integral over $\overline{h}_c^{-1}(A_{\mathbf{s}^c}^*) B_s^*$ (i.e., T_1) is always 0, however, the integral over B_s^* (i.e., T_2) is necessarily non-zero, which leads to the contraction with Equation (D.5) and thus shows the $\overline{h}_c(\cdot)$ cannot depend on \hat{s}^u .

First, note that because $\mathcal{B}_r(\mathbf{s}^c)$ is open $\overline{h}_c(\cdot)$ is continuous, the preimage $\overline{h}_c^{-1}(\mathcal{B}_r(\mathbf{s}^c))$ is open. In addition, the continuity of $h(\cdot)$ and the matched observation distributions $\forall \mathbf{G}' \in \mathcal{G}, \mathbb{P}[\{y \in A_y\} | \{\mathbf{G} = \mathbf{G}'\}] = \mathbb{P}[\{\hat{y} \in A_y\} | \{\mathbf{G} = \mathbf{G}'\}]$ lead to $h(\cdot)$ being bijection as shown in [34], which implies that that $\overline{h}_c^{-1}(\mathcal{B}_r(\mathbf{s}^c))$ is non-empty. Hence, $\overline{h}_c^{-1}(\mathcal{B}_r(\mathbf{s}^c))$ is both non-empty and open. Suppose that $\exists A^*_{\mathbf{s}^c} := \mathcal{B}_{r^*} := \mathcal{B}_{r^*}(\mathbf{s}^{c^*})$ where $\mathbf{s}^{c^*} \in \mathcal{S}^c, r^* \in \mathbb{R}^+$, such that $B^{s*} = \{s \in \mathcal{S} : s \in \overline{h}_c^{-1}(A^*_{\mathbf{s}^c}), \{s_{1:n_c}\} \times \mathcal{S}^u \not\subseteq \overline{h}_c^{-1}(A^*_{\mathbf{s}^c})\} \neq \emptyset$. Intuitively, B^{s*} contains the partition of the preimage $\overline{h}_c^{-1}(A^*_{\mathbf{s}^c})$ that the user preference part $s_{n_c+1:n}$ cannot take on any value in \mathcal{S}^u . Only certain values of the style part were able to produce specific outputs of indeterminacy $\overline{h}_c(\cdot)$. Clearly, this would suggest that $\overline{h}_c(\cdot)$ depends on \mathbf{s}^c . To show contraction with Equation

(D.5), we evaluate the **LHS** of Equation (D.5) with such a $A_{s^c}^*$.

$$\int_{[s^{c^{\top}}, s^{u^{\top}}]^{\top} \in \overline{h}_{c}^{-1}(A_{s^{c}}^{*})} p(s^{c}) \left(p(s^{u}|G_{1}) - p(s^{u}|G_{2}) \right) ds^{u} ds^{c}$$

$$= \underbrace{\int_{[s^{c^{\top}}, s^{u^{\top}}]^{\top} \in \overline{h}_{c}^{-1}(A_{s^{c}}^{*})/B^{s^{*}}} p(s^{c}) \left(p(s^{u}|G_{1}) - p(s^{u}|G_{2}) \right) ds^{u} ds^{c}}_{T_{1}}$$

$$+ \underbrace{\int_{[s^{c^{\top}}, s^{u^{\top}}]^{\top} \in B^{s^{*}}} p(s^{c}) \left(p(s^{u}|G_{1}) - p(s^{u}|G_{2}) \right) ds^{u} ds^{c}}_{T_{2}}.$$
(D.6)

We first look at the value of T_1 . When $\overline{h}_c^{-1}(A_{s^c}^*)/B^{s*} =, T_1$ evaluates to 0. Otherwise, by definition, we can rewrite $\overline{h}_c^{-1}(A_{s^c}^*)/B^{s*}$ as $C_{s^c}^* \times S^u$ where $C_{s^c}^* \neq and C_{s^c}^* \subset S^c$. With this expression, it follows that

$$\int_{[\boldsymbol{s}^{c}\top,\boldsymbol{s}^{u}^{\top}]^{\top}\in C_{\boldsymbol{s}^{c}}^{*}} p(\boldsymbol{s}^{c}) \left(p(\boldsymbol{s}^{u}|\boldsymbol{G}_{1}) - p(\boldsymbol{s}^{u}|\boldsymbol{G}_{2}) \right) d\boldsymbol{s}^{c} d\boldsymbol{s}^{u}$$

$$= \int_{\boldsymbol{s}^{c}\in C_{\boldsymbol{s}^{c}}^{*}} p(\boldsymbol{s}^{c}) \int_{\boldsymbol{s}^{u}\int \mathcal{S}^{u}} \left(p(\boldsymbol{s}^{u}|\boldsymbol{G}_{1}) - p(\boldsymbol{s}^{u}|\boldsymbol{G}_{2}) \right) d\boldsymbol{s}^{c} d\boldsymbol{s}^{u}$$

$$= \int_{\boldsymbol{s}^{c}\in C_{\boldsymbol{s}^{c}}^{*}} p(\boldsymbol{s}^{c})(1-1) d\boldsymbol{s}^{c} = 0.$$
(D.7)

Therefore, in both cases, T_1 evaluates to 0 for $A^*_{s^c}$.

Now, we address T_2 . As discussed above, $\overline{h}_c^{-1}(A_{s^c}^*)$ is open and nonempty. Because of the continuity of $\overline{h}_c(\cdot)$, $\forall s^B \in B^{s*}$, there exists $r(s^B) \in \mathbb{R}^+$ such that $\mathcal{B}_{r(s^B)}(s^B) \subseteq B^{s*}$. As $p(s|\mathbf{G}) > 0$ over (s, \mathbf{G}) , we have $\mathbb{P}[\{s \in B^{S*}\} | \{\mathbf{G} = \mathbf{G}'\}] \geq \mathbb{P}[\{s \in \mathcal{B}_{r(s^B)}(s^B)\} | \{\mathbf{G} = \mathbf{G}'\}] > 0$ for any $\mathbf{G} \in \mathcal{G}$. Assumption A4 indicates that $\exists \mathbf{G}_t^{1*}, \mathbf{G}_t^{2*}$, such that

$$T_{2} := \int_{[\boldsymbol{s}^{c^{\top}}, s^{u^{\top}}]^{\top} \in B_{s}^{*}} p(\boldsymbol{s}^{c}) \left(p(\boldsymbol{s}^{u} | \boldsymbol{G}_{t}^{1*}) - p(\boldsymbol{s}^{u} | \boldsymbol{G}_{t}^{2*}) \right) d\boldsymbol{s}^{c} d\boldsymbol{s}^{u} \neq 0.$$
(D.8)

Therefore, for such $A_{s^c}^*$, we would have $T_1+T_2 \neq 0$, which leads to contradiction with Equation (D.5). We have proved by contradiction that Statement 3 is true and hence Statement 1 holds, that is, $\overline{h}_c(\cdot)$ does not depend on the user preference latent variables s_u .

Step 4. With the knowledge that $\overline{h}_c(\cdot)$ does not depend on the user preference latent variables s^u , we now show that there exists an invertible mapping

between the true context variables s^c and the estimated version \hat{s}_c . As $\overline{h}(\cdot)$ is smooth over S, its Jacobian can be written as:

$$\boldsymbol{J}_{\overline{h}} = \begin{bmatrix} \boldsymbol{A} := \frac{\partial \hat{\boldsymbol{s}}^c}{\partial \boldsymbol{s}^c} \mid \boldsymbol{B} := \frac{\partial \hat{\boldsymbol{s}}^c}{\partial \boldsymbol{s}^u} \\ \hline \boldsymbol{C} := \frac{\partial \hat{\boldsymbol{s}}^u}{\partial \boldsymbol{s}^c} \mid \boldsymbol{D} := \frac{\partial \hat{\boldsymbol{s}}^u}{\partial \boldsymbol{s}^u}, \end{bmatrix}$$
(D.9)

where we use notation $\hat{\mathbf{s}}^c = \overline{h}(s)_{1:n_c}$ and $\hat{s}^u = \overline{h}(s)_{n_c+1:n}$. As we have shown $\hat{\mathbf{s}}^c$ does not depend on the user preference latent variables \mathbf{s}^u , it follows $\mathbf{B} = 0$. On the other hand, since $h(\cdot)$ is invertible over \mathcal{S} , $\mathbf{J}_{\overline{h}}$ is non-singular. Therefore, \mathbf{A} must be non-singular due to $\mathbf{B} = 0$. We note that \mathbf{A} is the Jacobian of the function $\overline{h}'_c(\mathbf{s}^c) := \overline{h}_c(s) : \mathcal{S}^c \to \mathcal{S}^c$, meaning that \mathbf{s}^c is component-wise identification.

References

- M Mehdi Afsar, Trafford Crump, and Behrouz Far. Reinforcement learning based recommender systems: A survey. ACM Computing Surveys, 55(7):1–38, 2022.
- [2] Milad Ahmadian, Sajad Ahmadian, and Mahmood Ahmadi. Rderl: Reliable deep ensemble reinforcement learning-based recommender system. *Knowledge-Based Systems*, 263:110289, 2023.
- [3] Stephen Bonner and Flavian Vasile. Causal embeddings for recommendation. In Proceedings of the 12th ACM conference on recommender systems, pages 104–112, 2018.
- [4] Ruichu Cai, Fengzhu Wu, Zijian Li, Jie Qiao, Wei Chen, Yuexing Hao, and Hao Gu. Rest: Debiased social recommendation via reconstructing exposure strategies. arXiv preprint arXiv:2201.04952, 2022.
- [5] Haokun Chen, Xinyi Dai, Han Cai, Weinan Zhang, Xuejian Wang, Ruiming Tang, Yuzhou Zhang, and Yong Yu. Large-scale interactive recommendation with tree-structured policy gradient. In *Proceedings* of the AAAI Conference on Artificial Intelligence, volume 33, pages 3312–3320, 2019.
- [6] Jiawei Chen, Hande Dong, Xiang Wang, Fuli Feng, Meng Wang, and Xiangnan He. Bias and debias in recommender system: A survey and future directions. ACM Transactions on Information Systems, 41(3):1– 39, 2023.

- [7] Xiaocong Chen, Lina Yao, Julian McAuley, Guanglin Zhou, and Xianzhi Wang. A survey of deep reinforcement learning in recommender systems: A systematic review and future directions. arXiv preprint arXiv:2109.03540, 2021.
- [8] Xu Chen, Yali Du, Long Xia, and Jun Wang. Reinforcement recommendation with user multi-aspect preference. In *Proceedings of the Web Conference 2021*, WWW '21, page 425–435, New York, NY, USA, 2021. Association for Computing Machinery.
- [9] Lu Cheng, Ruocheng Guo, and Huan Liu. Long-term effect estimation with surrogate representation. In Proceedings of the 14th ACM International Conference on Web Search and Data Mining, pages 274–282, 2021.
- [10] Ching-Yao Chuang, Joshua Robinson, Yen-Chen Lin, Antonio Torralba, and Stefanie Jegelka. Debiased contrastive learning. Advances in neural information processing systems, 33:8765–8775, 2020.
- [11] Junyoung Chung, Caglar Gulcehre, KyungHyun Cho, and Yoshua Bengio. Empirical evaluation of gated recurrent neural networks on sequence modeling. arXiv preprint arXiv:1412.3555, 2014.
- [12] Pierre Comon. Independent component analysis, a new concept? Signal processing, 36(3):287–314, 1994.
- [13] Gabriel Dulac-Arnold, Richard Evans, Hado van Hasselt, Peter Sunehag, Timothy Lillicrap, Jonathan Hunt, Timothy Mann, Theophane Weber, Thomas Degris, and Ben Coppin. Deep reinforcement learning in large discrete action spaces. arXiv preprint arXiv:1512.07679, 2015.
- [14] Siyuan Guo, Lixin Zou, Yiding Liu, Wenwen Ye, Suqi Cheng, Shuaiqiang Wang, Hechang Chen, Dawei Yin, and Yi Chang. Enhanced Doubly Robust Learning for Debiasing Post-Click Conversion Rate Estimation, page 275–284. Association for Computing Machinery, New York, NY, USA, 2021.
- [15] David Ha and J"urgen Schmidhuber. World models. arXiv preprint arXiv:1803.10122, 2018.
- [16] Hermanni Hälvä and Aapo Hyvarinen. Hidden markov nonlinear ica: Unsupervised learning from nonstationary time series. In *Conference* on Uncertainty in Artificial Intelligence, pages 939–948. PMLR, 2020.

- [17] Hermanni Hälvä, Sylvain Le Corff, Luc Lehéricy, Jonathan So, Yongjie Zhu, Elisabeth Gassiat, and Aapo Hyvarinen. Disentangling identifiable features from noisy data with structured nonlinear ica. Advances in Neural Information Processing Systems, 34:1624–1633, 2021.
- [18] Xiangnan He, Kuan Deng, Xiang Wang, Yan Li, Yongdong Zhang, and Meng Wang. Lightgcn: Simplifying and powering graph convolution network for recommendation. In Proceedings of the 43rd International ACM SIGIR conference on research and development in Information Retrieval, pages 639–648, 2020.
- [19] Jonathan Ho and Stefano Ermon. Generative adversarial imitation learning. Advances in neural information processing systems, 29, 2016.
- [20] Jin Huang, Harrie Oosterhuis, Maarten de Rijke, and Herke van Hoof. Keeping Dataset Biases out of the Simulation: A Debiased Simulator for Reinforcement Learning Based Recommender Systems, page 190–199. Association for Computing Machinery, New York, NY, USA, 2020.
- [21] Teng Huang, Cheng Liang, Di Wu, and Yi He. A debiasing autoencoder for recommender system. *IEEE Transactions on Consumer Electronics*, 2023.
- [22] Aapo Hyvärinen. Independent component analysis: recent advances. Philosophical Transactions of the Royal Society A: Mathematical, Physical and Engineering Sciences, 371(1984):20110534, 2013.
- [23] Aapo Hyvarinen, Juha Karhunen, and Erkki Oja. Independent component analysis. Studies in informatics and control, 11(2):205–207, 2002.
- [24] Aapo Hyvärinen, Ilyes Khemakhem, and Ricardo Monti. Identifiability of latent-variable and structural-equation models: from linear to nonlinear. arXiv preprint arXiv:2302.02672, 2023.
- [25] Aapo Hyvarinen and Hiroshi Morioka. Unsupervised feature extraction by time-contrastive learning and nonlinear ica. Advances in neural information processing systems, 29, 2016.
- [26] Aapo Hyvarinen and Hiroshi Morioka. Nonlinear ica of temporally dependent stationary sources. In Artificial Intelligence and Statistics, pages 460–469. PMLR, 2017.

- [27] Aapo Hyv"arinen and Petteri Pajunen. Nonlinear independent component analysis: Existence and uniqueness results. *Neural networks*, 12(3):429–439, 1999.
- [28] Aapo Hyvarinen, Hiroaki Sasaki, and Richard Turner. Nonlinear ica using auxiliary variables and generalized contrastive learning. In *The* 22nd International Conference on Artificial Intelligence and Statistics, pages 859–868. PMLR, 2019.
- [29] Eugene Ie, Chih-wei Hsu, Martin Mladenov, Vihan Jain, Sanmit Narvekar, Jing Wang, Rui Wu, and Craig Boutilier. Recsim: A configurable simulation platform for recommender systems. arXiv preprint arXiv:1909.04847, 2019.
- [30] Ilyes Khemakhem, Diederik Kingma, Ricardo Monti, and Aapo Hyvarinen. Variational autoencoders and nonlinear ica: A unifying framework. In *International Conference on Artificial Intelligence and Statis*tics, pages 2207–2217. PMLR, 2020.
- [31] Ilyes Khemakhem, Ricardo Monti, Diederik Kingma, and Aapo Hyvarinen. Ice-beem: Identifiable conditional energy-based deep models based on nonlinear ica. Advances in Neural Information Processing Systems, 33:12768–12778, 2020.
- [32] Rahul Kidambi, Aravind Rajeswaran, Praneeth Netrapalli, and Thorsten Joachims. Morel: Model-based offline reinforcement learning. Advances in neural information processing systems, 33:21810–21823, 2020.
- [33] Diederik P Kingma and Max Welling. Auto-encoding variational bayes. arXiv preprint arXiv:1312.6114, 2013.
- [34] David Klindt, Lukas Schott, Yash Sharma, Ivan Ustyuzhaninov, Wieland Brendel, Matthias Bethge, and Dylan Paiton. Towards nonlinear disentanglement in natural data with temporal sparse coding. arXiv preprint arXiv:2007.10930, 2020.
- [35] Lingjing Kong, Shaoan Xie, Weiran Yao, Yujia Zheng, Guangyi Chen, Petar Stojanov, Victor Akinwande, and Kun Zhang. Partial disentanglement for domain adaptation. In *International Conference on Machine Learning*, pages 11455–11472. PMLR, 2022.

- [36] Abhishek Kumar, Prasanna Sattigeri, and Avinash Balakrishnan. Variational inference of disentangled latent concepts from unlabeled observations. arXiv preprint arXiv:1711.00848, 2017.
- [37] Alessandro Lazaric, Marcello Restelli, and Andrea Bonarini. Reinforcement learning in continuous action spaces through sequential monte carlo methods. Advances in neural information processing systems, 20, 2007.
- [38] Lihong Li, Wei Chu, John Langford, and Robert E Schapire. A contextual-bandit approach to personalized news article recommendation. In *Proceedings of the 19th international conference on World wide* web, pages 661–670, 2010.
- [39] Zijian Li, Ruichu Cai, Guangyi Chen, Boyang Sun, Zhifeng Hao, and Kun Zhang. Subspace identification for multi-source domain adaptation. arXiv preprint arXiv:2310.04723, 2023.
- [40] Zijian Li, Ruichu Cai, Fengzhu Wu, Sili Zhang, Hao Gu, Yuexing Hao, and Yuguang Yan. Tea: A sequential recommendation framework via temporally evolving aggregations. *IEEE Transactions on Neural Net*works and Learning Systems, pages 1–12, 2022.
- [41] Dugang Liu, Pengxiang Cheng, Hong Zhu, Zhenhua Dong, Xiuqiang He, Weike Pan, and Zhong Ming. Debiased representation learning in recommendation via information bottleneck. ACM Transactions on Recommender Systems, 1(1):1–27, 2023.
- [42] Yong Liu, Zhiqi Shen, Yinan Zhang, and Lizhen Cui. Diversitypromoting deep reinforcement learning for interactive recommendation. In 5th International Conference on Crowd Science and Engineering, ICCSE '21, page 132–139, New York, NY, USA, 2021. Association for Computing Machinery.
- [43] Yong Liu, Yingtai Xiao, Qiong Wu, Chunyan Miao, Juyong Zhang, Binqiang Zhao, and Haihong Tang. Diversified interactive recommendation with implicit feedback. In *Proceedings of the AAAI Conference* on Artificial Intelligence, volume 34, pages 4932–4939, 2020.
- [44] Francesco Locatello, Stefan Bauer, Mario Lucic, Gunnar Raetsch, Sylvain Gelly, Bernhard Schölkopf, and Olivier Bachem. Challenging common assumptions in the unsupervised learning of disentangled represen-

tations. In *international conference on machine learning*, pages 4114–4124. PMLR, 2019.

- [45] Francesco Locatello, Michael Tschannen, Stefan Bauer, Gunnar Rätsch, Bernhard Schölkopf, and Olivier Bachem. Disentangling factors of variation using few labels. arXiv preprint arXiv:1905.01258, 2019.
- [46] Christos Louizos, Uri Shalit, Joris M Mooij, David Sontag, Richard Zemel, and Max Welling. Causal effect inference with deep latentvariable models. Advances in neural information processing systems, 30, 2017.
- [47] Volodymyr Mnih, Koray Kavukcuoglu, David Silver, Andrei A Rusu, Joel Veness, Marc G Bellemare, Alex Graves, Martin Riedmiller, Andreas K Fidjeland, Georg Ostrovski, et al. Human-level control through deep reinforcement learning. *nature*, 518(7540):529–533, 2015.
- [48] Ashvin Nair, Bob McGrew, Marcin Andrychowicz, Wojciech Zaremba, and Pieter Abbeel. Overcoming exploration in reinforcement learning with demonstrations. In 2018 IEEE international conference on robotics and automation (ICRA), pages 6292–6299. IEEE, 2018.
- [49] Judea Pearl. Causality. Cambridge university press, 2009.
- [50] Jonas Peters, Dominik Janzing, and Bernhard Schölkopf. *Elements of causal inference: foundations and learning algorithms*. The MIT Press, 2017.
- [51] Steffen Rendle, Christoph Freudenthaler, Zeno Gantner, and Lars Schmidt-Thieme. Bpr: Bayesian personalized ranking from implicit feedback. arXiv preprint arXiv:1205.2618, 2012.
- [52] David Rohde, Stephen Bonner, Travis Dunlop, Flavian Vasile, and Alexandros Karatzoglou. Recogym: A reinforcement learning environment for the problem of product recommendation in online advertising. *arXiv preprint arXiv:1808.00720*, 2018.
- [53] Tobias Schnabel, Adith Swaminathan, Ashudeep Singh, Navin Chandak, and Thorsten Joachims. Recommendations as treatments: Debiasing learning and evaluation. In *international conference on machine learning*, pages 1670–1679. PMLR, 2016.

- [54] Bernhard Schölkopf, Francesco Locatello, Stefan Bauer, Nan Rosemary Ke, Nal Kalchbrenner, Anirudh Goyal, and Yoshua Bengio. Toward causal representation learning. *Proceedings of the IEEE*, 109(5):612– 634, 2021.
- [55] Wenjie Shang, Yang Yu, Qingyang Li, Zhiwei Qin, Yiping Meng, and Jieping Ye. Environment reconstruction with hidden confounders for reinforcement learning based recommendation. In Proceedings of the 25th ACM SIGKDD International Conference on Knowledge Discovery & Data Mining, pages 566–576, 2019.
- [56] Amit Sharma, Jake M Hofman, and Duncan J Watts. Estimating the causal impact of recommendation systems from observational data. In Proceedings of the Sixteenth ACM Conference on Economics and Computation, pages 453–470, 2015.
- [57] Bichen Shi, Makbule Gulcin Ozsoy, Neil Hurley, Barry Smyth, Elias Z Tragos, James Geraci, and Aonghus Lawlor. Pyrecgym: A reinforcement learning gym for recommender systems. In *Proceedings of the 13th* ACM Conference on Recommender Systems, pages 491–495, 2019.
- [58] David Silver, Guy Lever, Nicolas Heess, Thomas Degris, Daan Wierstra, and Martin Riedmiller. Deterministic policy gradient algorithms. In International conference on machine learning. PMLR, 2014.
- [59] Gerald Tesauro et al. Temporal difference learning and td-gammon. Communications of the ACM, 38(3):58–68, 1995.
- [60] Frederik Träuble, Elliot Creager, Niki Kilbertus, Francesco Locatello, Andrea Dittadi, Anirudh Goyal, Bernhard Schölkopf, and Stefan Bauer. On disentangled representations learned from correlated data. In *International Conference on Machine Learning*, pages 10401–10412. PMLR, 2021.
- [61] Hado Van Hasselt, Arthur Guez, and David Silver. Deep reinforcement learning with double q-learning. In *Proceedings of the AAAI conference* on artificial intelligence, volume 30, 2016.
- [62] Wenjie Wang, Fuli Feng, Xiangnan He, Xiang Wang, and Tat-Seng Chua. Deconfounded recommendation for alleviating bias amplification. In Proceedings of the 27th ACM SIGKDD Conference on Knowledge Discovery & Data Mining, pages 1717–1725, 2021.

- [63] Teng Xiao and Donglin Wang. A general offline reinforcement learning framework for interactive recommendation. In *The Thirty-Fifth AAAI Conference on Artificial Intelligence, AAAI*, volume 2021, 2021.
- [64] Shaoan Xie, Lingjing Kong, Mingming Gong, and Kun Zhang. Multidomain image generation and translation with identifiability guarantees. In *The Eleventh International Conference on Learning Representations*.
- [65] Mengyue Yang, Qingyang Li, Zhiwei Qin, and Jieping Ye. Hierarchical adaptive contextual bandits for resource constraint based recommendation. In *Proceedings of The Web Conference 2020*, pages 292–302, 2020.
- [66] Weiran Yao, Guangyi Chen, and Kun Zhang. Temporally disentangled representation learning. arXiv preprint arXiv:2210.13647, 2022.
- [67] Weiran Yao, Yuewen Sun, Alex Ho, Changyin Sun, and Kun Zhang. Learning temporally causal latent processes from general temporal data. arXiv preprint arXiv:2110.05428, 2021.
- [68] ChengXiang Zhai. Interactive Information Retrieval: Models, Algorithms, and Evaluation, page 2444–2447. Association for Computing Machinery, New York, NY, USA, 2020.
- [69] Kun Zhang and Laiwan Chan. Kernel-based nonlinear independent component analysis. In Independent Component Analysis and Signal Separation: 7th International Conference, ICA 2007, London, UK, September 9-12, 2007. Proceedings 7, pages 301–308. Springer, 2007.
- [70] Kun Zhang and Laiwan Chan. Minimal nonlinear distortion principle for nonlinear independent component analysis. *Journal of Machine Learning Research*, 9(Nov):2455–2487, 2008.
- [71] Shangtong Zhang, Hengshuai Yao, and Shimon Whiteson. Breaking the deadly triad with a target network. In *International Conference on Machine Learning*, pages 12621–12631. PMLR, 2021.
- [72] Yang Zhang, Fuli Feng, Xiangnan He, Tianxin Wei, Chonggang Song, Guohui Ling, and Yongdong Zhang. Causal intervention for leveraging popularity bias in recommendation. In Proceedings of the 44th International ACM SIGIR Conference on Research and Development in Information Retrieval, pages 11–20, 2021.

- [73] Xiangyu Zhao, Long Xia, Liang Zhang, Zhuoye Ding, Dawei Yin, and Jiliang Tang. Deep reinforcement learning for page-wise recommendations. In *Proceedings of the 12th ACM Conference on Recommender* Systems, pages 95–103, 2018.
- [74] Xiangyu Zhao, Long Xia, Lixin Zou, Hui Liu, Dawei Yin, and Jiliang Tang. Usersim: User simulation via supervised generativeadversarial network. In *Proceedings of the Web Conference 2021*, pages 3582–3589, 2021.
- [75] Xiangyu Zhao, Long Xia, Lixin Zou, Dawei Yin, and Jiliang Tang. Toward simulating environments in reinforcement learning based recommendations. arXiv preprint arXiv:1906.11462, 2019.
- [76] Xiangyu Zhao, Liang Zhang, Zhuoye Ding, Long Xia, Jiliang Tang, and Dawei Yin. Recommendations with negative feedback via pairwise deep reinforcement learning. In Proceedings of the 24th ACM SIGKDD International Conference on Knowledge Discovery & Data Mining, pages 1040–1048, 2018.
- [77] Yujia Zheng, Ignavier Ng, and Kun Zhang. On the identifiability of nonlinear ica with unconditional priors. In *ICLR2022 Workshop on the Elements of Reasoning: Objects, Structure and Causality*, 2022.
- [78] Sijin Zhou, Xinyi Dai, Haokun Chen, Weinan Zhang, Kan Ren, Ruiming Tang, Xiuqiang He, and Yong Yu. Interactive recommender system via knowledge graph-enhanced reinforcement learning. In Proceedings of the 43rd International ACM SIGIR Conference on Research and Development in Information Retrieval, pages 179–188, 2020.
- [79] Sijin Zhou, Xinyi Dai, Haokun Chen, Weinan Zhang, Kan Ren, Ruiming Tang, Xiuqiang He, and Yong Yu. Interactive Recommender System via Knowledge Graph-Enhanced Reinforcement Learning, page 179–188. Association for Computing Machinery, New York, NY, USA, 2020.
- [80] Lixin Zou, Long Xia, Zhuoye Ding, Jiaxing Song, Weidong Liu, and Dawei Yin. Reinforcement learning to optimize long-term user engagement in recommender systems. In Proceedings of the 25th ACM SIGKDD International Conference on Knowledge Discovery & Data Mining, pages 2810–2818, 2019.
- [81] Lixin Zou, Long Xia, Pan Du, Zhuo Zhang, Ting Bai, Weidong Liu, Jian-Yun Nie, and Dawei Yin. Pseudo dyna-q: A reinforcement learning

framework for interactive recommendation. In *Proceedings of the 13th International Conference on Web Search and Data Mining*, pages 816–824, 2020.