## **LLMBind: A Unified Modality-Task Integration Framework**

Bin Zhu binzhu@stu.pku.edu.cn Peking University China

> Bin Lin Peking University China

> Junwu Zhang Peking University China

Munan Ning Peking University Peng Cheng Laboratory China

Jinfa Huang University of Rochester America

> Zhenyu Tang Peking University China

Peng Jin Peking University China

Qi Song Hong Kong Baptist University China

> Mingjun Pan Peking University China

Xing Zhou RabbitPre China

## **ABSTRACT**

In the multi-modal domain, the dependence of various models on specific input formats leads to user confusion and hinders progress. To address this challenge, we introduce **LLMBind**, a novel framework designed to unify a diverse array of multi-modal tasks. By harnessing a Large Language Model (LLM) via Mixture-of-Experts (MoE), LLMBind processes multi-modal inputs and generates taskspecific tokens, enabling the invocation of corresponding models to accomplish tasks. This unique approach empowers LLMBind to interpret inputs and generate outputs across various modalities, including image, text, video, and audio. Furthermore, we have constructed an interaction dataset comprising 400k instructions, which unlocks the ability of LLMBind for interactive visual generation and editing tasks. Extensive experimentation demonstrates that LLMBind achieves very superior performance across diverse tasks and outperforms existing models in user evaluations conducted in real-world scenarios. Moreover, the adaptability of LLMBind allows for seamless integration with the latest models and extension to new modality tasks, highlighting its potential to serve as a unified AI agent for modeling universal modalities. 1

#### **CCS CONCEPTS**

• Computing methodologies → Multi-agent planning; Computer vision tasks; Robotic planning.

#### **KEYWORDS**

AI Agent, Multimodal Large Language Models, Mixture-of-Experts

#### 1 INTRODUCTION

Recently, there has been significant progress in the field of Artificial Intelligence, including the Large Language Models (LLMs) [8, 60] for natural language processing tasks and the diffusion models [35, 43, 58] for high-quality modality generation. Nevertheless,

Li Yuan Peking University China

Visual Encoder

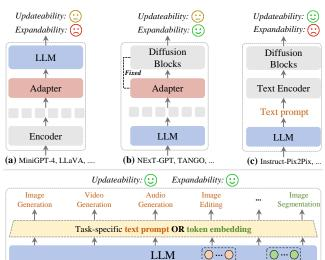


Figure 1: Existing Multimodal Large Language Models are currently designed in three ways: (a) to obtain understanding ability by adding an encode-side adapter; (b) to achieve generation ability by decode-side adapter or (c) by text prompt. Differently, our method achieves modality-task integration by (d) task-specific text prompts and token embedding.

(d) LLMBind (ours)

Task-Prompt

Tokens

ntic-Embedding

Tokens

these models are typically limited to few modalities and tasks, high-lighting the necessity to develop Multi-Modal Language Models (MLLMs) to integrate and address a broader range of tasks.

Existing methods tend to solve limited tasks and do not explore the unification of more tasks within a shared LLM. As shown in Fig. 1, we first use two characteristics to evaluate the efficacy of a framework, the **updateability** which quantifies the ease of replacing the frozen task-specific model, and the **expandability** which indicates the ability of the framework to extend to other tasks. Then, we summarize the existing MLLMs into three categories:

1

 $<sup>^1\</sup>mathrm{The}$  source code will be made publicly available.




Figure 2: Example Demonstrations. The LLMBind is designed to facilitate a user-friendly AI agent for achieving human-like conversation, interactive image, video, and audio generation, as well as interactive image editing and segmentation.

1) Encode-side Adapter, such as MiniGPT-4 [78] and LLaVA [36], typically utilize encode-side adapters to handle inputs beyond language and can only perform the visual question-answering task; 2) Decode-side Adapter [16, 27, 64], as shown in Fig. 1(b), incorporates decode-side adapters for various generation models, enhancing the adaptation of LLMs to complex multimodal tasks like generation. However, these methods lack updateability as they require training a new adapter when introducing a new generation model; 3) Text Prompt Agent [5, 65], as depicted in Fig. 1(c), can directly generate desired text prompts for specific modality tasks without additional training. However, these approaches can only perform tasks that only have text prompts as additional inputs, and cannot solve more complex visual tasks such as image segmentation.

In this work, to achieve both updateability and expandability, we introduce LLMBind, a unified framework to integrate models for various modality tasks. As depicted in Fig. 1(d), LLMBind is capable of processing two modalities: image and text. It processes these inputs through a visual encoder [46] and LLM [8], ultimately producing task-specific text prompts or token embeddings. For tasks such as video generation [10, 52], image generation [43, 58], audio generation [35, 67], and image editing [5, 14], we utilize text prompts as input to existing pre-trained generation models, significantly reducing the training complexity of our framework and enhancing its updateability. For modality tasks like image segmentation [29, 34], classification [42, 69], and detection [15] that cannot be solely addressed with text prompts, we extract relevant semantic visual information from images using learnable task-specific token embeddings. Subsequently, these embeddings are utilized as an auxiliary input to the corresponding modality-task models.

To guide the LLM to generate task-specific text prompts and token embeddings, we expand the vocabulary of LLM with learnable task-specific tokens, which can be divided into two categories: Task-Prompt Tokens and Semantic-Embedding Tokens. By training the LLM with specially designed instruction data pairs and task-specific tokens, we can instruct the model to discriminate the task type from user input and generate the corresponding text prompt or token embedding for a given multimodal task. Moreover, to better unify different modality tasks within the shared LLM, we introduce

a highly effective technique called Mixture-of-Experts (MoE), which has been used successfully in recent studies [1, 13, 13, 30, 51, 55]. By incorporating this technique, our LLMBind can handle various modality tasks by utilizing different experts to collaboratively process multi-modal tasks, as shown in Fig. 2.

In practical applications, users often require multi-turn interactive generation and editing to achieve precise and satisfactory results. For example, in image editing, users need to apply various effects repeatedly to achieve their desired visual outcome. To this end, we develop a dataset comprising 400k instructional samples for interactive generation and editing tasks. Each sample, generated by ChatGPT, is formatted as a multi-round dialogue. This dataset alleviates the scarcity of instruction data for generation and editing tasks, equipping LLMBind with robust interaction capabilities.

Extensive experiments have demonstrated LLMBind's superior performance in tasks such as referring segmentation, video generation, image generation, and audio generation, surpassing numerous specialized and multitask models. Additionally, LLMBind has exhibited remarkable performance in human evaluations of interactive generation tasks, exceeding traditional generation methods in terms of both the quality of generated data and its alignment with text. Overall, LLMBind demonstrates promising results in advancing the development of human-like MLLM and AI agents. Our Contributions to this work are as follows:

- We introduce LLMBind, a unified framework for various modality tasks, encompassing image segmentation, generation, editing, as well as video and audio generation. We employ the MoE technique to effectively handle diverse tasks.
- We devise a task-specific token strategy to seamlessly integrate different tasks into a unified MLLM, ensuring high model's updateability and expandability for emerging tasks.
- We curate an interactive dataset comprising 400k instructional data, enabling LLMBind to tackle multi-turn interactive visual generation and editing tasks.

#### 2 RELATED WORK

## 2.1 Cross-Modal Generation and Editing

Multi-modal generation has remained a highly active research area in recent years. These models [20, 28, 48, 53, 68] allow the generation of corresponding images, videos, and audio based on specified text prompts. However, this approach requires users to directly write text prompts for image generation, lacking interactive capabilities. Another approach to cross-modal generation [64, 73], combines dialogue with generation, making it more user-friendly and aligned with current user needs. Given that generated images may not always meet user requirements, image editing has emerged as another active research area within the field of artificial intelligence-generated content. Representative works in this area include Text2live [4], Imagic [24], Sdedit [41].

### 2.2 Cross-Modal Segmentation

With the introduction of frameworks such as LanguageBind [77] and ImageBind [17], which combine multi-modal data in a shared semantic space, several works focusing on cross-modal understanding [23, 36, 72, 78] have emerged. Along with these advancements, there has been a growing interest in text-guided image referring segmentation, a new approach that enables users to interact with images using user instruction. Unlike traditional semantic segmentation, which assigns class labels to pixels, referring segmentation [29, 34] aims to segment target objects based on complex textual instructions.

Table 1: Comparison of functionalities among different MLLMs. ✓ indicates capability, ✗ indicates limitation, and "-" hints at the potential for easy extension. We cover a range of tasks including text conversation (Text-Con), image comprehension (Img-Com), image generation (Img-Gen), image editing (Img-Edit), video generation (Vid-Gen), audio generation (Aud-Gen), image segmentation (Img-Seg), and image detection (Img-Det).

MLLMs	Text-Con	Img-Com	Img-Gen	Img-Edit	Vid-Gen	Aud-Gen	Img-Seg	Img-Det
LLaMA [60]	V	Х	Х	Х	Х	Х	Х	Х
Vicuna [8]	V	X	X	X	X	X	X	X
Flaminggo [2]	V	V	X	X	X	X	X	X
BLIP2 [32]	V	V	X	X	X	X	Х	Х
mPLUG-Owl [71]	V	V	X	X	X	X	Х	Х
DetGPT [44]	V	V	X	X	X	X	X	V
LLaVA [36]	V	V	X	X	X	X	X	X
Mini-GPT4 [78]	V	V	X	X	X	X	X	X
Audiogpt [22]	V	Х	X	X	X	~	Х	Х
Otter [31]	V	V	X	X	X	X	Х	Х
LISA [29]	V	V	X	X	X	X	V	Х
GLaMM [49]	V	V	X	X	X	X	V	Х
NExTGPT [64]	~	~	~	X	~	~	×	×
LLMBind (Ours)	V	V	V	V	V	V	V	-

#### 2.3 Mixture-of-Experts

The concept of Mixture-of-Experts (MoE) in artificial neural networks has evolved. Early methods activated all experts, leading to high computational requirements [12]. Subsequent research introduced sparse MoE models, where distinct experts are selectively activated using a learnable gating mechanism [13, 30, 55]. These approaches have shown success in computer vision [1, 12, 18, 62] and natural language processing [30, 55, 76] domains.

### 2.4 Multimodal Large Language Models

Recently, the emergence of Large Language Models (LLM) has ushered AI into a new era. With the open-sourcing of LLM models like LLaMA [60] and Vicuna [8], numerous research works have successfully explored methods to extend LLMs to other modalities, including video, audio, and images. This has led to the development of a variety of related MLLM models, as shown in Table 1. For instance, Flamingo [2] employs cross-attention structures for visualtext interaction, while DetGPT [44] connects multimodal LLMs with detectors, enabling object detection based on user instructions. BLIP-2 [32] encodes input images into queries using the Q-Former structure. mPLUG-Owl [71] and LLaVA [36] encode images into image features using image encoders, which are then combined with text embeddings for LLM learning. LISA [29] achieves referring segmentation by training LLMs to output mask token embeddings in an end-to-end manner. NExTGPT [64] implements multimodal generation by aligning the output of the adapter, which is added after the LLM, with the output text features from the text encoder of various generation models [35, 52].

#### 3 METHODOLOGY

In this work, we present LLMBind, a unified framework for model integration, aiming to handle various modality tasks into a shared LLM. In Section 3.1, we detail the components of LLMBind and the process of their integration. In Section 3.2, we discuss our implementation of the LoRA Mixture-of-Experts technique. In Section 3.3, we focus on the training objectives and the specific loss functions we use for model optimization. Finally, we describe the dataset crucial for the training of LLMBind in Section 3.4.

#### 3.1 LLMBind

**Overview.** The framework of LLMBind is illustrated in Fig. 3. It primarily consists of a vision transformer [46] as the image encoder, a large language model called Vicuna [8], a SAM-like mask decoder as well as image, audio, and video diffusion models [52, 57, 58] for generation and editing tasks.

**Visual Encoder and Tokenizer.** We prioritize the processing of inputs from two primary modalities: images and text. For image encoding, we employ the ViT-L/14 [46] to extract image features. We first reshape the image  $x \in \mathbb{R}^{H \times W \times C}$  into a sequence of flattened 2D patches  $X_v = [x_v^1, x_v^2, ..., x_v^N] \in \mathbb{R}^{N \times (P^2 \times C)}$ , where (H, W) is the shape of the original image, C is the number of channels,  $N = \frac{H \times W}{P^2}$  is the resulting number of image patches. The LLM uses constant latent vector size D through all of its layers, so we use two MLP layers to map the image patches to D dimensions. Similarly, text is processed through a text embedding function g, which projects it into a sequence of text tokens  $X_t = [x_t^1, x_t^2, \ldots, x_t^N] \in \mathbb{R}^{N \times D}$ , where N is the length of this text token sequence.

Task-Specific Tokens. Different multimodal tasks often require distinct network structures, making it difficult to consolidate them within a shared LLM. To overcome this challenge, we expand the vocabulary of the LLM with specially designed, learnable task-specific tokens. As shown in Fig. 4 , these tokens can be classified into two categories: Task-Prompt Tokens and Semantic-Embedding Tokens. The first category includes tokens similar to standard text tokens, such as <gen> and </gen> for image generation, <vid\_cap>

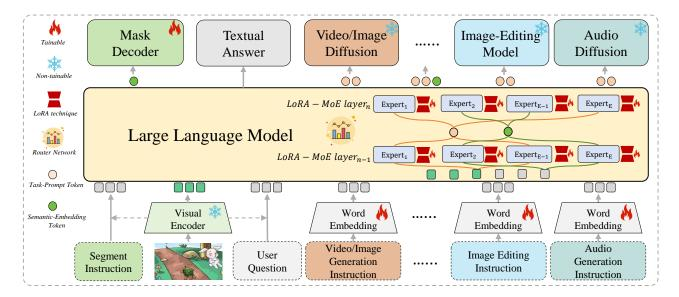


Figure 3: LLMBind architecture. Utilizing task-specific tokens, our framework implements universal multimodal understanding, segmentation, editing, and generation capabilities. During training, we employ LoRA-MoE techniques to facilitate model learning of different modality tasks and reduce computational complexity.

and </vid\_cap> for video generation, and <edit> and </edit> for image editing. These tokens appear in pairs, and the content between them represents the intermediate text prompt required for the corresponding modality task. In contrast, the second category is imbued with dense semantic information, diverging from traditional text tokens. For example, <seg> contains rich visual information related to segmented objects in an image. After decoding by a mask decoder, this token can be converted back into masks. This category also encompasses tokens like <detect> and <cls>, designed for extracting spatial coordinates and classification data in image-based tasks. This dual-token framework not only enhances the adaptability of the LLM across various modalities but also ensures scalability and extensibility.

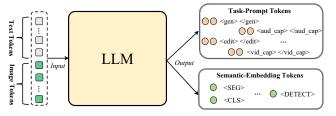


Figure 4: Task-Specific tokens include two categories: Task-Prompt Tokens and Semantic-Embedding Tokens.

Modality Task Integration. We seamlessly integrate various modality-task models in our framework using task-specific text prompts and token embeddings generated by LLM. For understanding tasks, we directly output text. In the generation and editing scenarios, we feed text prompts into the corresponding task model. Specifically, we use Stable Diffusion [52] for image generation, CoDi [58] for audio generation, ModelScopeT2V [61] for video generation, Instruct-pix2pix [5] for image editing, thus ensuring

high-quality, modality-specific output. For complex tasks such as referring segmentation, we use a single task-specific token embedding to learn the semantic information of the image features with respect to the segmentation instructions, which is then processed by a dedicated segmentation decoder. This Integration method is adaptable to various task requirements and has good extensibility.

#### 3.2 LoRA Mixture-of-Experts

To enable effective learning for different multimodal tasks through collaboration among diverse experts, we introduce a LoRA Mixture-of-Experts (MoE) technique. In the traditional transformer architecture, for a given input  $\boldsymbol{x}$ , the forward propagation process of each decoder block can be written as follows:

$$f(x) = x + f_{FFN}(x), \tag{1}$$

where  $f_{FFN}$  denotes the feed-forward network. The matrix operation of the linear layer in the FFN block can be expressed as:

$$o = Wx = W_0 x + \triangle W x,\tag{2}$$

where  $W_0 \in \mathbb{R}^{d_{in},d_{out}}$  denotes the parameter metrix,  $\triangle W \in \mathbb{R}^{d_{in},d_{out}}$  represents the parameter update and o is the output of the linear layer. After we substitute the linear layer with the MoE technique, the forward process of the MoE layer can be expressed as follows:

$$o = W_0 x + \Delta W x = W_0 x + \sum_{i=1}^{N} G(x)_i E_i(x), \tag{3}$$

$$G(x) = Softmax(x \cdot W_q), \tag{4}$$

where  $E_i(\cdot)$  denotes the *i*-th expert,  $G(\cdot)$  represents the router network in the MoE layer and  $W_g$  is a trainable parameter. Using the router network, these parallel experts can efficiently handle different multimodal tasks through collaboration. To save training cost, following LoRA-MoE [11], we adapt the experts in the MoE

layer into a low-rank format and the matrix  $\triangle W_E \in \mathbb{R}^{d_{in} \times d_{out}}$  of a single expert can be expressed as follows:

$$\Delta W_E = BA,\tag{5}$$

where  $A \in \mathbb{R}^{d_{in} \times r}$ ,  $B \in r \times \mathbb{R}^{d_{in}}$  and the rank  $r << min(d_{in}, d_{out})$ . The forward process of the second modified linear layer can be written as follows:

$$o = W_0 x + \gamma \sum_{i=1}^{N} G(x)_i E_i(x) = W_0 x + \frac{\alpha}{r} \sum_{i=1}^{N} w_i B_i A_i x, \qquad (6)$$

where  $w_i$  is the attention weight of i-th expert and  $\alpha$  is a constant hyper-parameter. This low-rank format Mixture-of-Experts greatly reduces the computational overhead imposed by MoE, resulting in a reduction of training parameters to approximately 0.3% of the total parameter count.

## 3.3 Training Objective

The training of our model involves three objectives: text autoregressive loss  $\mathcal{L}_{reg}$ , segmentation mask loss  $\mathcal{L}_{mask}$  and MoE auxiliary loss  $\mathcal{L}_{aux}$ . These objectives are combined using weighted coefficients ( $\lambda_{reg}$ ,  $\lambda_{mask}$  and  $\lambda_{aux}$ ) to compute overall objective  $\mathcal{L}$ :

$$\mathcal{L} = \lambda_{reg} \mathcal{L}_{reg} + \lambda_{mask} \mathcal{L}_{mask} + \lambda_{aux} \mathcal{L}_{aux}. \tag{7}$$

**Auto-Regressive Loss.** For task-specific text prompt training, we optimize the output of LLM through a generative loss in an auto-regressive manner. Given input tokens X, we compute the auto-regressive loss by:

$$\mathcal{L}_{\text{reg}}(\theta) = \begin{cases} -\sum_{i=1}^{N} log(p_{\theta}(x_i|X_v, X_{t, < i})), & \text{if } X_v \subseteq X \\ -\sum_{i=1}^{N} log(p_{\theta}(x_i|X_{t, < i})), & \text{if } X_v \not\subseteq X \end{cases}$$
(8)

where  $\theta$  is the trainable parameter,  $X_v$  are the image tokens,  $X_{t,<i}$  are the instruction and answer tokens in all turns before the current prediction token  $x_i$ .

**Segmentation Loss.** To compute the segmentation loss  $\mathcal{L}_{mask}$ , a combination of per-pixel Binary Cross-Entropy loss  $\mathcal{L}_{BCE}$  and Die Coefficient loss  $\mathcal{L}_{DICE}$  is used, with corresponding loss weights,  $\lambda_{bce}$  and  $\lambda_{dice}$ . Given the ground-truth targets M, the loss can be expressed as follows:

$$\mathcal{L}_{mask} = \lambda_{bce} \mathcal{L}_{BCE}(\hat{M}, M) + \lambda_{dice} \mathcal{L}_{DICE}(\hat{M}, M), \tag{9}$$

where  $\hat{M}$  represents the predicted segmentation masks.

**MoE Auxiliary Loss.** To ensure a balanced load across experts, we integrate an auxiliary loss [13]. For each MoE layer, this auxiliary loss is added to the total model loss during training. With N experts numbered from i = 1 to N, and considering a batch  $\mathcal{B}$  consisting of T tokens, we determine this auxiliary loss through the scaled dot-product of two vectors, f and P, as follows:

$$\mathcal{L}_{aux} = \alpha \cdot N \cdot \sum_{i=1}^{N} f_i \cdot P_i, \tag{10}$$

where  $\alpha$  is a multiplicative coefficient,  $f_i$  represents the proportion of tokens assigned to expert i, calculated by:

$$f_i = \frac{1}{T} \sum_{x \in \mathcal{B}} \mathbb{1}\{\operatorname{argmax} p(x) = i\}.$$
 (11)

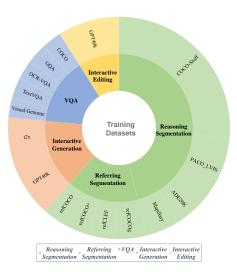


Figure 5: Different modality task datasets used in LLMBind, including VQA, Interactive Generation (video, audio, and image), Interactive Image Editing, and Segmentation.

System: You are an intelligent AI assistant capable of generating images in response to user requests. Please include the generated image along with its description using the format "<gen>... </gen>." In cases where the generated image closely relates to the previous one, please use the <edit> </edit> tag instead of <image> </image>. Your task is to provide a multi-turn conversation, distinct in content, style, and sentence structure from the provided example. Feel free to express it creatively.

USER: The human's attitude in the dialogue can be either agreeable, disagreeable, or involve continued modification of the request tone. The tone can range from demanding to inquiring, and the words spoken may be declarative or interrogative. Here are some examples, and you are free to express or imitate any of these tones: "Please create an ...", "Could you create a ....?", "Hey there! Can you draw a ....?", "Paint a ...", "Hey, can you sketch me a ...?", "Imagine ... where ...", "Picture ....", "Depict a ..."]. Each dialogue needs to be in the form of a dictionary. Here is an example:

{ HUMAN: Can you draw an image of a peaceful meadow with a sparkling stream running through it?

GPT: It might look like: <gen> a super-duper sunflower hedgehog </gen> . HUMAN: Can you draw it in more detail?

GPT: Sure, here it is: <edit> In a garden, there was a unique creature called a super-duper sunflower hedgehog. It had the charm of a sunflower and the prickliness of a hedgehog, making it a delightful sight in the garden. </edit> HUMAN: I don't like the picture, can you redraw a different variety of flowers? GPT: Of course, here is a new picture: <gen> Gorgeous lilies blooming in the sunshine </gen>

# Figure 6: Prompts for ChatGPT to construct interactive image generation and editing data.

Meanwhile,  $P_i$  indicates the fraction of the router probability allocated for expert i.

$$P_i = \frac{1}{T} \sum_{x \in \mathcal{B}} p_i(x). \tag{12}$$

Here,  $p_i(x)$  is the probability of routing token x to expert i.

#### 3.4 Dataset

The training datasets consist of both publicly available datasets and our custom proprietary ones, as visualized in Fig. 5. These

Table 2: Referring segmentation results on three referring segmentation datasets: refCOCO [25], refCOCO+ [25], and refCOCOg [40] with metric cIoU. The best results and second best results are indicated by boldface and <u>underline</u>, respectively.

	refCOCO			refCOCO+			refCOCOg	
Method	val	testA	testB	val	testA	testB	val(U)	test(U)
MCN [39]	62.4	64.2	59.7	50.6	55.0	44.7	49.2	49.4
VLT [9]	67.5	70.5	65.2	56.3	61.0	50.1	55.0	57.7
CRIS [63]	70.5	73.2	66.1	62.3	68.1	53.7	59.9	60.4
LAVT [70]	72.7	75.8	68.8	62.1	68.4	55.1	61.2	62.1
ReLA [34]	73.8	76.5	70.2	66.0	<u>71.0</u>	57.7	65.0	66.0
X-Decoder [79]	-	-	-	-	-	-	64.6	-
SEEM [80]	-	-	-	-	-	-	65.7	-
LISA [29]	74.9	79.1	<u>72.3</u>	65.1	70.8	<u>58.1</u>	<u>67.9</u>	<u>70.6</u>
LLMBind (ours)	76.9	<u>78.5</u>	73.2	67.8	71.9	60.8	69.8	70.8

Table 3: Text-to-image generation results on COCO-captions dataset [33], evaluated with the Fréchet Inception Distance (FID) for image quality.

Method	FID (↓)
Specialized Models	
CogVideo [10]	27.10
GLIDE [43]	12.24
CoDi [58]	11.26
Multitask Models	
NExT-GPT [64]	11.28
LLMBind-SD1.5	16.41
LLMBind-SD2	14.29
LLMBind-GALIP*	10.38

proprietary datasets are specifically constructed through interactive processes enabled by ChatGPT.

Interactive Image Generation and Editing Dataset. To empower the model in executing image generation and editing tasks, following Mini-DALLE3 [73], we design a prompt for ChatGPT to construct 400k human-like interactive instruction data, tackling the problem of image generation and editing through textual description. As shown in Fig. 6, we first clarify the role and capability of ChatGPT within the prompt. We provide it with instruction text formats, tags, and examples for both generating and editing tasks. However, we notice that the generated samples closely resemble the examples in terms of text format, tone, and content. To address this, we further clarify the diversity of the target data in terms of the above multiple aspects in the prompt. Following a manual review of a portion of our dataset, we have confirmed that this approach is highly effective in ensuring significant diversity.

**Interactive Video and Audio Generation Dataset.** To construct video and audio generation instruction data, we adapt the t2x[64] dataset and change its format to resemble that used for the image generation task. Some examples are listed in Appendix C.

Segmentation Datasets. For segmentation task, we incorporate several semantic segmentation datasets, including ADE20K [75], COCO-Stuff [6], PACO-LVIS [47], PartImageNet [19], and PASCAL-Part [7]. We also utilize referring segmentation datasets like ref-CLEF, refCOCO, refCOCO+[25], and refCOCOg[40].

**Visual Question Answering Datasets.** We incorporates the LLaVA-Instruct-665k dataset [37] for visual question-answering task. This

Table 4: Text-to-audio generation results on AudioCaps dataset [26], evaluated with FD for audio similarity and IS for quality and diversity.

Method	FD (↓)	IS (↑)
Specialized Models		
DiffSound [67]	47.68	4.01
AudioLDM-S [35]	29.48	6.90
AudioLDM-L [35]	23.31	8.13
Multitask Models		
NExT-GPT [64]	23.58	8.35
LLMBind-CoDi	22.90	8.77
LLMBind-Auffusion	21.99	10.57

dataset enables the training of models to comprehend, reason, and make decisions accurately based on visual content.

## 4 EXPERIMENTS

### 4.1 Experimental Setting

Training Specifications. During training, we employ 8 NVIDIA A100 GPUs (40G). The training scripts are based on the deep-speed [50] engine. We use the AdamW [38] optimizer with a learning rate of 0.0003 and weight decay of 0. The WarmupDecayLR learning rate scheduler is adopted, with a warmup iteration count of 100. The auto-regressive loss and segmentation loss have weights of 1.0 each. The BCE loss and DICE loss have weights of 2.0 and 0.5 respectively. We set the batch size per device to 2, and accumulate gradients over 10 steps, with a total of 15k steps.

**Data Details.** During training, to sustain the stability of multi-task training, we configure the data ratios for Segmentation data, Visual Question Answering data, and Interactive Generation and Editing instruction data at a 1:1:1 ratio. Within the segmentation dataset, the proportions for semantic segmentation, referring segmentation, and reasoning segmentation are established at 9:3:1. In the interactive instructions, the distribution for tasks like image generation, image editing, audio generation, and video generation is balanced at a 1:1:1:1 ratio. We train jointly on all task datasets to ensure that our model avoids loss fluctuations and balances losses across tasks.

**Evaluation Metrics.** Our experiments utilize some key metrics for precise evaluation. Text-to-audio generation is assessed using Fréchet Distance (FD) for distribution similarity and Inception Score

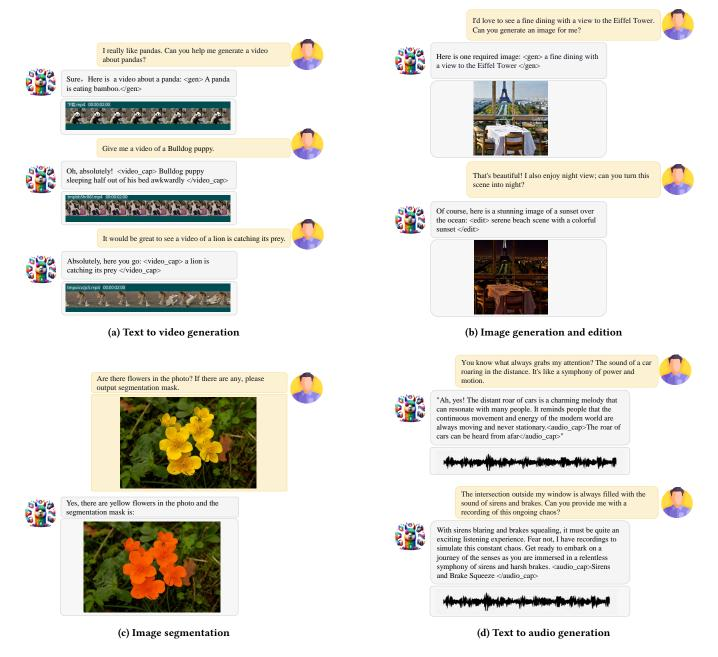


Figure 7: Demonstration examples of the proposed LLMBind framework on different modality tasks.

(IS) for quality and diversity. Text-to-video generation leverages Fréchet Inception Distance (FID) for content quality and CLIPSIM for textual alignment. In text-to-image generation, FID evaluates image distribution similarity. For segmentation, gIoU is defined by the average of all per-image Intersection-over-Unions (IoUs), while cIoU is defined by the cumulative intersection over the cumulative union. In addition, to better showcase the model's generative capabilities during user interaction, we employed human evaluation to assess the quality of the modality data generated and its alignment with the given text instructions.

### 4.2 Results Visualization

As shown in Fig. 7, LLMBind can be executed on various modal tasks such as video, audio, image generation, image editing, and image segmentation, providing users with a more user-friendly interactive experience.

#### 4.3 Quantitative Analysis

**Referring Segmentation.** For referring segmentation task, as illustrated in Table 2, LLMBind achieves superior results on various datasets. On the refCOCO dataset, for the val, testA, and testB

Table 5: Text-to-image generation results on COCO-captions dataset [33], evaluated with the Fréchet Inception Distance (FID) for image quality.

Method	FID (↓)
Specialized Models	
CogVideo [10]	27.10
GLIDE [43]	12.24
CoDi [58]	11.26
Multitask Models	
NExT-GPT [64]	11.28
LLMBind-SD1.5	16.41
LLMBind-SD2	14.29
LLMBind-GALIP*	10.38

Table 6: Text-to-video generation results on MSR-VTT dataset [66], evaluated with FID for video quality and CLIP-SIM for video coherence.

Method	FID (↓)	CLIPSIM (↑)
Specialized Models		
CogVideo [21]	23.59	0.2631
Latent-VDM [52]	14.25	0.2756
Latent-Shift [3]	15.23	0.2773
Make-A-Video [56]	13.17	0.3049
Multitask Models		
NExT-GPT [64]	13.04	0.3085
LLMBind-Show-1	13.08	0.3072
LLMBind-ModelScopeT2V	11.09	0.2930
LLMBind-HiGen	8.60	0.2947

splits, LLMBind achieves scores of 76.9, 78.5, and 73.2, respectively. Similarly, on the refCOCO dataset, the model records scores of 67.8, 71.9, and 60.8 for val, testA, and testB. On the refCOCOG dataset, LLMBind achieves 69.8 and 70.8.

Image Generation. In the text-to-image generation task, as shown in Table 5, LLMBind utilizes various baseline models, achieving impressive FID scores on the COCO-caption [33] dataset. Specifically, with Stable Diffusion v1.5 and v2.0 [54] as baselines, LLMBind attains FID scores of 16.41 and 14.29, respectively. Notably, using GALIP [59] as the baseline model, LLMBind secures an FID score of 10.38, outperforming models such as NeXT-GPT [64] and CoDi [58]. Audio Generation. In the domain of text-to-audio generation, LLMBind has been meticulously evaluated and compared with existing models. As depicted in Section 3.4, LLMBind utilizes the CoDi [58] model as a baseline for audio generation, attaining an FD score of 22.90 and an IS of 8.77 on the AudioCaps [26] dataset. Furthermore, when employing Auffusion [58] as the foundational model for generation, LLMBind secures an FD score of 21.99 and an IS score of 10.57 on the same dataset, demonstrating a discernible advantage over models such as NeXT-GPT [64] and AudioLDM [35]. Video Generation. For the text-to-video generation task, LLM-Bind's performance on the MSR-VTT [66] dataset is shown in Table 6. Using ModelScopeT2V [61] as the base model, LLMBind achieves an FID of 11.09 and a CLIPSIM score of 0.2930. With Show-1 [74] as the base model, it obtains an FID of 13.08 and a CLIPSIM score of 0.3072. When employing HiGen [45] as the base model, LLMBind reaches an FID of 8.60 and a CLIPSIM score of 0.2947,

Table 7: Human evaluation statistics regarding the preference rate for Quality Score (Q.S.) and Alignment Score (A.S.). The former metric assesses the quality of generated content, while the latter evaluates the alignment between the generated data and textual instructions. Both metrics are rated on a scale of 1-4, with the final score being the weighted average.

Method		Q.	S.		Final	Final A.S.				Final
Method	1	2	3	4	score	1	2	3	4	Score
Audio Genera	ition									
Direct input	7%	35%	34%	24%	2.75	18%	39%	23%	20%	2.45
Ours	8%	28%	35%	29%	2.85	6%	24%	27%	43%	3.07
Image Genera	ation									
Direct input	5%	39%	43%	13%	2.64	21%	29%	45%	5%	2.34
Ours	5%	27%	41%	27%	2.90	12%	19%	51%	18%	2.75
Video Generation										
Direct input	29%	41%	23%	7%	2.08	23%	42%	21%	14%	2.26
Ours	24%	38%	27%	11%	2.25	19%	40%	24%	17%	2.39

showing comparable performance to NExT-GPT [64]. As LLMBind avoids lossy training on generation models, its generative power primarily relies on the selected base models.

## 4.4 Human Evaluation

As shown in Fig. 8, to assess the practical performance of LLMBind in interactive Image, Video, and Audio generation tasks (IVA), we conducted a comprehensive user study. This study is designed to measure the capability of models to generate IVA data in response to interactive text instructions, emulating natural human-like communication. The study focuses on assessing two critical metrics: Quality Score (Q.S.) and Alignment Score (A.S.). The Q.S. assesses the quality of the generated IVA content, while A.S. evaluates the alignment between the generated data and the textual instructions provided. Participants interact with the model by issuing text instructions and then rate each generated sample on a scale of 1 to 4 for both metrics, with 1 representing poor performance and 4 indicating excellent performance. The aggregated results from a panel of 30 participants, as illustrated in Table 7, clearly indicate that LLMBind excels in both the quality of modal data generation and its ability to align with text-based instructions closely. The final scores, calculated as the weighted average of the ratings for Q.S. and A.S., demonstrate LLMBind's proficiency in understanding and executing complex, multimodal tasks as directed by human users.

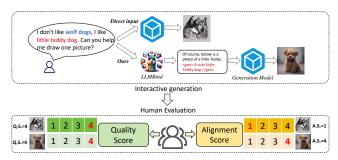


Figure 8: Human evaluation. The evaluation indicators for interactive generation include Q.S. and A.S.

Table 8: Ablation study about the rank of LoRA.

LoRA RANK	Training Steps	MoE Layers	Expert Nums	Top-K Experts	gIoU	cIoU
4	7k	16/32	4	2	59.4	62.5
8	7k	16/32	4	2	58.9	65.8
12	7k	16/32	4	2	58.7	66.2
16	7k	16/32	4	2	58.6	65.2

Table 9: Ablation study about the training steps.

LoRA RANK	Training Steps	MoE Layers	Expert Nums	Top-K Experts	gIoU	cIoU
8	5k	16/32	4	2	58.7	59.4
8	6k	16/32	4	2	58.6	62.2
8	7k	16/32	4	2	58.9	65.8
8	8k	16/32	4	2	59.4	65.8

Table 10: Ablation study about the number of MoE layers.

LoRA RANK	Training Steps	MoE Layers	Expert Nums	Top-K Experts	gIoU	cIoU
8	7k	16/32	4	2	59.9	65.8
8	7k	10/32	4	2	59.2	60.9
8	7k	8/32	4	2	58.9	57.1
8	7k	6/32	4	2	58.3	61.8

Table 11: Ablation study about the number of experts and the number of Top-K activated experts.

LoRA RANK	Training Steps	MoE Layers	Expert Nums	Top-K Experts	gIoU	cIoU
8	7k	16/32	4	2	59.4	66.5
8	7k	16/32	3	2	58.9	65.8
8	7k	16/32	2	2	58.7	66.2
- 8	7k	16/32	2	1	58.6	65.2

## 4.5 Ablation Analysis

We apply the ablation analysis on the reasoning segmentation task, since it is conducive to quantitative analysis and comparison. The detailed tables are listed in the supplementary.

**Rank of LoRA.** As shown in Table 8, our framework exhibits slight performance variation across different settings.

**Training Steps.** As shown in Table 9, we reveal a clear trend that longer iteration steps consistently yield improvements in both gIoU and cIoU metrics.

**Number of MoE Layers.** As shown in Table 10, model performance generally improves with the increase in the number of MoE layers. **Number of All Experts and Top-K Activated Experts.** As shown in Table 11, when the number of experts is fixed, more activated experts improve model performance. Conversely, increasing the number of experts enhances performance when the number of activated experts is constant.

#### 5 CONCLUSION AND FUTURE DIRECTION

In this work, we introduce the LLMBind framework, designed to address the limitations of current Multimodal Large Language Models in handling a wide range of multi-modality tasks. LLMBind efficiently integrates tasks across various modalities such as image segmentation, video generation, and more, through its unique Task-Specific tokens. To enhance the adaptability and efficiency of our framework, we introduce a novel dataset of 400k interactive instructions and an innovative Mixture-of-Experts architecture. Extensive experimental validation demonstrates that LLMBind excels in a variety of tasks and holds immense potential for expansion to other modality tasks.

Our framework marks a significant step towards creating a unified AI agent capable of handling universal modalities. Looking ahead, we aim to further expand the LLMBind framework to include more modality tasks while concurrently focusing on investigating and refining training strategies for multi-task joint training.

#### REFERENCES

- [1] Karim Ahmed, Mohammad Haris Baig, and Lorenzo Torresani. 2016. Network of experts for large-scale image categorization. In Computer Vision–ECCV 2016: 14th European Conference, Amsterdam, The Netherlands, October 11–14, 2016, Proceedings, Part VII 14. Springer, 516–532.
- [2] Jean-Baptiste Alayrac, Jeff Donahue, Pauline Luc, Antoine Miech, Iain Barr, Yana Hasson, Karel Lenc, Arthur Mensch, Katherine Millican, Malcolm Reynolds, Roman Ring, Eliza Rutherford, Serkan Cabi, Tengda Han, Zhitao Gong, Sina Samangooei, Marianne Monteiro, Jacob L. Menick, Sebastian Borgeaud, Andy Brock, Aida Nematzadeh, Sahand Sharifzadeh, Mikolaj Binkowski, Ricardo Barreira, Oriol Vinyals, Andrew Zisserman, and Karén Simonyan. 2022. Flamingo: a Visual Language Model for Few-Shot Learning. In Proceedings of the NeurIPS.
- [3] Jie An, Songyang Zhang, Harry Yang, Sonal Gupta, Jia-Bin Huang, Jiebo Luo, and Xi Yin. 2023. Latent-Shift: Latent Diffusion with Temporal Shift for Efficient Text-to-Video Generation. CoRR abs/2304.08477 (2023).
- [4] Omer Bar-Tal, Dolev Ofri-Amar, Rafail Fridman, Yoni Kasten, and Tali Dekel. 2022. Text2live: Text-driven layered image and video editing. In European conference on computer vision. Springer, 707–723.
- [5] Tim Brooks, Aleksander Holynski, and Alexei A Efros. 2023. Instructpix2pix: Learning to follow image editing instructions. In Proceedings of the IEEE/CVF Conference on Computer Vision and Pattern Recognition. 18392–18402.
- [6] Holger Caesar, Jasper Uijlings, and Vittorio Ferrari. 2018. Coco-stuff: Thing and stuff classes in context. In CVPR.
- [7] Xianjie Chen, Roozbeh Mottaghi, Xiaobai Liu, Sanja Fidler, Raquel Urtasun, and Alan Yuille. 2014. Detect what you can: Detecting and representing objects using holistic models and body parts. In CVPR.
- [8] Wei-Lin Chiang, Zhuohan Li, Zi Lin, Ying Sheng, Zhanghao Wu, Hao Zhang, Lianmin Zheng, Siyuan Zhuang, Yonghao Zhuang, Joseph E. Gonzalez, Ion Stoica, and Eric P. Xing. 2023. Vicuna: An open-source chatbot impressing gpt-4 with 90% chatgpt quality.
- [9] Henghui Ding, Chang Liu, Suchen Wang, and Xudong Jiang. 2021. Visionlanguage transformer and query generation for referring segmentation. In ICCV.
- [10] Ming Ding, Zhuoyi Yang, Wenyi Hong, Wendi Zheng, Chang Zhou, Da Yin, Junyang Lin, Xu Zou, Zhou Shao, Hongxia Yang, and Jie Tang. 2021. CogView: Mastering Text-to-Image Generation via Transformers. In Proceedings of the NeurIPS. 19822–19835.
- [11] Shihan Dou, Enyu Zhou, Yan Liu, Songyang Gao, Jun Zhao, Wei Shen, Yuhao Zhou, Zhiheng Xi, Xiao Wang, Xiaoran Fan, et al. 2023. LORAMOE: REVOLUTIONIZ-ING MIXTURE OF EX-PERTS FOR MAINTAINING WORLD KNOWLEDGE IN LANGUAGE MODEL ALIGNMENT. arXiv preprint arXiv:2312.09979 (2023).
- [12] David Eigen, Marc'Aurelio Ranzato, and Ilya Sutskever. 2013. Learning factored representations in a deep mixture of experts. arXiv preprint arXiv:1312.4314 (2013).
- [13] William Fedus, Barret Zoph, and Noam Shazeer. 2022. Switch transformers: Scaling to trillion parameter models with simple and efficient sparsity. The Journal of Machine Learning Research 23, 1 (2022), 5232–5270.
- [14] Tsu-Jui Fu, Wenze Hu, Xianzhi Du, William Yang Wang, Yinfei Yang, and Zhe Gan. 2023. Guiding instruction-based image editing via multimodal large language models. arXiv preprint arXiv:2309.17102 (2023).
- [15] Z Ge, S Liu, F Wang, Z Li, and JS Yolox. 2021. Exceeding yolo series in 2021. arXiv preprint arXiv:2107.08430 (2021).

- [16] Deepanway Ghosal, Navonil Majumder, Ambuj Mehrish, and Soujanya Poria. 2023. Text-to-Audio Generation using Instruction-Tuned LLM and Latent Diffusion Model. arXiv preprint arXiv:2304.13731 (2023).
- [17] Rohit Girdhar, Alaaeldin El-Nouby, Zhuang Liu, Mannat Singh, Kalyan Vasudev Alwala, Armand Joulin, and Ishan Misra. 2023. Imagebind: One embedding space to bind them all. In Proceedings of the IEEE/CVF Conference on Computer Vision and Pattern Recognition. 15180–15190.
- [18] Sam Gross, Marc'Aurelio Ranzato, and Arthur Szlam. 2017. Hard mixtures of experts for large scale weakly supervised vision. In Proceedings of the IEEE Conference on Computer Vision and Pattern Recognition. 6865–6873.
- [19] Ju He, Shuo Yang, Shaokang Yang, Adam Kortylewski, Xiaoding Yuan, Jie-Neng Chen, Shuai Liu, Cheng Yang, Qihang Yu, and Alan Yuille. 2022. Partimagenet: A large, high-quality dataset of parts. In ECCV.
- [20] Wenyi Hong, Ming Ding, Wendi Zheng, Xinghan Liu, and Jie Tang. 2022. Cogvideo: Large-scale pretraining for text-to-video generation via transformers. arXiv preprint arXiv:2205.15868 (2022).
- [21] Wenyi Hong, Ming Ding, Wendi Zheng, Xinghan Liu, and Jie Tang. 2022. CogVideo: Large-scale Pretraining for Text-to-Video Generation via Transformers. CoRR abs/2205.15868 (2022).
- [22] Rongjie Huang, Mingze Li, Dongchao Yang, Jiatong Shi, Xuankai Chang, Zhenhui Ye, Yuning Wu, Zhiqing Hong, Jiawei Huang, Jinglin Liu, et al. 2023. Audiogpt: Understanding and generating speech, music, sound, and talking head. arXiv preprint arXiv:2304.12995 (2023).
- [23] Peng Jin, Ryuichi Takanobu, Caiwan Zhang, Xiaochun Cao, and Li Yuan. 2023. Chat-univi: Unified visual representation empowers large language models with image and video understanding. arXiv preprint arXiv:2311.08046 (2023).
- [24] Bahjat Kawar, Shiran Zada, Oran Lang, Omer Tov, Huiwen Chang, Tali Dekel, Inbar Mosseri, and Michal Irani. 2023. Imagic: Text-based real image editing with diffusion models. In Proceedings of the IEEE/CVF Conference on Computer Vision and Pattern Recognition. 6007–6017.
- [25] Sahar Kazemzadeh, Vicente Ordonez, Mark Matten, and Tamara Berg. 2014. Referitgame: Referring to objects in photographs of natural scenes. In EMNLP.
- [26] Chris Dongjoo Kim, Byeongchang Kim, Hyunmin Lee, and Gunhee Kim. 2019. AudioCaps: Generating Captions for Audios in The Wild. In *Proceedings of the NAACL*. 119–132.
- [27] Jing Yu Koh, Daniel Fried, and Ruslan Salakhutdinov. 2023. Generating images with multimodal language models. arXiv preprint arXiv:2305.17216 (2023).
- [28] Zhifeng Kong, Wei Ping, Jiaji Huang, Kexin Zhao, and Bryan Catanzaro. 2020. Diffwave: A versatile diffusion model for audio synthesis. arXiv preprint arXiv:2009.09761 (2020).
- [29] Xin Lai, Zhuotao Tian, Yukang Chen, Yanwei Li, Yuhui Yuan, Shu Liu, and Jiaya Jia. 2023. Lisa: Reasoning segmentation via large language model. arXiv preprint arXiv:2308.00692 (2023).
- [30] D Lepikhin, H Lee, Y Xu, D Chen, O Firat, Y Huang, M Krikun, N Shazeer, and Z Gshard. 2020. Scaling giant models with conditional computation and automatic sharding. arXiv preprint arXiv:2006.16668 (2020).
- [31] Bo Li, Yuanhan Zhang, Liangyu Chen, Jinghao Wang, Jingkang Yang, and Ziwei Liu. 2023. Otter: A multi-modal model with in-context instruction tuning. arXiv preprint arXiv:2305.03726 (2023).
- [32] Junnan Li, Dongxu Li, Silvio Savarese, and Steven Hoi. 2023. Blip-2: Bootstrapping language-image pre-training with frozen image encoders and large language models. arXiv preprint arXiv:2301.12597 (2023).
- [33] Tsung-Yi Lin, Michael Maire, Serge J. Belongie, James Hays, Pietro Perona, Deva Ramanan, Piotr Dollár, and C. Lawrence Zitnick. 2014. Microsoft COCO: Common Objects in Context. In Proceedings of the ECCV, David J. Fleet, Tomás Pajdla, Bernt Schiele, and Tinne Tuytelaars (Eds.). 740–755.
- [34] Chang Liu, Henghui Ding, and Xudong Jiang. 2023. GRES: Generalized referring expression segmentation. In CVPR.
- [35] Haohe Liu, Zehua Chen, Yi Yuan, Xinhao Mei, Xubo Liu, Danilo P. Mandic, Wenwu Wang, and Mark D. Plumbley. 2023. AudioLDM: Text-to-Audio Generation with Latent Diffusion Models. In *Proceedings of the ICML*. 21450–21474.
- [36] Haotian Liu, Chunyuan Li, Qingyang Wu, and Yong Jae Lee. 2023. Visual Instruction Tuning. CoRR abs/2304.08485 (2023).
- [37] Haotian Liu, Chunyuan Li, Qingyang Wu, and Yong Jae Lee. 2023. Visual instruction tuning. arXiv:2304.08485 (2023).
- [38] Ilya Loshchilov and Frank Hutter. 2017. Decoupled weight decay regularization. arXiv:1711.05101 (2017).
- [39] Gen Luo, Yiyi Zhou, Xiaoshuai Sun, Liujuan Cao, Chenglin Wu, Cheng Deng, and Rongrong Ji. 2020. Multi-task collaborative network for joint referring expression comprehension and segmentation. In CVPR.
- [40] Junhua Mao, Jonathan Huang, Alexander Toshev, Oana Camburu, Alan L Yuille, and Kevin Murphy. 2016. Generation and comprehension of unambiguous object descriptions. In CVPR.
- [41] Chenlin Meng, Yutong He, Yang Song, Jiaming Song, Jiajun Wu, Jun-Yan Zhu, and Stefano Ermon. 2021. Sdedit: Guided image synthesis and editing with stochastic differential equations. arXiv preprint arXiv:2108.01073 (2021).
- [42] Muhammad Ferjad Naeem, Muhammad Gul Zain Ali Khan, Yongqin Xian, Muhammad Zeshan Afzal, Didier Stricker, Luc Van Gool, and Federico Tombari.

- 2023. I2MVFormer: Large Language Model Generated Multi-View Document Supervision for Zero-Shot Image Classification. In *Proceedings of the IEEE/CVF Conference on Computer Vision and Pattern Recognition*. 15169–15179.
- [43] Alexander Quinn Nichol, Prafulla Dhariwal, Aditya Ramesh, Pranav Shyam, Pamela Mishkin, Bob McGrew, Ilya Sutskever, and Mark Chen. 2022. GLIDE: Towards Photorealistic Image Generation and Editing with Text-Guided Diffusion Models. In Proceedings of the ICML. 16784–16804.
- [44] Renjie Pi, Jiahui Gao, Shizhe Diao, Rui Pan, Hanze Dong, Jipeng Zhang, Lewei Yao, Jianhua Han, Hang Xu, and Lingpeng Kong Tong Zhang. 2023. DetGPT: Detect What You Need via Reasoning. arXiv preprint arXiv:2305.14167 (2023).
- [45] Zhiwu Qing, Shiwei Zhang, Jiayu Wang, Xiang Wang, Yujie Wei, Yingya Zhang, Changxin Gao, and Nong Sang. 2023. Hierarchical spatio-temporal decoupling for text-to-video generation. arXiv preprint arXiv:2312.04483 (2023).
- [46] Alec Radford, Jong Wook Kim, Chris Hallacy, Aditya Ramesh, Gabriel Goh, Sandhini Agarwal, Girish Sastry, Amanda Askell, Pamela Mishkin, Jack Clark, et al. 2021. Learning transferable visual models from natural language supervision. In International conference on machine learning. PMLR, 8748–8763.
- [47] Vignesh Ramanathan, Anmol Kalia, Vladan Petrovic, Yi Wen, Baixue Zheng, Baishan Guo, Rui Wang, Aaron Marquez, Rama Kovvuri, Abhishek Kadian, et al. 2023. Paco: Parts and attributes of common objects. In CVPR.
- [48] Aditya Ramesh, Prafulla Dhariwal, Alex Nichol, Casey Chu, and Mark Chen. 2022. Hierarchical text-conditional image generation with clip latents. arXiv preprint arXiv:2204.06125 1, 2 (2022), 3.
- [49] Hanoona Rasheed, Muhammad Maaz, Sahal Shaji, Abdelrahman Shaker, Salman Khan, Hisham Cholakkal, Rao M Anwer, Erix Xing, Ming-Hsuan Yang, and Fahad S Khan. 2023. Glamm: Pixel grounding large multimodal model. arXiv preprint arXiv:2311.03356 (2023).
- [50] Jeff Rasley, Samyam Rajbhandari, Olatunji Ruwase, and Yuxiong He. 2020. Deepspeed: System optimizations enable training deep learning models with over 100 billion parameters. In SIGKDD.
- [51] Carlos Riquelme, Joan Puigcerver, Basil Mustafa, Maxim Neumann, Rodolphe Jenatton, André Susano Pinto, Daniel Keysers, and Neil Houlsby. 2021. Scaling vision with sparse mixture of experts. Advances in Neural Information Processing Systems 34 (2021), 8583–8595.
- [52] Robin Rombach, Andreas Blattmann, Dominik Lorenz, Patrick Esser, and Björn Ommer. 2022. High-Resolution Image Synthesis with Latent Diffusion Models. In Proceedings of the CVPR. 10674–10685.
- [53] Robin Rombach, Andreas Blattmann, Dominik Lorenz, Patrick Esser, and Björn Ommer. 2022. High-resolution image synthesis with latent diffusion models. In Proceedings of the IEEE/CVF conference on computer vision and pattern recognition. 10684–10695.
- [54] Robin Rombach, Andreas Blattmann, Dominik Lorenz, Patrick Esser, and BjĶrn Ommer. 2022. High-Resolution Image Synthesis with Latent Diffusion Models. In Proceedings of the IEEE Conference on Computer Vision and Pattern Recognition (CVPR). https://github.com/CompVis/latent-diffusionhttps://arxiv.org/abs/2112. 10752.
- [55] Noam Shazeer, Azalia Mirhoseini, Krzysztof Maziarz, Andy Davis, Quoc Le, Geoffrey Hinton, and Jeff Dean. 2017. Outrageously large neural networks: The sparsely-gated mixture-of-experts layer. arXiv preprint arXiv:1701.06538 (2017).
- [56] Uriel Singer, Adam Polyak, Thomas Hayes, Xi Yin, Jie An, Songyang Zhang, Qiyuan Hu, Harry Yang, Oron Ashual, Oran Gafni, et al. 2022. Make-a-video: Text-to-video generation without text-video data. arXiv preprint arXiv:2209.14792 (2022).
- [57] Uriel Singer, Adam Polyak, Thomas Hayes, Xi Yin, Jie An, Songyang Zhang, Qiyuan Hu, Harry Yang, Oron Ashual, Oran Gafni, Devi Parikh, Sonal Gupta, and Yaniv Taigman. 2022. Make-A-Video: Text-to-Video Generation without Text-Video Data. CoRR abs/2209.14792 (2022).
- [58] Zineng Tang, Ziyi Yang, Chenguang Zhu, Michael Zeng, and Mohit Bansal. 2023. Any-to-Any Generation via Composable Diffusion. CoRR abs/2305.11846 (2023).
- [59] Ming Tao, Bing-Kun Bao, Hao Tang, and Changsheng Xu. 2023. Galip: Generative adversarial clips for text-to-image synthesis. In Proceedings of the IEEE/CVF Conference on Computer Vision and Pattern Recognition. 14214–14223.
- [60] Hugo Touvron, Thibaut Lavril, Gautier Izacard, Xavier Martinet, Marie-Anne Lachaux, Timothée Lacroix, Baptiste Rozière, Naman Goyal, Eric Hambro, Faisal Azhar, Aurélien Rodriguez, Armand Joulin, Edouard Grave, and Guillaume Lample. 2023. LLaMA: Open and Efficient Foundation Language Models. CoRR abs/2302.13971 (2023).
- [61] Jiuniu Wang, Hangjie Yuan, Dayou Chen, Yingya Zhang, Xiang Wang, and Shiwei Zhang. 2023. Modelscope text-to-video technical report. arXiv preprint arXiv:2308.06571 (2023).
- [62] Xin Wang, Fisher Yu, Lisa Dunlap, Yi-An Ma, Ruth Wang, Azalia Mirhoseini, Trevor Darrell, and Joseph E Gonzalez. 2020. Deep mixture of experts via shallow embedding. In *Uncertainty in artificial intelligence*. PMLR, 552–562.
- [63] Zhaoqing Wang, Yu Lu, Qiang Li, Xunqiang Tao, Yandong Guo, Mingming Gong, and Tongliang Liu. 2022. Cris: Clip-driven referring image segmentation. In CVPR
- [64] Shengqiong Wu, Hao Fei, Leigang Qu, Wei Ji, and Tat-Seng Chua. 2023. Next-gpt: Any-to-any multimodal llm. arXiv preprint arXiv:2309.05519 (2023).

- [65] Bin Xia, Shiyin Wang, Yingfan Tao, Yitong Wang, and Jiaya Jia. 2023. LLMGA: Multimodal Large Language Model based Generation Assistant. arXiv preprint arXiv:2311.16500 (2023).
- [66] Jun Xu, Tao Mei, Ting Yao, and Yong Rui. 2016. MSR-VTT: A Large Video Description Dataset for Bridging Video and Language. In Proceedings of the CVPR. 5288-5296.
- [67] Dongchao Yang, Jianwei Yu, Helin Wang, Wen Wang, Chao Weng, Yuexian Zou, and Dong Yu. 2023. Diffsound: Discrete Diffusion Model for Text-to-Sound Generation. IEEE ACM Trans. Audio Speech Lang. Process. 31 (2023), 1720–1733.
- [68] Dongchao Yang, Jianwei Yu, Helin Wang, Wen Wang, Chao Weng, Yuexian Zou, and Dong Yu. 2023. Diffsound: Discrete diffusion model for text-to-sound generation. IEEE/ACM Transactions on Audio, Speech, and Language Processing (2023).
- [69] Yue Yang, Artemis Panagopoulou, Shenghao Zhou, Daniel Jin, Chris Callison-Burch, and Mark Yatskar. 2023. Language in a bottle: Language model guided concept bottlenecks for interpretable image classification. In Proceedings of the IEEE/CVF Conference on Computer Vision and Pattern Recognition. 19187–19197.
- [70] Zhao Yang, Jiaqi Wang, Yansong Tang, Kai Chen, Hengshuang Zhao, and Philip HS Torr. 2022. Lavt: Language-aware vision transformer for referring image segmentation. In Proceedings of the IEEE/CVF Conference on Computer Vision and Pattern Recognition. 18155–18165.
- [71] Qinghao Ye, Haiyang Xu, Guohai Xu, Jiabo Ye, Ming Yan, Yiyang Zhou, Junyang Wang, Anwen Hu, Pengcheng Shi, Yaya Shi, et al. 2023. mplug-owl: Modularization empowers large language models with multimodality. arXiv preprint arXiv:2304.14178 (2023).
- [72] Shukang Yin, Chaoyou Fu, Sirui Zhao, Ke Li, Xing Sun, Tong Xu, and Enhong Chen. 2023. A Survey on Multimodal Large Language Models. arXiv preprint arXiv:2306.13549 (2023).
- [73] Lai Zeqiang, Zhu Xizhou, Dai Jifeng, Qiao Yu, and Wang Wenhai. 2023. Mini-DALLE3: Interactive Text to Image by Prompting Large Language Models. arXiv preprint arXiv:2310.07653 (2023).
- [74] David Junhao Zhang, Jay Zhangjie Wu, Jia-Wei Liu, Rui Zhao, Lingmin Ran, Yuchao Gu, Difei Gao, and Mike Zheng Shou. 2023. Show-1: Marrying pixel and latent diffusion models for text-to-video generation. arXiv preprint arXiv:2309.15818 (2023).
- [75] Bolei Zhou, Hang Zhao, Xavier Puig, Sanja Fidler, Adela Barriuso, and Antonio Torralba. 2017. Scene parsing through ade20k dataset. In CVPR.
- [76] Yanqi Zhou, Tao Lei, Hanxiao Liu, Nan Du, Yanping Huang, Vincent Zhao, Andrew M Dai, Quoc V Le, James Laudon, et al. 2022. Mixture-of-experts with expert choice routing. Advances in Neural Information Processing Systems 35 (2022), 7103–7114.
- [77] Bin Zhu, Bin Lin, Munan Ning, Yang Yan, Jiaxi Cui, HongFa Wang, Yatian Pang, Wenhao Jiang, Junwu Zhang, Zongwei Li, et al. 2023. LanguageBind: Extending Video-Language Pretraining to N-modality by Language-based Semantic Alignment. arXiv preprint arXiv:2310.01852 (2023).
- [78] Deyao Zhu, Jun Chen, Xiaoqian Shen, Xiang Li, and Mohamed Elhoseiny. 2023. MiniGPT-4: Enhancing Vision-Language Understanding with Advanced Large Language Models. CoRR abs/2304.10592 (2023).
- [79] Xueyan Zou, Zi-Yi Dou, Jianwei Yang, Zhe Gan, Linjie Li, Chunyuan Li, Xiyang Dai, Harkirat Behl, Jianfeng Wang, Lu Yuan, et al. 2023. Generalized decoding for pixel, image, and language. In CVPR.
- [80] Xueyan Zou, Jianwei Yang, Hao Zhang, Feng Li, Linjie Li, Jianfeng Gao, and Yong Jae Lee. 2023. Segment everything everywhere all at once. arXiv:2304.06718 (2023).

## **Appendix for LLMBind**

#### A INTERACTIVE ARCHITECTURE

#### A.1 Multi-Turn and Interactive

LLMBind allows users to accomplish various modality-tasks as mentioned above through a dynamic and interactive conversational approach. Unlike the traditional fixed-format prompt inputs, users have more freedom to express their requirements and can improve the model's outputs through interactive dialogue, such as modifying the content of generated images. Additionally, LLMBind can automatically preprocess the user's input text intent and analyze the corresponding modality-task, greatly reducing the user's learning curve and enhancing the overall user experience.

#### A.2 Interactive Multi-modal Generation

LLMBind can automatically determine the corresponding data type for generation based on the details provided in the input text. This includes image generation, video generation, and audio generation. Unlike traditional generation methods that require specific text descriptions, LLMBind leverages the capabilities of LLM to create image captions that align with user-provided objects, scenes, or concepts. This assists users in conceptualizing image content and achieving their desired image generation outcome. For image generation, LLMBind generates textual descriptions that match the user's intent by incorporating <gen>DETAILED IMAGE CAPTION</gen> in the output response. Subsequently, LLMBind employs a generation model prompt style using "DETAILED IMAGE CAPTION" to generate the corresponding image. It is worth noting that during this process, users are not required to adhere to a fixed prompt format. For video and text generation, LLMBind follows a similar approach, replacing <gen>,</gen> with <vid\_cap>,</vid\_cap> and <aud\_cap>, </aud\_cap> respectively.

## A.3 Interactive Image Editing and Refinement

LLMBind offers interactive image editing and refinement capabilities. Image editing typically involves modifying image content based on textual instructions. This can involve significant changes to objects and attributes within the image. The edited image may differ greatly from the original, but it closely aligns with the user's textual instructions. On the other hand, image refinement entails making adjustments and optimizations to enhance the details of the image. The edited image should maintain a significant resemblance to the original but incorporates specific image adjustments based on the provided text instructions.

#### A.4 Interactive Text Conversation

Text-based conversation is a potential capability of LLMs, and LLM-Bind excels in maintaining effective communication while simultaneously supporting other modality tasks. This functionality enables seamless switching between different modality tasks and highlights the user-friendly nature of the model.

#### **B** IMPACT STATEMENTS

### **B.1** Broader Impacts

This study explores the development of our LLMBind model in the field of artificial intelligence, particularly its multimodal capabilities. The development and implementation of the model could have significant impacts on multiple areas of society, both positive and potentially negative.

- Creative Industries and Intellectual Property: The LLMBind model's capabilities in content generation have far-reaching implications for the creative industries. It can facilitate the democratisation of content creation and the innovation process, but at the same time may challenge existing norms of intellectual property and originality, raising concerns about authors' rights and creative ethics.
- Information Integrity and the Media: The model's ability to
  edit and generate realistic content could have implications
  for the journalism and media sectors. While being able to
  automate and improve the accuracy of information dissemination, there is also a risk of being used to create misleading
  or false information, posing a threat to the authenticity of
  public discourse.
- Human-AI Interaction and Social Implications: As the LLM-Bind model advances in dialogue, its integration in everyday life may affect social dynamics and interpersonal interactions. While they can provide companionship and support in therapeutic and educational settings, they also raise questions about privacy, emotional attachment, and reduced interpersonal interactions.

### **B.2** Reproducibility

We have ensured the availability of all models and source codes in a public domain. The provided materials include code that enables the replication of our results.

#### **B.3** Licenses

The majority of this project is released under the Apache 2.0 license.

- The service is a research preview intended for non-commercial use only, subject to the model License of LLaMA (https:// github.com/facebookresearch/llama/blob/main/MODEL\_CARD. md).
- Terms of Use of the data generated by OpenAI (https://openai. com/policies/terms-of-use).

#### C DEMO AND TRAINING DATASETS

I'd love to see a serene beach. Can you generate an image for me?





Of course, here is an image of a serene beach scenery: <gen> A serene beach with calming waves and a clear blue sky </gen>



That's beautiful! I also enjoy watching the sunset by the ocean, can you show me a picture of a sunset over the water?





Of course, here is a stunning image of a sunset over the ocean: <edit> serene beach scene with a colorful sunset </edit>



Figure 9: Example of Image Generation and Editing (1).

I'd love to see sunflowers in a vase. Can you generate an image for me?





Here is an image of sunflowers in a vase: <gen> sunflowers in a vase </gen>



That's beautiful! I also love roses; can you swap sunflowers in the vase with roses?





Of course, here is a stunning image of a sunset over the ocean: <edit> swap sunflowers in the vase with roses </edit>



Figure 10: Example of Image Generation and Editing (2).

I'd love to see a fine dining with a view to the Eiffel Tower. Can you generate an image for me?





Here is one required image: <gen> a fine dining with a view to the Eiffel Tower </gen>



That's beautiful! I also enjoy night view; can you turn this scene into night?





Of course, here is a stunning image of a sunset over the ocean: <edit> serene beach scene with a colorful sunset </edit>



Figure 11: Example of Image Generation and Editing (3).

I'd love to see a small cabin on top of a snowy mountain in the style of Disney. Can you generate an image for me?





Here is an image a small cabin on top of a snowy mountain: <gen> a small cabin on top of a snowy mountain in the style of Disney </gen>



That's beautiful! Can you turn the environment into summer season?





Of course, here is a summer season image of the small cabin: <edit> a small cabin, summer season </edit>



Figure 12: Example of Image Generation and Editing (4).

## Please help me segment the person wearing a hat.







## Sure, the segmentation mask is:



Figure 13: Example of Image Segmentation (1).

Are there flowers in the photo? If there are any, please output segmentation mask.







Yes, there are yellow flowers in the photo and the segmentation mask is:



Figure 14: Example of Image Segmentation (2).

## Please help me segment the male chef in the picture.







## Sure, the segmentation mask is:



Figure 15: Example of Image Segmentation (3).

I really like pandas. Can you help me generate a video about pandas?





Sure, Here is a video about a panda: <gen> A panda is eating bamboo.</gen>



Give me a video of a Bulldog puppy.





Oh, absolutely! <video\_cap> Bulldog puppy sleeping half out of his bed awkwardly </video\_cap>



It would be great to see a video of a lion is catching its prey.





Absolutely, here you go: <video\_cap> a lion is catching its prey </video\_cap>



Figure 16: Examples of Video Generation.

You know what always grabs my attention? The sound of a car roaring in the distance. It's like a symphony of power and motion.





"Ah, yes! The distant roar of cars is a charming melody that can resonate with many people. It reminds people that the continuous movement and energy of the modern world are always moving and never stationary.<audio\_cap>The roar of cars can be heard from afar</audio\_cap>"



The intersection outside my window is always filled with the sound of sirens and brakes. Can you provide me with a recording of this ongoing chaos?





With sirens blaring and brakes squealing, it must be quite an exciting listening experience. Fear not, I have recordings to simulate this constant chaos. Get ready to embark on a journey of the senses as you are immersed in a relentless symphony of sirens and harsh brakes. <audio\_cap>Sirens and Brake Squeeze </audio\_cap>



Figure 17: Examples of Audio Generation.

From	Value
HUMAN	I've been thinking about getting a tattoo of a cosmic jellyfish, can you help me visualize it?
GPT	Of course! Here's an image of a cosmic jellyfish: <gen> a cosmic jellyfish with neon tentacles floating</gen>
	in space
HUMAN	Wow, that's amazing! Can you show me a cosmic jellyfish with some galaxies in the background?
GPT	Certainly! Here's a modified image of the cosmic jellyfish with galaxies in the background: <edit> a</edit>
	cosmic jellyfish with neon tentacles floating amidst colorful galaxies in space
HUMAN	This is exactly what I had in mind! I'm so excited about this tattoo now. Can you show me a smaller
	version of the cosmic jellyfish, maybe in a minimalist style?
GPT	Absolutely! Here's a minimalist version of the cosmic jellyfish: <gen> a simple line art of a cosmic</gen>
	jellyfish with a serene and modern aesthetic
HUMAN	I love it! It's going to be hard to choose which one to get. Thanks for all your help!
GPT	You're welcome! I'm glad I could assist you in visualizing your cosmic jellyfish tattoo. Let me know if
	there's anything else I can do for you.
HUMAN	I'm curious about a magical forest with glowing mushrooms. Can you show me what it looks like?
GPT	Certainly! Here is the concept of a magical forest with glowing mushrooms: <gen> a magical forest</gen>
	with glowing mushrooms
HUMAN	Wow, that looks amazing! Is there a special creature that lives in this forest?
GPT	Yes, there is! Let me show you a unique creature that inhabits this magical forest: <edit> a magical</edit>
	forest with glowing mushrooms and a special creature
HUMAN	I'd love to see more details of the creature and its surroundings. Can you provide a closer look?
GPT	Absolutely! Here is a closer look at the special creature and its enchanting surroundings: <edit> a</edit>
	magical forest with glowing mushrooms, featuring a special creature in its habitat
HUMAN	This is fantastic! Can you tell me more about the magical properties of the glowing mushrooms?
GPT	Certainly! The glowing mushrooms in this forest possess magical qualities, emitting a soft and en-
	chanting light that illuminates the entire area, creating an otherworldly atmosphere.
HUMAN	I'm planning a trip to the beach; can you show me what a picturesque beach looks like?
GPT	Sure! Here is a breathtaking beach scene. <gen> a picturesque beach with golden sand and crystal-clear</gen>
	blue water
HUMAN	Wow, that looks amazing! Can you also show me a beach with palm trees and hammocks?
GPT	Absolutely! Here is a serene beach setting with palm trees and hammocks. <edit> a picturesque beach</edit>
	with palm trees and hammocks
HUMAN	This looks so relaxing. I wonder what a beach at sunset looks like. Can you show me that?
GPT	Of course! Here is a stunning sunset beach view. <edit> a picturesque beach at sunset </edit>
HUMAN	Oh, that's so beautiful. I'd love to have this as a desktop wallpaper. Can you create one for me?
GPT	Sure thing! Here is a desktop wallpaper featuring a picturesque beach at sunset. <edit> a desktop</edit>
	wallpaper of a picturesque beach at sunset

Table 12: Interactive image generation and editing data

From	Value
HUMAN	Can you find me an audio recording that showcases the progression of a motor's sound? I'm particularly interested in capturing the transition from a humming idle to a revving acceleration.
GPT	Certainly! I have just the audio clip you're looking for. It begins with the calm hum of the motor as it idles, and then gradually builds up to a roaring acceleration. This recording beautifully captures the evolving soundscape of the motor's performance. <a dio_cap=""> A motor hums as it idles then accelerates </a>
HUMAN	I'm in need of an audio file that captures the thrilling experience of an engine revving, with the added excitement of humming and squealing tires. Can you help me with that?
GPT	Absolutely! I've got the perfect audio snippet for you. It's a recording that captures the adrenaline-pumping sound of an engine revving, accompanied by the intense humming and the screeching of tires. Get ready to feel the rush! <a dio_cap=""> Revving of an engine with humming and squealing tires <a dividuo_cap=""></a></a>
HUMAN	Can you create an audio clip with the sound of people speaking while a car engine runs?
GPT	Absolutely! I have just the audio clip you're looking for. It captures the ambient noise of a lively conversation happening alongside the constant hum of a running car engine. The combination of human voices and the mechanical sound of the engine creates an intriguing auditory experience. Enjoy! <audio_cap> People speaking while car engine runs </audio_cap>
HUMAN	I'd love to listen to a recording of a duck quacking loudly with insect noises in the background.
GPT	Absolutely! I have just the audio clip for you. Prepare to be immersed in nature's orchestra as you hear the distinct sound of a duck quacking loudly, accompanied by the gentle symphony of buzzing insects in the background. Enjoy the harmonious blend of these natural sounds! <audio_cap> A duck quacking loudly with insect noises in the background </audio_cap>
HUMAN	I need some audio that captures the essence of a thunderstorm, with the added element of a vehicle in motion. Can you help me find it?
GPT	Of course! Prepare to be transported into the heart of a thunderous storm. I've got the perfect audio recording for you: the symphony of rain cascading from the sky, intermingled with the rolls of thunder, all while a vehicle races through the rain-soaked streets. Get ready to feel the power and energy of nature in this captivating audio experience. <audio_cap> Rain falls and thunder rolls while a vehicle runs </audio_cap>
HUMAN	I'm trying to recreate a specific audio ambiance in my story. It involves a man speaking, and in the background, you can hear birds chirping intermittently. Additionally, there's a small machine that makes short whirring sounds. Can you help me paint this audio picture?
GPT	Absolutely! Picture a tranquil scene outdoors, where the delicate melodies of chirping birds dance in the air. Amidst this natural symphony, a man's voice resonates, creating an engaging narrative. Accompanying his speech are brief intervals of a small machine emitting gentle whirring sounds, adding a touch of mechanical presence to the serene environment. It's a unique audio blend that brings together the beauty of nature and human activity. <audio_cap> A man speaks and a small machine whirs shortly several times while birds chirp in the background </audio_cap>
HUMAN	I'm in the mood for some soothing sounds. Can you find me an audio recording of water flowing in a stream?
GPT	Of course! I have just the audio you're looking for. Here's a recording that captures the tranquil melody of water gently flowing in a serene stream. Enjoy the peaceful ambiance! <audio_cap> Water is flowing in a stream </audio_cap>

Table 13: Interactive audio generation data

From	Value
HUMAN	I'm curious to see a video where someone switches a light on and off repeatedly. Can you find one for me?
GPT	Absolutely! I found a video that captures the act of toggling a light switch on and off repeatedly. It should satisfy your curiosity and provide an interesting visual representation of this action. <video_cap> Turning light on and off </video_cap>
HUMAN	I'm curious to see a video where someone switches a light on and off repeatedly. Can you find one for me?
GPT	Absolutely! I found a video that captures the act of toggling a light switch on and off repeatedly. It should satisfy your curiosity and provide an interesting visual representation of this action. <video_cap> Turning light on and off </video_cap>
HUMAN	I have a dusty floor that needs cleaning. I wonder what it would look like if a vacuum cleaner cleaned the floor during the daytime.
GPT	Ah, I can certainly help you visualize that. Imagine a bright and sunny day with rays of sunlight streaming through the windows. The vacuum cleaner glides across the floor, sucking up the dust particles, leaving behind beautifully clean and clear surfaces. The sound of the vacuum hums in the background, indicating the effectiveness of its cleaning. Here's a video clip capturing the scene for you to get a better sense of it. <video_cap> Vacuum cleaner cleaning the floor with dust on it during daytime </video_cap>
HUMAN	Show me a video that encapsulates the allure of Venice during its carnival season. I want to witness the joyful interactions between tourists and the carnival masks in Piazza San Marco.
GPT	Your wish is my command! Here's a captivating video that perfectly captures the magic of Venice's carnival. It showcases the enchanting atmosphere of Piazza San Marco, where tourists mingle with the carnival masks, creating moments of pure joy and excitement. <video_cap> Venice - carnival masks are photographed with tourists in piazza san marco </video_cap>
HUMAN	I could really use some uplifting music right now. Can you find a video of a happy man in headphones, listening to cheerful music and dancing in an armchair in a cozy room at home?
GPT	Absolutely! Here's a video that perfectly captures the essence of joy and relaxation. Watch as a young man in casual wear, sitting in an armchair in a cozy room at night, enjoys his weekend by listening to cheerful music on his smartphone. His infectious happiness will surely brighten up your day. <video_cap> Happy man in headphones listens to cheerful music on smartphone sitting and dancing in armchair in cozy room at home at night. young male person in casual wear is relaxing on weekend. 4k static shot </video_cap>
HUMAN	I'd like to see a video of cute adorable children having fun together. It would be great if they were isolated on a white background.
GPT	Absolutely! I have just the video in mind. Get ready to witness the joyous sight of cute and adorable children engaging in fun activities, all set against a pristine white background. Enjoy the heartwarming moments of pure happiness and laughter! <video_cap> Cute adorable children having fun together isolated on white background </video_cap>
HUMAN	I'm in need of some visual tranquility. Is there a video that showcases a waterfall cascading over moss-covered rocks, with the camera gradually panning towards a lush green landscape?
GPT	Absolutely! I have the perfect video to soothe your soul. Watch as water gently trickles on mossy rocks beneath a captivating waterfall, creating a serene atmosphere. The camera slowly pans to the right, unveiling a breathtaking view of a lush and vibrant green landscape that will transport you to a state of pure tranquility. <video_cap> Water trickles on mossy rocks underneath a waterfall, panning right towards a lush green landscape </video_cap>

Table 14: Interactive video generation data