INSTRAUG: Automatic Instruction Augmentation for Multimodal Instruction Fine-tuning

Wei Han¹ Hui Chen² Soujanya Poria¹

¹ Singapore University of Technology and Design, ² Nanyang Technological University

Abstract

Fine-tuning large language models (LLMs) on multi-task instruction-following data has been proven to be a powerful learning paradigm for improving their zero-shot capabilities on new tasks. Recent works about high-quality instruction-following data generation and selection require amounts of human labor to conceive model-understandable instructions for the given tasks and carefully filter the LLM-generated data. In this work, we introduce an automatic instruction augmentation method named INSTRAUG in multimodal tasks. It starts from a handful of basic and straightforward meta instructions but can expand an instruction-following dataset by 30 times. Results on two popular multimodal instructionfollowing benchmarks MULTIINSTRUCT and InstructBLIP show that INSTRAUG can significantly improve the alignment of multimodal large language models (MLLMs) across 12 multimodal tasks, which is even equivalent to the benefits of scaling up training data multiple times. The code and datasets are available at https://github.com/ declare-lab/InstrAug.

1 Introduction

In recent years we have witnessed a surge in the family of large language models (LLMs). Thanks to the scaling factor regarding both data and model size (Chowdhery et al., 2023), a series of works have established powerful foundation models which show superior zero-shot performance on the downstream tasks (Brown et al., 2020; Touvron et al., 2023a,b; Achiam et al., 2023; Team et al., 2023; Bai et al., 2023). Instruction finetuning (IFT), which aims to "teach" models to follow natural language instructions, has been proven to be an effective learning paradigm to further enhance LLMs' generalizability (Sanh et al., 2021; Wei et al., 2021; Chung et al., 2022; Taori et al., 2023).

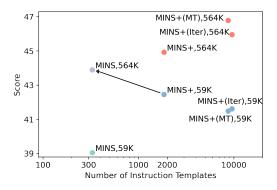


Figure 1: Zero-shot performance on MULTIIN-STRUCT test set (9 tasks) by OFA tuned on each instruction-following dataset. By expanding the instruction set several times using automatically generated instructions ("MINS,59K" to "MINS+,59K"), the average score is close to that tuned using 10x more data ("MINS+,59K" compared to "MINS,564K", highlighted by the arrow).

When deploying the instruction-tuned LLMs on unseen tasks, users from various backgrounds may write instructions with diverse wording styles to test the performance of the same task. In light of this, high-quality instruction-following data covering a wide range of wording styles are required in the alignment of large language models. The conventional approach to obtain a large instruction-following dataset resembles data annotation, which recruits crowdsourced workers who engage in NLP research and possess rich knowledge about the target tasks to write instructions for each task/instance (Sanh et al., 2021; Wang et al., 2022b). Zhou et al. (2023) further eliminates redundant annotations, proving that IFT on only well-crafted 1,000 instructions can align as huge as 65B models with user preferences. While achieving a comparable level to the state-of-the-art baselines like GPT-4 (Achiam et al., 2023), these LLMs instruction-tuned by hand-written data inevitably necessitate numerous iterations of thoughtful consideration and checking, which cost substantial human labor. Although recent works have explored automatic instruction generation through in-context learning (Wang et al., 2023b; Honovich et al., 2023; Taori et al., 2023), the generated instruction-data pairs still require meticulous identification and filtering by experienced workers to yield a practical dataset.

The same issue exists in multimodal tasks. Multimodal IFT (MIFT) has demonstrated remarkable efficacy in addressing visual question answering tasks. Some of the instruction tuning datasets such as MINS+ (Xu et al., 2023b) contain more than 500K instances but pretty few instructions. To break through the bottleneck, we argue that Enriching the training data with diverse task-specific instructions can enhance the effectiveness of MLLMs to a range of zero-shot task instructions and propose a completely automatic instruction-following dataset expansion framework INSTRAUG for MIFT. By harnessing an LLM and starting from straightforward meta-prompts (Suzgun and Kalai, 2024), we expand the hand-written instruction templates to a size 30 times larger. We fine-tune the two base models on the augmented dataset that incorporates the generated instruction templates. The results on two benchmarks that cover a broad range of task types manifest that INSTRAUG can facilitate the IFT learning process, particularly in scenarios where the training data is limited. We find augmenting the dataset with about 1500 generated instructions can boost MLLM's performance by 2-3%. Moreover, it exhibits better adaptability to instructions in different language styles and nearly catches up with the result by expanding the dataset 10 times (Figure 1). To put it in a nutshell, our contributions are as follows:

- We present INSTRAUG, an automatic and labour-free dataset expansion framework for MIFT. INSTRAUG relies purely on rule-based filters to remove invalid generations and adopts a self-adaptive sampling strategy to balance instructions' consistency and diversity in the resulting dataset. Compared to previous peer works, INSTRAUG almost requires no human labor and can be done by a single person.
- We expand a raw MIFT dataset MULTIIN-STRUCT (MINS) to MINS+ (this name means it is an upgraded version of MULTIINSTRUCT)

using INSTRAUG. Fine-tuning two MLLMs on MINS+ yields promising results on different task types whose instruction templates cover a broad range of wording styles.

• We further conduct a comprehensive empirical study based on the obtained results and propose our insights from multiple aspects.

2 Related Work

2.1 Instruction Finetuning on MLLMs

Finetuning pretrained large language models on human-written multi-task instruction-following data has shown unprecedented power for zero-shot task generalization as well as alignment with human intentions to accomplish real-world tasks (Wei et al., 2021; Wang et al., 2023b, 2022b; Ouyang et al., 2022; Longpre et al., 2023; Liu et al., 2023a). As large visual foundation models like Flamingo (Alayrac et al., 2022), BLIP (Li et al., 2022, 2023c) and SegmentAnything (Kirillov et al., 2023) emerge, many visual-language tasks can be formulated in a sequence-to-sequence prediction manner and effectively solved by these models, and consequently, IFT has been successfully extended to the multimodal field and its efficacy has been verified (Liu et al., 2023a; Zhang et al., 2023; Dai et al., 2023; Han et al., 2023; Li et al., 2023a). Most of these works employ rule-guided human-written instructions through crowdsource workers, which are not cost-effective if the required instruction size is huge.

2.2 Automatic Instruction Generation

Since instruction curating is costly nowadays, researchers seek automatic data generation methods to cut down the expenses. Unnatural instructions (Honovich et al., 2023) and Selfinstruct (Wang et al., 2023b) firstly exploit GPT-3 (text-davinci) and in-context learning to generate new I/O pairs and corresponding instructions. This method has been applied to produce more advanced instruction-following models like Alpaca (Taori et al., 2023) and LLaMA-adapter (Zhang et al., 2023). Li et al. (2023d) train a model to generate instructions inversely for the input instances and iteratively selects high-quality data to train this instruction generation model the in next stage. Zhou et al. (2023) prove as few as 1,000 carefully curated instructions are sufficient to yield decent zero-shot performance on downstream tasks. These works

inevitably utilize a number of trained human annotators. The other line of works (Xu et al., 2023a; Sun et al., 2023; Liu et al., 2023b) proposed to use a few conceived abstract principles or augmentation guidelines to refine existing instructions in order to obtain model-understandable instructions. However, these works concentrate on the augmentation of input text by increasing the difficulty or broadening the question scope instead of task description data, which may not be directly applied to augment task descriptions.

3 Method

3.1 Multimodal Instruction Fine-tuning (MIFT)

MIFT uses instruction-following data in the training set to tune a base model \mathcal{M} with parameter θ , and expects the model to perform well on the unseen test tasks. Formally, given the MIFT dataset $D = \{\mathcal{D}^{train}, \mathcal{D}^{test}\}$, where $\mathcal{D}^* = \{\mathcal{D}_1^*, \mathcal{D}_2^*, ..., \mathcal{D}_{|\mathcal{D}^*|}^*\}$ is the dataset collection of $|\mathcal{D}_*|$ tasks in the individual split. $\mathcal{D}^{train} \cap \mathcal{D}^{test} = \emptyset$ to satisfy the zero-shot setting. Each taskspecific dataset $\mathcal{D}_k = \{(\mathbf{x}_i, \mathbf{y}_i)\}_{i=1}^{N_k} \cup \{\mathcal{T}_j\}_{j=1}^{M_k}$ consists of input-output pairs $(\mathbf{x}_i, \mathbf{y}_i)$ and an instruction template sets $\{\mathcal{T}_j\}_{j=1}^{M_k}$, where $M_k \ge 1$ means there is usually more than one template for each task. Each instance has been *instantiated* before being fed to the base model \mathcal{M} using instruction template \mathcal{T}_j :

$$\mathbf{x}_i' = \{\mathcal{T}_j(\mathbf{x}_i)\}\tag{1}$$

The tuning procedure resembles the classical sequence-to-sequence generation, where we maximize the likelihood of ground truth sequence of length T in an auto-regressive fashion:

$$\mathcal{L} = -\sum_{t=1}^{T} \log P_{\theta}(\mathbf{y}_{i,t} | \mathbf{x}'_{i}, \mathbf{y}_{i,(2)$$

The model is then assessed on \mathcal{D}_{test} , where the score is calculated with the task-specific criterion \mathcal{C} between predicted output $\hat{\mathbf{y}}_i^k$ and truth tokens \mathbf{y}_i^k and averaged across the dataset \mathcal{D}_k .

$$score_k = \frac{1}{N_k} \sum_i C_k(\hat{\mathbf{y}}_i, \mathbf{y}_i)$$
 (3)

3.2 Generation Process

The overall pipeline of our proposed framework is illustrated in Figure 2. We utilize LLaMA2-13B-Chat to generate new instructions. At the beginning,

we initialize the LLM with meta-prompts, which provide guiding instructions to steer the LLM in generating new instructions. The inputs to the LLMs comprise both the guiding instructions and original instructions, encompassing raw instructions from MINS (solid line) and filtered valid outputs from the preceding step (dashed line, as we consider only valid inputs likely to yield valid outputs). Upon gathering the outputs from the LLM, we apply a sequence of concise rule-based filters to eliminate invalid content and inconsistent instructions. Subsequently, we construct MINS+ using the generated instruction templates and the raw instances. Finally, we fine-tune the base model on MINS+ (not depicted in the figure).

3.2.1 Meta-Prompts

We explore two types of meta-prompts: *direct prompting* and *bootstrapping*. Direct prompting involves providing a clear, human-conceived prompt that explicitly communicates the objective of generating new instructions from the given one to the LLM. For instance, an example prompt could be, "*Rephrase the given instruction*." In contrast, bootstrapping compels the LLM to generate a predetermined number (e.g., 10 in our experiments) of instructions that can guide the LLM in generating direct prompting instructions. The specific inputoutput examples can be found in Appendix B.1.

For both types of meta-prompts, we adhere to the common practice (Touvron et al., 2023b) of prepending a system prompt such as "*You are a helpful assistant*." (Figure 2) to the generation prompt. The generation procedure can iterate and repeat numerous times, where the valid output from the last step serves as the input in the new iteration. As the loop proceeds, the occurrence of duplicated outputs increases. Consequently, we halt the process after several iterations once we have amassed the desired number of instructions. Detailed prompt template formatting and response examples are available in the appendix.

In addition to iterative generation, inspired by Wang et al. (2023b), we also experiment with sampling from different temperatures to further diversify the instruction set. In subsequent discussions, we refer to this variant as $MINS+_{MT}$, while the iterative collection method is denoted as $MINS+_{Iter}$.

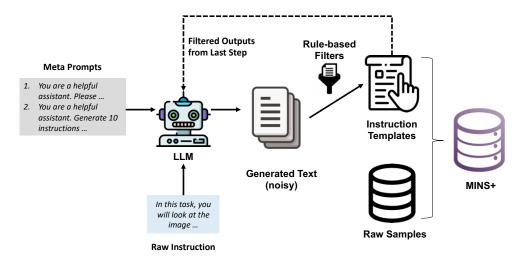


Figure 2: The overall framework of INSTRAUG. The self-loop only iterates once when we roll out instructions from the meta-prompt (e.g., "generate 10 instruction about ...").

A	Algorithm 1: Placeholder-Protected Ger	1-
e	eration (PPG)	
	Input: Input instruction template I_{old} with	
	placeholders. Large language model \mathcal{M} .	
	Output: New instruction template I_{new}	
	/* Find all unique placeholders	*/
1	$\mathcal{S}_{ph} \leftarrow FindPlaceHolders(I_{old})$	
	/* Mask placeholders with atomic	
	substitutions	*/
	$MaskList \leftarrow \{``\{A\}", ``\{B\}",\}$	
3	$bmdict \leftarrow \{\} / /$ backmapping dict	
	(masks to placeholders)	
	$I \leftarrow I_{old}, i \leftarrow 0$	
5	for $ph \in \mathcal{S}_{ph}$ do	
6	$\begin{bmatrix} I \leftarrow Sub(I, ph, MaskList[i]) \\ bmdict[MaskList[i]] = ph \end{bmatrix}$	
7	bmdict[MaskList[i]] = ph	
8	$\begin{bmatrix} i \leftarrow i+1 \end{bmatrix}$	
	/* Generate with prompts	*/
9	$\hat{I} \leftarrow \mathcal{M}(P_{gen}, I)$	
	/* Restore placeholders	*/
10	for $Mask, ph \in bmdict$ do	
11	$\begin{bmatrix} \hat{I} \leftarrow Sub(\hat{I}, Mask, ph) \end{bmatrix}$	
12	$I_{new} \leftarrow \hat{I}$	
13	return <i>I_{new}</i>	
-		

3.2.2 Handling Placeholders

One challenge during generation is how to deal with instructions with *placeholders*—blanks to be filled during instantiating time. Such placeholders can be simply expressed as format string variables in Python, but can not be properly handled by an LLM. For example, one of the prompts for the Grounded Captioning task is "Describe the content of {region_split_token.join(region)} in the picture.", where "region_split_token" and "region" are item names from an instance and can be initialized as the format string in Python when loading the

instance. If we directly ask the model to rewrite, the output could be "*Give a description for* {list of region}", since the LLM may treat the content within the brackets as regular words/phrases and rewrite them as well. This outcome incurs value error when built with examples as format strings in the code.

To alleviate this issue, we devise a Placeholder-Protected Generation (PPG) algorithm that combines the technique of masking and controlled generation, as illustrated in Algorithm 1. We substitute placeholders with a predefined list of "atomic" (i.e., hardly to be modified in generation) masks before feeding them into the language model, then we map them back to these placeholders in the generation results. Specifically, we found single alphabet has promising atomic properties. Hence we choose these simple elements as protectors. During generation time, we append the restriction command "Keep the content within brackets (including '{}') unchanged." to the generation instruction. By combining these two add-ons, the model can produce valid augmentations in most cases.

3.2.3 Postprocessing

We apply the following rule-based filters to the primary results: 1) Duplication examination and removal through perfect match. 2) For original instructions containing placeholders, we preserve those in an *unordered* match with the original ones. 3) Length-based filters to overcome non-aligned responses since we found these responses are much longer than the normal ones (See Appendix B.3 for examples). We find this hallucination removal filter

is extremely effective when the instruction set is large (See our ablation study in Section 4.5). Finally, we gather all valid instructions for the building of the augmented dataset. The details of the result dataset can be found in Appendix C.

3.3 Fine-tuning on MINS+

3.3.1 Source Dataset

We curate MINS+ by sampling from the training dataset collection of MULTIINSTRUCT (Xu et al., 2023b), which consists of 62 tasks (53 training tasks and 9 evaluation tasks) based on 21 existing datasets. We use the same split of training and testing tasks as in MULTIINSTRUCT. Since it is unknown how many instances exactly sampled from each task, we respectively sample two versions in MINS+—1K and 10K instances per task (59K and 564K in total), which also provides an opportunity to study our method's effectiveness under different dataset sizes. Unless specifically mentioned, each instance only appears once in the final dataset.

3.3.2 Dataset Construction

The next step is to amplify the raw dataset with generated instructions. A straightforward practice is to randomly pick one instruction template (with repetition) and one instance (without repetition) and combine them to form the new dataset. However, from the perspective of data augmentation, this model-agnostic method neglects the distribution of these instruction templates in the MLLM's textual encoder's hidden space. Therefore, we develop an adaptive sampling procedure within each task's scope. Concretely, we first assign probability ϵ and $1 - \epsilon$ to the original and generated instruction set \mathcal{I}_{orig} and \mathcal{I}_{qen} , respectively, where ϵ is a preset parameter and $|\mathcal{I}_*|$ is the cardinality of set \mathcal{I}_* . For original instructions, we deem they contribute equally to the training so that the probability to pick each template from \mathcal{I}_{orig}^k for task k is $\frac{\epsilon^k}{|\mathcal{I}_{orig}^k|}$. For generated instructions, we calculate for each of them a score s, and the probability is over a softmax normalization. By default $\epsilon^k = \frac{|\mathcal{I}_{orig}^k|}{|\mathcal{I}_{orig}^k| + |\mathcal{I}_{qen}^k|}$

in our experiments to ensure a balanced mapping.

$$P(I_j) = \begin{cases} \frac{\epsilon^k}{|\mathcal{I}_{orig}^k|} & \text{if } I_j \in \mathcal{I}_{orig}^k, \\ \frac{\exp(s_j) \times (1 - \epsilon^k)}{\sum_{j' \in |I_{gen}^k|} \exp(s_{j'})} & \text{if } I_j \in \mathcal{I}_{gen}^k \end{cases}$$
(4)

To compute s_j , a formulation should balance well between *consistency* and *diversity* (Sanh et al., 2021). *Consistency* means that the generated instruction can convey precise task description as its origin. *Diversity* denotes that the training procedure has a comprehensive coverage over the instruction wording space so that for various instruction templates the model can produce similar results. Combining these two factors, we use the following expression to score each generated instruction:

$$s_j = \operatorname{sim}(E_j, E_{orig}) - \frac{1}{N} \sum \operatorname{sim}(E_j, E_{j'})$$
 (5)

where sim is the similarity function, E_* is the embedding of I_* produced from the MLLM's text encoder. The first item quantifies the similarity between the generated instruction and its origin (consistency), while the second item measures the divergence (negative similarity, or diversity) between the instruction and N randomly sampled counterparts $I_{j'}$ generated from the same I_{orig} .

4 Experiments

4.1 Baselines and Base Models

We conduct experiments on the following two base models and evaluation tasks after finetuning on different versions of MINS+. Specifically, we compare the results with a) zero-shot performance (the checkpoints of base models at step 0); b) MINS finetuned base models; c) InstructBLIP finetuned on the 15M tuning set (Dai et al., 2023), denoted as IBLIP_{Tuning-Set}.

OFA (Wang et al., 2022a) is a task-agnostic sequence-to-sequence learning framework, which supports both unimodal and multimodal tasks. It is pretrained on 20M publicly available image-text pairs but can show great transferability to unseen tasks and domains. In our experiments, following (Xu et al., 2023b), we finetune OFA-large which contains 870M parameters during evaluations.

InstructBLIP (Vicuna-7B) (Dai et al., 2023) is one of the earliest trial on MIFT. It is built on pretrained BLIP-2 (Li et al., 2023c) and Vicuna (Chiang et al., 2023), a finetuned version of LLaMA on user-shared conversations. InstructBLIP is tuned on a sampled subset of 15M instances covering 7 major tasks and 13 datasets. During the finetuning stage, only the fully connected layer which projects the instruction-aware image features into Vicuna's input space, is updated, while both the image-encoder and Query Transformer (Q-Former) in BLIP-2 and the upside LLM (Vicuna-7B) are frozen.

4.2 Tasks and Metrics

We select 12 tasks from the test set of two representative MIFT benchmarks, MULTIINSTRUCT (Xu et al., 2023b) (9 tasks) and InstructBLIP (Dai et al., 2023) (3 tasks) for evaluation, as shown in Table 10. Among these tasks, VSR (Liu et al., 2023a) and Visdial (Das et al., 2017) are included in both benchmarks (counted as MULTIINSTRUCT tasks). We test for extant templates on MINS tasks, which can be found in (Xu et al., 2023b). For IBLIP-Bench multiple-choice tasks (ScienceQA and IconQA), we reconstruct another template in MINS style for these tasks based on the templates from the IBLIP paper (Dai et al., 2023). The detailed templates can be found in Appendix D.5.

4.3 Main Results

We report the results of MINS tasks on OFA-Large and InstructBLIP in Table 1 and Table 2. There are several key findings from the two tables:

First, finetuning both models on MINS and MINS+ acquires significant gain on the held-out tasks over base models which only experience the pretraining stage, demonstrating that MIFT can enhance the model's task generalisability.

Second, MINS+ outperforms MINS on almost all tasks and settings (except VisDial on OFA-564K), which shows that tuning on datasets composed of both raw and augmented instructions casts a positive effect on the completion of downstream tasks. A surprising discovery is that the result of MINS+ (59K) is competitive with (42.45 vs. 43.89, 1.44 behind OFA-Large) and even surpasses (37.33 vs. 36.87, 0.46 points ahead of IBLIP) that of MINS (564K), implying that the tuning with augmented instruction set can achieve the similar level of performance as dataset expansion (approximate $10 \times$ times). Nevertheless, this conclusion is in terms of the overall score, at the task level some performance gaps cannot be bridged through merely instruction augmentation (e.g., GVQA on OFA-Large and CVQA on both models).

Lastly, using the same instruction set, although performance on most of the tasks can be improved from the 59K tuning set to the 564K counterparts, there are some "abnormal" cases that the performance tends to be worse. This effect depends on the target model. For instance, the accuracy of DC reduces by $0.2 \sim 3.9$ points on OFA but continues to rise on IBLIP. Besides, under the same setting, the performance improvements vary across tasks. We will have a further discussion on this topic in Section 4.4 and Section 5.1.

4.4 Scaling Factors

We also notice the scaling factors from the perspective of the dataset (including instruction and instance) and model size.

Dataset As shown in Table 1, the performance can be enhanced by expanding the size of either instruction set (MINS to MINS+) or instance set (59K to 564K) for tuning. Under the same instance set size, using a larger instruction set can boost the overall performance (MINS to MINS+). Nevertheless, the marginal gain gradually decreases and can even be reverted to negative. For example, the marginal gain on OFA 59K, from MINS to MINS+ is 3.40, but is -0.84 and -0.97 from MINS+ to MINS+_{Iter} and MINS+_{MT}, respectively. In contrast, under the same instruction set (MINS+ and MINS+Iter/MT), MLLM's scores significantly elevate in a larger instance set. This outcome perhaps stems from more precise humanannotated datasets compared to automatically generated instructions that roughly match the original meaning, implying that data are more essential and instructions are auxiliary ingredients for an IFT training set.

Model The scaling factor similarly exists in terms of MLLM size. Leveraging the 59K instance set, the 870M OFA earns even higher improvement than 7B+ IBLIP on both raw MINs and instruction-augmented (MINS+ series) tuning set, indicating that a tiny dataset composed of diverse instructions is sufficient for smaller models to achieve decent performance, while larger models (IBLIP) requires a larger dataset (564K) to fulfill similar improvement.

Size	Method	VTE	TVQA	VisDial	CVQA	DC	GVQA	VE	VSR	NLVR	Avg.
5120	Wiethou		Rouge-	L			Ac	c.			rivg.
0	OFA-Large	14.97	10.79	29.75	0.64	4.96	0.00	43.65	52.03	53.98	23.42
	+MINS	29.44	20.75	35.14	23.24	49.28	20.48	54.22	56.27	62.60	39.05
59K	+MINS+	35.33	21.52	35.55	22.70	54.94	20.63	<u>54.24</u>	67.48	<u>69.64</u>	42.45 (+3.40)
39K	+MINS+ _{Iter}	30.11	20.83	34.32	23.16	51.94	20.62	54.12	<u>67.59</u>	71.77	<u>41.61</u> (+2.56)
	+MINS+ _{MT}	<u>31.50</u>	20.74	33.30	23.28	<u>52.44</u>	20.38	54.48	67.83	69.36	41.48 (+2.43)
	+MINS	41.33	24.49	36.18	26.84	47.68	49.25	50.74	63.96	54.52	43.89
564K	+MINS+	45.43	24.62	34.98	<u>29.16</u>	51.06	49.64	<u>52.76</u>	66.74	<u>54.70</u>	44.92 (+1.03)
J04K	+MINS+Iter	<u>45.63</u>	23.36	34.30	30.02	53.84	<u>53.73</u>	52.18	66.11	54.34	<u>45.95</u> (+2.06)
	+MINS+ _{MT}	51.71	<u>24.55</u>	<u>35.08</u>	27.52	<u>52.24</u>	56.12	53.06	<u>66.72</u>	55.74	46.78 (+2.89)
0	IBLIP	-	3.74	-	24.26	15.80	22.70	33.42	49.82	50.10	28.55
	+MINS	-	17.14	-	27.46	17.44	24.00	51.76	53.60	54.12	35.07
59K	+MINS+	-	17.84	-	27.54	<u>22.46</u>	25.30	53.30	56.08	56.28	<u>36.97</u> (+1.90)
39K	+MINS+ _{Iter}	-	18.01	-	28.10	21.10	24.14	<u>53.64</u>	54.74	<u>56.48</u>	36.60 (+1.53)
	+MINS+ _{MT}	-	18.29	-	27.62	22.72	<u>25.36</u>	54.84	<u>55.66</u>	56.80	37.33 (+2.26)
	+MINS	-	15.12	-	27.66	29.28	24.20	50.44	52.84	56.26	36.87
564K	+MINS+	-	17.19	-	29.24	<u>34.82</u>	25.48	<u>54.56</u>	57.16	57.30	39.39 (+2.52)
	+MINS+ _{Iter}	-	16.67	-	27.90	33.30	26.36	53.90	56.06	56.81	38.71 (+1.84)
	+MINS+ _{MT}	-	16.09	-	27.88	36.48	<u>25.86</u>	55.34	<u>56.52</u>	<u>57.22</u>	39.34 (+2.47)
15M	+IBLIP _{Tuning-Set}	-	22.26	-	25.40	26.72	23.86	35.18	52.04	52.22	33.95

Table 1: Results on MULTIINSTRUCT test bench (9 tasks). The reported digits for each task are averaged over 5 hand-written instructions. The colored digits surrounded by brackets are relative gain from finetuned MINS baseline in the corresponding sizes. The **highest** and second highest scores are marked **in bold** and <u>with underline</u>. Results of VTE and VisDial on IBLIP are omitted due to task and data overlap with pretraining/tuning (see Table 10).

Size	Method	SciQA	IconQA	VizWiz	Avg.
0	OFA-Large	3.90	16.92	7.76	12.42
564K	+MINS +MINS+ +MINS+ _{Iter} +MINS+ _{MT}	26.18 27.32 26.69 26.41	38.70 38.25 38.45 39.40	18.67 19.88 18.94 <u>19.39</u>	27.85 28.48 (+0.63) 28.03 (+0.18) <u>28.40</u> (+0.55)
0	IBLIP	38.29	37.71	12.19	29.40
564K	+MINS +MINS+ +MINS+ _{Iter} +MINS+ _{MT}	49.03 49.75 <u>49.26</u> <u>49.12</u>	39.85 40.22 39.91 <u>40.17</u>	24.73 <u>27.87</u> 27.96 25.92	37.87 39.28 (+1.41) <u>39.04</u> (+1.17) <u>38.40</u> (+0.53)

Table 2: Results on three tasks from InstructBLIP evaluation bench (3 tasks). The digits are averaged over IBLIP and MINS instruction templates.

Setting	MINS+	MINS+ _{Iter}	MINS+ _{MT}
OFA-Large (59K)	42.45	41.61	41.48
+Ordered Match	41.87(-0.58)	41.24(-0.37)	41.05(-0.43)
-Length Filter	42.38(-0.07)	40.85(-0.76)	40.67(-0.81)
OFA-Large (564K)	44.92	45.95	46.78
+Ordered Match	44.21(-0.71)	45.16(-0.79)	45.81(-0.97)
-Length Filter	44.77(-0.15)	44.99(-0.96)	45.61(-1.17)

Table 3: Results of ablative experiments on MINS test set. The digits are averaged on 9 tasks.

4.5 Ablation Study

We consider the following ablative settings regarding the post-processing filters: 1) For placeholder

examination, we substitute the unordered matching with ordered matching. That is, if placeholders of the raw instruction are in the order " $..{A}..{B}..{C}..$ ", then only the outputs organized in the same order are preserved, and those which look like " $..{B}..{A}..{C}$ " and ".. $\{C\}$.. $\{A\}$.. $\{B\}$.." will be eliminated. 2) We remove the length filter to allow hallucinated output to participate in the construction of MINS+. As illustrated in Table 3, forcing ordered matching or discarding the length filter downgrades the overall performance, which implies that shuffling placeholders is an effective augmentation for the model, and the length filter removes harmful hallucinated outputs. Moreover, we note that the extent of negative impact is dependent on the augmented instruction set size. The drop is more severe when enforcing ordered match in MINS+, but on MINS+Iter and MINS+MT is larger when disabling the hallucination filter.

5 Further Analysis

In this section, we first seek some task attributes as potential factors to impact the performance of each task on MINS+. Then we explore how the sampling strategy in Section 3.3.2 can affect the overall performance on evaluation benchmarks.

5.1 Potential Impact Factors to MINS+

As mentioned above, INSTRAUG can improve the performance on the benchmark level. Still, we are curious about what dominates and how much each individual task can benefit from instruction augmentation. To probe the potential factors at the task level, we define the following task particulars:

- direct_question (bool): if the instruction template directly tells the model what it should respond to. For example, a template of image captioning "Describe what you see in the image" proposes the entire question to the task. Usually, this type of template does not contain any *instance-specific* placeholders.
- option_inclusive (bool): if the template provides a placeholder for options. This mainly appears in multi-choice question-answering tasks.
- template_text_proportion (float in [0, 1]): the dataset-wise average proportion of template text length (excluding placeholders) in the entire *instantiated* instruction.

We display the average gain for each task on OFA (59K) together with the individual attributes in Figure 3. The Pearson Correlation Coefficient ρ between instance text proportion and the average performance gain is 0.639, which uncovers a strong correlation between the relative length of instance text to the extra gain by INSTRAUG. Moreover, tasks with shorter instance text fall behind those with longer instance text. A probably reasonable explanation for this is that MLLMs attend excessively to the task-irrelevant templates, which could perturb the gradient to an inappropriate direction and scale (Von Oswald et al., 2023).

When the problem to solve has been entirely enclosed in the template like VTE, the task can benefit more from INSTRAUG, since for such tasks in the training set INSTRAUG is imposed directly on the question rather than modifier text. Compared to those whose instructions contain options after instantiation, tasks without visible options (TextVQA and VisDial) are susceptible to deterioration on MINS+, possibly because instruction augmentation can help consolidate the *copy-frominput* ability by modifying the surrounding context, while pure generative tasks do not rely on this ability to predict answers.

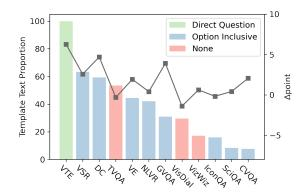


Figure 3: Average performance gain of three versions of MINs+ on OFA-Large vs. instance text proportion by task ($\rho = 0.639$).

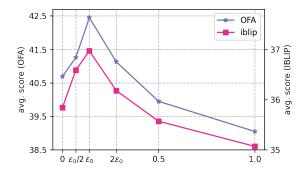


Figure 4: Results on MINS+ (59K) of different ϵ values for both models. $\epsilon = 1.0$ is the result on MINS.

5.2 Sampling Strategy

We investigate the impact of the sampling strategy proposed in Section 3.3.2, mainly study on the hyperparameter ϵ . There are 4 different ϵ values evaluated: $\{0, \epsilon_0/2, 2\epsilon_0, 0.5\}$, where ϵ_0 is the default task-specific value in our implementations. Evaluations are conducted on MINS+ since the instruction set is sufficiently small to guarantee that $\epsilon_0/2$ and $2\epsilon_0$ deviate from ϵ_0 distantly). According to Figure 4, when sampling with a larger or smaller ϵ_0 , the average score on evaluated tasks decreases apparently. The performance becomes even worse when using a fixed large value of ϵ for all tasks (0.5). These records reflect the importance of the balance between diversity and consistency in sampling, and our devised simple strategy reaches this goal.

6 Conclusion

In this paper, we propose INSTRAUG, a completely automatic instruction augmentation framework for large instruction-following datasets with very scarce hand-written instructions. The framework purely relies on an arbitrary LLM and simple meta-prompts. We specially devise the generation process and rule-based filters based on the characteristics of raw instructions and model outputs. Experimental results on two MLLMs across a broad range of tasks demonstrate our proposed method can significantly enhance the overall performance compared to baselines using non-augmented datasets, which also shows the improved robustness of human-written instructions in different wording styles.

Limitations

In INSTRAUG, we apply a series of rule-based filters to remove invalid outputs that could do evil to the dataset construction and tuning process, as well as a heuristic sampling strategy to balance the distribution of generated instructions in different versions of MINS+. However, INSTRAUG works on augmentation with less focus on other dataset surgery techniques such as data selection (Xia et al., 2024) and dataset pruning (Yang et al., 2022), which we believe may further improve the current performance by combining them with INSTRAUG. We hold this thought as our future research direction.

Ethical Considerations

We clarify ethical considerations in two aspects. First, INSTRAUG is a fully automatic augmentation framework and no crowdworker is hired. Second, regarding the generated process from LLM (LLaMA-2-13b-Chat), since it is an open-sourced model with safety-tuning, and our instructions do not contain question or instructions that deliberately elicit harmful output from the LLM. We have thoroughly checked the augmented instruction setapart from possible hallucinations, most of the output follows the guiding instruction and just modifies the extant instructions in MINS. Moreover, we provide reference inputs and outputs in the appendix to make the generation process transparent and public, and commit to release the instruction set for public inspection.

References

Josh Achiam, Steven Adler, Sandhini Agarwal, Lama Ahmad, Ilge Akkaya, Florencia Leoni Aleman, Diogo Almeida, Janko Altenschmidt, Sam Altman, Shyamal Anadkat, et al. 2023. Gpt-4 technical report. *arXiv preprint arXiv:2303.08774*.

- Firoj Alam, Tanvirul Alam, Md Arid Hasan, Abul Hasnat, Muhammad Imran, and Ferda Ofli. 2023. Medic: a multi-task learning dataset for disaster image classification. *Neural Computing and Applications*, 35(3):2609–2632.
- Jean-Baptiste Alayrac, Jeff Donahue, Pauline Luc, Antoine Miech, Iain Barr, Yana Hasson, Karel Lenc, Arthur Mensch, Katherine Millican, Malcolm Reynolds, et al. 2022. Flamingo: a visual language model for few-shot learning. Advances in Neural Information Processing Systems, 35:23716–23736.
- Anas Awadalla, Irena Gao, Josh Gardner, Jack Hessel, Yusuf Hanafy, Wanrong Zhu, Kalyani Marathe, Yonatan Bitton, Samir Gadre, Shiori Sagawa, et al. 2023. Openflamingo: An open-source framework for training large autoregressive vision-language models. *arXiv preprint arXiv:2308.01390*.
- Jinze Bai, Shuai Bai, Yunfei Chu, Zeyu Cui, Kai Dang, Xiaodong Deng, Yang Fan, Wenbin Ge, Yu Han, Fei Huang, et al. 2023. Qwen technical report. *arXiv preprint arXiv:2309.16609*.
- Rohan Bavishi, Erich Elsen, Curtis Hawthorne, Maxwell Nye, Augustus Odena, Arushi Somani, and Sağnak Taşırlar. 2023. Introducing our multimodal models.
- Tom Brown, Benjamin Mann, Nick Ryder, Melanie Subbiah, Jared D Kaplan, Prafulla Dhariwal, Arvind Neelakantan, Pranav Shyam, Girish Sastry, Amanda Askell, et al. 2020. Language models are few-shot learners. Advances in neural information processing systems, 33:1877–1901.
- Wei-Lin Chiang, Zhuohan Li, Zi Lin, Ying Sheng, Zhanghao Wu, Hao Zhang, Lianmin Zheng, Siyuan Zhuang, Yonghao Zhuang, Joseph E. Gonzalez, Ion Stoica, and Eric P. Xing. 2023. Vicuna: An opensource chatbot impressing gpt-4 with 90%* chatgpt quality.
- Aakanksha Chowdhery, Sharan Narang, Jacob Devlin, Maarten Bosma, Gaurav Mishra, Adam Roberts, Paul Barham, Hyung Won Chung, Charles Sutton, Sebastian Gehrmann, et al. 2023. Palm: Scaling language modeling with pathways. *Journal of Machine Learning Research*, 24(240):1–113.
- Hyung Won Chung, Le Hou, Shayne Longpre, Barret Zoph, Yi Tay, William Fedus, Yunxuan Li, Xuezhi Wang, Mostafa Dehghani, Siddhartha Brahma, et al. 2022. Scaling instruction-finetuned language models. *arXiv preprint arXiv:2210.11416*.
- Wenliang Dai, Junnan Li, Dongxu Li, Anthony Meng Huat Tiong, Junqi Zhao, Weisheng Wang, Boyang Li, Pascale Fung, and Steven Hoi. 2023. Instructblip: Towards general-purpose vision-language models with instruction tuning.

- Abhishek Das, Satwik Kottur, Khushi Gupta, Avi Singh, Deshraj Yadav, José MF Moura, Devi Parikh, and Dhruv Batra. 2017. Visual dialog. In *Proceedings of the IEEE conference on computer vision and pattern recognition*, pages 326–335.
- Danna Gurari, Qing Li, Abigale J Stangl, Anhong Guo, Chi Lin, Kristen Grauman, Jiebo Luo, and Jeffrey P Bigham. 2018. Vizwiz grand challenge: Answering visual questions from blind people. In *Proceedings of the IEEE conference on computer vision and pattern recognition*, pages 3608–3617.
- Jiaming Han, Renrui Zhang, Wenqi Shao, Peng Gao, Peng Xu, Han Xiao, Kaipeng Zhang, Chris Liu, Song Wen, Ziyu Guo, et al. 2023. Imagebind-Ilm: Multi-modality instruction tuning. *arXiv preprint arXiv:2309.03905*.
- Or Honovich, Thomas Scialom, Omer Levy, and Timo Schick. 2023. Unnatural instructions: Tuning language models with (almost) no human labor. In *Proceedings of the 61st Annual Meeting of the Association for Computational Linguistics (Volume 1: Long Papers)*, pages 14409–14428, Toronto, Canada. Association for Computational Linguistics.
- Ziwei Ji, Nayeon Lee, Rita Frieske, Tiezheng Yu, Dan Su, Yan Xu, Etsuko Ishii, Ye Jin Bang, Andrea Madotto, and Pascale Fung. 2023. Survey of hallucination in natural language generation. ACM Computing Surveys, 55(12):1–38.
- Douwe Kiela, Hamed Firooz, Aravind Mohan, Vedanuj Goswami, Amanpreet Singh, Pratik Ringshia, and Davide Testuggine. 2020. The hateful memes challenge: Detecting hate speech in multimodal memes. *Advances in neural information processing systems*, 33:2611–2624.
- Alexander Kirillov, Eric Mintun, Nikhila Ravi, Hanzi Mao, Chloe Rolland, Laura Gustafson, Tete Xiao, Spencer Whitehead, Alexander C Berg, Wan-Yen Lo, et al. 2023. Segment anything. *arXiv preprint arXiv:2304.02643*.
- Ranjay Krishna, Yuke Zhu, Oliver Groth, Justin Johnson, Kenji Hata, Joshua Kravitz, Stephanie Chen, Yannis Kalantidis, Li-Jia Li, David A Shamma, et al. 2017. Visual genome: Connecting language and vision using crowdsourced dense image annotations. *International journal of computer vision*, 123:32–73.
- Bo Li, Yuanhan Zhang, Liangyu Chen, Jinghao Wang, Fanyi Pu, Jingkang Yang, Chunyuan Li, and Ziwei Liu. 2023a. Mimic-it: Multi-modal in-context instruction tuning. *arXiv preprint arXiv:2306.05425*.
- Bo Li, Yuanhan Zhang, Liangyu Chen, Jinghao Wang, Jingkang Yang, and Ziwei Liu. 2023b. Otter: A multi-modal model with in-context instruction tuning. *arXiv preprint arXiv:2305.03726*.
- Junnan Li, Dongxu Li, Silvio Savarese, and Steven Hoi. 2023c. Blip-2: Bootstrapping language-image pretraining with frozen image encoders and large language models. arXiv preprint arXiv:2301.12597.

- Junnan Li, Dongxu Li, Caiming Xiong, and Steven Hoi. 2022. Blip: Bootstrapping language-image pretraining for unified vision-language understanding and generation. In *International Conference on Machine Learning*, pages 12888–12900. PMLR.
- Xian Li, Ping Yu, Chunting Zhou, Timo Schick, Luke Zettlemoyer, Omer Levy, Jason Weston, and Mike Lewis. 2023d. Self-alignment with instruction backtranslation. *arXiv preprint arXiv:2308.06259*.
- Chin-Yew Lin. 2004. Rouge: A package for automatic evaluation of summaries. In *Text summarization branches out*, pages 74–81.
- Tsung-Yi Lin, Michael Maire, Serge Belongie, James Hays, Pietro Perona, Deva Ramanan, Piotr Dollár, and C Lawrence Zitnick. 2014. Microsoft coco: Common objects in context. In Computer Vision– ECCV 2014: 13th European Conference, Zurich, Switzerland, September 6-12, 2014, Proceedings, Part V 13, pages 740–755. Springer.
- Haotian Liu, Chunyuan Li, Qingyang Wu, and Yong Jae Lee. 2023a. Visual instruction tuning. *arXiv preprint arXiv:2304.08485*.
- Wei Liu, Weihao Zeng, Keqing He, Yong Jiang, and Junxian He. 2023b. What makes good data for alignment? a comprehensive study of automatic data selection in instruction tuning. *arXiv preprint arXiv:2312.15685*.
- Shayne Longpre, Le Hou, Tu Vu, Albert Webson, Hyung Won Chung, Yi Tay, Denny Zhou, Quoc V Le, Barret Zoph, Jason Wei, et al. 2023. The flan collection: Designing data and methods for effective instruction tuning. *arXiv preprint arXiv:2301.13688*.
- Pan Lu, Swaroop Mishra, Tony Xia, Liang Qiu, Kai-Wei Chang, Song-Chun Zhu, Oyvind Tafjord, Peter Clark, and Ashwin Kalyan. 2022. Learn to explain: Multimodal reasoning via thought chains for science question answering. In *The 36th Conference on Neural Information Processing Systems (NeurIPS)*.
- Pan Lu, Liang Qiu, Jiaqi Chen, Tony Xia, Yizhou Zhao, Wei Zhang, Zhou Yu, Xiaodan Liang, and Song-Chun Zhu. 2021. Iconqa: A new benchmark for abstract diagram understanding and visual language reasoning. arXiv preprint arXiv:2110.13214.
- Long Ouyang, Jeffrey Wu, Xu Jiang, Diogo Almeida, Carroll Wainwright, Pamela Mishkin, Chong Zhang, Sandhini Agarwal, Katarina Slama, Alex Ray, et al. 2022. Training language models to follow instructions with human feedback. Advances in Neural Information Processing Systems, 35:27730–27744.
- Zhiliang Peng, Wenhui Wang, Li Dong, Yaru Hao, Shaohan Huang, Shuming Ma, and Furu Wei. 2023. Kosmos-2: Grounding multimodal large language models to the world. *arXiv preprint arXiv:2306.14824*.

- Victor Sanh, Albert Webson, Colin Raffel, Stephen Bach, Lintang Sutawika, Zaid Alyafeai, Antoine Chaffin, Arnaud Stiegler, Arun Raja, Manan Dey, et al. 2021. Multitask prompted training enables zero-shot task generalization. In *International Conference on Learning Representations*.
- Amanpreet Singh, Vivek Natarajan, Meet Shah, Yu Jiang, Xinlei Chen, Dhruv Batra, Devi Parikh, and Marcus Rohrbach. 2019. Towards vqa models that can read. In *Proceedings of the IEEE/CVF conference on computer vision and pattern recognition*, pages 8317–8326.
- Zhiqing Sun, Yikang Shen, Qinhong Zhou, Hongxin Zhang, Zhenfang Chen, David Cox, Yiming Yang, and Chuang Gan. 2023. Principle-driven self-alignment of language models from scratch with minimal human supervision. *arXiv preprint arXiv:2305.03047*.
- Mirac Suzgun and Adam Tauman Kalai. 2024. Meta-prompting: Enhancing language models with task-agnostic scaffolding. *arXiv preprint arXiv:2401.12954*.
- Rohan Taori, Ishaan Gulrajani, Tianyi Zhang, Yann Dubois, Xuechen Li, Carlos Guestrin, Percy Liang, and Tatsunori B Hashimoto. 2023. Alpaca: A strong, replicable instruction-following model. *Stanford Center for Research on Foundation Models*, 3(6):7.
- Gemini Team, Rohan Anil, Sebastian Borgeaud, Yonghui Wu, Jean-Baptiste Alayrac, Jiahui Yu, Radu Soricut, Johan Schalkwyk, Andrew M Dai, Anja Hauth, et al. 2023. Gemini: a family of highly capable multimodal models. *arXiv preprint arXiv:2312.11805*.
- Hugo Touvron, Thibaut Lavril, Gautier Izacard, Xavier Martinet, Marie-Anne Lachaux, Timothée Lacroix, Baptiste Rozière, Naman Goyal, Eric Hambro, Faisal Azhar, et al. 2023a. Llama: Open and efficient foundation language models. *arXiv preprint arXiv:2302.13971*.
- Hugo Touvron, Louis Martin, Kevin Stone, Peter Albert, Amjad Almahairi, Yasmine Babaei, Nikolay Bashlykov, Soumya Batra, Prajjwal Bhargava, Shruti Bhosale, et al. 2023b. Llama 2: Open foundation and fine-tuned chat models. *arXiv preprint arXiv:2307.09288*.
- Johannes Von Oswald, Eyvind Niklasson, Ettore Randazzo, João Sacramento, Alexander Mordvintsev, Andrey Zhmoginov, and Max Vladymyrov. 2023. Transformers learn in-context by gradient descent. In *International Conference on Machine Learning*, pages 35151–35174. PMLR.
- Peng Wang, An Yang, Rui Men, Junyang Lin, Shuai Bai, Zhikang Li, Jianxin Ma, Chang Zhou, Jingren Zhou, and Hongxia Yang. 2022a. Ofa: Unifying architectures, tasks, and modalities through a simple

sequence-to-sequence learning framework. In *International Conference on Machine Learning*, pages 23318–23340. PMLR.

- Weihan Wang, Qingsong Lv, Wenmeng Yu, Wenyi Hong, Ji Qi, Yan Wang, Junhui Ji, Zhuoyi Yang, Lei Zhao, Xixuan Song, et al. 2023a. Cogvlm: Visual expert for pretrained language models. *arXiv preprint arXiv:2311.03079*.
- Yizhong Wang, Yeganeh Kordi, Swaroop Mishra, Alisa Liu, Noah A. Smith, Daniel Khashabi, and Hannaneh Hajishirzi. 2023b. Self-instruct: Aligning language models with self-generated instructions. In Proceedings of the 61st Annual Meeting of the Association for Computational Linguistics (Volume 1: Long Papers), pages 13484–13508, Toronto, Canada. Association for Computational Linguistics.
- Yizhong Wang, Swaroop Mishra, Pegah Alipoormolabashi, Yeganeh Kordi, Amirreza Mirzaei, Atharva Naik, Arjun Ashok, Arut Selvan Dhanasekaran, Anjana Arunkumar, David Stap, Eshaan Pathak, Giannis Karamanolakis, Haizhi Lai, Ishan Purohit, Ishani Mondal, Jacob Anderson, Kirby Kuznia, Krima Doshi, Kuntal Kumar Pal, Maitreya Patel, Mehrad Moradshahi, Mihir Parmar, Mirali Purohit, Neeraj Varshney, Phani Rohitha Kaza, Pulkit Verma, Ravsehaj Singh Puri, Rushang Karia, Savan Doshi, Shailaja Keyur Sampat, Siddhartha Mishra, Sujan Reddy A, Sumanta Patro, Tanay Dixit, and Xudong Shen. 2022b. Super-NaturalInstructions: Generalization via declarative instructions on 1600+ NLP tasks. In Proceedings of the 2022 Conference on Empirical Methods in Natural Language Processing, pages 5085-5109, Abu Dhabi, United Arab Emirates. Association for Computational Linguistics.
- Jason Wei, Maarten Bosma, Vincent Zhao, Kelvin Guu, Adams Wei Yu, Brian Lester, Nan Du, Andrew M Dai, and Quoc V Le. 2021. Finetuned language models are zero-shot learners. In *International Conference on Learning Representations*.
- Mengzhou Xia, Sadhika Malladi, Suchin Gururangan, Sanjeev Arora, and Danqi Chen. 2024. Less: Selecting influential data for targeted instruction tuning. *arXiv preprint arXiv:2402.04333*.
- Can Xu, Qingfeng Sun, Kai Zheng, Xiubo Geng, Pu Zhao, Jiazhan Feng, Chongyang Tao, and Daxin Jiang. 2023a. Wizardlm: Empowering large language models to follow complex instructions. *arXiv preprint arXiv:2304.12244*.
- Zhiyang Xu, Ying Shen, and Lifu Huang. 2023b. Multi-Instruct: Improving multi-modal zero-shot learning via instruction tuning. In Proceedings of the 61st Annual Meeting of the Association for Computational Linguistics (Volume 1: Long Papers), pages 11445– 11465, Toronto, Canada. Association for Computational Linguistics.
- Shuo Yang, Zeke Xie, Hanyu Peng, Min Xu, Mingming Sun, and Ping Li. 2022. Dataset pruning: Reducing

training data by examining generalization influence. *arXiv preprint arXiv:2205.09329*.

- Xiang Yue, Yuansheng Ni, Kai Zhang, Tianyu Zheng, Ruoqi Liu, Ge Zhang, Samuel Stevens, Dongfu Jiang, Weiming Ren, Yuxuan Sun, et al. 2023. Mmmu: A massive multi-discipline multimodal understanding and reasoning benchmark for expert agi. arXiv preprint arXiv:2311.16502.
- Renrui Zhang, Jiaming Han, Aojun Zhou, Xiangfei Hu, Shilin Yan, Pan Lu, Hongsheng Li, Peng Gao, and Yu Qiao. 2023. Llama-adapter: Efficient fine-tuning of language models with zero-init attention. *arXiv preprint arXiv:2303.16199*.
- Chunting Zhou, Pengfei Liu, Puxin Xu, Srini Iyer, Jiao Sun, Yuning Mao, Xuezhe Ma, Avia Efrat, Ping Yu, Lili Yu, et al. 2023. Lima: Less is more for alignment. *arXiv preprint arXiv:2305.11206*.
- Deyao Zhu, Jun Chen, Xiaoqian Shen, Xiang Li, and Mohamed Elhoseiny. 2023. Minigpt-4: Enhancing vision-language understanding with advanced large language models. *arXiv preprint arXiv:2304.10592*.
- Yuke Zhu, Oliver Groth, Michael Bernstein, and Li Fei-Fei. 2016. Visual7w: Grounded question answering in images. In *Proceedings of the IEEE conference on computer vision and pattern recognition*, pages 4995–5004.

A More Experimental Results

We also test IBLIP (594K MINS versions) on the Massive Multi-discipline Multimodal Understanding and reasoning (MMMU) benchmark (Yue et al., 2023), as shown in Table 4. We can see that IB-LIP tuned on augmented MINS surpasses nonaugmented baselines on both validation and test sets. Notably, MMMU uses similar template style as IBLIP-bench for evaluation (Yue et al., 2023), but the gain on MMMU is more significant than IBLIP-bench (Table 2), which provides a supplementary evidence that pure template augmentation has the chance to benefit tasks with very concise templates.

B Generation Details

B.1 Guiding Instruction Generation

We first display the details of the guiding instruction generation process, during which we query our LLM with a simple meta-prompt, as shown in Table 5. We omit the irrelevant output in front of and behind the 10 itemized guiding instructions.

B.2 New Instruction Generation

To leave an intuitive impression on the new instruction generation process. The generated instructions ("Gen") are produced by feeding the corresponding guiding instruction from Table 5 along with the raw instruction ("Raw") into the LLM. Formally, we use the simple template in Table 6:

where "Guiding Instruction" is 1 of the 10 instructions that we generate from the first step, "Constrain Instruction" only appears when the input instructions have placeholders (it is masked through Algorithm 1) to enforce the model preserve highlighted masks, "[TEXT]" is a special token that works as the delimiter to help the model recognize the boundary of input text, "Raw Instruction" is the raw instruction to be modified.

B.3 The Intuition behind Length Filter

In the generation process, we found there are many cases that which LLM produces hallucinated output. For example, when asking the model to rewrite the following instruction:

Generate some text to describe the image.

Instead of generating a plausible paraphrasing, the output could be like this:

The photograph depicts a majestic landscape with a serene lake in the foreground, surrounded by towering trees with vibrant foliage. The water's edge is adorned with smooth rocks and lush vegetation, creating a picturesque setting. In the distance, the sky is painted with hues of blue and white, adding a touch of elegance to the scene. The overall ambiance is one of tranquility and natural beauty, inviting the viewer to pause and appreciate the splendor of the outdoors.

In this response text, the model describes an image instead response to our inquiry, and we do not present any image here. This is abnormal behaviour called **hallucination** (Ji et al., 2023). The text here is possibly seen by the model in advance during the pretraining or tuning stage. We particularly note that such hallucinated output is always much longer than the original instructions (78 and 7 in this example). Hence we can rule out those extremely long generated texts to eliminate hallucinations.

	Validation Overall (900)	Test Overall (10,500)	Art & Design (1,163)	Business (1,428)	Science (2,426)	Health & Medicine (1,752)	Human. & Social Sci. (947)	Tech & Eng. (2,784)
OpenFlamingo2-9B (Awadalla et al., 2023)	28.7	26.3	31.7	23.5	26.3	26.3	27.9	25.1
Kosmos2 (Peng et al., 2023)	24.4	26.6	28.8	23.7	26.6	27.2	26.3	26.8
Fuyu-8B (Bavishi et al., 2023)	27.9	27.4	29.9	27.0	25.6	27.0	32.5	26.4
MiniGPT4-Vicuna-13B (Zhu et al., 2023)	26.8	27.6	30.2	27.0	26.2	26.9	30.9	27.2
LLaMA-Adapter2-7B (Zhang et al., 2023)	29.8	27.7	35.2	25.4	25.6	30.0	29.1	25.7
Otter (Li et al., 2023b)	32.2	29.1	37.4	24.0	24.1	29.6	35.9	30.2
CogVLM (Wang et al., 2023a)	32.1	30.1	38.0	25.6	25.1	31.2	41.5	28.9
InstructBLIP-T5-XL (Dai et al., 2023)	32.9	30.6	43.3	25.2	25.2	29.3	45.8	28.6
BLIP-2 FLAN-T5-XL (Li et al., 2023c)	34.4	31.0	43.0	25.6	25.1	31.8	48.0	27.8
Qwen-VL-7B (Bai et al., 2023)	35.9	32.9	47.7	29.8	25.6	33.6	45.3	30.2
LLaVA-1.5-13B (Liu et al., 2023a)	36.4	33.6	49.8	28.2	25.9	34.9	54.7	28.3
InstructBLIP-T5-XXL (Dai et al., 2023)	35.7	33.8	48.5	30.6	27.6	33.6	49.8	29.4
BLIP-2 FLAN-T5-XXL (Li et al., 2023c)	35.4	34.0	<u>49.2</u>	28.6	<u>27.3</u>	<u>33.7</u>	<u>51.5</u>	30.4
InstructBLIP-Vicuna7B (Dai et al., 2023)	27.6	24.8	29.0	25.9	22.2	25.0	25.4	24.6
+MINS	27.4	25.7	29.1	24.6	22.8	25.5	31.6	25.3
+MINS+	28.2	26.8	34.3	23.9	23.4	25.8	32.9	26.7
+MINS+Iter	29.1	26.9	33.5	25.3	22.8	26.2	31.2	26.1
+MINS+ _{MT}	28.5	26.5	33.1	$\overline{23.2}$	23.5	26.1	30.6	26.5

Table 4: Results of different models on the MMMU validation and test set. The model with best performance in each category is **in-bold**, and the second best is <u>underlined</u>. *: results provided by the authors. Baseline results are excerpted from Yue et al. (2023).

C MINS+ Details

C.1 Statistics of MINS+

Instance pool of MINS+ is same as MULTIIN-STRUCT, which encompasses 62 tasks in total (53 tasks in training set). Among the 62 tasks, 34 are predefined existing tasks while the remaining 28 are *derived* from the annotations on the existing tasks, such as object matching from Visual Genome (Krishna et al., 2017) and non-overlapping region selection from MSCOCO (Lin et al., 2014).

We list the statistic of MINS and MINS+ in Table 8. Here $MINS+_{MT}$ samples under 11 different temperatures (0.5 to 1.0, with an interval of 0.05). $MINS+_{Iter}$ only iterates twice at the default temperature 0.6, since the number of valid instructions increases exponentially (see Table 8, $MINS \rightarrow MINS+ \rightarrow MINS+_{Iter}$). From the table we can capture a trend of increment in length as the size grows, but this is restricted to within 15% due to the effect of length filters.

C.2 Examples of Rewritten Instructions

We give some examples of the generated new instructions with corresponding rewriting instructions and original text in Table 7. From the table, we can find that the LLM (LLaMA-2-13b-chat) basically follows its self-generated guiding instruction to produce output.

C.3 Length Distribution

We plot the length distribution of instructions from MINS and three MINS+ datasets, as shown in Figure 5. Instructions whose length exceeds 60 accounts for less than 1% in all datasets so we cut off the histogram within the range [0, 60]. We find that even smaller expansion version MINS+ can have a more smooth distribution than MINS, and larger size MINS+ (MINS+_{Iter} and MINS+_{MT}) continue to flat the length distribution histogram.

C.4 Wording Characteristics

To observe the wording diversity of MINS+ and comparing the shift with MINS, we further plot the distribution of instruction wording—the first two words of highest frequency in Figure 6 and Figure 7. These figures explicitly reveal a shift from raw wording frequency distribution to generated wording frequency distribution, which appears in

- Change in the area of sectors which represent the relative frequency in the overall dataset. For example, the area of "In" and "Given" diminish. Some pairs of words even swap the relative positions that imply the frequency ranking (frequency descends counter-clockwisely), such as "The" and "What" which respectively rank 3rd and 5th in MINS, but rank 5th and 3rd in MINS+.
- New sentence patterns created in MINS+, such as those which begin with "For", "You"

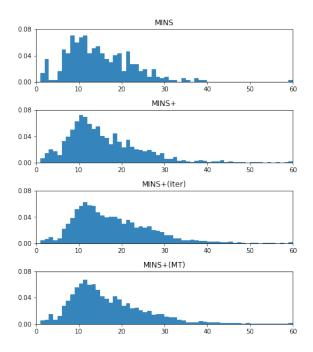


Figure 5: Distributions of instruction lengths of the original and generated datasets. The horizontal axis represents the instruction length and the vertical axis is the frequency in that dataset.

and "Please", etc.

D Training and Evaluation Details

D.1 Hardware and Hyperparameters

We tune OFA on 4 A6000 GPU of 46G RAM and IBLIP on 2 A100 GPU of 80G RAM. We follow most of the default settings in each tuning version except the batch size for gradient accumulation. The hyperparameter setting for both models can be found in Table 9.

D.2 Tuning Details

We fine-tune the targeted models on MINS+ for 5 epochs, utilizing the default hyperparameters settings. For the 1K/10K (per task) version, the total instance pool size is 59K/564K (with some tasks having fewer than 10K samples). We validate the checkpoint of each epoch for the 59K version and every 2K steps for the 564K version.

D.3 More Details of Evaluation Tasks

Generally, the tasks can be categorized into three types: 1) Generative task, including Visual Text Extraction (VTE) (Kiela et al., 2020), TextVQA (Singh et al., 2019), Visual Dialogue (VisDial) and Commonsense VQA (CVQA); 2) Multiple-choice task, which provides instancedependent options for each question, including several VQA tasks (Grounded VQA (Zhu et al., 2016), Science QA (Lu et al., 2022), IconQA (Lu et al., 2021), VizWiz (Gurari et al., 2018)) plus Disaster Classification (DC) (Alam et al., 2023); 3) Discriminative tasks, including Visual Entailment, Visual Spatial Reasoning and Natural Language for Visual Reasoning, which can be viewed as a special variant of multiple-choice or multiple-choice with fixed options. For example, the options are restricted within "yes/no/not sure" in VE and "yes/no" in other tasks. Following the evaluation process in these papers, we report Rouge-L (Lin, 2004) score for generative tasks and accuracy for the other two types of tasks.

For each test task, we also determine whether the instruction tuning set includes the same task (**task overlap**) or if the test dataset overlaps with both the tuning and pre-training datasets (**data overlap**), based on the visible data sources reported in the corresponding dataset papers (Xu et al., 2023b; Dai et al., 2023), as illustrated in Table 10. This could help us make an in-depth analysis. Regarding each base model, we only report the **held-out** tasks for fair comparison. To this end, we exclude the results of VTE and VisDial on IBLIP in Table 1.

D.4 Evaluation Methods

We describe the evaluation formulation for all the tasks and models respectively. The tasks can be generally divided into 2 types: generation tasks and classification tasks (including multiple-choice tasks).

Generation Tasks The evaluation for generation tasks on both models are same and pretty straightforward. We let the model generate responses under fixed hyperparameters (e.g., beam size, maximum and minimum length) and compute the ROUGE-L score with ground truths.

Classification Tasks Evaluation for classification tasks is quite different using the two models. For OFA, we still formulate as generation tasks and the accuracy is defined as:

$$Acc = \frac{1}{N} \sum_{i} \mathbf{1}(pred_i = truth_i) \tag{6}$$

For IBLIP, we calculate the sequence-tosequence CE loss from prompt to the optionappended prompt. If an instance has *O* options, then the criterion is: the prediction is correct **if the truth-appended prompt earns the minimum loss among all options**,

$$Acc = \frac{1}{N} \sum_{i} \mathbf{1}(\arg\min_{j}(CE(in_{i}, out_{i,j})) = idx(a_{i}))$$
(7)

where $j \in \{1, 2, ..., |O|\}$ and idx(a) is the index of truth (answer) in the given option list.

D.5 Templates for IBLIP-Bench Tasks

We provide the evaluation templates for two multiple choice IBLIP-Bench tasks (Science QA, Icon QA) in Table 11. The raw instruction can be found in (Dai et al., 2023), which we show in the row "IB-LIP". The instructions in the "OFA" row are what we create from the raw instruction by modifying delimiters and special tokens to be compatible with OFA's expression style. Here to simplify the expression, we assume there are two options, "Apple" and "Pear" and the correct answer is always "Apple". We also list the target strings to judge whether the output is correct.

E Result Visualization

In this section, we visualize and compare the results tuned on MINS and MINS+ series in Table 12 and Table 13. In both cases, the MLLM either misunderstands the target of the task or fails to predict the correct answer.

[User] Generate 10 instructions about how to rephrase short text. Your response should be cononical and formatted as enumerations.

[System] (Irrelevant output)

1. Use synonyms: Replace specific words or phrases with their synonyms to convey the same meaning for the input.

2. **Rearrange phrases for the input sentence**: Reorganize sentences or phrases to improve readability or flow without changing the overall meaning.

3. **Simplify language**: Use simpler vocabulary and sentence structures to make the text more accessible and easier to understand.

4. **Remove redundancies**: Eliminate unnecessary words or phrases that do not add to the meaning of the text.

5. Use active voice: Convert passive sentences to active ones to make the text more engaging and easier to read.

6. **Break up long sentences**: Divide long sentences into shorter ones to improve readability and flow.

7. Use bullet points or numbered lists: Organize information using bullet points or numbered lists to make it easier to read and understand.

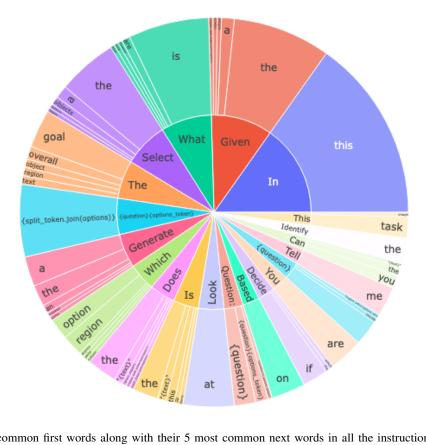
8. **Replace jargon with common terms**: Use plain language instead of technical jargon or industry-specific terms to make the text more accessible to a wider audience.

9. Use inclusive language: Avoid using language that stereotypes or excludes certain groups of people. Instead, use language that is respectful and inclusive of all individuals.

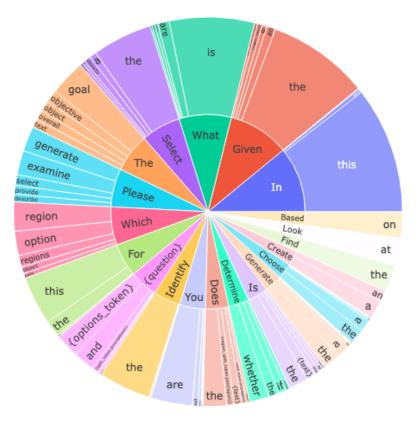
10. Check for consistency: Ensure that the text is consistent in terms of tone, style, and format throughout.

(Irrelevant output)

Table 5: 10 rewriting instructions generated from LLaMA-Chat-13B. We highlight the title of each instruction in bold. Extra vertical space is used to clearly split each point.

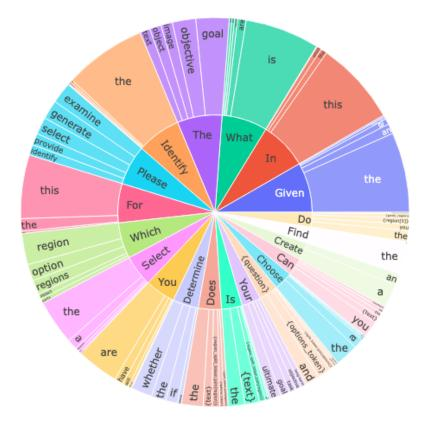


(a) The 20 most common first words along with their 5 most common next words in all the instructions from MULTIIN-STRUCT training set.

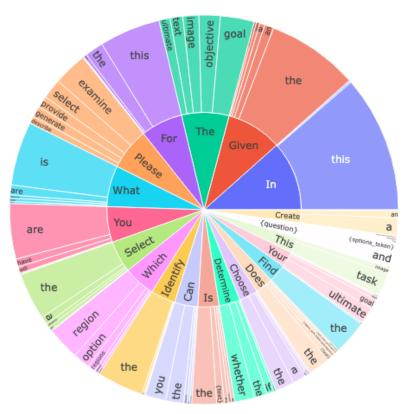


(b) The 20 most common first words along with their 5 most common next words in all the instructions from MINS+.

Figure 6: (Figure 1/2) Instruction prefix (including placeholders enclosed by brackets) distribution in (a) MINS (b) MINS+.



(a) The 20 most common first words along with their 5 most common next words in all the instructions from $MINS+_{Iter}$ training set.



(b) The 20 most common first words along with their 5 most common next words in all the instructions from MINS+MT.

Figure 7: (Figure 2/2) Instruction prefix (including placeholders enclosed by brackets) distribution in (a) $MINS+_{Iter}$ (b) $MINS+_{MT}$.

Please follow the description of the given instruction to modify the input text behind the token [TEXT].

{Guiding Instruction} {Constrain Instruction} [TEXT]: {Raw Instruction}

Table 6: New instruction generation chat formulation.

Rewriting Ins (ID)	Task	Туре	Instruction Text
	Sentiment Understanding	Raw	What is the caption of the image?
Use synonyms	Sentiment Understanding	Gen	What is the description of the image?
(1)	Object Region Match	Raw	Is the object {text} in {regions}? {options}
	Object Region Materi	Gen	Is the object {text} located in {regions}? {options}
	Image Caption	Raw	Please analyze the sentiment depicted in the image and answer the question. {question} {options}
	iniage Caption	Gen	Please answer the question after analyzing the sentiment depicted in the image. {question} {options}
Rearranging Phrases (2)		Raw	In this task, you are given the coordinates of some rectangular region in the image. You need to first localize each rectangular region and then identify what is the object in the region. The region is {regions}.
	Object Region Selection	Gen	The task at hand is to localize and identify objects within a specified rectangular region in an image. The region of interest is {regions}. To complete the task, you will need to first localize the region and then identify the object within it.
		Raw	What is the content of {regions}?
	Grounded Captioning	Gen	What is inside {regions}?
Simplyfy Language (3)		Raw	Decide which option is the attribute of the object in the given region. Region: {regions} {options}
	Visual Attribute	Gen	Determine the attribute of the object in the specified region: {regions} {options}
	Image Caption	Raw	In this task, you will look at the image and briefly describe the image.
Remove Redundancy		Gen	Briefly describe the image you see.
(4)	Object Grounding	Raw	Given the description of an object, generate the region that contains this object. The description is: {text}
		Gen	Please generate the region that contains the object described by '{text}'.
	Factural Charlein a	Raw	Deicide if the claim can be supported by the image and the context. Context: {context} Claim: "{text}" {options}
Use Active Voice	Factual Checking	Gen	Evaluate the validity of the claim {text} {options} based on the image and the surrounding context {context}.
(5)	Object Identification	Raw	In this task, you are required to answer a question about the appearance of an object. {question} {options}.
	Object Identification	Gen	For this task, you need to describe the appearance of an object Please provide your answer in the format of {question} {options}.

Table 7: The raw and generated instructions by self-guided instruction in Table 5. For better readability, we omit "{option_token}" and simplify "{split/(region_split)_token.join(options/regions)}" as "{options/regions}".

Dataset	MINS	MINS+	MINS+ _{MT}	MINS+ _{Iter}
#Instr	329	1855	9566	8724
Avg. Len	14.66	15.46	16.78	16.50

Table 8: Statistics of MINS and MINS+ instructions in the training set. All items under MINS+ are counted from filtered versions.

Model	OFA	IBLIP
Learning Rate	1e-5	1e-5
Optimizer	Adam	AdamW
Adam β	0.9, 0.999	0.9, 0.999
Epoch	8	8
Batch Size	64	128
Gradient Accumulation	4	8
Image Size	480×480	224×224
FP16	True	True

Table 9: Hyperparameters for tuning on each model.

Source	Task Name	Type	MINS		IBLIP	
Source	Task Ivallie	E G QA G ial G A MC MC	Т	D	Т	D
	VTE	G			\checkmark	\checkmark
	TextVQA	G	\checkmark		\checkmark	
	VisDial	G	\checkmark		\checkmark	\checkmark
	CVQA	MC				
MINS	DC	MC				
	Grounded VQA	MC	\checkmark			
	VE	D				
	VSR	D				
	NLVR	D				
	ScienceQA	MC			\checkmark	
IBLIP-Bench	IconQA	MC				
	VizWiz	MC			√	

Table 10: Evaluation tasks and their relationship with pretraining and training datasets. G: generative task, MC: multiple-choice task, D: discriminative task. T and D respectively denote task overlap and data overlap.

Task	Style	Template				
Science OA	IBLIP	Context: {C} Question: {Q} Options: AppleIIIIPear. Answer:	Apple			
Science QA	OFA	{C} Question: {Q} [Options]: AppleIIIIPear	Apple			
Icon QA	IBLIP	Question: {Q} Options: AppleIIIIPear. Short answer:	Apple			
icon QA	OFA	{Q} [Options]: ApplelllPear	Apple			

Table 11: Templates used for evaluation on corresponding models. " $\{Q\}$ " and " $\{C\}$ " respectively represent text in the question and context field. The main differences concentrate on delimiters and generation prefix.

Evaluation result	example 1 (Generation): Visual Text Extraction
Input Image	COOK ATCHER SHE DIDN'T LEARN ANYTHING FROM THE LAST TIME
Target	look at her she didn't learn anything from the last time
Instruction 1	What is the text written on the image?
MINS (59K)	a woman holding a surfboard
MINS+ (59K)	look at her, she didn't learn anything from the last time
Instruction 2	This image contains some text. For this task, you need to look at the image carefully and identify all the text in the image. The text in the image is
MINS (564K)	yes
MINS+ _{Iter} (564K)	she didn't learn anything from the last time

Table 12: Response comparison between results by OFA tuned on different versions of MINS. In both cases on MINS fails to understand the question and produces weird output. The incorrect response seems as captioning towards instruction 1 and yes/no question towards instruction 2.

Input Image Target	not disaster
Instruction 1	
	What disaster happens in the image? [Options]: earthquakelllinformativelllnot disasterlllmild damagellllother disasterlllhurricanellllittle or none damagellllnot informativelllsevere dam- agellllandslidelllfloodlllfire
MINS (59K)	earthquake
MINS+ (59K)	not disaster
Instruction 2	According to the image, what kind of disaster happened? Choose the correct answer from options. [Options]: earthquakelllinformativelllnot disasterlllimild damagelllother disasterlllihurricanelllilittle or none damagelllinot informativelllisevere dam- agellllandslidelllifloodlllifire
MINS (564K)	hurricane
MINS+ _{MT} (564K)	not disaster

Evaluation result example 2 (Multiple Choice): Disaster Classification

Table 13: Response comparison between results by OFA tuned on different versions of MINS. In this example, both baselines successfully perceive the task type and select from options as output, but they fail to predict correctly.