Partial Search in a Frozen Network is Enough to Find a Strong Lottery Ticket

Hikari Otsuka^{1,*,†} Daiki Chijiwa^{2,*} Ángel López García-Arias^{1,2,*}

Yasuyuki Okoshi¹ Kazushi Kawamura¹ Thiem Van Chu¹ Daichi Fujiki¹

Susumu Takeuchi² Masato Motomura¹

¹Tokyo Institute of Technology, Japan ²NTT Corporation, Japan

Abstract

Randomly initialized dense networks contain subnetworks that achieve high accuracy without weight learning—strong lottery tickets (SLTs). Recently, Gadhikar et al. [10] demonstrated that SLTs can also be found within a randomly pruned source network, thus reducing the SLT search space. However, this limits the search to SLTs that are even sparser than the source, leading to worse accuracy due to unintentionally high sparsity. This paper proposes a method that reduces the SLT search space by an arbitrary ratio independent of the desired SLT sparsity. A random subset of the initial weights is excluded from the search space by freezing it—i.e., by either permanently pruning them or locking them as a fixed part of the SLT. In addition to reducing search space, the proposed random freezing can also provide the benefit of reducing the model size for inference. Furthermore, experimental results show that the proposed method finds SLTs with better accuracy-to-model size trade-off than the SLTs obtained from dense or randomly pruned source networks. In particular, the SLTs found in Frozen ResNets on image classification using ImageNet significantly improve the accuracy-to-search space and accuracy-to-model size trade-offs over SLTs within dense (non-freezing) or sparse (non-locking) random networks.

1 Introduction

The Strong Lottery Ticket Hypothesis (SLTH) conjectured the existence of subnetworks within a randomly weighted network—strong lottery tickets (SLTs)—that achieve comparable accuracy to trained dense networks [41, 30, 25]. The existence of such subnetworks that do not require weight training, illustrated in Figure 1(left), has been demonstrated experimentally [41, 30, 17, 21, 39] and proven theoretically for dense source networks [25, 27, 28, 6, 5, 1, 3, 8, 10].

SLTs offer a particularly advantageous opportunity for specialized inference hardware [14] since the random weights can be reconstructed from the seed (i.e., they do not need to be memorized), and the sparse binary pruning masks—supermasks—can be greatly compressed with entropy coding, vastly reducing off-chip memory access and its associated overheads. Furthermore, the binary nature of both the supermasks and the random weights can be exploited for multiplier-less execution, as

^{*}Equal contribution. † Correspondence to: Hikari Otsuka <otsuka.hikari@artic.iir.titech.ac.jp>.

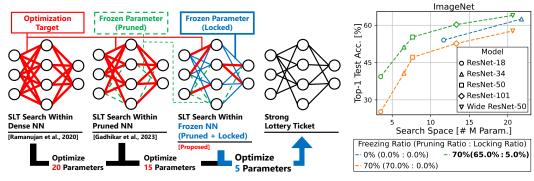


Figure 1: Freezing the source network by randomly pruning some parameters and locking others reduces the optimization targets for finding an SLT.

Figure 2: Freezing (•) improves the accuracy-to-search space trade-off over pruning only (non-locking) (•) or non-freezing (•).

demonstrated practically by Hirose et al. [14]. On the other hand, the existing training algorithms for finding SLTs suffer from the same high computational cost as weight optimization, since they also employ backpropagation to update one parameter per neural connection [30, 42, 6, 33].

Recently, Gadhikar et al. [10] demonstrated that this steep training cost can be alleviated by randomly pruning the source network at initialization, reducing the number of edges to be optimized (see Figure 1, center). However, by its nature, this method can only search SLTs in relatively high sparsity region, which also includes highly sparse networks with terrible accuracy such as layer collapse [11, 34]. Therefore, it would be desirable if we could reduce the search space while avoiding too sparse networks.

This paper introduces a novel method that reduces the search space by an arbitrary ratio independent of the desired SLT sparsity: in addition to random pruning at initialization, it also locks randomly chosen parameters at initialization to be a permanent part of the SLT (i.e., never pruned), as exemplified in Figure 1(right). Both the pruned and the locked parameters—the *frozen* parameters—are excluded from the search space, therefore reducing the training cost. Far from negatively impacting performance, this cost reduction proves efficient: the SLTs found within this partial search space are more accurate than those resulting from conventional methods, as shown in Figure 2. Moreover, resulting from the fact that this method can also be exploited to reduce model size in inference, our experiments show that SLTs found within frozen networks can achieve a better accuracy-to-model size trade-off than SLTs obtained from dense [30, 33] or sparse [10] random networks.

The contributions of this paper can be summarized as follows:

- We propose a novel method that reduces the SLT search space with any desired sparsity by random partial freezing (pruning and locking) of the source random network. The soundness of our method is theoretically supported by our existence theorem of SLTs in such a randomly reduced search space, based on subset-sum approximation with randomly frozen variables.
- We experimentally validated our method in three scenarios with highly accurate SLTs in low, medium, and high SLT sparsity regions, which reveal that parameter freezing consistently reduces the size of search spaces. Even with randomly frozen parameters, our method finds highly accurate SLTs that cannot be found within dense networks in some desired sparsities.
- Furthermore, the experimental results show that SLTs found in the frozen network achieve better accuracy-to-search space and accuracy-to-model size trade-offs than SLTs found within dense (non-freezing) or sparse (non-locking) random networks.

As mentioned above, SLTs are quite attractive for neural engine design, as they can vastly reduce the memory size for model storage, meaning that off-chip memory access—by far the major source of energy and time consumption [15]—can be drastically reduced for energy-efficient inference acceleration [14]. These contributions could potentially lead to attracting attention to SLTs also as an approach for efficient training, acquiring high-quality subnetworks with reduced training costs.

2 Preliminaries

After outlining the background on strong lottery tickets (SLTs) and their search algorithms, this section recapitulates the subset-sum approximation technique for the existence proof of SLTs [28, 5, 2, 1] and its extension to sparse random networks [10], which Section 3 expands to the existence of SLTs within frozen networks.

2.1 Strong Lottery Tickets in Dense Networks

SLTs [41, 30, 25] are subnetworks within a randomly weighted neural network that achieve high accuracy without any weight training. Compared with learned dense weight models, SLTs can be reconstructed from a small amount of information: since the random weights can be regenerated from their seed, it is only necessary to store the binary supermask and the seed [14]. Instead of updating weights, SLT search algorithms for deep neural networks [30, 42, 33] use backpropagation to update weight scores, which are then used to generate the supermask. For example, the Edge-Popup algorithm [30, 33] used in this paper finds SLTs by applying a supermask generated from the connections with the top-k% scores. The need to keep scores in addition to the weights and the score sorting operation necessary for generating the supermask make the computational cost of Edge-Popup slightly higher than conventional weight training.

2.2 SLT Existence via Subset-Sum Approximation

Given a set of random variables and a target value, the subset-sum problem consists on finding a subset whose total value approximates the target. Lueker [24] showed that such subset exists with high probability if the number of random variables is sufficiently large:

Lemma 2.1 (Subset-Sum Approximation [24]). Let $X_1, ..., X_n \sim U(-1,1)$ be independent, uniformly distributed random variables. Then, except with exponentially small probability, any $z \in [-1,1]$ can be approximated by a subset-sum of X_i if n is sufficiently large.

Based on Lemma 2.1, which was first introduced into the SLT context by Pensia et al. [28], previous works [1, 2, 5, 28] showed that an SLT that approximates an arbitrary target network exists in a dense source network if it is logarithmically wider and constantly deeper than the target network. In particular. Burkholz [1] proved that a source network with depth L+1 and larger width than the target network contains an SLT that can approximate the target network with depth L. As exemplified in Figure 3 (left), to approximate a weight w_T of the target network, the SLT uses weights w_0, w_1 , and w_2 from the source network to construct the subsetsum. Therefore, the source network is required to be sufficiently wider than the target network, as stated in Lemma 2.1.

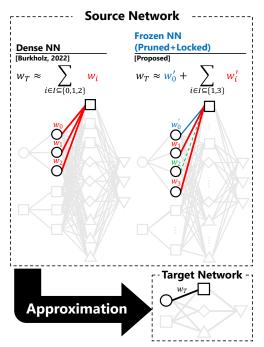


Figure 3: We extend the SLT existence proof by Burkholz [1] (left) to frozen source networks (right) by solving the subset-sum approximation with some source parameters that are either unavailable (w'_2) or must be used for the subset-sum (w'_0) .

2.3 Strong Lottery Tickets in Sparse Networks

Recently, Gadhikar et al. [10] revealed that SLTs also exist within sparse source networks, i.e., random networks that have been *randomly pruned at initialization* (see Figure 1, center). In addition to their theoretical contributions, their approach offered a practical advantage: since there are less parameters available from the beginning, the search space is reduced in proportion to the initial pruning ratio. This search space reduction can be exploited to reduce the computational cost of training.

2.4 SLT Existence in Sparse Networks

To prove the existence of SLTs within sparse networks, Gadhikar et al. [10] extended the subset-sum approximation (Lemma 2.1) to the situation where randomly chosen variables are permanently pruned at initialization:

Lemma 2.2 (Subset-Sum Approximation in Sparse Networks [10]). Let $X_1, ..., X_n$ be as in Lemma 2.1, and $M_1, ..., M_n \sim Ber(p)$ be independent, Bernoulli distributed random variables with $p \in (0,1)$. Then, except with exponentially small probability, any $z \in [-1,1]$ can be approximated by a subset-sum of $M_i X_i$ if n is sufficiently large.

By applying this extended lemma instead of Lemma 2.1 to the SLT existence theorem presented by Burkholz [1], Gadhikar et al. [10] proved the SLT existence in sparse networks as the following theorem:

Theorem 2.3 (SLT Existence in Sparse Networks [10]). Let a target network f_T with depth L and a sparse source network f_S with depth L+1 be given. Assume that the source network is randomly pruned with pruning ratio p_l for each l-th layer. Also assume that these networks have ReLU activation function and initialized by using a uniform distribution U[-1,1]. Then, except with exponentially small probability, a subnetwork f_{SLT} exists in the sparse source network f_S such that f_{SLT} approximates the target network f_T if the width of f_S is sufficiently large.

Thus, by extending the subset-sum approximation lemma, the conventional SLT existence proof can be easily extended to various network settings.

3 Strong Lottery Tickets in Frozen Networks

Although pruning at initialization provides a search space reduction, it also imposes a limitation on the sparsity range, as it can only search for SLTs with a sparsity higher than the initial pruning ratio. For example, an initial pruning ratio of 90% vastly reduces the search space, but it limits the search to only SLTs sparser than 90%. Therefore, this reduction in search space is incompatible with exploring the whole sparsity range for optimal accuracy.

This paper proposes a novel method that reduces the search space regardless of the desired SLT sparsity to capitalize on the training cost reduction without sacrificing accuracy. We explore the existence and performance of SLTs within a *frozen source network*, i.e., a random network that (in addition to randomly pruned parameters) has randomly chosen parameters forced to be permanent part (i.e., never pruned) of the SLT—*locked parameters* (see Figure 1, right). Since freezing is performed at initialization before the SLT search, frozen parameters do not have a score and are not eligible for exploration, thus reducing the search space. Locking allows to further reduce the parameter search without limiting the initial pruning ratio, reducing the search space even in the case of dense source networks.

This section first provides a theoretical analysis of the SLT existence in such frozen networks by developing a new extension of the subset-sum approximation introduced in Section 2. Then, based on this analysis, it proposes *partial SLT search*, a novel method for finding such SLTs with a reduced search space. In preparation for the evaluation experiments in Section 4, we also perform a preliminary investigation of the optimal settings of the proposed method.

3.1 SLT Existence in Frozen Networks

Here we provide a theoretical result indicating that an SLT capable of approximating a target network exists in a frozen network. This result is proved by extending the subset-sum approximation lemma (Lemma 2.1) to the case where some parameters are locked (for detailed proof see Appendix A).

Lemma 3.1 (Subset-Sum Approximation in Randomly Locked Networks (Lemma A.2)). Let $X_1, ..., X_n$ be as in Lemma 2.1, and $M'_1, ..., M'_n \sim Ber(q)$ be independent, Bernoulli distributed random variables with $q \in (0,1)$. Then, except with exponentially small probability, any $z \in [-1,1]$ can be approximated by the sum of $\sum_{i=1}^n M'_i X_i$ and a subset-sum of $(1-M'_i)X_i$ if n is sufficiently large.

Then, by combining Lemma 3.1 and Lemma 2.2, we extend the subset-sum approximation to the situation where some random variables are frozen (i.e., pruned or locked).

Lemma 3.2 (Subset-Sum Approximation in Frozen Networks (Lemma A.3)). Let $X_1, ..., X_n$ be as in Lemma 2.1, $M_1, ..., M_n \sim Ber(p)$ be as in Lemma 2.2, and $M'_1, ..., M'_n \sim Ber(q)$ be as in Lemma 3.1. Then, except with exponentially small probability, any $z \in [-1, 1]$ can be approximated by the sum of $\sum_{i=1}^n M_i M'_i X_i$ and a subset-sum of $M_i (1 - M'_i) X_i$ if n is sufficiently large.

Finally, by applying Lemma 3.2 to the Theorem 2.5 in Gadhikar et al. [10] instead of Lemma 2.2, it follows that an SLT approximating a target network exists within a frozen network.

Theorem 3.3 (SLT Existence in Frozen Networks (Theorem A.4)). Let a target network f_T with depth L and a partially frozen source network f_S with depth L+1 be given. Assume that the source network is randomly frozen with pruning ratio p_l and locking ratio q_l for each l-th layer. Also assume that these networks have ReLU activation function and initialized by using a uniform distribution U[-1,1]. Then, except with exponentially small probability, a subnetwork f_{SLT} exists in the frozen source network f_S such that f_{SLT} approximates the target network f_T if the width of f_S is sufficiently large.

3.2 Partial SLT Search in Frozen Networks

This paper proposes a novel method for searching SLTs within frozen networks: *partial SLT search*. It only searches in *part* of the source network, as it has been pruned at initialization; and it only searches for *part* of the final SLT, as some of its parameters are predefined by locking.

Figure 4 illustrates how network freezing reduces the search space. The total amount of frozen parameters is determined by a global *freezing ratio* F_r , which is the sum of the respective *pruning*

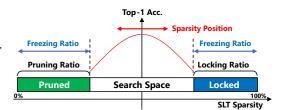


Figure 4: Pruning and locking set the bounds of the search space, whose optimal position is investigated.

ratio P_r and locking ratio L_r . Therefore, the SLT search space S is formed by the $1-F_r$ non-frozen parameters of the original dense network. As explained previously, it is not possible to search for an SLT with a lower sparsity (denser) than the source network. Consequently, the pruning ratio sets the lower bound of the search space. On the other hand, it is not possible to search for an SLT that prunes more parameters than those available, so the locking ratio sets the upper bound of the search space. (Specifically, the upper bound is given by $1-L_r$.) Thus, these ratios allow to freely control the size and position of the search space over the SLT sparsity spectrum.

Frozen network construction: We assume that the l-th layer of network with depth L has weights $\boldsymbol{w}^{(l)} \in \mathbb{R}^{n^{(l)}}$. The number of frozen parameters is determined by the layer-wise *freezing ratios* $p_f^{(1)},...,p_f^{(L)}$, where each $p_f^{(l)}$ is defined as the sum of the layer-wise *pruning ratio* $p_p^{(l)}$ and the layer-wise *locking ratio* $p_l^{(l)}$, and $p_f^{(l)},p_p^{(l)},p_l^{(l)} \in [0,1]$.

To prune $p_f^{(l)}n^{(l)}$ parameters and lock $p_l^{(l)}n^{(l)}$ parameters, we generate two random masks, a pruning mask $\boldsymbol{m}_p^{(l)} \in \{0,1\}^{n^{(l)}}$ and a locking mask $\boldsymbol{m}_l^{(l)} \in \{0,1\}^{n^{(l)}}$, so that they satisfy $||1-\boldsymbol{m}_p^{(l)}|| = p_p^{(l)}n^{(l)}, ||\boldsymbol{m}_l^{(l)}|| = p_l^{(l)}n^{(l)}$, and $(1-\boldsymbol{m}_p^{(l)})\cdot\boldsymbol{m}_l^{(l)} = 0$ (i.e., we require pruning and locking to be implemented without overlap). The layer-wise weights frozen with these masks are calculated as

$$\mathbf{w}_{f}^{(l)} := (\mathbf{m}_{p}^{(l)} \odot (1 - \mathbf{m}_{l}^{(l)}) + \mathbf{m}_{l}^{(l)}) \odot \mathbf{w}^{(l)}.$$
 (1)

These masks are fixed during training, and we search for SLTs only in the parts where $m_p^{(l)} \odot (1 - m_l^{(l)})$ is one.

Setting the layer-wise ratios: Our method considers the following two existing strategies for determining the layer-wise pruning ratio from the desired global pruning ratio of the source network:

• Edge Per Layer (EPL): Each layer's pruning ratio is set so that they all have the same number of remaining weights [29, 10].

• $Erd \~os$ -R'enyi-Kernel (ERK): The pruning ratio of layer l is proportional to the scale $(C_{in}^{(l)} + C_{out}^{(l)} + k_h^{(l)} + k_w^{(l)})/(C_{in}^{(l)} \times C_{out}^{(l)} \times k_h^{(l)} \times k_w^{(l)})$, where $C_{in}^{(l)}$, $C_{out}^{(l)}$, $k_h^{(l)}$, and $k_w^{(l)}$ denote input channels, output channels, kernel height, and kernel width of the layer l, respectively [7].

The same strategy is employed to determine the layer-wise pruning and freezing ratios from their respective global ratios, and then the locking ratios are calculated as the difference between the corresponding freezing and pruning ratios.

Freezing pattern encoding for model compression: The freezing pattern can be encoded during inference as a ternary mask—a freezing mask—that indicates whether a parameter is pruned, locked, or part of the supermask. For example, encoding pruning as -1, locking as +1, and supermask inclusion as 0, the layer-wise freezing mask can be encoded as $m_l^{(l)} + (m_p^{(l)} - 1) \in \{-1, 0, 1\}^{n^{(l)}}$. Since this freezing mask is also random and fixed, it can be regenerated from its seed and ratios, similarly to the random weights. Furthermore, the supermask size is reduced by excluding from it the frozen parameters, so the SLTs found by this method can be compressed in inference to an even smaller memory size than those produced by the existing SLT literature [14, 26, 21]. Also, this memory size compression reduces costly off-chip memory access on specialized neural inference accelerators [14, 4], thus SLTs within frozen networks have the potential to perform even faster and more energy-efficient inference processing.

3.3 Optimal Positioning of the Search Space

Here we perform a preliminary investigation of the optimal positioning of the search space bounds for each given desired SLT sparsity by exploring different pruning:locking proportions with a fixed freezing ratio of the network. Figure 5 explores different configurations of a 80% freezing ratio—a search space size of 20% of the original dense source network—on a Conv6 network and compares the performance of the found SLTs on CIFAR-10. As expected, the best-performing SLT of each prune:lock configuration is found at the center of the search space, which maximizes the number of candidate subnetworks. In other words, within a search space size S, the optimal SLT sparsity is $k = P_r + S/2$, where $P_r = \frac{\sum_l p_p^{(l)} n^{(l)}}{\sum_k n^{(k)}}$ is the global pruning ratio of the

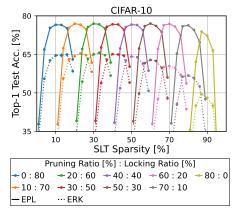


Figure 5: Different prune:lock proportions of a 80% freezing ratio using a Conv6.

network. Conversely, for a given freezing ratio F_r of the network and a desired SLT sparsity k, the optimal search space position is set by the pruning ratio $P_r = k - (1 - F_r)/2$ and the corresponding locking ratio $L_r = F_r - P_r$. In the cases where this would result in $P_r < 0$ or $L_r < 0$, we choose a best-effort approach that keeps the desired freezing ratio and sets the search space bounds to $P_r = 0$ or $L_r = 0$, respectively.

Additionally, Figure 5 compares the two strategies for setting ratios considered in Section 3.2, showing that EPL outperforms ERK in all cases. Consequently, hereafter the proposed method sets the global ratios in order to position the search space center as close as possible to the desired SLT sparsity, and then sets the layer-wise ratios using EPL.

4 Experiments

This section demonstrates that freezing reduces the search space in a broad range of situations by evaluating it on image classification and graph node classification. We evaluate the impact of the freezing ratio on various network architectures, identifying three scenarios. Then, we explore trade-offs between accuracy, search space size, and model memory size for different network widths.

4.1 Experimental Settings

The proposed partial SLT search is evaluated on image classification using the CIFAR-10 [19] and ImageNet [31] datasets, and on node classification using the OGBN-Arxiv [16] dataset. CIFAR-10

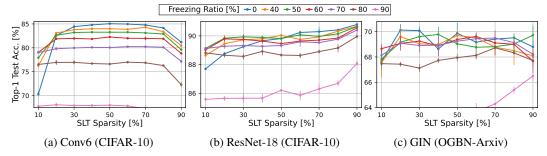


Figure 6: Impact of the freezing ratio on different architectures. Pruning and locking ratios are set following Section 3.3.

and ImageNet train data are split into training and validation sets with a 4:1 ratio, while for OGBN-Arxiv we use the default set split. We test the models with the best validation accuracy and report the mean of three experiment repetitions for CIFAR-10 and OGBN-Arxiv, and the result of one experiment for ImageNet. Standard deviation of experiments conducted more than once is plotted as error bars.

For image classification we employ the VGG-like Conv6 [32, 30], ResNet [13], and Wide ResNet [40] architectures, and for graph node classification the 4-layer modified GIN [37] architecture in Huang et al. [17], all implemented with no learned biases. ResNet and GIN use non-affine Batch Normalization [18], while Conv6 has no normalization layers. Random weights are initialized with the Kaiming Uniform distribution, while weight scores are initialized with the Kaiming Normal distribution [12].

SLTs are searched using an extension of Edge-Popup [30] that enforces the desired sparsity globally instead of per-layer [33]. On CIFAR-10, scores are optimized for 100 epochs using stochastic gradient descent with momentum 0.9, batch size 128, weight decay 0.0001, and initial learning rates of 0.01 and 0.1 for Conv6 and ResNet-18, respectively. On ImageNet, scores are optimized by the same setting as ResNet-18 on CIFAR-10, but a 256 batch size. On OBGN-Arxiv, scores are optimized for 400 epochs using AdamW [23] with weight decay 0.0001 and initial learning rate 0.01. All experiments use cosine learning rate decay [22]. These can be adequately verified with two NVIDIA H100 SXM5 94GB GPUs.

4.2 Reducing the Search Space with Freezing

An experiment is first conducted to investigate the effect of the freezing ratio of the network on SLT accuracy. We identify three scenarios, represented in Figure 6.

In the cases where the optimal SLT sparsity is found at intermediate sparsity—e.g., around 50% for Conv6 in Figure 6a—pruning and locking can be applied with equally high ratios. Results show that the search space can be reduced by 40% with small impact on accuracy, and by 70% with still a moderate accuracy drop of 5 points.

Applying the much larger ResNet-18 to the same task results in much stronger overparametrization. Therefore, optimal SLTs are found in the higher sparsity range, as revealed by Figure 6b, benefiting of much higher pruning than locking. Even though 90% of the search space is reduced in this scenario, we can find 90% sparse SLTs with 88.1% accuracy.

As an example of the scenario where optimal SLT sparsities are found in the denser range, benefiting from a higher locking ratio, we evaluate GIN in Figure 6c. Compared with the best-performing SLT found in the dense GIN, of 70.1% accuracy and 20% sparsity, by freezing 50% of the search space our method finds similarly performing SLTs of 69.8% accuracy with 40% sparsity.

Interestingly, with low SLT sparsity (e.g., 10% sparsity) in all three scenarios, despite the reduced search space, SLTs within frozen networks achieve higher accuracy than SLTs within dense networks. These results suggest that parameter freezing at an appropriate ratio has the effect of avoiding the inclusion of low-grade local optimal solutions in the search space. It is known that Edge-Popup struggles to find the SLTs of the global optimal solution [9]. While searching for SLTs in a dense network leads to convergence to a local optimal solution, a moderate reduction of the search space may reduce the number of less accurate local optimal solutions and facilitate convergence to a more accurate local optimal solution within the reduced search space. In other words, we conjecture that if

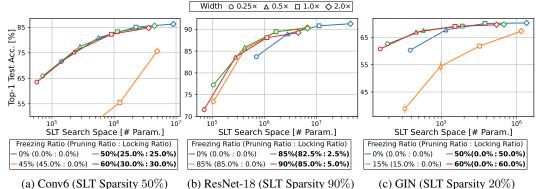


Figure 7: Freezing achieves better accuracy-to-search space trade-off compared to sparse (•) or dense (•) source networks. SLT sparsity set according to highest accuracy in Figure 6 with dense source networks

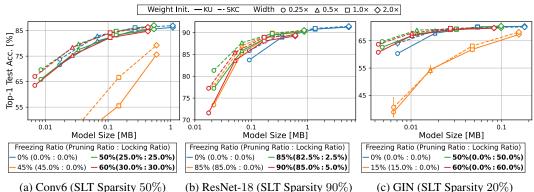


Figure 8: Compared to sparse (•) or dense (•) source networks (top-left is better), freezing achieves better accuracy-to-memory size trade-off.

the network is properly frozen, the local optimal solution for the reduced search space is close to the global optimal solution of the entire search space.

4.3 Accuracy-to-Search Space Trade-Off

Section 3 sets as a requisite of the subset-sum proof that the source network has a sufficiently larger width than the target network. Figure 6 explores varying the width of the source network to analyze its impact on accuracy and search space size. SLT sparsity is fixed to that of the best performing SLT found in a dense source network in Figure 6: 50% in Conv6, 90% in ResNet-18, and 20% in GIN.

The results show in all cases that the found SLTs in wide frozen networks for a given sparsity achieve similar or higher performance with a similar or smaller search space size compared to the dense source network. That is, the proposed method improves the accuracy-to-search space size trade-off.

As shown in Figures 7a and 7c, in the scenarios that only allow for medium to low pruning, there is a limit to the number of parameters that can be pruned for a given SLT sparsity, and only aggressive pruning leads to less accurate SLTs. By additionally locking parameters, our method reduces the search space further and finds SLTs of higher accuracy than those within sparse or dense networks for a similar search space size. Pruning only improves the trade-off in the scenario that allows higher pruning than locking, as shown in Figure 7b, while our method improves the accuracy-to-search space trade-off in all scenarios.

4.4 Accuracy to Model Memory Size Trade-Off

The freezing mask compression scheme proposed in Section 3.2 allows to reduce the memory model size during inference by regenerating both the random weights and the freezing mask with a random number generator (RNG). Here we consider this compression and investigate the accuracy-to-model size trade-off offered by the SLTs found by the proposed method. Furthermore, we also compare

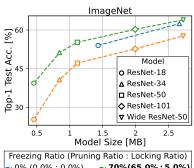
the Kaiming Uniform (KU) weight initialization used so far with the binary weights provided by the Signed Kaiming Constant (SKC) initialization [30], which can be exploited for reduced computational cost in neural engines [14]. For SKC we scale weights by $1/\sqrt{1-k_l}$, where k_l is the sparsity of each layer, as proposed by Ramanujan et al. [30].

As illustrated in Figure 8, compared to the SLTs found in dense or sparse source networks, SLTs found by our method achieve similar or higher accuracy for similar or smaller model size, thus improving the accuracy-to-model size trade-off in all scenarios. In other words, partial SLT search not only reduces the search space during training, but also reduces the model size during inference, further improving performance over conventional SLT search methods.

Empirically, it is known that SLTs within a SKC initialized dense network achieve better performance than with continuous random weights [30, 26, 21, 38]. Our results show that such a trend can also be observed in frozen source networks. Nonetheless, in all source networks, we find that this improvement is smaller the wider the source network is, suggesting that the requirement for source networks of larger width is weaker in the case of binary weights.

4.5 ImageNet Experiments

Finally, we evaluate our method using larger models on a large-scale dataset: deeper and wider ResNets on ImageNet. Since SLTs with 80% sparsity achieve the highest accuracy in a dense source ResNet-50 (for details, see Figure 10 in Appendix B), we compare the three methods using 80% SLT sparsity. Figures 2 and 9 compare the accuracy-to-search space and accuracy-to-model size trade-offs, respectively, in finding the 80% sparsity SLTs between the proposed and conventional methods with SKC using ImageNet. In both of the figures, such SLTs searched from non-frozen (blue), 70% pruned (orange), and 65% pruned and 5% locked (70% frozen, green) are compared. Despite the more challenging setting and the significant 70% search space reduction, our method finds SLTs that are substantially more accurate than other methods for the same search space size (Figure 2) and for the same model memory size (Figure 9). This result demonstrates that the effective combination of parameter pruning and locking at initialization can improve the SLT search efficiency even on



0% (0.0% : 0.0%) - 70%(65.0%:5.0%) 70% (70.0% : 0.0%)

Figure 9: Freezing enhances the accuracy-to-model size trade-off even on a practical setting with largescale dataset and models.

large-scale datasets and models. Notably, Figure 9 reveals that the proposed method enhances the accuracy-to-model size trade-off, validating our claim it could be deployed on specialized inference hardware, such as the one like Hirose et al. [14], to enhance the efficiency of practical SLT applications.

Limitations

Our results have the following limitations: 1) Although the proposed method can effectively reduce the search space for training and the memory model size for inference in principle, actual hardware implementation remains for future work. The previous work of the SLT-specialized neural engine, Hiddenite [14], would be a promising direction for such future implementation. 2) This paper provides theoretical support for the existence of SLTs in frozen networks, but it does not provide their superiority in the approximation capability compared to random pruning, a special case of random freezing, which may depend on the sparsity nature of target networks. Also, the theoretical consideration of the appropriate proportion of these ratios is left for future work. 3) Even though we demonstrate our method on various model architectures including CNNs, ResNet families and GIN, following previous SLT work [41, 30, 21, 17, 38], we have to leave it for future work to apply our method to Transformers [35] because SLT itself has not yet been established for Transformers.

Conclusion

This paper capitalizes on the fact that pruning a randomly weighted network at initialization reduces the SLT search space, but identifies that doing so limits the search to a suboptimal sparsity region. This problem is tackled by freezing (i.e., pruning or locking) some parameters at initialization, excluding them from the search. Freezing allows to search for SLTs efficiently in the optimal sparsity range, while further reducing the search space during training and the model size during inference. Experimental results show that SLTs found in frozen networks improve the accuracy-to-search space and accuracy-to-model size trade-offs compared to SLTs found in dense [30, 33] or sparse source networks [10]. Interestingly, although for weight training random parameter locking has only been found useful for reducing accuracy degradation in network compression [41, 36], we identify scenarios in SLT training where they can be used for raising accuracy. Our method can be interpreted as being capable of generating more useful SLT information from a random seed than previous methods, offering an opportunity for reducing off-chip memory access in specialized SLT accelerators [14]. We hope this work will serve as a base for raising the efficiency of SLT training and inference.

Acknowledgments and Disclosure of Funding

This work was supported in part by JSPS KAKENHI Grant Number JP23H05489.

References

- [1] Rebekka Burkholz. Most activation functions can win the lottery without excessive depth. *Proc. Adv. Neural Inform. Process. Syst.*, 35:18707–18720, 2022.
- [2] Rebekka Burkholz. Convolutional and residual networks provably contain lottery tickets. In *Proc. Int. Conf. Mach. Learn.*, pages 2414–2433. PMLR, 2022.
- [3] Rebekka Burkholz, Nilanjana Laha, Rajarshi Mukherjee, and Alkis Gotovos. On the existence of universal lottery tickets. In *Proc. Int. Conf. Learn. Repr.*, 2022.
- [4] Yung-Chin Chen, Shimpei Ando, Daichi Fujiki, Shinya Takamaeda-Yamazaki, and Kentaro Yoshioka. Halo-cat: A hidden network processor with activation-localized CIM architecture and layer-penetrative tiling. *arXiv* preprint arXiv:2312.06086, 2023.
- [5] Arthur da Cunha, Emanuele Natale, and Laurent Viennot. Proving the lottery ticket hypothesis for convolutional neural networks. In *Proc. Int. Conf. Learn. Repr.*, 2021.
- [6] James Diffenderfer and Bhavya Kailkhura. Multi-prize lottery ticket hypothesis: Finding accurate binary neural networks by pruning a randomly weighted network. In *Proc. Int. Conf. Learn. Repr.*, 2021.
- [7] Utku Evci, Trevor Gale, Jacob Menick, Pablo Samuel Castro, and Erich Elsen. Rigging the lottery: Making all tickets winners. In *Proc. Int. Conf. Mach. Learn.*, pages 2943–2952. PMLR, 2020.
- [8] Damien Ferbach, Christos Tsirigotis, Gauthier Gidel, and Joey Bose. A general framework for proving the equivariant strong lottery ticket hypothesis. In *Proc. Int. Conf. Learn. Repr.*, 2023.
- [9] Jonas Fischer and Rebekka Burkholz. Plant 'n' seek: Can you find the winning ticket? In *Proc. Int. Conf. Learn. Repr.*, 2022.
- [10] Advait Harshal Gadhikar, Sohom Mukherjee, and Rebekka Burkholz. Why random pruning is all we need to start sparse. In *Proc. Int. Conf. Mach. Learn.*, pages 10542–10570. PMLR, 2023.
- [11] Soufiane Hayou, Jean-Francois Ton, Arnaud Doucet, and Yee Whye Teh. Pruning untrained neural networks: Principles and analysis. *arXiv preprint arXiv:2002.08797*, 2020.
- [12] Kaiming He, Xiangyu Zhang, Shaoqing Ren, and Jian Sun. Delving deep into rectifiers: Surpassing human-level performance on ImageNet classification. In *Proc. IEEE Int. Conf. Comput. Vis.*, pages 1026–1034, 2015.
- [13] Kaiming He, Xiangyu Zhang, Shaoqing Ren, and Jian Sun. Deep residual learning for image recognition. In *Proc. IEEE Comput. Soc. Conf. Comput. Vis. and Pattern Recognit.*, pages 770–778, 2016.

- [14] Kazutoshi Hirose, Jaehoon Yu, Kota Ando, Yasuyuki Okoshi, Ángel López García-Arias, Junnosuke Suzuki, Thiem Van Chu, Kazushi Kawamura, and Masato Motomura. Hiddenite: 4K-PE hidden network inference 4D-tensor engine exploiting on-chip model construction achieving 34.8-to-16.0 TOPS/W for CIFAR-100 and ImageNet. In *Proc. IEEE Int. Solid-State Circuits Conf.*, volume 65, pages 1–3. IEEE, 2022.
- [15] Mark Horowitz. 1.1 computing's energy problem (and what we can do about it). In *Proc. IEEE Int. Solid-State Circuits Conf.*, pages 10–14, 2014. doi: 10.1109/ISSCC.2014.6757323.
- [16] Weihua Hu, Matthias Fey, Marinka Zitnik, Yuxiao Dong, Hongyu Ren, Bowen Liu, Michele Catasta, and Jure Leskovec. Open graph benchmark: Datasets for machine learning on graphs. *Proc. Adv. Neural Inform. Process. Syst.*, 33:22118–22133, 2020.
- [17] Tianjin Huang, Tianlong Chen, Meng Fang, Vlado Menkovski, Jiaxu Zhao, Lu Yin, Yulong Pei, Decebal Constantin Mocanu, Zhangyang Wang, Mykola Pechenizkiy, and Shiwei Liu. You can have better graph neural networks by not training weights at all: Finding untrained GNNs tickets. In *Learn. of Graphs Conf.*, 2022.
- [18] Sergey Ioffe and Christian Szegedy. Batch normalization: Accelerating deep network training by reducing internal covariate shift. In *Proc. Int. Conf. Mach. Learn.*, pages 448–456. pmlr, 2015.
- [19] Alex Krizhevsky. Learning multiple layers of features from tiny images. Master's thesis, Department of Computer Science, University of Toronto, Toronto, 2009.
- [20] Qimai Li, Zhichao Han, and Xiao-Ming Wu. Deeper insights into graph convolutional networks for semi-supervised learning. In *Proc. AAAI Conf. on Artif. Intell.*, volume 32, 2018.
- [21] Ángel López García-Arias, Yasuyuki Okoshi, Masanori Hashimoto, Masato Motomura, and Jaehoon Yu. Recurrent residual networks contain stronger lottery tickets. *IEEE Access*, 11: 16588–16604, 2023. doi: 10.1109/ACCESS.2023.3245808.
- [22] Ilya Loshchilov and Frank Hutter. SGDR: Stochastic gradient descent with warm restarts. In Proc. Int. Conf. Learn. Repr., 2017.
- [23] Ilya Loshchilov and Frank Hutter. Decoupled weight decay regularization. In *Proc. Int. Conf. Learn. Repr.*, 2019.
- [24] George S Lueker. Exponentially small bounds on the expected optimum of the partition and subset sum problems. *Random Struct. Algor.*, 12(1):51–62, 1998.
- [25] Eran Malach, Gilad Yehudai, Shai Shalev-Schwartz, and Ohad Shamir. Proving the lottery ticket hypothesis: Pruning is all you need. In *Proc. Int. Conf. Mach. Learn.*, pages 6682–6691. PMLR, 2020.
- [26] Yasuyuki Okoshi, Ángel López García-Arias, Kazutoshi Hirose, Kota Ando, Kazushi Kawamura, Thiem Van Chu, Masato Motomura, and Jaehoon Yu. Multicoated supermasks enhance hidden networks. In *Proc. Int. Conf. Mach. Learn.*, pages 17045–17055, 2022.
- [27] Laurent Orseau, Marcus Hutter, and Omar Rivasplata. Logarithmic pruning is all you need. *Proc. Adv. Neural Inform. Process. Syst.*, 33:2925–2934, 2020.
- [28] Ankit Pensia, Shashank Rajput, Alliot Nagle, Harit Vishwakarma, and Dimitris Papailiopoulos. Optimal lottery tickets via subset sum: Logarithmic over-parameterization is sufficient. *Proc. Adv. Neural Inform. Process. Syst.*, 33:2599–2610, 2020.
- [29] Ilan Price and Jared Tanner. Dense for the price of sparse: Improved performance of sparsely initialized networks via a subspace offset. In *Proc. Int. Conf. Mach. Learn.*, pages 8620–8629. PMLR, 2021.
- [30] Vivek Ramanujan, Mitchell Wortsman, Aniruddha Kembhavi, Ali Farhadi, and Mohammad Rastegari. What's hidden in a randomly weighted neural network? In *Proc. IEEE Comput. Soc. Conf. Comput. Vis. and Pattern Recognit.*, pages 11893–11902, 2020.

- [31] Olga Russakovsky, Jia Deng, Hao Su, Jonathan Krause, Sanjeev Satheesh, Sean Ma, Zhiheng Huang, Andrej Karpathy, Aditya Khosla, Michael Bernstein, et al. ImageNet large scale visual recognition challenge. *Int. J. Comput. Vis.*, 115:211–252, 2015.
- [32] Karen Simonyan and Andrew Zisserman. Very deep convolutional networks for large-scale image recognition. *arXiv preprint arXiv:1409.1556*, 2014.
- [33] Kartik Sreenivasan, Jy-yong Sohn, Liu Yang, Matthew Grinde, Alliot Nagle, Hongyi Wang, Eric Xing, Kangwook Lee, and Dimitris Papailiopoulos. Rare gems: Finding lottery tickets at initialization. *Proc. Adv. Neural Inform. Process. Syst.*, 35:14529–14540, 2022.
- [34] Hidenori Tanaka, Daniel Kunin, Daniel L Yamins, and Surya Ganguli. Pruning neural networks without any data by iteratively conserving synaptic flow. *Proc. Adv. Neural Inform. Process. Syst.*, 33:6377–6389, 2020.
- [35] Ashish Vaswani, Noam Shazeer, Niki Parmar, Jakob Uszkoreit, Llion Jones, Aidan N Gomez, Łukasz Kaiser, and Illia Polosukhin. Attention is all you need. *Proc. Adv. Neural Inform. Process. Syst.*, 30, 2017.
- [36] Paul Wimmer, Jens Mehnert, and Alexandru Condurache. Freezenet: Full performance by reduced storage costs. In *Proc. Asian Conf. Comput. Vis.*, 2020.
- [37] Keyulu Xu, Weihua Hu, Jure Leskovec, and Stefanie Jegelka. How powerful are graph neural networks? In *Proc. Int. Conf. Learn. Repr.*, 2019.
- [38] Jiale Yan, Hiroaki Ito, Ángel López García-Arias, Yasuyuki Okoshi, Hikari Otsuka, Kazushi Kawamura, Thiem Van Chu, and Masato Motomura. Multicoated and folded graph neural networks with strong lottery tickets. In *Learn. of Graphs Conf.*, 2023.
- [39] Sangyeop Yeo, Yoojin Jang, Jy-yong Sohn, Dongyoon Han, and Jaejun Yoo. Can we find strong lottery tickets in generative models? In *Proc. AAAI Conf. on Artif. Intell.*, volume 37, pages 3267–3275, 2023.
- [40] Sergey Zagoruyko and Nikos Komodakis. Wide residual networks. *arXiv preprint* arXiv:1605.07146, 2016.
- [41] Hattie Zhou, Janice Lan, Rosanne Liu, and Jason Yosinski. Deconstructing lottery tickets: Zeros, signs, and the supermask. *Proc. Adv. Neural Inform. Process. Syst.*, 32, 2019.
- [42] Xiao Zhou, Weizhong Zhang, Hang Xu, and Tong Zhang. Effective sparsification of neural networks with global sparsity constraint. In *Proc. IEEE Comput. Soc. Conf. Comput. Vis. and Pattern Recognit.*, pages 3599–3608, 2021.

A Proof for Strong Lottery Tickets (SLTs) Existence in Frozen Networks

This section describes the proofs of the lemma and theorem introduced in the manuscript. For reference, we present a theorem presented by Gadhikar et al. [10] in advance.

Theorem A.1 (SLT Existence in Sparse Networks [10]). Let input data \mathcal{D} , a target network f_T with depth L, and a source network f_S with depth L+1, parameters θ_S , and edge probabilities p_l be given. Assume that these networks have ReLU activation function, and each element of θ_S is uniformly distributed over [-1,1]. Then, with probability at least $1-\delta$, there exists a binary mask m_S so that each output component i is approximated as $\max_{\boldsymbol{x} \in \mathcal{D}} \|f_{T,i}(\boldsymbol{x}) - f_{S,i}(\boldsymbol{x}; \boldsymbol{\theta}_S \odot m_S)\| < \epsilon$ if

$$n_{S,l} \ge C \frac{n_{T,l}}{\log(1/1 - p_{l+1})} \log\left(\frac{1}{\min\{\epsilon_l, \delta/\rho\}}\right) \tag{2}$$

for $l \geq 1$, where

$$\epsilon_l := \frac{\epsilon}{n_{T,L}L} \left[\left(1 + B_{l-1} \left(1 + \frac{\epsilon}{L} \right) \prod_{k=l+1}^{L-1} \left(\left\| \boldsymbol{\theta}_T^{(l)} \right\|_{\infty} + \frac{\epsilon}{L} \right) \right]^{-1}, \tag{3}$$

$$B_l \coloneqq \sup_{\boldsymbol{x} \in \mathcal{D}} \left\| \boldsymbol{x}_T^{(l)} \right\|_1, \tag{4}$$

$$\rho = \frac{CN_T^{1+\gamma}}{\log\left(1/(1-\min_{\ell}\{p_{\ell}\})\right)^{1+\gamma}}\log\left(\frac{1}{\min\{\min_{\ell}\{\epsilon_{\ell}\},\delta\}}\right)$$
 (5)

for any $\gamma \geq 0$. Moreover, we need to satisfy

$$n_{S,0} \ge Cd \log \left(\frac{1}{\min \left\{ \epsilon_1, \delta/\rho \right\}} \right),$$
 (6)

where C > 0 denotes a generic constant that is independent of $n_{T,l}, L, p_l, \delta$, and ϵ .

We first extend the lemma of the subset-sum approximation shown by Lueker [24] to the case where some random variables are always included in the subset-sum.

Lemma A.2 (Subset-Sum Approximation in Randomly Locked Networks). Let $X_1, \dots, X_n \sim U(-1,1)$ be independent, uniformly distributed random variables, and $M_1, \dots, M_n \sim \mathrm{Ber}(q)$ be independent, Bernoulli distributed random variables with $q \in (0,1)$. Let $\varepsilon, \delta > 0$. Then, with probability at least $1 - \delta$, for any $z \in [-1,1]$, there exists indices $I \subset \{1,\dots,n\}$ such that $|z - \sum_{i=1}^n M_i X_i - \sum_{i \in I} (1 - M_i) X_i| \leq \varepsilon$ if

$$n \ge C \log \left(\frac{8}{\varepsilon \delta}\right),\tag{7}$$

where C > 0 is a constant.

Proof. Let $M_1, \dots, M_n \sim \mathrm{Ber}(q)$ and $m := \sum_i M_i$. By Hoeffding's inequality, we have

$$\mathbb{P}\left(|m - qn| \le \varepsilon_M n\right) \ge 1 - 2\exp\left(-\frac{\varepsilon_M^2 n}{2q(1 - q)}\right) \tag{8}$$

for $\varepsilon_M>0$. Thus, if we set $n\geq \frac{2q(1-q)\log(2/\delta)}{\varepsilon_M^2}$ and $\varepsilon_M:=\frac{\min(q,1-q)}{2}$, we have

$$(2q - \beta)n < m < \beta n \tag{9}$$

with $\beta:=q+\varepsilon_M=\min(\frac{3q}{2},\frac{1+q}{2})\in(0,1)$, with probability at least $1-\delta$. In particular, the number of non-vanishing terms in the sum $\sum_{i\in I}(1-M_i)X_i$ is $n-m\geq(1-\beta)n$ as long as each X_i is non-zero.

Now fix $M_1, \dots, M_n \sim \mathrm{Ber}(q)$ with $(2q-\beta)n \leq m \leq \beta n$. The goal is to approximate $z \in [-1,1]$ and $\sum_{i=1}^n M_i X_i$ by subset sum from $\{(1-M_i)X_i: M_i=0\}$. For simplicity, we split it into two parts:

$$\{(1-M_i)X_i: M_i=0\} = \{X_1', \cdots, X_{n_1}'\} \cup \{X_1'', \cdots, X_{n_2}''\},\tag{10}$$

where the former part is used for approximating $z \in [-1, 1]$ and the latter part for approximating $\sum_{i=1}^{n} M_i X_i$.

To approximate $z \in [-1, 1]$, we can directly apply Corollary 2.5 from Lucker [24]:

$$\mathbb{P}\left(\forall z \in [-1, 1], \exists I \subset \{1, \cdots, n_1\} \text{ s.t. } |z - \sum_{i \in I} X_i'| \ge \varepsilon\right) \ge 1 - \delta \tag{11}$$

whenever $n_1 \geq C \log(2/\varepsilon\delta)$.

To approximate $\sum_{i=1}^{n} M_i X_i$, we have to evaluate its norm. By Hoeffding's inequality on X_i 's with $M_i \neq 0$, we have

$$\mathbb{P}\left(\left|\sum_{i=1}^{n} M_i X_i\right| \le \alpha m\right) \ge 1 - 2\exp\left(-\frac{3\alpha^2 m}{2}\right),\tag{12}$$

for any fixed $\alpha>0$, whose value will be specified later. Thus $\left|\sum_{i=1}^n M_i X_i\right| \leq \alpha m \leq \alpha \beta n$ holds with probability at least $1-\delta$ whenever $m\geq \frac{2\log(2/\delta)}{3\alpha^2}$. Since $m\leq \beta n$ holds, $n\geq \frac{2\log(2/\delta)}{3\alpha^2\beta}$ is enough.

From the proof of Corollary 3.1 in Lueker [24], for any $\gamma \in (0, \frac{1}{4})$, we know that

$$\mathbb{P}\left(\forall z \in [-\gamma n_2, \gamma n_2], \exists I \subset \{1, \cdots, n_2\} \text{ s.t. } |z - \sum_{i \in I} X_i''| \ge \varepsilon\right)$$
(13)

$$\geq 1 - \delta - 2 \exp\left(-\frac{(1 - 4\gamma)^2 n_2}{64}\right)$$
 (14)

whenever $n_2 \geq C \log(\frac{2}{\epsilon \delta})$. Thus if

$$n_2 \ge \max\left(C\log(\frac{2}{\varepsilon\delta}), \frac{C'}{(1-4\gamma)^2}\log(\frac{2}{\delta})\right)$$
 (15)

holds, we can approximate any $z \in [-\gamma n_2, \gamma n_2]$ by subset sum of X_1'', \dots, X_{n_2}'' with probability $1-2\delta$

Now we assume $(\alpha\beta/\gamma)n \le n_2$. For example, if we set $\alpha = \frac{1}{10}$ and $\gamma = \frac{1}{5}$, the assumption is satisfied when we split $\{(1-M_i)X_i\}$ by $n_1 = n_2 = \frac{n}{2}$ in (10). Then the approximation (13) can be applied to $z = \sum_{i=1}^n M_i X_i$ with high probability since $|\sum_{i=1}^n M_i X_i| \le \alpha m \le \alpha \beta n \le \gamma n_2$ holds.

By combining (11), (12), (15) with the fact that $n=m+n_1+n_2$, and replacing δ with $\delta/4$, we obtain the desired results.

By similar arguments as in Lueker [24] or Pensia et al. [28], we can easily generalize Lemma A.2 to the case where the distribution followed by X_i contains the uniform distribution. Also, by combining our proof and the proof of Lemma 2.4 in Gadhikar et al. [10], we can prove the following extension of Lemma A.2:

Lemma A.3 (Subset-Sum Approximation in Frozen Networks.). Let $X_1,...,X_n$ be independent, uniformly distributed random variables so that $X \sim U(-1,1), M_1,...,M_n$ be independent, Bernoulli distributed random variables so that $M_i \sim Ber(p)$ for $p \in (0,1)$, and $M'_1,...,M'_n$ be independent, Bernoulli distributed random variables so that $M'_i \sim Ber(q)$ for $q \in (0,1)$. Let $\epsilon, \delta \in (0,1)$ given. Then for any $z \in [-1,1]$ there exists a subset $I \subseteq \{1,...,n\}$ so that with probability at least $1-\delta$ we have $\left|z-\sum_{i=1}^n M_i M'_i X_i - \sum_{i \in I} M_i (1-M'_i) X_i\right| \leq \epsilon$ if

$$n \ge C \log \left(\frac{C'}{\varepsilon \delta}\right),$$
 (16)

where C, C' > 0 is a constant.

Theorem A.4 (SLT Existence in Frozen Networks). Let \mathcal{D} be input data, f_T be a target network with depth L, and f_S be a source network with depth L+1, θ_S be a parameter of f_S , and $p_l, q_l \in (0,1)$. Assume that these networks have ReLU activation function, and each element of θ_S is uniformly

distributed over [-1,1]. Also assume that θ_S is randomly pruned and locked with pruning ratio p_l and locking ratio q_l for each l-th layer. Then, with probability at least $1-\delta$, there exists a binary mask m_S so that each output component i is approximated as $\max_{\boldsymbol{x} \in \mathcal{D}} \|f_{T,i}(\boldsymbol{x}) - f_{S,i}(\boldsymbol{x}; \boldsymbol{\theta}_S \odot \boldsymbol{m}_S)\| < \epsilon$ if

$$n_{S,l} \ge C_1 \log \left(\frac{C_2}{\min\{\epsilon_l, \delta/\rho\}} \right) n_{T,l},$$
 $(l \ge 1)$

$$n_{S,0} \ge C_3 \log \left(\frac{C_4}{\min \left\{ \epsilon_1, \delta/\rho \right\}} \right) d \qquad (l = 0)$$
 (18)

where $C_i > 0$ are constants that include p_l, q_l , and ρ, ϵ_l are as defined in Theorem A.1.

Proof. By replacing Lemma 2.4 in Gadhikar et al. [10] with our Lemma A.3, we obtain the desired result as an extension of Theorem 2.5 in Gadhikar et al. [10]. \Box

B Additional Experimental Results

B.1 Accuracy of SLT within Dense ResNet-50

This section introduces the preliminary experiment used for determining the main experimental setup. Figure 10 compares the accuracy of SLTs within a dense ResNet-50 source at different sparsity using ImageNet. The SLT with 80% sparsity is the most accurate, reaching 66.8% accuracy.

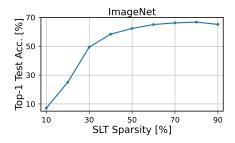


Figure 10: Accuracy comparison of SLTs of different sparsity within a dense ResNet-50 on ImageNet.

B.2 Result Analysis

Table 1 summarizes the presented results and compares the proposed method to weight training and SLT search in dense and sparse source networks for the same network architecture and SLT sparsity.

In the case of Conv6, compared to weight training our method provides reductions of $2\times$ and $66.4\times$ of the search space and model size, respectively, in exchange of a small accuracy drop. Compared to the SLT found in the sparse source network, the SLT found by partial search achieves much higher accuracy.

Even in the more challenging case of ResNet-18, SLTs found in a frozen network are $250.8\times$ smaller than the trained-weight model while reducing search space by $10.0\times$. When comparing SLTs found in sparse and frozen networks with the same 85% freezing ratio, the accuracy is almost equivalent, demonstrating that the inclusion of locking does not introduce a degrade in accuracy even in the scenario that benefits more from pruning.

Interestingly, the SLT found in the frozen GIN model achieves comparable accuracy to the trained-weight network, even though the model size and search space are reduced by $40.3\times$ and $1.7\times$, respectively. The SLT found within a dense network also achieves comparable accuracy to the trained-weight network, but the SLT found by our method is smaller. Generally, graph neural networks (GNNs) suffer from a generalization performance degradation due to the over-smoothing problem [20]. Searching for SLTs within dense GNNs has been shown to mitigate the over-smoothing problem [17] and achieve higher accuracy. As our method is similarly accurate compared to dense networks, it is possible that parameter freezing offers an even stronger solution to the over-smoothing problem.

Although the ImageNet experiment falls into the scenario where a relatively sparse SLT is more accurate (like the ResNet-18 experiment on CIFAR-10), the SLT found in a sparse network is significantly less accurate. On the other hand, the inclusion of parameter locking shows a significant improvement in SLT accuracy. These results suggest that the number of highly accurate SLT patterns decreases as the difficulty of the problem increases, and the way the strategy of search space reduction affects the performance of the found SLTs more severely. As also shown in Figure 2 in the main manuscript, the SLT found in the frozen Wide ResNet-50 achieves 1.4 points higher accuracy than the SLT found in the dense ResNet-34, even though the search space is smaller, indicating superiority of our method in improving the accuracy-to-search space trade-off.

Table 1: Comparison between trained-weight networks and SLTs found in dense, sparse, and frozen networks.

			Conv6 &	c CIFAR-10			
Method	Weight	Sparsity	Pruning	Locking	Top-1 Test	Search Space	Model
(Source Net.)	Init.	[%]	Ratio [%]	Ratio [%]	Acc. [%]	[# Param.]	Size [MB]
Weight Training	KU	-	-	-	87.1	2.26 M	8.63
SLT (Dense)	SKC	50	0	0	86.2	2.26 M	0.27
SLT (Sparse)	SKC	50	45	0	66.7	$1.24~\mathrm{M}$	0.15
SLT (Frozen)	SKC	50	25	25	84.8	1.13 M	0.13
			RESNET-18	& CIFAR-1	10		
Weight Training	KU	-	-	-	92.4	11.16 M	42.63
SLT (Dense)	SKC	90	0	0	91.0	11.16 M	1.37
SLT (Sparse)	SKC	90	85	0	89.9	1.67 M	0.24
SLT (Frozen)	SKC	90	82.5	2.5	89.8	1.67 M	0.24
SLT (Frozen)	SKC	90	85	5	88.9	1.12 M	0.17
			GIN & O	GBN-ARXIV	•		
Weight Training	KU	-	-	-	70.1	0.38 M	1.452
SLT (Dense)	SKC	20	0	0	70.0	$0.38 \mathrm{M}$	0.054
SLT (Sparse)	SKC	20	15	0	62.3	$0.32 \ M$	0.047
SLT (Frozen)	SKC	20	0	40	$\boldsymbol{69.2}$	0.23 M	0.036
			RESNET-50	& IMAGENI	ET		
Weight Training	KU	-	-	-	74.4	25.50 M	97.49
SLT (Dense)	SKC	80	0	0	66.8	25.50 M	3.24
SLT (Sparse)	SKC	80	70	0	47.1	7.65 M	1.11
SLT (Frozen)	SKC	80	65	5	55.2	7.65 M	1.11
			RESNET-34	& IMAGENI	ET		
SLT (Dense)	SKC	80	0	0	62.5	21.78 M	2.66
SLT (Sparse)	SKC	80	70	0	40.7	$6.53 \mathrm{M}$	0.84
SLT (Frozen)	SKC	80	65	5	51.2	$6.53~\mathrm{M}$	0.84
			RESNET-18	& IMAGENI	ET		
SLT (Dense)	SKC	80	0	0	54.0	11.68 M	1.43
SLT (Sparse)	SKC	80	70	0	25.2	3.50 M	0.45
SLT (Frozen)	SKC	80	65	5	39.4	$3.50\mathrm{M}$	0.45
		W	IDE RESNET	-50 & IMAG	ENET		
SLT (Dense)	SKC	80	0	0	70.8	68.81 M	8.46
SLT (Sparse)	SKC	80	70	0	57.7	$20.64~\mathrm{M}$	2.72
SLT (Frozen)	SKC	80	65	5	63.9	$20.64\mathrm{M}$	2.72

C Impact Statements

This paper presents work whose goal is to advance the field of machine learning. Among the many potential societal consequences of our work, we highlight its potential to reduce the computational cost of inference and training of neural networks, and thus their energy consumption footprint.