arXiv:2402.13871v1 [cs.LG] 21 Feb 2024

# An Explainable Transformer-based Model for Phishing Email Detection: A Large Language Model Approach

Mohammad Amaz Uddin<sup>a</sup>, Iqbal H. Sarker<sup>b</sup>

<sup>a</sup>Department of Computer Science and Engineering, BGC Trust University Bangladesh, Chittagong, 4381, Bangladesh <sup>b</sup>Centre for Securing Digital Futures, School of Science, Edith Cowan University, Perth, WA-6027, Australia

### ARTICLE INFO

Keywords: Large Language Model (LLM) Masked Language Model (MLM) Phishing Explainable-AI (XAI) DistilBERT Transformer

# ABSTRACT

Phishing email is a serious cyber threat that tries to deceive users by sending false emails with the intention of stealing confidential information or causing financial harm. Attackers, often posing as trustworthy entities, exploit technological advancements and sophistication to make detection and prevention of phishing more challenging. Despite extensive academic research, phishing detection remains an ongoing and formidable challenge in the cybersecurity landscape. Large Language Models (LLMs) and Masked Language Models (MLMs) possess immense potential to offer innovative solutions to address long-standing challenges. In this research paper, we present an optimized, fine-tuned transformer-based DistilBERT model designed for the detection of phishing emails. In the detection process, we work with a phishing email dataset and utilize the preprocessing techniques to clean and solve the imbalance class issues. Through our experiments, we found that our model effectively achieves high accuracy, demonstrating its capability to perform well. Finally, we demonstrate our fine-tuned model using Explainable-AI (XAI) techniques such as Local Interpretable Model-Agnostic Explanations (LIME) and Transformer Interpret to explain how our model makes predictions in the context of text classification for phishing emails.

# 1. Introduction

The rapid advancement of internet technology has significantly changed the way people communicate online while also raising more security issues (Salloum, Gaber, Vadera, and Shaalan, 2021). One of the prevalent security concerns, the cyberattack termed "email phishing" poses grave risks such as identity or login credentials theft, financial repercussions, and harm to an organization's reputation. In this current decade, email phishing has changed throughout time to become a more effective method for carrying out fraudulent actions. As phishers continuously innovate new techniques, detecting phishing has become increasingly challenging, posing a formidable task for law enforcement agencies, governments, and organizations combating this cyber threat. To evade falling victim to this threat, organizations need to adeptly detect and prevent these attacks at scale by adopting effective phishing detection techniques. Leveraging Artificial Intelligence (AI) techniques like Machine Learning, Deep Learning, and Hybrid Learning which are already utilized for phishing attack detection, can significantly bolster these efforts (Basit, Zafar, Liu, Javed, Jalil, and Kifayat, 2021) (Sarker, 2023). Moreover, because of the rapid advancements in technology, new methods based on AI are being developed daily in the cybersecurity field.

Transformer-based models become more popular in the context of text classification. The transformer is an innovative neural design that uses the attention mechanism to encode incoming data into powerful characteristics (Han,

Lttps://orcid.org/0000-0003-1740-5517 (I.H. Sarker) ORCID(s): 0000-0002-0416-5676 (M.A. Uddin) Xiao, Wu, Guo, Xu, and Wang, 2021). Transformer-based models have greatly improved the processing, comprehension, and interpretation of text data inputs, which has had a revolutionary effect on the development of phishing classification techniques (Jamal, Wimmer, and Sarker, 2023). Large Language Models like OpenAI's ChatGPT (Generative Pretrained Transformer) and Bard have transformed the landscape of natural language creation and comprehension, capturing considerable attention from the general public (Zhao, Zhou, Li, Tang, Wang, Hou, Min, Zhang, Zhang, Dong et al., 2023; Yao, Duan, Xu, Cai, Sun, and Zhang, 2023). The increasing complexity of LLMs is radically changing artificial intelligence and has the potential to transform algorithm development and application by understanding human language through extensive text data patterns and correlations.

Many transformer-based models used in natural language processing (NLP), including well-known ones like OpenAI's GPT and Google's BERT (Bidirectional Encoder Representations from Transformers), are categorized as Large Language Models because of their ability to comprehend and produce text that is similar to that of a human. BERT model, a type of transformer-based neural network architecture pre-trained on extensive text corpora to grasp contextual word embeddings (Koroteev, 2021), become increasingly efficient and valuable in text classification and generation, including tasks like spam and phishing detection, sentiment analysis (Singh, Jakhar, and Pandey, 2021), and more other fields. BERT is designed to take into account both left and right contexts at every level to pre-train complex bidirectional representations from unlabeled text (Devlin, Chang, Lee, and Toutanova, 2018). With simply one extra output layer, this method allows the pre-trained BERT model to be refined, leading to the development of state-of-the-art models for a variety of applications. In order

<sup>\*</sup>Corresponding author

amazuddin722@gmail.com (M.A. Uddin); m.sarker@ecu.edu.au (I.H. Sarker)

to model language, BERT uses a Masked Language Model, in which certain words in a sentence are randomly replaced with a unique token (usually [MASK]). Next, by examining the contextual clues offered by nearby words, the model is trained to infer the original words. BERT makes use of a Transformer architecture technique called "self-attention", which allows it to recognize inter-word relationships in text sequences and assess the relative importance of individual words within a sentence in order to understand the context. Based on the transformer layers number and parameters BERT model has different variants such as: BERT-base (Khadhraoui, Bellaai, Ammar, Hamam, and Jmaiel, 2022). ALBERT (Lan, Chen, Goodman, Gimpel, Sharma, and Soricut, 2019), RoBERTa (Liu, Ott, Goyal, Du, Joshi, Chen, Levy, Lewis, Zettlemoyer, and Stoyanov, 2019), DistilBERT (Sanh, Debut, Chaumond, and Wolf, 2019), etc.

Despite BERT's versatility across NLP tasks, comprehending its internal mechanisms often poses challenges, resembling a "black box" due to its complexity. Unraveling how the model operates and forms predictions demands considerable effort (Xu, Uszkoreit, Du, Fan, Zhao, and Zhu, 2019). XAI techniques emerge as a vital solution, offering significant perceptions of the model's reasoning and illuminating the decision-making process (Hoffman, Mueller, Klein, and Litman, 2018; Anan, Apon, Hossain, Modhu, Mondal, and Alam, 2023). Recently, Sarker (Sarker, 2024) has also highlighted the significance of explainability analysis in various perspectives in the context of cybersecurity, in which we are interested to explore more with experiments. XAI techniques can illuminate the words or features deemed most influential by the BERT model in specific text classification tasks of any nature. In this research, our main goal is to show transparency in phishing email detection with explainable AI. The major contribution of the work is as follows:

- We present a transformer-based Phishing email detection model, a fine-tuned version of DistilBERT.
- Two different XAI techniques LIME and Transformer Interpret are utilized to explore the interpretability of the proposed fine-tuned model and visualize the scoring percentage of those techniques on prediction.
- We demonstrate our model performance on both imbalanced and balanced datasets.

The remaining sections of the paper are structured as follows: Section 2 delves into related research works. Section 3 offers a comprehensive explanation of the proposed model's framework and methodology. In Section 4, the experimental outcomes and results are elaborated upon. Section 5 examines the transparency of the model using XAI. Moreover, within Section 6, there is an extensive discussion of the results. Lastly, Section 7 presents the concluding remarks and outlines the future prospects of this work.

# 2. Literature Review

The field of cybersecurity has grown increasingly important and complex in the modern world. There are several subfields within cybersecurity, including data security, application security, network security, etc. Cyber-attacks of all kinds are becoming more and more frequent, and they can destroy or steal imported data. In addition, in this cybersecurity field, there are an enormous amount of new and creative techniques being developed daily for identifying and preventing cyberattacks. For the improvement of phishing email detection and prevention systems, many researchers have developed a wide range of novel strategies to counteract phishing emails, utilizing state-of-the-art methods from deep learning, machine learning, and hybrid models. Phishing is still a serious cybersecurity concern and one of the main ways hackers breach networks.

Detecting phishing attempts early on is critical for businesses nowadays. The security of an organization can be significantly increased by machine learning, which can identify potential assaults early on (Apruzzese, Laskov, Montes de Oca, Mallouli, Brdalo Rapa, Grammatopoulos, and Di Franco, 2023). In ref. (Yasin and Abuhasan, 2016), a text processing, data mining, and knowledge discovery approach was combined to create an intelligent phishing email detection model. They utilized text stemming and WordNet ontology in pre-processing to enrich the model with synonyms and employed five machine learning classification algorithms (J48, Naïve Bayes, Support Vector Machine (SVM), Multi-Layer Perceptron (MLP), and Random Forest (RF)). They have notably achieved 99.1% accuracy with RF and 98.4% using J48 for an accredited dataset. The study (Harikrishnan, Vinayakumar, and Soman, 2018) employed techniques such as SVD and NMF for feature extraction and dimensionality reduction from legitimate and phishing email text data. For the numeric representation of phishing emails, the author integrated TFIDF with the SVD and NMF, and Decision Trees, Logistic Regression, Random Forest, Naive Bayes, K-Nearest Neighbors (KNN), AdaBoost, and SVM have been utilized as classifiers. Hamid, Abawajy, and Kim (2013) presented a hybrid feature selection technique combining content-based and behaviour-based approaches to detect phishing emails. Identifying the behaviour-based features in phishing emails was the main objective of this research because an attacker cannot disguise these types of features. They examined the overall process with a phishing dataset that consists of 6923 emails where phishing emails were collected from the Nazario dataset and legitimate emails from the SpamAssassin dataset and achieved 94% accuracy with this hybrid feature selection technique. With an emphasis on the importance of top-ranking features, the study (Zamir, Khan, Iqbal, Yousaf, Aslam, Anjum, and Hamdani, 2020) examines feature selection methods (GR, IG, Relief-F, RFE) on a dataset of 11,055 phishing sites with 32 attributes. To improve classifier accuracy, it suggests new attributes that are generated from the strongest and weakest features. A variety of supervised learning methods with differing feature sets are compared, such as RF, SVM,

bagging, kNN, Neural Network (NN), and j48. The proposed method using RF showed 97.3% and using stacking achieved 97.4% accuracy.

In cybersecurity, deep learning has great potential, particularly for detecting network intrusions, classifying malware, and recognizing phishing attempts. Alhogail and Alsabih (2021) proposed a deep learning-based phishing email detection model based on graph convolutional network (GCN) and natural language processing (NLP). A publicly available balanced phishing dataset has been utilized where the authors used the email body's text to extract features that improved the proposed model's accuracy. The model showed 98.2% accuracy with a low false-positive rate of 0.015%. For phishing detection, a new Intelligent Cuckoo Search (CS) Optimization Algorithm with a Deep Learning-based Phishing Email Detection and Classification (ICSOA-DLPEC) approach has been proposed in (Brindha, Nandagopal, Azath, Sathana, Joshi, and Kim, 2023). Data preprocessing (email cleaning, tokenization, and stop-word elimination) techniques were employed to derive the important features from the Enron email dataset. The Gated Recurrent Unit (GRU) model was used with a CS algorithm for the fine-tuning of the parameter of the proposed model and achieved a high accuracy of 99.72%. Dewis and Viana (2022) employed Long short-term memory (LSTM) model with NLP to detect both phishing and spam email detection. They developed a phish responder which is a Python-based command line solution and used deep learning and NLP for this classification task. The proposed LSTM model achieved 99% accuracy for the text-based dataset. Fang, Zhang, Huang, Liu, and Yang (2019) introduced THEMIS, a phishing email detection model built on an improved recurrent convolutional neural networks (RCNN) model which was improved by using the Bidirectional Long Short-Term Memory (Bi-LSTM). 99.84% accuracy is demonstrated by the suggested THEMIS model on datasets that are not balanced where the positive rate (FPR) is 0.043%. Other deep learning algorithms, such the reinforcement learning, Recurrent Neural Network (RNN), and Deep Belief Network (DBN), are also in use (Zhang and Li, 2017; Bahnsen, Bohorquez, Villegas, Vargas, and González, 2017; Smadi, Aslam, and Zhang, 2018).

Moreover, transformer-based models are also making a good impact in the cybersecurity field. Thapa, Tang, Abuadbba, Gao, Camtepe, Nepal, Almashor, and Zheng (2023) concentrated on two specific models: RNN and BERT to test how well these models could identify phishing emails. They looked at how well these models performed when the email data was distributed unevenly across several organizations and when added more data. In this experiment, the BERT model's test accuracy was 96.1%. In addition, another study (Atawneh and Aljehani, 2023) focused on different deep learning architectures (CNNs, LSTMs, RNNs, BERT) to identify the emails as legitimate or phishing by analyzing different features of emails. The proposed model using BERT and LSTM, reaching an impressive accuracy of 99.61% on publicly available 4 different datasets, outperforming other methods. Nowadays, other variants of the

BERT model such as DistilBERT, RoBERTa, and TinyBER (Jiao, Yin, Shang, Jiang, Chen, Li, Wang, and Liu, 2019) are performing well in the phishing and spam detection research sector (Jamal et al., 2023; Lee, Saxe, and Harang, 2020; Songailaitė, Kankevičiūtė, Zhyhun, and Mandravickaitė, 2023). The authors (Jamal et al., 2023) presented an Improved Phishing and Spam Detection Model (IPSDM) which consists of two BERT variants such as the finetuned DistilBERT and RoBERTA model and showed good accuracy in this research scope. Lee et al. Lee et al. (2020) proposed Context-Aware Tiny Bert (CatBERT) which exhibits faster processing and robustness to adversarial attacks than other transformer models, especially those that involve intentional keyword substitutions with synonyms or typos. The detection rate of this proposed model was 87% which was far better than other compared models. Furthermore, researchers also used fine-tuned BERT-based models for phishing URL detection (Wang, Zhu, Xu, Qin, Ren, and Ma, 2023; Maneriker, Stokes, Lazo, Carutasu, Tajaddodianfar, and Gururajan, 2021).

Overall, this literature survey shows the existing works although showing good performance by using different datasets and models but most of the research didn't work model's interpretability or explainability. "How does a model work?" or "Which things or materials contribute to detecting phishing?" those types of questions can arise in their working procedure. In this work, to answer those types of questions and solve the existing drawbacks in the literature, we have worked with explainable AI using not only one technique but also used two different techniques with different methodologies. In the literature, although some researchers did full experiments for phishing email detection but they utilized spam datasets as phishing datasets. In cybersecurity, we know that two different types of emails exist: spam and phishing, and not all spam emails are considered to be phishing. For this reason, we only focused on the phishing email dataset.

# 3. Methodology

In this paper, we have tried to explore the Transformerbased self-attention mechanism BERT model with the explainable AI. Initially, we collected a dataset and prepared it with data cleaning and balancing techniques. After preparing the data we have focused on optimizing and fine-tuning the model. For this phishing email detection purpose, we have selected the DistilBERT model and pre-trained with the prepared data. The DistilBERT model demonstrates good performance in both balanced and imbalanced scenarios of datasets when identifying phishing emails from texts. At the end of the experiment, we employed two XAI techniques Explanations LIME and Transformer Interpret to explore our fine-tuned model and described how it is working and performing with good accuracy in this text classification. The overall methodology of the proposed method is depicted in Fig. 1.

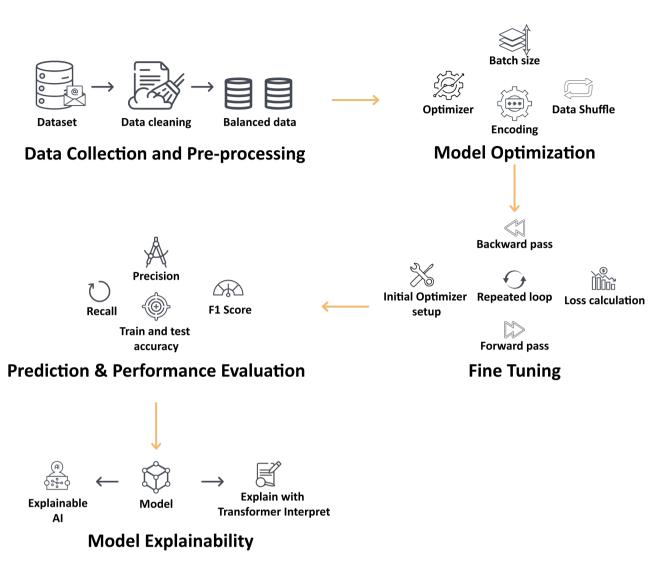


Figure 1: The proposed overall methodology.

# 3.1. Data Collection and Processing

For this experiment, a publicly available dataset has been collected from kaggle. The dataset describes different kinds of email text bodies that can be used to identify phishing emails using in-depth text analysis. This dataset consists of "Safe Email" and "Phishing Email". Fig. 2 shows the data overview. The dataset has 11,322 Safe Emails and 7,328 Phishing Emails which shows that it is an imbalanced dataset. Along with this, this dataset showed that null values exist in rows. As null values can't be processed that's why those rows are removed. By using the resampling technique minor class "Phishing Email" is oversampled. This resampling technique mainly generates copies of other instances and adds those copies to the dataset. It is essential to address uneven data in order to develop equitable and precise predictive models. Balancing data ensures algorithms work well across all categories by reducing biases toward the majority class. This prevents skewed outputs and makes it possible to create a more accurate and equitable model for underrepresented classes. After oversampling, the dataset has 11,322 safe emails and 11,322 phishing emails in equal proportion. This data balancing also helps to reduce the risk of oversampling. Fig. 3 illustrates the imbalance and balanced data before and after sampling.

# **3.2.** Dataset splitting

For this experiment, we have split the dataset into 70-30% where 70% data is training data and 30% is testing data. In 70% training set total of 15,850 data exist and the testing set consists of 6,794 data. Initially, the training set was utilized for the train the model, and the testing test was used to find out the effectiveness of the model on unseen data identification and prediction is phishing or not.

Email Text	Email Type
re [ 11 ] bands leonardo di caprio in 1939 ? ? ? ? ? shania twain french hospitals	Phishing Email
webcam dating is hot please no more	Phishing Email
hpl nom for august 15 , 2000 ( see attached file : hplo 815 . xls ) - hplo 815 . xls	Safe Email
re [ 10 ] : i trust you at six male paranormalhold on matrix	Phishing Email
enron actuals for june 30 , 2000 june 30 , 2000 teco tap 8 . 750 / enron ; 61 . 250 / gas daily	Safe Email
hpl nom for april 7 , 2001 ( see attached file : hplno 407 . xls ) - hplno 407 . xls	Safe Email
shed inches in minutes , n = ioan , fz nf 83 fao 9 r 898 = 0 sa	Phishing Email
Could you please send the address of your agent in Saudi Arabia.Thanks Sathar	Phishing Email

Figure 2: The sample data overview

### 3.3. Model Selection

In this experiment, we have employed the transformerbased BERT variant architecture DistilBERT which is a lightweight, fast, and economical model. This is developed for language processing tasks and also compresses the original BERT model and makes it faster. Knowledge distillation was utilized in the pre-training phase of this pre-trained model, which allowed it to be effectively reduced in size by 40% while maintaining 97% of its language understanding skills and delivering a 60% speed increase (Sanh et al., 2019). This small variant has twelve attention heads, 768 hidden layers, and six transformer layers (Adoma, Henry, and Chen, 2020). Whereas DistilBERT contains about 66 million parameters, the original BERT model has 110M (million) parameters. By lowering the number of parameters, DistilBERT maintains excellent performance while achieving a smaller size and faster inference speed.

### 3.3.1. Model Optimization

To improve its handling of terms that are not in its lexicon and to capture meaningful sub-word representations, BERT uses a Word-Piece tokenizer, which splits words into smaller sub-words. The preprocessed phishing dataset is tokenized using the tokenizer of the DistilBERT transformer. In this tokenized portion, the maximum sequence length of input data has been used 512. Other crucial components of tokenization are padding and truncation. The major purpose of these procedures is to ensure that each tokenized input sequence has a constant length. This is important because it creates consistent embeddings and efficient processing in batches.

Pre-trained weights acquired throughout the pre-training phase are used to initialize the DistilBERT models. Selecting an optimal batch size is paramount in deep learning, as it significantly influences both training and testing accuracies, along with overall runtime (Lin, 2022). The careful selection of batch size determines the efficiency of the neural network training process, striking a balance between computational resources and model performance. The batch sizes for training and testing data are optimized at 32 and 64, respectively. Each epoch's training data is assigned at random to

### Table 1

Parameter Settings for Phishing Email Detection Task.

Parameter Name	Worked With	Optimal Value
Training Batch size	8, 16, 32	32
Testing Batch size	8, 16, 32, 64	64
Optimizer	AdamW	AdamW
Learning rate	1e-5, 2e-5, 3e-5	2e-5
Number of epochs	3, 4, 5, 6, 7	6

ensure the model sees a diversity of unseen data samples and prevents overfitting. This shuffling method increases the model's ability to generalize.

During training, an optimizer is essential in adjusting the parameters of a neural network. The main goal of this is to minimize the error or loss function of the model for better performance. For this research work, AdamW (Adam Weight Decay) (Loshchilov and Hutter, 2017) optimizer has been used to get better performance and avoid overfitting. This optimizer is a modification version of Adam which is widely adopted for training deep neural networks (Zhuang, Liu, Cutkosky, and Orabona, 2022). By separating weight decay from the learning rate, AdamW enhances its implementation. It improves regularization and training dynamics by separating weight decay from gradient updates, in contrast to Adam. Learning rate is a crucial hyperparameter governing step size during training for optimizing models. The convergence and overall performance of the system are dependent on various aspects such as the model architecture, optimization techniques, and task domain. For efficient fine-tuning and fruitful model training, this parameter must be adjusted. Selecting a high learning rate can introduce instability, resulting in poor performance on unseen data, while a low learning rate may extend the training process, requiring more epochs and increasing computational costs. In this research, a learning rate, 2e-5 is used in the training process for the transformer-based DistilBERT model.

The overall discussion about model optimization indicates the parameter settings for the introduced best model for this specific experiment. The hyperparameter settings for the suggested model are shown in Table 1. We worked with every possible value of the parameters by using an iterative process to find the ideal value. Following that, these improved hyperparameter settings are used to train the suggested model.

# 3.3.2. Fine Tuning

A pre-trained model is fine-tuned using task-specific data and backpropagation to alter parameters on certain tasks and datasets. The primary objective of this is to improve the model's performance across various tasks and datasets while minimizing the loss function. In this experiment, Distil-BERTForSequenceClassification has been utilized to adopt the pre-trained model. DataLoader is used to configure the train\_loader and test\_loader by setting prepared data, batch

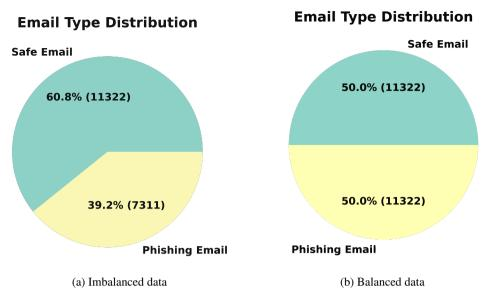


Figure 3: Imbalanced and balanced data.

size, and shuffling command where train\_loader is configured with shuffling and test\_loader is configured without shuffling. After that, we fine-tuned this DistilBERT model by adjusting and adopting some necessary steps which are shown in Fig. 4.

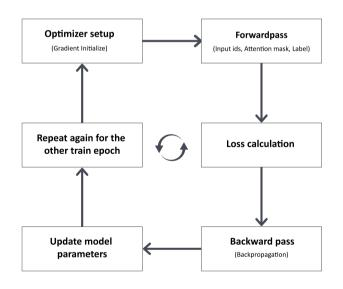


Figure 4: The overall process of fine-tuning.

In this overall fine-tuning process, following the optimizer's setup, the model is fine-tuned by feeding it the input parameters (input\_ids, attention\_mask, and label) during the forward pass so that predictions can be made. After the forward pass, gradients of the loss for the parameters (weights and biases) are calculated in the backward pass. These gradients show how changing the parameters would affect the loss. Lastly, an update is made to the model parameters. The optimizer is mainly responsible for changing the neural network's parameters in accordance with the calculated gradients. It adjusts the weights and biases in an attempt to reduce the loss. The model gains the capacity to fine-tune its parameters throughout several epochs, which improves its predictive capability on the training set. The ultimate goal is to identify underlying patterns in the training set and use those patterns to generalize well to new data. Algorithm 1 shows the overall fine-tuning process in training.

Algorithm 1 Fine-Tuning the DistilBERT model
Require: DistilBERT model, training data loader, opti-
mizer, and number of epochs
Ensure: Trained fine-tuned model
1: epochs $\leftarrow n$
2: optimizer $\leftarrow$ Optimizer(model.parameters(), lr $\leftarrow$ X)
3: <b>for</b> epoch in range(epochs) <b>do</b>
4: model.train()
5: <b>for</b> batch in train_loader <b>do</b>
6: $input_ids \leftarrow batch[0]$
7: attention_mask $\leftarrow$ batch[1]
8: labels $\Leftarrow$ batch[2]
9: gradients $\leftarrow 0$
10: forwardpass(input_ids, attention_mask $\leftarrow$
attention_mask, labels $\leftarrow$ labels)
11: loss_calculation()
12: backwardpass()
13: update_parameters()
14: end for

15: end for

### 3.3.3. Model Explainability

The ability of a model to explain its decisions is crucial since it provides insight into the process. Verifying the accuracy of judgments and reducing errors are made feasible by understanding how models work. Explainable AI has been a popular area with a growing group that has developed efficient techniques to understand deep neural network predictions among the more complex machine learning models (Holzinger, Saranti, Molnar, Biecek, and Samek, 2022). This is important because sophisticated models frequently act as opaque "black boxes" making it difficult for people to comprehend the logic behind particular decisions. In this research work, we have worked with model explanability to solve the black box problem. To understand the model prediction two explainability models LIME and Transformers Interpret have been utilized.

Generally, this experiment for phishing email detection is a text classification task that LimeTextExplainer used to explain the black box DistilBERT model. The purpose of the LIME method is to faithfully explain any classifier or regressor's predictions (Ribeiro, Singh, and Guestrin, 2016). For improved interpretability, LIME provides an understandable depiction of the decision-making process, providing light on the "why" behind the predictions or suggestions made by these models. In order to achieve model explainability, LIME first perturbs the email content by making modest adjustments, rearranging words, or adding new words. After that, the black-box transformer-based model is applied to the altered email content to generate predictions. From these impacted instances, LIME derives features. This local model should roughly represent the behaviour of the black-box model surrounding the chosen instance. Next, explanations for the black-box model's prediction for the original data are produced using the local model. This explanation usually highlights the words or key elements most important during the model's decision-making.

A Transformers Interpret tool was also utilized to explain the transformer-based model for this classification work. The class explainer process was carried out using this tool using a model and tokenizer. With the use of this class explanation, word attributions are computed. Positive attribution numbers signify a word's positive contribution to the projected class, while negative numbers signify a word's negative contribution. The terms that demonstrate a strong contribution to decision-making are also highlighted in this explanation. The overall process of model explainability is shown in Fig. 5. Algorithm 2 shows the explanation process of the model prediction.

### 4. Results

The fine-tuned transformer-based model was trained and tested with both unbalanced and balanced datasets. To assess the performance of the model different measurements such as confusion matrix, precision, recall, F1-score, and overall accuracy have been calculated. Overall summarize the performance, a model needs to calculate the confusion

# Algorithm 2 Explainability Analysis

**Require:** Trained model, tokenizer, and text

Ensure: Explanation of the model prediction

- 1: class\_names  $\leftarrow$  [X, Y, ...N]
- 2: **function** EXPLAIN\_PREDICTION(model, tokenizer, text)
- 3: LIME\_EXPLANATION(model, text)
- 4: TRANSFORMER\_INTERPRET(model, tokenizer, text)
- 5: end function
- 6: function LIME\_EXPLANATION(model, text)
- 7: explainer ⇐ LimeTextExplainer(class\_names ⇐ *class\_names*)
- 8: explanation  $\Leftarrow$  explainer.explain\_instance(text, model, num\_features  $\Leftarrow n$ , top\_labels  $\Leftarrow 1$ )
- 9:  $exp_class \leftarrow explanation.available_labels()$
- 10:  $exp \leftarrow explanation.as\_list(label \leftarrow exp\_class)$
- 11: explanation\_visualize()
- 12: end function
- 13: **function** TRANSFORMER\_INTERPRET(model, tokenizer, text)
- 14: cls\_explainer ⇐ SequenceClassificationExplainer(model, tokenizer)
- 15: word\_attributions  $\leftarrow$  cls\_explainer(text)
- 16: cls\_explainer\_visualize()
- 17: end function

matrix first. It is a kind of table that provides a detailed breakdown of the actual and predicted classification for specific task domain data. The confusion matrix of the DistilBERT model for both imbalanced and balanced datasets is shown in Table 2. True Positive (TP), True Negative (TN), False Positive (FP), and False Negative (FN) are the main components of the confusion matrix and as well as are needed for the calculation of Precision, recall, and F1-score (Uddin, Shahriar, Haque, and Sarker, 2022). The precision, recall, and F1-score of the DistilBERT model for both imbalanced and balanced datasets are shown in Table 3 and Table 4.

Precision: Precision which expresses the ratio of true positives to all predicted positives, indicates how accurate positive predictions are and emphasizes the model's capacity to identify positive samples.

$$Precision = \frac{TP}{TP + FP}$$
(1)

Recall: It calculates the ratio of true positives to all predicted positives to assess a model's accuracy in identifying positive samples. It denotes the sensitivity of the model, capturing the actual positive rate in the class observations.

$$\operatorname{Recall} = \frac{TP}{TP + FN} \tag{2}$$

F1-score: A balanced statistical metric that assesses a model's efficaciousness in predicting positive instances while accounting for imbalanced datasets is the F1-score, which is derived from the harmonic mean of accuracy and

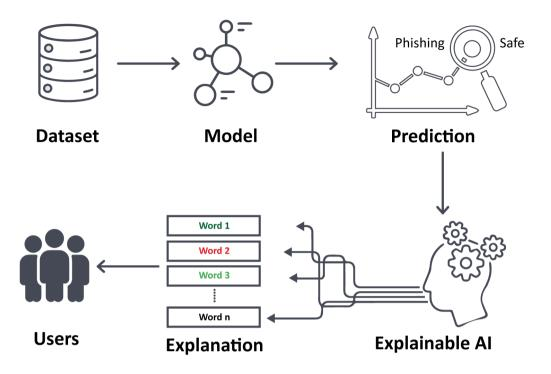


Figure 5: The overall process of model explainability

#### Table 2

Confusion matrix of DistilBERT for both imbalanced and balanced dataset

	Imt	palanced	Balanced		
Class Name	Safe Email	Phishing Email	Safe Email	Phishing Email	
Safe Email	3235	116	3281	98	
Phishing Email	24	2216	5	3410	

#### Table 3

The precision, recall, and f1-score for imbalanced dataset.

Class	Precision	Recall	F1-score	Support
Safe Email	0.99	0.97	0.98	3351
Phishing Email	0.95	0.99	0.97	2240

#### Table 4

The precision, recall, and f1-score for balanced dataset.

Class	Precision	Recall	F1-score	Support
Safe Email	1.00	0.97	0.98	3379
Phishing Email	0.97	1.00	0.99	3415

recall. It offers a thorough perspective that balances recall and precision, impacting the final score determined by the model's projections of the positive rate and actual positive cases.

$$F1-score = 2 \times \frac{Precision \times Recall}{Precision + Recall}$$
(3)

The frequency of valid predictions in a model is quantified by accuracy, which also represents the percentage of correctly predicted samples out of all the samples the model generates.

$$Accuracy = \frac{TN + TP}{TN + TP + FN + FP}$$
(4)

The accuracy of a model can differ based on the various parameters, data balanced or not. Initially in this experiment, an imbalanced dataset was utilized to assess the model's performance in both training and testing. This dataset is highly imbalanced based on the safe email and phishing email data where the number of data of safe email is quite higher than phishing email. To train the model with 70% imbalanced data we have used 6 epochs with a batch size of 32. After 6 epochs the model showed 98.90% training accuracy for this imbalanced dataset with 0.0201 training loss. On the other hand, we get a testing accuracy 97.50 with testing loss 0.0900 with batch size 64. Fig. 6 shows a graph of accuracy and loss with 6 epochs for an imbalanced dataset.

Moreover, we also conducted this experiment with a resampled and balanced dataset. After preparing the balanced

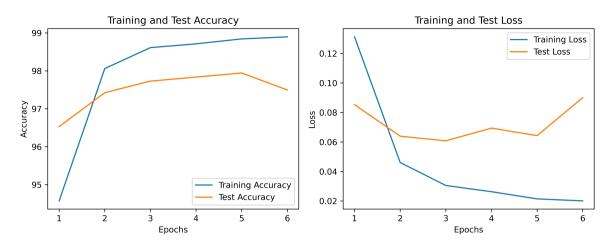


Figure 6: Training vs. Testing Accuracy and Loss on Imbalanced Data

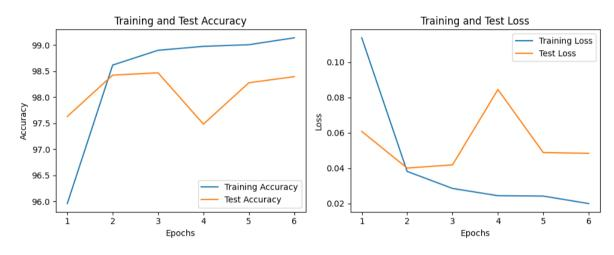


Figure 7: Training vs. Testing Accuracy and Loss on Imbalanced Data.

dataset again used 70% of the data for training purposes. Using this portion of data, we worked on model optimization and fine-tuning and trained the model. This time with balanced data the fine-tuned model showed 99.07% training accuracy with 0.0218 training loss. After that, we tested this trained model with 30% unseen balanced data and got 98.48% testing accuracy with 0.0447 testing loss. This performance showed that the performance of the model with a balanced dataset is quite better than an imbalanced dataset. Fig. 7 shows a graph of accuracy and loss with 6 epochs for a balanced dataset. The performance comparison of the model on both balanced and imbalanced dataset shows in Table 5.

#### Table 5

The Performance comparison of fine-tuned DistilBERT model on Imbalanced and Balanced dataset.

Dataset Mode	Training	Training	Testing	Testing
	Loss	Accuracy	Loss	Accuracy
Imbalanced	0.0201	98.90	0.0900	97.50
Balanced	0.0218	99.07	0.0447	98.48

Finally, we have compared our Phishing Email Detection study with some previous studies in the same field in order to assess its quality. This comparison study is summarized in Table 6, which evaluates our work from several angles. These include the models used for machine and deep learning, the datasets used, and whether or not the study offers human interpretation and decision explainability for the model.

The comparison showed that our research work provides transparency in this phishing email detection task. However, some listed research work showed higher accuracy than our proposed model. This happened because they used different datasets in their experiment. In this study, we only focused on the phishing email dataset but other existing works were also done this work with the spam dataset. Furthermore, to the best of our knowledge, none of the papers listed in Table 6 offer a thorough human explanation of the classifier's performance or clarify how the model functions in phishing email detection.

Table 6
Explainability of Different Studies on Phishing Email Detection

Reference	Datasets	Models	Explainability Analysis	
2023(Jamal et al., 2023)	Email Spam Detection Dataset, PhishingEmailData	DistilBERT, RoBERTA	No	
2021(Alhogail and Alsabih, 2021)	Fraud Dataset	GCN	No	
2019(Fang et al., 2019)	IWSPA-AP	THEMIS	No	
2023(Thapa et al., 2023)	IWSPA-AP, Nazario, Enron, CSIRO, Phisbowl	THEMIS, BERT	No	
2023(Atawneh and Aljehani, 2023)	(Atawneh and Aljehani, 2023) Phishing Email Dataset, Be- BERT-LSTM nign Email Dataset		No	
This Study	Phishing Email	Fine-tuned DistilBERT	Yes	

### Table 7

The positive and negative weights using LIME for first text

Positive Numbers		Ν	legative Numbers	
Word	Value	Word	Value	
'low'	1.760212017947662	'neonate'	-0.1267345497528774	
'price'	1.5916451492409904	'3107'	-0.013956063314091143	
'software'	1.2586059555064724			
'setupmefree'	0.9966181271429526			
'com'	0.3984979685547945			
'http'	0.1447738056917774			
'a'	0.06584106490791478			

# 5. Explainability Analysis

LIME and Transformer Interpret both showed how the fine-tuned DistilBERT model arrives at its prediction on phishing email detection by approximating the model's behaviour on every word of the email text. Lime and Transformer Interpret provided accurate results by answering the "Why" model predicting the selected text is a "Safe Email" or "Phishing Email". Based on the explainability, those explainable techniques generate word attributions by providing positive and negative numbers on each word. Those numbers showed which word was more specifically reasonable for the predicted class. By using those numbers the explainable model visualizes the whole text by highlighting the words that scored positive and as well as negative on the prediction.

For this explainability analysis in LIME explainer, we initialized the number of features (words) 15 for the dimensionality reduction. If the number of words of a selected test is very large that time the computational time will increase as well as it increases the dimensionality which also can be a reason why the systems crashed. Limiting this number of features makes the explanation process computationally more feasible and provides a clearer and more concise picture of which words in the case of text are influential in the model's prediction for a particular instance. Fig. 8 shows the model explainability using LIME and Table 7 and Table 8 show the positive and negative weights associated with words that help users understand phishing email detection.

Along with LIME, we also examined the model interpretability with similar text by using Transformer Interpret. During this interpretation, this Transformer Interpret uses the tokenizer to split the large words into sub-words with the '##' prefix. This happens when an unusual or nonvocabulary word is encountered by the model, which breaks it down into smaller sub-words to enable efficient processing. Fig. 9 shows Transformer Interpretation for a phishing email and Table 9 and Table 10 show the word importance, with positive and negative numbers associated with each word for two phishing emails.

In Fig. 9 the highlighted text with green color shows the word importance to classify the analyzed text as Phishing. On the other hand, the red portions showed those words or sub-words that worked against the classified class. As we worked with a binary classification task here "True Label" = 1 means "Phishing Email" and when "True Label" = 0 means "Safe Email".

According to the analysis, both explainable approaches explain how the suggested model predicts "Phishing Email" for each of the two tested input texts, but they differ in how they define explanation. LIME mostly uses small textual modifications to evaluate the impact of the model's prediction on the entire text, while Transformer Interpret employs an attention mechanism to examine each segment of the input sequence. Furthermore, in the LIME and Transformer Interpret explanation processes, the resulting quantity of tokens, words, or sub-words differs for the two phishing email contents. The positive words are mainly responsible for the predicting class. More specifically, when those words are present in a text that time model predicts a class. A comprehensive difference between the two explainable AI

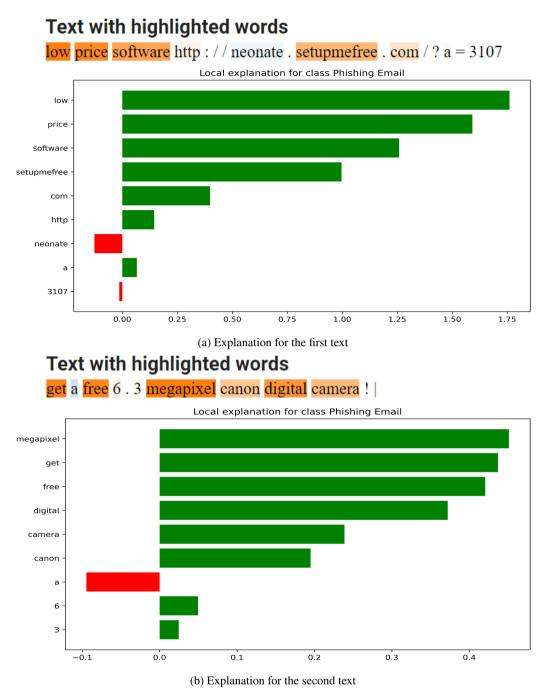


Figure 8: LIME Explanation for two Phishing Email Texts

techniques is shown in Fig. 10 and Fig. 11. The number of scoring percentages for those email texts is not the same for LIME and Transformer Interpret. This is only because the working procedures of those techniques are not the same.

# 6. Discussion

The results of both an imbalanced and balanced dataset depict an enhancement in the performance of the proposed transformer-based fine-tuned DistilBERT model. The finetuned version of the DistilBERT model showed 98.90% training and 97.50% testing accuracy on an imbalanced dataset whereas this model showed 99.07% training and 98.48% testing accuracy on the balanced dataset. Although these results show that the model's performance on a balanced dataset is quite better than an imbalanced dataset, the difference is not so high, approximately 1%. This demonstrated that the fine-tuned version performs well in an imbalanced dataset. Additionally, the performance shows that the optimized model performed better than other previous studies.

Та	ble	8

The	positive	and	negative	weights	using	LIME	for	second	text
1 IIC	positive	unu	negative	weights	using		101	Second	LCAL

Positive Numbers				Negative Numbers	
Word		Value		Word Value	
megapixel'		0.45124215111245936		'a'	-0.09469945665856638
'get'		0.4369880334209157			
'free'		0.4206519368628723			
'digital'	0.3721259726068145				
'camera'		0.238812533504	8898		
'canon'	0.19498844421129996				
'6'		0.0495398653083	36751		
'3'		0.024635744735869915			
0	Negative 🗆 N	Neutral 🗖 Positive			
Legend: True Label 1	Negative IN Predicted Lab LABEL_1 (1.00)	Attribution	Attribution Score 1.37		r <b>d Importance</b> vare http : / / neon ##ate . setup a = 310 ##7 [SEP]
True Label	Predicted Lab	oel Attribution Label	Score	[CLS] <mark>low price</mark> softw ##me ##free . com / ?	vare http://neon ##ate.setup
True Label 1	Predicted Lab LABEL_1 (1.00)	oel Attribution Label	Score 1.37	[CLS] <mark>low price</mark> softw ##me ##free . com / ?	vare http://neon ##ate.setup
True Label 1	Predicted Lab LABEL_1 (1.00)	Del Attribution Label LABEL_1 Neutral Positive	Score 1.37 (a) Explanation fo	[CLS] <mark>low price softw</mark> ##me ##free . com / ? or first text	vare http://neon ##ate.setup
True Label 1 Legend: True	Predicted Lab LABEL_1 (1.00) Negative $\Box$ N Predicted La	Del Attribution Label LABEL_1 Neutral Positive Attributio	Score 1.37 (a) Explanation fo on Attribut	[CLS] low price softw ##me ##free . com / ? or first text	vare http://neon ##ate.setup a = 310 ##7 [SEP] Word Importance
True Label 1 Legend: True	Predicted Lab LABEL_1 (1.00)	Del Attribution Label LABEL_1 Neutral Positive Attributio	Score 1.37 (a) Explanation fo on Attribut	[CLS] low price softw ##me ##free . com / ? or first text	vare http://neon ##ate.setup a = 310 ##7 [SEP] Word Importance 6.3 mega ##pi ##x ##el canor

(b) Explanation for second text

Figure 9: Transformer Interpret Explanation for two Phishing Email Text

Besides, this research work also answered the "How was the model performed?" and "Why was it performed?" using XAI, motivated from recently published book by Sarker (Sarker, 2024). Two well-known Explainable and interpretable techniques are utilized for the model understanding. It is more difficult to understand how DistilBERT makes its predictions because, as we know, it is a complex model. These AI techniques aided in gaining an understanding of the model's decision-making process. Both LIME and Transformer Interpret highlighted the areas of the text that are more responsible for the classification of the phishing of safe email. This highlights areas worked with words or sub-words, making the decision more understandable for humans, and users can also comprehend it easily. Mainly, those techniques calculated each word or sub-words numeric value or weight where some words indicate positive value and some negative. Words with calculated higher positive values are more important for classifying the predicted class, while those with more negative values do not support the predicted class. This experimental analysis showed the transparency of the model in this phishing email classification task.

# 7. Conclusion

This study has investigated the detection of phishing emails by utilizing a Large Language Model. This also has shown how effective it is to use state-of-the-art natural language processing methods to improve the precision and effectiveness of phishing email identification. The overall experiment was done with both a balanced and imbalanced dataset. We have obtained promising results in differentiating between phishing and valid emails by utilizing DistilBERT's contextual language understanding technique. Mainly, to achieve this good performance the model is optimized by changing some important parameters such as batch size, optimization function, learning rate, etc, and also finetuning has been done. This fine-tuned version of DistilBERT obtained 98.48% testing accuracy in this phishing email classification task. Furthermore, LIME and Transformer Interpret techniques have been employed to see the explanation of the model and how it makes decisions. The decision-making process is now more visible and understandable for users because of the usage of explainable AI, which promotes

# **Table 9** The positive and negative numbers using Transformer Interpret for first Phishing Email Text

I	Positive Numbers	Negative Numbers		
Word	Value	Word	Value	
'low'	0.7698059423920272	. ,	-0.09537831853568463	
'price'	0.4465021887746993	'setup'	-0.037898186884516454	
'software'	0.10363795047092349	'?' <sup>`</sup>	-0.04837875144898304	
'http'	0.05008396373925551	'a'	-0.212114259929307	
·	0.06724251662885174	'='	-0.13427331689723981	
' <i> </i> '	0.018869178109329452	'310'	-0.06162690120821821	
'neon'	0.07499325538696087	'##7'	-0.013360917838605864	
'##ate'	0.09833698869154901		-0.1269640647507237	
'me'	0.09196861346171359			
'free'	0.16949987141093556			
'com'	0.20340796716052334			
·/'	0.006729002810807768			


### Table 10

The positive and negative numbers using Transformer Interpret for second Phishing Email Text

	Positive Numbers	Negative Numbers		
Word	Value	Word	Value	
'get'	0.49733595483460524	'a'	-0.2688505206057748	
'free'	0.4645088664478948	'6'	-0.09532782298942542	
'mega'	0.18191195439136695	· '	-0.08192496249808812	
'3'	0.014327378740528552	'##pi'	-0.11609630028309895	
'##×'	0.5855798135703232	· · ! '	-0.18838964048006548	
'digital'	0.021290989158880363			
'canon'	0.13188078942699152			
'camera'	0.05155301993306188			
'>'	0.03909299350598931			

comprehension and trust. The overall model explainability describes the robustness of the proposed model.

The field of Large Language Models has experienced quick and dynamic development due to the substantial investment made by both businesses and consumers. New open-source models are being produced almost every day, demonstrating the ongoing development and innovation in this field. In the future, we plan to expand the scope of our research by experimenting with a wider variety of models and datasets. Furthermore, we intend to investigate the use of different variants of BERT-based models for the identification of different language phishing emails. Moreover,



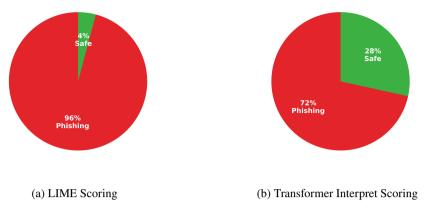


Figure 11: LIME and Transformer Interpret Comparison on second text

deep analysis of the model will be conducted to ensure its robustness by enhancing the explainable AI techniques.

### **CRediT** authorship contribution statement

Mohammad Amaz Uddin: Literature Review, Methodology, Software, Data curation, Implementation, Experimental analysis, Writing - Original draft preparation. Iqbal H. Sarker: Conceptualization, Writing - Review & editing and Supervision.

# **Data Availability Statement**

The dataset that is used in this study is available at Kaggle (Online Link): https://www.kaggle.com/datasets/ subhajournal/phishingemails.

# References

- S. Salloum, T. Gaber, S. Vadera, K. Shaalan, Phishing email detection using natural language processing techniques: a literature survey, Procedia Computer Science 189 (2021) 19–28.
- A. Basit, M. Zafar, X. Liu, A. R. Javed, Z. Jalil, K. Kifayat, A comprehensive survey of ai-enabled phishing attacks detection techniques, Telecommunication Systems 76 (2021) 139–154.
- I. H. Sarker, Machine learning for intelligent data analysis and automation in cybersecurity: current and future prospects, Annals of Data Science 10 (2023) 1473–1498.
- K. Han, A. Xiao, E. Wu, J. Guo, C. Xu, Y. Wang, Transformer in transformer, Advances in Neural Information Processing Systems 34 (2021) 15908–15919.
- S. Jamal, H. Wimmer, I. Sarker, An improved transformer-based model for detecting phishing, spam, and ham: A large language model approach, arXiv preprint arXiv:2311.04913 (2023).
- W. X. Zhao, K. Zhou, J. Li, T. Tang, X. Wang, Y. Hou, Y. Min, B. Zhang, J. Zhang, Z. Dong, et al., A survey of large language models, arXiv preprint arXiv:2303.18223 (2023).
- Y. Yao, J. Duan, K. Xu, Y. Cai, E. Sun, Y. Zhang, A survey on large language model (llm) security and privacy: The good, the bad, and the ugly, arXiv preprint arXiv:2312.02003 (2023).
- M. Koroteev, Bert: a review of applications in natural language processing and understanding, arXiv preprint arXiv:2103.11943 (2021).
- M. Singh, A. K. Jakhar, S. Pandey, Sentiment analysis on the impact of coronavirus in social life using the bert model, Social Network Analysis and Mining 11 (2021) 33.

- J. Devlin, M.-W. Chang, K. Lee, K. Toutanova, Bert: Pre-training of deep bidirectional transformers for language understanding, arXiv preprint arXiv:1810.04805 (2018).
- M. Khadhraoui, H. Bellaaj, M. B. Ammar, H. Hamam, M. Jmaiel, Survey of bert-base models for scientific text classification: Covid-19 case study, Applied Sciences 12 (2022) 2891.
- Z. Lan, M. Chen, S. Goodman, K. Gimpel, P. Sharma, R. Soricut, Albert: A lite bert for self-supervised learning of language representations, arXiv preprint arXiv:1909.11942 (2019).
- Y. Liu, M. Ott, N. Goyal, J. Du, M. Joshi, D. Chen, O. Levy, M. Lewis, L. Zettlemoyer, V. Stoyanov, Roberta: A robustly optimized bert pretraining approach, arXiv preprint arXiv:1907.11692 (2019).
- V. Sanh, L. Debut, J. Chaumond, T. Wolf, Distilbert, a distilled version of bert: smaller, faster, cheaper and lighter, arXiv preprint arXiv:1910.01108 (2019).
- F. Xu, H. Uszkoreit, Y. Du, W. Fan, D. Zhao, J. Zhu, Explainable ai: A brief survey on history, research areas, approaches and challenges, in: Natural Language Processing and Chinese Computing: 8th CCF International Conference, NLPCC 2019, Dunhuang, China, October 9– 14, 2019, Proceedings, Part II 8, Springer, 2019, pp. 563–574.
- R. R. Hoffman, S. T. Mueller, G. Klein, J. Litman, Metrics for explainable ai: Challenges and prospects, arXiv preprint arXiv:1812.04608 (2018).
- R. Anan, T. S. Apon, Z. T. Hossain, E. A. Modhu, S. Mondal, M. G. R. Alam, Interpretable bangla sarcasm detection using bert and explainable ai, in: 2023 IEEE 13th Annual Computing and Communication Workshop and Conference (CCWC), IEEE, 2023, pp. 1272–1278.
- I. H. Sarker, AI-driven cybersecurity and threat intelligence: cyber automation, intelligent decision-making and explainability, Springer, 2024.
- G. Apruzzese, P. Laskov, E. Montes de Oca, W. Mallouli, L. Brdalo Rapa, A. V. Grammatopoulos, F. Di Franco, The role of machine learning in cybersecurity, Digital Threats: Research and Practice 4 (2023) 1–38.
- A. Yasin, A. Abuhasan, An intelligent classification model for phishing email detection, arXiv preprint arXiv:1608.02196 (2016).
- N. Harikrishnan, R. Vinayakumar, K. Soman, A machine learning approach towards phishing email detection, in: Proceedings of the Anti-Phishing Pilot at ACM International Workshop on Security and Privacy Analytics (IWSPA AP), volume 2013, 2018, pp. 455–468.
- I. R. A. Hamid, J. Abawajy, T. Kim, Using feature selection and classification scheme for automating phishing email detection (2013).
- A. Zamir, H. U. Khan, T. Iqbal, N. Yousaf, F. Aslam, A. Anjum, M. Hamdani, Phishing web site detection using diverse machine learning algorithms, The Electronic Library 38 (2020) 65–80.
- A. Alhogail, A. Alsabih, Applying machine learning and natural language processing to detect phishing email, Computers & Security 110 (2021) 102414.
- R. Brindha, S. Nandagopal, H. Azath, V. Sathana, G. P. Joshi, S. W. Kim, Intelligent deep learning based cybersecurity phishing email detection

and classification., Computers, Materials & Continua 74 (2023).

- M. Dewis, T. Viana, Phish responder: A hybrid machine learning approach to detect phishing and spam emails, Applied System Innovation 5 (2022) 73.
- Y. Fang, C. Zhang, C. Huang, L. Liu, Y. Yang, Phishing email detection using improved rcnn model with multilevel vectors and attention mechanism, IEEE Access 7 (2019) 56329–56340.
- J. Zhang, X. Li, Phishing detection method based on borderline-smote deep belief network, in: Security, Privacy, and Anonymity in Computation, Communication, and Storage: SpaCCS 2017 International Workshops, Guangzhou, China, December 12-15, 2017, Proceedings 10, Springer, 2017, pp. 45–53.
- A. C. Bahnsen, E. C. Bohorquez, S. Villegas, J. Vargas, F. A. González, Classifying phishing urls using recurrent neural networks, in: 2017 APWG symposium on electronic crime research (eCrime), IEEE, 2017, pp. 1–8.
- S. Smadi, N. Aslam, L. Zhang, Detection of online phishing email using dynamic evolving neural network based on reinforcement learning, Decision Support Systems 107 (2018) 88–102.
- C. Thapa, J. W. Tang, A. Abuadbba, Y. Gao, S. Camtepe, S. Nepal, M. Almashor, Y. Zheng, Evaluation of federated learning in phishing email detection, Sensors 23 (2023) 4346.
- S. Atawneh, H. Aljehani, Phishing email detection model using deep learning, Electronics 12 (2023) 4261.
- X. Jiao, Y. Yin, L. Shang, X. Jiang, X. Chen, L. Li, F. Wang, Q. Liu, Tinybert: Distilling bert for natural language understanding, arXiv preprint arXiv:1909.10351 (2019).
- Y. Lee, J. Saxe, R. Harang, Catbert: Context-aware tiny bert for detecting social engineering emails, arXiv preprint arXiv:2010.03484 (2020).
- M. Songailaitė, E. Kankevičiūtė, B. Zhyhun, J. Mandravickaitė, Bert-based models for phishing detection (2023).
- Y. Wang, W. Zhu, H. Xu, Z. Qin, K. Ren, W. Ma, A large-scale pretrained deep model for phishing url detection, in: ICASSP 2023-2023 IEEE International Conference on Acoustics, Speech and Signal Processing (ICASSP), IEEE, 2023, pp. 1–5.
- P. Maneriker, J. W. Stokes, E. G. Lazo, D. Carutasu, F. Tajaddodianfar, A. Gururajan, Urltran: Improving phishing url detection using transformers, in: MILCOM 2021-2021 IEEE Military Communications Conference (MILCOM), IEEE, 2021, pp. 197–204.
- A. F. Adoma, N.-M. Henry, W. Chen, Comparative analyses of bert, roberta, distilbert, and xlnet for text-based emotion recognition, in: 2020 17th International Computer Conference on Wavelet Active Media Technology and Information Processing (ICCWAMTIP), IEEE, 2020, pp. 117–121.
- R. Lin, Analysis on the selection of the appropriate batch size in cnn neural network, in: 2022 International Conference on Machine Learning and Knowledge Engineering (MLKE), IEEE, 2022, pp. 106–109.
- I. Loshchilov, F. Hutter, Decoupled weight decay regularization, arXiv preprint arXiv:1711.05101 (2017).
- Z. Zhuang, M. Liu, A. Cutkosky, F. Orabona, Understanding adamw through proximal methods and scale-freeness, arXiv preprint arXiv:2202.00089 (2022).
- A. Holzinger, A. Saranti, C. Molnar, P. Biecek, W. Samek, Explainable ai methods-a brief overview, in: International workshop on extending explainable AI beyond deep models and classifiers, Springer, 2022, pp. 13–38.
- M. T. Ribeiro, S. Singh, C. Guestrin, " why should i trust you?" explaining the predictions of any classifier, in: Proceedings of the 22nd ACM SIGKDD international conference on knowledge discovery and data mining, 2016, pp. 1135–1144.
- M. A. Uddin, K. T. Shahriar, M. M. Haque, I. H. Sarker, Cyberattack detection through ensemble-based machine learning classifier, in: International Conference on Machine Intelligence and Emerging Technologies, Springer, 2022, pp. 386–396.