# **Emergent Word Order Universals from Cognitively-Motivated Language Models**

Tatsuki Kuribayashi Ryo Ueda Ryo Yoshida Yohei Oseki Ted Briscoe Timothy Baldwin

Mohamed bin Zayed University of Artificial Intelligence

The University of Tokyo The University of Melbourne
{tatsuki.kuribayashi, ted.briscoe, timothy.baldwin}@mbzuai.ac.ae
{ueda-ryo796, yoshiryo0617, oseki}@g.ecc.u-tokyo.ac.jp

#### **Abstract**

The world's languages exhibit certain so-called typological or implicational universals; for example, Subject-Object-Verb (SOV) word order typically employs postpositions. Explaining the source of such biases is a key goal in linguistics. We study the word-order universals through a computational simulation with language models (LMs). Our experiments show that typologically typical word orders tend to have lower perplexity estimated by LMs with cognitively plausible biases: syntactic biases, specific parsing strategies, and memory limitations. This suggests that the interplay of these cognitive biases and predictability (perplexity) can explain many aspects of word-order universals. This also showcases the advantage of cognitively-motivated LMs, which are typically employed in cognitive modeling, in the computational simulation of language universals.

## 1 Introduction

There are thousands of attested languages, but they exhibit certain universal tendencies in their design. For example, Subject-Object-Verb (SOV) word order often combines with postpositions, while SVO order typically employs prepositions (Greenberg et al., 1963). Researchers have argued that such implicational universals are not arbitrary but shaped by their advantage for human language processing (Hawkins, 2004; Culbertson et al., 2012, 2020).

Such language universals have been recently studied through neural-based computational simulation to elucidate the mechanisms behind the universals (Lian et al., 2023). The languages which emerge, however, have typically not been humanlike (Chaabouni et al., 2019a,b; Rita et al., 2022; Ueda et al., 2022). Such mismatch arguably stems from the lack of human-like cognitive biases in neural agents (Galke et al., 2022), but injecting cognitive biases into systems and showing their benefits has proved challenging (Lian et al., 2021).

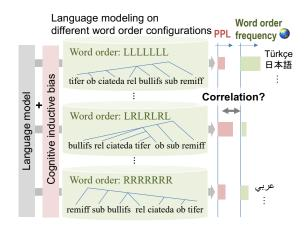


Figure 1: We compare the word orders challenging for LMs to those infrequent in attested languages (§3). We examine the advantage of cognitively motivated LMs (§4) in simulating the word-order universals (the world's word-order distribution) with their inductive biases (§5).

In this study, expanding on a study of wordorder biases in language models (LMs) (White and Cotterell, 2021), we demonstrate the advantage of cognitively-motivated LMs, which can simulate human cognitive load during sentence processing well (Hale et al., 2018; Futrell et al., 2020a; Yoshida et al., 2021; Kuribayashi et al., 2022), and thus predict many implicational word-order universals in terms of their inductive biases. Specifically, we train various types of LMs in artificial languages with different word-order configurations (§3). Our experiments show that perplexities estimated by LMs with cognitively motivated biases (i.e., syntactic biases, specific parsing strategies, and memory limitations) (§4) correlate better with frequent word-order configurations in attested languages than standard LMs (§5). Our experimental results confirm that such biases are a potential source of the word-order universals, as well as demonstrate the advantage of cognitively motivated LMs as models of human language processing.

#### 2 Related research

## 2.1 Impossible languages and LMs

Generative linguistic theory has traditionally focussed on delineating the impossible from possible languages in terms of universal grammar. Chomsky et al. (2023) has recently argued that neural LMs cannot distinguish possible human languages from impossible, unnatural languages, based on the experiments by Mitchell and Bowers (2020), and are, therefore, of no interest to linguistic theory. Kallini et al. (2024) challenge this claim, demonstrating that a standard transformer-based autoregressive model (GPT-2) assigns higher perplexity and greater surprisal to a range of artificiallygenerated, unattested and thus putatively impossible candidate languages when compared to English. In this work, by contrast, we explore the ability of a variety of neural LMs to distinguish typologically rare combinations of word orders from the common attested combinations as predicted by Greenberg's implicational universals (Greenberg et al., 1963).

## 2.2 The Chomsky hierarchy and LMs

We test how easy it is to learn a specific artificial language (with a specific word-order configuration) for certain LMs. Such exploration is related to the investigation of the capabilities of neural LMs to generate formal, artificial languages in a specific class of the Chomsky hierarchy, such as irreducibly context-free (such as the Dyck languages) or mildly context-sensitive (such as  $a^n b^n c^n$ ) languages (Weiss et al., 2018; Suzgun et al., 2019; Hewitt et al., 2020; Deletang et al., 2022). While this line of research can elucidate whether specific models (LSTMs, Transformers, etc.) are capable in principle of expressing and generalizing such languages, and thus also generating their putative analogs in natural language, in this work we focus on artificial languages which are more human language-like in that they exhibit a range of attested construction types, a more realistic vocabulary, and are less marked in terms of features like average sentence length, at least compared to the formal languages adopted in this line of research (App. A).

## 2.3 Word order preferences of LMs

Researchers have asked what kind of language is hard to language-model (Cotterell et al., 2018; Mielke et al., 2019), motivated by concern over whether the current language-modeling paradigm is equally suitable for all languages. However, exper-

iments using only attested language corpora made it difficult to single out impactful factors since attested languages differ from each other in multiple dimensions (Cotterell et al., 2018; Mielke et al., 2019). Thus, prior studies adopted the use of *artificially controlled* language(-like) data as a lens to quantify the inductive bias of models (Wang and Eisner, 2016; White and Cotterell, 2021; Hopkins, 2022). Specifically, White and Cotterell (2021) pointed out some differences between LM's wordorder preferences and common attested word orders (*typological markedness*). We expand on their research by exploring which models, including cognitively motivated ones, exhibit preferences more aligned with common typological patterns.

# 2.4 Cognitively motivated LMs

Computational psycholinguists have explored LMs mirroring the cognitive load of human sentence processing (Goodkind and Bicknell, 2018; Wilcox et al., 2020; Oh and Schuler, 2023). For example, the syntactic biases, parsing strategies, and memory limitations exhibited are of interest (Hale et al., 2018; Yoshida et al., 2021; Futrell et al., 2020a; Kuribayashi et al., 2022; Oh et al., 2024). We demonstrate their advantage in the computational simulation of typological markedness of word orders. Such psycholinguistic findings are typically overlooked in the line of emergent language research (Lian et al., 2023).

# 3 Experimental design

We explain the assumptions behind this research in §3.1. Then, we confirm the word-order biases in human languages in §3.2 and investigate how well a particular LM simulates the attested word-order biases in §3.3.

#### 3.1 Preliminary

Given the theory that language has evolved to promote its processing efficiency (Hawkins, 2004; Gibson et al., 2019), we posit that the frequency (Freq) of a word order o will be proportional to the negative of effort required to process it:

$$Freq(o) \propto -Effort(o)$$
 . (1)

We further posit that processing *effort* is determined by the predictability of a word in context  $p(w_k|w_{< k})$ , based on expectation-based theory (Levy, 2008; Smith and Levy, 2013). Thus, we estimate the processing difficulty of a word-order configuration o by measuring the average

processing effort required to process sentences with word order o. This can be quantified by *perplexity* (PPL),<sup>1</sup> the geometric mean of word predictability, of a corpus  $L_o$  following the word order o:

Effort(o) 
$$\sim \prod_{w_i \in L_o} p_{\theta}(w_i | \boldsymbol{w}_{< i})^{-\frac{1}{|L_o|}}$$
. (2)

Here, the probability is computed by an LM  $\theta$ . We analyze what word order incurs more processing costs for particular LMs.

Note that, more generally, human language is arguably designed to minimize *complexity* (how unpredictable symbols are) while maintaining *informativity* (how easy it is to extract a message from symbols) (i Cancho and Solé (2003); Piantadosi et al. (2012); Kemp and Regier (2012); Frank and Goodman (2012); Kirby et al. (2015); Kanwal et al. (2017); Gibson et al. (2019); Xu et al. (2020); Hahn et al. (2020); *inter alia*). The connection to this bi-dimensional view is analyzed in §7.1.

## 3.2 Word order biases in attested languages

**Branching directionality:** Branching directionality, the concept of whether a dependent phrase is positioned left (L) or right (R) of its head in a particular constituent, is a key component of typological theory. For example, suppose a noun phrase (NP) and a verb phrase (VP) are dependent and head phrases, respectively. The word order of NP VP is left-branching, while **VP NP** is right-branching. Based on such branching directionalities, attested languages can be classified based on six different parameters (Table 1); for example, the parameter  $s^{\mathbf{S}}$  determines the order of the subject  $\mathbf{NP}$  and the VP. The six parameters result in  $2^6 = 64$ types of word-order configurations  $\mathcal{O}$ ; each order  $o \in \mathcal{O}$  is denoted by a sequence of L/R in the order of  $[s_i^{\mathbf{S}}, s_i^{\mathbf{VP}}, s_i^{\mathbf{PP}}, s_i^{\mathbf{NP}}, s_i^{\mathbf{Rel}}, s_i^{\mathbf{Case}}]$ . For example, LRLLLR  $\in \mathcal{O}$  is the configuration where all phrases, except for VP and Case, are left-branching.

Word-order universals: The 64 word-order configurations are not uniformly distributed among attested languages (blue points in Figure 2). This distribution is estimated by the frequency of word orders in The World Atlas of Language Structures (WALS) (Dryer and Haspelmath,

Param.	L	R
$_s$ s	Cat eats.	Eats cat.
$_{S}$ VP	Cat mouse eats.	Cat eats mouse.
$_{S}$ PP	Cat table on eats.	Cat on table eats.
$s^{\mathbf{NP}}$	Small cat eats.	Cat small eats.
$_S$ Rel	Likes milk that cat eats.	Cat that likes milk eats.
$_S$ Case	Cat-sub eats.	Sub-cat eats.

Table 1: Word-order parameters and example constructions with different assignments, L or R (See Apps. A and B and White and Cotterell (2021) for details).

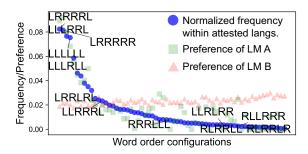


Figure 2: The frequency distribution of  $64 = 2^6$  word-order configurations within attested languages (blue points) sorted in descending order. Suppose particular LMs A/B prefer word order as green/red points. The LM A (green points) is considered to have typologically more aligned inductive bias than the LM B (red points).

2013),<sup>2</sup> which is also denoted as a vector  $f = [freq(LLLLLL), freq(LLLLR), \cdots, freq(RRRRR)]$ . Notably, particular configurations, typically with harmonic (consistent) branching-directionality (e.g., LLLLLL, LRRRRR), are common; such a skewed distribution (typological markedness or word-order universals) has been studied from multiple perspectives typically tied with human cognitive biases (Vennemann, 1974; Gibson et al., 2000; Briscoe, 2000; Levy, 2005; Christiansen and Chater, 2008; Culbertson et al., 2012; Temperley and Gildea, 2018; Futrell and Levy, 2019; Futrell et al., 2020b). We aim to simulate the word-order universals with LMs' inductive biases.

## 3.3 Word order biases in LMs

**Artificial languages:** We quantify which word orders are harder for a particular LM. Here, we adopt<sup>3</sup> the set of artificial languages  $\mathcal{L}$  created

<sup>&</sup>lt;sup>1</sup>Note that using the average surprisal value  $-\frac{1}{|L_o|}\sum_i \log p(w_i|\boldsymbol{w}_{< i})$  (entropy) instead of PPL is more aligned with surprisal theory (Smith and Levy, 2013), but we observe that such a logarithmic conversion does not change our results (§6). Thus, we use PPL, following White and Cotterell (2021), as a proxy for average processing effort.

<sup>&</sup>lt;sup>2</sup>We used the word order statistics of 1,616 languages, out of 2,679, where at least one parameter is annotated. If a particular parameter is missing or non-binary (X), one count is distributed between its compatible word orderings, e.g., LLLLLR, LLLLR, LRLLLR, and LRLLR each gets a 1/4 count for LXLLXR. See App. B for the details of the WALS.

<sup>&</sup>lt;sup>3</sup>We introduce the **Case** parameter determining the position of case marker, while White and Cotterell (2021) fixed it

by White and Cotterell (2021) as a lens to quantify the LMs' biases. These languages share the same default probabilistic context-free grammar and differ from each other only in their word-order configuration  $o \in \mathcal{O}$  (§3.2) overriding the word order rules in the default grammar, resulting in 64 corpora with different word order o. Note that the 64 corpora generated have the same probabilities under the respective grammar; thus, differences in language-modeling difficulties can only stem from the model's biases. See App. A for the detailed configurations of artificial languages.

**Word-order preferences of LMs:** We train an LM on each corpus (word order o) and measure the PPL of tokens  $\boldsymbol{x}$  in the respective held-out set. Repeatedly conducting the training/evaluation across the 64 corpora produces a PPL score vector,  $\boldsymbol{p} = [\text{PPL}_{\text{LLLLLL}}(\boldsymbol{x}), \text{PPL}_{\text{LLLLLR}}(\boldsymbol{x}), \cdots, \text{PPL}_{\text{RRRRRR}}(\boldsymbol{x})]$ , which indicates that the *word-order preferences* of an LM.

### 3.4 Metrics

**Global correlation:** We measure the Pearson correlation coefficient between *negative* PPL -p (§3.3) and their respective word order frequencies f (§3.2), Corr(-p, f) (henceforth, *global correlation*), considering *lower* PPL is better. A high global correlation indicates that the LMs' word-order preferences reflect typological markedness.

**Local correlation:** White and Cotterell (2021) reported that simulating the word-order distribution among subject, object, and verb  $(SOV \succ SVO \succ VOS \succ OVS)$ , which is determined by the first two parameters of  $s^S$  and  $s^{VP}$ , is challenging. First, therefore, we assess how easy it is to simulate the markedness of the other parameters' assignments. Specifically, we measure a relaxed version of the correlation ignoring the subject, object, and verb order (*local correlation*), which is defined by the averaged correlation within each base word-order group: SOV (LL...), SVO (LR...), OVS (RL...), and VOS (RR...).

$$\begin{split} &\frac{1}{4}(\operatorname{Corr}(-\boldsymbol{p}_{\mathsf{LL}},\boldsymbol{f}_{\mathsf{LL}}) + \operatorname{Corr}(-\boldsymbol{p}_{\mathsf{LR}},\boldsymbol{f}_{\mathsf{LR}}) \\ &+ \operatorname{Corr}(-\boldsymbol{p}_{\mathsf{RL}},\boldsymbol{f}_{\mathsf{RL}}) + \operatorname{Corr}(-\boldsymbol{p}_{\mathsf{RR}},\boldsymbol{f}_{\mathsf{RR}})) \end{split} . \tag{3}$$

to be L. We omitted the **Comp** switch controlling the complementizer position, e.g., "that," due to the lack of large-scale statistics on its order. We experimented with prepositional and postpositional complementizer settings in each of the 64 settings and used the average perplexities of the two settings.

Here,  $p_{\rm XY}$  and  $f_{\rm XY}$  are the list of perplexities and frequencies, limited to the languages with  $s^{\rm S}={\rm X}$  and  $s^{\rm VP}={\rm Y}$ . If this relaxed correlation is high and the global correlation is low, the ordering of subject, object, and verb remains challenging.

## 4 Models

We examine 23 types of LMs. All the models are uni-directional and trained with subwords split by byte-pair-encoding (Sennrich et al., 2016). See App. C for model details.

#### 4.1 Standard LMs

We test the PPL estimated by a Transformer (Vaswani et al., 2017), LSTM (Hochreiter and Schmidhuber, 1997), simple recurrent neural network (SRN) (Elman, 1990), and N-gram LMs.<sup>4</sup> See App. C.2 for the model details.

# 4.2 Cognitively motivated LMs

We further test cognitively motivated LMs employed in cognitive modeling and incremental parsing. We target three properties: (i) syntactic inductive/processing bias, (ii) parsing strategy, and (iii) working memory limitations, following recent works in cognitive modeling research (Dyer et al., 2016; Hale et al., 2018; Resnik, 1992; Oh et al., 2021; Yoshida et al., 2021; Futrell et al., 2020a; Kuribayashi et al., 2022).

Syntactic LMs and parsing strategy: We begin with *syntactic* LMs to explore the cognitively-motivated LMs. They jointly model tokens x and their syntactic structures y by incrementally predicting parsing actions a, such as "NT(S) NT(NP) GEN(I) REDUCE(NP)...":

$$p(\boldsymbol{x}, \boldsymbol{y}) = \prod_{t} p(a_t | \boldsymbol{a}_{< t}) \quad . \tag{4}$$

Here, we examine two commonly-adopted strategies to convert the (x, y) into the actions a: top-down (TD) and left-corner (LC) strategies. The LC strategy is theoretically expected to estimate more human-like cognitive loads than the TD (Abney and Johnson, 1991; Resnik, 1992).<sup>5</sup>

<sup>&</sup>lt;sup>4</sup>Neural LMs are trained with the fairseq toolkit (Ott et al., 2019). N-gram LMs are trained with the KenLM toolkit (Heafield, 2011) with Kneser-Ney smoothing.

<sup>&</sup>lt;sup>5</sup>Note that we adopted the arc-standard LC strategy, following Kuncoro et al. (2018) and Yoshida et al. (2021). Strictly speaking, a cognitively plausible strategy is an arc-eager one, and an arc-standard one has somewhat similar characteristics with bottom-up traversal (Resnik, 1992). That is, our LC models may be overly biased to the L assignments.

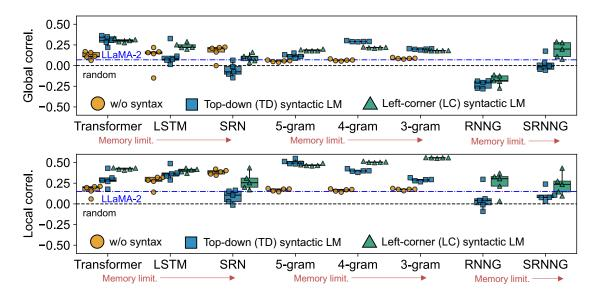


Figure 3: The results of global/local correlations. Each point corresponds to each run. Their colors and shapes denote the syntactic bias of the models. The TD and LC variants in the Transformer, LSTM, SRN, and N-gram settings correspond to the respective PLMs. The box presents the lower/upper quartiles.

Memory limitation: In addition to syntactic biases, we focus on memory limitations as human-like biases. Humans generally have limited working memory (Miller, 1956) and struggle with processing long-distance dependencies during sentence processing (Hawkins, 1994; Gibson et al., 2019; Hahn et al., 2021). We thus expect that model architectures with more severe memory access, e.g., in the order of SRN≻LSTM≻Transformer, have such human-like biases and exhibit higher correlations with the word-order universals.

Implementations: We use the Parsing-as-Language-Model (PLM) (Choe and Charniak, 2016) and recurrent neural network grammar (RNNG) (Dyer et al., 2016; Kuncoro et al., 2017). PLMs have the same architectures as standard LMs but are trained on the action sequences a. We examine four PLMs with different architectures (Transformer, LSTM, SRN, and N-gram). RNNGs also predict the action sequences, but they have an explicit composition function to compute phrase representations. We use the stack-only RNNG implementation by Noji and Oseki (2021) and its memory-limited version (simple recurrent neural network grammar; SRNNG), where (Bi)LSTMs are replaced by SRNs. Henceforth, syntactic LMs refer to the PLMs and (S)RNNGs.

**PPL:** We measure the PPL over action sequences in each word order *o* when quantifying the word-order preference of syntactic LMs (§3.3):

 $PPL_o(\boldsymbol{x}, \boldsymbol{y}) := \prod_t p(a_t | \boldsymbol{a}_{< t})^{\frac{1}{|\boldsymbol{a}|}}$ . We also examine a token-level predictability  $PPL_o(\boldsymbol{x})$  in §7.1 and App. D.1, but such variations did not alter the conclusions.

# 4.3 Baselines

We set two baselines: (i) a chance rate with random assignments of perplexities (gray lines), and (ii) perplexities estimated by pre-trained LLaMA-2 (7B) (Touvron et al., 2023), a representative of the large language models (LLMs), prompted with several example sentences (blue lines) (App. C.3) as a naive baseline.

## 5 Experiment

We compare the LM's word-order preferences with attested word-order distributions (§5). Then, we further analyze what kind of word-order combinations LMs prefer (§6) and discuss connections between our observations and existing studies (§7).

## 5.1 Settings

For each LM, we report the mean and standard deviation across five runs with different random seeds. In each run, 20K sentences are generated and split into train/dev/test sets with an 8:1:1 ratio.

#### 5.2 Results

Figure 3 shows global and local correlations (see App. D for the full results). The TD (blue) and LC (green) variations of the Transformer, LSTM, SRN,

and N-gram LMs correspond to the PLMs with their respective architecture. We expect syntactic LMs with the LC strategy (green) to exhibit higher correlations than the LMs without syntactic biases (orange) or those with cognitively unmotivated TD syntactic bias (blue).

Most LMs beat the chance rate: Overall, most global and local correlations were higher than the random baseline, reproducing the general trend that common word orders induce lower PPL (Hahn et al., 2020).<sup>6</sup> As a sanity check, we also observed that the LLaMA-2 exhibited weaker correlations than cognitively motivated LMs; the current success of LLMs is orthogonal to our results.

Syntactic biases and parsing strategies: First, the LC syntactic LMs (green points) generally outperformed the standard LMs (orange points) in each setting except for SRNs. This indicates the advantage of cognitively-motivated syntactic biases in simulating the word-order universals. Second, LMs with the LC strategy (green points) tend to exhibit higher correlations than TD syntactic LMs (blue points), especially in terms of local correlation. That is, the cognitively motivated LC parsing strategy better simulates the word-order implicational universals. Note that RNNGs, on average, exhibited low correlations, although they are often claimed to be cognitively plausible LMs.

Memory limitation: The results show that memory-limited models tend to exhibit better correlations, with the exception of PLMs. In particular, while RNNGs typically benefited from memory limitations (SRNNG>RNNG), PLMs did not (SRN¬Transformer). This implies a superiority of RNNGs' memory decay over hierarchical tree encoding to PLMs' simple linear memory decay.

## 5.3 Regression analysis

We test the statistical significance of the contribution of cognitively-motivated factors to higher correlations. Specifically, we train the following regression model to predict the global or local correlation scores obtained in the experiment (§5.2):<sup>7</sup>

$$Correl_{\theta} \sim ModelClass(\theta) + MemLim(\theta) + Syntax(\theta) + LC(\theta) .$$
 (5)

Here, ModelClass denotes the coarse type (e.g., neural model or not) of the model  $\theta$  yielding the respective correlation score, MemLim denotes its strength of context limitation (higher is severer, e.g., SRN>LSTM>Transformer), Syntax denotes whether the model is syntactic LMs (1 for syntactic LMs; otherwise 0), and LC denotes whether the model uses the LC strategy (1 for LC syntactic LMs; otherwise 0). Positive coefficients for these features indicate their contribution to higher correlations. See App. E for the details of the regression.

We observe that the coefficients for the Syntax and LC features were significantly larger than zero with one-sample, two-sided t-test in both cases of predicting global and local correlations. The coefficient for the MemLim feature was not significantly larger than zero when targeting all the models (p>0.1); however, when PLMs were excluded, the coefficient of the MemLim feature was also significantly larger than zero with one-sample, two-sided t-test (p<0.001 in both global and local correlations) as suggested in §5.2. To sum up, these corroborate the findings in §5.2.

## 6 Analyses

## **6.1** Branching directionality preferences

Human languages, on average, do not favor either left- or right-branching (Dryer and Haspelmath, 2013). Given this, we measure how strongly a model prefers a specific branching directionality (L-pref.). We calculate the Pearson correlation between negative PPL and the number of L assignments  $\#L(\cdot)^9$  of the respective word order:

$$Corr(-\boldsymbol{p}, \boldsymbol{b})$$
, (6)

$$\boldsymbol{b} := [\# \mathsf{L}(l) \text{ for } l \text{ in } \mathcal{L}] . \tag{7}$$

As a sanity check, the word-order frequency distribution of attested languages, indeed, is weakly correlated (0.11) with the left-branching directionality. Thus, LMs are not expected to have an extremely high or low L-pref. score. Notably, the branching bias of LMs/parsers has been of interest in the NLP research (Li et al., 2020a,b; Ishii and Miyao, 2023).

<sup>&</sup>lt;sup>6</sup>With a one-sample, one-sided t-test, models except for LSTM LM, TD SRN PLM, TD RNNG, LC RNNG, TD SRNNG yielded global correlations significantly larger than zero, and models except for TD RNNG yielded local correlations significantly larger than zero.

<sup>&</sup>lt;sup>7</sup>We used the statsmodels (Seabold and Perktold, 2010).

 $<sup>^8</sup>p=0.07$  for the Syntax and p<0.05 for the LC in the case of global correlation. p<0.01 for the Syntax and p<0.01 for the LC in the case of local correlation.

<sup>&</sup>lt;sup>9</sup>For example, #L(LLRLL) = 5.

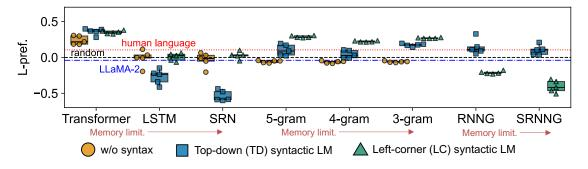


Figure 4: The results of branching directionality scores. Each point corresponds to each run. The colors and shapes denote the syntactic bias of the models. The TD and LC variants in the Transformer, LSTM, SRN, and N-gram settings correspond to the respective PLMs. The box presents the lower/upper quartiles.

Results: Figure 4 shows the results of branching preferences. LMs with the TD strategy are theoretically expected to have a lower L-pref. score (favoring right-branching) than the LC models (Resnik, 1992). While the PLMs faithfully reflect such characteristics, RNNGs, surprisingly, exhibited opposite trends, suggesting the challenge in controlling the inductive bias of neural syntactic LMs. We also observed architecture-dependent branching preference; Transformers prefer left-branching, while LSTMs prefer right-branching as suggested by Hopkins (2022). Such architecture-dependent biases seem to have more impact on the branching preferences than the parsing strategies in PLMs.

## 6.2 Linking functions

The experiments so far have assumed the linearity between PPL and word-order frequency (Eq. 1)—did this choice bias our results? We investigated various linking functions between PPL and word order frequency: the perplexity of order k and logarithmic PPL (entropy). Figure 5 illustrates LMs' local correlations under differently converted perplexities; full results are in Appendix D.2. Such a variation of linking functions did not substantially affect our results ( $\S$ 5), enhancing the generality of our obtained findings.

# 7 Discussion

# 7.1 Predictability and parsability

We revisit the view that both *predictability* and *parsability* are keys to explaining word-order universals. Concretely, Hahn et al. (2020) showed that both PPL of an LM and parsability for a (not-cognitively-motivated) parser (Kiperwasser and Goldberg, 2016) explain word-order universals. Building on this, we demonstrate that predictability

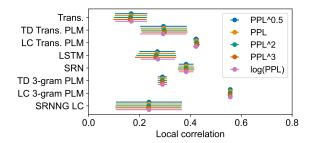


Figure 5: Mean and standard deviation of local correlations with different linking functions: PPL of order k and logarithmic PPL

(PPL)<sup>10</sup> of syntactic LMs entails parsability. That is, they can provide a more concise information-theoretic measurement of word-order universals (*syntactically-biased predictability*).

Specifically, we decompose the performance of syntactic LMs into two parts: token-level perplexity PPL(x) (predictability) and parsing performance Parse(x,y) (parsability), using wordsynchronous beam-search (Stern et al., 2017). When computing the token-level predictability PPL(x), next-word probability is computed while predicting the upcoming partial syntactic trees. We measure Parse(x,y) as the F1-score of the top-1 parse found with the beam search. Then, we test whether the parsability factor contributes to explaining the frequency of word order o in addition to PPL, using the following nested regression

 $^{12}\mbox{Evalb}$  (https://nlp.cs.nyu.edu/evalb/) was used.

<sup>&</sup>lt;sup>10</sup>Predictability is typically measured as entropy, but again, the choice of entropy or PPL did not substantially change the correlation scores (See §6.2 and App. D.2).

 $<sup>\</sup>begin{array}{ll} ^{11}\mathrm{PPL}(\boldsymbol{x}) := \prod_{t} p_{\mathrm{stx}}(x_{t}|\boldsymbol{x}_{< t})^{\frac{1}{|\boldsymbol{x}|}}. \quad p_{\mathrm{stx}}(x_{t}|\boldsymbol{x}_{< t}) := \\ \sum_{y' \in \mathcal{Y}(\boldsymbol{x}_{< t})} p(x_{t}, y'|\boldsymbol{x}_{< t}) \text{ Here, given a context } \boldsymbol{x}_{< t}, \text{ a set} \\ \text{of its upcoming compatible partial syntactic trees } \mathcal{Y}(\boldsymbol{x}_{< t}) \text{ is predicted. Next word } x_{t} \text{ is predicted by each candidate parse} \\ y' \in \mathcal{Y}(\boldsymbol{x}_{< t}), \text{ then such predictions are merged over } \mathcal{Y}(\boldsymbol{x}_{< t}). \end{array}$ 

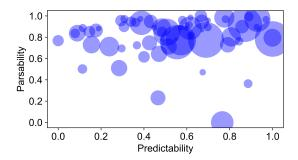


Figure 6: Predictability and parsability of each word order. These measurements are converted through the min-max normalization to be [0, 1] scale (higher is better). Each circle corresponds to each word order; larger ones are frequent word orders.

models:

**Base:** 
$$\operatorname{Freq}(o) \sim \operatorname{PPL}_o(\boldsymbol{x})$$
, +**Parse:**  $\operatorname{Freq}(o) \sim \operatorname{PPL}_o(\boldsymbol{x}) + \operatorname{Parse}_o(\boldsymbol{x}, \boldsymbol{y})$ .

The increase in log-likelihood scores of the **+Parse** model over the **Base** model is not significant with the likelihood-ratio test (p > 0.1) in all the RNNG settings ({TD, LC}×{SRNNG, RNNG}×{seeds}). That is, at least in our setting, we cannot find an advantag of parsability over predictability in explaining word-order universals. This may be because the next-word prediction for the syntactic LMs is explicitly conditioned by the parsing states, which might sufficiently bias the predictability measurements to reflect parsability.

Figure 6 also illustrates the predictability and parsability estimated by the LC SRNNG. Here, the predictability identifies more types of word orders as typologically marked (left small circles) than the parsability does (bottom small circles). This is contrary to the picture of both predictability and parsability as complementary factors explaining word-order universals (Hahn et al., 2020).

# 7.2 {S,O,V} word-order biases

White and Cotterell (2021) reported that LMs could not show the subject, object, verb word-order biases attested in natural language (SOV>SVO>VOS>OVS). Even our cognitively-motivated LMs did not overcome this limitation, based on the global correlations being consistently lower than the local ones (§5.2; Figure 3). This tendency is visualized in Figure 7; within each base

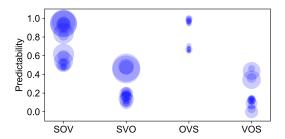


Figure 7: Illustration of the relationship between predictability (y-axis) and word order frequency in each of the four base-order groups (SOV, SVO, OVS, and VOS). Each circle corresponds to each word order; larger ones are frequent word orders. Predictability is the negative PPLs converted through the min-max normalization; thus higher predictability indicates lower PPL. The results are from the 3-gram PLM with the LC strategy.

group (SOV, SVO, OVS, VOS), common word orders tend to obtain high predictability (i.e., lower PPL; bigger circles are at the top) except OVS-order's high predictability and SVO-order's low predictability. This made it clear that predictability generally explains word-order universals, but the markedness of word orders among subject, object, and verb must stem from additional factors.

Humans arguably have an actor-first bias in event cognition, and this could be the source of the subject-initial word order (Wilson et al., 2022). Our findings imply that cognitively motivated LMs still lack such a human-like bias. Orthogonally, the artificial language ignores some important linguistic aspects, such as information structure (Gundel, 1988; Verhoeven, 2015; Ranjan et al., 2022), which may explain subject-object order; refining the artificial data would also be one direction to explore in future work.

## 8 Conclusions

We have investigated the advantages of cognitively-motivated LMs in the computational simulation of emergent word-order universals. From a linguistic typology perspective, we provide computational evidence of the universals emerging from cognitive biases, which has been challenging to demonstrate in previous work (Lian et al., 2021; Galke et al., 2022). From the cognitive modeling perspective, our results demonstrate that cognitively motivated LMs have human-like biases that are sufficient to replicate some human word-order universals. From the natural language processing perspective, we clarify the inductive bias of various classes of LMs.

<sup>&</sup>lt;sup>13</sup>We only tested RNNGs given the limited availability of batched beam-search implmentations (Noji and Oseki, 2021).

#### Limitations

**Artificial data:** We used artificial data to quantify the LMs' inductive/processing biases for wordorder configurations. While the use of artificial languages has typically been adopted to conduct controlled experiments (§2.2), such artificial data lack some properties of natural languages, such as the semantic relationships between the linguistic constituents and discourse-level factors (§7.2). In future work, we hope to devise further artificially controlled languages that exhibit some of these properties. Furthermore, our used data (White and Cotterell, 2021) is relatively small scale, which might incur unintended bias in LM performance, although there is a perspective to analyze inductive bias via measuring training efficiency (Kharitonov and Chaabouni, 2021; Warstadt et al., 2023).

Estimating word-order distribution: The word order frequency estimates derived from WALS might also be biased; for example, Indo-European languages tend to have richer meta-linguistic information in WALS, although our study takes the statistics from as many as 1,616 languages into account. A richer estimation of missing parameter information is desirable. As a more general concern, the frequency of a word-order configuration can be estimated in various ways, such as the number of native speakers and the number of language families adopting a particular word order. Furthermore, word order variation can be inherently non-binary (Levshina et al., 2023). Our study, as an initial foray, relied on the number of unique languages, a commonly used metric in linguistic typology research (Dryer and Haspelmath, 2013; Hammarström, 2016), considering that other approaches raise additional complications, such as an estimation of the speaker numbers or language family variability.

# **Ethics Statement**

We only used artificial language, which does not have information with potential risks, e.g., human privacy data. One concern is the bias in our word order frequency estimates; this might have brought biased conclusions, e.g., diminishing the impact of minority languages, although we used the largest publicly available data (WALS) to date. We used AI assistance tools within the scope of "Assistance purely with the language of the paper" described in the ACL 2023 Policy on AI Writing Assistance.

## Acknowledgements

We are grateful to Ana Brassard, Benjamin Heinzering, Tatsuro Inaba, Go Inoue, and Yova Kementchedjhieva for their insightful comments on an early version of this study. This work was supported by JST PRESTO Grant Number JP-MJPR21C2, Japan.

## References

- Steven P Abney and Mark Johnson. 1991. Memory requirements and local ambiguities of parsing strategies. *J. Psycholinguist. Res.*, 20(3):233–250.
- Ted Briscoe. 2000. Grammatical acquisition: Inductive bias and coevolution of language and the language acquisition device. *Language*, pages 76.2 245–296.
- Rahma Chaabouni, Eugene Kharitonov, Emmanuel Dupoux, and Marco Baroni. 2019a. Anti-efficient encoding in emergent communication. *Proceedings of NeurIPS 2019*, 32.
- Rahma Chaabouni, Eugene Kharitonov, Alessandro Lazaric, Emmanuel Dupoux, and Marco Baroni. 2019b. Word-order biases in deep-agent emergent communication. In *Proceedings of ACL 2019*, page 5166–5175.
- Do Kook Choe and Eugene Charniak. 2016. Parsing as language modeling. In *Proceedings of EMNLP 2016*, pages 2331–2336.
- N Chomsky, I Roberts, and J Watumull. 2023. Noam chomsky: The false promise of ChatGPT. *NY Times*.
- Morten H Christiansen and Nick Chater. 2008. Language as shaped by the brain. *Behav. Brain Sci.*, 31(5):489–508; discussion 509–58.
- Ryan Cotterell, Sabrina J. Mielke, Jason Eisner, and Brian Roark. 2018. Are all languages equally hard to language-model? In *Proceedings of NAACL 2018*, pages 536–541.
- Jennifer Culbertson, Marieke Schouwstra, and Simon Kirby. 2020. From the world to word order: Deriving biases in noun phrase order from statistical properties of the world. *Language*, 96(3):696–717.
- Jennifer Culbertson, Paul Smolensky, and Géraldine Legendre. 2012. Learning biases predict a word order universal. *Cognition*, 122(3):306–329.
- Gregoire Deletang, Anian Ruoss, Jordi Grau-Moya, Tim Genewein, Li Kevin Wenliang, Elliot Catt, Chris Cundy, Marcus Hutter, Shane Legg, Joel Veness, et al. 2022. Neural networks and the chomsky hierarchy. In *Proceedings of ICLR* 2022.
- Matthew S. Dryer. 2013a. Order of adjective and noun (v2020.3). In Matthew S. Dryer and Martin Haspelmath, editors, *The World Atlas of Language Structures Online*. Zenodo.

- Matthew S. Dryer. 2013b. Order of adposition and noun phrase (v2020.3). In Matthew S. Dryer and Martin Haspelmath, editors, *The World Atlas of Language Structures Online*. Zenodo.
- Matthew S. Dryer. 2013c. Order of object and verb (v2020.3). In Matthew S. Dryer and Martin Haspelmath, editors, *The World Atlas of Language Structures Online*. Zenodo.
- Matthew S. Dryer. 2013d. Order of relative clause and noun (v2020.3). In Matthew S. Dryer and Martin Haspelmath, editors, *The World Atlas of Language Structures Online*. Zenodo.
- Matthew S. Dryer. 2013e. Order of subject and verb (v2020.3). In Matthew S. Dryer and Martin Haspelmath, editors, *The World Atlas of Language Structures Online*. Zenodo.
- Matthew S. Dryer. 2013f. Order of subject, object and verb (v2020.3). In Matthew S. Dryer and Martin Haspelmath, editors, *The World Atlas of Language Structures Online*. Zenodo.
- Matthew S. Dryer. 2013g. Position of case affixes (v2020.3). In Matthew S. Dryer and Martin Haspelmath, editors, *The World Atlas of Language Structures Online*. Zenodo.
- Matthew S. Dryer and Martin Haspelmath, editors. 2013. *WALS Online* (*v2020.3*). Zenodo.
- Chris Dyer, Adhiguna Kuncoro, Miguel Ballesteros, and Noah A Smith. 2016. Recurrent neural network grammars. In *Proceedings of NAACL 2016*, pages 199–209.
- Jeffrey L Elman. 1990. Finding structure in time. *Cogn. Sci.*, 14(2):179–211.
- Michael C Frank and Noah D Goodman. 2012. Predicting pragmatic reasoning in language games. *Science*, 336(6084):998.
- Richard Futrell, Edward Gibson, and Roger P. Levy. 2020a. Lossy-Context Surprisal: An Information-Theoretic Model of Memory Effects in Sentence Processing. *Journal of Cognitive Science*.
- Richard Futrell and Roger P Levy. 2019. Do RNNs learn human-like abstract word order preferences? In *Proceedings of the Society for Computation in Linguistics (SCiL)* 2019, pages 50–59.
- Richard Futrell, Roger P Levy, and Edward Gibson. 2020b. Dependency locality as an explanatory principle for word order. *J. Lang. Soc. Psychol.*
- Lukas Galke, Yoav Ram, and Limor Raviv. 2022. Emergent communication for understanding human language evolution: What's missing? In *Emergent Communication Workshop at ICLR* 2022.
- Edward Gibson, Richard Futrell, Steven P Piantadosi, Isabelle Dautriche, Kyle Mahowald, Leon Bergen, and Roger Levy. 2019. How efficiency shapes human language. *Trends Cogn. Sci.*, 23(5):389–407.

- Edward Gibson et al. 2000. The dependency locality theory: A distance-based theory of linguistic complexity. *Image, language, brain*, 2000:95–126.
- Adam Goodkind and Klinton Bicknell. 2018. Predictive power of word surprisal for reading times is a linear function of language model quality. In *Proceedings* of *CMCL2018*, pages 10–18.
- Joseph H Greenberg et al. 1963. Some universals of grammar with particular reference to the order of meaningful elements. *Universals of language*, 2:73–113.
- Jeanette K Gundel. 1988. Universals of topic-comment structure. *Studies in syntactic typology*, 17(1):209–239.
- Michael Hahn, Judith Degen, and Richard Futrell. 2021. Modeling word and morpheme order in natural language as an efficient trade-off of memory and surprisal. *Psychological review*, 128(4):726–756.
- Michael Hahn, Dan Jurafsky, and Richard Futrell. 2020. Universals of word order reflect optimization of grammars for efficient communication. *Proc. Natl. Acad. Sci. U. S. A.*, 117(5):2347–2353.
- John Hale, Chris Dyer, Adhiguna Kuncoro, and Jonathan R. Brennan. 2018. Finding Syntax in Human Encephalography with Beam Search. In *Proceedings of ACL 2018*, pages 2727–2736.
- Harald Hammarström. 2016. Linguistic diversity and language evolution. *Journal of Language Evolution*, 1(1):19–29.
- John A Hawkins. 1994. A performance theory of order and constituency. 73. Cambridge University Press.
- John A Hawkins. 2004. *Efficiency and complexity in grammars*. OUP Oxford.
- Kenneth Heafield. 2011. KenLM: Faster and smaller language model queries. In *Proceedings of the Sixth Workshop on Statistical Machine Translation*, pages 187–197.
- John Hewitt, Michael Hahn, Surya Ganguli, Percy Liang, and Christopher D. Manning. 2020. RNNs can generate bounded hierarchical languages with optimal memory. In *Proceedings of EMNLP 2020*, pages 1978–2010.
- Sepp Hochreiter and Jürgen Schmidhuber. 1997. Long Short-Term Memory. *Journal of Neural Computation*, 9(8):1735–1780.
- Mark Hopkins. 2022. Towards more natural artificial languages. In *Proceedings of CoNLL 2022*, pages 85–94.
- Ramon Ferrer i Cancho and Ricard V Solé. 2003. Least effort and the origins of scaling in human language. *Proceedings of the National Academy of Sciences*, 100(3):788–791.

- Taiga Ishii and Yusuke Miyao. 2023. Tree-shape uncertainty for analyzing the inherent branching bias of unsupervised parsing models. In *Proceedings of CoNLL 2023*, pages 532–547.
- Julie Kallini, Isabel Papadimitriou, Richard Futrell, Kyle Mahowald, and Christopher Potts. 2024. Mission: Impossible language models. *arXiv e-prints*.
- Jasmeen Kanwal, Kenny Smith, Jennifer Culbertson, and Simon Kirby. 2017. Zipf's law of abbreviation and the principle of least effort: Language users optimise a miniature lexicon for efficient communication. *Cognition*, 165:45–52.
- Charles Kemp and Terry Regier. 2012. Kinship categories across languages reflect general communicative principles. *Science*, 336(6084):1049–1054.
- Eugene Kharitonov and Rahma Chaabouni. 2021. What they do when in doubt: a study of inductive biases in seq2seq learners. In *Proceedings of ICLR 2021*.
- Eliyahu Kiperwasser and Yoav Goldberg. 2016. Simple and accurate dependency parsing using bidirectional LSTM feature representations. *Trans. Assoc. Comput. Linguist.*, 4:313–327.
- Simon Kirby, Monica Tamariz, Hannah Cornish, and Kenny Smith. 2015. Compression and communication in the cultural evolution of linguistic structure. *Cognition*, 141:87–102.
- Taku Kudo and John Richardson. 2018. SentencePiece: A simple and language independent subword tokenizer and detokenizer for neural text processing. In *Proceedings of EMNLP 2018: System Demonstrations*, pages 66–71.
- Adhiguna Kuncoro, Miguel Ballesteros, Lingpeng Kong, Chris Dyer, Graham Neubig, and Noah A. Smith. 2017. What do recurrent neural network grammars learn about syntax? In *Proceedings of EACL 2017*, pages 1249–1258.
- Adhiguna Kuncoro, Chris Dyer, John Hale, Dani Yogatama, Stephen Clark, and Phil Blunsom. 2018. LSTMs can learn Syntax-Sensitive dependencies well, but modeling structure makes them better. In *Proceedings of ACL 2018*, pages 1426–1436.
- Tatsuki Kuribayashi, Yohei Oseki, Ana Brassard, and Kentaro Inui. 2022. Context limitations make neural language models more human-like. In *Proceedings of EMNLP 2022*, pages 10421–10436.
- Natalia Levshina, Savithry Namboodiripad, Marc Allassonnière-Tang, Mathew Kramer, Luigi Talamo, Annemarie Verkerk, Sasha Wilmoth, Gabriela Garrido Rodriguez, Timothy Michael Gupton, Evan Kidd, et al. 2023. Why we need a gradient approach to word order. *Linguistics*.
- Roger Levy. 2005. *Probabilistic models of word order* and syntactic discontinuity. stanford university.

- Roger Levy. 2008. Expectation-based syntactic comprehension. *Journal of Cognition*, 106(3):1126–1177.
- Huayang Li, Lemao Liu, Guoping Huang, and Shuming Shi. 2020a. On the branching bias of syntax extracted from pre-trained language models. In *Findings of EMNLP 2020*, pages 4473–4478.
- Jun Li, Yifan Cao, Jiong Cai, Yong Jiang, and Kewei Tu. 2020b. An empirical comparison of unsupervised constituency parsing methods. In *Proceedings of ACL* 2020, pages 3278–3283.
- Yuchen Lian, Arianna Bisazza, and Tessa Verhoef. 2021. The effect of efficient messaging and input variability on Neural-Agent iterated language learning. In *Proceedings of EMNLP 2021*, pages 10121–10129.
- Yuchen Lian, Arianna Bisazza, and Tessa Verhoef. 2023. Communication drives the emergence of language universals in neural agents: Evidence from the word-order/case-marking trade-off. *TACL* 2023, 11:1033–1047.
- Sabrina J. Mielke, Ryan Cotterell, Kyle Gorman, Brian Roark, and Jason Eisner. 2019. What kind of language is hard to language-model? In *Proceedings of ACL 2019*, pages 4975–4989.
- G A Miller. 1956. The magical number seven plus or minus two: some limits on our capacity for processing information. *Psychol. Rev.*, 63(2):81–97.
- Jeff Mitchell and Jeffrey Bowers. 2020. Priorless recurrent networks learn curiously. In *Proceedings of the 28th International Conference on Computational Linguistics*, pages 5147–5158, Barcelona, Spain (Online). International Committee on Computational Linguistics.
- Hiroshi Noji and Yohei Oseki. 2021. Effective batching for recurrent neural network grammars. In *Findings of ACL-IJCNLP 2021*, pages 4340–4352.
- Byung-Doh Oh, Christian Clark, and William Schuler. 2021. Surprisal estimators for human reading times need character models. In *Proceedings of ACL-IJCNLP 2021*, pages 3746–3757.
- Byung-Doh Oh and William Schuler. 2023. Why does surprisal from larger transformer-based language models provide a poorer fit to human reading times? *Trans. Assoc. Comput. Linguist.*, 11:336–350.
- Byung-Doh Oh, Shisen Yue, and William Schuler. 2024. Frequency explains the inverse correlation of large language models' size, training data amount, and surprisal's fit to reading times. *arXiv preprint arXiv:2402.02255*.
- Myle Ott, Sergey Edunov, Alexei Baevski, Angela Fan, Sam Gross, Nathan Ng, David Grangier, and Michael Auli. 2019. fairseq: A fast, extensible toolkit for sequence modeling. In *Proceedings of NAACL 2019*, pages 48–53.

- Steven T Piantadosi, Harry Tily, and Edward Gibson. 2012. The communicative function of ambiguity in language. *Cognition*, 122(3):280–291.
- Sidharth Ranjan, Marten van Schijndel, Sumeet Agarwal, and Rajakrishnan Rajkumar. 2022. Discourse context predictability effects in Hindi word order. In *Proceedings of EMNLP 2022*, pages 10390–10406.
- Philip Resnik. 1992. Left-Corner parsing and psychological plausibility. In *Proceedings of COLING* 1992.
- Mathieu Rita, Corentin Tallec, Paul Michel, Jean-Bastien Grill, Olivier Pietquin, Emmanuel Dupoux, and Florian Strub. 2022. Emergent communication: Generalization and overfitting in lewis games. In *Proceedings of NeurIPS 2022*, volume 35, pages 1389–1404.
- Skipper Seabold and Josef Perktold. 2010. statsmodels: Econometric and statistical modeling with python. In 9th Python in Science Conference.
- Rico Sennrich, Barry Haddow, and Alexandra Birch. 2016. Neural machine translation of rare words with subword units. In *Proceedings of ACL 2016*, pages 1715–1725.
- Nathaniel J. Smith and Roger Levy. 2013. The effect of word predictability on reading time is logarithmic. *Journal of Cognition*, 128(3):302–319.
- Mitchell Stern, Daniel Fried, and Dan Klein. 2017. Effective inference for generative neural parsing. In *Proceedings of EMNLP 2017*, pages 1695–1700.
- Mirac Suzgun, Sebastian Gehrmann, Yonatan Belinkov, and Stuart M Shieber. 2019. Memory-augmented recurrent neural networks can learn generalized dyck languages. *arXiv preprint arXiv:1911.03329*.
- David Temperley and Daniel Gildea. 2018. Minimizing syntactic dependency lengths: Typological/Cognitive universal? *Annu. Rev. Linguist.*, 4(1):67–80.
- Hugo Touvron, Louis Martin, Kevin Stone, Peter Albert, Amjad Almahairi, Yasmine Babaei, Nikolay Bashlykov, Soumya Batra, Prajjwal Bhargava, Shruti Bhosale, Dan Bikel, Lukas Blecher, Cristian Canton Ferrer, Moya Chen, Guillem Cucurull, David Esiobu, Jude Fernandes, Jeremy Fu, Wenyin Fu, Brian Fuller, Cynthia Gao, Vedanuj Goswami, Naman Goyal, Anthony Hartshorn, Saghar Hosseini, Rui Hou, Hakan Inan, Marcin Kardas, Viktor Kerkez, Madian Khabsa, Isabel Kloumann, Artem Korenev, Punit Singh Koura, Marie-Anne Lachaux, Thibaut Lavril, Jenya Lee, Diana Liskovich, Yinghai Lu, Yuning Mao, Xavier Martinet, Todor Mihaylov, Pushkar Mishra, Igor Molybog, Yixin Nie, Andrew Poulton, Jeremy Reizenstein, Rashi Rungta, Kalyan Saladi, Alan Schelten, Ruan Silva, Eric Michael Smith, Ranjan Subramanian, Xiaoqing Ellen Tan, Binh Tang, Ross Taylor, Adina Williams, Jian Xiang Kuan, Puxin Xu, Zheng Yan, Iliyan Zarov, Yuchen Zhang, Angela Fan,

- Melanie Kambadur, Sharan Narang, Aurelien Rodriguez, Robert Stojnic, Sergey Edunov, and Thomas Scialom. 2023. Llama 2: Open foundation and Fine-Tuned chat models. *arXiv* preprint.
- Ryo Ueda, Taiga Ishii, and Yusuke Miyao. 2022. On the word boundaries of emergent languages based on harris's articulation scheme. In *Proceedings of ICLR* 2022.
- Ashish Vaswani, Noam Shazeer, Niki Parmar, Jakob Uszkoreit, Llion Jones, Aidan N Gomez, Ł ukasz Kaiser, and Illia Polosukhin. 2017. Attention is All you Need. *NIPS*, pages 5998–6008.
- Theo Vennemann. 1974. Analogy in generative grammar: the origin of word order. In *Proceedings of the eleventh international congress of linguists*, volume 2, pages 79–83. il Mulino Bologna.
- Elisabeth Verhoeven. 2015. Thematic asymmetries do matter! a corpus study of german word order. *Journal of Germanic Linguistics*, 27(1):45–104.
- Dingquan Wang and Jason Eisner. 2016. The galactic dependencies treebanks: Getting more data by synthesizing new languages. *Transactions of the Association for Computational Linguistics*, 4:491–505.
- Alex Warstadt, Leshem Choshen, Aaron Mueller, Adina Williams, Ethan Wilcox, and Chengxu Zhuang. 2023. Call for papers the BabyLM challenge: Sample-efficient pretraining on a developmentally plausible corpus. *arXiv preprint*.
- Gail Weiss, Yoav Goldberg, and Eran Yahav. 2018. On the practical computational power of finite precision RNNs for language recognition. In *Proceedings of ACL 2018*, pages 740–745.
- Jennifer C. White and Ryan Cotterell. 2021. Examining the inductive bias of neural language models with artificial languages. In *Proceedings of ACL-IJCNLP* 2021, pages 454–463.
- Ethan Gotlieb Wilcox, Jon Gauthier, Jennifer Hu, Peng Qian, and Roger Levy. 2020. On the Predictive Power of Neural Language Models for Human Real-Time Comprehension Behavior. In *Proceedings of CogSci*, pages 1707–1713.
- Vanessa A. D. Wilson, Klaus Zuberbühler, and Balthasar Bickel. 2022. The evolutionary origins of syntax: Event cognition in nonhuman primates. *Science Advances*, 8(25):eabn8464.
- Thomas Wolf, Lysandre Debut, Victor Sanh, Julien Chaumond, Clement Delangue, Anthony Moi, Pierric Cistac, Tim Rault, Remi Louf, Morgan Funtowicz, Joe Davison, Sam Shleifer, Patrick von Platen, Clara Ma, Yacine Jernite, Julien Plu, Canwen Xu, Teven Le Scao, Sylvain Gugger, Mariama Drame, Quentin Lhoest, and Alexander Rush. 2020. Transformers: State-of-the-Art Natural Language Processing. In *Proceedings of EMNLP 2020: System Demonstrations*, pages 38–45.

Yang Xu, Emmy Liu, and Terry Regier. 2020. Numeral systems across languages support efficient communication: From approximate numerosity to recursion. *Open Mind (Camb)*, 4:57–70.

Ryo Yoshida, Hiroshi Noji, and Yohei Oseki. 2021. Modeling Human Sentence Processing with Left-Corner Recurrent Neural Network Grammars. In Proceedings of EMNLP 2021, pages 2964–2973.

## A Details of artificial languages

Table 12<sup>14</sup> shows the default grammar to create artificial language data, which adopts the configuration of White and Cotterell (2021). The "relevant parameter" column indicates that the listed parameter controls the order of right-hand items in the respective production rule (the order is swapped when the parameter assignment is R). Note that the subcategory of non-terminal symbols (e.g., VP\_S) was only used for generating the data; in the final data for training/evaluating syntactic LMs, these subcategories are omitted (e.g., VP S should be VP), and the resulting uninformative edge in the syntactic structure (e.g.,  $VP \rightarrow VP$ ) was removed. Table 2 shows the example of a sentence with different word-order configurations. Different word order parameters yield a syntactic structure with different branching directionalities; for example, the constituency tree of LLLLLL is extending to the bottom left (left-branching). The average sentence length was 11.8 tokens, and the average tree depth was 9.1. The vocabulary size of pseudowords is 1,314 same as White and Cotterell (2021).

#### **B** WALS data statistics

Table 3 shows the statistics of the WALS data and the details about word order parameters. Out of the 2,679 languages listed in the WALS, 1,616 languages are involved, and approximately 2/3 of their word order parameters were annotated in the WALS; the missing values are completed as explained in §3.2 (footnote 1). As a sanity check, we observe the ratio of the assignments of the first two parameters ( $s^S$  and  $s^{VP}$ ), which controls the order of subject, object, and verb; these approximately replicate the ratio reported in Dryer (2013f) (e.g., SOV and SVO orders occupy over 80% of languages).

### C Model details

The license of the used models/data is listed in Table 4; all of them are used under their intended use. All the models were trained/tested with a single NVIDIA A100 GPU (40GB). All of the experiments were done within approximately 600 GPU hours. The LLaMA-2 (7B) model was used via the hugging face toolkit (Wolf et al., 2020).

### **C.1** Parsing strategies

Figure 8 shows the parsing actions converted with different strategies (TD and LC). PLMs are trained to predict such a sequence of parsing actions in a left-to-right manner.

# C.2 Hyperparamteres

Tables 13 and 14 show the hyperparameters of LMs,<sup>14</sup> which basically follow their default settings. Standard LMs and PLMs use the same hyperparameters. Their vocabulary size is set to 512.

# C.3 Word order preference of LLaMA-2

We employed few-shot settings instead of full-finetning with the limits in computational cost. Specifically, we create a prompt consisting of the instruction "The below sentences are written in an artificially created new language:" and ten example sentences extracted from the respective training set. The probability of each test sentence is computed conditioned with this prompt, and aggregating these probabilities results in the PPL of an entire corpus.

#### **D** Results

The full results of the experiment (§5) and analysis (§6) are shown in Table 6. This also shows the top-3 preferred word orders by each LM, which demonstrates the model-dependent differences in their word-order preferences. We also include the baseline of average stack depth required to process sentences for each parsing algorithm in each word order as a standard measurement of memory cost.

#### D.1 Beam-search in RNNG/SRNNGs

Table 7 shows the results of RNNG/SRNNGs with and without word-synchronous beam search (Stern et al., 2017). The settings without beam-search are adopted in  $\S 5$ , and the advantages of memory limitation (SRRNG) and the LC strategies were replicated even with beam-search, where the token-level perplexity PPL(x) is used  $(\S 7.1)$ .

## **D.2** Results with different linking functions

Tables 8, 9, 10, and 11 show the detailed results with different linking functions ( $PPL^{1/2}$ ,  $PPL^2$ ,  $PPL^3$ , log PPL) between model-computed complexity measurements and word order frequencies. Experiments with different linking hypotheses did not alter the conclusions. This supports the generality of our findings.

<sup>&</sup>lt;sup>14</sup>The corresponding Table is positioned in the later part of the Appendix for readability.

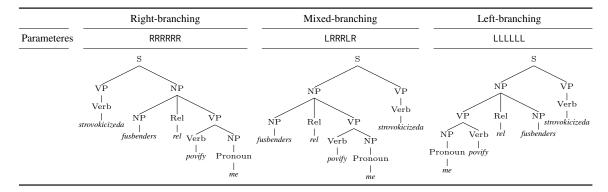


Table 2: Example sentences and their structures generated with different word-order configurations.

2,679
1,616
$9,696 (=1,616\times6)$
3,343
46.7%
34.3%
3.6%
15.5%
82A Order of Subject and
Verb (Dryer, 2013e)
83A Order of Object and
Verb (Dryer, 2013c)
85A Order of Adposition and Noun
Phrase (Dryer, 2013b)
87A Order of Adjective and
Noun (Dryer, 2013a)
90A Order of Relative Clause and
Noun (Dryer, 2013d)
51A Position of Case Affixes (Dryer,
2013g)

Table 3: Statistics of the WALS data and the source of word-order configuration information

# E Details of regression analysis

We explored which factor impacts the global/local correlation scores obtained by various LMs  $\theta$ . As explained in §5.3, we train a regression model to predict the correlation score obtained by a particular LM  $\theta$ , given the features characterizing the LMs:

$$Correl_{\theta} \sim ModelClass(\theta) + MemLim(\theta) + Syntax(\theta) + LC(\theta) .$$
 (8)

Table 5 shows the features used for the regression analysis in §5.3. The regression model is trained with the ordinary least squares setting, using statsmodel package in Python (Seabold and Perktold, 2010).

Data/model	Licence
Artificial data (White and Cotterell, 2021)	MIT
WALS (Dryer and Haspelmath, 2013)	Creative Com-
	mons CC-BY 4.0
Fairseq (Ott et al., 2019)	MIT
RNNG (Noji and Oseki, 2021)	MIT
KenLM (Heafield, 2011)	LGPL
LLaMA-2 (Touvron et al., 2023)	LLAMA 2 Com-
	munity License
Sentencepiece (Kudo and Richardson, 2018)	Apache 2.0

Table 4: Licence of the data and models

Model	ModelClass (categorical)	MemLim (int)	Syntax (binary)	
Transformer	NLM	0	False	False
LSTM	NLM	1	False	False
SRN	NLM	2	False	False
Trans. PLM TD	NLM	0	True	False
Trans. PLM LC	NLM	0	True	True
LSTM PLM TD	NLM	1	True	False
LSTM PLM LC	NLM	1	True	True
SRN PLM TD	NLM	2	True	False
SRN PLM LC	NLM	2	True	True
Word 5-gram	CLM	0	False	False
Word 4-gram	CLM	1	False	False
Word 3-gram	CLM	2	False	False
5-gram PLM TD	CLM	0	True	False
5-gram PLM LC		0	True	True
4-gram PLM TD	CLM	1	True	False
4-gram PLM LC	CLM	1	True	True
3-gram PLM TD	CLM	2	True	False
3-gram PLM LC	CLM	2	True	True
RNNG	RNNG	0	True	False
RNNG LC	RNNG	0	True	True
SRNNG	RNNG	1	True	False
SRNNG LC	RNNG	1	True	True

Table 5: Features used for the regression analysis



Figure 8: Different parsing strategy converts a syntactic structure into a different parsing action sequence. PLMs and RNNGs predict such action sequences with different model architectures.

Model	Lim.	Stx.	Global $r \uparrow$	Local $r \uparrow$	L-pref. $\rightarrow$	Top3 langs.
Natural Lang.			100.0	100.0	10.5	LRRRRL, LRRRRR, LLLRRL
Transformer LSTM SRN	√ ✓		$   \begin{array}{c}     12.1 \pm 4.3 \\     10.7 \pm 14.7 \\     16.3 \pm 9.4   \end{array} $	$16.7 \pm 6.4$ $26.9 \pm 7.4$ $38.3 \pm 3.0$	$-1.2 \pm 11.3$	LLLLLL, LLRLLL, RLRLLL RLRLLL, RLLLLL, RRRRRR RLLLLL, RLRLLL, RLRRLL
Word 5-gram Word 4-gram Word 3-gram	<b>√ √ √</b>		$5.4 \pm 1.0$ $6.5 \pm 1.0$ $8.8 \pm 0.7$	$17.0 \pm 1.7$ $16.5 \pm 1.6$ $17.5 \pm 1.0$	$-6.4 \pm 1.6$	RRLRRR, RRRRRR, LRLRRR RRLRRR, RRRRRR, LRLRRR RRRRRR, RRLRRR, LRLRRR
Trans. PLM Trans. PLM LSTM PLM LSTM PLM SRN PLM SRN PLM	√ √ √ ✓	TD LC TD LC TD LC	$\begin{array}{c} 30.4 \pm 5.7 \\ 30.3 \pm 2.1 \\ 11.9 \pm 12.2 \\ 23.6 \pm 3.6 \\ -5.4 \pm 8.3 \\ 9.5 \pm 4.9 \end{array}$	$\begin{array}{c} 29.5 \pm 9.1 \\ 42.3 \pm 1.1 \\ 37.0 \pm 7.3 \\ 40.4 \pm 2.5 \\ 8.7 \pm 7.8 \\ 27.5 \pm 10.5 \end{array}$	$\begin{array}{c} 35.2 \pm 2.3 \\ -27.1 \pm 10.5 \\ 0.5 \pm 5.5 \\ -53.7 \pm 7.4 \end{array}$	LLRRLL, LLRRRL, LLRLLL LLLLL, LLRLLL, LLRRLL LRRRRL, LRLRRL, LRRRRR RLLRRR, LLLLLL, LLLRLL RLRRRR, LRLRRR, RLLRRR RLRRLL, RLRRRR, RLLRLL
5-gram PLM 5-gram PLM 4-gram PLM 4-gram PLM 3-gram PLM 3-gram PLM	\ \ \ \ \ \ \ \ \ \ \ \ \ \ \ \ \ \ \	TD LC TD LC TD LC	$\begin{array}{c} 11.8 \pm 2.4 \\ 18.6 \pm 0.9 \\ 29.2 \pm 0.6 \\ 21.7 \pm 0.6 \\ 19.9 \pm 0.7 \\ 18.0 \pm 0.2 \end{array}$	$\begin{array}{c} 50.4 \pm 2.8 \\ 47.0 \pm 1.3 \\ 40.0 \pm 1.6 \\ 50.6 \pm 0.6 \\ 29.0 \pm 1.8 \\ 55.7 \pm 0.3 \end{array}$	$28.8 \pm 1.4$ $4.4 \pm 5.4$ $22.2 \pm 0.9$ $17.3 \pm 2.0$	RLLRRL, RLRRRL, RLLLLL LLLRLL, RLLRLL, RLRRLL LLRRRL, RLRRRL, LLRRRR RLLRLL, RLRRLL, LLLRLL RLLRRL, LLLRRL, RLLRRR RLLRRR, RLLRRL, RLRRR
RNNG RNNG SRNNG SRNNG	<b>√</b>	TD LC TD LC	$2.0 \pm 9.3$	$6.0 \pm 14.5$ $25.1 \pm 13.4$ $10.7 \pm 7.8$ $23.7 \pm 13.0$	$-21.2 \pm 2.0$ $10.2 \pm 7.0$	RLLRLL, RRRRLL, RRRLLL RRRRRL, RRLLRL, RRLRRL RLLRRR, RLRRRR, RLLRRL LRRRRR, LRLRRR, LLLRRR
LLaMA2 (7B)			$6.9 \pm 31.0$	$15.4\pm2.5$	$-4.6 \pm 31.0$	LRLLLL, LRRLLL, LRLRLL
Stack depth Stack depth		TD LC	$-47.5 \pm 0.2$ $-13.3 \pm 0.3$	$-12.0 \pm 0.6 \\ -4.8 \pm 0.2$		RRLRRR, RRLLRR, RRRRRR RLLLLL, RLLRLL, RLRLLL
Chance rate			0.0	0.0	0.0	-

Table 6: Word-order preferences of LMs. "Lim." and "Stx." indicate the working memory limitation and syntactic biases in the respective model architecture, respectively.

Model	Syntax	Lim.	Beam	Global $r\uparrow$	Local $r$ $\uparrow$	$\text{L-pref.} \rightarrow$	Top3 langs.
RNNG SRNNG RNNG		<b>√</b>		$\begin{array}{c} -22.6 \pm 4.7 \\ 2.0 \pm 9.3 \\ -17.6 \pm 6.4 \end{array}$	$10.7 \pm 7.8$	$10.2 \pm 7.0$	RLLRLL, RRRRLL, RRRLLL RLLRRR, RLRRRR, RLLRRL RRRRRL, RRLLRL, RRLRRL
SRNNG		✓					LRRRRR, LRLRRR, LLLRRR
RNNG			$\checkmark$				RRRRLL, RRRLLL, RRLLLL
SRNNG	TD	$\checkmark$	$\checkmark$	$14.6 \pm 8.7$	$-2.8 \pm 5.9$	$-21.5 \pm 8.9$	LLLRRR, LLRRRR, RLRRRR
RNNG	LC		✓	$-23.4 \pm 7.0$	$26.5 \pm 13.9$	$-26.2 \pm 7.2$	RLRLRL, RLRRLL, RRRRRL
SRNNG	LC	$\checkmark$	<b>√</b>				LRRRR, LRLRRR, RLLRRR

Table 7: Comparson of the RNNG/SRNNG results with and without word-synchronous beam search

Model	Syntax	Lim.	Global $r\uparrow$	Local $r \uparrow$	L-pref. $\rightarrow$	Top3 langs.
Transformer LSTM SRN	<b>√</b>		$     \begin{array}{r}       12.4 \pm 4.3 \\       11.2 \pm 14.7 \\       16.5 \pm 9.4     \end{array} $	$   \begin{array}{r}     \hline     16.7 \pm 6.4 \\     27.0 \pm 7.4 \\     38.4 \pm 3.0   \end{array} $	$-0.8 \pm 11.3$	LLLLLL, LLRLLL, RLRLLL RLRLLL, RLLLLL, RRRRRR RLLLLL, RLRLLL, RLRRLL
Word 5-gram Word 4-gram Word 3-gram	<b>√ √ √</b>		$5.5 \pm 1.0$ $6.6 \pm 1.0$ $8.9 \pm 0.7$	$\begin{array}{c} 17.1 \pm 1.7 \\ 16.7 \pm 1.6 \\ 17.7 \pm 1.0 \end{array}$	$-6.7 \pm 1.6$	RRLRRR, RRRRRR, LRLRRR RRLRRR, RRRRRR, LRLRRR RRRRRR, RRLRRR, LRLRRR
Trans. PLM Trans. PLM LSTM PLM LSTM PLM SRN PLM SRN PLM	√ √ √	TD LC TD LC TD LC	$\begin{array}{c} 30.5 \pm 5.7 \\ 30.2 \pm 2.1 \\ 11.9 \pm 12.2 \\ 23.6 \pm 3.6 \\ -5.4 \pm 8.3 \\ 9.3 \pm 4.9 \end{array}$	$\begin{array}{c} 29.4 \pm 9.1 \\ 42.3 \pm 1.1 \\ 37.0 \pm 7.3 \\ 40.4 \pm 2.5 \\ 8.8 \pm 7.8 \\ 27.6 \pm 10.5 \end{array}$	$\begin{array}{c} 35.7 \pm 2.3 \\ -27.2 \pm 10.5 \\ 0.6 \pm 5.5 \\ -53.8 \pm 7.4 \end{array}$	LLRRLL, LLRRRL, LLRLLL LLLLL, LLRLL, LLRRLL LRRRRL, LRLRRL, LRRRR RLLRRR, LLLLLL, LLLRLL RLRRRR, LRLRRR, RLLRRR RLRRLL, RLRRRR, RLLRLL
5-gram PLM 5-gram PLM 4-gram PLM 4-gram PLM 3-gram PLM 3-gram PLM	\ \ \ \	TD LC TD LC TD LC	$\begin{array}{c} 11.8 \pm 2.4 \\ 18.5 \pm 0.9 \\ 29.2 \pm 0.6 \\ 21.6 \pm 0.6 \\ 19.9 \pm 0.7 \\ 17.9 \pm 0.2 \end{array}$	$\begin{array}{c} 50.5 \pm 2.8 \\ 47.0 \pm 1.3 \\ 40.0 \pm 1.6 \\ 50.5 \pm 0.6 \\ 29.0 \pm 1.8 \\ 55.7 \pm 0.3 \end{array}$	$29.0 \pm 1.4$ $4.3 \pm 5.4$ $22.4 \pm 0.9$ $17.3 \pm 2.0$	RLLRRL, RLRRRL, RLLLL LLLRLL, RLLRLL, RLRRLL LLRRRL, RLRRRL, LLRRRR RLLRLL, RLRRLL, LLLRLL RLLRRL, LLLRRL, RLLRRR RLLRRR, RLLRRL, RLRRR
RNNG RNNG SRNNG SRNNG	<b>√</b>	TD LC TD LC	$1.9 \pm 9.3$	$\begin{array}{c} 6.0 \pm 14.5 \\ 25.1 \pm 13.4 \\ 10.7 \pm 7.8 \\ 23.7 \pm 13.0 \end{array}$	$-21.1 \pm 2.0$ $10.1 \pm 7.0$	RLLRLL, RRRRLL, RRRLLL RRRRRL, RRLLRL, RRLRRL RLLRRR, RLRRR, RLLRRL LRRRRR, LRLRRR, LLLRRR
LLaMA2 (7B)			$6.9 \pm 31.0$	$15.4 \pm 2.5$	$-4.6 \pm 31.0$	LRLLLL, LRRLLL, LRLRLL

Table 8: The results of  $\mathrm{PPL}^{1/2}$ 

Model	Syntax I	Lim.	Global $r \uparrow$	Local $r \uparrow$	L-pref. $\rightarrow$	Top3 langs.
Transformer LSTM SRN	√ ✓		$ \begin{array}{c} 11.6 \pm 4.3 \\ 9.8 \pm 14.7 \\ 16.1 \pm 9.4 \end{array} $	$   \begin{array}{c}     16.5 \pm 6.4 \\     26.6 \pm 7.4 \\     38.3 \pm 3.0   \end{array} $	$-1.8 \pm 11.3$	LLLLLL, LLRLLL, RLRLLL RLRLLL, RLLLLL, RRRRRR RLLLLL, RLRLLL, RLRRLL
Word 5-gram Word 4-gram Word 3-gram	<b>√ √ √</b>		$5.4 \pm 1.0$ $6.4 \pm 1.0$ $8.5 \pm 0.7$	$\begin{array}{c} 16.7 \pm 1.7 \\ 16.1 \pm 1.6 \\ 17.1 \pm 1.0 \end{array}$	$-5.8 \pm 1.6$	RRLRRR, RRRRRR, LRLRRR RRLRRR, RRRRRR, LRLRRR RRRRRR, RRLRRR, LRLRRR
Trans. PLM Trans. PLM		TD LC	$30.3 \pm 5.7$ $30.3 \pm 2.1$	$\begin{array}{c} 29.7 \pm 9.1 \\ 42.5 \pm 1.1 \end{array}$		LLRRLL, LLRRRL, LLRLLL LLLLLL, LLRLLL, LLRRLL
LSTM PLM LSTM PLM SRN PLM SRN PLM	√ ✓	TD LC TD LC	$\begin{array}{c} 11.8 \pm 12.2 \\ 23.6 \pm 3.6 \\ -5.5 \pm 8.3 \\ 9.9 \pm 4.9 \end{array}$	$37.0 \pm 7.3$ $40.4 \pm 2.5$ $8.7 \pm 7.8$ $27.4 \pm 10.5$	$0.4 \pm 5.5$ -53.7 $\pm$ 7.4	LRRRRL, LRLRRL, LRRRRR RLLRRR, LLLLLL, LLLRLL RLRRRR, LRLRRR, RLLRRR RLRRLL, RLRRRR, RLLRLL
5-gram PLM 5-gram PLM 4-gram PLM 4-gram PLM 3-gram PLM 3-gram PLM	√ √ √	TD LC TD LC TD LC	$\begin{array}{c} 11.9 \pm 2.4 \\ 18.7 \pm 0.9 \\ 29.2 \pm 0.6 \\ 21.9 \pm 0.6 \\ 19.9 \pm 0.7 \\ 18.2 \pm 0.2 \end{array}$	$\begin{array}{c} 50.4 \pm 2.8 \\ 47.1 \pm 1.3 \\ 40.0 \pm 1.6 \\ 50.6 \pm 0.6 \\ 29.0 \pm 1.8 \\ 55.6 \pm 0.3 \end{array}$	$28.5 \pm 1.4$ $4.4 \pm 5.4$ $22.0 \pm 0.9$ $17.3 \pm 2.0$	RLLRRL, RLRRRL, RLLLLL LLLRLL, RLLRLL, RLRRLL LLRRRL, RLRRRL, LLRRRR RLLRLL, RLRRLL, LLLRLL RLLRRL, LLLRRL, RLLRRR RLLRRR, RLLRRL, RLRRR
RNNG RNNG SRNNG SRNNG LLaMA2 (7B)	<b>√</b> ✓	TD LC TD LC	$\begin{array}{c} -22.6 \pm 4.7 \\ -17.6 \pm 6.4 \\ 2.1 \pm 9.3 \\ 19.0 \pm 9.6 \\ 6.9 \pm 31.0 \end{array}$	$\begin{array}{c} 6.0 \pm 14.5 \\ 25.1 \pm 13.4 \\ 10.7 \pm 7.8 \\ 23.6 \pm 13.0 \\ 15.5 \pm 2.5 \end{array}$	$-21.2 \pm 2.0$ $10.2 \pm 7.0$ $-40.4 \pm 8.5$	RLLRLL, RRRRLL, RRRLLL RRRRRL, RRLLRL, RRLRRL RLLRRR, RLRRRR, RLLRRL LRRRRR, LRLRRR, LLLRRR LRLLLL, LRRLLL, LRLRLL

Table 9: The results of  $\mathrm{PPL}^2$ 

Model	Syntax	Lim.	Global $r \uparrow$	Local $r \uparrow$	L-pref. $\rightarrow$	Top3 langs.
Transformer LSTM SRN Word 5-gram Word 4-gram Word 3-gram	✓ ✓ ✓ ✓		$\begin{array}{c} \hline 11.1 \pm 4.3 \\ 9.2 \pm 14.7 \\ 16.1 \pm 9.4 \\ 5.3 \pm 1.0 \\ 6.3 \pm 1.0 \\ 8.3 \pm 0.7 \\ \hline \end{array}$	$\begin{array}{c} 16.3 \pm 6.4 \\ 26.4 \pm 7.4 \\ 38.3 \pm 3.0 \\ 16.3 \pm 1.7 \\ 15.7 \pm 1.6 \\ 16.8 \pm 1.0 \\ \end{array}$	$-2.3 \pm 11.3$ $-3.5 \pm 10.4$ $-4.8 \pm 1.6$ $-5.3 \pm 1.6$	LLLLL, LLRLLL, RLRLLL RLRLLL, RLLLLL, RRRRRR RLLLLL, RLRLLL, RLRRLL RRLRRR, RRRRRR, LRLRRR RRLRRR, RRRRRR, LRLRRR RRRRRR, RRLRRR, LRLRRR
Trans. PLM Trans. PLM LSTM PLM LSTM PLM SRN PLM SRN PLM	√ √ √	TD LC TD LC TD LC	$30.2 \pm 5.7$ $30.3 \pm 2.1$ $11.8 \pm 12.2$ $23.6 \pm 3.6$ $-5.7 \pm 8.3$ $10.2 \pm 4.9$	$\begin{array}{c} 29.9 \pm 9.1 \\ 42.6 \pm 1.1 \\ 36.9 \pm 7.3 \\ 40.3 \pm 2.5 \\ 8.6 \pm 7.8 \\ 27.3 \pm 10.5 \end{array}$	$\begin{array}{c} 33.0 \pm 2.3 \\ \text{-}27.0 \pm 10.5 \\ 0.2 \pm 5.5 \\ \text{-}53.6 \pm 7.4 \end{array}$	LLRRLL, LLRRRL, LLRLLL LLLLL, LLRLLL, LLRRLL LRRRRL, LRLRRL, LRRRRR RLLRRR, LLLLLL, LLLRLL RLRRRR, LRLRRR, RLLRRR RLRRLL, RLRRRR, RLLRLL
5-gram PLM 5-gram PLM 4-gram PLM 4-gram PLM 3-gram PLM 3-gram PLM	\ \ \ \ \ \ \ \ \ \ \ \ \ \ \ \ \ \ \	TD LC TD LC TD LC	$\begin{array}{c} 11.9 \pm 2.4 \\ 18.8 \pm 0.9 \\ 29.2 \pm 0.6 \\ 22.1 \pm 0.6 \\ 19.9 \pm 0.7 \\ 18.4 \pm 0.2 \end{array}$	$\begin{array}{c} 50.3 \pm 2.8 \\ 47.2 \pm 1.3 \\ 40.0 \pm 1.6 \\ 50.6 \pm 0.6 \\ 29.0 \pm 1.8 \\ 55.6 \pm 0.3 \end{array}$	$28.2 \pm 1.4$ $4.5 \pm 5.4$ $21.7 \pm 0.9$ $17.4 \pm 2.0$	RLLRRL, RLRRRL, RLLLLL LLLRLL, RLLRLL, RLRRLL LLRRRL, RLRRRL, LLRRRR RLLRLL, RLRRLL, LLLRLL RLLRRL, LLLRRL, RLLRRR RLLRRR, RLLRRL, RLRRR
RNNG RNNG SRNNG SRNNG LLaMA2 (7B)	<b>√</b>	TD LC TD LC		$6.0 \pm 14.5$ $25.1 \pm 13.4$ $10.7 \pm 7.8$ $23.6 \pm 13.0$ $15.5 \pm 2.5$	$-21.2 \pm 2.0$ $10.2 \pm 7.0$ $-40.2 \pm 8.5$	RLLRLL, RRRRLL, RRRLLL RRRRRL, RRLLRL, RRLRRL RLLRRR, RLRRR, RLLRRL LRRRRR, LRLRRR, LLLRRR LRLLLL, LRRLLL, LRLRLL

Table 10: The results of  $PPL^3$ 

Model	Syntax	Lim.	Global $r \uparrow$	Local $r \uparrow$	L-pref. $\rightarrow$	Top3 langs.
Transformer LSTM SRN	✓ ✓		$   \begin{array}{r}     \hline     12.6 \pm 4.3 \\     11.8 \pm 14.7 \\     16.7 \pm 9.4   \end{array} $	$   \begin{array}{c}     16.8 \pm 6.4 \\     27.2 \pm 7.4 \\     38.4 \pm 3.0   \end{array} $	$-0.4 \pm 11.3$	LLLLLL, LLRLLL, RLRLLL RLRLLL, RLLLLL, RRRRRR RLLLLL, RLRLLL, RLRRLL
Word 5-gram Word 4-gram Word 3-gram	<b>√ √ √</b>		$5.5 \pm 1.0$ $6.7 \pm 1.0$ $9.0 \pm 0.7$	$17.3 \pm 1.7$ $16.8 \pm 1.6$ $17.9 \pm 1.0$	$-7.0 \pm 1.6$	RRLRRR, RRRRRR, LRLRRR RRLRRR, RRRRRR, LRLRRR RRRRRR, RRLRRR, LRLRRR
Trans. PLM Trans. PLM LSTM PLM LSTM PLM SRN PLM SRN PLM	√ √ √	TD LC TD LC TD LC	$30.5 \pm 5.7$ $30.2 \pm 2.1$ $12.0 \pm 12.2$ $23.6 \pm 3.6$ $-5.3 \pm 8.3$ $9.1 \pm 4.9$	$\begin{array}{c} 29.4 \pm 9.1 \\ 42.2 \pm 1.1 \\ 37.1 \pm 7.3 \\ 40.4 \pm 2.5 \\ 8.8 \pm 7.8 \\ 27.6 \pm 10.5 \end{array}$	$\begin{array}{c} 36.2 \pm 2.3 \\ \text{-}27.2 \pm 10.5 \\ 0.7 \pm 5.5 \\ \text{-}53.8 \pm 7.4 \end{array}$	LLRRLL, LLRRRL, LLRLLL LLLLL, LLRLLL, LLRRLL LRRRRL, LRLRRL, LRRRRR RLLRRR, LLLLLL, LLLRLL RLRRRR, LRLRRR, RLLRRR RLRRLL, RLRRRR, RLLRLL
5-gram PLM 5-gram PLM 4-gram PLM 4-gram PLM 3-gram PLM 3-gram PLM	\ \ \ \	TD LC TD LC TD LC	$\begin{array}{c} 11.8 \pm 2.4 \\ 18.4 \pm 0.9 \\ 29.2 \pm 0.6 \\ 21.5 \pm 0.6 \\ 19.9 \pm 0.7 \\ 17.8 \pm 0.2 \end{array}$	$\begin{array}{c} 50.5 \pm 2.8 \\ 46.9 \pm 1.3 \\ 40.0 \pm 1.6 \\ 50.5 \pm 0.6 \\ 29.0 \pm 1.8 \\ 55.7 \pm 0.3 \end{array}$	$29.1 \pm 1.4$ $4.3 \pm 5.4$ $22.5 \pm 0.9$ $17.2 \pm 2.0$	RLLRRL, RLRRRL, RLLLLL LLLRLL, RLLRLL, RLRRLL LLRRRL, RLRRRL, LLRRRR RLLRLL, RLRRLL, LLLRLL RLLRRL, LLLRRL, RLLRRR RLLRRR, RLLRRL, RLRRR
RNNG RNNG SRNNG SRNNG	<b>√</b>	TD LC TD LC	$1.8 \pm 9.3$	$\begin{array}{c} 6.0 \pm 14.5 \\ 25.1 \pm 13.4 \\ 10.7 \pm 7.8 \\ 23.8 \pm 13.0 \end{array}$	$-21.1 \pm 2.0$ $10.1 \pm 7.0$	RLLRLL, RRRRLL, RRRLLL RRRRRL, RRLLRL, RRLRRL RLLRRR, RLRRRR, RLLRRL LRRRRR, LRLRRR, LLLRRR
LLaMA2 (7B)			$6.8 \pm 31.0$	$15.4\pm2.5$	$-4.5 \pm 31.0$	LRLLLL, LRRLLL, LRLRLL

Table 11: The results of  $\log PPL$ 

Probability	Production rule	Relevant parameter
1	$ROOT \rightarrow S$	
1/2	$S \rightarrow NP\_Subj\_S VP\_S$	$s^{\mathbf{S}}$
	$S \rightarrow NP\_Subj\_P VP\_P$	$s^{\mathbf{S}}$
	$VP\_S \rightarrow VP\_Past\_S$ $VP\_S \rightarrow VP\_Pres\_S$	
	$VI_S \rightarrow VI_IISS_S$ $VP_S \rightarrow VP_Comp_S$	
1/3	$VP\_P \rightarrow VP\_Past\_P$	
	$VP\_P \rightarrow VP\_Pres\_P$ $VP\_P \rightarrow VP\_Comp\_P$	
	$VP\_P \rightarrow VP\_Comp\_P$ $VP\_Comp\_S \rightarrow VP\_Comp\_Pres\_S$	
1/2	$VP\_Comp\_S \rightarrow VP\_Comp\_Past\_S$	
	$VP\_Comp\_P \rightarrow VP\_Comp\_Pres\_P$	
	$VP\_Comp\_P \rightarrow VP\_Comp\_Past\_P$ $VP\_Past\_S \rightarrow IVerb\_Past\_S$	
	VP_Past_S → NP_Obj TVerb_Past_S	$_{s}$ VP
	$VP\_Pres\_S \rightarrow IVerb\_Pres\_S$	
	$VP\_Pres\_S \rightarrow NP\_Obj\ TVerb\_Pres\_S$	$_{s}$ VP
	$VP\_Past\_P \rightarrow IVerb\_Past\_P$	$_{S}$ VP
	$VP\_Past\_P \rightarrow NP\_Obj\ TVerb\_Past\_P$ $VP\_Pres\_P \rightarrow IVerb\_Pres\_P$	8
	VP_Pres_P → NP_Obj TVerb_Pres_P	$_{S}$ VP
	VP Comp Pres $S \rightarrow S$ Comp Verb Comp Pres $S$	$_{s}$ VP
	$VP\_Comp\_Past\_S \rightarrow S\_Comp\ Verb\_Comp\_Past\_S$	$_{S}$ VP
	$VP\_Comp\_Pres\_P \rightarrow S\_Comp\ Verb\_Comp\_Pres\_P$	$_s$ VP
1	$VP\_Comp\_Past\_P \rightarrow S\_Comp\ Verb\_Comp\_Past\_P$	$_{S}$ VP
1	$S\_Comp \rightarrow S Comp$	$_{S}^{\mathbf{Comp}}$
	$NP\_Subj\_S \rightarrow NP\_S Subj$	sCase
	$NP_Subj_P \rightarrow NP_P Subj$	$_S^{ ext{Case}}$
	$NPObj \rightarrow NPS Obj$	SCase SCase
	$NP\_Obj \rightarrow NP\_P Obj$ $NP\_S \rightarrow Noun\_S$	scase
	$NP_S \rightarrow Adj Noun_S$	$_s$ NP
	$NP_S \rightarrow VP_S \text{ Rel Noun}_S$	$_{S}^{ m Rel}$
	$NP\_S \rightarrow Pronoun\_S$	
	$NP_S \rightarrow PP NP_S$	$s^{\mathbf{PP}}$
	$NP_P \rightarrow Noun_P$	$s^{\mathbf{NP}}$
	$NP_P \rightarrow Adj Noun_P$	$_{S}^{Rel}$
	$NP_P \rightarrow VP_P Rel Noun_P$ $NP_P \rightarrow Pronoun_P$	8
	$NP P \rightarrow PP NP P$	$s^{PP}$
	$NP_P \to NP_S \overline{C}C NP_S$	
	$NP_P \rightarrow NP_P CC NP_P$ $NP_P \rightarrow NP_P CC NP_S$	
	$NP_P \rightarrow NP_S CC NP_P$	
	$PP \rightarrow NP\_S$ Prep	$s^{PP}$
1/2	$PP \rightarrow NP\_P Prep$	$_{s}^{PP}$
	$Adj \rightarrow Adj CC Adj$	
	TVerb_Past_S $\rightarrow$ TVerb_Past_S CC TVerb_Past_S TVerb_Pres_S $\rightarrow$ TVerb_Pres_S CC TVerb_Pres_S	
	IVerb_Past_S → IVerb_Past_S CC IVerb_Past_S	
	IVerb_Pres_S → IVerb_Pres_S CC IVerb_Pres_S	
	TVerb_Past_P → TVerb_Past_P CC TVerb_Past_P TVerb_Pres_P → TVerb_Pres_P CC TVerb_Pres_P	
	$IVerb\_Past\_P \rightarrow IVerb\_Past\_P \ CC \ IVerb\_Past\_P$	
1/566	$IVerb\_Pres\_P \rightarrow IVerb\_Pres\_P \ CC \ IVerb\_Pres\_P$	
1	$Verb\_Comp\_Past\_S \rightarrow word \sim Dict[Verb\_Comp\_Past\_S] \# 22 \text{ types}$	
1	Verb_Comp_Past_P $\rightarrow$ word $\sim$ Dict[Verb_Comp_Past_P] # 22 types	
	IVerb Past $S \rightarrow \text{word} \sim \text{Dict}[\text{IVerb Past } S] \# 113 \text{ types}$ IVerb Past $P \rightarrow \text{word} \sim \text{Dict}[\text{IVerb Past } P] \# 113 \text{ types}$	
	IVerb_Past_P $\rightarrow$ word $\sim$ Dict[IVerb_Past_P] # 113 types TVerb_Past_S $\rightarrow$ word $\sim$ Dict[TVerb_Past_S] # 113 types	
565/566	$TVerb\_Past\_P \rightarrow word \sim Dict[TVerb\_Past\_P] # 113 types$	
1	Verb_Comp_Pres_S $\rightarrow$ word $\sim$ Dict[Verb_Comp_Pres_S] # 22 types	
1 565/566	Verb_Comp_Pres_P $\rightarrow$ word $\sim$ Dict[Verb_Comp_Pres_P] #22 types IVerb_Pres_S $\rightarrow$ word $\sim$ Dict[IVerb_Pres_S] #113 types	
565/566	IVerb Pres P $\rightarrow$ word $\sim$ Dict[IVerb Pres P] # 113 types	
565/566	TVerb_Pres_S $\rightarrow$ word $\sim$ Dict[TVerb_Pres_S] # 113 types	
363/566 1	TVerb_Pres_P $\rightarrow$ word $\sim$ Dict[TVerb_Pres_P] # 113 types Noun_S $\rightarrow$ word $\sim$ Dict[Noun_S] # 162 types	
	Noun_S $\rightarrow$ word $\sim$ Dict[Noun_S] # 162 types Noun_P $\rightarrow$ word $\sim$ Dict[Noun_P] # 162 types	
1	Pronoun_S $\rightarrow$ word $\sim$ Dict[Pronoun_S] #5 types	
	Pronoun_P → word ~ Dict[Pronoun_P] #2 types	
	Adj $\rightarrow$ word $\sim$ Dict[Adj] #42 types Prep $\rightarrow$ word $\sim$ Dict[Prep] #4 types	
1	$CC \rightarrow da$	
1	ee / uu	
1	$Comp \rightarrow sa$	
1 1		

Table 12: The base grammar we used to create artificial language data. The relevant switch in the third column overwrites the linearization order in the corresponding rule. The lexical items are randomly sampled from the pseudoword dictionary.

Fairseq model	share-decoder-input-output-embed embed_dim ffn_embed_dim layers heads dropout attention_dropout #params.	True 128 512 2 0.3 0.1 462K
Optimizer	algorithm learning rates betas weight decay clip norm	AdamW 5e-4 (0.9, 0.98) 0.01 0.0
Learning rate scheduler	type warmup updates warmup init learning rate	inverse_sqrt 400 1e-7
Training	batch size sample-break-mode epochs	512 tokens none 10
	(a) Transformer.	
Fairseq model	share-decoder-input-output-embed embed_dim hiden_size layers dropout #params.	True 128 512 2 0.1 3,547K
Optimizer	algorithm learning rates betas weight decay clip norm	AdamW 5e-4 (0.9, 0.98) 0.01 0.0
Learning rate scheduler	type warmup updates warmup init learning rate	inverse_sqrt 400 1e-7
Training	batch size sample-break-mode epochs	512 tokens none 10
	(b) LSTM.	
Fairseq model	share-decoder-input-output-embed embed_dim hiden_size layers dropout #params.	True 64 64 2 0.1 49K
Optimizer	algorithm learning rates betas weight decay clip norm	AdamW 5e-4 (0.9, 0.98) 0.01 0.0
Learning rate scheduler	type warmup updates warmup init learning rate	inverse_sqrt 400 1e-7
Training	batch size sample-break-mode epochs	512 tokens none 10

(c) SRN.

Table 13: Hyperparameters of standard LMs and PLMs

model	composition recurrence embed_dim hiden_size layers dropout #params.	BiLSTM LSTM 256 256 250 2 0.3 2,440K
Optimizer	algorithm learning rates betas max grad norm	Adam 1e-3 (0.9, 0.98) 5.0
Training	batch size sample-break-mode epochs	2,048 tokens none 10
Inference	beam size word beam size shift size	100 10 1
	(a) RNNG.	
model	composition recurrence embed_dim hiden_size layers dropout #params.	Simple RNN Simple RNN 64 64 2 0.3 68K
Optimizer	algorithm learning rates betas max grad norm	Adam 1e-3 (0.9, 0.98) 5.0
Training	batch size sample-break-mode epochs	2,048 tokens none 10
Inference	beam size word beam size shift size	100 10 1

(b) SRNNG.

Table 14: Hyperparameters of RNNGs

21