# DiLA: Enhancing LLM Tool Learning with Differential Logic Layer

Yu Zhang $^1$  Hui-Ling Zhan $^2$  Zehua Pei $^1$  Yingzhao Lian $^2$  Lihao Yin $^2$  Mingxuan Yuan $^2$  Bei Yu $^1$ 

<sup>1</sup>The Chinese University of Hong Kong <sup>2</sup>Noah's Ark Lab, Huawei

### **Abstract**

Considering the challenges faced by large language models (LLMs) in logical reasoning and planning, prior efforts have sought to augment LLMs with access to external solvers. While progress has been made on simple reasoning problems, solving classical constraint satisfaction problems, such as the Boolean Satisfiability Problem (SAT) and Graph Coloring Problem (GCP), remains difficult for off-theshelf solvers due to their intricate expressions and exponential search spaces. In this paper, we propose a novel differential logic layer-aided language modeling (DiLA) approach, where logical constraints are integrated into the forward and backward passes of a network layer, to provide another option for LLM tool learning. In DiLA, LLM aims to transform the language description to logic constraints and identify initial solutions of the highest quality, while the differential logic layer focuses on iteratively refining the LLM-prompted solution. Leveraging the logic layer as a bridge, DiLA enhances the logical reasoning ability of LLMs on a range of reasoning problems encoded by Boolean variables, guaranteeing the efficiency and correctness of the solution process. We evaluate the performance of DiLA on two classic reasoning problems and empirically demonstrate its consistent outperformance against existing prompt-based and solver-aided approaches.

# 1 Introduction

Recently, a significant research thrust has been on leveraging large language models (LLMs) for reasoning and planning, with numerous efforts aimed at augmenting their reasoning capabilities. These endeavors include text-based temporal reasoning Xiong et al. (2024), logic feedback-enhanced alignment methods Nguyen et al. (2023), and prompt-based methods such as the chain of thoughts Wang et al. (2023a) or a simple directive like "Let's think step by step" Lightman et al. (2023). Despite the strides made by LLMs in achieving human-like reasoning abilities, they still encounter challenges when confronted with complex plannings Valmeekam et al. (2022). Occasionally, LLMs exhibit unfaithful reasoning, leading to derived conclusions that do not consistently follow the previously generated reasoning chain in practical applications Pan et al. (2023).

To this end, recent works have begun to augment LLMs with access to external solvers, i.e., utilize LLMs to first parse natural language logical questions into symbolic representations and subsequently employ external solvers to generate answers based on these representations. To enhance parsing accuracy, LoGiPT Feng et al. (2023) has been proposed to directly emulate the reasoning processes and mitigate the parsing errors by learning to strict adherence to solver syntax and grammar. It is fine-tuned on a constructed instruction-tuning dataset derived from revealing and refining the invisible reasoning process of deductive solvers. An alternative approach for improving reasoning capabilities involves SATLM, a new satisfiability-aided modeling approach Ye X (2023), in which an LLM is used to generate a declarative task specification with few-shot prompting and offload the actual reasoning task to an off-the-shelf theorem prover, i.e., Z3 solver De Moura and Bjørner (2008). This method has demonstrated superiority over program-aided Language Models Gao et al. (2023) by achieving a 23% improvement on the GSM arithmetic reasoning dataset, establishing a new state-of-the-art.

Despite their impressive performance on various benchmark tests, SATLM Ye X (2023) and its solveraugmented successors can not deal with reasoning and planning problems in practical scenarios. Particularly, these real problems often state a set of premises and complex constraints and require a Preprint. Under review.

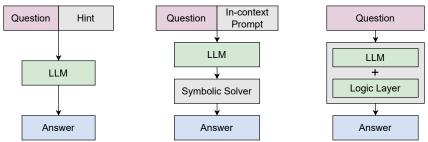


Figure 1: Illustration of COT (left), solver-aided approach (middle), and our logic layer-aided Language Modeling approach (right).

sophisticated search process to find the optimal solution, which is still challenging even for modern solvers. More specifically, even the state-of-the-art symbolic solvers, such as Z3De Moura and Bjørner (2008) and KissatBiere and Fleury (2022), encounter significant bottlenecks when addressing formal verification problems such as electronic circuit verification involving tree/cyclic circuit structuresShi et al. (2023) and job-shop scheduling problems Li et al. (2022) with complex graph connections. For instance, the Kissat solver requires days or even weeks to process a vanilla circuit verification problem with arithmetic circuit modules including multipliers or multiply-add circuits, yet fails to produce a solution. This highlights the limitations of solver-augmented LLM approaches which solely rely on symbolic solvers to tackle logical reasoning problems in reality.

In this paper, we propose DiLA, a novel tool-learning approach for Large Language Models, designed to enhance their logical reasoning capabilities through the integration of an additional logic layer. Unlike existing methods that either rely on in-context prompting for step-by-step reasoning (see Figure 1(left)) or entirely offload reasoning to external solvers (see Figure 1(middle)), our approach offers a third option: enhancing LLMs' reasoning ability by incorporating a differential logic layer (see Figure 1(right)). Specifically, DiLA leverages the LLM to parse and comprehend the problem description, generate an initial solution based on its language understanding, and then iteratively refine this solution through forward and backward passes of a network layer—the differential logic layer—which embeds first-order logic constraints into its architecture. In this way, DiLA overcomes the limitations of traditional solvers by directly performing reasoning within the framework of layer-augmented LLMs. Our contributions are summarized as follows:

- We introduce a novel tool-learning approach for LLMs, DiLA, which synergistically integrates a differential logic layer into LLMs, effectively bridging the gap between natural language understanding and symbolic reasoning capabilities.
- Leveraging SAT encoding as a bridge, DiLA successfully translates natural language reasoning problems into satisfiability problems, enabling it to tackle a range of constraint satisfaction problems, such as Boolean satisfiability and graph coloring.
- Compared to other solver-aided LLM approaches, DiLA pioneers a novel strategy that
  differentiates symbolic problems and iteratively searches for solutions through forward
  and backward propagation of a network layer, thereby circumventing the limitations of
  off-the-shelf solvers.

We evaluate the performance of our approach on two classical reasoning problems: Boolean satisfiability and graph coloring. Our analysis yields two key findings: firstly, on simple artificial problem instances, DiLA boosts the inference accuracy of LLMs to 100% and consistently outperforms solver-aided approaches with improved runtime. Secondly, for real-world problems that current solvers struggle with, DiLA showcases robustness and remarkable efficiency in handling these complex test cases, thereby opening up opportunities for further real-world applications.

## 2 Motivation

This paper explores the potential of language understanding and logical reasoning capabilities in LLMs. Traditionally, the prevailing approaches have either relied solely on LLMs for step-by-step reasoning Wang et al. (2023a); Zhou et al. (2022) or offloaded reasoning tasks to off-the-shelf solvers Feng et al. (2023); Ye X (2023). However, we propose a third approach, as these two extremes either underutilize or over-rely on LLMs during reasoning. Specifically, DiLA leverages the powerful understanding abilities of LLMs to extract logical formulas and generate possible solutions. By utilizing LLMs, such as GPT-4, as a solution generation engine, we can produce an initial solution based on input semantic constraints, laying the groundwork for further refinement.

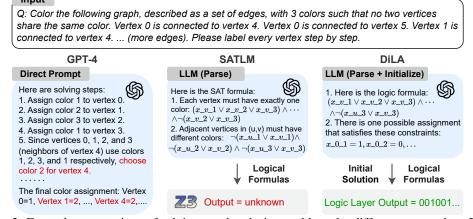


Figure 2: Exemplar comparison of solving graph coloring problems by different approaches. Direct prompt by GPT-4 makes errors when generating the color assignment step by step; SATLM based on the Z3 solver cannot solve parsed constraints and outputs unknown (both errors are highlighted in red). In contrast, DiLA can generate the correct answer by combining the strengths of LLMs and the differential logic layer.

The second motivation for this research stems from an analysis of current solver applications in real-world scenarios, characterized by two distinctive features: (1) The large scale of reasoning problems in reality, leading to rapid degradation in the performance of heuristic-based solvers due to the exponential expansion of the search space; (2) The formidable challenge presented by the complex structure of logic formulas, often requiring weeks or even months to resolve using current solvers. Both characteristics significantly limit the effectiveness of a solver-augmented LLM in the domain of logic reasoning.

Consequently, our objective is to identify a synergistic approach that combines the strengths of LLMs and a differential logic layer, thereby circumventing the limitations of traditional solvers. This approach leverages the LLM's capacity to comprehend logical formulas while concurrently utilizing the logic layer's refinement abilities to achieve accurate solutions. Figure 2 illustrates a comparison between COT, SATLM, and our proposed DiLA. The LLM alone may introduce logical flaws during step-by-step inference, such as assigning the same color to vertex 1 and vertex 4 despite their edge connection, and SATLM may struggle with complex reasoning problems due to its backbone solver's limitations. In contrast, DiLA produces accurate answers through the collaboration of the LLM and the differential logic layer. Specifically, DiLA first uses the LLM to parse a natural language input into logic constraints and generate an initial solution based on its semantic understanding, then employs the differential logic layer to refine this initial solution.

## 3 Overview

In this section, we present DiLA, which augments LLM with the ability of logical reasoning by incorporating a differential logic layer. More specifically, DiLA addresses the challenge of using LLMs to tackle canonical reasoning tasks expressed in natural language, such as the Graph Coloring problem and Boolean Satisfiability problem. These tasks typically involve presenting a set of premises and constraints, prompting questions that necessitate intricate deductive reasoning over the provided inputs, which remains a formidable challenge even for contemporary LLMs Valmeekam et al. (2022). Notably, the Satisfiability (SAT) problem can serve as a versatile intermediate step for solving a broad range of constraint satisfaction problems, provided they can be expressed using Boolean variables. Specifically, problem instances from NP-complete domains, such as Graph Coloring and Set Cover, can be seamlessly encoded into SAT problem specifications, thereby allowing for efficient solutions via SAT algorithms Stechly et al. (2024); Liu et al. (2023). Therefore, we harness SAT encoding as a general bridge to tackle these constraint satisfaction problems in practical settings.

At a high level, given the natural language description of a collection of facts  $\phi$  (such as propositions or constraints) about some variables V, the LLM is prompted with a question Q related to these variables. The ultimate goal of the reasoning task is to determine an answer to Q, which essentially entails identifying the assignment for the variable of interest that satisfies all the input constraints  $\phi$ .

The general procedure for solving natural language reasoning tasks with DiLA can be conceptualized in three distinct steps: parsing, initialization, and refinement. Given a natural language input that describes both the propositional constraints  $\phi$  and the question Q, we first parse this input into a SAT

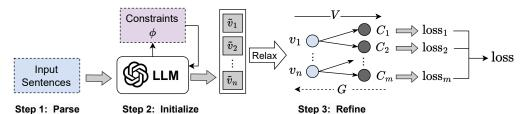


Figure 3: The overall flow of DiLA. Starting from a problem in natural language, in *Step 1*, the LLM parses it into a SAT problem specification which consists of a set of logical formulas. Then in *Step 2*, the backbone LLM tries to output an initial solution based on its language understanding. In *Step 3*, the relaxed variables and extracted constraints are offloaded to a differential logic layer, checking the constraint satisfiability, and updating the solution until until all constraints are met. Here, the solid arrow indicates the forward pass, while the dashed arrow represents the backward pass.

specification using LLMs, thereby obtaining a formal description of the constraints and variables. Next, we leverage the LLM's natural language understanding to generate an initial variable assignment. Since this initial solution may only partially satisfy the propositional constraints, DiLA iteratively refines it through a differential logic layer that encodes all of the logical formulas, ultimately yielding a more accurate solution. Figure 3 illustrates the overall flow of our proposed DiLA.

# 4 Differenial Logic Layer-Aided Language Models

#### 4.1 Problem Formulator and Initialization

Intuitively, LLMs may struggle with directly solving complex reasoning problems. However, they have demonstrated a notable ability to comprehend textual inputs and translate them into formal programs, such as mathematical equations He-Yueya et al. (2023) or satisfiability modulos Ye X (2023). Therefore, we leverage this transformation capability of LLMs to formulate problems into Boolean formulas. Specifically, given a problem description in natural language, DiLA prompts an LLM with detailed instructions to generate the SAT specification, which includes a set of premises and constraints. Typically, the SAT specification here involves conjunctive normal forms (CNFs), denoted as  $\phi(v_1,\ldots,v_n)$ , which is a conjunction of clauses (constraints) C. Formally, rules are written in the conjunctive form of clauses  $C_1 \wedge C_2 \cdots \wedge C_m$ , which each  $C_j$  is a constraint. The total rule is satisfied if and only if all of the clauses  $C_1, C_2, \ldots, C_m$  are simultaneously True. Each clause represents a disjunction of literals, where a literal is either a propositional variable  $v_i$  or its complement  $\neg v_i$ , for example,  $v_1 \vee \neg v_2$ . In other words, if at least one literal in a clause is True, this clause would also be True. Variables can be assigned logic values, either 1 or -1, representing True or False, respectively  $v_i$ . See Appendix A for more details on the SAT specification.

Aside from problem formulation, leveraging an LLM can be a valuable strategy to generate an initial solution. We observe that, after generating the SAT specification, we can prompt LLMs, like GPT-4 Achiam et al. (2023) or Llama-3 Meta (2024), to produce a potential solution or a set of possible solutions. This can be achieved by framing the problem as a natural language query, such as "What is the logical solution based on the premises?" or "Can you provide a possible answer from these given constraints?" (see Appendix B for more details). The LLM's response can then serve as a starting point for further refinement and validation, allowing us to build upon its output and iteratively improve the solution through logical analysis and reasoning. By harnessing the LLM's ability to understand semantic constraints, we can tap into its potential to facilitate the initial solution-finding process and accelerate solving progress towards a well-reasoned answer.

#### **4.2** From SAT to Differential MaxSAT Formulations

In fact, SAT is very efficient at expressing constraint satisfaction problems in that many of the standard NP-complete problems, like graph coloring, can be straightforwardly formulated and efficiently solved as SAT problems Buss and Nordström (2021); Liu et al. (2023). Traditionally, a SAT solver, such as Z3 and Kissat, is leveraged to determine a satisfying assignment for the given constraint formula  $\phi$ . Contemporary SAT solvers are founded on the Conflict-Driven-Clause-Learning (CDCL) algorithm, which excels in its ability to learn from conflicts and use that conflict knowledge to prune the branch-and-bound search space more effectively. However, existing CDCL-based SAT solvers still suffer

<sup>&</sup>lt;sup>1</sup>In other works, they may claim the logic value of each literal is 0 or 1. It should be noted that the two claims are equal under simple mathematical transformations.

from exponential searching space and are unable to correct errors through a learning-from- mistakes system, resulting in an infinite loop in solving complex SAT problems Shi et al. (2023).

In this study, when an NL reasoning problem is fed into DiLA, our goal is to determine its solution that can satisfy all logical constraints. To achieve this, we might incorporate a solver as an additional logic reasoner for the LLM, as in SATLM Ye X (2023) or LOGIC-LM Pan et al. (2023). However, the exponential search complexity inherent in heuristic-based SAT solvers poses a significant challenge, limiting their effectiveness when dealing with complex real-world problems. Therefore, a key issue is how to design an efficient solver surrogate that can both be seamlessly integrated into LLMs and efficiently address logical reasoning problems.

The maximum satisfiability (MaxSAT) problem serves as the optimization counterpart to the SAT problem, aiming to maximize the number of satisfied clauses. Indeed, if a solution to the MaxSAT problem can satisfy all the clauses, the variable assignment can be used to constitute a valid solution for the original SAT problem. In the case of the SAT problem, each CNF is associated with a set of clauses (constraints), and each clause is defined on a subset of variables, signifying the variables' simultaneous legal assignments. Formally, each CNF  $\phi(v_1,\ldots,v_n)$  comprises n binary variables, with each  $v_i \in \{1,-1\}$  ( $i \in 1,2,\ldots,n$ ) representing a boolean variable. Let's introduce the coefficient  $c_j \in \{-1,0,1\}^m$ , where  $c_{ij}$  denotes the sign of  $v_i$  in clause  $j \in 1,2,\ldots,m$ . Consequently, we can establish a clause matrix  $C \in \{1,-1,0\}^{m \times n}$ , where each element  $c_{ij}$  in C signifies the sign of variable  $\tilde{v}_i$  in clause j. Therefore, each SAT instance can be translated into a corresponding MaxSAT problem, wherein V represents the logical "or" symbol,

$$\max_{\tilde{\mathbf{v}} \in \{-1,1\}^n} \sum_{i=1}^m \bigvee_{i=1}^n \mathbf{1}\{c_{ij}\tilde{v}_i > 0\}.$$
 (1)

We further formulate Equation (1) in its minimization, or unsatisfiability, equilibrium as

$$\min_{\tilde{\mathbf{v}} \in \{-1,1\}^n} \sum_{i=1}^m \bigwedge_{i=1}^n \mathbf{1}\{c_{ij}\tilde{v}_i < 0\},\tag{2}$$

where  $\bigwedge$  is the logical "and" symbol. Indeed, the objective value in Equation (2) is 0 if and only if a satisfiable solution can be found. Our goal is to establish a continuous upper bound, referred to as the "loss", for each clause to quantify its level of unsatisfiability. In essence, the loss takes an upper bound if the clause is unsatisfied, and by minimizing this loss, we can strive to push it closer to satisfaction. To make a purely quadratic loss function as in Wang and Kolter (2019), we introduce  $v_0 = 1$  and  $s_{0j} = -1$  in Equation (2). Therefore, the minimization problem in Equation (2) can be solved by transforming into a quadratic loss function as:

$$\mathcal{L}_{j} = \frac{\left(\sum_{i=0}^{n} c_{ij} \tilde{v}_{i}\right)^{2} - (m_{j} - 1)^{2}}{4m_{j}}, \quad \mathcal{L} = \sum_{j=1}^{m} \mathcal{L}_{j},$$
(3)

where  $\mathcal{L}_j$  is the loss value of j-th clause,  $\mathcal{L}$  is the loss value of all clauses, and  $m_j$  is the number of literals in clause j, e.g., 3 for the Max3SAT problem. The loss function in Equation (3) is essentially a quadratic loss that takes the upper bound when no literal in clause j is satisfied. In other words, it captures the extent of unsatisfiability for a given clause by penalizing solutions that fail to satisfy any of its literals. Specifically, for any value of  $m_j$ , it can be easily verified that this quantity is equal to +1 if no literal is satisfied, and 0 or less if at least one literal is True.

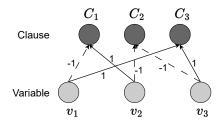
Now, the MaxSAT solving is equivalent to finding an assignment vector  $\tilde{v} \in \{-1,1\}^n$  that minimizes loss in Equation (3). By relaxing each discrete variable  $\tilde{v}_i$  to a continuous variable  $v_i \in \mathbb{R}$ , the quadratic loss function becomes

$$\mathcal{L}_j = \frac{\|\mathbf{V}c_j\|^2 - (m_j - 1)^2}{4m_j},\tag{4}$$

which is essentially a convex minimization problem. Therefore, leveraging gradient descent to solve this minimization problem, the gradient computation involves differentiating the loss function in Equation (4) with respect to  $v_i$ . Define this gradient as  $g_i$ , we have

$$\boldsymbol{g}_i = \boldsymbol{V} \boldsymbol{S}^{\top} \boldsymbol{s}_i - \|\boldsymbol{s}_i\|^2 \boldsymbol{v}_i, \tag{5}$$

where  $S = [c_0, c_1, \dots, c_n] \mathrm{diag}(1/\sqrt{4m_j}) \in \mathbb{R}^{m \times (n+1)}$  and  $s_i \in \mathbb{R}^{(n+1)}$  is the i-th vector in S.



 $\phi := (\neg v_1 \lor v_2) \land (\neg v_2 \lor \neg v_3) \land (v_1 \lor v_3)$ 

Figure 4: Examplar illustration of VCG.

# Algorithm 1 The forward pass of logic layer

**Input:** Solution  $v^k \in \mathbb{R}^n$  at k-th epoch.

**Output:**  $y^k$ , final solution  $v^*$ .

1: 
$$\tilde{\boldsymbol{v}}^k \leftarrow [\boldsymbol{v}_i^k > 0 : i = 1, \dots, n];$$

2: 
$$\phi' \leftarrow \phi(\tilde{v}_1^k, \dots, \tilde{v}_n^k);$$

3: **if** 
$$\phi'$$
 is satisfiable **then**

4: 
$$y^k \leftarrow \text{True};$$

5: 
$$oldsymbol{v}^* \leftarrow ilde{oldsymbol{v}}^k$$

7:  $y^k \leftarrow \text{False}$ 

8: end if

## 4.3 Differential Logic Layer

We envision the logic layer being used primarily at the top of LLMs, embedding logical formulas  $\phi$  produced by the backbone LLM, taking LLM-initialized variable assignments as inputs, and producing outputs that are consistent with  $\phi$ . Specifically, we draw an analogy between the fully connected (FC) layer and the variable-clause graph (VCG), as depicted in Section 4.2, where the weight for positive literals in the clause is 1 (solid arrow) and negative literals in the clause is -1 (dashed arrow). Specifically, we map each variable to an input neuron in an FC layer, each clause to an output neuron, and the coefficients to the weights in the linear transformation with a zero bias vector. While this analogy holds, there are two crucial differences between traditional FC layers and our proposed logic layer. Firstly, the differential logic layer has no unknown parameters, whereas FC layers require data-driven training to learn their weights. Secondly, each clause in the logic layer is only partially connected to variables, in contrast to fully connected layers, where all input neurons are connected to all output neurons.

Supposing that the current solution of MaxSAT in Equation (1) is given as  $\phi' = \phi(v_1, v_2, \dots, v_n)$ , and it is easy to check whether this solution, i.e., variable assignment, can satisfy the original SAT problem  $\phi$ , which is essentially the *forward pass* of our logic layer. A trivial case is that if all the clauses (i.e., constraints) are satisfied by the assignments  $\mathcal{C}(v_1, v_2, \dots, v_n)$ , then these assignments constitute a valid solution for the original SAT problem  $\phi$ . In most scenarios where  $\phi'$  satisfies only a subset of the clauses, we define the unsatisfied clauses as  $\bar{\phi}'$ , a subset of all clauses, and denote the indices of the variables involved in  $\bar{\phi}'$  as  $\bar{I}$ . Intuitively, the variables in  $\bar{I}$  are likely to be the source of conflicts, so we select the variable with the largest absolute gradient from the candidate set  $\bar{I}$  and update its value during the backward pass, thereby pushing  $\phi'$  towards satisfying more constraints. We now elaborate on the forward and backward pass of our proposed logic layer, providing a detailed explanation of its operation.

Forward Pass. The forward pass algorithm is outlined in Algorithm 1. In the forward pass, the inputs consist of relaxed variable assignment at k-th iteration. Subsequently, the layer transforms these inputs by extracting the sign of the variables, thereby casting them to Boolean values. The layer then assesses the satisfiability of  $\phi'$  (line2). If the current variable assignment satisfies  $\phi'$ , the logic layer outputs  $y^k$  as True, indicating that  $\phi$  is satisfied and a feasible solution for the given CNF has been identified. Conversely, if  $\phi$  cannot be satisfied, the logic layer outputs  $y^k$  as False, prompting the initiation of the backward pass to update the variable assignment.

**Backward Pass**. The backward pass is responsible for computing the gradients of the layer inputs and derives updates to variables that steer towards satisfying the constraints  $\phi$ . A crucial aspect of the backward pass is identifying the input variables that contribute most to the unsatisfiability of the constraint formulas. It is well-established that variables in  $\bar{I}$  form the unsatisfiable subset and are, therefore, more likely to be sources of conflict. Conversely, variables not present in  $\bar{I}$  can have their gradients set to zero, as their absence in the conflict clauses provides no evidence regarding the correctness or incorrectness of their values. Inspired by the stochastic local search (SLS) algorithm, commonly used in constraint satisfaction problems Chu et al. (2023), we select the variable with the largest absolute gradient from the candidate set  $\bar{I}$  and update its value at each iteration. However, our logic layer diverges from SLS in that it employs a "differential" variable selection mechanism during backpropagation, whereas SLS relies on meta-heuristics.

Algorithm 2 illustrates our backward pass. The backward pass begins by initializing the gradient to zero for all variables (line 1). If  $y^k$  is false, indicating the presence of unsatisfied clauses, we

obtain the set of variables  $\bar{I}$  that are present in the falsified clauses  $\bar{\phi}'$ . Once we have obtained the candidate set  $\bar{I}$  (line 5), we proceed to select the best variable from this set based on its gradient. Specifically, we compute the gradient as in Equation (5) for each variable in the candidate set (line 7). Then, the logic layer selects a variable and updates its value based on two situations: (1) If there exists a variable with a non-zero gradient (i.e.,  $g_i \neq 0$ ), the variable with the largest absolute  $g_i$  would be selected (line 10); (2) If there is no variable satisfying the above condition, indicating that the search is stuck in a local optimum, we randomly select a variable from a falsified clause (line 12) and artificially assigns a gradient that would change its sign after gradient descent (line 13). This criterion guides the updates towards satisfying more clauses at each iteration, as selecting the variable with the largest absolute gradient pushes the loss quantity to decrease in the steepest direction. The forward and backward propagation iterates until the logic layer finds a satisfying assignment or exceeds the maximum time limit.

# 5 Experiments

#### 5.1 Setup

Tasks: We conduct experiments on two fundamental reasoning tasks: the Boolean Satisfiability problem and the Graph Coloring problem. For Boolean Satisfiability problems, we utilize open-source benchmark instances <sup>2</sup> with 20 to 250 variables, focusing on finding variable assignments that satisfy all constraints. Notably, we do not consider the unsatisfiable cases as finding unsatisfied certificates is a distinct problem. For Graph Coloring problems, we randomly generated 100 3-coloring instances with vertices counts ranging from 10 to 200, following the approach in Stechly et al. (2024) (see Appendix C for details), aiming to color graph vertices so that no two adjacent vertices share the same color. Furthermore, we also incorporate several complex SAT cases in SAT Competition 2023<sup>3</sup> and open-source graph coloring problems with large number of edges<sup>4</sup> to illustrate the robustness of our proposed DiLA. These instances originate from practical industrial problems and frequently pose challenges for modern SAT solvers. Notably, current solvers often enter into an infinite loop when handling these test cases due to their complex structure, requiring a prohibitively long time to solve.

# Algorithm 2 The backward pass of logic layer

**Input:**  $v^k \in \mathbb{R}^n$  from forward pass,  $y^k$  from forward pass, learning rate  $\lambda$ .

**Output:** Gradient  $g^k$  of  $v^k$ , updated assignment  $v^{k+1}$ .

```
1: \boldsymbol{g}^k \leftarrow 0;
  2: if y^k is False then
             \tilde{\boldsymbol{v}}^k \leftarrow [\boldsymbol{v}_i^k > 0 : i = 1, \dots, n];
              \phi' \leftarrow \phi(\tilde{v}_1^k, \dots, \tilde{v}_n^k); \\ \bar{I} \leftarrow \{i \in [1, n] | v_i \in \bar{\phi'}\};
               for i \in \bar{I} do
               g_i \leftarrow \partial_{\boldsymbol{v}_i^k} \mathcal{L};
end for
if \exists g_i \neq 0 then
g_i^k \leftarrow \arg \max_{i \in \bar{I}} \|g_i\|
  7:
  8:
  9:
10:
               v_i := a random variable in a falsified clause; g_i^k := \mathrm{sign}(v_i); end if
11:
12:
13:
14:
15: end if
16: Update \boldsymbol{v}^{k+1} \leftarrow \boldsymbol{v}^k - \lambda \boldsymbol{g}^k;
```

**Baselines:** We conducted a comparative analysis between DiLA and three baselines, including the prompt-based methods with GPT-4 Achiam et al. (2023) and Llama-3 (Llama-3-70B-Instruct) Meta (2024), and the solver-augmented method, SATLM Ye X (2023). In particular, SATLM Ye X (2023) employs an LLM to parse problem specifications and offloads the logical reasoning task to the Z3 solver De Moura and Bjørner (2008), which serves as the state-of-the-art logic reasoning methods.

**Setup:** We implement a prototype of our proposed DiLA using Pytorch Paszke et al. (2019), leveraging GPT-4 as the backbone LLM model. Notably, the logic layer within DiLA has no training parameters and can adapt to various problem types expressed in Boolean variables. We employ the Adam optimizer Kingma and Ba (2014) with a learning rate of  $2 \times 10^{-1}$  in DiLA, facilitating the effective updating of selected variables. Furthermore, we use a temperature of 0.75 for Llama-3 and a higher temperature of 0.9 for GPT-4, consistent with the SATLM approach. We set a time limit of 10,000 seconds for both the solvers and the logic layer.

<sup>&</sup>lt;sup>2</sup>https://www.cs.ubc.ca/~hoos/SATLIB/benchm.html

<sup>&</sup>lt;sup>3</sup>https://satcompetition.github.io/2023/

<sup>&</sup>lt;sup>4</sup>https://www.cs.ubc.ca/~hoos/SATLIB/Benchmarks/SAT/DIMACS/GCP/descr.html

#### 5.2 Main Results

Table 1: Accuracy and runtime (s) of COT, including GPT-4 and Llama-3, SATLM, and DiLA on simple Boolean Satisfiability and 3-Coloring datasets.

Problem	Number of	GPT-4	GPT-4   Llama-3   SATLM   Di		SATLM		LΑ
	Variables	Acc.(%)	Acc.(%)	Acc.(%)	Time(s)	Acc.(%)	Time(s)
SAT	20	10	10	100	0.05	100	0.01
	50	5	0	100	0.12	100	0.01
	100	0	0	100	0.17	100	0.03
	200	0	0	100	0.99	100	0.04
	250	0	0	100	5.24	100	0.08
Graph Coloring	10	20	25	100	0.05	100	0.01
	50	5	10	100	0.19	100	0.02
	100	0	0	100	0.58	100	0.04
	150	0	0	100	2.64	100	0.15
	200	0	0	100	5.70	100	0.24

We report the accuracy of DiLA and the three baselines in Table 1. Accuracy is evaluated based on whether the LLM can output a correct answer that satisfies all constraints. We evaluate LLMs over 100 instances in each domain, with 20 test cases for each scenario. In addition to accuracy, we also report the solving runtime for SATLM and DiLA, both of which leverage GPT-4 as a backbone LLM to perform language understanding. Analysis of Table 1 reveals that both solver-augmented SATLM and logic layer-aided DiLA achieve 100% accuracy when handling SAT problems with up to 250 variables and 3-coloring problems with up to 200 nodes. In contrast, standalone LLMs, including GPT-4 and Llama-3, cannot handle reasoning problems with over 100 variables with COT prompting. More importantly, for all test instances, DiLA exhibits faster performance than SATLM, especially for relatively large cases with over 200 variables. The runtime speedup can be up to 65.5× when dealing with SAT problems with 250 variables and 23.8× when tackling 3-coloring problems with 200 nodes. Overall, both the solver-augmented LLM and our proposed DiLA can successfully address these simple artificial test cases, with the runtime speedup highlighting the efficiency of DiLA in logic reasoning.

#### **5.3** Robustness of Reasoning

Compared with SATLM Ye X (2023) and LOGIC-LM Pan et al. (2023), which rely on an off-the-shelf solver for reasoning, DiLA sidesteps the limitations of the solvers themselves, such as high computational costs when dealing with complex formulas. In practice, there are intricate cases where even state-of-the-art SAT solvers struggle, sometimes taking weeks to solve. These challenging instances often involve Boolean satisfiability formulas with complex structures and graph coloring problems with considerable edge connections. For our evaluation, we leverage the state-of-the-art SMT solver, Z3 De Moura and Bjørner (2008), and the widely-used SAT solver, Kissat Biere and Fleury (2022), as baselines, and test on some hard test cases derived from real-world problems.

The experimental results are shown in Table 2, revealing several key observations. First, DiLA successfully solves these challenging cases within a reasonable runtime, whereas both Z3 and Kissat fail to produce valid results within the time limit. As indicated in Table 2, these difficult constraint satisfaction instances typically exhibit large clause-to-variable (CV) ratios (m/n). For example, the test case "rbsat" consists of only 1150 variables, but the total number of clauses amounts to 84,314, resulting in an extremely high CV ratio of 73.32. This suggests that there is likely only one viable solution for these problems. If a traditional solver's initial search path deviates significantly from the correct path, the CDCL framework's inability to rectify errors through a learning-from-mistakes system can lead to an endless loop. In contrast, our proposed DiLA, initialized by LLMs and guided by differentiation of the loss function, enables us to first reach a partially satisfied solution and then progressively update it using an efficient searching strategy, rather than completely failing if stuck.

Second, the initial solution generated by backbone LLMs can serve as an excellent starting point. For example, in the SAT case "SCPC", after analyzing all constraints, the backbone LLM provides an initial solution with an unusual all-false variable assignment. We discovered that over 99% of the final satisfying variable assignments should indeed be set to 0, indicating that a significant proportion of variables require no further updates. Meanwhile, even though the parsed graph coloring problem may have a large number of variables, e.g., 250\*29, the actual number of nodes is only 250, with just one of each 29 variables being True. The backbone LLM in DiLA understands this rule and provides an initial solution that closely resembles the final feasible solution. In contrast, traditional solvers rely on random initialization and need to explore all possible assignments for each variable before

Table 2: Runtime (s) of Z3, Kissat, and our DiLA on solving hard reasoning problems.

Problem	Test case	#Variables	#Clauses	Z3	Kissat	DiLA
SAT	rbsat	1150	84314	>10,000	>10,000	98.76
	sgen3	260	884	>10,000	>10,000	11.83
	Schur	756	28445	>10,000	>10,000	23.81
	SCPC	900	41714	>10,000	>10,000	0.23
Graph Coloring	g125.17	125*17	68397	>10,000	>10,000	29.57
	g125.18	125*18	72413	>10,000	>10,000	31.14
	g250.15	250*15	237715	>10,000	>10,000	29.68
	g250.29	250*29	461872	>10,000	>10,000	30.07

reaching the final solution, resulting in exponential search spaces and reduced efficiency. In general, the evaluation results on real-world cases demonstrate the high efficiency of our proposed DiLA.

## 6 Related Works

**Logic Reasoning in LLMs.** Prior approaches to NL-based reasoning with LLMs can be broadly categorized into two groups. One is in-context learning approaches that design special prompts to elicit LLMs' step-by-step reasoning capabilities. Typical methods include chain-of-thought prompting Wang et al. (2023a) that generates a sequence of reasoning steps before the final answer and the least-to-most prompting Zhou et al. (2022) that breaks the problem down into simpler components that can be solved sequentially. Both the above approaches perform reasoning directly over natural language (NL), providing greater flexibility than symbolic-based reasoning. However, the intrinsic complexity and ambiguity of NL also bring undesired issues such as unfaithful reasoning and hallucinations. The other is tool-augmented approaches that only require LLMs to parse the problem specification out of the language description accurately and leverage off-the-shelf automated tools to derive the final answer. Recent works include SATLM Ye X (2023) and LOGIC-LM Pan et al. (2023), both of which describe the problem with symbolic language using LLMs and then offload the reasoning to external symbolic solvers. The tool-augmented approaches guarantee the correctness of the answer with respect to the parsed specification and avoid planning errors in the solving process. However, the performance of such tool-augmented methods highly relies on external tools and can not deal with many real problems due to the deficiency of backbone solvers.

**Neural Symbolic Reasoning.** Deep neural networks have made remarkable progress in various domains, but their ability to handle logical reasoning tasks remains uncertain. One potential approach is to encode logical constraints that are essential for certain inference tasks symbolically, making them available to the model either during training or inference. SATNet Wang et al. (2019), for instance, introduces a differentiable MaxSAT solver layer into its network architecture to learn the logical structure of problems through data-driven learning. Their approximation is based on a coordinate descent approach for solving the semidefinite program (SDP) relaxation of the MaxSAT problem. SATNet does not assume that the logical structure of the problem is given, and instead attempts to learn it. In the pursuit of neuro-symbolic learning, SMTLayer Wang et al. (2023b) incorporates a satisfiability modulo theories (SMT) solver into a DNN layer, thereby embedding problem-specific theories into DNN architectures through data-driven training. Compared to SATNet, SMTLayer demonstrates superior accuracy in logical reasoning tasks and a reduced need for training data. However, SMTLayer still requires a certain amount of training data and relies on off-theshelf SMT solvers for reasoning, making it unsuitable for industrial problem-solving. Similar to the aforementioned neuro-symbolic approach, DiLA also aims to encode logical constraints in the network layer, making them available to the model during forward and backward passes.

## 7 Conclusion

In this work, we introduce a pioneering method named differential logic layer-aided language modeling (DiLA). Starting with an NL reasoning problem, DiLA first uses an LLM to cast it into a SAT problem and generate a possible solution based on its language understanding, and then progressively refine this solution within a differential logic layer. In this way, we harness the potential of the language-understanding ability of LLMs and sidestep the limitations of off-the-shelf solvers. Extensive experiments on two reasoning tasks demonstrate the superior efficiency of our approach over state-of-the-art solver-augmented LLMs. Notably, DiLA demonstrates its robustness in dealing with challenging problem instances that SOTA solvers struggle with. The results suggest that DiLA achieves new state-of-the-art performance in symbolic logical reasoning tasks, paving the way for more applications of LLMs in practical reasoning settings.

## References

- Siheng Xiong, Ali Payani, Ramana Kompella, and Faramarz Fekri. Large language models can learn temporal reasoning. *arXiv preprint arXiv:2401.06853*, 2024.
- Ha-Thanh Nguyen, Wachara Fungwacharakorn, and Ken Satoh. Enhancing logical reasoning in large language models to facilitate legal applications. *arXiv preprint arXiv:2311.13095*, 2023.
- Hongru Wang, Rui Wang, Fei Mi, Zezhong Wang, Ruifeng Xu, and Kam-Fai Wong. Chain-of-thought prompting for responding to in-depth dialogue questions with llm. *arXiv preprint arXiv:2305.11792*, 2023a.
- Hunter Lightman, Vineet Kosaraju, Yura Burda, Harri Edwards, Bowen Baker, Teddy Lee, Jan Leike, John Schulman, Ilya Sutskever, and Karl Cobbe. Let's verify step by step. *arXiv preprint arXiv:2305.20050*, 2023.
- Karthik Valmeekam, Alberto Olmo, Sarath Sreedharan, and Subbarao Kambhampati. Large language models still can't plan (a benchmark for llms on planning and reasoning about change). *arXiv* preprint arXiv:2206.10498, 2022.
- Liangming Pan, Alon Albalak, Xinyi Wang, and William Yang Wang. Logic-lm: Empowering large language models with symbolic solvers for faithful logical reasoning. *arXiv preprint arXiv:2305.12295*, 2023.
- Jiazhan Feng, Ruochen Xu, Junheng Hao, Hiteshi Sharma, Yelong Shen, Dongyan Zhao, and Weizhu Chen. Language models can be logical solvers. *arXiv preprint arXiv:2311.06158*, 2023.
- Dillig I Ye X, Chen Q. Satlm: Satisfiability-aided language models using declarative prompting. Thirty-seventh Conference on Neural Information Processing Systems., 2023.
- Leonardo De Moura and Nikolaj Bjørner. Z3: An efficient smt solver. In *International conference* on Tools and Algorithms for the Construction and Analysis of Systems, pages 337–340. Springer, 2008.
- Luyu Gao, Aman Madaan, Shuyan Zhou, Uri Alon, Pengfei Liu, Yiming Yang, Jamie Callan, and Graham Neubig. Pal: Program-aided language models. In *International Conference on Machine Learning*, pages 10764–10799. PMLR, 2023.
- Armin Biere and Mathias Fleury. Gimsatul, IsaSAT and Kissat entering the SAT Competition 2022. In Tomas Balyo, Marijn Heule, Markus Iser, Matti Järvisalo, and Martin Suda, editors, *Proc. of SAT Competition 2022 Solver and Benchmark Descriptions*, volume B-2022-1 of *Department of Computer Science Series of Publications B*, pages 10–11. University of Helsinki, 2022.
- Zhengyuan Shi, Min Li, Yi Liu, Sadaf Khan, Junhua Huang, Hui-Ling Zhen, Mingxuan Yuan, and Qiang Xu. Satformer: Transformer-based unsat core learning. In 2023 IEEE/ACM International Conference on Computer Aided Design (ICCAD), pages 1–4. IEEE, 2023.
- Longkang Li, Xiaojin Fu, Hui-Ling Zhen, Mingxuan Yuan, Jun Wang, Jiawen Lu, Xialiang Tong, Jia Zeng, and Dirk Schnieders. Bilevel learning for large-scale flexible flow shop scheduling. *Computers & Industrial Engineering*, 168:108140, 2022.
- Denny Zhou, Nathanael Schärli, Le Hou, Jason Wei, Nathan Scales, Xuezhi Wang, Dale Schuurmans, Claire Cui, Olivier Bousquet, Quoc Le, et al. Least-to-most prompting enables complex reasoning in large language models. *arXiv preprint arXiv:2205.10625*, 2022.
- Kaya Stechly, Karthik Valmeekam, and Subbarao Kambhampati. On the self-verification limitations of large language models on reasoning and planning tasks. *arXiv preprint arXiv:2402.08115*, 2024.
- Hongduo Liu, Peiyu Liao, Mengchuan Zou, Bowen Pang, Xijun Li, Mingxuan Yuan, Tsung-Yi Ho, and Bei Yu. Layout decomposition via boolean satisfiability. In 2023 60th ACM/IEEE Design Automation Conference (DAC), pages 1–6. IEEE, 2023.
- Joy He-Yueya, Gabriel Poesia, Rose Wang, and Noah Goodman. Solving math word problems by combining language models with symbolic solvers. In *The 3rd Workshop on Mathematical Reasoning and AI at NeurIPS'23*, 2023.
- Josh Achiam, Steven Adler, Sandhini Agarwal, Lama Ahmad, Ilge Akkaya, Florencia Leoni Aleman, Diogo Almeida, Janko Altenschmidt, Sam Altman, Shyamal Anadkat, et al. Gpt-4 technical report. arXiv preprint arXiv:2303.08774, 2023.

- Meta. Introducing meta llama 3: The most capable openly available llm to date. https://ai.meta.com/blog/meta-llama-3/, 2024.
- Sam Buss and Jakob Nordström. Proof complexity and sat solving. *Handbook of Satisfiability*, 336: 233–350, 2021.
- Po-Wei Wang and J Zico Kolter. Low-rank semidefinite programming for the max2sat problem. In *Proceedings of the AAAI Conference on Artificial Intelligence*, volume 33, pages 1641–1649, 2019.
- Yi Chu, Shaowei Cai, and Chuan Luo. Nuwls: Improving local search for (weighted) partial maxsat by new weighting techniques. In *Proceedings of the AAAI Conference on Artificial Intelligence*, volume 37, pages 3915–3923, 2023.
- Adam Paszke, Sam Gross, Francisco Massa, Adam Lerer, James Bradbury, Gregory Chanan, Trevor Killeen, Zeming Lin, Natalia Gimelshein, Luca Antiga, et al. Pytorch: An imperative style, high-performance deep learning library. *Advances in neural information processing systems*, 32, 2019.
- Diederik P Kingma and Jimmy Ba. Adam: A method for stochastic optimization. *arXiv preprint arXiv:1412.6980*, 2014.
- Po-Wei Wang, Priya Donti, Bryan Wilder, and Zico Kolter. Satnet: Bridging deep learning and logical reasoning using a differentiable satisfiability solver. In *International Conference on Machine Learning*, pages 6545–6554. PMLR, 2019.
- Zifan Wang, Saranya Vijayakumar, Kaiji Lu, Vijay Ganesh, Somesh Jha, and Matt Fredrikson. Grounding neural inference with satisfiability modulo theories. *Thirty-seventh Conference on Neural Information Processing Systems*, 2023b.

# A Details of the SAT Specification

To better leverage the parametric knowledge that LLMs have acquired from pretraining on vast amounts of language data, our approach uses a SAT specification as a bridge to encode a range of semantic constraints. Specifically, it translates general reasoning problems into formal constraints with Boolean variables. Below, we provide a prompt example to convert a classical graph 3-coloring problem into its SAT specification.

Example prompt of logic formula generation

**Question:** Color the following graph with 3 colors such that no two vertices share the same color. Vertex 0 is connected to vertex 4. Vertex 0 is connected to vertex 5. Vertex 1 is connected to vertex 4. ··· Vertex 8 is connected to vertex 5. Vertex 9 is connected to vertex 4. Vertex 9 is connected to vertex 5. There are a total of 10 vertices. What is the SAT formulation for this graph coloring problem?

**LLM response**: The SAT (Satisfiability) formulation for the graph coloring problem involves encoding the problem as a Boolean satisfiability problem. Here's the SAT formulation for the graph coloring problem:

Variables:

For each vertex v and each color c (Red, Blue, Green), we introduce a Boolean variable x\_vc that represents whether vertex v is assigned color c.In this case, we have 10 vertices and 3 colors, so we introduce 30 Boolean variables: x\_0\_Red, x\_0\_Blue, x\_0\_Green,..., x\_9\_Red, x\_9\_Blue, x\_9\_Green.

Clauses:

We need to encode the following constraints: 1. Each vertex must have exactly one color: For each vertex v, we add a clause that ensures exactly one color is assigned:

```
(x\_v\_Red \lor x\_v\_Blue \lor x\_v\_Green) \land \neg (x\_v\_Red \lor x\_v\_Blue) \land \neg (x\_v\_Red \lor x\_v\_Green) \land \neg (x\_v\_Blue \lor x\_v\_Green)
```

This clause ensures that vertex v has at least one color (first part) and at most one color (second to fourth parts).

2. Adjacent vertices must have different colors: For each edge (u, v) in the graph, we add a clause that ensures the vertices have different colors:

```
\neg(x\_u\_Red \lor x\_v\_Red) \land \neg(x\_u\_Blue \lor x\_v\_Blue) \land \neg(x\_u\_Green \lor x\_v\_Green) This clause ensures that vertices u and v do not have the same color.
```

Complete SAT formulation:

The complete SAT formulation consists of the conjunction of all the clauses:

```
(x\_0\_Red \lor x\_0\_Blue \lor x\_0\_Green) \land \neg (x\_0\_Red \lor x\_0\_Blue) \land \neg (x\_0\_Red \lor x\_0\_Green) \land \neg (x\_0\_Blue \lor x\_0\_Green) \land (x\_0\_Blu
```

```
(x\_9\_Red \lor x\_9\_Blue \lor x\_9\_Green) \land \neg (x\_9\_Red \lor x\_9\_Blue) \land \neg (x\_9\_Red \lor x\_9\_Green) \land \neg (x\_9\_Blue \lor x\_9\_Green) \land (x\_9\_Blue \lor
```

$$\neg(x\_0\_Red \lor x\_4\_Red) \land \neg(x\_0\_Blue \lor x\_4\_Blue) \land \neg(x\_0\_Green \lor x\_4\_Green) \land \dots$$

$$\neg (x\_9\_Red \lor x\_5\_Red) \land \neg (x\_9\_Blue \lor x\_5\_Blue) \land \neg (x\_9\_Green \lor x\_5\_Green)$$

We can then leverage the transformed logic formula to construct the proposed logic layer. Specifically, for large graphs with many nodes and edges, we ask the LLM to generate Python code to help transform the natural language description into a SAT specification, ensuring the process is both quick and accurate.

# **Details of the Initialization**

After parsing logic formulas from the problem description, we can directly ask LLM to generate a possible solution according to its language understanding. The possible question prompt can be "What is the logical solution based on the premises?" or "Can you provide a valid answer from these given constraints?". Here we show a prompt example for a simple boolean satisfiability problem as follows.

Example prompt of initial solution generation

Question: Consider three Boolean variables: A, B, and C. The following constraints must be satisfied: 1. At least one of A or B is true; 2. At least one of B or C is true; 3. A and C cannot both be true; 4. B cannot be true if A is true. Can you analyze this Boolean satisfiability problem and give a valid answer?

**LLM response**: Let's break down the constraints:

- 1. At least one of A or B is true:  $A \vee B$ .
- 2. At least one of B or C is true:  $B \vee C$ .
- 3. A and C cannot both be true:  $\neg(A \land C) = \neg A \lor \neg C$ .
- 4. B cannot be true if A is true:  $\neg(A \land B) = \neg A \lor \neg B$ .

Therefore, the overall constraint formula would be  $(A \lor B) \land (B \lor C) \land (\neg A \lor \neg C) \land (\neg A \lor \neg B)$ . Now, let's analyze these constraints:

From constraint 4, we know that if A is true, B must be false. This means that if A is true, the only way to satisfy constraint 1 is to have B false and C true (since at least one of B or C must be true).

From constraint 3, we know that A and C cannot both be true. This means that if A is true, C must be false.

So, we have two possible scenarios:

Scenario 1: A is true. B is false, and C is false.

Scenario 2: A is false, B is true, and C is true.

Let's check if these scenarios satisfy all the constraints:

Scenario 1:

- 1. Constraint 1:  $A \vee B$  is true (A is true).
- 2. Constraint 2:  $B \vee C$  is false (both B and C are false), but this is okay because we can still satisfy it by making C true.
- 3. Constraint 3:  $\neg A \lor \neg C$  is true (A is true, C is false).
- 4. Constraint 4:  $\neg A \lor \neg B$  is true (A is true, B is false).

Scenario 2:

- 1. Constraint 1:  $A \vee B$  is true (B is true).
- 2. Constraint 2:  $B \vee C$  is true (B is true).
- 3. Constraint 3:  $\neg A \lor \neg C$  is true (A is false, C is true). 4. Constraint 4:  $\neg A \lor \neg B$  is true (A is false, B is true).

Both scenarios satisfy all the constraints. Therefore, the Boolean satisfiability problem has two valid solutions:

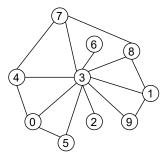
- 1. A = true, B = false, C = false
- 2. A = false, B = true, C = true

These are the two possible assignments of values to A, B, and C that satisfy all the constraints.

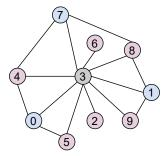
From this prompt response by the LLM, we have two key observations. First, the LLM can successfully understand semantic constraints, transform them into logical formulas, and perform logical reasoning. The possible solution, i.e., variable assignment, provided by the backbone LLM is reasonable and can satisfy some of the given constraints based on its language understanding. However, LLMs still make some mistakes when performing logical reasoning. For instance, in Scenario 1, the solution provided does not satisfy all constraints, despite the LLM's assertion that it does (as indicated by the words in red in the response). Therefore, it is necessary to design a powerful tool to check the validity of the given solution and further refine it until all constraints are satisfied.

# C Dataset Generation

Graph coloring benchmarks belong to the class of NP-complete problems with which exact heuristic-based solvers struggle. To test the effectiveness of our proposed DiLA, we built our dataset using GrinPy<sup>5</sup> for common graph operations. Once a successful candidate is found, it is compiled into the standard DIMACS format and appended with a comment containing its precalculated chromatic number. Specifically, before inputting to LLMs, we transform the graph connections in DIMACS format (e.g., 0 3) into natural language statements (e.g., Vertex 0 is connected to vertex 3.). For the experiments in Section 5.2, we generated 100 graph coloring instances with node counts ranging from 10 to 200 and edge counts from 30 to 480. Notably, all these artificial graphs can be successfully colored with 3 colors, providing an ideal and easily solvable setting. An example of one of the graphs with 10 nodes and 30 edges as well as its 3-coloring solution is shown in the following graph.



(a) Graph instance with 10 nodes



(b) Graph instance after coloring

We also list the semantic edge connections for this 3-coloring problem as follows. After explaining the edge connections given in DIMACS format, LLMs can directly interpret the pure numbers, such as "0 3", as edge connections, eliminating the need to generate long language sequences for large-scale problems.

Example description for edge connection
Vertex 0 is connected to vertex 3. Vertex 0 is connected to vertex 4.
Vertex 0 is connected to vertex 5. Vertex 1 is connected to vertex 3.
Vertex 1 is connected to vertex 8. Vertex 1 is connected to vertex 9.
Vertex 2 is connected to vertex 3. Vertex 3 is connected to vertex 0.
Vertex 3 is connected to vertex 1. Vertex 3 is connected to vertex 2.
Vertex 3 is connected to vertex 4. Vertex 3 is connected to vertex 5.
Vertex 3 is connected to vertex 6. Vertex 3 is connected to vertex 7.
Vertex 3 is connected to vertex 8. Vertex 3 is connected to vertex 9.
Vertex 4 is connected to vertex 0. Vertex 4 is connected to vertex 3.
Vertex 4 is connected to vertex 7. Vertex 5 is connected to vertex 0.
Vertex 5 is connected to vertex 3. Vertex 6 is connected to vertex 3.
Vertex 7 is connected to vertex 3. Vertex 7 is connected to vertex 4.
Vertex 7 is connected to vertex 8. Vertex 8 is connected to vertex 1.
Vertex 8 is connected to vertex 3. Vertex 8 is connected to vertex 7.
Vertex 9 is connected to vertex 1. Vertex 9 is connected to vertex 3.

<sup>&</sup>lt;sup>5</sup>https://pypi.org/project/grinpy/