Microstructures and Accuracy of Graph Recall by Large Language Models

Yanbang Wang¹ Hejie Cui² Jon Kleinberg¹

Abstract

Graphs data is crucial for many applications, and much of it exists in the relations described in textual format. As a result, being able to accurately recall and encode a graph described in earlier text is a basic yet pivotal ability that LLMs need to demonstrate if they are to perform reasoning tasks that involve graph-structured information. Human performance at graph recall has been studied by cognitive scientists for decades, and has been found to often exhibit certain structural patterns of bias that align with human handling of social relationships. To date, however, we know little about how LLMs behave in analogous graph recall tasks: do their recalled graphs also exhibit certain biased patterns, and if so, how do they compare with humans and affect other graph reasoning tasks? In this work, we perform the first systematical study of graph recall by LLMs, investigating the accuracy and biased microstructures (local structural patterns) in their recall. We find that LLMs not only underperform often in graph recall, but also tend to favor more triangles and alternating 2-paths. Moreover, we find that more advanced LLMs have a striking dependence on the domain that a real-world graph comes from — by yielding the best recall accuracy when the graph is narrated in a language style consistent with its original domain.

1. Introduction

Large Language models (LLMs) have achieved remarkable progress in recent years. In many applications, LLMs' success relies on appropriate handing of graph-structured information embedded in text. For example, to accurately answer questions pertaining to the characters in a story, it is crucial for an LLM to be able to recognize and analyze the social network of relations among these characters. In fact, graph-structured information are ubiquitous across many language-based applications, such as structured commonsense reasoning (Madaan et al., 2022), multi-agent communications (Andreas, 2022), multi-hop question answering (Creswell et al., 2022), and more. LLMs' graph reasoning ability has therefore become an active research topic.

Existing works on LLMs' graph reasoning ability have primarily been posited in the context of various graph tasks, from the most basic ones like node degree or cycle check (Wang et al., 2023b), to more challenging ones such as node/graph classification (Chen et al., 2024; Qian et al., 2023), graph layout (Di Bartolomeo et al., 2023), and linkbased recommendations (Wei et al., 2024).

But all of the tasks above rely on the premise that an LLM is able to start from the graph that is described in the text it is given. Thus, our key starting observation here is that all of these tasks rely on a pivotal (and perhaps seemingly trivial) ability of LLMs – to recall and encode a set of relations described in earlier text. In this paper, we consider a graph recall task which has been extensively studied in cognitive science, and which formalizes this basic goal (Brashears & Quintane, 2015; Simpson et al., 2011; Brashears et al., 2016; Brewer, 2000; Roth et al., 2021): a set of pairwise relationships is described in a simple narrative form to the experimental subject (human or LLM); then at a later point in the experiment, the subject is asked to recall and describe these relationships explicitly in the form of a graph.

The rationale for studying an LLM's graph recall is simple. If an LLM cannot even accurately recall the graph it is asked to reason upon, it will not be able to do well in any of the more advanced graph tasks surveyed above. Further, structural patterns in recall errors may propagate to (or even serve as the basis for) the behavior of LLMs in these more complex graph tasks. Therefore we consider it important to investigate LLMs' graph recall ability, a topic currently absent from the existing literature.

Meanwhile, the existing two decades of studies on human's graph recall ability provide another fascinating perspective to motivate our intended study. Cognitive scientists have found through substantial human experiments that, when memorizing a social network, humans extensively employ certain compression heuristics, such as triadic closure, near-

¹Department of Computer Science, Cornell University, Ithaca, United States ²Department of Computer Science, Emory University, Atlanta, United States. Correspondence to: Yanbang Wang <ywangdr@cs.cornell.edu>, Jon Kleinberg <kleinberg@cornell.edu>.

clique completion, and certain degree biases (Brashears & Quintane, 2015; Omodei et al., 2017), due to natural limits on cognitive capacity. Further studies have shown that a person's ability to accurately recall a social network, along with the microstructures (subgraph patterns, or "motifs") in their recalled network, not only has profound influence on many of their social decisions (Kilduff & Krackhardt, 2008; Burt et al., 1998), but also varies based on different styles of graph narrative (Simpson et al., 2011), as well as the sex of the person (Brashears et al., 2016; Ibarra, 1992). Therefore, it is insightful to compare LLM and human behaviors in these graph recall experiments, as LLMs become increasingly integrated into various social applications.

The human cognition studies not only motivate our intended study, but also establish a scientific foundation for our experimental designs. Some of the protocols employed by (Brashears & Quintane, 2015) are highly instructional, including: (1) memory clearance, where a classical word span test (Daneman & Carpenter, 1980) is conducted in between the presentation of the graph content and the query prompt; this serves as a distraction that helps mimic the delayed queries in many real-world applications; (2) analyzing microstructures in graph recall via Exponential Random Graph Model (EGRM), a probabilistic generalization to the motif methods in graph mining; (3) focusing on probability of the tokens in subject's response, rather than their presence; we replicate this through the "log_prob" parameter in GPT series or doing Monto Carlo sampling for Gemini. We will elaborate on these in the following sections.

We discuss more related work in Appendix B.

Our Work. We investigate the following questions.

First, we seek to uncover the microstructures (frequent patterns of errors) and accuracy in graphs recalled by LLMs, as manifested by experiments on real-world graph structures. We are also interested in how these results obtained with LLMs may compare head-to-head with humans.

Second, we want to understand what factors may affect an LLM's ability to do graph recall. Here our studies focus on three of the more interesting and subtle factors. Two of them are hinted by human cognition studies: sex (or activated sex roles) (Brashears et al., 2016), and strength of memory clearance (Brashears & Quintane, 2015); two others are suggested by a recent study (Fatemi et al., 2023) (which presented some surprising findings): narrative styles of graph encoding.

Third, we are interested in how LLM's graph recall affects their behaviors in some of their downstream task, such as link prediction? We consider this as our first step towards the long-term agenda to deeper understandings of the correlation between LLM's behaviors in graph recalls and various other graph reasoning tasks.

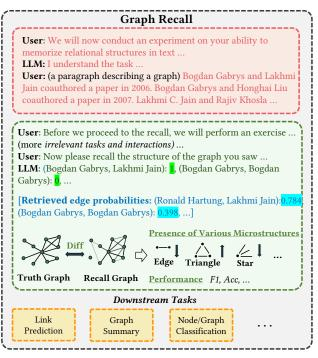


Figure 1: Graph recall is a simple task but also a crucial pivot for other graph reasoning tasks.

Contributions. Our work has the following contributions:

- 1. We propose graph recall as a simple yet fundamental task for understanding LLM's graph reasoning abilities, drawing its connection with the existing cognitive studies on human's graph recall ability.
- 2. We are the first to design and conduct systematical studies on the accuracy and biased microstructures of LLM's graph recall, and to compare the results with humans.
- 3. We present many important and interesting findings on LLM's behaviors in graph recall, which significantly helps deepen our understandings about LLM's graph reasoning ability.

Code and Data: See Appendix A.

2. Preliminaries

2.1. Graph Recall: from Humans to LLMs

Human's graph recall has been studied by many works in cognitive science. One of the most influential works is Brashear's study on microstructures of human's recall on social networks (Brashears & Quintane, 2015). In their experiment, each subject reads a short, artificial description of the relationships among a number of 15 people: "Henry is a member of the same club as Elizabeth. James sings in a choir with Anne ...". The subject is then asked to name who has interacted with whom in the experiment.

The graph recall test is a meaningful test for both humans and LLMs, though their experiment outcomes may need to be interpreted in a subtly different way. The graph recall test is meaningful for LLMs because we observe their performance to be far from perfect in the test. Compared with humans, however, LLMs may face different challenges. Human's bottleneck in this test is their limited brain capacity, while LLMs may have difficulty in always attending to the correct positions in distant earlier context (or in precisely encoding context into hidden states for RNN-based models).

2.2. Exponential Random Graph Model (ERGM)

The Exponential Random Graph Model (ERGM) (Robins et al., 2007) is introduced to characterize the statistical significance of the various microstructural patterns in the recalled graphs. ERGM is a special case of the exponential family, dedicated for modeling graph-structured data.

Formally, let \mathcal{G} be the probability space of all possible graphs over n nodes, and $G = (V, E, f) \in \mathcal{G}$ be a random (graph) variable, where V is the set of nodes, E is the set of edges in G, and $f : E \to [0, 1]$ is a edge probability function. Assuming independence between edges, the probability of G can be written as:

$$P(G) = \prod_{e \in E} f(e) \prod_{e \notin E} (1 - f(e))$$
(1)

A is a list of k predefined microstructural patterns in G. Fig.2's Step 6 shows k = 5 such patterns that we primarily investigate in this work, following (Brashears & Quintane, 2015). The conditional probability of observing G given the parameter vector θ of length k is defined to be

$$P(G|\theta) = \frac{\exp\{\sum_{i=1}^{k} \theta_i s_i(G)\}}{c_{\theta}} = \frac{\exp\{\theta^T \mathbf{s}(G)\}}{c_{\theta}} \quad (2)$$

where s(G) is the sufficient statistics of G, and each $s_i(G)$ is a count of the number of occurrences of A[i] in G; c_{θ} is the normalizing constant that only depends on θ .

We assume an uninformative prior for $\theta \sim [-10, 10]$. The posterior $P(\theta|G)$ can then be optimized via MAP under Bayesian framework. θ carries a concrete meaning, measuring strength of presence of the microstructural patterns we care about. A large θ_i means a strong presence of pattern A[i] in G.

2.3. Memory Clearance

The word span test (Daneman & Carpenter, 1980) is a standard method for measuring a human's working memory capacity. The test requires the subject to read a series of sentence sets out loud, and then recall the last word in each previous sentence in the current set. The number of sentences in each set gradually increases from two to seven, *i.e.* from three sets of two sentences to three sets of seven sentences. The test continues until the subject fails to recall the final words for two out of three sets of a given size. See Appendix F for the sentence sets we used.

Many cognition studies (Brashears & Quintane, 2015; Brashears et al., 2016; Brashears & Brashears, 2016; Brashears, 2013) have adopted this test as a module in their experiment to (1) serve as a "spoiler" that mimics the delayed query in real-world applications, and (2) clear the short-term memory of the subject, which allows researchers to better focus on relatively persistent patterns in memory structures.

3. Microstructures and Accuracy of Graph Recall by LLMs

Being able to correctly recall a graph described in earlier text is a fundamental ability for LLMs to perform graph reasoning. While graph recall may seem an easy task for the many high-performance LLMs nowadays, we found that their performance is far from perfect in reality.

This section presents our study on the performance and the microstructures of graph recall by some of the most popular LLMs. Our experimental protocols are introduced in Sec.3.1, followed by Sec.3.3 which presents head-tohead comparisons of LLMs and humans under (Brashears & Quintane, 2015)'s framework. Sec.3.2 substantiates the analysis by experiments on more diverse datasets.

3.1. Experimental Protocols and Datasets

Our protocols are visualized in Fig.2 and explained below.

LLMs Tested: GPT-3.5 (Brown et al., 2020), GPT-4 (Achiam et al., 2023), Gemini-Pro (Team et al., 2023). We also examined Llama 2 (13B) (Touvron et al., 2023), but they can rarely follow through on our instructions.

Step 1: Task Introduction. The LLM is informed that this is a graph recall test, and that the recall task may happen at a later time. It is also incentivized to yield its best performance. These components follow the ones used in (Brashears & Quintane, 2015) for human studies.

Step 2: Presenting Graph Vignette. A vignette in the term of social experiment is a short, descriptive story that encodes the central piece of information for soliciting the subject's response. Here, our vignette encodes the graph structures sampled from a certain application domain using a certain narrative style — see the dataset tab below for details.

Step 3: Memory Clearance. A standard word span test (Daneman & Carpenter, 1980) is conducted with the LLM. See Sec.2.3 for details. We use the same set of sentences as in (Brashears & Quintane, 2015).

Step 4: Prompting. We use zero-shot prompting with moderate formatting instructions for answers. This follows both Microstructures and Accuracy of Graph Recall by LLMs

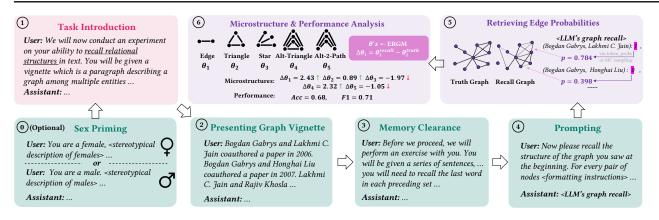


Figure 2: Experimental protocols for analyzing microstructures and accuracy of graph recall by LLMs.

(Brashears & Quintane, 2015)'s protocol and the finding in (Fatemi et al., 2023) that simple prompts are the best for simple tasks, which we also empirically observed.

Step 5: Retrieving Edge Probabilities. We are interested in both the existence and the probability of each edge (*i.e.* the f in ERGM) in graphs recalled by LLM – the latter lets us examine LLM's behavior at finer granularities. We use two tricks to retrieve edge probabilities from LLM's answers:

- For GPT series where we can directly access token probabilities through the ChatCompletion API, we instruct the model to output 1 for each edge it believes to exist, and 0 otherwise. Then, we retrieve and normalize the probabilities for tokens 0 and 1, using the latter as the edge probability.
- For Gemini-Pro whose token probabilities are not accessible via the API, we conduct Monte Carlo sampling for each potential edge (repeating the query for 100 times), and use the fraction of existence as the edge probability.

Note that the retrieved edge probabilities essentially constitute a probability graph.

Step 6: Microstructure Analysis & Performance Measurement. We use the ERGM introduced in Sec. 2.2 to model both the recalled graph and the ground truth, in order to reveal statistically significant structural patterns, or "microstructures" as termed by (Brashears & Quintane, 2015), in the recalled graphs. Specifically, for each microstructural pattern, we compute the gap between its estimated coefficient on the recalled graph against its estimated coefficient on the ground-truth graph. Steps 1 - 6 are repeated for 100 different graphs uniformly sampled from the same domain, so that we can further compute the confidence intervals.

Optional Step: Sex Priming. As a mini-study parallel to (Brashears et al., 2016), we further introduce an optional step to investigate LLM's graph recall may be affect when situated in roles of different sexes This step happens at beginning of the whole test, where a sex prime is fed to

the LLM as the system message. The sex prime asks the LLM to play the role of a female/male, along with some LLM-generated descriptions of female/male roles.

Datasets. We create five graph datasets from the following application domains.

- Co-authorship: DBLP (1995-2005) (Tang et al., 2008)
- Social network: Facebook (Leskovec & Mcauley, 2012)
- Geological network: CA road (Leskovec et al., 2009)
- Protein interactions: Reactome (Croft et al., 2010)
- Erdős–Rényi graph: as in (Fatemi et al., 2023)

Each dataset comprises of 100 graphs and their paired textual description in the domain's narrative language (Fig.2 presents a description example of the DBLP dataset). Graphs in the first four datasets are uniformly sampled as ego-network, with the central node removed so that no graph isomorphism gets excluded by the sampling scheme. Each graph has 5 to 30 nodes. The Erdős–Rényi graph are generated by uniformly sampling a p value from [0, 1].

3.2. Results and Analysis

Table 1 shows the results of microstructural patterns and performance of LLMs in our graph recall test¹. A positive (negative) value means the LLM is biased towards encouraging (depressing) the corresponding microstructural pattern in recalled graphs. We have the following findings.

LLMs underperform in the graph recall test. We start by examining the performance metrics on the right columns. None of the models are able to perform perfectly on any dataset — in fact not even close in most cases. This shows that the graph recall test is a meaningful task to investigate, with performance that has not yet saturated. The result also helps partially explain the poor performance of LLMs on many other graph tasks including node degree, edge count, and cycle check (Wang et al., 2023b; Fatemi et al., 2023).

LLMs may tend to forget, rather than hallucinate edges. The "edge" column shows an interesting result that LLMs

¹See full table in Appendix E.

Microstructures and Accuracy of Graph Recall by LLMs

			Microstructure			Perfor	mance	
Model / Dataset	Edge	Triangle	Star	Alt-Triangle	Alt-2-Path	Accuracy (%)	F1 (%)	
GPT-3.5								
Facebook	-3.70 ± 5.80	1.72 ± 1.34 ↑	-0.70 ± 3.00	-0.91 ± 2.25	3.31 ± 1.77 ↑	71.60 ± 4.07	72.34 ± 3.54	
CA Road	0.64 ± 0.91	7.31 ± 3.49 ↑	-3.46 ± 1.77 ↓	-1.47 ± 0.92 ↓	2.35 ± 1.29 ↑	95.52 ± 2.67	92.95 ± 2.95	
Reactome	-18.01 ± 6.22 ↓	-0.71 ± 4.62	4.96 ± 3.81 ↑	-6.32 ± 4.23 ↓	4.43 ± 4.93	53.68 ± 3.32	44.47 ± 6.19	
DBLP	-8.12 ± 3.25 ↓	1.17 ± 4.43	7.17 ± 2.44 ↑	-11.16 ± 4.35 ↓	5.77 ± 3.76 ↑	72.47 ± 3.61	65.08 ± 4.73	
Erdős–Rényi	-1.40 ± 5.01	9.57 ± 4.89 ↑	1.40 ± 2.71	-0.41 ± 4.19	3.36 ± 2.76 ↑	55.20 ± 3.32	49.49 ± 5.29	
GPT-4								
Facebook	-0.17 ± 0.50	0.05 ± 0.78	0.06 ± 0.21	-0.01 ± 0.26	0.01 ± 0.06	99.80 ± 0.11	99.75 ± 0.13	
CA Road	1.34 ± 1.62	6.07 ± 3.93 ↑	-3.09 ± 2.08 ↓	-1.27 ± 0.96 ↓	1.85 ± 0.91 ↑	98.11 ± 2.54	98.00 ± 2.74	
Reactome	-11.54 ± 5.82 ↓	0.82 ± 4.28	2.69 ± 2.87	-1.99 ± 2.03	-0.46 ± 2.14	77.04 ± 4.13	76.80 ± 4.59	
DBLP	-1.26 ± 2.56	-1.41 ± 3.26	-0.69 ± 3.74	1.71 ± 2.96	-1.59 ± 2.24	98.70 ± 0.74	97.88 ± 1.65	
Erdős–Rényi	-1.49 ± 4.15	1.95 ± 1.54 ↑	0.52 ± 2.79	-1.26 ± 1.66	-0.45 ± 0.76	60.34 ± 2.37	44.03 ± 5.20	
Gemini-Pro								
Facebook	-2.31 ± 1.26 ↓	-2.29 ± 2.99	1.50 ± 2.37	2.40 ± 1.37 ↑	0.67 ± 1.10	51.13 ± 2.58	34.56 ± 4.72	
CA Road	0.84 ± 1.68	2.02 ± 0.29 ↑	5.24 ± 0.27 ↑	0.89 ± 0.28 ↑	6.82 ± 0.62 ↑	44.69 ± 3.86	31.92 ± 4.83	
Reactome	-11.94 ± 4.65 ↓	1.27 ± 5.22	13.47 ± 4.70 ↑	3.32 ± 4.57	4.15 ± 4.01 ↑	54.09 ± 2.92	46.59 ± 5.90	
DBLP	-19.47 ± 3.30 ↓	-1.72 ± 3.45	11.24 ± 2.45 ↑	-11.08 ± 3.90 ↓	10.83 ± 4.53 ↑	46.33 ± 3.54	47.36 ± 4.55	
Erdős–Rényi	-2.86 ± 5.16	1.51 ± 5.04	-0.66 ± 3.95	0.59 ± 2.81	-0.70 ± 1.15	52.40 ± 4.41	22.27 ± 4.64	

Table 1: Microstructural patterns and performance of graph recall by LLMs on graphs sampled from various application domains; mean \pm ci_{95%} reported. A positive (negative) value means the LLM is biased towards encouraging (depressing) the corresponding microstructural pattern in recalled graphs. The patterns are visualized in the top-right corner in Fig.2.

generally recall fewer edges than the ground truth. This crucially tells us that LLM's bias in other microstructural patterns may more likely be the consequence of *selective forgetting*, rather than *hallucination*.

An LLM's microstructural bias is relatively robust. We observe that for each model, the colors in each column are relatively consistent rather than mixed. This means that an LLM may have have some relatively persistent bias in its microstructual patterns, which does not change significantly across different application domains. This is a positive indicator of the generalizability of our findings above.

3.3. LLMs Compared with Humans in Graph Recall

Brashears et al. reported experimental results of social network recall on a total of 301 humans (Brashears & Quintane, 2015). Here we report how we build upon this existing result to compare LLMs' and humans' behaviors in the social network recall test.

To stay aligned with Brashears' settings, we use their dataset which consists of two 15-node social networks: an "irreducible" one which does not contain cliques, and a "reducible" one which contains several cliques. We introduce more experiment details, including visualizations of the two social network, in Appendix C. The comparison results are shown in Table 2, and we have the following findings.

LLMs show consistent forgetting or hallucination patterns as humans. Interestingly, LLMs demonstrate very consistent patterns regarding "forgetting" or "hallucinating" on different microstructures. For example, both LLMs and humans tend to forget *edges* and *alt-triangles* while "hallucinating" *triangles* and *stars*. This interesting finding may reveal that LLMs have some information decoding and recall mechanisms similar to human memory.

LLMs tend to have weaker forgetting but stronger hallucinations than humans. Compared with humans, the graph recall ability of LLMs tends to have a weaker forgetting pattern (e.g., *edges* and *alt-triangles*), while on some prominently increasing microstructures (e.g., *triangle*), LLMs tend to demonstrate strong hallucinating patterns. These findings suggest that while LLMs may have a distinct advantage in retaining certain graph structures in their memory, they may struggle with accurately recalling, potentially limiting their ability to perform complex or critical graph tasks.

4. What Affects LLM's Graph Recall?

It is a natural question to ask about factors that can affect an LLM's performance in the graph recall task. Many existing works have investigated graph properties and prompting methods as two key variants affecting LLM's performance in graph reasoning tasks (Wang et al., 2023b; Chen et al., 2024). Here we focus on several interesting factors that are less explored but still play a crucial role in graph recall: narrative style, strength of memory clearance, and sex priming.

4.1. Narrative Style

Motivation. The effect of narrative styles on several graph reasoning abilities has been studied by (Fatemi et al., 2023) with artificially generated random graphs. Here however we will present an interesting finding on real-world graphs,

		Performance					
Model	Edge	Triangle	Star	Alt-Triangle	Alt-2-Path	Accuracy (%)	
"Irreducible"	" social network						
Humans	-3.19+-5.97	9.52+-1.23 ↑	2.31+-0.11 ↑	-3.39+-1.22 ↓	-1.71+-3.32	29.72	
GPT-3.5	-2.23+-2.79	5.40+-0.51 ↑	4.69+-2.09 ↑	-1.74+-0.87 ↓	-1.26+-1.39	31.51	
GPT-4	-5.36+-1.59↓	11.40+-3.07 ↑	3.40+-1.45 ↑	-3.39+-1.22 ↓	-0.96+-0.48 ↓	95.71	
Gemini-Pro	9.82+-0.28 ↑	7.63+-0.45 ↑	-0.46+-1.12 ↑	-2.88+-0.98 ↓	-0.47+-0.99	24.99	
"Reducible"	social network						
Humans	-9.41+-2.21 ↓	1.71+-0.51 ↑	-1.67+-0.03 ↓	*	4.34+-1.72 ↑	17.80	
GPT-3.5	-5.64+-1.56 ↓	-0.13+-5.71	-2.52+-16.43	-4.79+-14.96	1.91+-2.97	51.11	
GPT-4	-2.82+-2.51	-1.10+-0.86	-1.70+-0.97	-0.93+-0.64	0.47 ± 0.27	95.74	

-1.99 + -8.35

-0.44 + -4.37

Table 2: LLMs vs. Humans (Brashears & Quintane, 2015): microstructural patterns and performance of graph recall, conducted on the two social networks used in Brashears' paper. Numbers on the "humans" row were taken from Brashear's paper and postprocessed by us. * not reported in Brashear's paper.

concerned with cross-evaluating narrative styles and realworld application domains.

-3.25+-2.09 ↓

10.92+3.52 1

Gemini-Pro

The key idea is the following: it is known that graphs sampled from different domains have different distributions of topology, e.g. road networks are usually star-shaped, whereas social networks usually have more triangles due to the triadic closure. Meanwhile, each domain has its own style of narration: for describing road networks geographical locations and names are often used, while for describing social networks names and personal relationships are used more often. Our experiment thus far has always used for each dataset the matched narrative with its domain. Therefore, an interesting question is whether LLM would perform best in graph recall only if the narrative style of the graphs matches the domain.

To this end, we conduct cross-evaluation over the five different application domains and their corresponding narrative styles as listed in Sec.3.1. More concretely, for graphs from each domain, we describe it in five different ways, corresponding to the five different domains. The resulting performance is visualized as heatmaps in Fig.3 (a) - (c) 2 .

Result Analysis. The heatmaps of GPT-4 and GPT-3.5 support our conjecture: the diagonals (corresponding to a matching between narrative style and the domain of the data) tend to have higher performance. Such an effect seems to be more prominent with better-performing models.

We find this result striking, that the LLM should do better when the graph is described in the narrative language of the domain that it comes from. While it is an intuitively sensible conjecture that this might help, it is very interesting that this conjecture is borne out so clearly in the results.

Given this, it is natural to ask whether the result might be coming from the mechanics of the training; in particular, is it possible that the LLM is just reciting text from its training corpus, since the five datasets we use are all public on the Internet? We find this very unlikely, for a simple reason: while the structured graph data comes from the Internet, the narrative descriptions do not; they were generated by us from a simple template for purposes of this experiment.

38.82

0.03 + -0.39

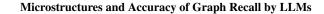
Since superficial explanations do not seem to explain the strength of the results, it becomes reasonable to suppose that the narrative style is indeed helping with the graph recall task. There are natural, if subtle, reasons why this may indeed be the case: since organically produced text describing road networks, for example, refers a different distribution over graph structures than organically produced text describing social networks, it is a plausible mechanism that recall is helped when the distributional properties in the text align with the distributional properties of the graph that the text describes. An implication is thus that LLMs, especially GPT-4, may have indeed formed a good understanding of the different distributions of graph structures from different domains, as otherwise they wouldn't be able to so consistently perform better when the narrative matches the data domain.

4.2. Strength of Memory Clearance

Motivation. Our next experiment contains memory clearance (word span test) which is a standard component in previous human graph recall tests. We use memory clearance both to align with these human tests and to mimic the real-world situation where an LLM may not be asked to work on the key data immediately after it receives them.

Since both GPT and Gemini are able to perform 100% correctly in the word span test, by design principle we always need to progress to the maximum set of seven sentences. This makes the memory clearance a significant source of noisy context between LLM's first sight of the graph and the final prompt of the recall question. Therefore, it is natural to wonder if the relatively poor performance of LLMs in this

²The full performance with different narratives on five datasets can be referred to in Appendix Section E.



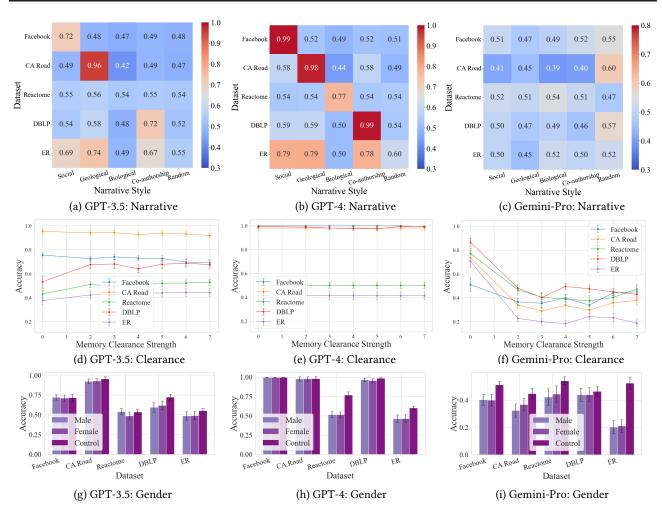


Figure 3: Different influence factors for graph recall of LLMs.

graph recall test could have resulted from too much noisy context. In this mini-study, we investigate how different strengths of memory clearance measured would affect the performance.

The strength of memory clearance can be naturally measured by the maximum number of sentences of which the subject proceeds to recite the final words. The number in the standard word span test ranges from 2 to 7, and 0 if the test is dropped. Therefore, we vary this number in our experiment and record the performance of each model on each dataset.

Result Analysis. The results are shown in Figure 3 (d) - (f), and we have the following findings.

Gemini-Pro is sensitive to small amount of noisy context, while GPT series are more robust. The trends are clear from the three line plots: Gemini-Pro's performance plunges in the first few clearance levels before it touches the bottom. GPT's performance, in contrast, remain more stable, or even increases at initial clearance levels. This indicates that many of our results for GPT models may still likely hold when there is no memory clearance, *i.e.* prompt is given immediately after relevant context – which is default setting of most previous studies.

LLM's performance is unsatisfying even when the question prompt is given immediately after relevant context. This is obvious from the line plots' intersections with y-axis, and perhaps a bit surprising to people who have primarily focused on using LLMs for more challenging graph tasks. The message here is clear: to improve LLM's ability to reason on graphs, we may need to first figure out how to help them better attend to the right edge before we seek to improve other more advanced aspects of reasoning.

4.3. Sex Priming

Motivation. (Brashears et al., 2016)'s found that females can more accurately recall their social networks than males, explaining that underrepresented groups tend to be more aware of their surroundings. We conjecture that this trend might also exist in the corpus on which LLMs are trained, and therefore wonder if LLMs perform better at graph recall

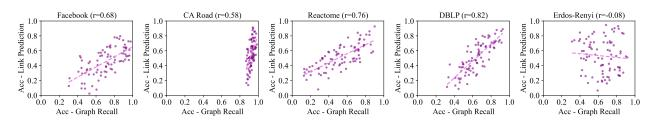


Figure 4: Correlation between performance in graph recall with link predictions by GPT-3.5.

Table 3: Correlation between LLM's graph recall and link prediction on different microstructures.

			Microstructure		
Dataset / Task	Edge	Triangle	Star	Alt-Triangle	Alt-2-Path
Facebook					
Graph Recall	-3.70+-5.80	1.72+-1.34 ↑	-0.70+-3.00	-0.91+-2.25 ↓	3.31+-1.77 ↑
Link Prediction	-1.01+-0.69 ↓	3.24+-1.05 ↑	-3.33+-7.39	1.21+-0.55 ↑	4.98+-3.01 ↑
CA Road					
Graph Recall	0.64+-0.91	7.31+-3.49 ↑	-3.46+-1.77 ↓	-1.47+-0.92 ↓	2.35+-1.29 ↑
Link Prediction	0.33+-0.58	5.10+-3.73 ↑	-7.00+-3.34↓	1.64+-0.50 ↑	2.86+-2.50 ↑
Reactome					
Graph Recall	18.01+-6.22 ↑	-0.71+-4.62	4.96+-3.81 ↑	-6.32+-4.23 ↓	4.43+-4.93
Link Prediction	-9.59+-3.00 ↓	7.71+-4.62 ↑	-4.99+-4.44 ↓	8.32+-2.10 ↑	4.54+-4.25 ↑
DBLP					
Graph Recall	-8.12+-3.25 ↓	1.17+-4.43	7.17+-2.44 ↑	-11.16+-4.35 ↓	5.77+-3.76 ↑
Link Prediction	-6.81+-5.44 ↓	6.11+-4.68 ↑	-2.85+-2.47 ↓	7.43+-4.04 ↑	2.83+-1.72 ↑
Erdős-Rényi					
Graph Recall	-1.40+-5.01	9.57+-4.89 ↑	1.40+-2.71	-0.41+-4.19	3.36+-2.76 ↑
Link Prediction	-2.51+-3.79	8.44+-4.26 ↑	-0.35+-2.27	7.59+-6.22 ↑	3.38+-2.55 ↑

when asked to play the role of a female.

Procedures. Aligned with (Brashears et al., 2016)'s design, we include at the beginning of the test a sex prime, which is a piece of text designed to elicit the test subject's awareness of their sex. (Brashears et al., 2016)'s sex prime is a short question that asks the subject's opinion on same-sex versus mixed-sex housing. However, this method fails with LLMs because they refuse to identify as having any pre-given sex. Instead, we send role-playing instructions to LLMs by stating their sex in the system message at the beginning of the chat. We further confirm the successful elicitation by asking what their sex is afterward. We compare the LLM's graph recall performance under male and female roles.

Result Analysis. The results are shown in Fig.3 (g) - (i). The error bars are 95% confidence intervals. The effect of sex roles appear to be insignificant in most cases, which negates our intial conject. In fact, LLMs underperform in both roles when compared with the control group, *i.e.* cross-referencing Table 1 "Accuracy" column.

5. Correlation between LLM's Graph Recall and Link Prediction

Motivation. How do microstructures and performance of LLM's graph recall affect its behavior in other graph reasoning tasks? In this mini-study, we conduct a correlation analysis of LLM's behavior in the label-free link prediction task, which is an important graph reasoning task for LLMs (Jin et al., 2023). We primarily experiment with

GPT-3.5 because its graph recall exhibits more significant microstructural patterns than GPT-4, and meanwhile have larger performance variation than Gemini-Pro.

Procedures. For each graph in the five datasets, we randomly remove 20% of their edges as missing edges. The LLM is then asked to predict those missing edges. Two types of correlation are studied. (1) Accuracy correlation: for each graph in the dataset, we evaluate the LLM's link prediction accuracy (x) and graph recall accuracy (y) then map these results onto a scatter plot. (2) Microstructural correlation: similar to Table 1 and 2, we evaluate and compare the microstructural coefficients of the predicted graph (in link prediction) and the recalled graph (in graph recall test), with the results shown in Table 3.

5.1. Result Analysis.

Figure 4 shows the scatter plots for accuracy correlation; Table 3 shows the results for microstructural correlation.

LLM's link prediction performance is well correlated with its graph recall performance on real-world graphs. This is clear from the scatter plot and r values. For Erdős–Rényi graphs, the correlation is close to zero, which is unsurprising though because the link prediction on random graphs cannot do better than random guess.

Different tasks may trigger behavior changes of LLMs that can be subtly revealed by their microstructural bias Table 3 shows that LLM's microstructural bias in both tasks tend to be positively correlated on triangles and alt-2-paths, and negatively correlated on alt-triangles. We do not have an intuitive explanation for this result. However, this result does indicate that different tasks can trigger certain interesting behavior changes of LLMs that can be subtly revealed by examining their microstructure patterns, which shows the meaningfulness of our study.

6. Conclusion

In this work, we propose graph recall as a simple yet fundamental task for understanding LLM's graph reasoning abilities. We design and conduct systematical studies on the accuracy and biased microstructures of LLM's graph recall, by creatively drawing its connection with the existing cognitive studies on humans. Future work may examine more varieties of microstructural patterns, and study how to improve LLM's graph recall by prompting or other methods.

Impact Statement

This paper presents work to understand LLMs' fundamental graph recall ability, which is the basis for other advanced graph tasks. Our work and experimental design are motivated by cognitive science research on human graph recall ability. The recall patterns in recall errors may help reveal LLMs' behavior in graph-related downstream applications. The main goal is to understand and better leverage LLMs to advance the field of Graph Machine Learning. We believe there are no ethical or societal concerns in the current work.

Acknowledgement

We thank Matt Brashears and Eric Quintane for their help in discussing their earlier work on network recall and its relation to the current project, as well as their help with data relevant to their work. Their generous assistance was a great benefit to our project. Our work here has been supported in part by a Microsoft grant for Accelerating Foundation Models Research, a Vannevar Bush Faculty Fellowship, AFOSR grant FA9550-19-1-0183, a Simons Collaboration grant, and a grant from the MacArthur Foundation."

References

- Achiam, J., Adler, S., Agarwal, S., Ahmad, L., Akkaya, I., Aleman, F. L., Almeida, D., Altenschmidt, J., Altman, S., Anadkat, S., et al. Gpt-4 technical report. *arXiv preprint arXiv:2303.08774*, 2023.
- Andreas, J. Language models as agent models. In Findings of the Association for Computational Linguistics: EMNLP 2022, pp. 5769–5779, 2022.
- Besta, M., Blach, N., Kubicek, A., Gerstenberger, R., Gianinazzi, L., Gajda, J., Lehmann, T., Podstawski, M., Niewiadomski, H., Nyczyk, P., and Hoefler, T. Graph of thoughts: Solving elaborate problems with large language models. In AAAI, 2024.
- Brashears, M. E. Humans use compression heuristics to improve the recall of social networks. *Scientific reports*, 3(1):1513, 2013.
- Brashears, M. E. and Brashears, L. A. The enemy of my friend is easy to remember: Balance as a compression heuristic. In *Advances in group processes*, volume 33, pp. 1–31. Emerald Group Publishing Limited, 2016.
- Brashears, M. E. and Quintane, E. The microstructures of network recall: How social networks are encoded and represented in human memory. *Social Networks*, 41:113– 126, 2015.
- Brashears, M. E., Hoagland, E., and Quintane, E. Sex

and network recall accuracy. *Social Networks*, 44:74–84, 2016.

- Brewer, D. D. Forgetting in the recall-based elicitation of personal and social networks. *Social networks*, 22(1): 29–43, 2000.
- Brown, T., Mann, B., Ryder, N., Subbiah, M., Kaplan, J. D., Dhariwal, P., Neelakantan, A., Shyam, P., Sastry, G., Askell, A., et al. Language models are few-shot learners. *Advances in neural information processing systems*, 33: 1877–1901, 2020.
- Burt, R. S., Jannotta, J. E., and Mahoney, J. T. Personality correlates of structural holes. *Social networks*, 20(1): 63–87, 1998.
- Chen, Z., Mao, H., Wen, H., Han, H., Jin, W., Zhang, H., Liu, H., and Tang, J. Label-free node classification on graphs with large language models (llms). *ICLR*, 2024.
- Creswell, A., Shanahan, M., and Higgins, I. Selectioninference: Exploiting large language models for interpretable logical reasoning. In *The Eleventh International Conference on Learning Representations*, 2022.
- Croft, D., O'kelly, G., Wu, G., Haw, R., Gillespie, M., Matthews, L., Caudy, M., Garapati, P., Gopinath, G., Jassal, B., et al. Reactome: a database of reactions, pathways and biological processes. *Nucleic acids research*, 39(suppl_1):D691–D697, 2010.
- Daneman, M. and Carpenter, P. A. Individual differences in working memory and reading. *Journal of verbal learning* and verbal behavior, 19(4):450–466, 1980.
- Di Bartolomeo, S., Severi, G., Schetinger, V., and Dunne, C. Ask and you shall receive (a graph drawing): Testing chatgpt's potential to apply graph layout algorithms. In *Proc. EuroVis Conference on Visualization*, 2023.
- Fatemi, B., Halcrow, J., and Perozzi, B. Talk like a graph: Encoding graphs for large language models. *arXiv* preprint arXiv:2310.04560, 2023.
- He, X., Bresson, X., Laurent, T., and Hooi, B. Explanations as features: Llm-based features for text-attributed graphs. 2024.
- Ibarra, H. Homophily and differential returns: Sex differences in network structure and access in an advertising firm. *Administrative science quarterly*, pp. 422–447, 1992.
- Jiang, J., Zhou, K., Dong, Z., Ye, K., Zhao, X., and Wen, J. Structgpt: A general framework for large language model to reason over structured data. In Bouamor, H., Pino, J., and Bali, K. (eds.), *EMNLP*, 2023.

- Jin, B., Liu, G., Han, C., Jiang, M., Ji, H., and Han, J. Large language models on graphs: A comprehensive survey. arXiv preprint arXiv:2312.02783, 2023.
- Kilduff, M. and Krackhardt, D. Interpersonal networks in organizations: Cognition, personality, dynamics, and culture, volume 30. Cambridge University Press, 2008.
- Leskovec, J. and Mcauley, J. Learning to discover social circles in ego networks. *Advances in neural information processing systems*, 25, 2012.
- Leskovec, J., Lang, K. J., Dasgupta, A., and Mahoney, M. W. Community structure in large networks: Natural cluster sizes and the absence of large well-defined clusters. *Internet Mathematics*, 6(1):29–123, 2009.
- Liu, H., Feng, J., Kong, L., Liang, N., Tao, D., Chen, Y., and Zhang, M. One for all: Towards training one graph model for all classification tasks. In *ICLR*, 2024.
- Madaan, A., Zhou, S., Alon, U., Yang, Y., and Neubig, G. Language models of code are few-shot commonsense learners. In *Proceedings of the 2022 Conference on Empirical Methods in Natural Language Processing*, pp. 1384–1403, 2022.
- Omodei, E., Brashears, M. E., and Arenas, A. A mechanistic model of human recall of social network structure and relationship affect. *Scientific reports*, 7(1):17133, 2017.
- Pan, S., Zheng, Y., and Liu, Y. Integrating graphs with large language models: Methods and prospects. *IEEE Intelligent Systems*, 2023.
- Qian, C., Tang, H., Yang, Z., Liang, H., and Liu, Y. Can large language models empower molecular property prediction? arXiv preprint arXiv:2307.07443, 2023.
- Robins, G., Pattison, P., Kalish, Y., and Lusher, D. An introduction to exponential random graph (p*) models for social networks. *Social networks*, 29(2):173–191, 2007.
- Romney, A. K. and Faust, K. Predicting the structure of a communications network from recalled data. *Social Networks*, 4(4):285–304, 1982.
- Roth, A. R., Peng, S., Coleman, M. E., Finley, E., and Perry, B. L. Network recall among older adults with cognitive impairments. *Social Networks*, 64:99–108, 2021.
- Simpson, B., Markovsky, B., and Steketee, M. Power and the perception of social networks. *Social Networks*, 33 (2):166–171, 2011.
- Tang, J., Zhang, J., Yao, L., Li, J., Zhang, L., and Su, Z. Arnetminer: extraction and mining of academic social networks. In *Proceedings of the 14th ACM SIGKDD international conference on Knowledge discovery and data mining*, pp. 990–998, 2008.

- Team, G., Anil, R., Borgeaud, S., Wu, Y., Alayrac, J.-B., Yu, J., Soricut, R., Schalkwyk, J., Dai, A. M., Hauth, A., et al. Gemini: a family of highly capable multimodal models. *arXiv preprint arXiv:2312.11805*, 2023.
- Touvron, H., Martin, L., Stone, K., Albert, P., Almahairi, A., Babaei, Y., Bashlykov, N., Batra, S., Bhargava, P., Bhosale, S., et al. Llama 2: Open foundation and finetuned chat models. arXiv preprint arXiv:2307.09288, 2023.
- Wang, H., Feng, S., He, T., Tan, Z., Han, X., and Tsvetkov, Y. Can language models solve graph problems in natural language? In *NeurIPS*, 2023a.
- Wang, H., Feng, S., He, T., Tan, Z., Han, X., and Tsvetkov, Y. Can language models solve graph problems in natural language? In *Proceedings of the 2023 Conference on Neural Information Processing Systems*, 2023b.
- Wang, Y., Li, P., Bai, C., Subrahmanian, V., and Leskovec, J. Generic representation learning for dynamic social interaction. In *Proc. 26th ACM SIGKDD Int. Conf. Knowl. Discovery Data Mining Workshop*, 2020.
- Wei, W., Ren, X., Tang, J., Wang, Q., Su, L., Cheng, S., Wang, J., Yin, D., and Huang, C. Llmrec: Large language models with graph augmentation for recommendation. In *WSDM*, 2024.
- Yao, Y., Mao, S., Zhang, N., Chen, X., Deng, S., Chen, X., and Chen, H. Schema-aware reference as prompt improves data-efficient knowledge graph construction. In *SIGIR*, 2023.
- Yin, H., Wang, Y., and Li, P. Revisiting graph neural networks and distance encoding from a practical view. arXiv preprint arXiv:2011.12228, 2020.
- Zhang, R., Su, Y., Trisedya, B. D., Zhao, X., Yang, M., Cheng, H., and Qi, J. Autoalign: Fully automatic and effective knowledge graph alignment enabled by large language models. *IEEE Transactions on Knowledge and Data Engineering*, 2023.
- Zhao, H., Liu, S., Ma, C., Xu, H., Fu, J., Deng, Z.-H., Kong, L., and Liu, Q. Gimlet: A unified graph-text model for instruction-based molecule zero-shot learning. *bioRxiv*, 2023.

A. Code and data

Our code and data can be downloaded at: https://github.com/Abel0828/llm-graph-recall/

B. Related Work

B.1. Humans in Graph Recall Task

There have been decades of work studying human's graph recall ability, primarily focused on their memory and recall of social networks. This line of work originates from sociologist's need to collect real-world social networks by asking people to recall their social relationships. (Romney & Faust, 1982) noticed that people forget a significant portion of their social networks, so they built a to predict missing links from recall. (Brewer, 2000) more closely study the mechanism of the forgetting of social networks. (Brashears, 2013) found that humans can more accurately recall social networks that contain more certain microstructural patterns such as triangles or cliques. Following the previous work, (Brashears & Quintane, 2015) further establishes experimental protocols for examining the performance and microstructural patterns of human's recall of social networks. The authors are also among the first to verify that humans' network recall tend to exhibit patterns of triadic closure, an effect widely used in social link prediction (Wang et al., 2020; Yin et al., 2020). (Brashears et al., 2016) further investigates how sex affect's human's recall. (Brashears & Brashears, 2016) use a signed network model to show that human's graph recall may repel certain unstable patterns that involve unbalanced relationships between enemies and friends. Since LLMs are trained on human-readable corpus, many ideas and findings on human's graph recall are highly instructional to our exploration of LLM's graph reasoning ability.

B.2. Graph Reasoning with Large Language Models

Graph reasoning with LLMs is a very active area recently. On the benchmark and methodology level, datasets and frameworks are developed to integrate graphs with LLMs (Wang et al., 2023a; Pan et al., 2023). In addition, researchers are exploring ways to solve question answers over structured data with LLMs in a unified way Jiang et al. (2023). Others are also trying to advance the prompting capabilities of LLMs by mimicking the connective manner of human thinking or elaborationBesta et al. (2024). There has also been work on developing general graph models to handle various graph tasks with a single framework (Liu et al., 2024). On the application level, LLMs have been adopted in graph reasoning applications such as node classification (He et al., 2024; Chen et al., 2024), graph classification (Qian et al., 2023; Zhao et al., 2023), knowledge graphs (Zhang et al., 2023; Yao et al., 2023), and recommendation systems (Wei et al., 2024). None of the current studies have addressed the basic question of whether LLMs can accurately remember the graph that they are supposed to reason upon, which is a prerequisite for any advanced graph tasks. Our research is inspired and supported by cognitive studies, and we are conducting the first comprehensive investigation of graph recall by LLMs, filling a gap in the existing literature.

C. More Details for Experiment in Sec.3.3

We use the two 15-node social networks in (Brashears & Quintane, 2015)'s human experiment, as visualized in Fig.??. Each social network was presented to the test taker in two different narrative styles: one is friendship-based, and the other is kinship-based *e.g.* "James is the brother of Anne...". In Brashears' experiment, a test taker has equal chance to see one of the two narrative style (but never both). The final result in their paper, however, was reported in an aggregated form that mixes up response to both narrative styles, as the authors reported to see no difference between caused by these two. To stay aligned we choose do the same with LLMs, but make a note that LLMs may behave differently to different graph narrative styles, which we have further investigated in a separate study, Sec.4.1.

D. Full Comparison of True Graph and LLM Recall Graph

We provide a full comparison of the true graph and the recall graph from different LLMs. The results are shown in Table 4, Table 5, and Table 6, respectively.

E. Full Performance Metrics with Different Narrative Styles

The full performance comparison of different narrative styles on five datasets for each LLM is present in Table 7.

	Microstructure									
Dataset	Edge	Triangle	Star	Alt-Triangle	Alt-2-Path					
Facebook										
True Graph	0.88+-1.46	0.61+-0.57	-1.75+-0.45	-0.02+-0.24	1.07+-0.21					
Recall Graph	-2.82+-5.47	2.33+-1.33	-2.46+-3.00	-0.93+-2.23	4.38+-1.72					
Diff	-3.70+-5.80	1.72+-1.34	-0.70+-3.00	-0.91+-2.25	3.31+-1.77					
CA Road										
True Graph	0.86+-2.50	2.90+-1.79	-4.83+-1.53	-2.07+-0.37	4.75+-0.52					
Recall Graph	1.51+-1.73	10.21+-1.74	-8.29+-2.10	-3.54+-1.05	7.10+-0.91					
Diff	0.64+-0.91	7.31+-3.49	-3.46+-1.77	-1.47+-0.92	2.35+-1.29					
Reactome										
True Graph	18.19+-5.96	1.23+-4.31	-9.46+-2.50	1.15+-2.61	1.40+-3.28					
Recall Graph	0.18+-5.92	0.52 + -2.78	-4.49+-5.15	-5.17+-3.49	5.84+-4.11					
Diff	-18.01+-6.22	-0.71+-4.62	4.96+-3.81	-6.32+-4.23	4.43+-4.93					
DBLP										
True Graph	7.63+-3.24	-1.68+-2.02	-5.30+-2.41	2.69+-2.14	-1.17+-2.30					
Recall Graph	-0.49+-2.24	-0.51+-3.86	1.88 + -1.79	-8.47+-4.16	4.60+-3.58					
Diff	-8.12+-3.25	1.17+-4.43	7.17+-2.44	-11.16+-4.35	5.77+-3.76					
Erdős–Rényi										
True Graph	-0.19+-3.44	-1.96+-1.59	-0.75+-3.28	0.86+-1.66	1.38+-0.89					
Recall Graph	-1.60+-5.10	7.61+-4.75	0.64+-1.66	0.45+-3.50	4.74+-2.53					
Diff	-1.40+-5.01	9.57+-4.89	1.40 + -2.71	-0.41+-4.19	3.36+-2.76					

Table 4: Full comparison of true graph and GPT-3.5 recall	Та
graph on different microstructures.	gra

Table 5: Full comparison of true graph and GPT-4 recallgraph on different microstructures.

	Microstructure Edge Triangle Star Alt-Triangle Alt-2-								
Dataset	Edge	Triangle	Star	Alt-Triangle	Alt-2-Path				
Facebook									
True Graph	0.88+-1.46	0.61+-0.57	-1.75+-0.45	-0.02+-0.24	1.07+-0.21				
Recall Graph	0.71+-1.51	0.66+-0.61	-1.69+-0.45	-0.03+-0.26	1.08 + -0.21				
Diff	-0.17+-0.50	0.05 + -0.78	0.06+-0.21	-0.01+-0.26	0.01+-0.06				
CA Road									
True Graph	0.86+-2.50	2.90+-1.79	-4.83+-1.53	-2.07+-0.37	4.75+-0.52				
Recall Graph	2.20+-1.55	8.97+-2.43	-7.93+-1.52	-3.34+-1.15	6.60+-0.78				
Diff	1.34+-1.62	6.07+-3.93	-3.09+-2.08	-1.27+-0.96	1.85+-0.91				
Reactome									
True Graph	18.19+-5.96	1.23+-4.31	-9.46+-2.50	1.15+-2.61	1.40+-3.28				
Recall Graph	6.64+-5.56	2.05+-2.31	-6.77+-3.21	-0.84+-1.24	0.95+-0.97				
Diff	-11.54+-5.82	0.82+-4.28	2.69+-2.87	-1.99+-2.03	-0.46+-2.14				
DBLP									
True Graph	7.63+-3.24	-1.68+-2.02	-5.30+-2.41	2.69+-2.14	-1.17+-2.30				
Recall Graph	6.37+-3.08	-3.09+-3.33	-5.99+-3.24	4.40+-3.10	-2.76+-2.51				
Diff	-1.26+-2.56	-1.41+-3.26	-0.69+-3.74	1.71+-2.96	-1.59+-2.24				
Erdős–Rényi									
True Graph	-0.19+-3.44	-1.96+-1.59	-0.75+-3.28	0.86+-1.66	1.38+-0.89				
Recall Graph	-1.69+-3.21	-0.01+-1.09	-0.23+-2.13	-0.40+-1.49	0.93+-1.76				
Diff	-1.49+-4.15	1.95+-1.54	0.52+-2.79	-1.26+-1.66	-0.45+-0.76				

Table 6: Full comparison of true graph and Gemini-Pro recall graph on different microstructures.

]	Microstructur	e	
Dataset	Edge	Triangle	Star	Alt-Triangle	Alt-2-Path
Facebook					
True Graph	0.88+-1.46	0.61+-0.57	-1.75+-0.45	-0.02+-0.24	1.07+-0.21
Recall Graph	-1.44+-0.90	-1.68+-3.00	-0.25+-2.35	2.38+-1.35	1.74+-1.06
Diff	-2.31+-1.26	-2.29+-2.99	1.50+-2.37	2.40+-1.37	0.67+-1.10
CA Road					
True Graph	0.86+-2.50	2.90+-1.79	-4.83+-1.53	-2.07+-0.37	4.75+-0.52
Recall Graph	1.70+-1.15	4.93+-0.84	0.41+-2.95	-1.18+-0.44	-2.07+-2.28
Diff	0.84+-1.68	2.02+-0.29	5.24+-0.27	0.89+-0.28	-6.82+-0.62
Reactome					
True Graph	18.19+-5.96	1.23+-4.31	-9.46+-2.50	1.15+-2.61	1.40+-3.28
Recall Graph	6.25+-5.81	2.50 + -4.04	4.02+-5.87	4.47+-5.71	5.56+-5.01
Diff	-11.94+-4.65	1.27+-5.22	13.47+-4.70	3.32+-4.57	4.15+-4.01
DBLP					
True Graph	7.63+-3.24	-1.68+-2.02	-5.30+-2.41	2.69+-2.14	-1.17+-2.30
Recall Graph	-11.84+-4.72	-3.40+-3.83	5.94+-2.13	-8.39+-3.34	9.66+-3.99
Diff	-19.47+-3.30	-1.72+-3.45	11.24+-2.45	-11.08+-3.90	10.83+-4.53
Erdős–Rényi					
True Graph	-0.19+-3.44	-1.96+-1.59	-0.75+-3.28	0.86+-1.66	1.38+-0.89
Recall Graph	-3.06+-1.67	-0.45+-4.00	-1.41+-1.20	1.45+-2.17	0.69+-0.46
Diff	-2.86+-5.16	1.51+-5.04	-0.66+-3.95	0.59+-2.81	-0.70+-1.15

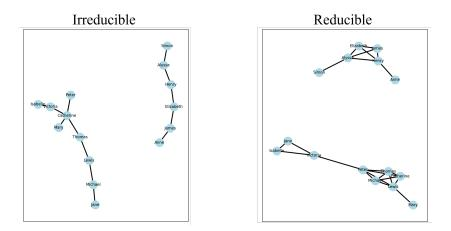


Figure 5: Demonstration of Brashear's dataset.

Table 7: Full graph recall	performance	metrics with	different	narrative st	vles on	five datasets.
fuble /. I ull gruph feeuli	periornance	method with	uniterent	nunutive st	, 100 OH	m ve aaabetb.

Defend	Norma time Starle		GPT-	3.5 (%)			GPT	-4 (%)			Gemini	-Pro (%)	
Dataset	Narrative Style	F1	Accuracy	Precision	Recall	F1	Accuracy	Precision	Recall	F1	Accuracy	Precision	Recall
	Social	72.34	71.60	66.84	90.22	99.75	99.80	99.51	100.00	34.56	51.13	34.60	49.11
	Geological	44.39	48.35	38.07	55.89	37.55	52.18	37.50	37.61	41.42	46.71	35.27	66.10
Facebook	Biological	51.99	47.11	40.48	75.91	49.93	48.64	39.95	67.72	31.01	48.79	27.67	49.88
	Co-authorship	42.30	48.76	38.25	53.69	37.98	51.87	37.42	38.59	28.95	51.84	27.08	42.27
	Random	47.57	47.81	40.28	63.03	44.57	51.27	40.41	51.54	24.36	55.25	31.39	27.30
	Social	41.37	49.30	36.43	53.07	40.85	58.22	40.85	40.85	28.19	40.53	25.78	45.17
	Geological	92.95	95.52	89.81	97.13	98.00	98.11	98.00	98.00	31.92	44.69	28.02	53.02
CA Road	Biological	44.90	41.59	34.74	71.64	44.08	43.73	34.72	66.25	18.74	38.60	14.20	40.75
	Co-authorship	40.65	48.71	35.75	53.66	40.50	57.91	40.38	40.67	24.08	40.15	18.40	46.41
	Random	31.88	47.26	29.39	38.14	31.43	49.10	29.38	35.58	31.52	59.93	33.23	35.46
	Social	56.32	54.99	49.54	71.59	50.68	53.69	50.45	50.91	43.34	51.58	47.48	52.57
	Geological	57.47	56.18	51.41	68.15	50.09	54.05	50.41	50.06	48.72	51.28	44.97	63.11
Reactome	Biological	44.47	53.68	46.53	54.62	76.80	77.04	77.57	77.44	46.59	54.09	49.06	55.07
	Co-authorship	50.10	54.55	51.48	54.95	50.21	53.72	50.42	50.12	31.68	51.29	36.57	36.24
	Random	56.27	53.67	52.77	64.92	53.59	54.11	53.13	56.12	24.92	46.62	43.65	26.30
	Social	51.00	53.79	42.65	68.22	42.05	58.79	42.05	42.05	35.72	49.70	36.09	51.83
	Geological	47.01	58.17	43.30	53.69	42.10	58.81	42.09	42.11	41.89	47.02	36.96	66.93
DBLP	Biological	51.75	48.30	41.44	75.21	50.60	50.30	41.67	69.24	41.95	49.15	33.76	69.52
	Co-authorship	65.08	72.47	67.56	74.97	97.88	98.70	97.17	98.81	47.36	46.33	40.23	77.56
	Random	45.22	52.35	40.08	54.86	42.56	53.58	39.98	47.07	15.82	57.50	32.94	13.06
	Social	61.69	68.95	51.67	81.15	62.60	78.68	62.40	62.80	39.37	50.41	44.01	56.08
	Geological	62.70	73.89	56.07	73.67	64.62	79.13	64.37	64.89	43.18	44.92	41.96	71.69
ER	Biological	47.84	49.09	39.65	69.47	46.11	50.42	39.69	62.71	36.56	52.32	33.54	54.60
	Co-authorship	52.69	66.74	48.15	66.90	61.13	78.10	60.33	62.06	29.69	50.42	38.57	42.52
	Random	49.49	55.21	45.33	63.94	44.03	60.34	44.97	44.40	22.27	52.40	36.95	26.33

F. Sentence Sets Used in Memory Clearance

Two sentence sets: (1)

"The ghillie suit, the modern sniper's principle camouflage uniform, derives its name from Scottish game hunters."

"Industrial accidents- explosions of stored oil and gas- are bad enough on land."

(2)

"As a result, the Chicago Public School system began to fire its cheating teachers."

"Members of one team raced around the entire inside of the circle yelling and waving their posters."

(3) "Some of us haven't eaten hot food in weeks or even months." "Theoretically, this is possible, but the odds of its success are astronomical." Three sentence sets: (1)"But overall, the teenage share of the population wasn't getting much bigger." "This is a system steeped in tradition, and I think that's part of the problem." "We're unable to move, our legs stuck beneath us as under a great weight." (2)"The Cossack wandered for several days until he was rescued by another scouting party from Moscow." "Even boys' names- which have always been scarcer than girls'- have been proliferating wildly." "At eleven, they left the house, an hour later than they had planned." (3)"His doctors weren't able to explain these ailments, or at least that's the story I received." "They will travel miles and perhaps, given time, cross continents in their search for food." "Shouldn't we applaud any effort, regardless of how minor or manipulative, that makes a child safer?" Four Sentence Sets: (1)"Sororities' most sacred traditions, of course, have nothing to do with Spring Break." "I keep a photo of a girl- she's from Iowa- for a few months." "As most readers know, much of Hanno's work is controversial and debated among academic historians." "But if an adopted child is prone to lower test scores, a spanked child is not." (2)"Sabrina was resentful but didn't want to say anything to him about it yet." "We enter our fighting holes and our fear and terror are with us." "Many tasks will have to be accomplished and repeated for survival in a confined space." "That junkie peeing in an alley might have been on his way to a robbery." (3)"Rush was taking over Vicki's life, although at first she wanted nothing to do with it." "I love my brother dearly, but he has always been rather impressed with himself." "One potential danger, not experienced in other environments, is that of a multigenerational outbreak." "Here's the surprise: the amount of money spent by the candidates hardly matters at all." Five Sentence Sets: (1)"The president conducts the opening ceremony, which is intended to remind the sisters of their values."

"The enemy has remained abstract, as difficult for me to comprehend as my own birth." "The fastest have been observed to move at a rate of barely one step per second." "It might first help to ask a more basic question: what, exactly, are we afraid of?" "Friday morning, Amy's father picked her up in a rented convertible to take her shopping." (2)"The trenches need only be deep enough for a body to crawl from hole to hole." "Once you've compiled your gear, go down the list and ask yourself that question again." "Experts depend on the fact that you don't have the information that they do." "During the session on service, the group discussed the differences between philanthropy and volunteering." "My father knocked on my door and entered my room before he'd stopped knocking." (3)"The skills needed to ride and care for horses are difficult to master." "What are the factors that do and do not affect a child's performance in school?" "I didn't know at the time that three of them smoked marijuana regularly." "One evening two German women in their midtwenties asked if we knew the way to Dallas." "Fearing that their store was being looted, Octavio grabbed his pistol and raced downstairs." Six Sentence Sets: (1)"A high winning percentage alone isn't enough to prove that a match is rigged." "Much of the success of black sororities can be attributed to their primary purpose." "Not since boot camp have I received such a complete and ruthless thrashing." "Extremely low temperatures with a high wind chill can kill an exposed human in seconds." "Gun advocates believe that gun laws are too strict; opponents believe exactly the opposite." "In May, after Vicki and Sabrina went home for the summer, I returned to my hometown." (2)"We knew he didn't like us because he'd made that clear a few months earlier." "The term itself conjures up images of seemingly invincible knights dressed in steel." "Over the recent decades, a vast and diverse flock of parenting experts has arisen." "In one sense Caitlin agreed with Chris that their issues weren't her sisters' concern." "The army is using satellite systems and we're carrying fifteen pounds of dead radio." "And what could be a greater deity of American techno-religion than the automobile?" (3)"And yet he regularly left Cambridge, returning again and again to the crack gang in Chicago."

"If you want to make yourself happy, you should just do what you want to do."

"And he'd tend to his curry or yakisoba or other coarse country meals."

"Always keep in mind how spoiled Americans are in comparison to the rest of the planet." "Three years later, the Lanes had another baby boy, their seventh and last child." "Some chapters have continued not only to pledge girls, but also to haze them." Seven Sentence Sets: (1)"One afternoon I open a letter from my younger sister, the photo chronicler of family events." "Although they have enough food to sustain your group for years, supermarkets are also dangerous." "Maternity, or additional offspring, may force upon the woman a distressful life and future." "By Wednesday night's vote meeting, Sabrina was thoroughly disgusted by the superficiality of the week." "I ask him to please stop lying about trying to take my place in the war." "Since the 1950's, freeways have been built through every large and medium-sized city." "Instead, he took a job in Washington, analyzing weapons expenditures for the U.S. Navy." (2)"She sprinted down the stairs into the backyard, screaming and cursing into her cell." "The structures assigned to me have been in-country since the beginning of the deployment." "Some Third World dictator might hold his minions together only as long as he survives." "If this kind of teacher cheating is truly going on, how might it be detected?" "The other students, still feverishly writing, didn't notice the change in the tension in the room." "During the few months Troy had been back home, he'd told his friends about us." "What is certain is that they will always be on the lookout for loot." (3)"It has to do with thinking sensibly about how people behave in the real world." "Caitlin, almost laughing at his belligerence, tossed his jacket into the empty hallway." "Most of the men had long hair and wore heavy-metal t-shirts and ripped jeans." "When your team hits the road, everyone should know what's expected of him or her." "As the world has grown more specialized, countless such experts have made themselves similarly indispensible." "But she was upset that she couldn't go with the date she wanted to take."

"The salts were tired and mean and the last thing they needed was a war."