An Empirical Study on Cross-lingual Vocabulary Adaptation for Efficient Language Model Inference

Atsuki Yamaguchi¹, Aline Villavicencio^{1,2} and Nikolaos Aletras¹

¹Department of Computer Science, University of Sheffield, United Kingdom ²Department of Computer Science, Institute of Data Science and Artificial Intelligence, University of Exeter, United Kingdom

{ayamaguchi1,a.villavicencio,n.aletras}@sheffield.ac.uk

Abstract

The development of state-of-the-art generative large language models (LLMs) disproportionately relies on English-centric tokenizers, vocabulary and pre-training data. Despite the fact that some LLMs have multilingual capabilities, recent studies have shown that their inference efficiency deteriorates when generating text in languages other than English. This results in increased inference time and costs. Cross-lingual vocabulary adaptation (CVA) methods have been proposed for adapting models to a target language aiming to improve downstream performance. However, the effectiveness of these methods on increasing inference efficiency of generative LLMs has yet to be explored. In this paper, we perform an empirical study of five CVA methods on four generative LLMs (including monolingual and multilingual models) across four typologically-diverse languages and four natural language understanding tasks. We find that CVA substantially contributes to LLM inference speedups of up to 271.5%. We also show that adapting LLMs that have been pre-trained on more balanced multilingual data results in downstream performance comparable to the original models.¹

1 Introduction

Generative large language models (LLMs) obtain strong generalization performance in many downstream natural language processing tasks (OpenAI, 2023; Touvron et al., 2023a; Jiang et al., 2023) across various languages. For example, BLOOM (Scao et al., 2022) supports 46 languages while Open AI's ChatGPT reportedly supports 90 languages (Ahuja et al., 2023).

Despite the multilingual capabilities of state-ofthe-art LLMs, their development disproportionately relies on English-oriented tokenizers, vocabulary and pre-training data. For example, around 30% of the training data in BLOOM is English. This

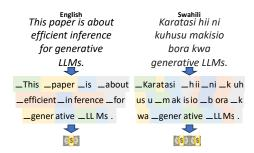


Figure 1: Example of overfragmentation when applying the Mistral-7B tokenizer to non-English text.

negatively affects the efficiency and downstream performance of LLMs in other languages. It has been demonstrated that LLMs overfragment text in underrepresented languages with different writing systems (Rust et al., 2021; Muller et al., 2021), resulting to increased processing time, latency and costs for non-English speakers (Ahia et al., 2023; Petrov et al., 2023). Moreover, recent studies (Lin et al., 2022; Ahuja et al., 2023; Muennighoff et al., 2023) found that LLMs often perform better in a given language other than English when prompted in English instead of prompting directly in the other language. This is an unrealistic setting for non-English speakers that introduces extra disadvantages. Figure 1 shows an illustrative example of overfragmentation in non-English text generation.

Cross-lingual vocabulary adaptation (CVA) is an efficient method for cross-lingual transfer (Tran, 2019; Wang et al., 2020; Chau et al., 2020). The vocabulary of a source model is first updated (or replaced) with tokens from a target language, followed by fine-tuning the embedding matrix on data from the target language. Previous work on CVA primarily aims to improve downstream performance such as natural language inference and named-entity recognition (Minixhofer et al., 2022; Dobler and de Melo, 2023). However, the effectiveness of these methods on improving inference efficiency of generative LLMs has yet to be ex-

¹Our code and models are available on GitHub.

plored. We hypothesize that LLM inference in a target language can be improved by adapting the vocabulary of the source model to reduce text over-fragmentation.

To test our hypothesis, we perform an empirical study of five CVA methods, on four generative LLMs, including a wide range of downstream tasks, from text classification, and span prediction, to summarization in zero-shot and few-shot settings across four diverse languages (i.e. German, Japanese, Arabic, and Swahili). Our contributions are as follows:

- We demonstrate that CVA accelerates inference by up to 271.5% in 99% of cases (§5.1).
- We show that multilingual LLM vocabulary adaptation leads to comparable downstream performance to multilingual source LLMs (§5.2).
- We conduct an analysis to shed light on different design choices regarding the practical application of CVA in generative LLMs (§6), and provide specific recommendations on how to select an optimal vocabulary initialization method following our analysis (§7).

2 Related Work

Impact of Tokenization on LLMs Subword tokenization splits text into subword units and is the standard approach for tokenization in LLMs (Scao et al., 2022; Touvron et al., 2023a; Jiang et al., 2023). It includes methods such as WordPiece (Schuster and Nakajima, 2012), Byte Pair Encoding (BPE) (Sennrich et al., 2016), and Unigram (Kudo, 2018). Other approaches include word- (Bengio et al., 2000; Mikolov et al., 2013), character- (Al-Rfou et al., 2019) and byte-level (Xue et al., 2022) tokenization.

The impact of tokenization on LLMs has been actively studied including model performance (Bostrom and Durrett, 2020; Rust et al., 2021; Gow-Smith et al., 2022; Toraman et al., 2023; Fujii et al., 2023), inference speed (Hofmann et al., 2022; Sun et al., 2023; Petrov et al., 2023), memory usage (Sun et al., 2023), training (Ali et al., 2023) and API costs (Ahia et al., 2023; Petrov et al., 2023). It is acknowledged that tokenizers lead to disproportionate fragmentation for different languages and scripts in multi- and cross-lingual settings (Rust et al., 2021; Muller et al., 2021).

Cross-lingual Vocabulary Adaptation Tran (2019) used English BERT as a source LM. They initialized target language token representations as a weighted sum of the source embeddings followed by fine-tuning both the source and target models. Wang et al. (2020) and Chau et al. (2020) added a fixed number of new target language tokens to the source vocabulary, expanding the source embedding matrix and output projection layers accordingly. The embeddings of the new tokens are randomly initialized over the expanded elements. Both studies performed additional pre-training on a target language corpus, often called language adaptive pre-training, i.e. LAPT (Chau et al., 2020), after the target vocabulary initialization. LAPT enables learning a target language model more efficiently than training it from scratch which is prohibitive with the size of current LLMs. It has become standard practice in more recent CVA studies (Minixhofer et al., 2022; Dobler and de Melo, 2023; Downey et al., 2023; Ostendorff and Rehm, 2023; Liu et al., 2024). More recently, state-of-theart methods completely replace the source embeddings with target language embeddings instead of expanding the source vocabulary (Minixhofer et al., 2022; Dobler and de Melo, 2023; Ostendorff and Rehm, 2023; Downey et al., 2023). The aim is to utilize overlapping tokens between the source and target vocabularies for efficiency.

CVA has been extensively used to adapt generative LLMs to specific target languages (Cui et al., 2023; Balachandran, 2023; Larcher et al., 2023; Pipatanakul et al., 2023; Fujii et al., 2024). However, the majority of these approaches simply expand the source embedding matrix followed by LAPT, while vocabulary replacement approaches have not been explored. To the best of our knowledge, this is the first systematic study on the efficacy of various CVA methods for improving the inference efficiency of LLMs across languages.

3 Cross-lingual Vocabulary Adaptation

3.1 Problem Setting

Let \mathcal{M}_s be a source pre-trained LLM with \mathcal{T}_s and \mathcal{V}_s its corresponding tokenizer and vocabulary. The aim is to learn a model \mathcal{M}_t with the same architecture as \mathcal{M}_s for a target language that supports a target vocabulary \mathcal{V}_t given a tokenizer \mathcal{T}_t . \mathcal{M}_t is first initialized with the weights of \mathcal{M}_s . Subsequently, its input embedding and output layer matrices are replaced such that the former is of dimensionality

 $|\mathcal{V}_t| \times H_t$ and the latter $H_t \times |\mathcal{V}_t|$, where H_t is the hidden dimensionality of \mathcal{M}_t . The weights of both matrices can be initialized by applying a target vocabulary initialization methods (§3.2). Finally, \mathcal{M}_t is adapted to the target language (i.e. with LAPT) by training it on target language data \mathcal{D} using a causal language modeling objective.

3.2 Target Vocabulary Initialization Methods

Random. The simplest approach is to randomly initialize the embeddings of \mathcal{M}_t (de Vries and Nissim, 2021; Downey et al., 2023).

Cross-lingual and Progressive Initialization (CLP). CLP (Ostendorff and Rehm, 2023) first finds overlapping tokens between V_t and V_s , i.e. $\mathcal{V}_t \cap \mathcal{V}_s$, and simply copies their weights from \mathcal{M}_s to \mathcal{M}_t . Each target token that does not overlap with any source token, i.e. $V_t \setminus (V_t \cap V_s)$ is initialized by its weighted average across all embeddings in $\mathcal{V}_t \cap \mathcal{V}_s$, i.e. common tokens in the source and target vocabularies. The weight of each embedding in $\mathcal{V}_t \cap \mathcal{V}_s$ is computed as the cosine similarity score between the respective overlapping token and the target non-overlapping token. Since there is no common representation between these two, CLP uses vector representations from an auxiliary target language-specific model (\mathcal{M}_{aux}) with the same tokenizer and vocabulary as \mathcal{M}_t .

Heuristics. Downey et al. (2023) proposed a rulebased method for embedding initialization. First, embeddings are initialized according to their identity, in the same way that overlapping tokens are initialized in CLP, i.e. by copying from \mathcal{M}_s . For all remaining tokens in V_t , their embeddings are initialized based on the type of SCRIPT identified by the Unicode block. Each token that belongs to a particular script (e.g. Hebrew) is represented by a vector sampled from a Normal distribution with the same mean and standard deviation computed over all embeddings in \mathcal{V}_s that belong to the same group. A group can further be divided into two according to the POSITION of each subword token, i.e. at the beginning or in the middle (e.g. "_the" vs. "the"). Finally, the embeddings of any remaining tokens are randomly initialized.

FOCUS. Dobler and de Melo (2023) proposed fast overlapping token combinations using sparsemax (FOCUS) initialization. Similar to CLP, FOCUS reuses the embeddings of \mathcal{M}_s in \mathcal{M}_t for tokens in $\mathcal{V}_t \cap \mathcal{V}_s$. For non-overlapping tokens

 $\mathcal{V}_t \setminus (\mathcal{V}_t \cap \mathcal{V}_s)$, it uses fastText (Bojanowski et al., 2017) vectors trained on target specific data \mathcal{D} tokenized by \mathcal{T}_t to compute the cosine similarity between tokens in $\mathcal{V}_t \cap \mathcal{V}_s$ and $\mathcal{V}_t \setminus (\mathcal{V}_t \cap \mathcal{V}_s)$. It then applies sparsemax (Martins and Astudillo, 2016), a sparse variant of softmax that assigns zero to any low-probability elements, over the similarity scores. The token embeddings in $\mathcal{V}_t \setminus (\mathcal{V}_t \cap \mathcal{V}_s)$ are finally initialized by taking the weighted sum of the source embeddings of tokens in $\mathcal{V}_t \cap \mathcal{V}_s$, where weights are the similarity scores with sparsemax applied.

CLP+. Finally, we propose CLP+, a modification to CLP motivated by the use of sparsemax in FO-CUS. The aim is to dynamically select semantically similar tokens from $\mathcal{V}_t \cap \mathcal{V}_s$ to initialize a target embedding for a token in $\mathcal{V}_t \setminus (\mathcal{V}_t \cap \mathcal{V}_s)$, leading to a better initialization of the embeddings (Tran, 2019). We follow the same process as CLP for tokens in $\mathcal{V}_t \cap \mathcal{V}_s$. For non-overlapping tokens in $\mathcal{V}_t \setminus (\mathcal{V}_t \cap \mathcal{V}_s)$, instead of taking the weighted average of all overlapping source embeddings of $V_t \cap V_s$ as in CLP, we use the weighted sum of embeddings whose weight is calculated with sparsemax. Note that the main difference between CLP+ and FOCUS is that the former uses \mathcal{M}_{aux} while the latter uses fastText trained on \mathcal{D} tokenized by \mathcal{T}_t to compute similarities between $V_t \cap V_s$ and $V_t \setminus (V_t \cap V_s)^2$.

4 Experimental Setup

4.1 Source Models

We use **BLOOM-1B** and **BLOOM-7B** (Scao et al., 2022), which are trained on data from 46 languages including Arabic (4.6%) and Swahili (0.02%). We also use **TigerBot-7B** (Chen et al., 2023), which is based on LLaMA 2 (Touvron et al., 2023b) adapted using data from East Asian languages, i.e. Chinese (54%), Korean (0.001%), and Japanese (0.01%). Finally, we experiment with **Mistral-7B** (Jiang et al., 2023) which is an English-centric model. Table 1 shows the tokenizer and vocabulary size of each source model. Note that the weights of the embedding and output layer matrices are tied for BLOOM but not for the rest.

²Note that proposing a new vocabulary initialization approach is not the main focus of our paper; we see CLP+ as a straightforward improvement of CLP motivated by FOCUS. Our overarching aim in this paper is to investigate how CVA methods affect inference efficiency and downstream performance of generative LLMs.

So	urce (\mathcal{M}_s)	Tokenizer (\mathcal{T}_s)	$ \mathcal{V}_s $
BI	LOOM	Byte-level BPE	250,680
Ti	gerBot	Byte-level BPE	
M	istral	Byte-level BPE	32,000
Ta	$\operatorname{rget}\left(\mathcal{M}_{t}\right)$	Tokenizer (\mathcal{T}_t)	$ {\cal V}_t $
Ge	rman	Byte-level BPE	50,257
Jaj	panese	Unigram	32,000
Ar	abic	Byte-level BPE	
Sv	vahili	Byte-level BPE	50,257

Table 1: Tokenizers and vocabulary size for source and target models.

4.2 Target Languages and Adaptation Data

We experiment with a typologically diverse set of target languages including German (Indo-European), Japanese (Japonic), Arabic (Afro-Asiatic), and Swahili (Niger-Congo). We use these languages because of the availability of language-specific (1) tokenizers; and (2) downstream task datasets with the same formulation across languages.3 For adapting the source models, we use the OSCAR language-specific subcorpus (Jansen et al., 2022) for German, Arabic, and Japanese (Jan 2023). For Swahili, we use its subset of CC-100 (Conneau et al., 2020) following Minixhofer et al. (2022). We use publicly available tokenizers and vocabularies for each target language. Table 1 shows the tokenizers and vocabulary size for the source and target models. More details are available in Table 3 in the Appendix.

4.3 Tasks

Following Ahia et al. (2023), we experiment with four tasks in each target language with 500 test samples: (1) textual entailment (NLI) using JNLI (Kurihara et al., 2022) for Japanese and XNLI (Conneau et al., 2018) for the rest; (2) X-CSQA (Lin et al., 2021) for multiple choice question-answering (MC); (3) summarization (SUM) including ML-SUM (Scialom et al., 2020) for German and XL-Sum (Hasan et al., 2021) for the rest; and (4) span prediction (SPAN) using XQuAD (Artetxe et al., 2020) for Arabic and German, JSQuAD (Kurihara et al., 2022) for Japanese and KenSwQuAD (Wanjawa et al., 2023) for Swahili.⁴

4.4 Prompt Templates

We use the same English prompt templates as Ahia et al. (2023) for NLI and SUM. For MC and SPAN,

we formulate a task-specific English prompt. We translate the English prompt templates into each corresponding target language using Google Translate following Yong et al. (2023). The prompt templates can be found in Appendix A.7.

4.5 Baselines

We compare the CVA methods against two baselines: (1) we use the source models directly on the target language tasks without any adaptation (**Source**); and (2) we adapt the source models by continuing pre-training on data from a target language by keeping the source vocabulary (**LAPT**) following Yong et al. (2023).

4.6 Evaluation Metrics

Inference Efficiency. We calculate the average number of prompt tokens per sample for each dataset and tokenizer, and use its relative ratio to each source tokenizer as a proxy for inference speedup following Ahia et al. (2023) and Petrov et al. (2023). We use the average number of prompt tokens rather than the actual inference time because commercial APIs (e.g. OpenAI) often charge users on the basis of the total number of prompt and generated tokens. Note that inference efficiency is independent of the model size.

Downstream Performance. For downstream performance evaluation, we use standard metrics for each dataset such as accuracy for NLI and MC, F1 for SPAN, and ROUGE-L (Lin, 2004) for SUM.

4.7 Implementation Details

We perform our experiments under resourceconstrained settings due to limited access to computational resources. For computational efficiency, we use a low-rank adaptation approach LoRA (Hu et al., 2021) applied on all linear layers (setting rank r = 8) with LAPT, following (Yong et al., 2023; Cui et al., 2023; Balachandran, 2023; Larcher et al., 2023). We pre-train each model for a maximum of four days. We use a batch size of 8 for BLOOM-1B and 16 for the 7B models with gradient accumulation steps set to 4 and a sequence length of 1,024. We set the learning rate to 1e-4. For a fair comparison, we use the checkpoints with the largest number of steps available across all vocabulary initialization approaches and the LAPT baseline for the same source model size and language.⁵

³Note that data for the same task across languages does not match. Model performance is not directly comparable.

⁴Due to computational constraints, we conduct zero-shot experiments on SUM. For all other tasks, we evaluate models in zero- and few-shot settings. We use five demonstrations for NLI and MC and three for SPAN in the few-shot cases.

⁵For more details, see Appendix A.4.

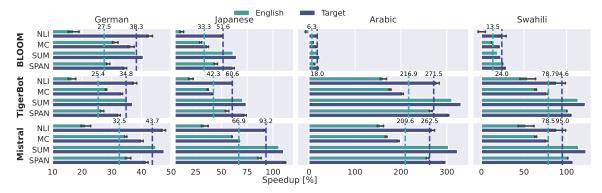


Figure 2: Relative speedup ratios to each base model/tokenizer when prompted in English and a target language. Dotted lines denote the average speedup ratio across tasks in each setting.

5 Results

5.1 Inference Efficiency

Figure 2 shows the relative inference speedup ratio between the target and source model prompted in the target language and English. Overall, the results confirm our hypothesis that CVA accelerates inference in 95 out of 96 cases including zero- and few-shot settings.

Examining the efficiency of CVA across languages, we observe that the German CVA models show moderate average speedup ratios (25.4-43.7%) across different tasks, source models and prompting languages. This is possibly due to the close relationship between German and English (i.e. both Germanic and Indo-European languages). The Japanese target models also exhibit moderate but slightly greater average speedups compared to German of up to 60.6% using BLOOM and TigerBot as source models. In contrast, inference speedups are substantially greater using Mistral as the source model (66.9-93.2% on average). These differences may stem from the inclusion of Chinese pre-training data in BLOOM,⁶ and Chinese and Japanese data in TigerBot. Arabic and Swahili target models obtain smaller speedups than the other languages using BLOOM as the source model (up to 24.0% on average). This is also likely due to the inclusion of Arabic and Swahili pre-training data in BLOOM. In contrast, CVA models in both languages obtain substantial gains using TigerBot and Mistral, up to an impressive 271.5% for Arabic and 95.0% for Swahili. This is due to the absence of the two languages from the training data of TigerBot and Mistral⁷, and the different Arabic script.

Looking into individual tasks, we observe that CVA models gain larger speedup ratios in SPAN and SUM compared to the other two tasks across LLMs and languages. In particular, we record a maximum speedup of 331% in Arabic SUM with in-language prompting using TigerBot as source. In contrast, speedup ratios tend to be smaller than average in NLI and MC across different target and source models, except for NLI with in-language prompting. Specifically, the Arabic model using BLOOM as source shows a slowdown of 7.63% when prompted in English. Our hypothesis is that this is due to the ratio of English-related words included in a prompt in each task, resulting to overfragmentation of such words by the target-language tokenizer, which is detrimental to inference speedup. Indeed, the number of tokens of the NLI English prompt template⁸ is ten when tokenized with the BLOOM source tokenizer, increasing to 21 with the Arabic tokenizer.

Finally, we investigate the inference efficiency for the target models by prompting language. We observe that the target models show greater inference speedup ratios with in-language prompts than English in all cases. The average differences between in-language and English prompts are 12.8%, 24.6%, and 26.8%, using BLOOM, TigerBot, and Mistral as source models, respectively. This suggests that the CVA models are susceptible to codemixed text (i.e. including English prompts), leading to overfragmentation for words not in a target language. Furthermore, in-language prompting is a more realistic scenario for non-English speakers to use LLMs than English prompting. These differences highlight the advantage of CVA and confirm the limitations of using a source tokenizer, reported by Ahia et al. (2023) and Petrov et al. (2023).

⁶Note that the Japanese script includes Chinese characters.

⁷We do not have enough information about the training data of Mistral apart from that it is good in English tasks.

⁸Question: True, False, or Neither? Answer:

		German					Ja	panese		I	A	rabic		Swahili			
	Model	NLI	MC	SUM	SPAN	NLI	MC	SUM	SPAN	NLI	MC	SUM	SPAN	NLI	MC	SUM	SPAN
	BLOOM-1B (Source)	.35	.21	17.8	.06	.29	.20	18.2	.22	.31	.20	12.0	.15	.35	.22	12.0	.03
	BLOOM-1B (LAPT)	.34	.22	14.3	.09	.28	.20	20.7	.26	.31	.19	11.4	.13	.35	.18	7.7	.07
	+ Random	.34	.22	15.3	.14	.29	.21	19.0	.32	.32	.19	11.5	.14	.34	.22	10.2	.08
	+ CLP	.37	.18	14.6	.14	.29	.25	18.8	.33	.31	.21	11.2	.14	.33	.22	11.5	.11
	+ Heuristics	.35	.19	15.3	.13	.29	.19	19.2	.31	.31	.22	11.3	.13	.34	.22	11.9	.11
	+ FOCUS	.38	.19	16.1	.13	.29	.21	19.2	.33	.32	.20	11.2	.14	.34	.22	11.2	.12
	+ CLP+	.35	.15	15.8	.13	.29	.19	19.4	.33	.32	.17	11.3	.15	.33	.20	10.4	.10
	BLOOM-7B (Source)	.32	.21	23.1	.15	.28	.21	19.0	.33	.32	.17	11.5	.25	.34	.22	14.3	.18
<u>a</u>	BLOOM-7B (LAPT)	.32	.21	19.4	.14	.21	.21	21.6	.36	.33	.16	11.5	.21	.32	.20	13.0	.14
Ş-	+ Heuristics	.37	.22	19.7	.21	.29	.23	19.5	.38	.31	.19	10.7	.21	.34	.22	11.6	.16
Zero-shot	+ CLP+	.36	.21	18.7	.20	.29	.21	19.5	.40	.31	.21	11.0	.21	.34	.23	10.9	.17
	TigerBot-7B (Source)	.38	.24	23.9	.26	.17	.24	19.4	.57	.33	.21	9.0	.04	.34	.22	12.4	.03
	TigerBot-7B (LAPT)	.36	.21	18.5	.18	.17	.21	21.6	.49	.33	.18	9.8	.13	.32	.21	15.9	.10
	+ Heuristics	.37	.20	16.1	.18	.29	.22	19.6	.40	.32	.17	10.3	.08	.32	.22	8.1	.05
	+ CLP+	.37	.20	14.1	.19	.29	.20	19.8	.41	.34	.22	11.2	.16	.30	.22	8.6	.09
	Mistral-7B (Source)	.36	.25	24.1	.35	.17	.28	23.7	.60	.33	.20	11.2	.21	.32	.22	15.4	.07
	Mistral-7B (LAPT)	.37	.25	24.2	.28	.17	.20	23.4	.60	.33	.18	10.8	.14	.33	.22	16.2	.12
	+ Heuristics	.40	.26	21.2	.22	.29	.20	19.7	.43	.33	.19	10.7	.13	.33	.22	10.6	.14
	+ CLP+	.39	.25	20.2	.21	.28	.20	19.9	.46	.31	.16	11.5	.21	.33	.21	10.2	.16
	BLOOM-1B (Source)	.36	.20	-	.10	.44	.19	-	.32	.34	.17	-	.20	.32	.23	-	.02
	BLOOM-1B (LAPT)	.34	.17	-	.13	.27	.21	-	.34	.32	.16	-	.16	.34	.19	-	.02
	+ Random	.35	.21	-	.16	.29	.21	-	.34	.36	.22	-	.16	.34	.20	-	.06
	+ CLP	.34	.21	-	.17	.30	.20	-	.33	.33	.21	-	.15	.33	.19	-	.08
	+ Heuristics	.37	.23	-	.17	.30	.22	-	.32	.34	.21	-	.15	.32	.19	-	.07
	+ FOCUS	.34	.18	-	.17	.27	.20	-	.36	.37	.20	-	.15	.33	.19	-	.08
	+ CLP+	.35	.20	-	.19	.30	.22	-	.36	.35	.20	-	.15	.31	.18	-	.08
	BLOOM-7B (Source)	.35	.23	-	.29	.40	.19	-	.49	.36	.18	-	.29	.34	.18	-	.11
Few-shot	BLOOM-7B (LAPT)	.36	.24	-	.23	.33	.19	-	.53	.36	.18	-	.23	.36	.18	-	.07
S-A	+ Heuristics	.36	.22	-	.28	.28	.21	-	.46	.35	.21	-	.24	.33	.19	-	.13
ē	+ CLP+	.36	.22	-	.25	.30	.20	-	.46	.36	.22	-	.25	.34	.18	-	.13
_	TigerBot-7B (Source)	.33	.37	-	.42	.16	.34	-	.65	.30	.19	-	.10	.32	.19	-	.03
	TigerBot-7B (LAPT)	.35	.39	-	.36	.16	.34	-	.66	.30	.20	-	.17	.34	.20	-	.09
	+ Heuristics	.35	.26	-	.21	.29	.24	-	.49	.36	.20	-	.09	.35	.21	-	.04
	+ CLP+	.44	.31	-	.31	.30	.21	-	.50	.39	.19	-	.19	.33	.18	-	.06
	Mistral-7B (Source)	.47	.53	-	.48	.16	.42	-	.69	.30	.32	-	.31	.33	.21	-	.12
	Mistral-7B (LAPT)	.41	.46	-	.27	.16	.37	-	.68	.30	.30	-	.26	.37	.34	-	.21
	+ Heuristics	.45	.41	-	.24	.30	.24	-	.49	.34	.18	-	.17	.33	.18	-	.09
	+ CLP+	.39	.47	-	.25	.29	.25	-	.50	.38	.23	-	.23	.34	.20	-	.14

Table 2: Mean performance over five runs with in-language prompting on 500 randomly selected test samples for each dataset. Gray denotes baselines without CVA. **Bold** indicates comparable or better results than the baselines. Darker blue and red indicate higher positive and negative relative performance change over Source, respectively.

5.2 Downstream Performance

We compare the downstream performance of all CVA methods (§3.2) to the Source and LAPT baselines (§4.5). Table 2 shows the zero- and fewshot performance of all models with in-language prompting.⁹ Results using English prompts are included in Table 9 in the Appendix.

Overall, CVA models show comparable or better performance than the baselines in the majority of the cases across tasks and languages using BLOOM-1B as source. Models adapted with simple Random target vocabulary initialization are competitive compared to more sophisticated approaches and the baselines in the majority of the cases – 17 for Source and 26 for LAPT out of 28 cases, respectively. However, they are not as robust with English prompting (see Appendix C.1). CVA with Heuristics also performs similar to the semantic similarity-based methods (i.e. CLP, FOCUS and CLP+) corroborating findings by Downey et al. (2023). They are similar to or better than Source in 18 out of 28 cases, and LAPT in 20 out of 28 cases

without a substantial drop in performance observed in Random with English prompting.

Experiments with larger source models show that adapting BLOOM-7B with Heuristics is generally on par with CLP+ and other semantic similarity-based methods. We also note that it outperforms Source and LAPT in 15 and 19 out of 28 cases across tasks and languages, respectively. When using TigerBot-7B and Mistral-7B as source, we find that CVA models are not always better than the baselines. For instance, CLP+ exhibits similar performance to Source and LAPT in 15 and 14 out of 28 cases, while Heuristics is similar to or better than them in 13 and 14 cases, respectively. This suggests that LLMs such as TigerBot and Mistral, which are not as multilingual as BLOOM, may not perform well with CVA. This is possibly due to less transferable cross-lingual knowledge, and the small amount of target language data included during pre-training. Furthermore, Heuristics CVA might not be suitable with such LLMs, especially for languages that are not included in pre-training (i.e. Arabic and Swahili for TigerBot and Mistral), as we observe poor performance in generative tasks like SUM and SPAN in Arabic and Swahili

⁹Full results are in Table 10 in the Appendix. We only show results with Heuristics and CLP+ for 7B models in Table 2 as two representative approaches for brevity.

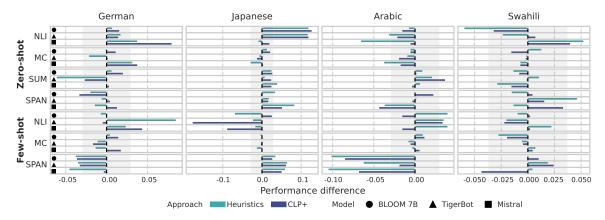


Figure 3: Performance difference between English and in-language prompts. Positive and negative values indicate better performance using in-language or English prompts respectively.

compared to CLP+.

Finally, we observe that language overlaps between source and target models affect downstream performance, similar to inference speedups, especially in generative tasks such as SUM and SPAN. BLOOM-based CVA models show substantial performance improvement in German and Japanese zero-shot SPAN compared to baselines, while they generally achieve competitive or slightly lower performance in Arabic and Swahili across tasks, except for Swahili zero-shot SPAN in BLOOM-1B. CVA models based on TigerBot-7B and Mistral-7B with CLP+ for Arabic and Swahili are competitive to the baselines across generative tasks (3 out of 4 cases in zero-shot tasks regardless of the source model). However, this is not the case for German and Japanese CVA models. 10

6 Analysis

In-language vs. English Prompting. Figure 3 shows the performance difference between English and in-language prompting across models, languages and tasks for two representative CVA methods (Heuristics and CLP+).¹¹

Recent studies have showed that in-language prompting yields lower performance than prompting in English (Lin et al., 2022; Ahuja et al., 2023; Muennighoff et al., 2023). Surprisingly, we find no major performance drop with in-language prompting in the majority of the zero-shot settings across languages. We note similar or better performance with in-language prompting in 11 out of 16 cases.

We also observe a drop of 0.03 or larger (non-shaded areas in Figure 3) in only 6 out of 16 cases. The few-shot settings also exhibited similar trends with substantial performance degradation of 0.03 or more in 4 out of 12 cases, and similar or better performance in 7 out of 12 cases. Some in-language prompting cases with lower performance than English, such as in German across tasks and zero-shot NLI in Arabic and Swahili, can be related to the to-kenization effects discussed in §5.1. Previous studies have also found a strong correlation between tokenization and performance (Rust et al., 2021; Bostrom and Durrett, 2020; Fujii et al., 2023).

LAPT Steps. LAPT is an integral part of CVA (Minixhofer et al., 2022; Dobler and de Melo, 2023; Ostendorff and Rehm, 2023; Downey et al., 2023). However, it is computationally intensive, requiring updating models over a large number of training steps. Therefore, we investigate the relationship between downstream performance and the number of LAPT steps. 12 Figure 4 shows the Kendall's tau (Kendall, 1938) correlation coefficients between them. Overall, LAPT helps improve downstream performance in both zero- and few-shot settings in 69.5% and 59.4% of the cases, respectively.¹³ In particular, both TigerBot and Mistral, which are not as multilingual as BLOOM, tend to benefit more from LAPT, especially in zeroshot SUM and SPAN across languages. This suggests that LAPT helps CVA models to increase target language knowledge and reach a performance similar BLOOM-7B (Source) in a similar number of steps.

¹⁰TigerBot is built on top of LLaMA2, with German being the largest among non-English languages in the pre-training corpus (0.17%) (Touvron et al., 2023b).

¹¹One heuristic- and one semantic similarity-based method.

¹²Every 2k steps starting from 1k and every 10k after 13k. ¹³We observe similar trends with English prompting (Figure 6 in the Appendix).

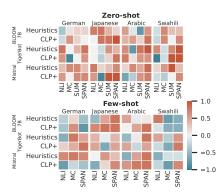


Figure 4: Kendall's τ correlation between the number of LAPT steps and performance (in-language prompting).

Examining the correlation by task across zeroand few-shot settings, we often observe negative or no correlation in classification tasks like NLI and MC. In contrast, SPAN and SUM generally benefit from LAPT in zero-shot settings across languages, in addition to few-shot SPAN in Japanese and Arabic. We hypothesize that zero-shot generative tasks, i.e. SUM and SPAN, can be more challenging than the other text classification tasks (Davletov et al., 2021; Yamaguchi et al., 2022), and thus require better target language representations to perform well.

LoRA Rank r. There is a trade-off between computational efficiency and performance when adapting LLMs with LoRA (Hu et al., 2021). We further analyze how the LoRA rank affects performance in CVA. To keep computational costs low, we experiment by setting $r = \{8, 32, 64, 128\}$ using BLOOM-1B on SPAN in Japanese and Swahili where we observe large performance variations (Table 2). Figure 5 shows how performance changes with respect to r. On the one hand, the performance of CVA models does not generally increase with r in the zero-shot setting. On the other hand, performance improves with r in the few-shot setting. This suggests that setting r = 8 is a reasonable choice in zero-shot settings. Increasing r to 32, 64 or 128 can yield better few-shot performance but results to higher computational costs. For instance, the best-performing Swahili model (r = 64) results in a 14% increase in the number of trainable parameters compared to r = 8.

7 Recommendations

Our findings suggest that CVA offers substantial inference speedups across tasks, languages and models regardless of the target embedding initialization

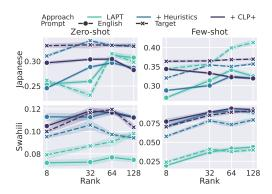


Figure 5: Performance changes in SPAN with respect to LoRA rank r.

approach. However, downstream performance is sensitive to the embedding initialization and LoRA fine-tuning. Therefore, we provide the following recommendations to researchers and practitioners:

- Simple Heuristics-based initialization should be used to save computational costs when the source model is sufficiently multilingual, covering several languages and scripts. This should also be the case when the target language is included in the source model pre-training data.
- 2. Semantic similarity-based initialization methods (e.g. FOCUS, CLP, CLP+) should be used in cases where the target language is not included in the source model pre-training data, to obtain better downstream performance.
- 3. Careful cost-benefit consideration is needed to choose an optimal LoRA rank r. A low rank (r=8) is a good starting point in zero-shot settings considering performance and computational costs; r=32 or larger is recommended in few-shot settings.

8 Conclusion

We have conducted an extensive study on the effectiveness of CVA on LLM inference efficiency and performance. Our experiments in four diverse languages demonstrated that CVA substantially contributes to LLM inference speedups of up to 271.5% while maintaining comparable downstream performance to baselines when adapting multilingual LLMs. We supplement our results and analysis with specific recommendations for effective CVA with LLMs. In future work, we plan to explore various inference-aware methods for cross-lingual transfer, such as cost-effective subword vocabulary selection (Gee et al., 2023).

Limitations

Prompt Tuning. We use a translated version of in-language prompts from English. This may affect the downstream performance due to machine translation noise, underestimating the performance of in-language prompting.

Languages. This study covers four linguistically diverse languages (German, Arabic, Japanese, and Swahili), following previous work on CVA that has also tested a similar number of languages. For instance, de Vries and Nissim (2021) tested two languages, and Dobler and de Melo (2023) tested five languages. Nonetheless, exploring more languages is an interesting avenue for future work but out of the scope of this paper given our limited computing capacity.

Model Size. We use LLMs of various sizes ranging from 1B to 7B, which are far larger than those tested in previous CVA studies. For example, Dobler and de Melo (2023), Liu et al. (2024), and Downey et al. (2023) use XLM-R (Conneau et al., 2020) (2.8M). Note that inference efficiency measured by the number of processed (or generated) tokens is not affected by the model size. However, investigating the performance of CVA approaches with larger models would be valuable in future studies.

Acknowledgments

We would like to thank Ahmed Alajrami for proof-reading Arabic prompts, and Olga Iakovenko, Constantinos Karouzos, and Huiyin Xue for their comments. We acknowledge IT Services at the University of Sheffield for the provision of services for high-performance computing. AY is supported by the Engineering and Physical Sciences Research Council (EPSRC) [grant number EP/W524360/1] and the Japan Student Services Organization (JASSO) Student Exchange Support Program (Graduate Scholarship for Degree Seeking Students). This work is also partly supported by EPSRC project EP/T02450X/1.

References

Orevaoghene Ahia, Sachin Kumar, Hila Gonen, Jungo Kasai, David Mortensen, Noah Smith, and Yulia Tsvetkov. 2023. Do all languages cost the same? tokenization in the era of commercial language models. In *Proceedings of the 2023 Conference on Empirical Methods in Natural Language Processing*,

pages 9904–9923, Singapore. Association for Computational Linguistics.

Kabir Ahuja, Harshita Diddee, Rishav Hada, Millicent Ochieng, Krithika Ramesh, Prachi Jain, Akshay Nambi, Tanuja Ganu, Sameer Segal, Mohamed Ahmed, Kalika Bali, and Sunayana Sitaram. 2023.
MEGA: Multilingual evaluation of generative AI. In Proceedings of the 2023 Conference on Empirical Methods in Natural Language Processing, pages 4232–4267, Singapore. Association for Computational Linguistics.

Rami Al-Rfou, Dokook Choe, Noah Constant, Mandy Guo, and Llion Jones. 2019. Character-level language modeling with deeper self-attention. *Proceedings of the AAAI Conference on Artificial Intelligence*, 33(01):3159–3166.

Mehdi Ali, Michael Fromm, Klaudia Thellmann, Richard Rutmann, Max Lübbering, Johannes Leveling, Katrin Klug, Jan Ebert, Niclas Doll, Jasper Schulze Buschhoff, Charvi Jain, Alexander Arno Weber, Lena Jurkschat, Hammam Abdelwahab, Chelsea John, Pedro Ortiz Suarez, Malte Ostendorff, Samuel Weinbach, Rafet Sifa, Stefan Kesselheim, and Nicolas Flores-Herr. 2023. Tokenizer choice for LLM training: Negligible or crucial? *ArXiv*, abs/2310.08754.

Wissam Antoun, Fady Baly, and Hazem Hajj. 2021. AraGPT2: Pre-trained transformer for Arabic language generation. In *Proceedings of the Sixth Arabic Natural Language Processing Workshop*, pages 196–207, Kyiv, Ukraine (Virtual). Association for Computational Linguistics.

Mikel Artetxe, Sebastian Ruder, and Dani Yogatama. 2020. On the cross-lingual transferability of monolingual representations. In *Proceedings of the 58th Annual Meeting of the Association for Computational Linguistics*, pages 4623–4637, Online. Association for Computational Linguistics.

Abhinand Balachandran. 2023. Tamil-LLaMA: A new Tamil language model based on LLaMA 2. *ArXiv*, abs/2311.05845.

Yoshua Bengio, Réjean Ducharme, and Pascal Vincent. 2000. A neural probabilistic language model. In *Advances in Neural Information Processing Systems*, volume 13. MIT Press.

Piotr Bojanowski, Edouard Grave, Armand Joulin, and Tomas Mikolov. 2017. Enriching word vectors with subword information. *Transactions of the Association for Computational Linguistics*, 5:135–146.

Kaj Bostrom and Greg Durrett. 2020. Byte pair encoding is suboptimal for language model pretraining. In *Findings of the Association for Computational Linguistics: EMNLP 2020*, pages 4617–4624, Online. Association for Computational Linguistics.

Ethan C. Chau, Lucy H. Lin, and Noah A. Smith. 2020. Parsing with multilingual BERT, a small corpus, and

- a small treebank. In *Findings of the Association for Computational Linguistics: EMNLP 2020*, pages 1324–1334, Online. Association for Computational Linguistics.
- Ye Chen, Wei Cai, Liangmin Wu, Xiaowei Li, Zhanxuan Xin, and Cong Fu. 2023. TigerBot: An open multilingual multitask LLM. *ArXiv*, abs/2312.08688.
- Alexis Conneau, Kartikay Khandelwal, Naman Goyal, Vishrav Chaudhary, Guillaume Wenzek, Francisco Guzmán, Edouard Grave, Myle Ott, Luke Zettlemoyer, and Veselin Stoyanov. 2020. Unsupervised cross-lingual representation learning at scale. In *Proceedings of the 58th Annual Meeting of the Association for Computational Linguistics*, pages 8440–8451, Online. Association for Computational Linguistics.
- Alexis Conneau, Ruty Rinott, Guillaume Lample, Adina Williams, Samuel Bowman, Holger Schwenk, and Veselin Stoyanov. 2018. XNLI: Evaluating crosslingual sentence representations. In *Proceedings of the 2018 Conference on Empirical Methods in Natural Language Processing*, pages 2475–2485, Brussels, Belgium. Association for Computational Linguistics.
- Yiming Cui, Ziqing Yang, and Xin Yao. 2023. Efficient and effective text encoding for Chinese LLaMA and Alpaca. *ArXiv*, abs/2304.08177.
- Adis Davletov, Nikolay Arefyev, Denis Gordeev, and Alexey Rey. 2021. LIORI at SemEval-2021 task 2: Span prediction and binary classification approaches to word-in-context disambiguation. In *Proceedings of the 15th International Workshop on Semantic Evaluation (SemEval-2021)*, pages 780–786, Online. Association for Computational Linguistics.
- Wietse de Vries and Malvina Nissim. 2021. As good as new. how to successfully recycle English GPT-2 to make models for other languages. In *Findings of the Association for Computational Linguistics: ACL-IJCNLP 2021*, pages 836–846, Online. Association for Computational Linguistics.
- Konstantin Dobler and Gerard de Melo. 2023. FOCUS: Effective embedding initialization for monolingual specialization of multilingual models. In *Proceedings of the 2023 Conference on Empirical Methods in Natural Language Processing*, pages 13440–13454, Singapore. Association for Computational Linguistics
- C.M. Downey, Terra Blevins, Nora Goldfine, and Shane Steinert-Threlkeld. 2023. Embedding structure matters: Comparing methods to adapt multilingual vocabularies to new languages. In *Proceedings of the 3rd Workshop on Multi-lingual Representation Learning (MRL)*, pages 268–281, Singapore. Association for Computational Linguistics.
- Kazuki Fujii, Taishi Nakamura, Mengsay Loem, Hiroki Iida, Masanari Ohi, Kakeru Hattori, Hirai Shota, Sakae Mizuki, Rio Yokota, and Naoaki Okazaki.

- 2024. Continual pre-training for cross-lingual LLM adaptation: Enhancing Japanese language capabilities. *ArXiv*, abs/2404.17790.
- Takuro Fujii, Koki Shibata, Atsuki Yamaguchi, Terufumi Morishita, and Yasuhiro Sogawa. 2023. How do different tokenizers perform on downstream tasks in scriptio continua languages?: A case study in Japanese. In *Proceedings of the 61st Annual Meeting of the Association for Computational Linguistics* (Volume 4: Student Research Workshop), pages 39–49, Toronto, Canada. Association for Computational Linguistics.
- Leonidas Gee, Leonardo Rigutini, Marco Ernandes, and Andrea Zugarini. 2023. Multi-word tokenization for sequence compression. In *Proceedings of the 2023 Conference on Empirical Methods in Natural Language Processing: Industry Track*, pages 612–621, Singapore. Association for Computational Linguistics.
- Edward Gow-Smith, Harish Tayyar Madabushi, Carolina Scarton, and Aline Villavicencio. 2022. Improving tokenisation by alternative treatment of spaces. In *Proceedings of the 2022 Conference on Empirical Methods in Natural Language Processing*, pages 11430–11443, Abu Dhabi, United Arab Emirates. Association for Computational Linguistics.
- Tahmid Hasan, Abhik Bhattacharjee, Md. Saiful Islam, Kazi Mubasshir, Yuan-Fang Li, Yong-Bin Kang, M. Sohel Rahman, and Rifat Shahriyar. 2021. XL-sum: Large-scale multilingual abstractive summarization for 44 languages. In *Findings of the Association for Computational Linguistics: ACL-IJCNLP 2021*, pages 4693–4703, Online. Association for Computational Linguistics.
- Valentin Hofmann, Hinrich Schuetze, and Janet Pierrehumbert. 2022. An embarrassingly simple method to mitigate undesirable properties of pretrained language model tokenizers. In *Proceedings of the 60th Annual Meeting of the Association for Computational Linguistics (Volume 2: Short Papers)*, pages 385–393, Dublin, Ireland. Association for Computational Linguistics.
- J. Edward Hu, Yelong Shen, Phillip Wallis, Zeyuan Allen-Zhu, Yuanzhi Li, Shean Wang, and Weizhu Chen. 2021. LoRA: Low-rank adaptation of large language models. *ArXiv*, abs/2106.09685.
- Timm Jansen, Yangling Tong, Victoria Zevallos, and Pedro Ortiz Suarez. 2022. Perplexed by quality: A perplexity-based method for adult and harmful content detection in multilingual heterogeneous web data. *ArXiv*, abs/2212.10440.
- Albert Qiaochu Jiang, Alexandre Sablayrolles, Arthur Mensch, Chris Bamford, Devendra Singh Chaplot, Diego de Las Casas, Florian Bressand, Gianna Lengyel, Guillaume Lample, Lucile Saulnier, L'elio Renard Lavaud, Marie-Anne Lachaux, Pierre Stock, Teven Le Scao, Thibaut Lavril, Thomas Wang,

- Timothée Lacroix, and William El Sayed. 2023. Mistral 7B. *ArXiv*, abs/2310.06825.
- M. G. Kendall. 1938. A new measure of rank correlation. *Biometrika*, 30(1/2):81–93.
- Taku Kudo. 2018. Subword regularization: Improving neural network translation models with multiple subword candidates. In *Proceedings of the 56th Annual Meeting of the Association for Computational Linguistics (Volume 1: Long Papers)*, pages 66–75, Melbourne, Australia. Association for Computational Linguistics.
- Kentaro Kurihara, Daisuke Kawahara, and Tomohide Shibata. 2022. JGLUE: Japanese general language understanding evaluation. In *Proceedings of the Thirteenth Language Resources and Evaluation Conference*, pages 2957–2966, Marseille, France. European Language Resources Association.
- Celio H. N. Larcher, Marcos Piau, Paulo Finardi, Pedro Gengo, Piero Esposito, and Vinicius F. Carid'a. 2023. Cabrita: Closing the gap for foreign languages. *ArXiv*, abs/2308.11878.
- Quentin Lhoest, Albert Villanova del Moral, Yacine Jernite, Abhishek Thakur, Patrick von Platen, Suraj Patil, Julien Chaumond, Mariama Drame, Julien Plu, Lewis Tunstall, Joe Davison, Mario Šaško, Gunjan Chhablani, Bhavitvya Malik, Simon Brandeis, Teven Le Scao, Victor Sanh, Canwen Xu, Nicolas Patry, Angelina McMillan-Major, Philipp Schmid, Sylvain Gugger, Clément Delangue, Théo Matussière, Lysandre Debut, Stas Bekman, Pierric Cistac, Thibault Goehringer, Victor Mustar, François Lagunas, Alexander Rush, and Thomas Wolf. 2021. Datasets: A community library for natural language processing. In Proceedings of the 2021 Conference on Empirical Methods in Natural Language Processing: System Demonstrations, pages 175-184, Online and Punta Cana, Dominican Republic. Association for Computational Linguistics.
- Bill Yuchen Lin, Seyeon Lee, Xiaoyang Qiao, and Xiang Ren. 2021. Common sense beyond English: Evaluating and improving multilingual language models for commonsense reasoning. In *Proceedings of the 59th Annual Meeting of the Association for Computational Linguistics and the 11th International Joint Conference on Natural Language Processing (Volume 1: Long Papers)*, pages 1274–1287, Online. Association for Computational Linguistics.
- Chin-Yew Lin. 2004. ROUGE: A package for automatic evaluation of summaries. In *Text Summarization Branches Out*, pages 74–81, Barcelona, Spain. Association for Computational Linguistics.
- Xi Victoria Lin, Todor Mihaylov, Mikel Artetxe, Tianlu Wang, Shuohui Chen, Daniel Simig, Myle Ott, Naman Goyal, Shruti Bhosale, Jingfei Du, Ramakanth Pasunuru, Sam Shleifer, Punit Singh Koura, Vishrav Chaudhary, Brian O'Horo, Jeff Wang, Luke Zettlemoyer, Zornitsa Kozareva, Mona Diab, Veselin Stoyanov, and Xian Li. 2022. Few-shot learning with

- multilingual generative language models. In *Proceedings of the 2022 Conference on Empirical Methods in Natural Language Processing*, pages 9019–9052, Abu Dhabi, United Arab Emirates. Association for Computational Linguistics.
- Yihong Liu, Peiqin Lin, Mingyang Wang, and Hinrich Schuetze. 2024. OFA: A framework of initializing unseen subword embeddings for efficient large-scale multilingual continued pretraining. In *Findings of the Association for Computational Linguistics: NAACL* 2024, pages 1067–1097, Mexico City, Mexico. Association for Computational Linguistics.
- Sourab Mangrulkar, Sylvain Gugger, Lysandre Debut, Younes Belkada, Sayak Paul, and Benjamin Bossan. 2022. PEFT: State-of-the-art parameter-efficient finetuning methods. https://github.com/huggingfa ce/peft.
- Andre Martins and Ramon Astudillo. 2016. From softmax to sparsemax: A sparse model of attention and multi-label classification. In *Proceedings of The 33rd International Conference on Machine Learning*, volume 48 of *Proceedings of Machine Learning Research*, pages 1614–1623, New York, New York, USA. PMLR.
- Tomas Mikolov, Ilya Sutskever, Kai Chen, Greg S Corrado, and Jeff Dean. 2013. Distributed representations of words and phrases and their compositionality. In *Advances in Neural Information Processing Systems*, volume 26. Curran Associates, Inc.
- Benjamin Minixhofer, Fabian Paischer, and Navid Rekabsaz. 2022. WECHSEL: Effective initialization of subword embeddings for cross-lingual transfer of monolingual language models. In *Proceedings of the 2022 Conference of the North American Chapter of the Association for Computational Linguistics: Human Language Technologies*, pages 3992–4006, Seattle, United States. Association for Computational Linguistics.
- Niklas Muennighoff, Thomas Wang, Lintang Sutawika, Adam Roberts, Stella Biderman, Teven Le Scao, M Saiful Bari, Sheng Shen, Zheng Xin Yong, Hailey Schoelkopf, Xiangru Tang, Dragomir Radev, Alham Fikri Aji, Khalid Almubarak, Samuel Albanie, Zaid Alyafeai, Albert Webson, Edward Raff, and Colin Raffel. 2023. Crosslingual generalization through multitask finetuning. In *Proceedings of the 61st Annual Meeting of the Association for Computational Linguistics (Volume 1: Long Papers)*, pages 15991–16111, Toronto, Canada. Association for Computational Linguistics.
- Benjamin Muller, Antonios Anastasopoulos, Benoît Sagot, and Djamé Seddah. 2021. When being unseen from mBERT is just the beginning: Handling new languages with multilingual language models. In Proceedings of the 2021 Conference of the North American Chapter of the Association for Computational Linguistics: Human Language Technologies, pages 448–462, Online. Association for Computational Linguistics.

OpenAI. 2023. GPT-4 technical report. *ArXiv*, abs/2303.08774.

Malte Ostendorff and Georg Rehm. 2023. Efficient language model training through cross-lingual and progressive transfer learning. *ArXiv*, abs/2301.09626.

Adam Paszke, Sam Gross, Francisco Massa, Adam Lerer, James Bradbury, Gregory Chanan, Trevor Killeen, Zeming Lin, Natalia Gimelshein, Luca Antiga, Alban Desmaison, Andreas Kopf, Edward Yang, Zachary DeVito, Martin Raison, Alykhan Tejani, Sasank Chilamkurthy, Benoit Steiner, Lu Fang, Junjie Bai, and Soumith Chintala. 2019. PyTorch: An imperative style, high-performance deep learning library. In H. Wallach, H. Larochelle, A. Beygelzimer, F. d'Alché-Buc, E. Fox, and R. Garnett, editors, Advances in Neural Information Processing Systems 32, pages 8024–8035. Curran Associates, Inc.

Aleksandar Petrov, Emanuele La Malfa, Philip Torr, and Adel Bibi. 2023. Language model tokenizers introduce unfairness between languages. In *Thirty-seventh Conference on Neural Information Processing Systems*.

Kunat Pipatanakul, Phatrasek Jirabovonvisut, Potsawee Manakul, Sittipong Sripaisarnmongkol, Ruangsak Patomwong, Pathomporn Chokchainant, and Kasima Tharnpipitchai. 2023. Typhoon: Thai large language models. *ArXiv*, abs/2312.13951.

Phillip Rust, Jonas Pfeiffer, Ivan Vulić, Sebastian Ruder, and Iryna Gurevych. 2021. How good is your tokenizer? on the monolingual performance of multilingual language models. In *Proceedings of the 59th Annual Meeting of the Association for Computational Linguistics and the 11th International Joint Conference on Natural Language Processing (Volume 1: Long Papers)*, pages 3118–3135, Online. Association for Computational Linguistics.

Teven Le Scao, Angela Fan, Christopher Akiki, Ellie Pavlick, Suzana Ili'c, Daniel Hesslow, Roman Castagn'e, Alexandra Sasha Luccioni, Franccois Yvon, Matthias Gallé, Jonathan Tow, Alexander M. Rush, Stella Biderman, Albert Webson, Pawan Sasanka Ammanamanchi, Thomas Wang, Benoît Sagot, Niklas Muennighoff, Albert Villanova del Moral, Olatunji Ruwase, Rachel Bawden, Stas Bekman, Angelina McMillan-Major, Iz Beltagy, Huu Nguyen, Lucile Saulnier, Samson Tan, Pedro Ortiz Suarez, Victor Sanh, Hugo Laurenccon, Yacine Jernite, Julien Launay, Margaret Mitchell, Colin Raffel, Aaron Gokaslan, Adi Simhi, Aitor Soroa Etxabe, Alham Fikri Aji, Amit Alfassy, Anna Rogers, Ariel Kreisberg Nitzav, Canwen Xu, Chenghao Mou, Chris C. Emezue, Christopher Klamm, Colin Leong, Daniel Alexander van Strien, David Ifeoluwa Adelani, Dragomir R. Radev, Eduardo Gonz'alez Ponferrada, Efrat Levkovizh, Ethan Kim, Eyal Natan, Francesco De Toni, Gérard Dupont, Germán Kruszewski, Giada Pistilli, Hady ElSahar, Hamza Benyamina, Hieu Trung Tran, Ian Yu, Idris Abdulmumin, Isaac Johnson, Itziar Gonzalez-Dios, Javier

de la Rosa, Jenny Chim, Jesse Dodge, Jian Zhu, Jonathan Chang, Jorg Frohberg, Josephine L. Tobing, Joydeep Bhattacharjee, Khalid Almubarak, Kimbo Chen, Kyle Lo, Leandro von Werra, Leon Weber, Long Phan, Loubna Ben Allal, Ludovic Tanguy, Manan Dey, Manuel Romero Muñoz, Maraim Masoud, María Grandury, Mario vSavsko, Max Huang, Maximin Coavoux, Mayank Singh, Mike Tian-Jian Jiang, Minh Chien Vu, Mohammad Ali Jauhar, Mustafa Ghaleb, Nishant Subramani, Nora Kassner, Nurulaqilla Khamis, Olivier Nguyen, Omar Espejel, Ona de Gibert, Paulo Villegas, Peter Henderson, Pierre Colombo, Priscilla Amuok, Quentin Lhoest, Rheza Harliman, Rishi Bommasani, Roberto L'opez, Rui Ribeiro, Salomey Osei, Sampo Pyysalo, Sebastian Nagel, Shamik Bose, Shamsuddeen Hassan Muhammad, Shanya Sharma Sharma, S. Longpre, So maieh Nikpoor, S. Silberberg, Suhas Pai, Sydney Zink, Tiago Timponi Torrent, Timo Schick, Tristan Thrush, Valentin Danchev, Vassilina Nikoulina, Veronika Laippala, Violette Lepercq, Vrinda Prabhu, Zaid Alyafeai, Zeerak Talat, Arun Raja, Benjamin Heinzerling, Chenglei Si, Elizabeth Salesky, Sabrina J. Mielke, Wilson Y. Lee, Abheesht Sharma, Andrea Santilli, Antoine Chaffin, Arnaud Stiegler, Debajyoti Datta, Eliza Szczechla, Gunjan Chhablani, Han Wang, Harshit Pandey, Hendrik Strobelt, Jason Alan Fries, Jos Rozen, Leo Gao, Lintang Sutawika, M Saiful Bari, Maged S. Al-Shaibani, Matteo Manica, Nihal V. Nayak, Ryan Teehan, Samuel Albanie, Sheng Shen, Srulik Ben-David, Stephen H. Bach, Taewoon Kim, Tali Bers, Thibault Févry, Trishala Neeraj, Urmish Thakker, Vikas Raunak, Xiang Tang, Zheng-Xin Yong, Zhiqing Sun, Shaked Brody, Y Uri, Hadar Tojarieh, Adam Roberts, Hyung Won Chung, Jaesung Tae, Jason Phang, Ofir Press, Conglong Li, Deepak Narayanan, Hatim Bourfoune, Jared Casper, Jeff Rasley, Max Ryabinin, Mayank Mishra, Minjia Zhang, Mohammad Shoeybi, Myriam Peyrounette, Nicolas Patry, Nouamane Tazi, Omar Sanseviero, Patrick von Platen, Pierre Cornette, Pierre Franccois Lavall'ee, Rémi Lacroix, Samyam Rajbhandari, Sanchit Gandhi, Shaden Smith, Stéphane Requena, Suraj Patil, Tim Dettmers, Ahmed Baruwa, Amanpreet Singh, Anastasia Cheveleva, Anne-Laure Ligozat, Arjun Subramonian, Aur'elie N'ev'eol, Charles Lovering, Daniel H Garrette, Deepak R. Tunuguntla, Ehud Reiter, Ekaterina Taktasheva, Ekaterina Voloshina, Eli Bogdanov, Genta Indra Winata, Hailey Schoelkopf, Jan-Christoph Kalo, Jekaterina Novikova, Jessica Zosa Forde, Xiangru Tang, Jungo Kasai, Ken Kawamura, Liam Hazan, Marine Carpuat, Miruna Clinciu, Najoung Kim, Newton Cheng, Oleg Serikov, Omer Antverg, Oskar van der Wal, Rui Zhang, Ruochen Zhang, Sebastian Gehrmann, Shachar Mirkin, S. Osher Pais, Tatiana Shavrina, Thomas Scialom, Tian Yun, Tomasz Limisiewicz, Verena Rieser, Vitaly Protasov, Vladislav Mikhailov, Yada Pruksachatkun, Yonatan Belinkov, Zachary Bamberger, Zdenvek Kasner, Zdeněk Kasner, Amanda Pestana, Amir Feizpour, Ammar Khan, Amy Faranak, Ananda Santa Rosa Santos, Anthony Hevia, Antigona Unldreaj, Arash Aghagol, Arezoo Abdollahi, Aycha Tammour, Azadeh HajiHosseini, Bahareh Behroozi, Benjamin Ayoade Ajibade, Bharat Kumar Saxena, Carlos Muñoz Ferrandis, Danish Contractor, David M. Lansky, Davis David, Douwe Kiela, Duong Anh Nguyen, Edward Tan, Emi Baylor, Ezinwanne Ozoani, Fatim Tahirah Mirza, Frankline Ononiwu, Habib Rezanejad, H.A. Jones, Indrani Bhattacharya, Irene Solaiman, Irina Sedenko, Isar Nejadgholi, Jan Passmore, Joshua Seltzer, Julio Bonis Sanz, Karen Fort, Lívia Dutra, Mairon Samagaio, Maraim Elbadri, Margot Mieskes, Marissa Gerchick, Martha Akinlolu, Michael McKenna, Mike Qiu, Muhammed Ghauri, Mykola Burynok, Nafis Abrar, Nazneen Rajani, Nour Elkott, Nourhan Fahmy, Olanrewaju Samuel, Ran An, R. P. Kromann, Ryan Hao, Samira Alizadeh, Sarmad Shubber, Silas L. Wang, Sourav Roy, Sylvain Viguier, Thanh-Cong Le, Tobi Oyebade, Trieu Nguyen Hai Le, Yoyo Yang, Zachary Kyle Nguyen, Abhinav Ramesh Kashyap, Alfredo Palasciano, Alison Callahan, Anima Shukla, Antonio Miranda-Escalada, Ayush Kumar Singh, Benjamin Beilharz, Bo Wang, Caio Matheus Fonseca de Brito, Chenxi Zhou, Chirag Jain, Chuxin Xu, Clémentine Fourrier, Daniel Le'on Perin'an, Daniel Molano, Dian Yu, Enrique Manjavacas, Fabio Barth, Florian Fuhrimann, Gabriel Altay, Giyaseddin Bayrak, Gully Burns, Helena U. Vrabec, Iman I.B. Bello, Isha Dash, Ji Soo Kang, John Giorgi, Jonas Golde, Jose David Posada, Karthi Sivaraman, Lokesh Bulchandani, Lu Liu, Luisa Shinzato, Madeleine Hahn de Bykhovetz, Maiko Takeuchi, Marc Pàmies, María Andrea Castillo, Marianna Nezhurina, Mario Sanger, Matthias Samwald, Michael Cullan, Michael Weinberg, M Wolf, Mina Mihaljcic, Minna Liu, Moritz Freidank, Myungsun Kang, Natasha Seelam, Nathan Dahlberg, Nicholas Michio Broad, Nikolaus Muellner, Pascale Fung, Patricia Haller, R. Chandrasekhar, Renata Eisenberg, Robert Martin, Rodrigo L. Canalli, Rosaline Su, Ruisi Su, Samuel Cahyawijaya, Samuele Garda, Shlok S Deshmukh, Shubhanshu Mishra, Sid Kiblawi, Simon Ott, Sinee Sang-aroonsiri, Srishti Kumar, Stefan Schweter, Sushil Pratap Bharati, Tanmay Laud, Th'eo Gigant, Tomoya Kainuma, Wojciech Kusa, Yanis Labrak, Yashasvi Bajaj, Y. Venkatraman, Yifan Xu, Ying Xu, Yu Xu, Zhee Xao Tan, Zhongli Xie, Zifan Ye, Mathilde Bras, Younes Belkada, and Thomas Wolf. 2022. BLOOM: A 176b-parameter open-access multilingual language model. ArXiv, abs/2211.05100.

Mike Schuster and Kaisuke Nakajima. 2012. Japanese and Korean voice search. In 2012 IEEE International Conference on Acoustics, Speech and Signal Processing (ICASSP), pages 5149–5152.

Thomas Scialom, Paul-Alexis Dray, Sylvain Lamprier, Benjamin Piwowarski, and Jacopo Staiano. 2020. MLSUM: The multilingual summarization corpus. In *Proceedings of the 2020 Conference on Empirical Methods in Natural Language Processing (EMNLP)*, pages 8051–8067, Online. Association for Computational Linguistics.

Rico Sennrich, Barry Haddow, and Alexandra Birch. 2016. Neural machine translation of rare words with subword units. In *Proceedings of the 54th Annual Meeting of the Association for Computational Linguistics (Volume 1: Long Papers)*, pages 1715–1725, Berlin, Germany. Association for Computational Linguistics.

Jimin Sun, Patrick Fernandes, Xinyi Wang, and Graham Neubig. 2023. A multi-dimensional evaluation of tokenizer-free multilingual pretrained models. In Findings of the Association for Computational Linguistics: EACL 2023, pages 1725–1735, Dubrovnik, Croatia. Association for Computational Linguistics.

Alon Talmor, Jonathan Herzig, Nicholas Lourie, and Jonathan Berant. 2019. CommonsenseQA: A question answering challenge targeting commonsense knowledge. In *Proceedings of the 2019 Conference of the North American Chapter of the Association for Computational Linguistics: Human Language Technologies, Volume 1 (Long and Short Papers)*, pages 4149–4158, Minneapolis, Minnesota. Association for Computational Linguistics.

Cagri Toraman, Eyup Halit Yilmaz, Furkan Şahinuç, and Oguzhan Ozcelik. 2023. Impact of tokenization on language models: An analysis for Turkish. *ACM Trans. Asian Low-Resour. Lang. Inf. Process.*, 22(4).

Hugo Touvron, Thibaut Lavril, Gautier Izacard, Xavier Martinet, Marie-Anne Lachaux, Timothée Lacroix, Baptiste Rozière, Naman Goyal, Eric Hambro, Faisal Azhar, Aurelien Rodriguez, Armand Joulin, Edouard Grave, and Guillaume Lample. 2023a. LLaMA: Open and efficient foundation language models. *ArXiv*, abs/2302.13971.

Hugo Touvron, Louis Martin, Kevin R. Stone, Peter Albert, Amjad Almahairi, Yasmine Babaei, Nikolay Bashlykov, Soumya Batra, Prajjwal Bhargava, Shruti Bhosale, Daniel M. Bikel, Lukas Blecher, Cristian Cantón Ferrer, Moya Chen, Guillem Cucurull, David Esiobu, Jude Fernandes, Jeremy Fu, Wenyin Fu, Brian Fuller, Cynthia Gao, Vedanuj Goswami, Naman Goyal, Anthony S. Hartshorn, Saghar Hosseini, Rui Hou, Hakan Inan, Marcin Kardas, Viktor Kerkez, Madian Khabsa, Isabel M. Kloumann, A. V. Korenev, Punit Singh Koura, Marie-Anne Lachaux, Thibaut Lavril, Jenya Lee, Diana Liskovich, Yinghai Lu, Yuning Mao, Xavier Martinet, Todor Mihaylov, Pushkar Mishra, Igor Molybog, Yixin Nie, Andrew Poulton, Jeremy Reizenstein, Rashi Rungta, Kalyan Saladi, Alan Schelten, Ruan Silva, Eric Michael Smith, R. Subramanian, Xia Tan, Binh Tang, Ross Taylor, Adina Williams, Jian Xiang Kuan, Puxin Xu, Zhengxu Yan, Iliyan Zarov, Yuchen Zhang, Angela Fan, Melanie Kambadur, Sharan Narang, Aurelien Rodriguez, Robert Stojnic, Sergey Edunov, and Thomas Scialom. 2023b. LLaMA 2: Open foundation and fine-tuned chat models. ArXiv, abs/2307.09288.

Ke M. Tran. 2019. From English to foreign languages: Transferring pre-trained language models. *ArXiv*, abs/2002.07306.

- Asahi Ushio, Yi Zhou, and Jose Camacho-Collados. 2023. Efficient multilingual language model compression through vocabulary trimming. In *Findings of the Association for Computational Linguistics: EMNLP 2023*, pages 14725–14739, Singapore. Association for Computational Linguistics.
- Zihan Wang, Karthikeyan K, Stephen Mayhew, and Dan Roth. 2020. Extending multilingual BERT to low-resource languages. In *Findings of the Association for Computational Linguistics: EMNLP 2020*, pages 2649–2656, Online. Association for Computational Linguistics.
- Barack W. Wanjawa, Lilian D. A. Wanzare, Florence Indede, Owen Mconyango, Lawrence Muchemi, and Edward Ombui. 2023. KenSwQuAD—A question answering dataset for swahili low-resource language. *ACM Trans. Asian Low-Resour. Lang. Inf. Process.*, 22(4).
- Miles Williams and Nikolaos Aletras. 2023. Frustratingly simple memory efficiency for pre-trained language models via dynamic embedding pruning. *ArXiv*, abs/2309.08708.
- Thomas Wolf, Lysandre Debut, Victor Sanh, Julien Chaumond, Clement Delangue, Anthony Moi, Pierric Cistac, Tim Rault, Remi Louf, Morgan Funtowicz, Joe Davison, Sam Shleifer, Patrick von Platen, Clara Ma, Yacine Jernite, Julien Plu, Canwen Xu, Teven Le Scao, Sylvain Gugger, Mariama Drame, Quentin Lhoest, and Alexander Rush. 2020. Transformers: State-of-the-art natural language processing. In Proceedings of the 2020 Conference on Empirical Methods in Natural Language Processing: System Demonstrations, pages 38–45, Online. Association for Computational Linguistics.
- Linting Xue, Aditya Barua, Noah Constant, Rami Al-Rfou, Sharan Narang, Mihir Kale, Adam Roberts, and Colin Raffel. 2022. ByT5: Towards a token-free future with pre-trained byte-to-byte models. *Transactions of the Association for Computational Linguistics*, 10:291–306.
- Atsuki Yamaguchi, Gaku Morio, Hiroaki Ozaki, and Yasuhiro Sogawa. 2022. Hitachi at SemEval-2022 task 2: On the effectiveness of span-based classification approaches for multilingual idiomaticity detection. In *Proceedings of the 16th International Workshop on Semantic Evaluation (SemEval-2022)*, pages 135–144, Seattle, United States. Association for Computational Linguistics.
- Zheng Xin Yong, Hailey Schoelkopf, Niklas Muennighoff, Alham Fikri Aji, David Ifeoluwa Adelani, Khalid Almubarak, M Saiful Bari, Lintang Sutawika, Jungo Kasai, Ahmed Baruwa, Genta Winata, Stella Biderman, Edward Raff, Dragomir Radev, and Vassilina Nikoulina. 2023. BLOOM+1: Adding language support to BLOOM for zero-shot prompting. In *Proceedings of the 61st Annual Meeting of the Association for Computational Linguistics (Volume 1: Long Papers)*, pages 11682–11703, Toronto, Canada. Association for Computational Linguistics.

Appendix

A Implementation Details

A.1 Tokenizer

To reduce the computational costs, we utilized publicly available existing tokenizers for each target language, which means we used them as \mathcal{T}_t . Table 3 lists the tokenizers used in our experiments.

A.2 Language-specific pre-trained LM

For language-specific pre-trained LMs used in CLP and CLP+, we used the corresponding models to \mathcal{T}_t , which are listed in Table 3 and are all decoder-based models. Note that we only used the embedding of each language-specific pre-trained LM for vocabulary adaptation, and therefore, one can also use encoder and encoder-decoder based models.

A.3 fastText in FOCUS

For FOCUS, we trained a fastText model for each language on a corresponding CC-100 (Conneau et al., 2020) text with the same configuration as Dobler and de Melo (2023).

A.4 Hyperparameters and Generation Configurations

LAPT Table 4 shows the hyperparameters in LAPT for each model size. Note that due to the computational resource constraints and funds for running experiments, we could run pre-training of up to four days for each approach. Therefore, we picked up checkpoints with the largest number of steps available across models with the same base model (i.e. BLOOM-1B, BLOOM-7B, etc.) and language for evaluation to make a fair comparison. We also temporarily trimmed the unused embeddings of BLOOM models for LAPT, whose tokens did not appear in the training corpus during pre-training to save memory and for faster computation.¹⁴

Generation Following Cui et al. (2023), we introduced a verbalizer for the classification tasks: NLI and MC, where we mapped the first generated token into a label to compute accuracy. For mapping, we simply picked up a token with the maximum log-likelihood among candidate tokenized words. The list of candidate label words for each task is shown in Table 5. Table 6 lists the parameters used during evaluation. To make a fair comparison, we did not

conduct any generation parameter tuning and used the same ones across all approaches. For SUM and few-shot SPAN in Swahili, we truncated an article whenever it exceeded the maximum prompt length of 4,096 to avoid the CUDA out-of-memory error.

A.5 Checkpoints

As explained in A.4, we trained all models for up to four days each due to limited computational resources and funds for experiments. The only exception was Swahili since the dataset is small enough to complete LAPT. To make a fair comparison, we used checkpoints with the largest number of steps available across models with the same target language and base model. Table 7 shows the list of checkpoints used for evaluation.

Model	Language										
	de	ja	ar	sw							
BLOOM-1B	47k	48k	50k	9k							
BLOOM-7B	8k	8k	8k	4k							
TigerBot-7B	8k	8k	8k	4k							
Mistral-7B	6k	6k	6k	4k							

Table 7: List of checkpoints used for evaluation. We used checkpoints with the largest number of steps available across all models with the same base model and language.

A.6 Libraries and Hardware

We implement our models using PyTorch (Paszke et al., 2019), Hugging Face Transformers (Wolf et al., 2020) and PEFT (Mangrulkar et al., 2022). We preprocess data with Hugging Face Datasets (Lhoest et al., 2021). For evaluation, we use Hugging Face Evaluate¹⁵ to compute downstream performance metrics. We use a single NVIDIA A100 (80GB) GPU for all experiments.

A.7 Prompt Templates

Table 8 shows the prompt templates used in our evaluation.

A.8 Code

Our code and models are available here: https://github.com/gucci-j/llm-cva.

B Licenses

This study used various publicly available models and datasets with different licenses, as detailed below, all of which permit their use for academic research.

¹⁴We used the implementations by Ushio et al. (2023) and Williams and Aletras (2023).

¹⁵https://github.com/huggingface/evaluate

Language	Tokenization Algorithm	Hugging Face Identifier	Citation	License
German	Byte-level BPE	malteos/gpt2-xl-wechsel-german		MIT
Japanese	Unigram	rinna/japanese-gpt-neox-3.6b-instruction-ppo		MIT
Arabic	Byte-level BPE	aubmindlab/aragpt2-base	(Antoun et al., 2021)	See here
Swahili	Byte-level BPE	benjamin/gpt2-wechsel-swahili	(Minixhofer et al., 2022)	MIT

Table 3: List of tokenizers used for each language-specific model with vocabulary adaptation.

Hyperparameters	1B	7B
Batch size	8	16
Gradient accumulation steps	4	4
Maximum number of training epochs	1	1
Maximum number of training days	4	4
Adam ϵ	1e-8	1e-8
Adam β_1	0.9	0.9
Adam β_2	0.999	0.999
Sequence length	1,024	1,024
Learning rate	1e-4	1e-4
Learning rate scheduler	cosine	cosine
Warmup steps	100	100
Weight decay	0.01	0.01
Attention dropout	0.0	0.0
Dropout	0.05	0.05
LoRA rank r	8	8
LoRA dropout	0.05	0.05
LoRA α	32	32
Training precision	FP16	FP16
Model quantization	int 8	int 8

Table 4: Hyperparameters for LAPT.

Task	Language	Label words
NLI	English	True, False, Neither
	German	Wahr, Falsch, Weder
	Japanese	真, 偽, どちらでもない
	Arabic	لا هذا ولا ذاك ,خطأ ,صحيح
	Swahili	Kweli, Uongo, Wala
MC	All	A, B, C, D, E

Table 5: List of candidate label words for each classification task.

B.1 Models

BLOOM is licensed under the BigScience RAIL License. ¹⁶ TigerBot and Mistral are licensed under the Apache-2.0 License. The licenses of the helper models are listed in Table 3.

B.2 Datasets

XNLI is distributed under CC BY-NC 4.0. JNLI, XQuAD, and JSQuAD are distributed under CC BY-SA 4.0. XCSQA is a derivative of CommonsenseQA (Talmor et al., 2019), which is licensed under an MIT license. OSCAR and KenSwQuAD are licensed under CC0 – no rights reserved. XL-

Parameters	Values
Maximum prompt length	4,096
Temperature	0.8
Repetition penalty	1.1
Top k	40
Top p	0.9
Beam width	5
Sampling	True
Early stopping	True

Table 6: Parameters for generation.

Sum is licensed under CC BY-NC-SA 4.0, while MLSUM is distributed under an MIT license.

C Results

C.1 Additional Downstream Results

Table 9 shows the full results with standard deviations when prompted in English, and Table 10 shows the full results with standard deviations when prompted in a target language.

Poor Performance with Random Initialization in English Prompting Although models adapted with Random are competitive to other approaches using in-language prompts (Tables 2 and 10), this is not the case when prompting in English (Table 9). We see a substantial drop in performance, especially in the Japanese, Arabic, and Swahili SPAN tasks with BLOOM-1B. For larger models, Random adversely affects not only SPAN but also performance in SUM. For instance, we observe up to 53.0% (German CVA TigerBot-7B) and 60.0% (Japanese CVA TigerBot-7B) performance degradation in zero-shot SUM and SPAN, respectively. Our hypothesis is that random initialization can severely impair the ability of the LLM to understand English prompts, which cannot be fully recovered with LAPT due to the exclusion of English data.

¹⁶https://huggingface.co/spaces/bigscience/lic
ense

Task	Language	Template
NLI	English German Japanese	{premise} Question: {hypothesis} True, False, or Neither? Answer: {premise} Frage: {hypothesis} Wahr, Falsch oder Weder? Antwort: {premise} 質問: {hypothesis} 真、偽、どちらでもない? 答之:
	Arabic	:صحيح ، خطأ أو لا هذا ولا ذاك؟ إجابة {hypothesis} :سؤال {premise
	Swahili	{premise} Swali: {hypothesis} Kweli, Uongo au Wala? Jibu:
	English	{question} A. {choice_1}, B. {choice_2}, C. {choice_3}, D. {choice_4}, E. {choice_5} Answer:
MC	German	{question} A. {choice_1}, B. {choice_2}, C. {choice_3}, D. {choice_4}, E. {choice_5} Antwort:
	Japanese	{question} A. {choice_1}, B. {choice_2}, C. {choice_3}, D. {choice_4}, E. {choice_5} 答之:
	Arabic	{question} A. {choice_1}, B. {choice_2}, C. {choice_3}, D. {choice_4}, E. {choice_5} إجابة :
	Swahili	{question} A. {choice_1}, B. {choice_2}, C. {choice_3}, D. {choice_4}, E. {choice_5} Jibu:
	English	Write a short summary of the following text in {language}. Article: {text} Summary:
SUM	German	Schreiben Sie eine kurze Zusammenfassung des folgenden Textes auf Deutsch. Artikel: {text} Zusammenfassung:
	Japanese Arabic	次の文章の要約を日本語で書きなさい。記事: {text} 要約: اللخص التالي باللغة العربية. المقالة:
	Swahili	Andika muhtasari mfupi wa maandishi yafuatayo kwa Kiswahili. Makala: {text} Muhtasari:
	English	Answer the following question. Context: {context} Question: {question} Answer:
SPAN	German	Beantworten Sie die folgende Frage. Artikel: {context} Frage: {question} Antwort:
	Japanese	次の文章の質問に答えなさい。文章: {context} 質問: {question} 答え:
	Arabic	:الإجابة {question} :السؤال {context} :أجب على السؤال التالي. سياق
	Swahili	Jibu swali lifuatalo. Makala: {context} Swali: {question} Jibu:

Table 8: Prompt template for each task and language.

C.2 English Downstream Performance

Table 11 shows the results on the English datasets. Despite the entire replacement of embeddings for CVA approaches, their adapted models exhibit comparable or better results in most of the tasks for BLOOM, except for SPAN, where Source showed the best result followed by LAPT. This can be ascribed to the following reasons: First, LAPT can retain more source model knowledge than CVA approaches, as their embeddings have not changed. Second, SPAN can be seen as a challenging task as it requires more linguistic understanding of a prompt than simply classifying a text as in NLI and MC. We, therefore, see such a huge perfor-

mance difference in SPAN since CVA approaches lost more source linguistic knowledge than LAPT counterparts in exchange for faster inference in a target language.

For TigerBot and Mistral, which are not as multilingual as BLOOM, we see quite similar trends observed in §5.2 in that (1) models with CVA fail to achieve competitive downstream performance to the baselines and (2) their few-shot performance is far lower than LAPT. These results suggest that there can be a relationship between downstream performance in a target language and those in English, and maintaining competitive downstream performance to the baselines in English might be a key

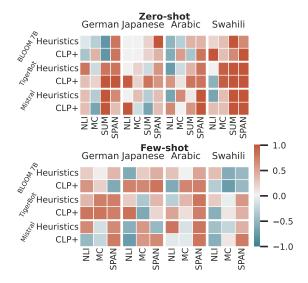


Figure 6: Kendall's τ correlation between the number of LAPT steps and performance (English prompting).

to improving models with CVA in terms of their downstream performance.

C.3 How helpful is LAPT for LLMs with cross-lingual vocabulary adaptation?

Figure 6 visualizes Kendall's tau correlation coefficient between the number of LAPT steps and downstream performance when prompted in English. Similar to Figure 4, we observe that LAPT helped improve downstream performance in both zeroshot and few-shot settings even when prompted in a target language in 65.6% and 63.5% of the cases, respectively.

C.4 Loss Curves

Figures 7 to 10 show the loss curves in LAPT for each model setting.

Approach	Japa	nese	Swahili									
	English	Target	English	Target								
Zero-shot												
LAPT	0.720	0.333	0.788	0.187								
+ Heuristics	0.453	0.173	0.173	0.160								
+ CLP+	-0.160	-0.106	-0.226	0.066								
	Few	-shot										
LAPT	0.626	1.00	0.453	0.906								
+ Heuristics	0.706	0.600	0.591	0.701								
+ CLP+	-0.946	0.626	0.886	0.756								

Table 12: Kendall's tau correlation coefficients corresponding to Figure 5. We include LAPT results for reference.

C.5 Kendall's Tau Correlation Coefficient for Figure 5

Table 12 lists all Kendall's tau correlation coefficients corresponding to Figure 5 in §6. Models using CVA do not exhibit a strong correlation in the zero-shot setting, ranging from -0.226 to 0.173. The only exception is Heuristics in Japanese with English prompting (0.45). We observe a positive correlation ranging (0.59-0.889) in the few-shot setting, except for CLP+ in Japanese with English prompting (-0.95).

Approach		Ger	rman			Japa	anese			Ar	abic			Sw	ahili	
	NLI	MC	SUM	SPAN	NLI	MC	SUM	SPAN	NLI	MC	SUM	SPAN	NLI	MC	SUM	SPAN
BLOOM-1B	2.4	20	140	0.0	1.7	25	Zero-		1 25	10	0.0	1.7	1 24	21	10.6	00
Source LAPT			$14.9_{0.7}$ $17.0_{0.1}$.25.00	$3.7_{0.1}$ $17.2_{0.3}$.23.00		.19.00	$9.9_{0.1}$ $11.6_{0.1}$.17 _{.01}		.18.00	10.6 _{0.4}	$.08_{.00}$ $.08_{.00}$
+ Random			19.0 _{0.2}				17.2 _{0.3}				$10.4_{0.2}$.13.00		.05.00
+ CLP			18.7 _{0.2}				17.6 _{0.1}				$11.2_{0.1}$				11.6 _{0.1}	.11.00
+ Heuristics			17.7 _{0.4}				17.9 _{0.1}				$10.9_{0.1}$				11.9 _{0.1}	
+ FOCUS	.34.00	.22.00	17.4 _{0.4}	.11.00			16.5 _{0.1}				$11.2_{0.1}$				$12.0_{0.1}$	
+ CLP+	.32.00	.22.00	19.2 _{0.2}	.12.00	.17 _{.00}	.20.00	18.6 _{0.1}	.30 _{.00}	.40 _{.01}	.18.00	$11.2_{0.1}$.14.00	.38.01	.22.00	11.4 _{0.1}	.10.00
BLOOM-7B	22	22		1.5	1.7	20	0.1	26	22	10	2.0	0.1		22	7.0	1.7
Source LAPT		.22.00			.17.00			.36.00		.18.00		.21.00		.22.00		.17.00
+ Random		.19.01	$18.7_{0.5}$ $16.9_{0.2}$.17.00		18.2 _{0.2} 17.7 _{0.1}			.17 _{.00}		.22 _{.00}		.20.00	13.2 _{0.1}	.14 _{.00}
+ CLP			19.5 _{0.3}		.17.00		4.3 _{0.1}	.10.00		.20.00		.22.00			12.3 _{0.0}	
+ Heuristics		.20,00			.17.00		16.7 _{0.1}				10.5 _{0.1}				$12.3_{0.1}$.16,00
+ FOCUS			$18.9_{0.3}$.22.00			$17.3_{0.2}$.35.00	.35.00	.20.00	10.4 _{0.1}	.17.01			11.6 _{0.1}	
+ CLP+			$18.0_{0.3}$								10.1 _{0.1}			.22.00	$12.0_{0.2}$.18.00
TigerBot-7B																0.5
Source		.22.00		.32.03	.29.00					.20.00		.05.00		.22.00		.06.00
LAPT				.20.00			14.8 _{0.2}			.18.01		.12.00			$15.9_{0.1}$.15.00
+ Random + CLP		.23 _{.00}		.05 _{.00}			16.2 _{0.1} 18.9 _{0.1}			.17 _{.00}		.06.00		.22 _{.00}		.03.00
+ CLF + Heuristics		.20.01		.17.00	.17.00		17.1 _{0.2}			.17.00		.11.00		.22.00		.03 _{.00}
+ FOCUS		.19.00					19.0 _{0.1}			.21.00		.17.00		.18.00		.13.00
+ CLP+		.22.00	20.2 _{0.1}		.17.00		18.9 _{0.1}			.23.00		.16.01			$7.7_{0.1}$.05.00
Mistral-7B																
Source		.28.00		.35.00	.21.00					.24.00		.22.00		.20.00		.12.00
LAPT			$25.2_{0.3}$				$23.1_{0.1}$				$10.9_{0.1}$				16.5 _{0.1}	.18.00
+ Random		.22.00					15.4 _{0.1}			.19.00		.11.00		.22.00		.04.00
+ CLP	.37.00	.27.00	18.8 _{0.2}		.29.00		17.8 _{0.1}				11.3 _{0.1}				12.4 _{0.1}	
+ Heuristics + FOCUS	.35.00	.22.00	$20.8_{0.3} \\ 21.1_{0.1}$.27 _{.00}	.26.00	$17.2_{0.2}$ $17.2_{0.1}$.40.01		.20.00	11.2 _{0.2}	.17.00	.30.00		$11.9_{0.2}$ $12.6_{0.1}$	4.0
+ CLP+			$20.2_{0.2}$				$17.20.1$ $15.9_{0.2}$.40.01			$10.8_{0.1}$.17.00
BLOOM-1B	00	.00	0.2	00	.00	00	Few-		1 - 1.00	00	0.1		.01	.00	0.1	1.00
Source	.35,00	.19,00	-	.11.00	.28,00	.18.00			.34,00	.18.00	-	.21.01	.35,00	.22,00	-	.03.00
LAPT		.18.01		.14.00		.21.01		.27.00		.17.01		.18.00		.20.01		.02.00
+ Random	.35.00	.21.00	-	.16.00	.28.00	$.19_{.00}$	-	.24.00	.35.00	.19 _{.01}	-	.18.00		.18.00		.03 _{.00}
+ CLP		.20.00		.18.00		.19.00		.33.00		.20 _{.01}		.20.00		.19.00		.07.00
+ Heuristics		.22.00		.18.01		.16.00		.29.00		.21.00		.19.00		.18.00		.06.00
+ FOCUS		.19.00		.19.01	.54.00			.33.00		.19.01		.20.00		.20.00		.07.00
+ CLP+ BLOOM-7B	.34.00	.19 _{.00}		.22 _{.00}	.51 _{.00}	.20.00	-	.34 _{.00}	.33 _{.01}	.20 _{.01}	-	.19 _{.00}	.33.01	.18.00	-	.07 _{.00}
Source	42.00	.20.01	_	.28.00	23 00	.18.00	_	.33.00	43.00	.20.01	_	.30.00	38.00	.18.00	_	.11.00
LAPT		.21.01		.28.00		.20.01		.36.01		.18.01		.28.00		.20.01		.09.00
+ Random		.19.00		.26.01		.18.00		.38.00		.21.00		.28.00		.20.00		.07.00
+ CLP		.21.00			.39 _{.00}	$.19_{.00}$	-		.39.00	.18.00	-		.33.00	.20.00	-	.16.00
+ Heuristics		.20.00		.31 _{.00}	.26.00	.21 _{.00}	-	.43.00	.37.00	.20 _{.00}	-	.32 _{.00}	.33.00	.20 _{.00}	-	.12.00
+ FOCUS		.22.00			.51.00			.41.00		.21.00		.30.00		.21.00		.16.00
+ CLP+	.5/.00	.22.00	-	.29 _{.00}	.37 _{.01}	.20.00	-	.43.00	.32.00	.21.00	-	.35.00	.35.00	.20.00	-	.13.00
TigerBot-7B Source	43	.38.01	-	38	.42.01	33	_	45	39	.18.00	-	.13.00	36	.23.00	_	.04.00
LAPT		.39.00		.37.00						.19.00		.13.00		.23.00		.15.00
+ Random		.19.00		.05,00		.20.00		.29.00		.15.00		.09.00		.18.00		.02.00
+ CLP		.18.00		.24.00		.24.00		.43.00		.18.00		.17.00		.18.00		.02.00
+ Heuristics		.27.00		.24.01	.47 _{.00}	.24.00	-	.42.00		.20.00		.11.00		.22.00		.02.00
+ FOCUS		.32.00		.32.00	.31.00			.44.00	.35.00	.21 _{.00}	-	.26.00	.31.00	.18.00	-	.12.00
+ CLP+	.36.00	.32.00	-	.34.00	.32.00	.21.00	-	.43 _{.00}	.35.00	.20 _{.00}	-	.25 _{.00}	.34 _{.00}	.19.00	-	.04 _{.00}
Mistral-7B	5.1	55		15	40	12		56	16	25		22	20	21		20
Source LAPT		.55 _{.00} .47 _{.00}		.45.00	.49 _{.00}			.55.00		.35 _{.00}		.32.00	.38.00	.21.00		.20 _{.00} .25 _{.00}
+ Random		.19.00		.28.00	.32.00			.36.00		.19.00		.22.00		.19.00		.02.00
+ CLP		.47.00		.26.00		.31.00		.44.00		.17.00		.30.00		.17.00		.15.00
+ Heuristics		.40.00		.24.00		.24.00		.44.00		.18.00		.24.00		.17.00		.13.00
+ FOCUS		.42.00		.25.00	.43.00	.22.00		.45.00		.19.00		.23.00		.28.00		.18.00
+ CLP+	.37.00	.48.00	-	.30.00	.31.00	.26.00	-	.44.00		.23.00		.33 _{.00}		.19.00		.14.00

Table 9: Mean performance over five runs with standard deviations when prompting in English on 500 randomly selected test samples for each dataset. The baselines are in grey . **Bold** indicates comparable or better results than the baselines. Darker blue and red shades indicate higher positive and negative relative performance change over Source per language and task, respectively.

Approach		Gei	rman			Japa	anese			Ar	abic			Sw	ahili	
	NLI	MC	SUM	SPAN	NLI	MC	SUM	SPAN	NLI	MC	SUM	SPAN	NLI	MC	SUM	SPAN
BLOOM-1B	25	21	15.0	0.6	20	20	Zero-		21	20	12.0	1.5	1.05	22	12.0	0.2
Source LAPT			$17.8_{0.3}$ $14.3_{0.2}$				$18.2_{0.3}$ $20.7_{0.2}$				$12.0_{0.2} \\ 11.4_{0.1}$.18.00	$12.0_{0.3}$	$.03_{.00}$ $.07_{.00}$
+ Random			$15.3_{0.2}$				$19.0_{0.0}$				$11.5_{0.0}$				$10.2_{0.1}$	
+ CLP			$14.6_{0.7}$				$18.8_{0.1}$				$11.2_{0.2}$				$11.5_{0.2}$	
+ Heuristics			15.3 _{0.2}				$19.2_{0.0}$				$11.3_{0.1}$				$11.9_{0.2}$	1.5
+ FOCUS	.38 _{.00}	.19.00	$16.1_{0.8}$.13 _{.01}	.29 _{.00}	.21 _{.00}	$19.2_{0.0}$.33.00			$11.2_{0.1}$.22.00	$11.2_{0.1}$.12.00
+ CLP+	.35 _{.00}	.15.00	$15.8_{0.6}$.13.00	.29 _{.00}	.19.00	$19.4_{0.0}$.33 _{.00}	.32.00	.17.00	$11.3_{0.1}$.15 _{.01}	.33.00	.20.00	$10.4_{0.1}$.10.00
BLOOM-7B	22	21	22.1	1.5	20	21	10.0	22	20	17	11.5	25	1 24	22	140	1.0
Source			23.1 _{0.2}				$19.0_{0.2}$				11.5 _{0.1}				14.3 _{0.1}	
LAPT + Random			$19.4_{0.3}$ $19.4_{0.3}$				$21.6_{0.1}$ $19.2_{0.1}$				$11.5_{0.2} \\ 10.8_{0.1}$				$10.8_{0.1}$	
+ CLP			$19.9_{0.1}$.21.00		.10.00			$11.0_{0.1}$				11.5 _{0.2}	
+ Heuristics			19.7 _{0.3}				19.5 _{0.1}				$10.7_{0.2}$					
+ FOCUS			18.50.3				$19.4_{0.1}$				$10.9_{0.2}$				$11.6_{0.1}$	
+ CLP+	.36 _{.00}	.21.00	$18.7_{0.7}$.20 _{.01}			$19.5_{0.1}$.31.00	.21 _{.00}	$11.0_{0.1}$.21.00	.34.00	.23 _{.00}	$10.9_{0.1}$.17.00
TigerBot-7B																
Source			$23.9_{0.2}$												12.4 _{0.2}	
LAPT			18.5 _{0.2}				21.6 _{0.1}			.18.00		.13.00			$15.9_{0.1}$	
+ Random + CLP			$17.7_{0.1}$ $17.3_{0.1}$				$18.6_{0.1} \\ 19.7_{0.0}$.18.00	9.9 _{0.2} 10.8 _{0.1}	.08.00		.22 _{.00}	$6.9_{0.1}$.03 _{.00}
+ Heuristics			16.1 _{0.3}				19.70.0				10.3 _{0.3}			.22.00	8.1 _{0.1}	.05.00
+ FOCUS			$17.0_{0.3}$.29 00	.22.00	19.80.1	.41 00			11.2 _{0.1}					.11.00
+ CLP+			14.1 _{0.3}								11.2 _{0.3}					.09.00
Mistral-7B																
Source	.36.00	.25.00	$24.1_{0.2}$.35.01					.33.00	.20.00	$11.2_{0.1}$.21.00	32.00	.22.00	$15.4_{0.1}$.07.00
LAPT			$24.2_{0.2}$				$23.4_{0.1}$				$10.8_{0.1}$				$16.2_{0.2}$.12.00
+ Random			$19.3_{0.2}$				18.7 _{0.1}				11.6 _{0.1}			.22.00		.05.00
+ CLP			$19.8_{0.2}$				19.7 _{0.0}				11.2 _{0.0}				$11.9_{0.1}$	
+ Heuristics			$21.2_{0.1}$				19.7 _{0.1}				10.7 _{0.1}				10.6 _{0.1}	
+ FOCUS + CLP+			$21.3_{0.2}$ $20.2_{0.3}$				$19.7_{0.1} \\ 19.9_{0.0}$				12.0 _{0.1} 11.5 _{0.2}				$11.4_{0.0} \\ 10.2_{0.1}$.17 _{.00}
BLOOM-1B	•07.00	•===.00	20.20.3	.21.00	•20.00	.20.00	Few-		.51.00	.10.00	11.00.2	•=1.00	•55.00	.21.00	10.20.1	•10.00
Source	.36 00	.20,00	_	.10,00	.44 00	.19.00		.32,00	.34 00	.17.00	-	.20,01	.32 00	.23,00	-	.02.00
LAPT		.17.01		.13.01		.21.01		.34.01		.16.00		.16.00	1	.19.01		.02.00
+ Random		.21.00		.16.00		.21.00		.34.00		.22.00		.16.01		.20.00		.06.00
+ CLP	.34.00	.21 _{.00}	-	.17 _{.01}	.30.00	$.20_{.00}$	-	.33.00		.21.00		$.15_{.01}$.33.00	.19.00	-	.08 _{.00}
+ Heuristics		.23 _{.00}		.17 _{.00}		.22 _{.00}		$.32_{.00}$.34.00	.21 _{.01}	-	$.15_{.01}$.19.00		.07 _{.00}
+ FOCUS		.18.00		.17.01		.20.00		.36.00		.20.00		.15.00		.19.00		.08.00
+ CLP+	.35.00	.20.00	-	.19 _{.00}	.30.00	.22 _{.00}	-	.36 _{.00}	.35.00	.20 _{.01}	-	.15 _{.01}	.31.00	.18.00	-	.08 _{.00}
BLOOM-7B	25	22		20	40	10		40	26	10		20	21	10		11
Source LAPT		.23 _{.00}		.29.00		.19 _{.00}		.49 _{.01}		.18 _{.00}		.29.00		.18.00		.11 _{.00} .07 _{.00}
+ Random		.19.00		.24.00		.19.00		.44 _{.00}		.22.00		.23.00		.21.00		.12.00
+ CLP		.20.00			.16.00			.08.00		.20.00			.34.00			.15.00
+ Heuristics		.22.00		.28.00		.21.00		.46.00		.21.00			.33.00			.13.00
+ FOCUS	.36 _{.00}	$.22_{.00}$	-	$.28_{.00}$.30.00	.19 _{.00}	-	.46.00	.37 _{.00}	.21 _{.00}	-	.22.01		.21 _{.00}		.15 _{.00}
+ CLP+	.36.00	.22.00	-	.25.00	.30.00	.20 _{.00}	-	.46.00	.36.00	.22.00	-	.25.00	.34.00	.18 _{.00}	-	.13.00
TigerBot-7B	22	27		10	1.0	2.4		<i>(</i>	1 20	10		10	. 22	10		02
Source		.37.00			.16.00			.65.00		.19.00		.10.00		.19.01		.03.00
LAPT + Random		.39 _{.01}		.36 _{.02}		.21.00		.66 _{.00}		.20 _{.01}		.07.00	34.00	.18.00		.09 _{.00}
+ CLP		.19.00		.20,00		.28.00		.42.00		.18.00		.13.00		.19.00		.03.00
+ Heuristics		.26.01		.21.00		.24.00		.49.00		.20.00		.09.00		.21.00		.04.00
+ FOCUS		.33.00		.28.01		.23.00		.50.00		.21.00		.19.00		.20.00		.09.00
+ CLP+		.31.00		.31.00		.21.00		.50.00		.19.00		.19.00		.18.00		.06.00
Mistral-7B																
Source		.53.00			.16.00			.69.00		.32.00		.31.00		.21.00		.12.00
LAPT		.46.00		.27.00		.37.01		.68.00		.30.01		.26.00		.34.00		.21.00
+ Random		.22.00		.19.01		.18.00		.47.00		.18.00		.17.00		.20.00		.03.00
+ CLP		.47 _{.00}		.23 _{.00}		.28.00		.49 _{.00}		.17 _{.00}		.21.00		.21.00		.14 _{.00}
+ Heuristics + FOCUS		.41.00		.24.00		.24.00		.49.00		.18.00		.17.00		.18.00		.15.00
+ CLP+		.47.00			.29 _{.00}			.50.00		.23.00		.23.00	1	.20.00		.14.00
				0.00	00	0.00		0.00		00		00	.00	0.00		00

Table 10: Mean performance over five runs with standard deviations when prompting in a target language on 500 randomly selected test samples for each dataset. The baselines are in grey . **Bold** indicates comparable or better results than the baselines. Darker blue and red shades indicate higher positive and negative relative performance change over Source per language and task, respectively.

Approach		N	LI			M	C			su	J M		SPAN			
	de	ja	ar	sw	de	ja	ar	sw	de	ja	ar	sw	de	ja	ar	sw
BLOOM-1B					-			-shot	-							
Source		.34				.18				11.				.21		
LAPT	.35.01	.33.00	.33.00	.33.00	.21.01	$.20_{.00}$.17.01	.18.01	$9.7_{0.1}$			$10.1_{0.0}$				$.15_{.01}$
+ Heuristics	.35 _{.00}	.34 _{.00}	.35 _{.00}	.36 _{.00}	.20.00	.20 _{.00}	.21 _{.00}	.20 _{.00}	11.2 _{0.1}	11.7 _{0.1}	12.3 _{0.1}	$10.1_{0.2}$.10.01	$.06_{.01}$.07.00	.09.01
+ CLP+	.35 _{.00}	.34 _{.00}	.32.00	.37 _{.01}	.19.00	.20 _{.00}	.20 _{.00}	.20 _{.00}	10.8 _{0.1}	$12.1_{0.1}$	$12.4_{0.1}$	$10.4_{0.2}$.12.00	$.11_{.00}$.07.00	.08.00
BLOOM-7B																
Source	• • •					.17				.31.00						
LAPT	$.34_{.00}$	$.34_{.00}$.34.00	.36.00		$.20_{.01}$						$10.6_{0.1}$				
+ Heuristics	.36 _{.00}	$.34_{.00}$.33.00	.36 _{.00}	.20.00	.20 _{.00}	.20 _{.00}	.19 _{.00}	11.2 _{0.1}	$11.1_{0.1}$	$12.2_{0.1}$	$10.5_{0.0}$.24.01	$.19_{.00}$.17.00	.17.00
+ CLP+	.36 _{.00}	.34.00	.33.00	.38 _{.00}	.20.00	.20 _{.00}	.20 _{.00}	.20 _{.00}	$10.5_{0.1}$	11.8 _{0.1}	12.4 _{0.0}	$11.1_{0.1}$.21.00	$.10_{.01}$.22.00	.19.00
TigerBot-7B																
Source		.48	3.00			.29	.00			12.	$7_{0.1}$.42	2.01	
LAPT	.39.00	$.49_{.01}$.45.01	$.45_{.01}$.23.00	.25.00	.25.00	.28.01	$11.6_{0.1}$	$11.9_{0.1}$	$12.2_{0.1}$	$11.0_{0.1}$.31.00	.34.01	.27.00	.35.01
+ Heuristics	.37.00	.34.00	.35.00	.31.00	.21.00	.24.00	$.20_{.00}$.20.00	$10.2_{0.1}$	$12.1_{0.1}$	$9.8_{0.1}$	$4.8_{0.1}$.15.00	.24.01	.03.00	.02.00
+ CLP+	.39.00	.36.00	.36.00	.31.00	.24.00	.24.00	.21.00	.20.00	$10.4_{0.1}$	$12.5_{0.1}$	$11.3_{0.1}$	$6.3_{0.1}$.20.00	.30.00	.20.00	.03.00
Mistral-7B																
Source		.42	2.00			.46	0.00			12.	$4_{0.2}$.44	1.00	
LAPT									$11.6_{0.0}$			$10.6_{0.1}$.39.00	$.40_{.01}$.28.00	.36.00
+ Heuristics	.33.00	.39.00	.36.00	.33.00	.21.00	.21.00	.20.00	.20.00	12.5 _{0.1}	$12.9_{0.1}$	$11.5_{0.2}$	$8.5_{0.2}$.23.00	.30.00	.19.00	.06.00
+ CLP+	.36.00	.37.00	.34.00	.31.01	.21.00	.25.00	.19.00	.22.00	$12.2_{0.1}$	13.1 _{0.1}	12.9 _{0.1}	$10.6_{0.1}$.26.00	.27.01	.31.00	.18.00
BLOOM-1B							Few-	-shot								
Source		.33	3.00			.20	0.00				-			.28	3.00	
LAPT	.34.01	.31.00	.32.01	.33.00	.17.01	$.18_{.01}$	$.19_{.01}$	$.20_{.01}$	-	-	-	-	.20.01	.23.01	.25.00	$.20_{.01}$
+ Heuristics	.33.00	.34 _{.00}	.32.00	.34 _{.00}	.19.00	.20 _{.00}	.21 _{.00}	$.19_{.00}$	-	-	-	-	.16.00	$.11_{.00}$.14.00	.17.01
+ CLP+	.37 _{.00}	.34 _{.00}	.35 _{.00}	. 35 _{.00}	.19.00	.21 _{.00}	.22 _{.00}	.20 _{.00}	-	-	-	-	.17.00	$.10_{.01}$.13.00	.18.00
BLOOM-7B																
Source		.43	3.00			.21	.00				-			.39	9.00	
LAPT					.20.01				-	-	-	-			.38.00	
+ Heuristics	.36.00	$.35_{.00}$.31.00	.32.00	.20.00	$.19_{.00}$.22 _{.00}	.21 _{.00}	-	-	-	-	.37.00	.33.00	.36.00	.34.00
+ CLP+	.36.00	.33.00	.33.00	.34.00	.18.00	.21 _{.00}	.20.00	.20.00	-	-	-	-	.35.00	.34.00	.36.03	.36.00
TigerBot-7B																
Source		.49	.00			.58	.00				-			.47		
LAPT					.57.00				-	-	-	-			.44.00	
+ Heuristics					.20.00				-	-	-	-			.03.00	
+ CLP+	$.42_{.00}$.34.00	.37.00	.36.00	.32.00	.24.00	.19.00	.19.00	-	-	-	-	.37.00	$.43_{.00}$.29.00	.02.00
Mistral-7B																
Source		.60).00			.66	0.00				-			.51	.00	
LAPT					.62.00				-	-	-	-			.31.00	
+ Heuristics					.33.00				-	-	-	-			.32.00	
+ CLP+	.38.00	.34.00	.38.00	.37 _{.00}	.45.00	.31.00	.26.00	.21.00	-	-	-	-	.34 _{.00}	.45.00	.44 _{.00}	.28 _{.01}

Table 11: Mean performance over five runs with standard deviations on 500 randomly selected test samples for each English dataset. The baselines are in grey . **Bold** indicates comparable or better results than the baselines. Darker blue and red shades indicate higher positive and negative relative performance change over Source per language and task, respectively.

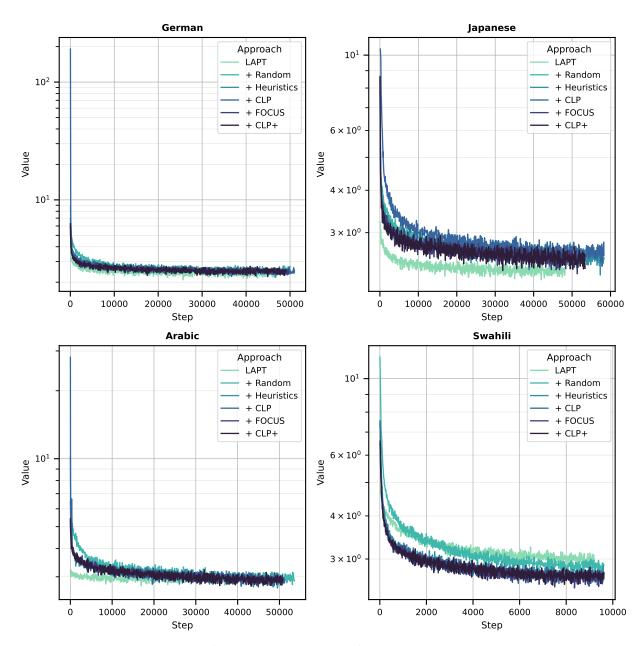


Figure 7: LAPT loss curves for BLOOM-1B

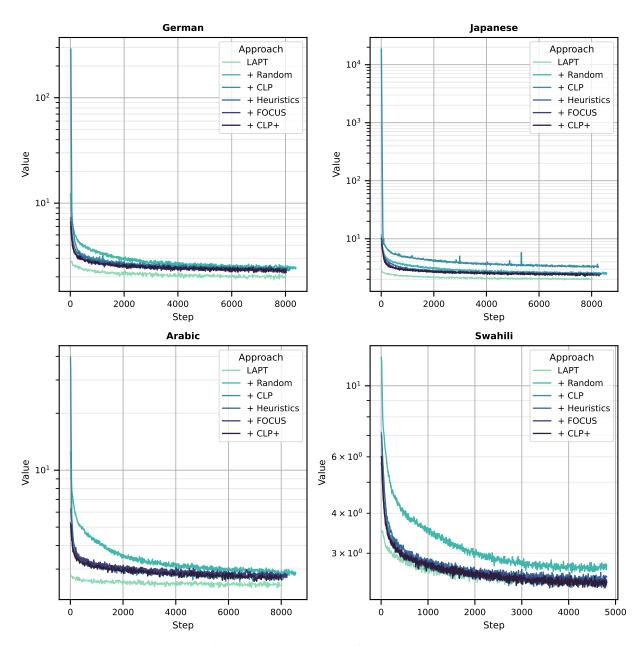


Figure 8: LAPT loss curves for BLOOM-7B

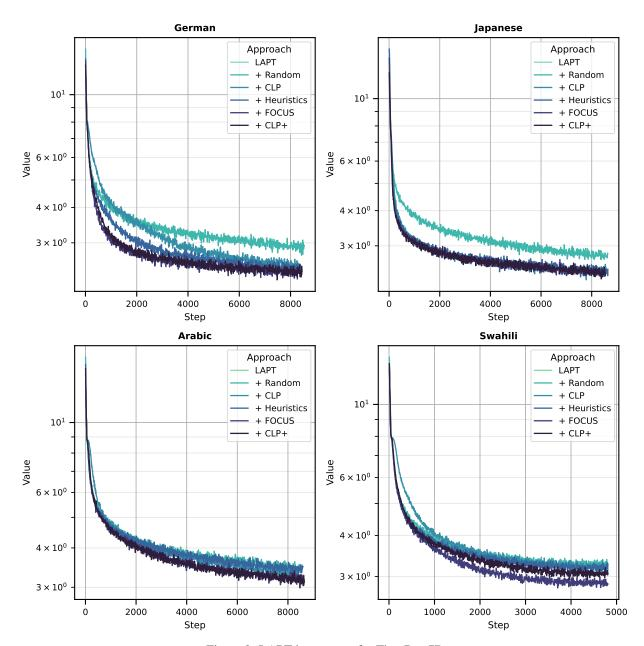


Figure 9: LAPT loss curves for TigerBot-7B

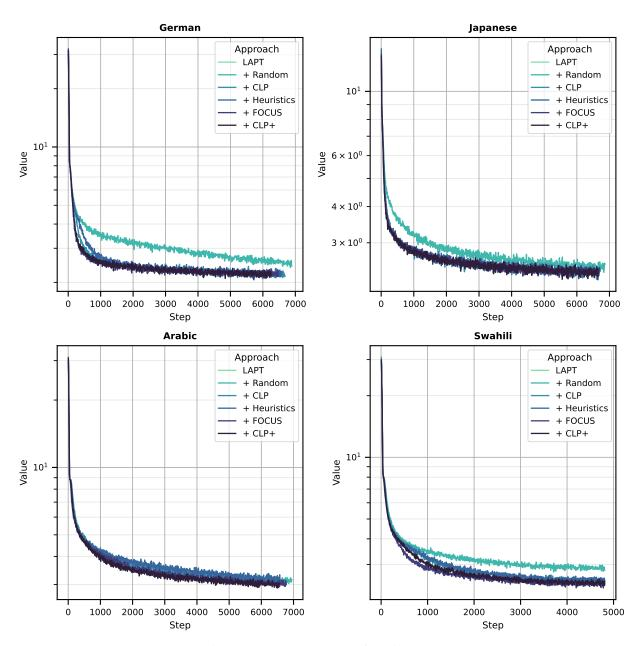


Figure 10: LAPT loss curves for Mistral-7B