Contrastive Approach to Prior Free Positive Unlabeled Learning

Abstract

Anish Acharya¹ Sujay Sanghavi¹

Positive Unlabeled(PU) learning refers to the task of learning a binary classifier given a few labeled positive samples, and a set of unlabeled samples (which could be positive or negative). In this paper, we propose a novel PU learning framework, that starts by learning a feature space through pretext-invariant representation learning and then applies pseudo-labeling to the unlabeled examples, leveraging the concentration property of the embeddings. Overall, our proposed approach handily outperforms state-of-the-art PU learning methods across several standard PU benchmark datasets, while not requiring a-priori knowledge or estimate of class prior. Remarkably, our method remains effective even when labeled data is scant, where most PU learning algorithms falter. We also provide simple theoretical analysis motivating our proposed algorithms and establish generalization guarantee for our approach.

1. Introduction

This paper investigates Positive Unlabeled (PU) learning – The weakly supervised task of learning a binary (positive vs negative) classifier in absence of any explicitly labeled negative examples, i.e., using an incomplete set of positives and a set of unlabeled samples. This setting is frequently encountered in several real-world applications, especially where obtaining negative samples is either expensive or infeasible; e.g., in diverse domains such as personalized recommendation systems (Naumov et al., 2019; Kelly & Teevan, 2003), drug, gene, and protein identification (Yang et al., 2012), anomaly detection (Blanchard et al., 2010), fake news detection (Ren et al., 2014), matrix completion (Hsieh et al., 2015), data imputation (Denis, 1998), named entity recognition (NER) (Peng et al., 2019) and face recognition (Kato et al., 2018) among others.

Due to the unavailability of negative examples, *statistically consistent unbiased risk estimation is generally infeasible*, without imposing strong structural assumptions on p(x) (Blanchard et al., 2010; Lopuhaa et al., 1991; Natarajan et al., 2013). The milestone is (Elkan & Noto, 2008); they additionally assume **a-priori knowledge of class prior**(π_p) and treat the unlabeled examples as a mixture of positives

and negatives. (Blanchard et al., 2010; Du Plessis et al., 2014; Kiryo et al., 2017) build on this idea, and develop statistically consistent and unbiased risk estimators to perform cost-sensitive learning which has become the backbone of modern large scale PU learning algorithms (Garg et al., 2021). However in practice, π_p^* is unavailable and must be estimated accurately via a separate Mixture Proportion Estimation (MPE) (Ramaswamy et al., 2016; Ivanov, 2020), which can add significant computational overhead. Moreover, even when π_n^* is available, these approaches can suffer from significant drop in performance due to high estimation variance, in low supervision regime. Recent works, alleviate this by combining these estimators with additional techniques. For instance, (Chen et al., 2021) performs self training; (Wei et al., 2020; Li et al., 2022) use MixUp to create augmentations with soft labels but can still suffer from similar issues to train the initial teacher model. Also refer to (Section 7.2,7.3) for a more detailed related work.

Orthogonal to the existing approaches, motivated by the recent success of contrastive learning in other weakly supervised settings (Wang et al., 2021; Cui et al., 2023; Tsai et al., 2022); we develop a PU learning approach, that deftly leverages *semantic similarity* among samples, along with the available weak supervision to learn a representation space that provably exhibits linear separability, and develop that into an end-to-end method that remains effective even in low-data regime while obviating the need for a-priori knowledge or estimate of class prior.

Our proposed approach involves two key steps:

• Learning a feature map that preserves the underlying clusters by mapping semantically similar examples close to each other. In particular, we propose a modified version of the standard self-supervised infoNCE family of contrastive objectives, tailored for PU learning. While self supervised contrastive learning (ssCL) (Gutmann & Hyvärinen, 2010; Chen et al., 2020b), maximize the alignment between samples and their augmentations in the embedding space, we adopt a simple modification of this idea for the PU setting by including an additional similarity term for pairs of samples that are both labeled. We call our adaptation PUCL and formally describe it in (Algorithm 1).

• Assign pseudo-labels to the unlabeled examples by exploiting the geometry of the representation space learnt in the previous step. The key idea is to cluster the embeddings, where we additionally leverage the representations of the *labeled positive examples to guide the cluster assignments* as outlined in (Algorithm 2). These pseudo-labels are then used to train the downstream linear classifier using ordinary supervised objective e.g. cross-entropy(CE).

Contributions:

Overall, we make the following key contributions:

• We investigate and extend infoNCE family of contrastive objectives for representation learning from Positive-Unlabeled (PU) data. To the best of our knowledge, this is the first work tailoring contrastive learning to the PU setting.

• We compare PUCL to two natural baselines: self Supervised Contrastive Learning (SSCL) (Chen et al., 2020d) which ignores the supervision, and Supervised Contrastive Learning (SCL) (Khosla et al., 2020) where all the unlabeled samples are treated as negatives. We find that, PUCL consistently enjoys improved generalization from labeled positives while remaining robust when such supervision is scant, across several datasets and encoder architectures.

• We *theoretically ground* our empirical findings by providing a bias-variance justification, which provides more insight into the behavior of different contrastive objectives under various PU learning scenarios.

• Next, we develop a clever pseudo-labeling mechanism PUPL; that operates on the representation space learnt via PUCL. Theoretically, our algorithm enjoys $\mathcal{O}(1)$ multiplicative error compared to optimal clustering under mild assumption. Notably, due to judicious initialization, PUPL yields improved constant factor compared to kMeans++.

• We provide generalization guarantee for our proposed PU Learning approach, elucidating its dependence on factors like concentration of data augmentation.

• Extensive experiments across several standard PU learning benchmark data sets reveal that our approach results in significant improvement in generalization performance compared to existing PU learning methods with $\sim 2\%$ improvement over current SOTA averaged over six benchmark data sets demonstrating the value of our approach.

2. Problem Setup

Let, $\mathbf{x} \in \mathbb{R}^d$ and $y \in Y = \{0, 1\}$ be the underlying input (feature) and output (label) random variables respectively. A Positive Unlabeled (PU) dataset is composed of a set of n_P positively labeled samples $\mathcal{X}_P = \{\mathbf{x}_i^{P} \stackrel{\text{i.i.d.}}{\sim} p(\mathbf{x}|y=1)\}_{i=1}^{n_P}$ and a set of n_U unlabeled samples $\mathcal{X}_U = \{\mathbf{x}_i^{U} \stackrel{\text{i.i.d.}}{\sim} p(\mathbf{x})\}_{i=1}^{n_u}$. Here, $p(\mathbf{x}) = \pi_p p(\mathbf{x}|\mathbf{y}=1) + (1 - \pi_p)p(\mathbf{x}|\mathbf{y}=0)$ is the mixture distribution; $p(\mathbf{x}|\mathbf{y}=1)$ and $p(\mathbf{x}|\mathbf{y}=0)$ are the true positive (observed) and negative (unobserved) marginals. $\pi_p = p(\mathbf{y}=1|\mathbf{x})$ denote the **class prior**. (Section 7.3)

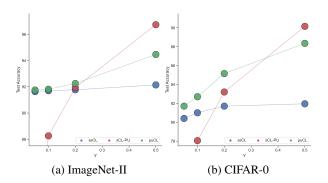


Figure 1. Generalization (γ): ResNet-18 trained on (a) ImageNet-II and CIFAR-0. $n_{\rm U}$ is kept fixed while we vary $\gamma = n_{\rm P}/n_{\rm U}$.

discusses other possible settings of the problem.

Without the loss of generality, throughout the paper we assume that the overall classifier $f_{\theta}(\mathbf{x}) : \mathbb{R}^d \to \mathbb{R}^{|Y|}$ is parameterized in terms of (a) encoder $g_{\mathbf{B}}(\cdot) : \mathbb{R}^d \to \mathbb{R}^k$ – a feature map to a lower dimensional manifold referred to as the *representation / embedding space* hereafter; and (b) linear layer $v_{\mathbf{v}}(\cdot) : \mathbb{R}^k \to \mathbb{R}^{|Y|}$ i.e. $\theta = \mathbf{v}^T \mathbf{B}$.

The goal in PU learning is to learn a binary (P vs N) classifier $f_{\theta}(\mathbf{x}) = v_{\mathbf{v}} \circ g_{\mathbf{B}}(\mathbf{x})$ from $\mathcal{X}_{PU} = \mathcal{X}_{P} \cup \mathcal{X}_{U}$.

3. Representation Learning from PU Data

Central to our approach is training an **encoder** such that the representation space fosters proximity of semantically related instances, while enforcing the separation of dissimilar ones. One way to obtain such an embedding space is via contrastive learning (Sohn, 2016). In particular, we study variants of infoNCE family of losses (Oord et al., 2018) – a popular contrastive objective based on the idea of *Noise Contrastive Estimation* (NCE) (Gutmann & Hyvärinen, 2010):

$$\mathcal{L}_{\mathrm{CL}}^{*} = \frac{-\mathbb{E}}{(\mathbf{x}_{i}, y_{i}) \sim p(\mathbf{x}, \mathbf{y})} \frac{\mathbb{E}}{\{\mathbf{x}_{k}\}_{k=1}^{N} \sim p(\mathbf{x}|y_{j}=y_{i})} \left[\mathbf{z}_{i} \cdot \mathbf{z}_{j} - \log\left(\exp(\mathbf{z}_{i} \cdot \mathbf{z}_{j}) + \sum_{k=1}^{N} \exp(\mathbf{z}_{i} \cdot \mathbf{z}_{k})\right) \right]$$
(1)

where, operator \cdot is defined as: $\mathbf{z}_i \cdot \mathbf{z}_j = \frac{1}{\tau} \frac{\mathbf{z}_i^T \mathbf{z}_j}{\|\mathbf{z}_i\|\|\|\mathbf{z}_j\|}$. Intuitively, the loss projects the representation vectors onto hypersphere $S_1^{k-1} = \{\mathbf{z} \in \mathbb{R}^k : \|\mathbf{z}\| = \frac{1}{\tau}\}$ and aims to minimize the angular distance between similar samples while maximizing the angular distance between dissimilar ones. $\tau \in \mathbb{R}^+$ is a hyper-parameter that balances the spread of the representations on S_1^{k-1} (Wang & Isola, 2020).

In the unsupervised setting, since positive pairs are intractable; the representations $\mathbf{z}_i = g_{\mathbf{B}}(\mathbf{x}_i) \in \mathbb{R}^k$ are

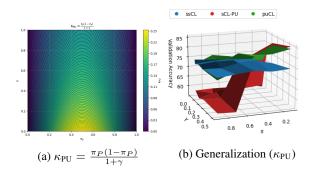


Figure 2. (ResNet-34 trained on ImageNet-I) (a) Variation of κ_{PU} w.r.t class prior (π_p) and PU supervision (γ) (b) Generalization performance of contrastive objectives with varying κ_{PU} .

trained to be invariant to stochastic transformations (Chen et al., 2020b). In particular, for any random batch of samples $\mathcal{D} = \{\mathbf{x}_i\}_{i=1}^b$, corresponding *multi-viewed batch* is composed of multiple augmentations of each sample: $\tilde{\mathcal{D}} = \{t(\mathbf{x}_i), t'(\mathbf{x}_i)\}_{i=1}^b$ where $t(\cdot), t'(\cdot) \sim \mathcal{T} : \mathbb{R}^d \to \mathbb{R}^d$ are stochastic transformations, such as color distortion, cropping, flipping etc. To facilitate the subsequent discussion, we define $\mathbb{I} \equiv \{1, \ldots, 2b\}$ to be the index set of $\tilde{\mathcal{D}}$. For augmentation indexed $i \in \mathbb{I}$, other augmentation originating from the same source sample is indexed as a(i). Then, self supervised contrastive learning (SSCL) minimizes :

$$\mathcal{L}_{\text{SSCL}} = -\frac{1}{|\mathbb{I}|} \sum_{i \in \mathbb{I}} \left[\mathbf{z}_i \cdot \mathbf{z}_{a(i)} - \log Z(\mathbf{z}_i) \right]$$
(2)

 $Z(\mathbf{z}_i) = \sum_{j \in \mathbb{I}} \mathbf{1}(j \neq i) \exp(\mathbf{z}_i \cdot \mathbf{z}_j)$ is the finite sample approximation of the partition function for the batch. In practice, rather than computing the loss over the encoder outputs i.e. $\mathbf{z}_i = g_{\mathbf{B}}(\mathbf{x}_i)$, it is beneficial to feed it through a small **nonlinear projection network** $\mathbf{z}_i = h_{\Gamma} \circ g_{\mathbf{B}}(\mathbf{x}_i) \in$ \mathbb{R}^p (Chen et al., 2020b; Schroff et al., 2015). $h_{\Gamma}(\cdot)$ is only used during training and discarded during inference.

Despite its ability to learn robust representations, SSCL is entirely agnostic to semantic annotations, hindering its ability to benefit from additional supervision, especially when such supervision is reliable. This lack of semantic guidance often leads to inferior visual representations compared to fully supervised approaches (He et al., 2020).

Supervised Contrastive Learning (SCL) (Khosla et al., 2020) addresses this issue by attracting each sample to other samples from the same class in the batch. However, in PU learning, since no negative examples are labeled, it is non-trivial to extend SCL. To understand the robustness of SCL to PU supervision, consider the naive disambiguation free approach (Li et al., 2022) – wherein, the unlabeled samples

are simply treated as pseudo-negatives:

$$\mathcal{L}_{\text{SCL-PU}} = -\frac{1}{|\mathbb{I}|} \sum_{i \in \mathbb{I}} \left[\left(\mathbb{1}_{\mathbb{P}}(i) \frac{1}{|\mathbb{P} \setminus i|} \sum_{j \in \mathbb{P} \setminus i} \mathbf{z}_{i} \cdot \mathbf{z}_{j} + \mathbb{1}_{\mathbb{U}}(i) \frac{1}{|\mathbb{U} \setminus i|} \sum_{j \in \mathbb{U} \setminus i} \mathbf{z}_{i} \cdot \mathbf{z}_{j} \right) - \log Z(\mathbf{z}_{i}) \right]$$
(3)

where, $\mathbb{P} = \{i \in \mathbb{I} : \mathbf{x}_i \in \mathcal{X}_{\mathrm{P}}\}$ and $\mathbb{U} = \{i \in \mathbb{I} : \mathbf{x}_i \in \mathcal{X}_{\mathrm{U}}\}.$

Theorem 1. If, $\mathbf{x}_i, \mathbf{x}_{a(i)}$ are sampled uniformly at random from the same class marginal¹(Saunshi et al., 2019; Tosh et al., 2021), the bias of \mathcal{L}_{SCL-PU} (3) is characterized as:

$$\mathop{\mathbb{E}}_{\mathcal{X}_{\rm PU}} \left[\mathcal{L}_{\rm SCL-PU} \right] - \mathcal{L}_{\rm CL}^* = 2\kappa_{\rm PU} \left(\rho_{intra} - \rho_{inter} \right)$$

where, $\rho_{intra} = \mathbb{E}_{\mathbf{x}_i, \mathbf{x}_j \sim p(\mathbf{x}|y_i=y_j)} (\mathbf{z}_i \cdot \mathbf{z}_j)$ captures the concentration of embeddings of samples from same latent class marginals and $\rho_{inter} = \mathbb{E}_{\mathbf{x}_i, \mathbf{x}_j \sim p(\mathbf{x}|y_i \neq y_j)} (\mathbf{z}_i \cdot \mathbf{z}_j)$ captures the expected proximity between embeddings of dissimilar samples. $\kappa_{\rm PU} = \frac{\pi_p(1-\pi_p)}{1+\gamma}$ is PU dataset specific constant where, $\gamma = \frac{n_p}{n_{\rm U}}$ and $\pi_{\rm P} = p(y=1|x)$.

The bias scales with κ_{PU} , a dataset specific parameter (Figure 2); implying, even when the representation space is well clustered i.e. $\Delta_{\rho} = (\rho_{inter} - \rho_{intra})$ is small, SCL-PU might introduce significant bias, e.g. when only a small fraction of training data is labeled (γ small) as supported via our empirical findings (e.g. Figure 1,2). More interestingly, we find that, when γ is sufficiently large and κ_{PU} is sufficiently small, SCL-PU can have significant generalization benefit over SSCL, hinting at a *bias-variance trade-off that can be further exploited to arrive at an improved objective*.

PU CONTRASTIVE LOSS

In response, we consider a simple modification to the standard contrastive objective for the PU setting that is able to incorporate the available (weak) supervision judiciously.

$$\mathcal{L}_{\text{PUCL}} = -\frac{1}{|\mathbb{I}|} \sum_{i \in \mathbb{I}} \left[\mathbf{1}(i \in \mathbb{U}) \left(\mathbf{z}_i \cdot \mathbf{z}_{a(i)} \right) + \mathbf{1}(i \in \mathbb{P}) \frac{1}{|\mathbb{P} \setminus i|} \sum_{j \in \mathbb{P} \setminus i} \mathbf{z}_i \cdot \mathbf{z}_j - \log Z(\mathbf{z}_i) \right]$$
(4)

In particular, the modified objective dubbed PUCL (4) leverages the available supervision as follows – each labeled positive anchor is attracted closer to all other labeled positive samples in the batch, whereas an unlabeled anchor is only attracted to its own augmentation.

¹In Section 4 we relax this independence assumption and provide generalization guarantees with respect to concentration of augmentation sets (Huang et al., 2023).

Lemma 1. If, $\mathbf{x}_i, \mathbf{x}_{a(i)}$ are i.i.d draws from the same class then \mathcal{L}_{SSCL} and \mathcal{L}_{PUCL} are unbiased estimators of \mathcal{L}_{CL}^* . Further, $\forall \gamma \geq 0 : \Delta_{\sigma}(\gamma) \geq 0$. where, $\Delta_{\sigma}(\gamma) = Var(\mathcal{L}_{SSCL}) - Var(\mathcal{L}_{PUCL})$. Additionally, $\forall \gamma_1 \geq \gamma_2 \geq 0$: we get $\Delta_{\sigma}(\gamma_1) \geq \Delta_{\sigma}(\gamma_2)$.

Lemma 1 suggests that, by incorporating the available weak supervision in a judicious way, \mathcal{L}_{PUCL} enjoys a lower variance compared to $\mathcal{L}_{\text{SSCL}}$ and the difference is a monotonically increasing function of $\gamma = n_{\rm P}/n_{\rm U}$, implying $\mathcal{L}_{\rm PUCL}$ is a more **efficient** estimator of \mathcal{L}_{CL}^* . As a consequence, \mathcal{L}_{PUCL} often results in improved generalization over its unsupervised counterpart; as also validated by our empirical findings (Figure 1,2). Further, by analyzing the resulting gradients we show (Theorem 4) that incorporating PU supervision also reduces the sampling bias (Chuang et al., 2020), which results in improved convergence (Figure 6). In essence, the weak supervision injects structural knowledge derived from labeled positives in addition to the information gleaned from semantic similarity (augmentation distance). This additional information can be particularly crucial when distinguishing between positive and negative instances solely on semantic similarity (like ssCL) proves insufficient (Figure 3, 7). More discussion can be found in (Section 7.5).

Algorithm 1 PU CONTRASTIVE LEARNING

initialize: PU training data \mathcal{X}_{PU} ; batch size b; temperature parameter τ ; randomly initialized encoder $g_{\mathbf{B}}(\cdot)$; projection network: $h_{\Gamma}(\cdot)$, family of stochastic augmentations \mathcal{T} . for epochs e = 1, 2, ..., until convergence do $sample mini-batch: <math>\mathcal{D} = \{\mathbf{x}_i\}_{i=1}^b \sim \mathcal{X}_{PU}$ multi-viewed batch: $\tilde{\mathcal{D}} = \{\tilde{\mathbf{x}}_i = t(\mathbf{x}_i), \tilde{\mathbf{x}}_{a(i)=b+i} = t'(\mathbf{x}_i)\}_{i=1}^b$; $t(\cdot), t'(\cdot) \sim \mathcal{T}$. obtain representations: $\mathcal{Z} = \{\mathbf{z}_i = h_{\Gamma} \circ g_{\mathbf{B}}(\tilde{\mathbf{x}}_j) \forall j \in \mathbb{I}\}$ where, $\mathbb{I} = \{i : \tilde{\mathbf{x}}_i \in \tilde{\mathcal{D}}\}$. compute pairwise similarity: $P_{i,j} = \log \frac{\exp(\mathbf{z}_i^T \mathbf{z}_j / \tau \|\mathbf{z}_i\| \|\mathbf{z}_j\|)}{\sum\limits_{\mathbf{z}_k \in \mathcal{Z}} 1(k \neq i) \exp(\mathbf{z}_i^T \mathbf{z}_k / \tau \|\mathbf{z}_i\| \|\mathbf{z}_k\|)}, \forall \mathbf{z}_i, \mathbf{z}_j \in \mathcal{Z}$. compute loss : $\ell_i = \mathbf{1}(i \in \mathbb{P}) \frac{1}{\|\mathbb{P} \setminus i\|} \sum\limits_{j \in \mathbb{P}} \mathbf{1}(j \neq i) P_{i,j} + \mathbf{1}(i \in \mathbb{U}) P_{i,a(i)}$ where, $\mathbb{P} = \{i \in \mathbb{I} : \mathbf{x}_i \in \mathcal{X}_{P}\}, \mathbb{U} = \{j \in \mathbb{I} : \mathbf{x}_j \in \mathcal{X}_{U}\}$. update \mathbf{B}, Γ to minimize $\mathcal{L}_{PUCL} = -\frac{1}{|\mathbb{I}|} \sum\limits_{i \in \mathbb{I}} \ell_i$.

return: encoder $g_{\mathbf{B}}(\cdot)$ and throw away $h_{\mathbf{\Gamma}}(\cdot)$.

4. Downstream PU Classification

While, so far we have discussed about training the encoder using contrastive learning, resulting in an embedding space where similar examples are sharply concentrated and dissimilar objects are far apart – performing inference on this manifold is not entirely obvious. In standard semi-supervised setting, the linear classifier can be trained using CE loss over the representations of the labeled data (Assran et al.,

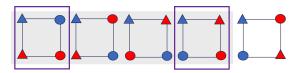


Figure 3. Geometric Intuition of PU Supervision: Consider arranging triangles (\blacktriangle , \bigstar), $\mathbf{x}_i = 1$ and circles (\bullet , \bullet) $\mathbf{x}_i = 0$; however, labels are based on color. The four shaded point configurations are equally favored by SSCL, however, PUCL (marked in rectangle) encourages configurations, that additionally also preserve annotation consistency.

2020) to perform downstream inference. However, in the PU learning, lacking any negative examples, $v_{\mathbf{v}}(\cdot)$ needs to be trained with a specialized PU learning objective.

Algorithm 2 PU PSEUDO LABELING
initialize: \mathcal{X}_{PU} ; $g_{\mathbf{B}}(\cdot)$ trained with Algorithm 1.
obtain representations:
$\mathcal{Z}_{\mathrm{P}} = \{\mathbf{r}_i = g_{\mathbf{B}}(\mathbf{x}_i) : \forall \mathbf{x}_i \in \mathcal{X}_{\mathrm{P}}\}$
$\mathcal{Z}_{\mathrm{U}} = \{\mathbf{r}_{i} = g_{\mathbf{B}}(\mathbf{x}_{i}) : \forall \mathbf{x}_{i} \in \mathcal{X}_{\mathrm{U}}\}$
initialize pseudo labels :
$\tilde{y_i} = y_i = 1 : \forall \mathbf{r}_i \in \mathcal{Z}_{P} \text{ and } \tilde{y_j} = 0 : \forall \mathbf{r}_j \in \mathcal{Z}_{U}$
initialize cluster centers:
$\mu_{\mathrm{P}} = \frac{1}{ \mathcal{Z}_{\mathrm{P}} } \sum_{\mathbf{r}_{i} \in \mathcal{Z}_{\mathrm{P}}} \mathbf{r}_{i}, \ \mu_{\mathrm{N}} \overset{D(\mathbf{x}')}{\sim} \mathcal{Z}_{\mathrm{U}} \text{ where, } D(\mathbf{x}') = \frac{\ \mathbf{x}' - \mu_{\mathrm{P}}\ ^{2}}{\sum_{\mathbf{x}} \ \mathbf{x} - \mu_{\mathrm{P}}\ ^{2}}.$
while not converged do
pseudo-label:
$\forall \mathbf{r}_i \in \mathcal{Z}_{\mathrm{U}} : \tilde{y}_i = 1 \text{ if } \mu_{\mathrm{P}} = \operatorname{argmin} \ \mathbf{r}_i - \mu\ ^2 \text{ else } 0.$
$\mu \in \{\mu_{\mathrm{P}}, \mu_{\mathrm{N}}\}$
$\tilde{\mathcal{Z}}_{\mathrm{P}} = \mathcal{Z}_{\mathrm{P}} \cup \{\mathbf{r}_i \in \mathcal{Z}_{\mathrm{U}} : \tilde{y}_i = 1\}, \ \tilde{\mathcal{Z}}_{\mathrm{N}} = \{\mathbf{z}_i \in \mathcal{Z}_{\mathrm{U}} : \tilde{y}_i = 0\}$
update cluster centers:
$\mu_{ m P} = rac{1}{ ilde{\mathcal{Z}}_{ m P} } \sum_{{f z}_i \in ilde{\mathcal{Z}}_{ m P}} {f z}_i \;,\; \mu_{ m N} = rac{1}{ ilde{\mathcal{Z}}_{ m N} } \sum_{{f z}_i \in ilde{\mathcal{Z}}_{ m N}} {f z}_i$
end
return: $ ilde{\mathcal{X}}_{ ext{PU}} = \{(\mathbf{x}_i, ilde{y}_i) : orall \mathbf{x}_i \in \mathcal{X}_{ ext{PU}}\}$

PU PSEUDO LABELING

To this end, we propose a simple pseudo-labeling mechanism that leverages the fact that semantically similar examples are sharply concentrated in the embedding space (Figure 4). Combining ideas from semi-supervised clustering and k-means++ seeding (Arthur & Vassilvitskii, 2007; Liu et al., 2010; Yoder & Priebe, 2017) we adopt a PU specific approach to cluster the representations $Z_{PU} = \{g_B(\mathbf{x}_i) \in \mathbb{R}^k : \mathbf{x}_i \in \mathcal{X}_{PU}\}$. In particular, we seek to find cluster centers $\{\mu_P, \mu_N\}$ on the embedding space, that approximately solves the NP-hard *k*-means problem (Mahajan et al., 2012):

$$\underset{\boldsymbol{\mu}_{\mathrm{P}},\boldsymbol{\mu}_{\mathrm{N}}\in\mathbb{R}^{d}}{\arg\min}\sum_{\mathbf{z}\in\mathcal{Z}_{\mathrm{PU}}}\min_{\boldsymbol{\mu}\in\{\boldsymbol{\mu}_{\mathrm{P}},\boldsymbol{\mu}_{\mathrm{N}}\}}\|\mathbf{z}-\boldsymbol{\mu}\|^{2}$$
(5)

(Lloyd, 1982) is the de-facto approach for locally solving (5) in an unsupervised fashion. However, since we have some labeled positive examples, instead of initializing the centers randomly, we initialize μ_P to be the centroid of the representations of the labeled positive samples; whereas, μ_N is

Contrastive Approach to Prior Free Positive Unlabeled Learning

Contrastive I	PU Learning	Datasets						
Contrastive Loss	ntrastive Loss Linear Probing		F-MNIST-II $(\pi_p^* = 0.7)$	$\begin{array}{c} \textbf{CIFAR-I} \\ (\pi_p^*=0.4) \end{array}$	$\begin{array}{l} \textbf{CIFAR-II} \\ (\pi_p^*=0.6) \end{array}$	$\begin{array}{l} \textbf{STL-I} \\ (\hat{\pi}_p = 0.51) \end{array}$	$STL-II (\hat{\pi}_p = 0.49)$	Average
			$n_P = 1000$					
SSCL	nnPU [†]	89.5 ± 0.9	$85.9 {\pm} 0.5$	$91.7 {\pm} 0.3$	$90.0 {\pm} 0.4$	81.1±1.2	81.4 ± 0.8	86.6
PU-SCL	nnPU [†]	$73.0 {\pm} 4.9$	81.8 ± 0.5	88.4 ± 2.1	63.7 ± 5.3	59.2 ± 8.1	68.8 ± 3.1	72.5
PUCL	nnPU [†]	90.0±0.1	86.8 ± 0.4	91.8 ± 0.2	90.3 ± 0.5	81.5 ± 0.7	82.6 ± 0.4	87.2
SSCL	PUPL (CE)	91.4 ± 1.2	86.2 ± 0.6	91.6 ± 0.9	90.7 ± 0.4	81.2 ± 1.6	81.3 ± 0.7	87.1
PU-SCL	PUPL (CE)	77.8 ± 0.3	82.5 ± 4.1	90.1 ± 1.2	68.9 ± 7.5	58.5 ± 8.2	73.9 ± 1.2	75.3
PUCL	puPL (CE)	91.8 ± 0.8	89.2 ± 0.3	92.3 ± 1.9	91.2 ± 0.5	83.8 ± 1.4	84.5 ± 0.7	88.8
		$n_P = 3000$			$n_P =$	2500		
SSCL	nnPU [†]	89.6±0.1	85.0 ± 0.4	92.3 ± 0.3	92.7 ± 0.3	81.6 ± 0.9	84.2±1.0	87.6
PU-SCL	nnPU [†]	85.7 ± 0.3	82.1 ± 0.2	90.5 ± 3.1	88.6 ± 0.5	83.2 ± 0.8	84.8 ± 1.4	85.8
PUCL	nnPU [†]	90.3 ± 0.1	87.0 ± 0.7	93.2 ± 0.1	92.9 ± 0.1	84.9 ± 0.7	85.1 ± 0.7	88.9
SSCL	PUPL (CE)	90.1 ± 0.2	88.8 ± 0.6	92.7 ± 1.3	92.9 ± 0.8	82.0 ± 1.6	84.3 ± 0.2	88.5
PU-SCL	PUPL (CE)	85.9 ± 1.6	84.8 ± 2.4	92.4 ± 0.9	$93.4{\pm}1.2$	83.1 ± 2.9	85.5 ± 0.6	87.5
PUCL	PUPL (CE)	92.0 ± 0.7	$89.6 {\pm} 1.2$	93.5 ± 0.8	$93.8{\pm}0.4$	85.0 ± 0.9	85.2 ± 2.1	89.9

Table 1. Effectiveness of PUPL. To demonstrate the efficacy of PUPL, we train a downstream linear classifier using PUPL(CE) and NNPU (run with π_p^*). over embeddings obtained via different contrastive objectives - SSCL, SCL-PU and PUPL.

initialized via randomized k-means++ seeding strategy. The algorithm then performs usual alternating k-means updates and the training samples are pseudo-labeled based on the final cluster assignment. The linear classification head can be trained over the pseudo labels using ordinary supervised CE loss. The proposed pseudo labeling mechanism is referred as PUPL and described in (Algorithm 2).

Theorem 2. After one step² of Algorithm 2, we have, $\mathbb{E}[\phi(\mathcal{Z}_{PU}, \hat{\mu}_{PUPL})] \leq 16\phi(\mathcal{Z}_{PU}, \hat{\mu}^*)$. Improving over, $\mathbb{E}[\phi(\mathcal{Z}_{PU}, \hat{\mu}_{k-means++})] \leq 21.55\phi(\mathcal{Z}_{PU}, \hat{\mu}^*)$.

where, $\phi(\mathcal{Z}, \hat{\mu}) = \sum_{\mathbf{x} \in \mathcal{Z}} \min_{\boldsymbol{\mu} \in \{\hat{\boldsymbol{\mu}}_{\mathsf{P}}, \hat{\boldsymbol{\mu}}_{\mathsf{N}}\}} \|\mathbf{x} - \boldsymbol{\mu}\|^2$ denotes the potential corresponding to the clustering induced by estimated cluster centers, and $\hat{\mu}^*$ denotes the optimal centroids to solve (5); $\hat{\mu}_{k-means++}$ and $\hat{\mu}_{\mathsf{PUPL}}$ denote the centroids estimated via *k*-means++ and PUPL respectively. Intuitively, this means that PUPL can recover the optimal clustering structure of the embedding space within $\mathcal{O}(1)$ multiplicative error i.e., if the pretrained encoder induces a representation space that preserves the underlying cluster structure, PUPL can recover the latent labels even with low supervision, while not requiring side information such as class prior.

GENERALIZATION GUARANTEE

Next, we theoretically explore the generalization ability of our PU Learning approach – training $g_{\mathbf{B}}(\cdot)$ using PUCL (Algorithm 1); followed by pseudo-labeling (Algorithm 2); the pseudo labels are then used to train the linear classification head $v_{\mathbf{v}}$ – on a binary (P vs N) classification task. We build on the recent theoretical framework (Huang et al., 2023) to study generalization performance of our approach in terms of the concentration of augmented data. Let, $C_{\mathbf{P}} \cap C_{\mathbf{N}}$ denote the clustering induced by the true class labels (unobserved). In absence of supervision, contrastive learning

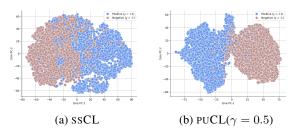


Figure 4. Embedding Space (γ): *tsne* visualization of embeddings from ResNet-18 trained on ImageNet-II.

relies on a set of augmentations $\mathcal{T}(\cdot)$ to learn the underlying clustering. We assume³ that, samples from different components never transform into the same augmented sample i.e. $\mathcal{T}(C_{\rm P}) \cup \mathcal{T}(C_{\rm N}) = \emptyset$. $\mathcal{T}(\mathbf{x}_i)$ denotes the set of all possible augmentations generated by \mathcal{T} .

Definition 1 ((σ , δ) **Augmentation**). (*Huang et al.*, 2023) \mathcal{T} is called (σ , δ) augmentation if $\forall \ell \in \{0, 1\}$: $\exists S_{\ell} \subseteq C_{\ell}$, such that $P(\mathbf{x} \in S_{\ell}) \geq \sigma P(\mathbf{x} \in C_{\ell})$ where $0 < \sigma \leq 1$ and additionally it holds that: $\sup_{\mathbf{x}, \mathbf{x}' \in S_{\ell}} d_{\mathcal{T}}(\mathbf{x}, \mathbf{x}') \leq \delta$. Where, $d_{\mathcal{T}}(\mathbf{x}_i, \mathbf{x}_j) = \min_{\mathbf{x}'_i \in \mathcal{T}(\mathbf{x}_i), \mathbf{x}'_j \in \mathcal{T}(\mathbf{x}_j)} \|\mathbf{x}'_i - \mathbf{x}'_j\|$ is the augmentation distance between two samples for \mathcal{T} .

Intuitively, (δ, σ) measures the concentration of augmented data – larger σ and smaller δ implies sharper concentration. We can now rewrite the asymptotic form of PUCL (4) in terms of augmentations as:

$$\mathcal{L}_{PUCL}^{\infty} = -\mathbb{E}_{\substack{(\mathbf{x}, \mathbf{x}') \sim p(\mathbf{x}) | \mathbf{x}, \mathbf{x}_a \in \mathcal{T}(\mathbf{x}) \\ \mathbf{x}' \in \mathcal{T}(\mathbf{x}')}} \mathbb{E}_{\mathbf{z}}^T \mathbf{z}_a - \log Z(\mathbf{z}) \right] \quad (6)$$

²Note that, this result holds only after one iteration of clustering, and the potential can only decrease in subsequent iterations.

³Note that, this assumption on augmentation (Huang et al., 2023) is much milder compared to assuming that augmentations are unbiased samples from the same underlying class marginal (Saunshi et al., 2019; Tosh et al., 2021).

where, $\mathbf{z} = g_{\mathbf{B}}(\mathbf{x})$ denotes the normalized representation i.e. $\|\mathbf{z}\| = 1$ and $Z(\mathbf{z}) = \exp(\mathbf{z}^T \mathbf{z}_a) + \exp(\mathbf{z}^T \mathbf{z}')$ denotes the partition function. Here we have assumed that $\tau = 1$ and that the labeled positives are spanned by the augmentation set. Note that, since, $\forall \mathbf{z}, \mathbf{z}_a \in \mathbb{R}^k$, it holds: $-\mathbf{z}^T \mathbf{z}_a = \frac{1}{2} \|\mathbf{z} - \mathbf{z}_a\|^2 - 1$, (6) can be decomposed into $\mathcal{L}_{\text{PUCL}}^{\infty} = \frac{1}{2} \mathcal{L}_{\text{PUCL}}^{\text{I}} + \mathcal{L}_{\text{PUCL}}^{\text{II}} - 1$ where, $\mathcal{L}_{\text{PUCL}}^{\text{I}} = \mathbb{E}_{\mathbf{x} \sim p(\mathbf{x})} \mathbb{E}_{\mathbf{x}, \mathbf{x}_a \in \mathcal{T}(\mathbf{x})} \|\mathbf{z} - \mathbf{z}_a\|^2$ and $\mathcal{L}_{\text{PUCL}}^{\text{II}} = \mathbb{E}_{(\mathbf{x}, \mathbf{x}') \sim p(\mathbf{x})} \mathbb{E}_{\mathbf{x}, \mathbf{x}_a \in \mathcal{T}(\mathbf{x}), \mathbf{x}' \in \mathcal{T}(\mathbf{x}')} \log Z(\mathbf{z})$.

To simplify the analysis, we perform downstream inference on a non-parametric nearest neighbor classifier, trained on pseudo-labels obtained via PUPL (Algorithm 2).

$$\hat{F}_{g_{\mathbf{B}}}(\mathbf{x}) = \underset{\ell \in \{\mathbf{P}, \mathbf{N}\}}{\operatorname{arg\,min}} \|g_{\mathbf{B}}(\mathbf{x}) - \hat{\boldsymbol{\mu}}_{\ell}\|$$
(7)

where, $\hat{\boldsymbol{\mu}}_{\ell} = \mathbb{E}_{\mathbf{x}_i \in \hat{C}_{\ell}} \mathbb{E}_{\mathbf{x}' \in \mathcal{T}(\mathbf{x}_i)} g_{\mathbf{B}}(\mathbf{x}')$ is the centroid of the representations of estimated class \hat{C}_{ℓ} . Since, $F_{g_{\mathbf{B}}}(\cdot) = \arg \max_{\ell \in \{\mathbf{P}, \mathbf{N}\}} (\boldsymbol{\mu}_{\ell}^T g_{\mathbf{B}}(\mathbf{x}) - \frac{1}{2} \|\boldsymbol{\mu}_{\ell}\|^2)$, is a special case of linear parametric classifiers, we can bound (Huang et al., 2023) the worst case performance of $v_{\mathbf{v}}(\cdot)$ with:

$$err(\hat{F}_{g_{\mathbf{B}}}) = \sum_{\ell \in \{\mathbf{P}, \mathbf{N}\}} P(\hat{F}_{g_{\mathbf{B}}}(\mathbf{x}) \neq \ell, \ \forall \mathbf{x} \in C_{\ell}) \quad (8)$$

Let, S_{ϵ} denote the set of samples with ϵ -close representations among augmented data i.e : $S_{\epsilon} := \{ \mathbf{x} \in C_{P} \cup C_{N} : \forall \mathbf{x}, \mathbf{x}_{a} \in \mathcal{T}(\mathbf{x}), \| \mathbf{z} - \mathbf{z}_{a} \| \leq \epsilon \}$ and $R_{\epsilon}(\mathcal{X}_{PU}) = P(\bar{S}_{\epsilon})$ denote the probability of embeddings from the same latent class to have non-aligned augmented views.

Theorem 3. Given a (δ, σ) augmentation(Definition 1) \mathcal{T} , and L Lipschitz continuous encoder $g_{\mathbf{B}}(\cdot)$, if:

$$\hat{\boldsymbol{\mu}}_{\mathsf{P}}^{T}\hat{\boldsymbol{\mu}}_{\mathsf{N}} < 1 - \eta(\sigma, \delta, \epsilon) - \sqrt{2\eta(\sigma, \delta, \epsilon)} - \Delta(\mu) - \zeta_{\mu}$$
(9)

Then, on a downstream binary classification task:

$$err(\hat{F}_{g_{\mathbf{B}}}) \le (1 - \sigma) + R_{\epsilon}(\mathcal{X}_{PU})$$
 (10)

where, $\eta(\sigma, \delta, \epsilon) = 2(1-\sigma) + \frac{R_{\epsilon}}{\min\{\pi_p, 1-\pi_p\}} + \sigma(L\delta + 2\epsilon)$, $\Delta_{\mu} = \frac{1}{2} - \frac{1}{2} \min_{\ell \in \{P,N\}} \|\boldsymbol{\mu}_{\ell}\|^2$ and $\zeta_{\mu} = (\zeta_P + \zeta_N + \zeta_P^T \zeta_N)$. $\zeta_P = \|\hat{\boldsymbol{\mu}}_P - \boldsymbol{\mu}_P\|$ and $\zeta_N = \|\hat{\boldsymbol{\mu}}_N - \boldsymbol{\mu}_N\|$ capture the error arising from PUPL, to estimate the embedding centroids.

Intuitively, this suggests that, whenever the embeddings from the same class are well aligned i.e. R_{ϵ} is small and the cluster centers are well separated i.e. $\hat{\mu}_{P}^{T}\hat{\mu}_{N}$ is small, we can expect good downstream generalization performance.

Lemma 2. (*Huang et al., 2023*) *The alignment error in Theorem 3 can be bounded as*

$$R_{\epsilon}(\mathcal{X}_{\mathrm{PU}}) \leq \eta'(\epsilon, \mathcal{T}) \sqrt{\mathcal{L}_{\mathrm{PUCL}}^{\mathrm{I}}(\mathcal{X}_{\mathrm{PU}})}$$
(11)

where $\eta'(\epsilon, \mathcal{T}) = \inf_{h \in (0, \frac{\epsilon}{2\sqrt{dLM}})} \frac{4 \max(1, m^2 h^2 d)}{h^2 d(\epsilon - 2\sqrt{dLM})}$ for \mathcal{T} composed of *M*-Lipschitz continuous transformations and *m* discrete transformations.

Lemma 3. The condition in Theorem 3 on the separation of the estimated class centroids is satisfied, whenever:

$$\log\left(\exp\left(\mathcal{L}_{PUCL}^{II}(\mathcal{X}_{PU}) + c(\sigma, \delta, \epsilon, R_{\epsilon})\right) + c'(\epsilon)\right) \\ < 1 - \eta(\sigma, \delta, \epsilon) - \sqrt{2\eta(\sigma, \delta, \epsilon)} - \frac{1}{2}\Delta_{\mu} - \zeta_{\mu}$$
(12)

where, we have denoted $c(\sigma, \delta, \epsilon, R_{\epsilon}) = (2\epsilon + L\delta + 4(1 - \sigma) + 8R_{\epsilon})^2 + 4\epsilon + 2L\delta + 8(1 - \sigma) + 18R_{\epsilon}$ and $c'(\epsilon) = \exp \frac{1}{\pi_p(1-\pi_p)} - \exp(1-\epsilon)$.

Therefore, by minimizing $\mathcal{L}_{PUCL} = \mathcal{L}_{PUCL}^{I} + \mathcal{L}_{PUCL}^{II}$, we can expect smaller alignment error R_{ϵ} (Lemma 2), which consequently results in larger deviation between class centers (Theorem 3, Lemma 3). Prior empirical studies (Huang et al., 2023; Tian et al., 2020), indicate that richer set of augmentations leads to sharper concentration of augmented data i.e. larger σ . Additionally, the error ζ_{μ} from PUPL is small when the representation space is wellclustered. Thus, overall, our PU learning approach achieves $err(\hat{F}_{g_{\rm B}}) \leq (1 - \sigma) + \eta'(\epsilon, \mathcal{T})\sqrt{\mathcal{L}_{\rm PUCL}^{\rm I}(\mathcal{X}_{\rm PU})}$ when the condition in Lemma 3 is satisfied. Detailed proofs and more details can be found in (Section 7.6,7.7).

5. Experiments

I. PU BENCHMARK:

In our benchmark experiments, closely following the experimental setup of (Li et al., 2022; Chen et al., 2020a), we compare our overall PU learning approach against several popular PU Learning baselines; namely, UPU (Du Plessis et al., 2014), NNPU (Kiryo et al., 2017), NNPU with MIXUP (Zhang et al., 2017), SELF-PU (Chen et al., 2020d), PAN (Hu et al., 2021), vPU (Chen et al., 2020a), MIX-PUL (Wei et al., 2020), PULNS (Luo et al., 2021) and RP (Northcutt et al., 2017). We evaluate these methods on six benchmark datasets: STL-I, STL-II, CIFAR-I, CIFAR-II, FMNIST-I, and FMNIST-II, derived from STL-10 (Coates et al., 2011), CIFAR-10 (Krizhevsky et al., 2009) and Fashion MNIST (Xiao et al., 2017) respectively. We train a LeNet-5 (LeCun et al., 1998) for F-MNIST-I,II and a 7-layer CNN for STL-I,II and CIFAR-I,II. Some baseline methods, dependent on the class prior π_p were run with oracle class prior. Our empirical findings on training a LeNet-5 (LeCun et al., 1998) for F-MNIST-I,II and 7-layer CNN for STL-I,II and CIFAR-I,II are summarized in (Table 2) - where the baselines at $n_{\rm P} = 1k$, are borrowed from (Li et al., 2022) and other reported baselines are obtained from (Chen et al., 2020a). We find that our methods consistently performs at per or better than the existing SOTA PU learning baselines, resulting in almost 2% average improvement in accuracy.

II. ABLATIONS ON PU CONTRASTIVE LEARNING:

Our ablation experiments are particularly designed to under-

Contrastive Approach to Prior Free Positive Unlabeled Learning

			Data	isets			
Algorithms	F-MNIST-I $(\pi_p^* = 0.3)$	F-MNIST-II $(\pi_p^* = 0.7)$	$\begin{array}{l} \textbf{CIFAR-I} \\ (\pi_p^*=0.4) \end{array}$	$\begin{array}{l} \textbf{CIFAR-II} \\ (\pi_p^*=0.6) \end{array}$	$\begin{array}{c} \textbf{STL-I} \\ (\hat{\pi}_p = 0.51) \end{array}$	$\begin{array}{l} \textbf{STL-II} \\ (\hat{\pi}_p = 0.49) \end{array}$	Average
	$n_P = 1000$						
$\mathbf{U}\mathbf{P}\mathbf{U}^{\dagger}$	71.3 ±1.4	84.0±4.0	76.5 ± 2.5	71.6 ± 1.4	76.7±3.8	78.2 ±4.1	76.4
nnPU†	$89.7 {\pm} 0.8$	88.8 ± 0.9	84.7 ± 2.4	83.7 ± 0.6	77.1 ± 4.5	80.4 ± 2.7	84.1
nnPU [†] w MixUp	91.4 ± 0.3	88.2 ± 0.7	87.2 ± 0.6	85.8 ± 1.2	$79.8 {\pm} 0.8$	82.2 ± 0.9	85.8
$Self-PU^{\dagger}$	90.8 ± 0.4	89.1 ± 0.7	$85.1 {\pm} 0.8$	83.9 ± 2.6	78.5 ± 1.1	80.8 ± 2.1	84.7
PAN	88.7 ± 1.2	$83.6 {\pm} 2.5$	87.0±0.3	82.8 ± 1.0	77.7 ± 2.5	79.8 ± 1.4	83.3
vPU^{\dagger}	90.6 ± 1.2	86.8 ± 0.8	86.8 ± 1.2	82.5 ± 1.1	78.4 ± 1.1	82.9 ± 0.7	84.7
MIXPUL	87.5 ± 1.5	89.0 ± 0.5	87.0 ± 1.9	87.0 ± 1.1	77.8 ± 0.7	78.9 ± 1.9	84.5
PULNS	90.7 ± 0.5	87.9 ± 0.5	87.2 ± 0.6	83.7 ± 2.9	80.2 ± 0.8	$83.6 {\pm} 0.7$	85.6
P ³ MIX-E	91.9 ± 0.3	$89.5{\pm}0.5$	88.2 ± 0.4	84.7 ± 0.5	80.2 ± 0.9	83.7 ± 0.7	86.4
P ³ MIX-C	92.0 ± 0.4	89.4 ± 0.3	88.7 ± 0.4	87.9 ± 0.5	80.7 ± 0.7	84.1 ± 0.3	87.1
PUCL + PUPL	91.8 ± 0.8	89.2 ± 0.3	92.3 ± 1.9	91.2 ± 0.5	83.8 ± 1.4	84.5 ± 0.7	88.8
	$n_P = 3000$			$n_P =$	2500		
$\mathrm{U}\mathrm{P}\mathrm{U}^{\dagger}$	89.9 ±1.0	78.6±1.3	$80.6 {\pm} 2.1$	72.9 ± 3.2	70.3±2.0	74.0±3.0	77.7
nnPU†	$90.8 {\pm} 0.6$	$90.5 {\pm} 0.4$	85.6 ± 2.3	85.5 ± 2.0	78.3 ± 1.2	82.2 ± 0.5	85.5
RP	92.2 ± 0.4	75.9 ± 0.6	86.7 ± 2.9	77.8 ± 2.5	$67.8 {\pm} 4.6$	68.5 ± 5.7	78.2
vPU^{\dagger}	92.7 ± 0.3	90.8 ± 0.6	89.5 ± 0.1	88.8 ± 0.8	79.7 ± 1.5	$83.7 {\pm} 0.1$	87.5
PUCL + PUPL	$92.0 {\pm} 0.7$	89.6 ± 1.2	93.5 ± 0.8	$\textbf{93.8}{\pm}0.4$	$\textbf{85.0}{\pm}0.9$	85.2 ± 2.1	89.9

Table 2. **PU Learning Benchmark.** Comparison of the proposed approach (PUCL + PUPL) against popular PU Learning algorithms. Our setup is identical as (Li et al., 2022; Chen et al., 2020a). †: These methods were run with oracle class prior knowledge.

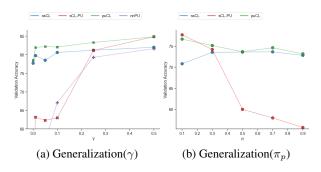


Figure 5. (ResNet-34, ImageNet-I) (a) Generalization w.r.t class prior π_p and (b) amount of PU supervision $\gamma = n_P/n_U$.

stand the role of incorporating available weak supervision and robustness properties of contrastive learning in the PU setting. We primarily compare PUCL (4) with two natural baselines - unsupervised SSCL (2), and supervised SCL-PU (3). In (Section 7.5.4), we also discuss other weakly supervised objectives including DCL (Chuang et al., 2020), MCL (Cui et al., 2023) and compare them with PUCL. We perform ablations on ImageNet-I: a subset of dog (P) vs non-dog (N) images sampled from ImageNet-1k (Hua et al., 2021; Engstrom et al., 2019); ImageNet-II: Imagewoof (P) vs ImageNette (N) – two subsets from ImageNet-1k (Fastai, 2019); CIFAR-0: dog (P) vs cat (N), two semantically similar i.e. hard to distinguish classes of CIFAR-10.

• **ROLE OF** κ_{PU} : (Theorem 1) indicates that, a PU dataset specific constant, $\kappa_{PU} = \frac{\pi_p(1-\pi_p)}{1+\gamma}$ (Figure 2), plays a crucial role in the bias variance trade-off of incorporating PU supervision. To understand the robustness of different ways of incorporating PU supervision; we train a ResNet-34 en-

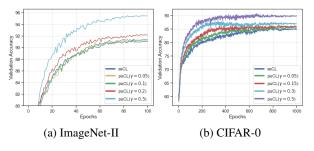


Figure 6. Convergence(γ) : ResNet-18 trained on (a) CIFAR-0 (b) ImageNet-II. PUCL enjoys faster convergence over SSCL, with larger $\gamma = n_{\rm P}/n_{\rm U}$; consistent with (Theorem 4).

coder on ImageNet-I with contrastive learning across different settings of κ_{PU} . (Generalization w.r.t γ) We first study the role of γ in isolation. We vary $n_{\rm P}$, while $n_{\rm U}$ and π_p are kept fixed; resulting in different values of $\gamma = n_{\rm P}/n_{\rm U}$. Our experiments (Figure 5) suggest, SSCL, while robust to variations of γ , does not improve much with the additional labeled data; On the other hand, while SCL-PU is able to significantly improve over ssCL when γ is large, it suffers from significant performance degradation in the low-supervision regime. PUCL interpolates between these two losses, while being competitive with the supervised counterpart in the high supervision regime, it stays robust in the low supervision setting. The performance gains over SSCL increases with larger γ . (Figure 1) also highlight similar trends. (Generalization w.r.t π_p) Next (Figure 5), we fix γ and $n_{\rm U}$ while using different π_p to create the unlabeled set⁴. (Theorem 1) indicates that the robustness of

⁴i.e. $\pi_p n_U$ positives and $(1 - \pi_p) n_U$ negatives are mixed.

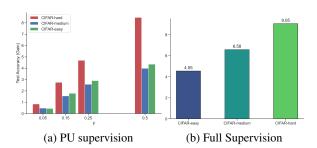


Figure 7. Hardness of Distinguishing Classes: ResNet-18 trained on CIFAR-easy/medium/hard. (a) generalization gains of PUCL over SSCL, when varying γ (varying n_P while keeping $N = n_P + n_U$ fixed). (b) performance gains of fully supervised SCL.

sCL in the PU setting diminishes for larger values of κ_{PU} . Our experiments (Figure 5) additionally and perhaps more interestingly suggest that, as $\pi_p \rightarrow 1$, supervised contrastive objective completely breaks down. This is interesting since, for fixed γ , κ_{PU} is maximized when $\pi_p = 1/2$. We suspect that when π_p is large, since very few unlabeled negatives are available, it results in larger ($\rho_{intra} - \rho_{inter}$) for sCL-PU, whereas by remaining unbiased PUCL and ssCL remains robust even in unbalanced scenarios. Finally, (Figure 2) reports generalization, when both γ and π_p are jointly varied.

• **CONVERGENCE** (γ): Incorporating available positives in the loss, not only improves the generalization performance, it also improves the convergence of representation learning from PU data as suggested by our experiments (Figure 6). We argue that this is due to reduced sampling bias (Chuang et al., 2020), resulting from incorporating multiple labeled positive examples by PUCL (Theorem 4).

• HARD TO DISTINGUISH CLASSES: Distinguishing between semantically similar objects i.e. when p(x) contains insufficient information about p(y|x) is a difficult task, especially for unsupervised learning e.g. "cats vs dogs" is harder than "dogs vs table". Indeed, this implies that the augmentations are weakly concentrated, resulting in potentially poor generalization (Theorem 3). We train a ResNet-18 on three CIFAR subsets: CIFAR-hard (airplane, cat vs. bird, dog), CIFAR-easy (airplane, bird vs. cat, dog), and CIFARmedium (airplane, cat, dog vs. bird); carefully crafted to simulate varying degrees of classification difficulty based on semantic proximity. Notably, airplanes and birds, as well as dogs and cats, are semantically close. (Figure 7) reveal that, the advantage from incorporating the additional weak supervision is more pronounced in scenarios where distinguishing between positive and negative instances based solely on semantic similarity proves insufficient. Furthermore, when an adequate number of labeled positives is available, the generalization gains are comparable to those achieved with full supervision. We also observe the same trend in (Figure 1), gains from PUCL on CIFAR-0 (harder to distinguish) are

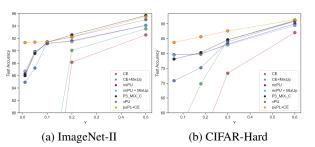


Figure 8. Linear Probing (γ): Performing Logistic Regression on pretrained (frozen) ResNet-18 embeddings obtained from PUCL(Algorithm 1) on (a) ImageNet-II and (b) CIFAR-Hard. The proposed simple clustering based approach (Algorithm 2) is compared against several popular PU Learning baselines (Section 4).

more pronounced than ImageNet-II (easier to distinguish).

III. ABLATIONS ON PU LINEAR PROBING:

We evaluate the effectiveness of our simple clustering based downstream PU classification strategy (Algorithm 2) by training a linear classifier on frozen pretrained embeddings from (Algorithm 1). We compare this approach with linear classifiers trained over frozen embeddings using various baseline PU learning algorithms, as detailed in (Figure 8, Table 1). We observe that, despite its simplicity our PUPL based approach consistently matches or improves over the performance of SOTA PU learning approaches. Furthermore, our clustering based approach is particularly more effecting in the low supervision regime, making it an excellent choice for downstream classification over pretrained representations. In (Section 7.6), we provide geometric intuition about the success of PUPL on both separable (Figure 17) and overlapping (Figure 18) Gaussian Mixtures.

More details on experiments can be found in Section 7.8.

6. Conclusion

In summary, we present a novel, simple, practical and theoretically-grounded PU learning method with superior empirical performance. Our approach consistently outperforms previous PU learning approaches, without needing additional knowledge like class prior. Our approach uniquely stays effective, across various PU dataset settings, even when supervision is limited. Overall, we feel that extending and understanding the robustness of pretext invariant representation learning opens a valuable new research direction for PU learning. One potential limitation of our method is that it depends on contrastive learning to find cluster-preserving embedding space, relying on stochastic augmentations, which might be challenging to design in some domains e.g. time series and remains as a future work.

References

- Acharya, A., Hashemi, A., Jain, P., Sanghavi, S., Dhillon, I. S., and Topcu, U. Robust training in high dimensions via block coordinate geometric median descent. In *International Conference on Artificial Intelligence and Statistics*, pp. 11145–11168. PMLR, 2022.
- Arthur, D. and Vassilvitskii, S. K-means++ the advantages of careful seeding. In *Proceedings of the eighteenth annual ACM-SIAM symposium on Discrete algorithms*, pp. 1027–1035, 2007.
- Asano, Y. M., Rupprecht, C., and Vedaldi, A. Self-labelling via simultaneous clustering and representation learning. *arXiv preprint arXiv:1911.05371*, 2019.
- Assran, M., Ballas, N., Castrejon, L., and Rabbat, M. Supervision accelerates pre-training in contrastive semisupervised learning of visual representations. *arXiv preprint arXiv:2006.10803*, 2020.
- Bach, F. and Harchaoui, Z. Diffrac: a discriminative and flexible framework for clustering. *Advances in Neural information processing systems*, 20, 2007.
- Bekker, J. and Davis, J. Learning from positive and unlabeled data: A survey. *Machine Learning*, 109(4):719–760, 2020.
- Bekker, J., Robberechts, P., and Davis, J. Beyond the selected completely at random assumption for learning from positive and unlabeled data. In *Joint European Conference on Machine Learning and Knowledge Discovery in Databases*, pp. 71–85. Springer, 2019.
- Blanchard, G., Lee, G., and Scott, C. Semi-supervised novelty detection. *The Journal of Machine Learning Research*, 11:2973–3009, 2010.
- Bošnjak, M., Richemond, P. H., Tomasev, N., Strub, F., Walker, J. C., Hill, F., Buesing, L. H., Pascanu, R., Blundell, C., and Mitrovic, J. Semppl: Predicting pseudo-labels for better contrastive representations. arXiv preprint arXiv:2301.05158, 2023.
- Caron, M., Bojanowski, P., Joulin, A., and Douze, M. Deep clustering for unsupervised learning of visual features. In *Proceedings of the European conference on computer* vision (ECCV), pp. 132–149, 2018.
- Caron, M., Misra, I., Mairal, J., Goyal, P., Bojanowski, P., and Joulin, A. Unsupervised learning of visual features by contrasting cluster assignments. *Advances in Neural Information Processing Systems*, 33:9912–9924, 2020.
- Caron, M., Touvron, H., Misra, I., J'egou, H., Mairal, J., Bojanowski, P., and Joulin, A. Emerging properties in

self-supervised vision transformers. 2021 IEEE/CVF International Conference on Computer Vision (ICCV), pp. 9630–9640, 2021.

- Chen, H., Liu, F., Wang, Y., Zhao, L., and Wu, H. A variational approach for learning from positive and unlabeled data. Advances in Neural Information Processing Systems, 33:14844–14854, 2020a.
- Chen, J.-L., Cai, J.-J., Jiang, Y., and Huang, S.-J. Pu active learning for recommender systems. *Neural Processing Letters*, 53(5):3639–3652, 2021.
- Chen, T., Kornblith, S., Norouzi, M., and Hinton, G. A simple framework for contrastive learning of visual representations. In *International conference on machine learning*, pp. 1597–1607. PMLR, 2020b.
- Chen, T., Kornblith, S., Swersky, K., Norouzi, M., and Hinton, G. E. Big self-supervised models are strong semi-supervised learners. *Advances in neural information processing systems*, 33:22243–22255, 2020c.
- Chen, X., Chen, W., Chen, T., Yuan, Y., Gong, C., Chen, K., and Wang, Z. Self-pu: Self boosted and calibrated positive-unlabeled training. In *International Conference* on *Machine Learning*, pp. 1510–1519. PMLR, 2020d.
- Chuang, C.-Y., Robinson, J., Yen-Chen, L., Torralba, A., and Jegelka, S. Debiased contrastive learning. *arXiv preprint arXiv:2007.00224*, 2020.
- Coates, A., Ng, A., and Lee, H. An analysis of singlelayer networks in unsupervised feature learning. In *Proceedings of the fourteenth international conference on artificial intelligence and statistics*, pp. 215–223. JMLR Workshop and Conference Proceedings, 2011.
- Cohen, M. B., Lee, Y. T., Miller, G., Pachocki, J., and Sidford, A. Geometric median in nearly linear time. In *Proceedings of the forty-eighth annual ACM symposium on Theory of Computing*, pp. 9–21, 2016.
- Cui, J., Huang, W., Wang, Y., and Wang, Y. Rethinking weak supervision in helping contrastive learning. *arXiv preprint arXiv:2306.04160*, 2023.
- Denis, F. Pac learning from positive statistical queries. In International Conference on Algorithmic Learning Theory, pp. 112–126. Springer, 1998.
- Donoho, D. L. and Huber, P. J. The notion of breakdown point. A festschrift for Erich L. Lehmann, 157184, 1983.
- Du, J. and Cai, Z. Modelling class noise with symmetric and asymmetric distributions. In *Proceedings of the AAAI Conference on Artificial Intelligence*, volume 29, 2015.

- Du Plessis, M. C., Niu, G., and Sugiyama, M. Analysis of learning from positive and unlabeled data. *Advances in neural information processing systems*, 27:703–711, 2014.
- Elkan, C. and Noto, K. Learning classifiers from only positive and unlabeled data. In *Proceedings of the 14th* ACM SIGKDD international conference on Knowledge discovery and data mining, pp. 213–220, 2008.
- Engstrom, L., Ilyas, A., Salman, H., Santurkar, S., and Tsipras, D. Robustness (python library), 2019. URL https://github.com/MadryLab/ robustness.
- Fastai. Imagenette: A smaller subset of 10 easily classified classes from imagenet. https://github.com/ fastai/imagenette, 2019. Accessed: [Insert date here].
- Gao, T., Yao, X., and Chen, D. Simcse: Simple contrastive learning of sentence embeddings. *ArXiv*, abs/2104.08821, 2021.
- Garg, S., Wu, Y., Smola, A. J., Balakrishnan, S., and Lipton, Z. Mixture proportion estimation and pu learning: A modern approach. *Advances in Neural Information Processing Systems*, 34, 2021.
- Ghosh, A. and Lan, A. Contrastive learning improves model robustness under label noise. In *Proceedings of the IEEE/CVF Conference on Computer Vision and Pattern Recognition*, pp. 2703–2708, 2021.
- Ghosh, A., Manwani, N., and Sastry, P. Making risk minimization tolerant to label noise. *Neurocomputing*, 160: 93–107, 2015.
- Ghosh, A., Kumar, H., and Sastry, P. S. Robust loss functions under label noise for deep neural networks. In *Proceedings of the AAAI conference on artificial intelligence*, volume 31, 2017.
- Grill, J.-B., Strub, F., Altch'e, F., Tallec, C., Richemond, P. H., Buchatskaya, E., Doersch, C., Pires, B. Á., Guo, Z. D., Azar, M. G., Piot, B., Kavukcuoglu, K., Munos, R., and Valko, M. Bootstrap your own latent: A new approach to self-supervised learning. *ArXiv*, abs/2006.07733, 2020.
- Gutmann, M. and Hyvärinen, A. Noise-contrastive estimation: A new estimation principle for unnormalized statistical models. In *Proceedings of the thirteenth international conference on artificial intelligence and statistics*, pp. 297–304. JMLR Workshop and Conference Proceedings, 2010.

- HaoChen, J. Z., Wei, C., Gaidon, A., and Ma, T. Provable guarantees for self-supervised deep learning with spectral contrastive loss. *Advances in Neural Information Processing Systems*, 34:5000–5011, 2021.
- He, K., Fan, H., Wu, Y., Xie, S., and Girshick, R. Momentum contrast for unsupervised visual representation learning. In *Proceedings of the IEEE/CVF conference on computer vision and pattern recognition*, pp. 9729–9738, 2020.
- Hsieh, C.-J., Natarajan, N., and Dhillon, I. Pu learning for matrix completion. In *International conference on machine learning*, pp. 2445–2453. PMLR, 2015.
- Hu, W., Le, R., Liu, B., Ji, F., Ma, J., Zhao, D., and Yan, R. Predictive adversarial learning from positive and unlabeled data. In *Proceedings of the AAAI Conference on Artificial Intelligence*, volume 35, pp. 7806–7814, 2021.
- Hua, T., Wang, W., Xue, Z., Ren, S., Wang, Y., and Zhao, H. On feature decorrelation in self-supervised learning. In *Proceedings of the IEEE/CVF International Conference* on Computer Vision, pp. 9598–9608, 2021.
- Huang, W., Yi, M., Zhao, X., and Jiang, Z. Towards the generalization of contrastive self-supervised learning. In *The Eleventh International Conference on Learning Representations*, 2023. URL https://openreview.net/ forum?id=XDJwuEYHhme.

Huber, P. J. Robust statistical procedures. SIAM, 1996.

- Ivanov, D. Dedpul: Difference-of-estimated-densities-based positive-unlabeled learning. In 2020 19th IEEE International Conference on Machine Learning and Applications (ICMLA), pp. 782–790. IEEE, 2020.
- Johnson, J., Douze, M., and Jégou, H. Billion-scale similarity search with GPUs. *IEEE Transactions on Big Data*, 7 (3):535–547, 2019.
- Joulin, A. and Bach, F. A convex relaxation for weakly supervised classifiers. *arXiv preprint arXiv:1206.6413*, 2012.
- Kato, M., Teshima, T., and Honda, J. Learning from positive and unlabeled data with a selection bias. In *International conference on learning representations*, 2018.
- Kelly, D. and Teevan, J. Implicit feedback for inferring user preference: a bibliography. In *Acm Sigir Forum*, volume 37, pp. 18–28. ACM New York, NY, USA, 2003.
- Khosla, P., Teterwak, P., Wang, C., Sarna, A., Tian, Y., Isola, P., Maschinot, A., Liu, C., and Krishnan, D. Supervised contrastive learning. *arXiv preprint arXiv:2004.11362*, 2020.

- Kiryo, R., Niu, G., Du Plessis, M. C., and Sugiyama, M. Positive-unlabeled learning with non-negative risk estimator. Advances in neural information processing systems, 30, 2017.
- Krizhevsky, A., Hinton, G., et al. Learning multiple layers of features from tiny images. 2009.
- LeCun, Y., Bottou, L., Bengio, Y., and Haffner, P. Gradientbased learning applied to document recognition. *Proceedings of the IEEE*, 86(11):2278–2324, 1998.
- Lee, W. S. and Liu, B. Learning with positive and unlabeled examples using weighted logistic regression. In *ICML*, volume 3, pp. 448–455, 2003.
- Li, C., Li, X., Feng, L., and Ouyang, J. Who is your right mixup partner in positive and unlabeled learning. In *International Conference on Learning Representations*, 2022.
- Liu, B., Lee, W. S., Yu, P. S., and Li, X. Partially supervised classification of text documents. In *ICML*, volume 2, pp. 387–394. Sydney, NSW, 2002.
- Liu, B., Dai, Y., Li, X., Lee, W. S., and Yu, P. S. Building text classifiers using positive and unlabeled examples. In *Third IEEE International Conference on Data Mining*, pp. 179–186. IEEE, 2003.
- Liu, Q., Zhang, B., Sun, H., Guan, Y., and Zhao, L. A novel k-means clustering algorithm based on positive examples and careful seeding. In 2010 International Conference on Computational and Information Sciences, pp. 767–770. IEEE, 2010.
- Lloyd, S. Least squares quantization in pcm. *IEEE transac*tions on information theory, 28(2):129–137, 1982.
- Lopuhaa, H. P., Rousseeuw, P. J., et al. Breakdown points of affine equivariant estimators of multivariate location and covariance matrices. *The Annals of Statistics*, 19(1): 229–248, 1991.
- Luo, C., Zhao, P., Chen, C., Qiao, B., Du, C., Zhang, H., Wu, W., Cai, S., He, B., Rajmohan, S., et al. Pulns: Positive-unlabeled learning with effective negative sample selector. In *Proceedings of the AAAI Conference on Artificial Intelligence*, volume 35, pp. 8784–8792, 2021.
- Mahajan, M., Nimbhorkar, P., and Varadarajan, K. The planar k-means problem is np-hard. *Theoretical Computer Science*, 442:13–21, 2012.
- Minsker, S. et al. Geometric median and robust estimation in banach spaces. *Bernoulli*, 21(4):2308–2335, 2015.

- Natarajan, N., Dhillon, I. S., Ravikumar, P. K., and Tewari, A. Learning with noisy labels. *Advances in neural information processing systems*, 26, 2013.
- Naumov, M., Mudigere, D., Shi, H.-J. M., Huang, J., Sundaraman, N., Park, J., Wang, X., Gupta, U., Wu, C.-J., Azzolini, A. G., et al. Deep learning recommendation model for personalization and recommendation systems. *arXiv preprint arXiv:1906.00091*, 2019.
- Northcutt, C. G., Wu, T., and Chuang, I. L. Learning with confident examples: Rank pruning for robust classification with noisy labels. *arXiv preprint arXiv:1705.01936*, 2017.
- Oord, A. v. d., Li, Y., and Vinyals, O. Representation learning with contrastive predictive coding. *arXiv preprint arXiv:1807.03748*, 2018.
- Parulekar, A., Collins, L., Shanmugam, K., Mokhtari, A., and Shakkottai, S. Infonce loss provably learns cluster-preserving representations. *arXiv preprint arXiv:2302.07920*, 2023.
- Peng, M., Xing, X., Zhang, Q., Fu, J., and Huang, X. Distantly supervised named entity recognition using positiveunlabeled learning. *arXiv preprint arXiv:1906.01378*, 2019.
- Qian, Q. Stable cluster discrimination for deep clustering. In *Proceedings of the IEEE/CVF International Conference* on Computer Vision, pp. 16645–16654, 2023.
- Radford, A., Kim, J. W., Hallacy, C., Ramesh, A., Goh, G., Agarwal, S., Sastry, G., Askell, A., Mishkin, P., Clark, J., Krueger, G., and Sutskever, I. Learning transferable visual models from natural language supervision. In *ICML*, 2021.
- Ramaswamy, H., Scott, C., and Tewari, A. Mixture proportion estimation via kernel embeddings of distributions. In *International conference on machine learning*, pp. 2052– 2060. PMLR, 2016.
- Ren, Y., Ji, D., and Zhang, H. Positive unlabeled learning for deceptive reviews detection. In *Proceedings of the 2014 conference on empirical methods in natural language processing (EMNLP)*, pp. 488–498, 2014.
- Saunshi, N., Plevrakis, O., Arora, S., Khodak, M., and Khandeparkar, H. A theoretical analysis of contrastive unsupervised representation learning. In *International Conference on Machine Learning*, pp. 5628–5637. PMLR, 2019.
- Schroff, F., Kalenichenko, D., and Philbin, J. Facenet: A unified embedding for face recognition and clustering. In Proceedings of the IEEE conference on computer vision and pattern recognition, pp. 815–823, 2015.

- Shen, Y., Shen, Z., Wang, M., Qin, J., Torr, P., and Shao, L. You never cluster alone. *Advances in Neural Information Processing Systems*, 34:27734–27746, 2021.
- Sohn, K. Improved deep metric learning with multi-class n-pair loss objective. In Advances in neural information processing systems, pp. 1857–1865, 2016.
- Tanaka, D., Ikami, D., and Aizawa, K. A novel perspective for positive-unlabeled learning via noisy labels. arXiv preprint arXiv:2103.04685, 2021.
- Tian, Y., Sun, C., Poole, B., Krishnan, D., Schmid, C., and Isola, P. What makes for good views for contrastive learning? *Advances in neural information processing* systems, 33:6827–6839, 2020.
- Tosh, C., Krishnamurthy, A., and Hsu, D. Contrastive estimation reveals topic posterior information to linear models. *The Journal of Machine Learning Research*, 22(1): 12883–12913, 2021.
- Tsai, Y.-H. H., Li, T., Liu, W., Liao, P., Salakhutdinov, R., and Morency, L.-P. Learning weakly-supervised contrastive representations. *arXiv preprint arXiv:2202.06670*, 2022.
- Van Gansbeke, W., Vandenhende, S., Georgoulis, S., Proesmans, M., and Van Gool, L. Scan: Learning to classify images without labels. In *European conference on computer vision*, pp. 268–285. Springer, 2020.
- Wang, H., Xiao, R., Li, Y., Feng, L., Niu, G., Chen, G., and Zhao, J. Pico: Contrastive label disambiguation for partial label learning. In *International Conference on Learning Representations*, 2021.
- Wang, T. and Isola, P. Understanding contrastive representation learning through alignment and uniformity on the hypersphere. In *International Conference on Machine Learning*, pp. 9929–9939. PMLR, 2020.
- Wang, Y., Ma, X., Chen, Z., Luo, Y., Yi, J., and Bailey, J. Symmetric cross entropy for robust learning with noisy labels. In *Proceedings of the IEEE/CVF International Conference on Computer Vision*, pp. 322–330, 2019.
- Wei, T., Shi, F., Wang, H., Li, W.-W. T., et al. Mixpul: consistency-based augmentation for positive and unlabeled learning. arXiv preprint arXiv:2004.09388, 2020.
- Xiao, H., Rasul, K., and Vollgraf, R. Fashion-mnist: a novel image dataset for benchmarking machine learning algorithms. *arXiv preprint arXiv:1708.07747*, 2017.
- Xu, L., Neufeld, J., Larson, B., and Schuurmans, D. Maximum margin clustering. Advances in neural information processing systems, 17, 2004.

- Yang, P., Li, X.-L., Mei, J.-P., Kwoh, C.-K., and Ng, S.-K. Positive-unlabeled learning for disease gene identification. *Bioinformatics*, 28(20):2640–2647, 2012.
- Yoder, J. and Priebe, C. E. Semi-supervised k-means++. Journal of Statistical Computation and Simulation, 87 (13):2597–2608, 2017.
- You, Y., Li, J., Reddi, S., Hseu, J., Kumar, S., Bhojanapalli, S., Song, X., Demmel, J., Keutzer, K., and Hsieh, C.-J. Large batch optimization for deep learning: Training bert in 76 minutes. arXiv preprint arXiv:1904.00962, 2019.
- Zbontar, J., Jing, L., Misra, I., LeCun, Y., and Deny, S. Barlow twins: Self-supervised learning via redundancy reduction. In *ICML*, 2021.
- Zhang, H., Cisse, M., Dauphin, Y. N., and Lopez-Paz, D. mixup: Beyond empirical risk minimization. arXiv preprint arXiv:1710.09412, 2017.
- Zhou, Z.-H. A brief introduction to weakly supervised learning. *National science review*, 5(1):44–53, 2018.

Contents

1	Intro	oductio	n	1			
2	Prot	Problem Setup 2					
3	Representation Learning from PU Data2						
4	Dow	nstream	n PU Classification	4			
5	Experiments						
6	Con	clusion		8			
7	Арр	endix		15			
	7.1	Notatio	ons and Abbreviations	15			
	7.2	Extend	led Related Work	16			
	7.3	Backg	round	17			
		7.3.1	Discussion on different PU Learning problem settings	17			
		7.3.2	Connection to Learning under Class Dependent Label Noise	18			
		7.3.3	Cost Sensitive PU Learning	19			
	7.4	Full A	lgorithm: Parameter Free Contrastive PU Learning	20			
	7.5	PUCL	POSITIVE UNLABELED REPRESENTATION LEARNING	21			
		7.5.1	Generalization Benefits of Incorporating Additional Positives	21			
		7.5.2	Grouping semantically different objects together :	24			
		7.5.3	Convergence Benefits of Incorporating Additional Positives	27			
		7.5.4	Comparison with Parametric Contrastive Learning Objectives:	30			
		7.5.5	Proof of Theorem 1	32			
		7.5.6	Proof of Lemma 1	33			
	7.6	PUPL:	POSITIVE UNLABELED PSEUDO LABELING	36			
		7.6.1	Necessary Definitions and Intermediate Lemmas	37			
		7.6.2	PROOF OF Theorem 2	38			
		7.6.3	Proof of Lemma 5	39			
		7.6.4	Proof of Lemma 6	40			
	7.7	Genera	alization Guarantees	45			
		7.7.1	Nearest Neighbor Classifier	45			
		7.7.2	Proof of Theorem 3	46			
		7.7.3	Proof of Lemma 3	47			
	7.8	8 Additional Reproducibility Details					

Contrastive Approach to Prior Free Positive Unlabeled Learning

7.8.1	Positive Unlabeled Benchmark Datasets	48
7.8.2	Positive Unlabeled Baselines	48
7.8.3	Image Augmentations for Contrastive Training	49
7.8.4	PyTorch Style Pseudo Codes	50

7. Appendix

7.1. Notations and Addreviations						
SSCL	Self Supervised Contrastive Learning					
sCL-PU	Naive PU adaptation of Supervised Contrastive Learning					
PUCL	Positive Unlabeled Contrastive Learning					
puPL	Positive Unlabeled Pseudo Labeling					
a	A scalar (integer or real)					
а	A vector					
Α	A matrix					
a	A scalar random variable					
a	A vector-valued random variable					
A	A set					
$\{0,1\}$	The set containing 0 and 1					
$\{0, 1, \ldots, n\}$	The set of all integers between 0 and n					
[a,b]	The real interval including a and b					
\mathbb{A}/\mathbb{B}	Set subtraction, i.e., the set containing the elements of $\mathbb A$ that are not in $\mathbb B$					
\mathbf{a}_i	Element i of the random vector \mathbf{a}					
P(a)	A probability distribution over a discrete variable					
$p(\mathbf{a})$	A probability distribution over a continuous variable, or over a variable whose type has not been specified					
$f:\mathbb{A}\to\mathbb{B}$	The function f with domain \mathbb{A} and range \mathbb{B}					
$f\circ g$	Composition of the functions f and g					
$f(\mathbf{x}; \theta)$	A function of x parametrized by θ . (Sometimes we write $f(\mathbf{x})$ and omit the argument θ to lighten notation)					
$ \mathbf{x} _p$	L^p norm of x					
1 (condition)	is 1 if the condition is true, 0 otherwise					

7.1. Notations and Abbreviations

7.2. Extended Related Work

Positive Unlabeled (PU) Learning:

Due to the unavailability of negative examples, *statistically consistent unbiased risk estimation is generally infeasible*, without imposing structural assumptions on p(x) (Blanchard et al., 2010; Lopuhae et al., 1991; Natarajan et al., 2013).

Existing PU learning algorithms primarily differ in the way they handle the semantic annotations of unlabeled examples:

One set of approaches rely on heuristic based *sample selection* where the idea is to identify potential negatives, positives or both samples in the unlabeled set; followed by performing traditional supervised learning using these pseudo-labeled instances in conjunction with available labeled positive data (Liu et al., 2002; Bekker & Davis, 2020; Luo et al., 2021; Wei et al., 2020).

A second set of approaches adopt a *re-weighting* strategy, where the unlabeled samples are treated as down-weighted negative examples (Liu et al., 2003; Lee & Liu, 2003). However, both of these approaches can be difficult to scale, as identifying reliable negatives or finding appropriate weights can be challenging or expensive to tune, especially in deep learning scenarios (Garg et al., 2021).

The milestone is (Elkan & Noto, 2008); they additionally assume **a-priori knowledge of class prior** and treat the unlabeled examples as a mixture of positives and negatives. (Blanchard et al., 2010; Du Plessis et al., 2014; Kiryo et al., 2017) build on this idea, and develop *statistically consistent and unbiased risk estimators* to perform cost-sensitive learning which has become the backbone of modern large scale PU learning algorithms (Garg et al., 2021). However in practice, π_p^* is unavailable and must be estimated accurately ⁵ via a separate Mixture Proportion Estimation (MPE) (Ramaswamy et al., 2016; Ivanov, 2020), which can add significant computational overhead. Moreover, even when π_p^* is available, when supervision is scarce, these approaches can suffer from significant drop in performance or even complete collapse (Chen et al., 2020a) due to the increased variance in risk estimation, which scales as $\sim O(1/n_P)$. Recent works, alleviate this by combining these estimators with additional techniques. For instance, (Chen et al., 2021) performs self training; (Wei et al., 2020; Li et al., 2022) use MixUp to create augmentations with soft labels but can still suffer from similar issues to train the initial teacher model.

Moreover, PU learning is also closely related to other robustness and weakly supervised settings, including learning under distribution shift (Garg et al., 2021), asymmetric label noise (Tanaka et al., 2021; Du & Cai, 2015) and semi-supervised learning (Chen et al., 2020c; Assran et al., 2020; Zhou, 2018).

Contrastive Representation Learning:

Self-supervised learning has demonstrated superior performances over supervised methods on various benchmarks. Jointembedding methods (Chen et al., 2020b; Grill et al., 2020; Zbontar et al., 2021; Caron et al., 2021) are one the most promising approach for self-supervised representation learning where the embeddings are trained to be invariant to distortions. To prevent trivial solutions, a popular method is to apply pulsive force between embeddings from different images, known as contrastive learning. Contrastive loss is shown to be useful in various domains, including natural language processing (Gao et al., 2021), multimodal learning (Radford et al., 2021). Contrastive loss can also benefit supervised learning (Khosla et al., 2020).

Clustering based Pseudo Labeling:

Simultaneous clustering and representation learning has gained popularity recently. **DeepCluster** (Caron et al., 2018) uses off-the-shelf clustering method e.g. kMeans to assign pseudo labels based on cluster membership and subsequently learns the representation using standard CE loss over the pseudo-labels. However, this standard simultaneous clustering and representation learning framework is often susceptible to degenerate solutions (e.g. trivially assigning all the samples to a single label) even for linear models (Xu et al., 2004; Joulin & Bach, 2012; Bach & Harchaoui, 2007). **SeLA** (Asano et al., 2019) alleviate this by adding the constraint that the label assignments must partition the data in equally-sized subsets. **Twin contrastive clustering (TCC)** (Shen et al., 2021), **SCAN** (Van Gansbeke et al., 2020), (Qian, 2023), **SwAV** (Caron et al., 2020; Bošnjak et al., 2023) combines ideas from contrastive learning and clustering based representation learning methods to perform simultaneous clusters the data while enforcing consistency between cluster assignments produced for different augmentations of the same image in an online fashion.

⁵since inaccurate estimate can lead to significantly poor performance. For example, consider $\pi_p \neq \hat{\pi}_p = 1$ which leads to a degenerate solution i.e. all the examples wrongly being predicted as positives (Chen et al., 2020a).

7.3. Background

7.3.1. DISCUSSION ON DIFFERENT PU LEARNING PROBLEM SETTINGS

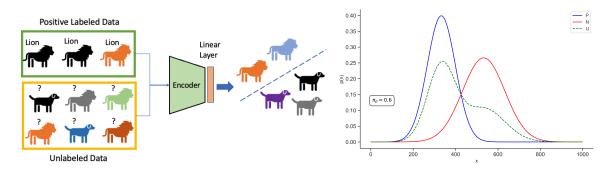


Figure 9. Learning from Positive Unlabeled data. No negative examples are labeled, a binary classifier needs to be trained from an incomplete set of labeled positives and a set of unlabeled samples from the joint distribution of the positive and negative class.

Case Control Setting: Recall, the PU setting we have studied in the paper. Let $\mathbf{x} \in \mathbb{R}^d$ and $y \in Y = \{0, 1\}$ be the underlying input (i.e., feature) and output (label) random variables respectively and let $p(\mathbf{x}, y)$ denote the true underlying joint density of (\mathbf{x}, y) . Then, a PU training dataset is composed of a set \mathcal{X}_P of n_P positively labeled samples and a set \mathcal{X}_U of n_U unlabeled samples (a mixture of both positives and negatives) i.e.

$$\mathcal{X}_{\mathrm{PU}} = \mathcal{X}_{\mathrm{P}} \cup \mathcal{X}_{\mathrm{U}}, \ \mathcal{X}_{\mathrm{P}} = \{\mathbf{x}_{i}^{\mathrm{P}}\}_{i=1}^{n_{\mathrm{P}}} \stackrel{\text{i.i.d.}}{\sim} p(\mathbf{x}|y=1), \ \mathcal{X}_{\mathrm{U}} = \{\mathbf{x}_{i}^{\mathrm{U}} \stackrel{\text{i.i.d.}}{\sim} p(\mathbf{x})\}_{i=1}^{n_{u}}$$
(13)

This particular setup of how PU learning dataset is generated is referred to as the case-control setting (Bekker et al., 2019; Blanchard et al., 2010) and possibly widely used.

For these experiments we keep n_U fixed while varying n_P i.e. a larger set of independently sampled positives i.e. $N = n_P + n_U$ also increases.

Single Dataset Setting: Now, we consider another setting referred to as the Single Dataset setting where there is only one dataset. The positive samples are randomly labeled from the dataset as opposed to being independent samples from the positive marginal. Thus the unlabeled set is no longer truly representative of the mixture. However our experiments Figure 10 reveal that contrastive learning is still able learn representations following similar trends as case-control settings possibly because it is agnostic to how the data is generated unlike unbiased PU Learning methods.

For these experiments we keep $n_P + n_U$ fixed while varying n_P i.e. more positives are revealed i.e. at $\gamma = \pi_p$, all the unlabeled samples are actually negative.

7.3.2. CONNECTION TO LEARNING UNDER CLASS DEPENDENT LABEL NOISE

PU Learning is also closely related to the popular learning under label noise problem where the goal is to robustly train a classifier when a fraction of the training examples are mislabeled. This problem is extensively studied under both generative and discriminative settings and is an active area of research (Ghosh et al., 2015; 2017; Ghosh & Lan, 2021; Wang et al., 2019; Zhang et al., 2017).

Consider the following instance of *learning a binary classifier under class dependent label noise* i.e. the class conditioned probability of being mislabeled is ξ_P and ξ_N respectively for the positive and negative samples. Formally, let \mathcal{X}_{PN} be the underlying clean binary dataset.

$$\mathcal{X}_{\mathsf{PN}} = \mathcal{X}_{\mathsf{P}} \cup \mathcal{X}_{\mathsf{N}}, \ \mathcal{X}_{\mathsf{P}} = \{\mathbf{x}_{i}^{\mathsf{P}}\}_{i=1}^{n_{\mathsf{P}}} \stackrel{\text{i.i.d.}}{\sim} p(\mathbf{x}|y=+1), \ \mathcal{X}_{\mathsf{N}} = \{\mathbf{x}_{i}^{\mathsf{N}} \stackrel{\text{i.i.d.}}{\sim} p(\mathbf{x}|y=-1)\}_{i=n_{\mathsf{P}}+1}^{n_{\mathsf{N}}}$$
(14)

Instead of \mathcal{X}_{PN} , a binary classifier needs to be trained from a noisy dataset $\tilde{\mathcal{X}}_{PN}$ with class dependent noise rates ξ_P and ξ_N i.e.

$$\mathcal{X}_{PN} = \{ (\mathbf{x}_i, \tilde{y}_i) \}_{i=1}^{n_P + n_N}, \ \xi_P = p(\tilde{y}_i \neq y_i | y_i = +1), \ \xi_N = p(\tilde{y}_i \neq y_i | y_i = -1)$$
(15)

REDUCTION OF PU LEARNING TO LEARNING WITH LABEL NOISE : Recall from Section 3, the naive disambiguation-free approach (Li et al., 2022), where the idea is to pseudo label the PU dataset as follows: Treat the unlabeled examples as negative and train an ordinary binary classifier over the pseudo labeled dataset. Clearly, since the unlabeled samples (a mixture of positives and negatives) are being pseudo labeled as negative, this is an instance of learning with class dependent label noise:

$$\tilde{\mathcal{X}}_{PN} = \mathcal{X}_{P} \cup \tilde{\mathcal{X}}_{N}, \ \mathcal{X}_{P} = \{\mathbf{x}_{i}^{P}\}_{i=1}^{n_{P}} \stackrel{i.i.d.}{\sim} p(\mathbf{x}|y=1), \ \tilde{\mathcal{X}}_{N} = \{\mathbf{x}_{i}^{U} \stackrel{i.i.d.}{\sim} p(\mathbf{x})\}_{i=1}^{n_{u}}$$
(16)

It is easy to show that noise rates are:

$$E(\xi_{\rm P}) = \frac{\pi_{\rm P}}{\gamma + \pi_{\rm P}} \text{ and } \xi_{\rm N} = 0 \tag{17}$$

Where $\gamma = \frac{n_{\rm P}}{n_{\rm U}}$ and $\pi_{\rm P} = p(y=1|\mathbf{x})$ are training distribution dependent parameters.

Under the standard Empirical Risk Minimization (ERM) framework, the goal is to robustly estimate the true risk i.e. for some loss we want the estimated risk (from the noisy data) to be close to the true risk (from the clean data) i.e. with high probability:

$$\Delta = \left\| \hat{\mathcal{R}}(\boldsymbol{\theta}) - \mathcal{R}(\boldsymbol{\theta}^*) \right\|_2 = \mathbb{E} \left\| \ell \left(f_{\boldsymbol{\theta}}(\mathbf{x}), \tilde{y} \right) - \ell \left(f_{\boldsymbol{\theta}^*}(\mathbf{x}), y \right) \right\|_2 \le \epsilon$$

A popular way to measure the resilience of an estimator against corruption is via breakdown point analysis (Donoho & Huber, 1983; Huber, 1996; Lopuhaa et al., 1991; Acharya et al., 2022).

Definition 2 (Breakdown point). Breakdown point ψ of an estimator is simply defined as the smallest fraction of corruption that must be introduced to cause an estimator to break implying Δ (risk estimation error) can become unbounded i.e. the estimator can produce arbitrarily wrong estimates.

It is easy to show the following result:

Lemma 4. Consider the problem of learning a binary classifier (P vs N) in presence of class-dependent label noise with noise rates $E(\xi_{\rm P}) = \frac{\pi_{\rm P}}{\gamma + \pi_{\rm P}}, \ \xi_{\rm N} = 0$. Without additional distributional assumption, no robust estimator can guarantee bounded risk estimate $\left\|\hat{\mathcal{R}}(\theta) - \mathcal{R}(\theta^*)\right\|_2 \leq \epsilon$ if

$$\gamma \le 2\pi_p - 1$$

where $\gamma = \frac{nP}{n_U}$ and $\pi_p = p(y = 1 | \mathbf{x})$ denotes the underlying class prior.

Proof. This result follows from using the fact that for any estimator $0 \le \psi < \frac{1}{2}$ (Lopuhaa et al., 1991; Minsker et al., 2015; Cohen et al., 2016; Acharya et al., 2022) i.e. for robust estimation to be possible, the corruption fraction $\alpha = \frac{\pi_P}{\gamma + 1} < \frac{1}{2}$.

This result suggests that PU Learning cannot be solved by off-the-shelf label noise robust algorithms and specialized algorithms need to be designed.

7.3.3. COST SENSITIVE PU LEARNING

Consider training linear classifier $v_{\mathbf{v}}(\cdot) : \mathbb{R}^k \to \mathbb{R}^{|Y|}$ where $k \in \mathbb{R}^+$ is the dimension of the features. In the (fully) supervised setting (PN) labeled examples from both class marginals are available and the linear classifier can be trained using standard supervised classification loss e.g. CE.

However, in the PU learning setup since no labeled negative examples are provided it is non-trivial to train.

As discussed in Section 7.3.2, without additional assumptions the equivalent class dependent label noise learning problem cannot be solved when $\gamma \leq 2\pi_p - 1$. However, note that in PU Learning, we additionally know that a subset of the dataset is correctly labeled i.e.

$$p(\tilde{y}_i = y_i = 1 | \mathbf{x}_i \in \mathbb{P}) = 1$$

Can we use this additional information to enable PU Learning even when $\gamma \leq 2\pi_p - 1$?

Remarkably, SOTA cost-sensitive PU learning algorithms tackle this by forming an unbiased estimate of the true risk from PU data (Blanchard et al., 2010) by assuming additional knowledge of the true class prior $\pi_p = p(y = 1|x)$. The unbiased estimator dubbed uPU (Blanchard et al., 2010; Du Plessis et al., 2014) of the true risk $R_{PN}(v)$ from PU data is given as:

$$\hat{R}_{pu}(v) = \pi_p \hat{R}_p^+(v) + \left[\hat{R}_u^-(v) - \pi_p \hat{R}_p^-(v) \right]$$

where we denote the empirical estimates computed over PU dataset as:

$$\hat{R}_{p}^{+}(v) = \frac{1}{n_{\mathrm{P}}} \sum_{i=1}^{n_{\mathrm{P}}} \ell(v(\mathbf{x}_{i}^{\mathrm{P}}), 1) , \ \hat{R}_{p}^{-}(v) = \frac{1}{n_{\mathrm{P}}} \sum_{i=1}^{n_{\mathrm{P}}} \ell(v(\mathbf{x}_{i}^{\mathrm{P}}), 0) , \ \hat{R}_{u}^{-}(v) = \frac{1}{n_{\mathrm{U}}} \sum_{i=1}^{n_{\mathrm{U}}} \ell(v(\mathbf{x}_{i}^{\mathrm{U}}), 0)$$

and $\ell(\cdot, \cdot): Y \times Y \to \mathbb{R}$ is the classification loss e.g. CE.

In practice, clipping the estimated negative risk results in a further improvement (Kiryo et al., 2017).

$$\hat{R}_{pu}(v) = \pi_p \hat{R}_p^+(v) + \max\left\{0, \ \hat{R}_u^-(v) - \pi_p \hat{R}_p^-(v)\right\}$$
(18)

This clipped loss dubbed NNPU is the de-facto approach to solve PU problems in practical settings and we use this as a powerful baseline for training the downstream PU classifier.

As discussed before, we identify two main issues related to these cost-sensitive estimators:

• Class Prior Estimate : The success of these estimators hinges upon the knowledge of the oracle class prior π_p^* for their success. It is immediate to see that an error is class prior estimate $\|\hat{\pi}_p - \pi_p^*\|_2 \le \xi$ results in an estimation bias $\sim \mathcal{O}(\xi)$ that can result in poor generalization, slower convergence or both.

Our experiments (Figure 20) suggest that even small approximation error in estimating the class prior can lead to notable degradation in the overall performance of the estimators.

Unfortunately however in practical settings (e.g. large-scale recommendation) the class prior is not available and often estimating it with high accuracy using some MPE (Garg et al., 2021; Ivanov, 2020; Ramaswamy et al., 2016) algorithm can be quite costly.

Low Supervision Regime : While these estimators are significantly more robust than the vanilla supervised approach, our experiments (Figure 19) suggest that they might produce decision boundaries that are not closely aligned with the true decision boundary especially as γ becomes smaller (Kiryo et al., 2017; Du Plessis et al., 2014). Note that, when available supervision is limited i.e. when γ is small, the estimates R⁺_p and R⁻_p suffer from increased variance resulting in increase variance of the overall estimator ~ O(1/n_P). For sufficiently small γ these estimators are likely result in poor performance due to large variance.

7.4. Full Algorithm: Parameter Free Contrastive PU Learning

Algorithm 3 Contrastive Positive Unlabeled Learning

initialize: PU training data \mathcal{X}_{PU} ; batch size b; temperature parameter $\tau > 0$; randomly initialized encoder $g_{\mathbf{B}}(\cdot) : \mathbb{R}^d \to \mathbb{R}^k$, projection network: $h_{\mathbf{\Gamma}}(\cdot) : \mathbb{R}^k \to \mathbb{R}^p$, and linear classifier $v_{\mathbf{v}}(\cdot) : \mathbb{R}^k \to \mathbb{R}^{|Y|}$; family of stochastic augmentations \mathcal{T} .

A. PUCL : Positive Unlabeled Contrastive Representation Learning

for epochs e = 1, 2, ..., until convergence doselect mini-batch: $\mathcal{D} = \{\mathbf{x}_i\}_{i=1}^b \sim \mathcal{X}_{PU}$ and sample augmentations: $t(\cdot) \sim \mathcal{T}, t'(\cdot) \sim \mathcal{T}$ create multi-viewed batch: $\tilde{\mathcal{D}} = \{\tilde{\mathbf{x}}_i = t(\mathbf{x}_i), \tilde{\mathbf{x}}_{a(i)} = t'(\mathbf{x}_i)\}_{i=1}^b$ $\mathbb{I} = \{1, 2, ..., 2b\}$ is the index set of $\tilde{\mathcal{D}}$ and $\mathbb{P} = \{i \in \mathbb{I} : \mathbf{x}_i \in \mathcal{X}_P\}, \mathbb{U} = \{j \in \mathbb{I} : \mathbf{x}_j \in \mathcal{X}_U\}$ obtain representations: $\{\mathbf{z}_j\}_{j\in\mathbb{I}} = \{\mathbf{z}_i = h_{\Gamma} \circ g_{\mathbf{B}}(\tilde{\mathbf{x}}_i), \mathbf{z}_{a(i)} = h_{\Gamma} \circ g_{\mathbf{B}}(\tilde{\mathbf{x}}_{a(i)})\}_{i=1}^b$ compute pairwise similarity: $\mathbf{z}_i \cdot \mathbf{z}_j = \frac{1}{\tau} \frac{\mathbf{z}_i^T \mathbf{z}_j}{\|\mathbf{z}_i\| \|\mathbf{z}_j\|}, P_{i,j} = \frac{\exp(\mathbf{z}_i \cdot \mathbf{z}_j)}{\sum_{k \in \mathbb{I}} \mathbf{1}(k \neq i) \exp(\mathbf{z}_i \cdot \mathbf{z}_k)}, \forall i, j \in \mathbb{I}$

compute loss:
$$\mathcal{L}_{\text{PUCL}} = -\frac{1}{|\mathbb{I}|} \sum_{i \in \mathbb{I}} \left[\mathbf{1}(i \in \mathbb{P}) \frac{1}{|\mathbb{P} \setminus i|} \sum_{j \in \mathbb{P}} \mathbf{1}(j \neq i) \log P_{i,j} + \mathbf{1}(i \in \mathbb{U}) \log P_{i,a(i)} \right]$$

update network parameters $\mathbf{B}, \mathbf{\Gamma}$ to minimize \mathcal{L}_{PUCL}

end

return: encoder $g_{\mathbf{B}}(\cdot)$ and throw away $h_{\mathbf{\Gamma}}(\cdot)$.

B. PUPL: Positive Unlabeled Pseudo Labeling

obtain representations: $Z_{P} = \{\mathbf{r}_{i} = g_{\mathbf{B}}(\mathbf{x}_{i}) : \forall \mathbf{x}_{i} \in \mathcal{X}_{P}\}, \ \mathcal{Z}_{U} = \{\mathbf{r}_{j} = g_{\mathbf{B}}(\mathbf{x}_{j}) : \forall \mathbf{x}_{j} \in \mathcal{X}_{U}\}$ *initialize pseudo labels* : $\tilde{y}_{i} = y_{i} = 1 : \forall \mathbf{r}_{i} \in \mathcal{Z}_{P} \text{ and } \tilde{y}_{j} = 0 : \forall \mathbf{r}_{j} \in \mathcal{Z}_{U}$

initialize cluster centers: $\mu_{\mathbf{P}} = \frac{1}{|\mathcal{Z}_{\mathbf{P}}|} \sum_{\mathbf{r}_i \in \mathcal{Z}_{\mathbf{P}}} \mathbf{r}_i \ , \ \mu_{\mathbf{N}} \overset{D(\mathbf{x}')}{\sim} \mathcal{Z}_{\mathbf{U}} \ \text{ where } D(\mathbf{x}') = \frac{\|\mathbf{x}' - \mu_{\mathbf{P}}\|^2}{\sum_{\mathbf{x}} \|\mathbf{x} - \mu_{\mathbf{P}}\|^2}$

while not converged do

pseudo-label: $\forall \mathbf{r}_i \in \mathcal{Z}_{U} : \tilde{y}_i = 1 \text{ if } \mu_{P} = \arg \min_{\mu \in \{\mu_{P}, \mu_{N}\}} \|\mathbf{r}_i - \mu\|^2 \text{ else } \tilde{y}_i = 0$ $\tilde{\mathcal{Z}}_{P} = \mathcal{Z}_{P} \cup \{\mathbf{r}_i \in \mathcal{Z}_{U} : \tilde{y}_i = 1\}, \quad \tilde{\mathcal{Z}}_{N} = \{\mathbf{z}_i \in \mathcal{Z}_{U} : \tilde{y}_i = 0\}$ update cluster centers: $\mu_{P} = \frac{1}{|\tilde{\mathcal{Z}}_{P}|} \sum_{\mathbf{z}_i \in \tilde{\mathcal{Z}}_{P}} \mathbf{z}_i, \quad \mu_{N} = \frac{1}{|\tilde{\mathcal{Z}}_{N}|} \sum_{\mathbf{z}_i \in \tilde{\mathcal{Z}}_{N}} \mathbf{z}_i$

end

return: $\tilde{\mathcal{X}}_{PU} = \{(\mathbf{x}_i, \tilde{y}_i) : \forall \mathbf{x}_i \in \mathcal{X}_{PU}\}$

C. Train Binary Classifier

update network parameters **v** to minimize cross-entropy loss $\mathcal{L}_{CE}(\mathbf{v}^T g_{\mathbf{B}}(\mathbf{x}_i), \tilde{y}_i)$ **return:** Positive Unlabeled classifier : $f_{\mathbf{v},\mathbf{B}} = v_{\mathbf{v}} \circ g_{\mathbf{B}}(\cdot)$

7.5. PUCL: POSITIVE UNLABELED REPRESENTATION LEARNING

Summary: One way to obtain a representation manifold where the embeddings (features) exhibit linear separability is via contrastive learning (Parulekar et al., 2023; Huang et al., 2023; HaoChen et al., 2021).

- However, standard self-supervised contrastive loss SSCL (2) is unable to leverage the available supervision in the form of labeled positives.
- (Theorem 1) On the other hand, naive adaptation of the supervised contrastive loss SCL-PU (3) suffers from statistical bias in the PU setting that can result in significantly poor representations especially in the low supervision regime i.e. when only a handful labeled positive examples are available.
- To this end, the proposed objective PUCL leverages the available supervision judiciously to form an unbiased risk estimator of the ideal objective. Further, we show that it is provably more efficient than the self-supervised counterpart(Lemma 1).

7.5.1. GENERALIZATION BENEFITS OF INCORPORATING ADDITIONAL POSITIVES

As previously discussed, the main observation we make is that judiciously incorporating available PU supervision is crucial for the success of contrastive learning over PU Learning. The unsupervised SSCL objective is completely agnostic of the labels, resulting in representation that are while robust to noisy label, has poor generalization performance on downstream PU classification. On the other hand, SCL-PU: naive adaptation of SCL while performs well in low (high) noise (supervision) settings, it suffers from major performance degradation in the high (low) noise (supervision) regime. PUCL interpolates nicely between the robustness and generalization trade-off by judiciously incorporating the labeled positive to form an unbiased version of SCL. In Figure 10, we present a few more results affirming this observation over multiple datasets, encompassing both Single Dataset and Case-Control PU learning settings.

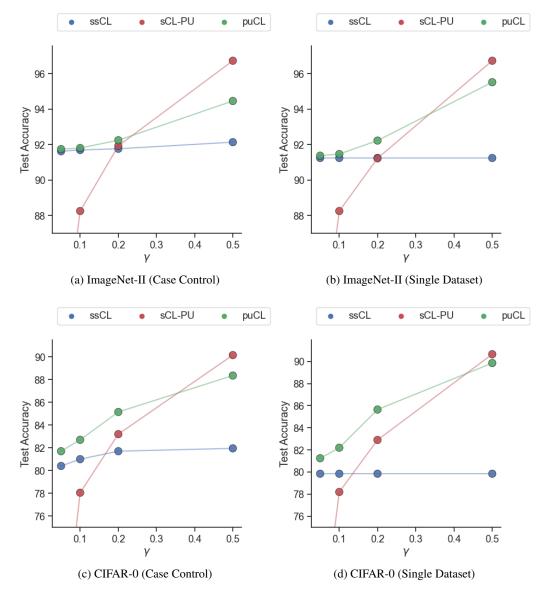


Figure 10. **Generalization with varying supervision:** In this experiment we train a ResNet-18 on CIFAR-0 (Subset of Dogs and Cats) and ImageNet-II (ImageWoof vs ImageNette) under both case-control and single-dataset PU Learning setting. For case control setting, number of unlabeled samples $n_{\rm U}$ is kept fixed while we vary the number of labeled positives $n_{\rm P}$. On the other hand for Single Dataset setting we keep the total number of samples fixed $N = n_{\rm P} + n_{\rm U}$ while varying $n_{\rm P}$. In both settings, we find PUCL to remain robust across different levels of supervision while consistently outperforming its unsupervised counterpart SSCL and being competitive with SCL-PU even in high supervision regimes. While., SCL-PU suffers from large degradation especially in the low-supervision regime.

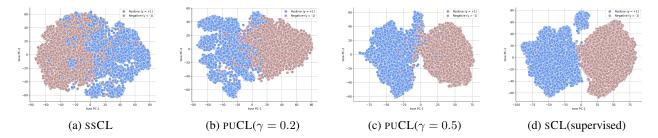


Figure 11. **Embedding Quality with varying supervision:** In this experiment we train a ResNet-18 on **ImageNet-II: ImageWoof vs ImageNette** - two subsets of ImageNet-1k widely used in noisy label learning research (Fastai, 2019). Amount of supervision is measured with the ratio of labeled to unlabeled data $\gamma = \frac{n_P}{n_U}$. We keep the total number of samples $N = n_P + n_U$ fixed, while varying n_P . We observe that the embeddings obtained via PUCL exhibit significantly improved separability than that of the unsupervised baseline SSCL especially with increasing supervision.

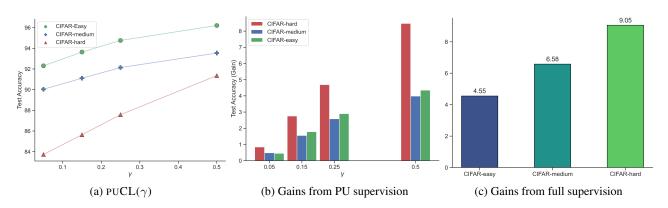


Figure 12. Grouping dissimilar objectes together : In this experiment we train a ResNet-18 on three CIFAR subsets carefully crafted to understand this phenomenon. In particular, we use CIFAR-hard (airplane, cat) vs (bird, dog), CIFAR-easy (airplane, bird) vs (cat, dog) and CIFAR-medium (airplane, cat, dog) vs bird. Note that, airplane and bird are semantically similar, also dog-cat are semantically closer to each other. We repeat the experiments across different supervision levels - amount of supervision is measured with $\gamma = \frac{n_P}{n_U}$. We keep the total number of samples $N = n_P + n_U$ fixed, while varying n_P . Observe that, (a) shows generalization of PUCL across different γ . (b), (c) denote the performance gains of PUCL and fully supervised SCL over unsupervised sSCL. Clearly, in the hard setting, SSCL i.e. PUCL($\gamma = 0$), suffers from large performance degradation. However, given enough supervision signal PUCL is still able to learn representations that preserves class label obeying linear separability.

7.5.2. GROUPING SEMANTICALLY DIFFERENT OBJECTS TOGETHER :

An important underlying assumption unsupervised learning is that the features contains information about the underlying label. Indeed, if p(x) has no information about p(y|x), no unsupervised representation learning method e.g. ssCL can hope to learn cluster-preserving representations.

However, in **fully supervised setting**, since semantic annotations are available, it is possible to find a representation space where semantically dissimilar objects are grouped together based on labels i.e. clustered based on semantic annotations via supervised objectives e.g. CE. While, it is important to note that such models would be prone to over-fitting and might generalize poorly to unseen data. Since supervised contrastive learning objectives SCL (19) (Khosla et al., 2020) use semantic annotations to guide the contrastive training, it can also be effective in such scenarios.

In particular, in sCL, in addition to self-augmentations, each anchor is attracted to all the other augmentations in the batch that share the same class label. For a fully supervised binary setting it takes the following form:

$$\mathcal{L}_{\text{sCL}} = -\frac{1}{|\mathbb{I}|} \sum_{i \in \mathbb{I}} \left[\mathbf{1}(i \in \mathbb{P}) \frac{1}{|\mathbb{P} \setminus i|} \sum_{j \in \mathbb{P} \setminus i} \mathbf{z}_i \cdot \mathbf{z}_j + \mathbf{1}(i \in \mathbb{N}) \frac{1}{|\mathbb{N} \setminus i|} \sum_{j \in \mathbb{N} \setminus i} \mathbf{z}_i \cdot \mathbf{z}_j - \log Z(\mathbf{z}_i) \right]$$
(19)

where \mathbb{P} and \mathbb{N} denote the subset of indices in the augmented batch $\tilde{\mathcal{D}}$ that are labeled positive and negative respectively i.e. $\mathbb{P} = \{i \in \mathbb{I} : \mathbf{y}_i = 1\}, \mathbb{N} = \{i \in \mathbb{I} : \mathbf{y}_i = 0\}$. Clearly, \mathcal{L}_{SCL} (19) is a **consistent estimator** of the ideal objective $\mathcal{L}_{\text{CL}}^*$ (1). Since the expected similarity of positive pairs is computed over all the available samples from the same class marginal as anchor, this loss enjoys a lower variance compared to its self-supervised counterpart $\mathcal{L}_{\text{SSCL}}$ (2).

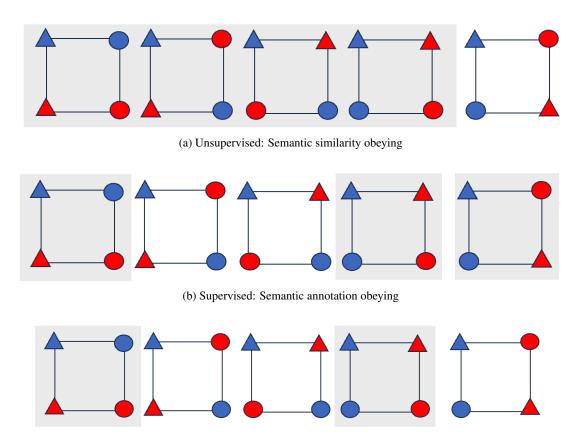
In the **PU learning setting**, PUCL (4) behaves in a similar way. It incorporates both semantic similarity (via pulling self augmentations together) and semantic annotation (via pulling together labeled positives together). Intuitively, by interpolating between supervised and unsupervised contrastive objectives, PUCL favors representations where both semantically similar (feature) examples are grouped together along with all the labeled positives (annotations) are grouped together.

ARRANGING POINTS ON UNIT HYPERCUBE:

To further understand the behavior of interpolating between semantic annotation (labels) and semantic similarity (feature) -Consider 1D feature space $\mathbf{x} \in \mathbb{R}$, e.g., $\mathbf{x}_i = 1$ if shape: triangle (\blacktriangle , \bigstar), $\mathbf{x}_i = 0$ if shape: circle (\bullet , \bullet). However, the labels are $y_i = 1$ if color: blue (\blacktriangle , \bullet) and $y_i = 1$ if color: red (\blacktriangle , \bullet) i.e $p(\mathbf{x})$ contains no information about $p(y|\mathbf{x})$. Figure 13 shows several representative configurations (note that, other configurations are similar) of arranging these points on the vertices of unit hypercube $\mathcal{H} \in \mathbb{R}^2$ when \blacktriangle is fixed at (0, 1).

- Unsupervised objectives e.g. SSCL (2) only relies on semantic similarity (feature) to learn embeddings, implying they attain minimum loss configuration when semantically similar objects $\mathbf{x}_i = \mathbf{x}_j$ are placed close to each other (neighboring vertices on \mathcal{H}^2) since this minimizes the inner product between representations of similar examples(Figure 13(a)).
- **Supervised objectives** e.g. CE on the other hand, updates the parameters such that the logits match the label. Thus purely supervised objectives attain minimum loss when objects sharing same annotation are placed next to each other (Figure 13(b)).
- On the other hand, PUCL interpolates between the supervised and unsupervised objective. Simply put, by incorporating additional positives aims at learning representations that preserve annotation consistency. Thus, the minimum loss configurations are attained at the intersection of the minimum point configurations of SSCL and fully supervised SCL (Figure 13(c))

Experimental Evaluation: To understand this phenomenon experimentally, we train a ResNet-18 on three CIFAR subsets carefully crafted to simulate this phenomenon. In particular, we use CIFAR-hard (airplane, cat) vs (bird, dog), CIFAR-easy (airplane, bird) vs (cat, dog) and CIFAR-medium (airplane, cat, dog) vs bird. Note that, airplane and bird are semantically similar, also dog-cat are semantically closer to each other. Our experimental findings are reported in Figure 12. In summary, we observe that while SSCL is completely blind to supervision signals; given enough labels – PUCL is able to leverage the available positives to group the samples labeled positive together. Since we are in binary setting, being able to cluster positives together automatically solves the downstream P vs N classification problem as well.



(c) Contrastive (PU)-Supervised: Semantic similarity and annotation obeying

Figure 13. Geometric intuition of incorporating supervision: Consider 1D feature space $\mathbf{x} \in \mathbb{R}$, e.g., $\mathbf{x}_i = 1$ if shape: triangle (\blacktriangle , \blacklozenge), $\mathbf{x}_i = 0$ if shape: circle (\bullet , \bullet). However, the labels are $y_i = 1$ if color: blue (\blacktriangle , \bullet) and $y_i = 1$ if color: red (\blacktriangle , \bullet). We show possible configurations (other configurations are similar) of arranging these points on the vertices of unit hypercube $\mathcal{H} \in \mathbb{R}^2$ when \blacktriangle is fixed at (0, 1). (a) Unsupervised objectives e.g. SSCL only rely on semantic similarity (feature) to learn embeddings, implying they attain minimum loss configuration when semantically similar objects are places close to each other (neighboring vertices on \mathcal{H}^2). (b) Supervised objectives on the other All the four shaded point configurations are favored by SSCL, since $\mathbf{x}_i = \mathbf{x}_j$ are placed neighboring vertices. However, the minimum loss configurations of PUCL (marked in rectangle) additionally also preserves annotation consistency.

7.5.3. CONVERGENCE BENEFITS OF INCORPORATING ADDITIONAL POSITIVES

Our experiments also reveal that, leveraging the available positives in the loss not only improves the generalization performance, it also improves the convergence of representation learning from PU data as demonstrated in Figure 6. We argue that this is due to reduced variance resulting from incorporating multiple labeled positive examples by PUPL.

Theorem 4 (Convergence). *The gradient of* \mathcal{L}_{PUCL} (4) *has lower sampling bias than* \mathcal{L}_{SSCL} (2).

Proof. We begin with deriving the gradient expressions for SSCL and PUCL

Gradient derivation of SSCL:

Recall that, SSCL takes the following form for any random sample from the multi-viewed batch indexed by $i \in \mathbb{I}$

$$\ell_{i} = -\log \frac{\exp\left(\mathbf{z}_{i} \cdot \mathbf{z}_{a(i)}/\tau\right)}{Z(\mathbf{z}_{i})} ; \forall i \in \mathbb{I}$$

$$= -\frac{\mathbf{z}_{i} \cdot \mathbf{z}_{a(i)}}{\tau} + \log Z(\mathbf{z}_{i})$$
(20)

Recall that the partition function $Z(\mathbf{z}_i)$ is defined as : $Z(\mathbf{z}_i) = \sum_{j \in \mathbb{I}} \mathbf{1}(j \neq i) \exp(\mathbf{z}_i \cdot \mathbf{z}_j / \tau)$. Note that, $\mathbf{z}_i = g_{\mathbf{w}}(\mathbf{x}_i)$ where we have consumed both encoder and projection layer into \mathbf{w} , and thus by chain rule we have,

$$\frac{\partial \ell_i}{\partial \mathbf{w}} = \frac{\partial \ell_i}{\partial \mathbf{z}_i} \cdot \frac{\partial \mathbf{z}_i}{\partial \mathbf{w}}$$
(21)

Since, the second term depends on the encoder and fixed across the losses, the first term is sufficient to compare the gradients resulting from different losses. Thus, taking the differential of (20) w.r.t representation z_i we get:

$$\frac{\partial \ell_{i}}{\partial \mathbf{z}_{i}} = -\frac{1}{\tau} \left[\mathbf{z}_{a(i)} - \frac{\sum_{j \in \mathbb{I} \setminus \{i\}} \mathbf{z}_{j} \exp(\mathbf{z}_{i} \cdot \mathbf{z}_{j}/\tau)}{Z(\mathbf{z}_{i})} \right] \\
= -\frac{1}{\tau} \left[\mathbf{z}_{a(i)} - \frac{\mathbf{z}_{a(i)} \exp(\mathbf{z}_{i} \cdot \mathbf{z}_{a(i)}/\tau) + \sum_{j \in \mathbb{I} \setminus \{i,a(i)\}} \mathbf{z}_{j} \exp(\mathbf{z}_{i} \cdot \mathbf{z}_{j}/\tau)}{Z(\mathbf{z}_{i})} \right] \\
= -\frac{1}{\tau} \left[\mathbf{z}_{a(i)} \left(1 - \frac{\exp(\mathbf{z}_{i} \cdot \mathbf{z}_{a(i)}/\tau)}{Z(\mathbf{z}_{i})} \right) - \sum_{j \in \mathbb{I} \setminus \{i,a(i)\}} \mathbf{z}_{j} \frac{\exp(\mathbf{z}_{i} \cdot \mathbf{z}_{j}/\tau)}{Z(\mathbf{z}_{i})} \right] \\
= -\frac{1}{\tau} \left[\mathbf{z}_{a(i)} \left(1 - \frac{\exp(\mathbf{z}_{i} \cdot \mathbf{z}_{a(i)}/\tau)}{Z(\mathbf{z}_{i})} \right) - \sum_{j \in \mathbb{I} \setminus \{i,a(i)\}} \mathbf{z}_{j} \frac{\exp(\mathbf{z}_{i} \cdot \mathbf{z}_{j}/\tau)}{Z(\mathbf{z}_{i})} \right] \\
= -\frac{1}{\tau} \left[\mathbf{z}_{a(i)} \left(1 - \frac{\exp(\mathbf{z}_{i} \cdot \mathbf{z}_{a(i)}/\tau)}{Z(\mathbf{z}_{i})} \right) - \sum_{j \in \mathbb{I} \setminus \{i,a(i)\}} \mathbf{z}_{j} \frac{\exp(\mathbf{z}_{i} \cdot \mathbf{z}_{j}/\tau)}{Z(\mathbf{z}_{i})} \right] \\$$
(22)

Where, the functions $P_{i,j}$ are defined as:

$$P_{i,j} = \frac{\exp(\mathbf{z}_i \cdot \mathbf{z}_j / \tau)}{Z(\mathbf{z}_i)}$$
(23)

Gradient derivation of PUCL:

Recall that, given a randomly sampled mini-batch D, PUCL takes the following form for any sample $i \in \mathbb{I}$ where \mathbb{I} is the corresponding multi-viewed batch. Let, $\mathbb{P}(i) = \mathbb{P} \setminus i$ i.e. all the other positive labeled examples in the batch w/o the anchor.

$$\ell_{i} = -\frac{1}{|\mathbb{P}(i)|} \sum_{q \in \mathbb{P}(i)} \log \frac{\exp\left(\mathbf{z}_{i} \cdot \mathbf{z}_{q}/\tau\right)}{Z(\mathbf{z}_{i})} ; \forall i \in \mathbb{I}$$
$$= -\frac{1}{|\mathbb{P}(i)|} \sum_{q \in \mathbb{P}(i)} \left[\frac{\mathbf{z}_{i} \cdot \mathbf{z}_{q}}{\tau} - \log Z(\mathbf{z}_{i}))\right]$$
(24)

where $Z(\mathbf{z}_i)$ is defined as before. Then, we can compute the gradient w.r.t representation \mathbf{z}_i as:

$$\frac{\partial \ell_{i}}{\partial \mathbf{z}_{i}} = -\frac{1}{|\mathbb{P}(i)|} \sum_{q \in \mathbb{P}(i)} \left[\mathbf{z}_{q} - \frac{\partial Z(\mathbf{z}_{i})}{Z(\mathbf{z}_{i})} \right] \\
= -\frac{1}{\tau |\mathbb{P}(i)|} \sum_{q \in \mathbb{P}(i)} \left[\mathbf{z}_{q} - \frac{\sum_{j \in \mathbb{I} \setminus \{i\}} \mathbf{z}_{j} \exp(\mathbf{z}_{i} \cdot \mathbf{z}_{j} / \tau)}{Z(\mathbf{z}_{i})} \right] \\
= -\frac{1}{\tau |\mathbb{P}(i)|} \sum_{q \in \mathbb{P}(i)} \left[\mathbf{z}_{q} - \sum_{q' \in \mathbb{P}(i)} \mathbf{z}_{q'} P_{i,q'} - \sum_{j \in \mathbb{U}(i)} \mathbf{z}_{j} P_{i,j} \right] \\
= -\frac{1}{\tau |\mathbb{P}(i)|} \left[\sum_{q \in \mathbb{P}(i)} \mathbf{z}_{q} - \sum_{q \in \mathbb{P}(i)} \sum_{q' \in \mathbb{P}(i)} \mathbf{z}_{q'} P_{i,q'} - \sum_{j \in \mathbb{U}(i)} \sum_{j \in \mathbb{U}(i)} \mathbf{z}_{j} P_{i,j} \right] \\
= -\frac{1}{\tau |\mathbb{P}(i)|} \left[\sum_{q \in \mathbb{P}(i)} \mathbf{z}_{q} - \sum_{q' \in \mathbb{P}(i)} |\mathbb{P}(i)| \mathbf{z}_{q'} P_{i,q'} - \sum_{j \in \mathbb{U}(i)} |\mathbb{P}(i)| \mathbf{z}_{j} P_{i,j} \right] \\
= -\frac{1}{\tau} \left[\frac{1}{|\mathbb{P}(i)|} \sum_{q \in \mathbb{P}(i)} \mathbf{z}_{q} - \sum_{q \in \mathbb{P}(i)} \mathbf{z}_{q} P_{i,q} - \sum_{j \in \mathbb{U}(i)} \mathbf{z}_{j} P_{i,j} \right] \\
= -\frac{1}{\tau} \left[\frac{1}{|\mathbb{P}(i)|} \sum_{q \in \mathbb{P}(i)} \mathbf{z}_{q} - \sum_{q \in \mathbb{P}(i)} \mathbf{z}_{q} P_{i,q} - \sum_{j \in \mathbb{U}(i)} \mathbf{z}_{j} P_{i,j} \right] \\$$
(25)

where we have defined $\mathbb{U}(i) = \mathbb{I} \setminus \{i, \mathbb{P}(i)\}$ i.e. $\mathbb{U}(i)$ is the set of all samples in the batch that are unlabeled. In case of fully supervised setting we would similarly get:

$$\frac{\partial \ell_i}{\partial \mathbf{z}_i} = -\frac{1}{\tau} \left[\sum_{q \in \mathbb{P}(i)} \mathbf{z}_q \left(\frac{1}{|\mathbb{P}(i)|} - P_{i,q} \right) - \sum_{j \in \mathbb{N}(i)} \mathbf{z}_j P_{i,j} \right]$$
(26)

Since, in the fully supervised setting $\mathbb{I} - \mathbb{P}(i) = \mathbb{N}(i)$. Thus, by comparing the last term of the three gradient expressions, it is clear that PUCL enjoys lower bias compared to SSCL with respect to fully supervised counterpart.

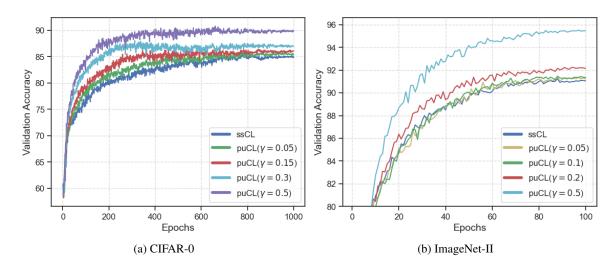


Figure 14. **Convergence benefits from incorporating labeled positives:** Training ResNet-18 on (a) **CIFAR-0:** Dogs vs Cats subsets from CIFAR10. (b) **ImageNet-II:** ImageWoof vs ImageNette subsets https://github.com/fastai/imagenette from ImageNet-1k Observe that, by judiciously incorporating available labeled positives into the contrastive loss not only improves generalization it also improves convergence of contrastive representation learning from PU data as explained in Theorem 4

7.5.4. COMPARISON WITH PARAMETRIC CONTRASTIVE LEARNING OBJECTIVES:

Mixed Contrastive Learning (MCL): At a high level, the main idea of PUCL is to interpolate between the supervised and unsupervised objectives judiciously. By doing so, it is able to exploit the bias-variance trade-off.

Another intuitive approach to interpolate between the robustness of SSCL and generalization benefits of SCL-PU could be to simply optimize over a convex combination of the two objectives. Such a hybrid objective has been proven effective in settings with label noise (i.e. when the labels are flipped with some constant probability) (Cui et al., 2023) and thus warrants investigation in the PU learning setting. We refer to this loss as Mixed Contrastive Loss (MCL) defined as follows:

$$\mathcal{L}_{\text{MCL}}(\lambda) = \lambda \mathcal{L}_{\text{SCL-PU}} + (1 - \lambda) \mathcal{L}_{\text{SSCL}} , \ 0 \le \lambda \le 1$$
(27)

Similar to PUCL; MCL combines two key components: the unsupervised part in MCL enforces consistency between representations learned via label-preserving augmentations (i.e. between \mathbf{z}_i and $\mathbf{z}_{a(i)} \forall i \in \mathbb{I}$), whereas the supervised component injects structural knowledge derived from available semantic annotation (labeled positives).

It is worth noting that, PUCL can be viewed as a special case of MCL where loss on unlabeled samples is equivalent to $\mathcal{L}_{MCL}(\lambda = 0)$ and on the labeled samples $\mathcal{L}_{MCL}(\lambda = 1)$ i.e.

$$\mathcal{L}_{\text{PUCL}} = \frac{1}{n} \sum_{i=1}^{n} \mathbf{1}(\mathbf{x}_{i} \in \mathbb{P}) \ell_{\text{MCL}}^{i}(1) + \mathbf{1}(\mathbf{x}_{i} \notin \mathbb{P}) \ell_{\text{MCL}}^{i}(0)$$

In the PU setting, since the structural knowledge of classes perceived by the disambiguation-free objective \mathcal{L}_{sCL-PU} is noisy, the generalization performance of MCL is sensitive to the choice of hyper-parameter λ . This can be attributed to a similar bias-variance trade-off argument as discussed before. We validate this intuition by extensive ablation experiments across various choices of λ (Figure 15) under different PU learning scenarios i.e. under varying levels of supervision (varying γ).

Our experiments suggest that, when available supervision is limited i.e. for small values of γ a smaller value of λ (i.e. less reliance on supervised part of the loss) is preferred. Conversely, for larger values of γ larger contribution from the supervised counterpart is necessary.

Since, the success of MCL is sensitive to the appropriate choice of λ , tuning which can be quite challenging and depends on the dataset and amount of available supervision, making MCL often less practical in the real world PU learning scenario. Thus, overall, PUCL is a more practical method as it alleviates the need for hyper-parameter tuning and works across various PU Learning scenarios while not suffering from performance degradation.

Debiased Contrastive Loss (DCL): Another popular approach to incorporate latent weak supervision in the unsupervised setting is via appropriately compensating for the sampling bias referred to as debiased contrastive learning (DCL) (Chuang et al., 2020).

Recall the infoNCE family of losses (1):

$$\mathcal{L}_{\mathrm{CL}}^{*} = \underset{(\mathbf{x}_{i}, y_{i}) \sim p(\mathbf{x}, \mathbf{y})}{\mathbb{E}} \left[\mathbf{z}_{i} \cdot \mathbf{z}_{j} - \log \left(\exp(\mathbf{z}_{i} \cdot \mathbf{z}_{j}) + \sum_{k=1}^{N} \exp(\mathbf{z}_{i} \cdot \mathbf{z}_{k}) \right) \right],$$

Further, recall that in the fully unsupervised setting, since no supervision is available the negatives are chosen as all the samples in the batch (Chen et al., 2020b).

$$\begin{aligned} \mathcal{L}_{\text{SSCL}} &= -\frac{1}{|\mathbb{I}|} \sum_{i \in \mathbb{I}} \left[\mathbf{z}_i \cdot \mathbf{z}_{a(i)} - \log \sum_{j \in \mathbb{I}} \mathbf{1}(j \neq i) \exp(\mathbf{z}_i \cdot \mathbf{z}_j) \right] \\ &= -\frac{1}{|\mathbb{I}|} \sum_{i \in \mathbb{I}} \left[\mathbf{z}_i \cdot \mathbf{z}_{a(i)} - \log \left(\mathbf{z}_i \cdot \mathbf{z}_{a(i)} + \sum_{\substack{i \in \mathbb{I} \setminus \{i, a(i)\} \\ R : \text{Negative nairs sum}}} \exp(\mathbf{z}_i \cdot \mathbf{z}_j) \right) \right] \end{aligned}$$

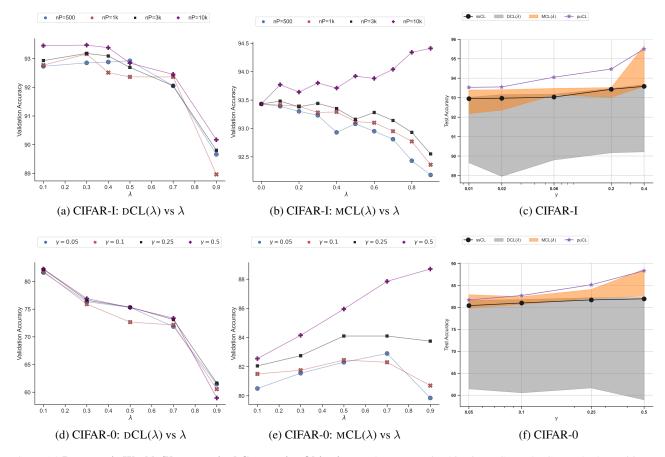


Figure 15. Parametric Weakly/Un-supervised Contrastive Objectives: The aprametric objective MCL and DCL are both sensitive to the choice of the hyperparameter. Further, we note that the gains from unsupervised (with bias correction) DCL over SSCL is not as significant as the gains PUCL enjoys over SSCL, thanks to incorporating available positives. MCL however, for suitable choice of λ provide competitive performance as PUCL and in certain cases even does better. However, we note that the right choice of hyperparameter depends on the problem and data making it a less attractive choice to adopt in practice.

Compared to \mathcal{L}_{CL}^* this finite sample objective is biased since some of the samples treated as negative might belong to the same latent class as the anchor. (Chuang et al., 2020) refers to this phenomenon as sampling bias and propose a modified objective Debiased Contrastive Learning (DCL) to alleviate this issue. In particular, they follow (18) to form an estimate of the negative sum as:

$$R_n^- = \frac{1}{1-\lambda} \left[\hat{R}_u^-(v) - \lambda \hat{R}_p^-(v) \right]$$

 λ is a hyper-parameter that needs to be tuned. Our experiments Figure 15 suggest that we note that the gains from unsupervised (with bias correction) DCL over SSCL is not as significant as the gains PUCL enjoys over SSCL, thanks to incorporating available positives. Moreover, we see that DCL is quite sensitive to the choice of hyperparameter making it hard to adopt in real world.

7.5.5. PROOF OF THEOREM 1.

We restate Theorem 1 for convenience -

Theorem 1. \mathcal{L}_{SCL-PU} (3) is a biased estimator of \mathcal{L}_{CL}^{*} (1) characterized as follows:

$$\mathbb{E}_{\mathcal{X}_{PU}}\left[\mathcal{L}_{SCL-PU}\right] - \mathcal{L}_{CL}^* = 2\kappa_{PU}\left(\rho_{intra} - \rho_{inter}\right).$$

where, $\rho_{intra} = \mathbb{E}_{\mathbf{x}_i, \mathbf{x}_j \sim p(\mathbf{x}|y_i=y_j)} (\mathbf{z}_i \cdot \mathbf{z}_j)$ captures the concentration of embeddings of samples from same latent class marginals and $\rho_{inter} = \mathbb{E}_{\mathbf{x}_i, \mathbf{x}_j \sim p(\mathbf{x}|y_i\neq y_j)} (\mathbf{z}_i \cdot \mathbf{z}_j)$ captures the expected proximity between embeddings of dissimilar samples. $\kappa_{PU} = \frac{\pi_p(1-\pi_p)}{1+\gamma}$ is PU dataset specific constant where, $\gamma = \frac{n_P}{n_U}$ and $\pi_P = p(y=1|x)$.

Proof. Suppose, \mathcal{X}_{PU} is generated from the underlying supervised dataset $\mathcal{X}_{PN} = \mathcal{X}_P \cup \mathcal{X}_N$ i.e. labeled positives \mathcal{X}_{P_L} is a subset of n_{P_L} elements chosen uniformly at random from all subsets of \mathcal{X}_P of size $n_L : \mathcal{X}_{P_L} \subset \mathcal{X}_P = \{\mathbf{x}_i \in \mathbb{R}^d \sim p(\mathbf{x}|\mathbf{y}=1)\}_{i=1}^{n_P}$. Further, denote the set positive and negative examples that are unlabeled as \mathcal{X}_{P_U} and \mathcal{X}_{N_U} .

$$\mathcal{X}_{PU} = \mathcal{X}_{P_L} \cup \mathcal{X}_{P_U} \cup \mathcal{X}_{P_N} , \ \mathcal{X}_{P} = \mathcal{X}_{P_L} \cup \mathcal{X}_{P_U} \text{ and } \mathcal{X}_{U} = \mathcal{X}_{P_U} \cup \mathcal{X}_{N_U}$$
(28)

Now, we can establish the result by carefully analyzing the bias of $\mathcal{L}_{\text{SCL-PU}}$ (3) in estimating the ideal contrastive loss (1) over each of these subsets.

For the labeled positive subset \mathcal{X}_{P_L} the bias can be computed as:

$$\mathcal{B}_{\mathcal{L}_{\text{SCL-PU}}}(\mathbf{x}_{i} \in \mathcal{X}_{P_{L}}) = -\mathbb{E}_{\mathbf{x}_{i} \in \mathcal{X}_{P_{L}}} \left[\frac{1}{n_{P_{L}}} \sum_{\mathbf{x}_{j} \in \mathcal{X}_{P_{L}}} \mathbf{z}_{i} \cdot \mathbf{z}_{j} \right] + \mathbb{E}_{\mathbf{x}_{i}, \mathbf{x}_{j} \sim p(\mathbf{x}|\mathbf{y}=1)} \left(\mathbf{z}_{i} \cdot \mathbf{z}_{j} \right) = 0.$$
(29)

For the unlabeled positive subset $\mathcal{X}_{P_U} \subseteq \mathcal{X}_{PU}$ the bias can be computed as:

$$-\mathcal{B}_{\mathcal{L}_{\mathrm{SCL-PU}}}(\mathbf{x}_{i} \in \mathcal{X}_{\mathrm{P}_{\mathrm{U}}}) = \mathbb{E}_{\mathbf{x}_{i} \in \mathcal{X}_{\mathrm{P}_{\mathrm{U}}}} \left[\frac{1}{n_{\mathrm{U}}} \sum_{\mathbf{x}_{j} \in \mathcal{X}_{\mathrm{U}}} \mathbf{z}_{i} \cdot \mathbf{z}_{j} \right] - \mathbb{E}_{\mathbf{x}_{i}, \mathbf{x}_{j} \sim p(\mathbf{x}|\mathbf{y}=1)} \left(\mathbf{z}_{i} \cdot \mathbf{z}_{j} \right) \\ = \mathbb{E}_{\mathbf{x}_{i} \in \mathcal{X}_{\mathrm{P}_{\mathrm{U}}}} \left[\pi_{p} \mathbb{E}_{\mathbf{x}_{j} \in \mathcal{X}_{\mathrm{P}_{\mathrm{U}}}} \left(\mathbf{z}_{i} \cdot \mathbf{z}_{j} \right) + (1 - \pi_{p}) \mathbb{E}_{\mathbf{x}_{j} \in \mathcal{X}_{\mathrm{N}_{\mathrm{U}}}} \left(\mathbf{z}_{i} \cdot \mathbf{z}_{j} \right) \right] - \rho_{\mathrm{P}} \\ = \pi_{p} \rho_{\mathrm{P}} + (1 - \pi_{p}) \mathbb{E}_{\mathbf{x}_{i} \in \mathcal{X}_{\mathrm{P}_{\mathrm{U}}}} \left[\mathbb{E}_{\mathbf{x}_{j} \in \mathcal{X}_{\mathrm{N}_{\mathrm{U}}}} \left(\mathbf{z}_{i} \cdot \mathbf{z}_{j} \right) \right] - \rho_{\mathrm{P}} \\ = (1 - \pi_{p}) \mathbb{E}_{\mathbf{x}_{i} \sim p(\mathbf{x}|\mathbf{y}=1)} \left[\mathbb{E}_{\mathbf{x}_{j} \sim p(\mathbf{x}|\mathbf{y}=0)} \left(\mathbf{z}_{i} \cdot \mathbf{z}_{j} \right) \right] - (1 - \pi_{p}) \rho_{\mathrm{P}} \\ = (1 - \pi_{p}) \mathbb{E}_{\mathbf{x}_{i}, \mathbf{x}_{j} \sim p(\mathbf{x}|\mathbf{y}_{i} \neq \mathbf{y}_{j})} \left(\mathbf{z}_{i} \cdot \mathbf{z}_{j} \right) - (1 - \pi_{p}) \rho_{\mathrm{P}} \\ = (1 - \pi_{p}) \rho_{inter} - (1 - \pi_{p}) \rho_{\mathrm{P}}$$

where, we denote $\rho_{\mathbf{P}} = \mathbb{E}_{\mathbf{x}_i, \mathbf{x}_j \sim p(\mathbf{x}|\mathbf{y}=1)} \left(\mathbf{z}_i \cdot \mathbf{z}_j \right)$ and $\rho_{inter} = \mathbb{E}_{\mathbf{x}_i, \mathbf{x}_j \sim p(\mathbf{x}|y_i \neq y_j)} \left(\mathbf{z}_i \cdot \mathbf{z}_j \right)$.

Finally, for the negative unlabeled set:

$$-\mathcal{B}_{\mathcal{L}_{\mathrm{SCL-PU}}}(\mathbf{x}_{i} \in \mathcal{X}_{\mathrm{N}_{\mathrm{U}}}) = \mathbb{E}_{\mathbf{x}_{i} \in \mathcal{X}_{\mathrm{N}_{\mathrm{U}}}} \left[\frac{1}{n_{\mathrm{U}}} \sum_{\mathbf{x}_{j} \in \mathcal{X}_{\mathrm{U}}} \mathbf{z}_{i} \cdot \mathbf{z}_{j} \right] - \mathbb{E}_{\mathbf{x}_{i}, \mathbf{x}_{j} \sim p(\mathbf{x}|\mathbf{y}=0)} \left(\mathbf{z}_{i} \cdot \mathbf{z}_{j} \right)$$
$$= \mathbb{E}_{\mathbf{x}_{i} \in \mathcal{X}_{\mathrm{N}_{\mathrm{U}}}} \left[\pi_{p} \mathbb{E}_{\mathbf{x}_{j} \in \mathcal{X}_{\mathrm{P}_{\mathrm{U}}}} \left(\mathbf{z}_{i} \cdot \mathbf{z}_{j} \right) + (1 - \pi_{p}) \mathbb{E}_{\mathbf{x}_{j} \in \mathcal{X}_{\mathrm{N}_{\mathrm{U}}}} \left(\mathbf{z}_{i} \cdot \mathbf{z}_{j} \right) \right] - \rho_{\mathrm{N}}$$
$$= \pi_{p} \mathbb{E}_{\mathbf{x}_{i}, \mathbf{x}_{j} \sim p(\mathbf{x}|\mathbf{y}_{i} \neq \mathbf{y}_{j})} \left(\mathbf{z}_{i} \cdot \mathbf{z}_{j} \right) + (1 - \pi_{p})\rho_{\mathrm{N}} - \rho_{\mathrm{N}}$$
$$= \pi_{p} \rho_{inter} - \pi_{p} \rho_{\mathrm{N}}$$

where, $\rho_{\mathrm{N}} = \mathbb{E}_{\mathbf{x}_{i},\mathbf{x}_{j} \sim p(\mathbf{x}|\mathbf{y}=1)} \left(\mathbf{z}_{i} \cdot \mathbf{z}_{j} \right).$

Now, using the fact that the unlabeled examples are sampled uniformly at random from the mixture distribution with positive mixture weight π_p we can compute the total bias as follows:

$$\mathcal{B}_{\mathcal{L}_{\text{SCL-PU}}}(\mathbf{x}_i \in \mathcal{X}_{\text{PU}}) = \frac{\pi_p}{1+\gamma} \mathcal{B}_{\mathcal{L}_{\text{SCL-PU}}}(\mathbf{x}_i \in \mathcal{X}_{\text{PU}}) + \frac{1-\pi_p}{1+\gamma} \mathcal{B}_{\mathcal{L}_{\text{SCL-PU}}}(\mathbf{x}_i \in \mathcal{X}_{\text{NU}}) \text{ where } \gamma = \frac{|\mathcal{X}_{\text{PL}}|}{|\mathcal{X}_{\text{U}}|}$$

plugging in the bias of the subsets:

$$\mathcal{B}_{\mathcal{L}_{\text{SCL-PU}}}(\mathbf{x}_{i} \in \mathcal{X}_{\text{PU}}) = -\frac{\pi_{p}}{1+\gamma} \left[(1-\pi_{p})\rho_{inter} - (1-\pi_{p})\rho_{\text{P}} \right] - \frac{1-\pi_{p}}{1+\gamma} \left[\pi_{p}\rho_{inter} - \pi_{p}\rho_{\text{N}} \right]$$
$$= \frac{1}{1+\gamma} \left[\pi_{p}(1-\pi_{p}) \left(\rho_{\text{P}} + \rho_{\text{N}} \right) - 2\pi_{p}(1-\pi_{p})\rho_{inter} \right]$$
$$= \frac{2\pi_{p}(1-\pi_{p})}{1+\gamma} \left[\frac{1}{2} \left(\rho_{\text{P}} + \rho_{\text{N}} - \rho_{inter} \right) \right]$$
$$= \kappa_{\text{PU}} \left(\rho_{intra} - \rho_{inter} \right).$$

7.5.6. PROOF OF LEMMA 1

We restate Lemma 1 for convenience -

Lemma 1. If, $\mathbf{x}_i, \mathbf{x}_{a(i)}$ are i.i.d draws from the same class marginal (Saunshi et al., 2019; Tosh et al., 2021), then \mathcal{L}_{SSCL} (2) and \mathcal{L}_{PUCL} (4) are unbiased estimators of \mathcal{L}_{CL}^* (1). Further, $\forall \gamma \geq 0 : \Delta_{\sigma}(\gamma) \geq 0$. where, $\Delta_{\sigma}(\gamma) = Var(\mathcal{L}_{SSCL}) - Var(\mathcal{L}_{PUCL})$. Additionally, $\forall \gamma_1 \geq \gamma_2 \geq 0$: we get $\Delta_{\sigma}(\gamma_1) \geq \Delta_{\sigma}(\gamma_2)$.

Proof. We first prove that both \mathcal{L}_{SSCL} (2) and \mathcal{L}_{PUCL} (4) are unbiased estimators of \mathcal{L}_{CL}^{*} (1): For the labeled positive subset \mathcal{X}_{PL} the bias can be computed as:

$$\mathcal{B}_{\mathcal{L}_{PUCL}}(\mathbf{x}_{i} \in \mathcal{X}_{P_{L}}) = \mathbb{E}_{\mathbf{x}_{i} \in \mathcal{X}_{P_{L}}} \left[\frac{1}{n_{P_{L}}} \sum_{\mathbf{x}_{j} \in \mathcal{X}_{P_{L}}} \mathbf{z}_{i} \cdot \mathbf{z}_{j} \right] - \mathbb{E}_{\mathbf{x}_{i}, \mathbf{x}_{j} \sim p(\mathbf{x}|\mathbf{y}=1)} \left[\mathbf{z}_{i} \cdot \mathbf{z}_{j} \right] = 0$$

Here we have used the fact that labeled positives are drawn i.i.d from the positive marginal.

For the unlabeled samples :

$$\mathcal{B}_{\mathcal{L}_{PUCL}}(\mathbf{x}_{i} \in \mathcal{X}_{U}) = \mathbb{E}_{\mathbf{x}_{i} \in \mathcal{X}_{U}} \left[\mathbf{z}_{i} \cdot \mathbf{z}_{a(i)} \right] - \mathbb{E}_{\mathbf{x}_{i}, \mathbf{x}_{j} \sim p(\mathbf{x}|\mathbf{y}_{i}=\mathbf{y}_{j})} \left[\mathbf{z}_{i} \cdot \mathbf{z}_{j} \right]$$
$$= \mathbb{E}_{\mathbf{x}_{i}, \mathbf{x}_{j} \sim p(\mathbf{x}|\mathbf{y}_{i}=\mathbf{y}_{j})} \left[\mathbf{z}_{i} \cdot \mathbf{z}_{j} \right] - \mathbb{E}_{\mathbf{x}_{i}, \mathbf{x}_{j} \sim p(\mathbf{x}|\mathbf{y}_{i}=\mathbf{y}_{j})} \left[\mathbf{z}_{i} \cdot \mathbf{z}_{j} \right] = 0$$

Thus \mathcal{L}_{PUCL} is an unbiased estimator of \mathcal{L}_{CL}^* . Similarly, \mathcal{L}_{SSCL} is also an unbiased estimator.

Next we can do a similar decomposition of the variances for both the objectives. Then the difference of variance under the PU dataset -

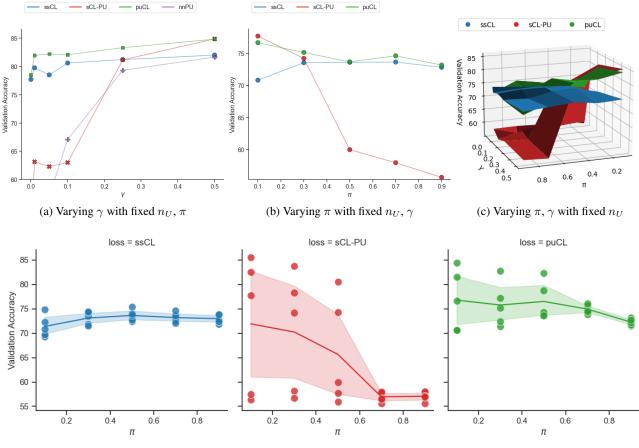
$$\begin{split} \Delta_{\sigma}(\mathcal{X}_{\mathrm{PU}}) &= \mathrm{Var}_{\mathcal{L}_{\mathrm{sscL}}}(\mathcal{X}_{\mathrm{PU}}) - \mathrm{Var}_{\mathcal{L}_{\mathrm{PUCL}}}(\mathcal{X}_{\mathrm{PU}}) \\ &= \Delta_{\sigma}(\mathcal{X}_{\mathrm{P_{L}}}) + \Delta_{\sigma}(\mathcal{X}_{\mathrm{U}}) \\ &= \Delta_{\sigma}(\mathcal{X}_{\mathrm{P_{L}}}) \\ &= \left(1 - \frac{1}{n_{\mathrm{P_{L}}}}\right) \mathrm{Var}\left(\mathbf{z}_{i} \cdot \mathbf{z}_{j} : \mathbf{x}_{i}, \mathbf{x}_{j} \in \mathcal{X}_{\mathrm{P_{L}}}\right) \\ &= \left(1 - \frac{1}{\gamma |\mathcal{X}_{\mathrm{U}}|}\right) \mathrm{Var}\left(\mathbf{z}_{i} \cdot \mathbf{z}_{j} : \mathbf{x}_{i}, \mathbf{x}_{j} \in \mathcal{X}_{\mathrm{P_{L}}}\right) \end{split}$$

Clearly, since variance is non-negative we have $\forall \gamma > 0 : \Delta_{\sigma}(\mathcal{X}_{PU}) \geq 0$

Now consider two settings where we have different amounts of labeled positives defined by ratios γ_1 and γ_2 and denote the two resulting datasets $\mathcal{X}_{PU}^{\gamma_1}$ and $\mathcal{X}_{PU}^{\gamma_2}$ then

$$\begin{aligned} \Delta_{\sigma}(\mathcal{X}_{\mathsf{PU}}^{\gamma_{1}}) - \Delta_{\sigma}(\mathcal{X}_{\mathsf{PU}}^{\gamma_{2}}) &= \Delta_{\sigma}(\mathcal{X}_{\mathsf{PL}}^{\gamma_{1}}) - \Delta_{\sigma}(\mathcal{X}_{\mathsf{PL}}^{\gamma_{2}}) \\ &= \frac{1}{|\mathcal{X}_{\mathsf{U}}|} \left(\frac{1}{\gamma_{2}} - \frac{1}{\gamma_{1}}\right) \operatorname{Var}\left(\mathbf{z}_{i} \cdot \mathbf{z}_{j} : \mathbf{x}_{i}, \mathbf{x}_{j} \in \mathcal{X}_{\mathsf{PL}}\right) \\ &> 0 \end{aligned}$$

The last inequality holds since $\gamma_1 \geq \gamma_2$. This concludes the proof.



(d) Varying both π , γ with fixed n_U (Side by Side)

Figure 16. **Ablation of Non-Parametric Contrastive Losses under different PU settings:** To better understand the bias-variance trade-off we experiment with different PU learning settings: class prior π_p and amount of labeled data captured by $\gamma = \frac{n_P}{n_U}$ Experiments train ResNet-34 on ImageNet Dogs vs Non-Dogs. Embedding evaluation was performed using fully supervised kNN classification. Overall these experiments indicate that unlike SCL, PUCL and SSCL remain robust across various PU learning settings wherein, PUCL enjoys superior generalization performance on downstream classification. Further, they flesh out several interesting aspects of contrastive learning over PU data and supplement our theoretical findings.

7.6. PUPL: POSITIVE UNLABELED PSEUDO LABELING

Summary: Consider performing PU learning over a (almost) linearly separable feature space (i.e., where the true positives and true negatives form separate clusters).

- Standard supervised classification loss, e.g., CE, suffers from decision boundary deviation when the number of labeled examples is limited.
- Cost-sensitive PU learning approaches address this issue by forming an unbiased risk estimator by leveraging the unlabeled and labeled positives (see Section 7.3.3). However, we observe that when only a handful of positives are labeled, even these approaches are unable to recover the ideal decision boundary as the unbiased estimate suffers from large variance.
- Our proposed approach PUPL (Algorithm 3(B)) on the other hand, is able to identify the correct pseudo-labels (i.e. cluster assignments) almost surely (within constant multiplicative approximation error).
- Consequently training using the pseudo-labels with standard classification loss e.g. CE loss often achieves decision boundaries that closely align with the true boundaries.

7.6.1. NECESSARY DEFINITIONS AND INTERMEDIATE LEMMAS

Before proceeding with the proofs we would need to make some definitions more formal and state some intermediate results. **Definition 3** (Supervised Dataset). Let X_{PN} denote the true underlying fully supervised (PN) dataset

$$\mathcal{X}_{PN} = \{\mathbf{x}_i \sim p(\mathbf{x})\}_{i=1}^n = \mathcal{X}_P \cup \mathcal{X}_N, \ \mathcal{X}_P = \{\mathbf{x}_i^P\}_{i=1}^{n_P} \stackrel{i.i.d.}{\sim} p_p(\mathbf{x}), \ \mathcal{X}_N = \{\mathbf{x}_i^N\}_{i=1}^{n_N} \stackrel{i.i.d.}{\sim} p_n(\mathbf{x})$$

where, $p(\mathbf{x})$ denotes the underlying true mixture distribution; $p_p(\mathbf{x}) = p(\mathbf{x}|y=1)$ and $p_n(\mathbf{x}) = p(\mathbf{x}|y=0)$ denote the underlying positive and negative class marginal respectively.

Definition 4 (Class Prior). The mixture component weights of $p(\mathbf{x})$ are π_p and $\pi_n = 1 - \pi_p$.

$$p(\mathbf{x}) = \pi_p p_p(\mathbf{x}) + (1 - \pi_p) p(\mathbf{x} | \mathbf{y} = 0)$$
 where, $\pi_p = p(\mathbf{y} = 1 | \mathbf{x})$

Definition 5 (Positive Unlabeled Dataset). Let p(x) denotes the underlying true mixture distribution of positive and negative class with class prior $\pi_p = p(y = 1|x)$. Further let, $p_p(x) = p(x|y = 1)$ and $p_n(x) = p(x|y = 0)$ denote the true underlying positive and negative class marginal respectively. Then the PU dataset is generated as:

$$\mathcal{X}_{\mathsf{PU}} = \mathcal{X}_{\mathsf{P}_{\mathsf{L}}} \cup \mathcal{X}_{\mathsf{U}}, \ \mathcal{X}_{\mathsf{P}_{\mathsf{L}}} = \{\mathbf{x}_{i}^{\mathsf{P}}\}_{i=1}^{n_{\mathsf{P}_{\mathsf{L}}}} \overset{i.i.d.}{\sim} p_{p}(\mathbf{x}), \ \mathcal{X}_{\mathsf{U}} = \{\mathbf{x}_{i}^{\mathsf{U}} \overset{i.i.d.}{\sim} p(\mathbf{x})\}_{i=1}^{n_{u}}$$

Definition 6 (Clustering). A clustering refers to a set of centroids $C = {\mu_P, \mu_N}$ that defines the following pseudo-labels to the unlabeled instances:

$$\forall \mathbf{z}_i \in \mathcal{Z}_U : \tilde{y}_i = \begin{cases} 1, & \text{if } \mu_P = \arg\min_{\mu \in C} \|\mathbf{z}_i - \mu\|^2\\ 0, & \text{otherwise} \end{cases}$$

Definition 7 (Potential Function). Given a clustering C the potential function over the dataset is:

$$\phi(\mathcal{Z}_{\mathsf{PU}}, C) = \sum_{\mathbf{z}_i \in \mathcal{Z}_{\mathsf{PU}}} \min_{\mu \in C} \|\mathbf{z}_i - \mu\|^2 , \ \mathcal{Z}_{\mathsf{PU}} = \{\mathbf{z}_i = g_{\mathbf{B}}(\mathbf{x}_i) \in \mathbb{R}^k : \mathbf{x}_i \in \mathcal{X}_{\mathsf{PU}}\}$$

Definition 8 (**Optimal Clustering**). *Refers to the optimal clustering* $C^* = {\mu_P^*, \mu_N^*}$ *that solves the k-means problem i.e. attains the minimum potential function:*

$$\phi^*(\mathcal{Z}_{\mathsf{PU}}, C^*) = \sum_{\mathbf{z}_i \in \mathcal{Z}_{\mathsf{PU}}} \min_{\mu \in C^*} \|\mathbf{z}_i - \mu\|^2 , \ \mathcal{Z}_{\mathsf{PU}} = \{\mathbf{z}_i = g_{\mathbf{B}}(\mathbf{x}_i) \in \mathbb{R}^k : \mathbf{x}_i \in \mathcal{X}_{\mathsf{PU}}\}$$

Definition 9 (D^2). *Given clustering* C *the* $D^2(\cdot) : \mathbb{R}^d \to \mathbb{R}^+$ *score is:*

$$D^2(\mathbf{x}) = \phi(\{\mathbf{x}\}, C)$$

Central to the analysis is the following two lemmas:

Lemma 5 (Positive Centroid Estimation). Suppose, Z_{P_L} is a subset of n_L elements chosen uniformly at random from all subsets of Z_P of size $n_L : Z_{P_L} \subset Z_P = \{\mathbf{z}_i = g_{\mathbf{B}}(\mathbf{x}_i) \in \mathbb{R}^k : \mathbf{x}_i \in \mathbb{R}^d \sim p(\mathbf{x}|\mathbf{y}=1)\}_{i=1}^{n_P}$ implying that the labeled positives are generated according to (13). Let, μ denote the centroid of Z_{P_L} i.e. $\mu = \frac{1}{n_{P_L}} \sum_{\mathbf{z}_i \in Z_{P_L}} \mathbf{z}_i$ and μ^* denote the optimal centroid of Z_P i.e. $\phi^*(Z_P, \mu^*) = \sum_{\mathbf{z}_i \in Z_{P_U}} \|\mathbf{z}_i - \mu^*\|^2$ then we can establish the following result:

$$\mathbb{E}\left[\phi(\mathcal{Z}_{\mathbf{P}},\mu)\right] = \left(1 + \frac{n_{\mathbf{P}} - n_{\mathbf{P}_{\mathbf{L}}}}{n_{\mathbf{P}_{\mathbf{L}}}(n_{\mathbf{P}} - 1)}\right)\phi^{*}(\mathcal{Z}_{\mathbf{P}},\mu^{*})$$

Lemma 6 (*k*-means++ Seeding). Given initial cluster center $\mu_{\rm P} = \frac{1}{n_{\rm P_L}} \sum_{\mathbf{z}_i \in \mathcal{Z}_{\rm P_L}} \mathbf{z}_i$, if the second centroid $\mu_{\rm N}$ is chosen according to the distribution $D(\mathbf{z}) = \frac{\phi(\{\mathbf{z}\},\{\mu_{\rm P}\})}{\sum_{\mathbf{z}\in\mathcal{Z}_{\rm U}} \phi(\{\mathbf{z}\},\{\mu_{\rm P}\})} \forall \mathbf{z} \in \mathcal{Z}_{\rm U}$, then:

$$\mathbb{E}\left[\phi(\mathcal{Z}_{\mathsf{PU}}, \{\mu_{\mathsf{P}}, \mu_{\mathsf{N}}\})\right] \le 2\phi(\mathcal{Z}_{\mathsf{P}_{\mathsf{L}}}, \{\mu_{\mathsf{P}}\}) + 16\phi^{*}(\mathcal{Z}_{\mathsf{U}}, C^{*})$$

7.6.2. PROOF OF THEOREM 2.

We restate Theorem 2 for convenience -

Theorem 2. Suppose, PU data is generated as (13), then running Algorithm 3(B) on \mathcal{Z}_{PU} yields: $\mathbb{E}[\phi(\mathcal{Z}_{PU}, C_{PUPL})] \leq 16\phi^*(\mathcal{Z}_{PU}, C^*)$. In comparison, running k-means++ on \mathcal{Z}_{PU} we get, $\mathbb{E}[\phi(\mathcal{Z}_{PU}, C_{k-means++})] \leq 21.55\phi^*(\mathcal{Z}_{PU}, C^*)$.

We will closely follows the proof techniques from (Arthur & Vassilvitskii, 2007) mutatis mutandis to prove this theorem.

Proof. Recall that we choose our first center from supervision i.e. $\mu_{\rm P} = \frac{1}{n_{\rm P_L}} \sum_{\mathbf{z}_i \in \mathcal{Z}_{\rm P_L}} \mathbf{z}_i$ and then choose the next center from the unlabeled samples according to probability $D(\mathbf{z}) = \frac{\phi(\{\mathbf{z}\}, \{\mu_P\})}{\sum_{\mathbf{z} \in \mathcal{Z}_{\rm U}} \phi(\{\mathbf{z}\}, \{\mu_P\})} \quad \forall \mathbf{z} \in \mathcal{Z}_{\rm U}$. Then, from Lemma 6:

$$\begin{split} \mathbb{E}\bigg[\phi(\mathcal{Z}_{PU}, \{\mu_{P}, \mu_{N}\})\bigg] &\leq 2\phi(\mathcal{Z}_{P_{L}}, \{\mu_{P}\}) + 16\phi^{*}(\mathcal{Z}_{U}, C^{*}) \\ &= 2\phi(\mathcal{Z}_{P_{L}}, \{\mu_{P}\}) + 16\bigg(\phi^{*}(\mathcal{Z}_{PU}, C^{*}) - \phi^{*}(\mathcal{Z}_{P_{L}}, C^{*})\bigg) \\ &= 2\bigg(\phi(\mathcal{Z}_{P_{L}}, \{\mu_{P}\}) - 8\phi^{*}(\mathcal{Z}_{P_{L}}, \{\mu_{P}^{*}\})\bigg) + 16\phi^{*}(\mathcal{Z}_{PU}, C^{*}) \end{split}$$

Now we use Lemma 5 to bound the first term -

$$\begin{split} \mathbb{E}\bigg[\phi(\mathcal{Z}_{\rm PU}, \{\mu_{\rm P}, \mu_{\rm N}\})\bigg] &\leq 2\bigg[\bigg(1 + \frac{n_{\rm P} - n_{\rm P_L}}{n_{\rm P_L}(n_{\rm P} - 1)}\bigg) - 8\bigg]\phi^*(\mathcal{Z}_{\rm P_L}, \{\mu_{\rm P}^*\}) + 16\phi^*(\mathcal{Z}_{\rm PU}, C^*) \\ &\leq 2\bigg[\frac{n_{\rm P} - n_{\rm P_L}}{n_{\rm P_L}(n_{\rm P} - 1)} - 7\bigg]\phi^*(\mathcal{Z}_{\rm P_L}, \{\mu_{\rm P}^*\}) + 16\phi^*(\mathcal{Z}_{\rm PU}, C^*) \\ &\leq 16\phi^*(\mathcal{Z}_{\rm PU}, C^*) \end{split}$$

Note that this bound is much tighter in practice when a large amount of labeled examples are available i.e. for larger values of n_{P_L} . Additionally our guarantee holds only after the initial cluster assignments are found. Subsequent standard *k*-means iterations can only further decrease the potential.

On the other hand for k-means++ strategy (Arthur & Vassilvitskii, 2007) the guarantee is:

$$\mathbb{E}\left[\phi(\mathcal{Z}_{\mathrm{PU}}, C_{k-\mathrm{means}_{++}})\right] \le \left(2+\ln 2\right) 8\phi^*(\mathcal{Z}_{\mathrm{PU}}, C^*) \approx 21.55\phi^*(\mathcal{Z}_{\mathrm{PU}}, C^*)$$

This concludes the proof.

7.6.3. Proof of Lemma 5

Proof.

$$\mathbb{E}\left[\phi(\mathcal{Z}_{\mathbf{P}},\mu)\right] = \mathbb{E}\left[\sum_{\mathbf{z}_{i}\in\mathcal{Z}_{\mathbf{P}}}\|\mathbf{z}_{i}-\mu\|^{2}\right]$$
$$= \mathbb{E}\left[\sum_{\mathbf{z}_{i}\in\mathcal{Z}_{\mathbf{P}}}\|\mathbf{z}_{i}-\mu^{*}\|^{2}+n_{\mathbf{P}}\|\mu-\mu^{*}\|^{2}\right]$$
$$= \phi^{*}(\mathcal{Z}_{\mathbf{P}},\mu^{*})+n_{\mathbf{P}}\mathbb{E}\left[\|\mu-\mu^{*}\|^{2}\right]$$

Now we can compute the expectation as:

$$\begin{split} \mathbb{E}\bigg[\|\mu-\mu^*\|^2\bigg] &= \mathbb{E}\bigg[\mu^T\mu\bigg] + \mu^{*T}\mu^* - 2\mu^{*T}\mathbb{E}\bigg[\frac{1}{n_{\mathsf{P}_{\mathsf{L}}}}\sum_{\mathbf{z}_i\in\mathcal{Z}_{\mathsf{P}_{\mathsf{L}}}}\mathbf{z}_i\bigg] \\ &= \mathbb{E}\bigg[\mu^T\mu\bigg] + \mu^{*T}\mu^* - 2\mu^{*T}\frac{1}{n_{\mathsf{P}_{\mathsf{L}}}}\mathbb{E}\bigg[\sum_{\mathbf{z}_i\in\mathcal{Z}_{\mathsf{P}_{\mathsf{L}}}}\mathbf{z}_i\bigg] \\ &= \mathbb{E}\bigg[\mu^T\mu\bigg] + \mu^{*T}\mu^* - 2\mu^{*T}\frac{1}{n_{\mathsf{P}_{\mathsf{L}}}}n_{\mathsf{P}_{\mathsf{L}}}\mathbb{E}_{\mathbf{z}_i\in\mathcal{Z}_{\mathsf{P}}}\bigg[\mathbf{z}_i\bigg] \\ &= \mathbb{E}\bigg[\mu^T\mu\bigg] - \mu^{*T}\mu^* \end{split}$$

We can compute the first expectation as:

$$\begin{split} \mathbb{E}\left[\mu^{T}\mu\right] &= \frac{1}{n_{\mathsf{P}_{\mathsf{L}}}^{2}} \mathbb{E}\left[\left(\sum_{\mathbf{z}_{i}\in\mathcal{Z}_{\mathsf{P}_{\mathsf{L}}}} \mathbf{z}_{i}\right)^{T}\left(\sum_{\mathbf{z}_{i}\in\mathcal{Z}_{\mathsf{P}_{\mathsf{L}}}} \mathbf{z}_{i}\right)\right] \\ &= \frac{1}{n_{\mathsf{P}_{\mathsf{L}}}^{2}} \left[p(i\neq j)\sum_{\mathbf{z}_{i},\mathbf{z}_{j}\in\mathcal{Z}_{\mathsf{P}},i\neq j} \mathbf{z}_{i}^{T}\mathbf{z}_{j} + p(i=j)\sum_{\mathbf{z}_{i}\in\mathcal{Z}_{\mathsf{P}}} \mathbf{z}_{i}^{T}\mathbf{z}_{i}\right] \\ &= \frac{1}{n_{\mathsf{P}_{\mathsf{L}}}^{2}} \left[\frac{\binom{n_{\mathsf{P}}-2}{n_{\mathsf{P}_{\mathsf{L}}}}}{\binom{n_{\mathsf{P}}}{n_{\mathsf{P}_{\mathsf{L}}}}}\sum_{\mathbf{z}_{i},\mathbf{z}_{j}\in\mathcal{Z}_{\mathsf{P}},i\neq j} \mathbf{z}_{i}^{T}\mathbf{z}_{j} + \frac{\binom{n_{\mathsf{P}}-1}{n_{\mathsf{P}_{\mathsf{L}}}-1}}{\binom{n_{\mathsf{P}}}{n_{\mathsf{P}_{\mathsf{L}}}}}\sum_{\mathbf{z}_{i}\in\mathcal{Z}_{\mathsf{P}}} \mathbf{z}_{i}^{T}\mathbf{z}_{i}\right] \\ &= \frac{1}{n_{\mathsf{P}_{\mathsf{L}}}^{2}} \left[\frac{n_{\mathsf{P}_{\mathsf{L}}}(n_{\mathsf{P}_{\mathsf{L}}}-1)}{n_{\mathsf{P}}(n_{\mathsf{P}}-1)}\sum_{\mathbf{z}_{i},\mathbf{z}_{j}\in\mathcal{Z}_{\mathsf{P}},i\neq j} \mathbf{z}_{i}^{T}\mathbf{z}_{j} + \frac{n_{\mathsf{P}_{\mathsf{L}}}}{n_{\mathsf{P}}}\sum_{\mathbf{z}_{i}\in\mathcal{Z}_{\mathsf{P}}} \mathbf{z}_{i}^{T}\mathbf{z}_{i}\right] \end{split}$$

Plugging this back we get:

$$\mathbb{E}\left[\|\boldsymbol{\mu}-\boldsymbol{\mu}^*\|^2\right] = \frac{1}{n_{\mathsf{P}_{\mathsf{L}}}^2} \left[\frac{n_{\mathsf{P}_{\mathsf{L}}}(n_{\mathsf{P}_{\mathsf{L}}}-1)}{n_{\mathsf{P}}(n_{\mathsf{P}}-1)} \sum_{\mathbf{z}_i, \mathbf{z}_j \in \mathcal{Z}_{\mathsf{P}}, i \neq j} \mathbf{z}_i^T \mathbf{z}_j + \frac{n_{\mathsf{P}_{\mathsf{L}}}}{n_{\mathsf{P}}} \sum_{\mathbf{z}_i \in \mathcal{Z}_{\mathsf{P}}} \mathbf{z}_i^T \mathbf{z}_i\right] - \boldsymbol{\mu}^{*T} \boldsymbol{\mu}^*$$
$$= \frac{n_{\mathsf{P}} - n_{\mathsf{P}_{\mathsf{L}}}}{n_{\mathsf{P}_{\mathsf{L}}}(n_{\mathsf{P}}-1)} \left[\frac{1}{n_{\mathsf{P}}} \sum_{\mathbf{z}_i \in \mathcal{Z}_{\mathsf{P}}} \mathbf{z}_i^T \mathbf{z}_i - \boldsymbol{\mu}^{*T} \boldsymbol{\mu}^*\right]$$
$$= \left(1 + \frac{n_{\mathsf{P}} - n_{\mathsf{P}_{\mathsf{L}}}}{n_{\mathsf{P}_{\mathsf{L}}}(n_{\mathsf{P}}-1)}\right) \boldsymbol{\phi}^*(\mathcal{Z}_{\mathsf{P}}, \boldsymbol{\mu}^*)$$

This concludes the proof.

7.6.4. PROOF OF LEMMA 6

Proof. This result is a direct consequence of Lemma 3.3 from (Arthur & Vassilvitskii, 2007) and specializing to our case where we only have 1 uncovered cluster i.e. t = u = 1 and consequently the harmonic sum $H_t = 1$.

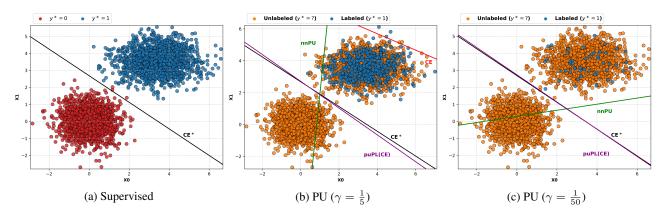


Figure 17. Geometric Intuition of PUPL (separable): We train logistic regression over (almost) separable 2D Gaussian Mixture. CE* denote the supervised classifier for comparison with the decision boundaries obtained by CE, NNPU (trained with π_p^*) and PUPL(CE). It is clear that, as $\gamma = \frac{n_P}{n_U}$ is decreased CE soon diverges; NNPU suffers from significant decision boundary deviation. On the other hand, PUPL(CE) almost surely remains close to the true decision boundary as long as the feature space displays inherent clustering structure.

Consider the naive disambiguation-free setup where the unlabeled samples are treated as pseudo-negatives and the classifier is trained using standard CE loss. As demonstrated in Figure 19, the bias induced via the pseudo-labeling results in the decision boundary to deviate further from the true (fully supervised) decision boundary when only a limited amount of labeled examples are available.

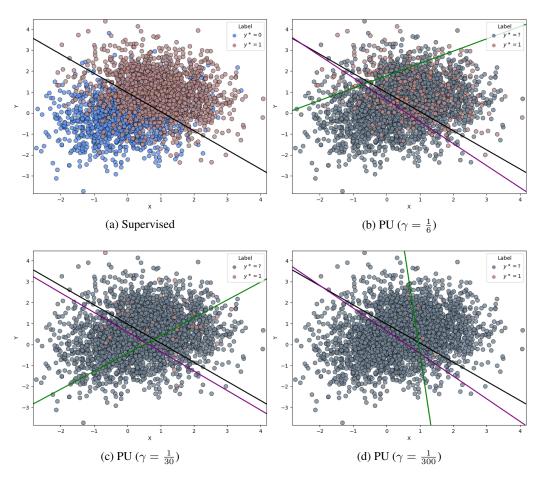


Figure 18. Geometric Intuition of PUPL (overlapping): Here we aim to learn a linear classifier over overlapping gaussians. We note that, puPL matches the bounday of supervised CE even in this setting.

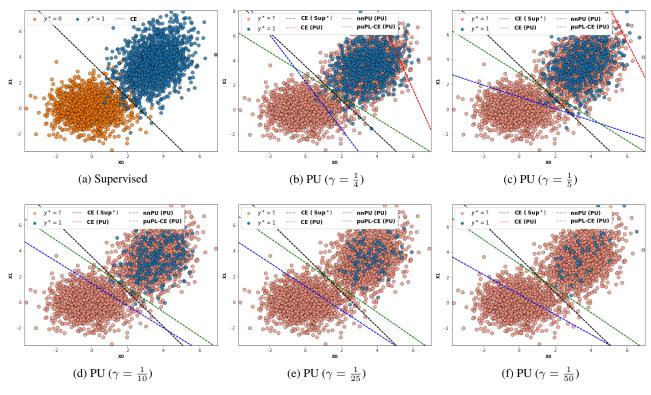


Figure 19. Decision Boundary Deviation : Training a linear classifier over 2D Gaussian Mixture.

(0) CE^* - Denotes the ideal supervised classification boundary.

(1) CE - We consider the standard disambiguation-free CE loss - wherein the unlabeled samples are simply treated as pseudo-negatives and a binary classifier is trained to separate the labeled positives from these pseudo negatives (unlabeled) examples. CE loss is unable to recover the true decision boundary (i.e. the decision boundary learnt in the fully supervised setting) in this setting. In fact as amount of labeled positives decrease (i.e. for smaller γ) clearly the decision boundary deviates dramatically from the true boundary due to the biased supervision and eventually diverges.

(2) nnPU - Models trained with nnPU objective (Kiryo et al., 2017). We note that nnPU is significantly more robust than the naive disambiguation-free approach. Especially when sufficient labeled positives are provided the decision boundary learnt by nnPU is closely aligned with the true decision boundary. However, when only a handful of positives are labeled we observe that nnPU might also result in significant generation gap possibly because the variance of the estimator is high in this case. Note that, *All nnPU experiments here are run with oracle knowledge of class prior information* $\pi_p^* = \frac{1}{2}$.

(3) puPL + CE - On the other hand our clustering based pseudo-labeling approach almost surely recovers the true underlying labels even when only a few positive examples are available resulting in consistent improvement over existing SOTA cost-sensitive approaches. Further our approach obviates the need of class prior knowledge unlike nnPU.

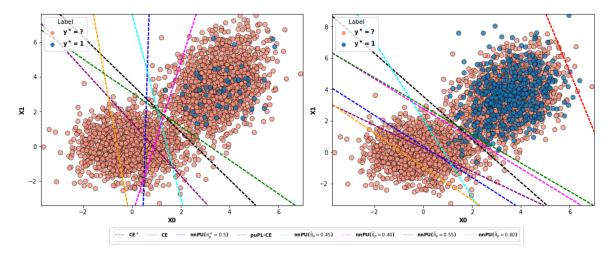


Figure 20. Sensitivity to Class Prior Estimate: Training a linear classifier over 2D Gaussian Mixture. We vary the estimated class prior as $\hat{\pi}_p = (1 \pm 0.2)\pi_p^*$ to test the robustness. As we see that the cost-sensitive baseline nnPU suffers significant variance due to approximation error in class prior estimation. The proposed PUCL followed by CE training on the other hand obviates the need for class prior estimation and consistently produces better PU classification than nnPU.

7.7. Generalization Guarantees

7.7.1. NEAREST NEIGHBOR CLASSIFIER

Lemma 7. The Nearest Neighbor Classifier $F_{g_{\mathbf{B}}}(\cdot)$ can be formulated as a linear classifier:

$$F_{g_{\mathbf{B}}}(\mathbf{x}) = \operatorname*{arg\,min}_{\boldsymbol{\mu} \in \{\boldsymbol{\mu}_{\mathrm{P}}, \boldsymbol{\mu}_{\mathrm{N}}\}} \|g_{\mathbf{B}}(\mathbf{x}) - \boldsymbol{\mu}\| = \operatorname*{arg\,max}_{\boldsymbol{\mu} \in \{\boldsymbol{\mu}_{\mathrm{P}}, \boldsymbol{\mu}_{\mathrm{N}}\}} \left(\boldsymbol{\mu}^{T} g_{\mathbf{B}}(\mathbf{x}) - \frac{1}{2} \|\boldsymbol{\mu}\|^{2}\right)$$

Proof. Consider the decision rule:

$$\begin{split} \|g_{\mathbf{B}}(\mathbf{x}) - \boldsymbol{\mu}_{\mathsf{P}}\|^2 &\leq \|g_{\mathbf{B}}(\mathbf{x}) - \boldsymbol{\mu}_{\mathsf{N}}\|^2 \\ \Longrightarrow \boldsymbol{\mu}_{\mathsf{P}}^T g_{\mathbf{B}}(\mathbf{x}) - \frac{1}{2} \|\boldsymbol{\mu}_{\mathsf{P}}\|^2 &\geq \boldsymbol{\mu}_{\mathsf{N}}^T g_{\mathbf{B}}(\mathbf{x}) - \frac{1}{2} \|\boldsymbol{\mu}_{\mathsf{N}}\|^2 \end{split}$$

Clearly, this is equivalent to a linear classifier :

$$F_{g_{\mathbf{B}}}(\mathbf{x}) = \operatorname*{arg\,max}_{\boldsymbol{\mu} \in \{\boldsymbol{\mu}_{\mathrm{P}}, \boldsymbol{\mu}_{\mathrm{N}}\}} \left(\boldsymbol{\mu}^{T} g_{\mathbf{B}}(\mathbf{x}) - \frac{1}{2} \|\boldsymbol{\mu}\|^{2} \right)$$

7.7.2. PROOF OF THEOREM 3

Proof. Before proving the theorem we state and prove (as necessary) the intermediate lemmas.

Lemma 8. Let, $\zeta_m = \|\hat{\mathbf{x}}_m - \mathbf{x}_m\|$ denote the estimation error for any normalized random variable $\mathbf{x} \in \mathbb{R}^d$ such that, $\|\mathbf{x}\| = 1$. Then, for any two random variables $\mathbf{x}_m, \mathbf{x}_n$:

$$\|\mathbf{x}_m^T \mathbf{x}_n\| - \|\hat{\mathbf{x}}_m^T \hat{\mathbf{x}}_n\| \le \zeta_m + \zeta_n + \zeta_m^T \zeta_n$$

Proof.

$$\begin{aligned} \|\mathbf{x}_m^T \mathbf{x}_n\| &- \|\hat{\mathbf{x}}_m^T \hat{\mathbf{x}}_n\| \\ \leq \|\mathbf{x}_m^T \mathbf{x}_n\| - \|\hat{\mathbf{x}}_m\| \cdot \|\hat{\mathbf{x}}_n\| \\ \leq \|\mathbf{x}_m\| \cdot \|\mathbf{x}_n\| - \|\hat{\mathbf{x}}_m\| \cdot \|\hat{\mathbf{x}}_n\| \\ \leq \left(\hat{\mathbf{x}}_m + \zeta_m\right) \left(\hat{\mathbf{x}}_n + \zeta_n\right) - \|\hat{\mathbf{x}}_m\| \cdot \|\hat{\mathbf{x}}_n\| \\ = \hat{\mathbf{x}}_m \zeta_n + \hat{\mathbf{x}}_n \zeta_m + \zeta_m^T \zeta_n \\ \leq \|\hat{\mathbf{x}}_m\| \zeta_n + \|\hat{\mathbf{x}}_n\| \zeta_m + \zeta_m^T \zeta_n \\ \leq \zeta_m + \zeta_n + \zeta_m^T \zeta_n. \end{aligned}$$

Lemma 9. Given a (δ, σ) augmentation \mathcal{T} and L Lipschitz continuous encoder $g_{\mathbf{B}}(\cdot)$, if it holds that:

$$\boldsymbol{\mu}_{\mathsf{P}}^{T}\boldsymbol{\mu}_{\mathsf{N}} < 1 - \eta(\sigma, \delta, \epsilon) - \sqrt{2\eta(\sigma, \delta, \epsilon)} - \frac{1}{2} \left(1 - \min_{\ell \in \{\mathsf{P},\mathsf{N}\}} \|\boldsymbol{\mu}_{\ell}\|^{2} \right)$$

where, $\eta(\sigma, \delta, \epsilon) = 2(1-\sigma) + \frac{R_{\epsilon}}{\min\{\pi_p, 1-\pi_p\}} + \sigma(L\delta + 2\epsilon)$. Then, the error rate for supervised NN classifier on a downstream PN classification task is bounded as:

$$err(F_{q_{\mathbf{B}}}) \le (1-\sigma) + R_{\epsilon}$$
(30)

Proof. This is a direct consequence of (Huang et al., 2023), Theorem 1.

Now, we prove Theorem 3. Applying Lemma 8 to derive a relationship between the optimal and estimated cluster centroids on the representation space. let, $\zeta_P = \|\hat{\mu}_P - \mu_P\|$ and $\zeta_N = \|\hat{\mu}_N - \mu_N\|$ be the errors due to PUPL on positive and negative centroid estimation. Then :

$$\|\boldsymbol{\mu}_{\mathbf{P}}^{T}\boldsymbol{\mu}_{\mathbf{N}}\| - \|\hat{\boldsymbol{\mu}}_{\mathbf{P}}^{T}\hat{\boldsymbol{\mu}}_{\mathbf{N}}\| \le \zeta_{\mathbf{P}} + \zeta_{\mathbf{N}} + \zeta_{\mathbf{P}}^{T}\zeta_{\mathbf{N}}$$
(31)

Comparing the bound with the bound in Lemma 9,

$$\|\hat{\boldsymbol{\mu}}_{\mathsf{P}}^T\hat{\boldsymbol{\mu}}_{\mathsf{N}}\| + \zeta_{\mathsf{P}} + \zeta_{\mathsf{N}} + \zeta_{\mathsf{P}}^T\zeta_{\mathsf{N}} \le 1 - \eta(\sigma, \delta, \epsilon) - \sqrt{2\eta(\sigma, \delta, \epsilon)} - \frac{1}{2} \left(1 - \min_{\ell \in \{\mathsf{P},\mathsf{N}\}} \|\boldsymbol{\mu}_{\ell}\|^2\right)$$

Thus, we have:

$$\|\hat{\boldsymbol{\mu}}_{\mathbf{P}}^{T}\hat{\boldsymbol{\mu}}_{\mathbf{N}}\| \leq 1 - \eta(\sigma, \delta, \epsilon) - \sqrt{2\eta(\sigma, \delta, \epsilon)} - \frac{1}{2} \left(1 - \min_{\ell \in \{\mathbf{P}, \mathbf{N}\}} \|\boldsymbol{\mu}_{\ell}\|^{2}\right) - \zeta_{\mu}$$
(32)

where we have assumed $\zeta_{\mu} = \left(\zeta_{P} + \zeta_{N} + \zeta_{P}^{T}\zeta_{N}\right).$

This concludes the proof.

7.7.3. PROOF OF LEMMA 3

Proof.

Lemma 10. Given a (δ, σ) augmentation \mathcal{T} and L Lipschitz continuous encoder $g_{\mathbf{B}}(\cdot)$, if it holds that:

$$\boldsymbol{\mu}_{\mathbf{P}}^{T}\boldsymbol{\mu}_{\mathbf{N}} \leq \log\left(\exp\left(\frac{1}{\pi_{p}(1-\pi_{p})}\left(\mathcal{L}_{\mathsf{PUCL}}^{\mathsf{II}}(g_{\mathbf{B}})+c(\sigma,\delta,\epsilon,R_{\epsilon})\right)\right)-\exp(1-\epsilon)\right)$$

 $\textit{where}, c(\sigma, \delta, \epsilon, R_{\epsilon}) = \left(2\epsilon + L\delta + 4(1-\sigma) + 8R_{\epsilon}\right)^2 + 4\epsilon + 2L\delta + 8(1-\sigma) + 18R_{\epsilon}.$

Proof. The result is obtained by adapting (Huang et al., 2023), Theorem 3 to our setting and simplifying the constants. ■ Comparing the bounds in Lemma 9 with Lemma 10 we get the condition:

$$\log\left(\exp\left(\frac{1}{\pi_p(1-\pi_p)}\left(\mathcal{L}_{PUCL}^{II}(g_{\mathbf{B}})+c(\sigma,\delta,\epsilon,R_{\epsilon})\right)\right)-\exp(1-\epsilon)\right)$$

<1-\eta(\sigma,\delta,\eta)-\sqrt{2\eta(\sigma,\delta,\eta)}-\frac{1}{2}\left(1-\min_{\eta(\beta,\beta)}\negmt)\negmt)-\zeta_\mu

This ensures:

$$\hat{\boldsymbol{\mu}}_{\mathbf{P}}^{T}\hat{\boldsymbol{\mu}}_{\mathbf{N}} < 1 - \eta(\sigma, \delta, \epsilon) - \sqrt{2\eta(\sigma, \delta, \epsilon)} - \frac{1}{2} \left(1 - \min_{\ell \in \{\mathbf{P}, \mathbf{N}\}} \|\boldsymbol{\mu}_{\ell}\|^{2} \right) - \zeta_{\mu}$$
(33)

This concludes the proof.

7.8. Additional Reproducibility Details

In this section we present more details on our experimental setup.

For all the experiments in Table 2, contrastive training is done using LARS optimizer (You et al., 2019), cosine annealing schedule with linear warm-up, batch size 1024, initial learning rate 1.2. We use a 128 dimensional projection layer $h_{\Gamma}(\cdot)$ composed of two linear layers with relu activation and batch normalization. We leverage Faiss (Johnson et al., 2019) for efficient implementation of PUPL. To ensure reproducibility, all experiments are run with deterministic cuDNN back-end and repeated 5 times with different random seeds and the confidence intervals are noted.

As discussed, baselines that rely on class prior are run with oracle class prior knowledge. For CIFAR-I, II and FMNIST-I, II, the exact oracle priors π_p^* are 0.4, 0.6, 0.3, and 0.7, respectively. For semi-supervised dataset STL dataset, where, π_p^* is unknown, we estimated it using the KM2 algorithm (Ramaswamy et al., 2016), resulting in class priors of 0.51 and 0.49 for STL-I and STL-II, respectively (Li et al., 2022).

7.8.1. POSITIVE UNLABELED BENCHMARK DATASETS

Consistent with recent literature on PU Learning (Li et al., 2022; Chen et al., 2020a) we conduct our experiments on six benchmark datasets: STL-I, STL-II, CIFAR-I, CIFAR-II, FMNIST-I, and FMNIST-II, obtained via modifying STL-10 (Coates et al., 2011), CIFAR-10 (Krizhevsky et al., 2009), and Fashion MNIST (Xiao et al., 2017), respectively. The specific definitions of labels ("positive" vs "negative") are as follows:

- **FMNIST-I**: The labels "positive" correspond to the classes "1, 4, 7", while the labels "negative" correspond to the classes "0, 2, 3, 5, 6, 8, 9".
- **FMNIST-II**: The labels "positive" correspond to the classes "0, 2, 3, 5, 6, 8, 9", while the labels "negative" correspond to the classes "1, 4, 7".
- **CIFAR-I**: The labels "positive" correspond to the classes "0, 1, 8, 9", while the labels "negative" correspond to the classes "2, 3, 4, 5, 6, 7".
- **CIFAR-II**: The labels "positive" correspond to the classes "2, 3, 4, 5, 6, 7", while the labels "negative" correspond to the classes "0, 1, 8, 9".
- **STL-I**: The labels "positive" correspond to the classes "0, 2, 3, 8, 9", while the labels "negative" correspond to the classes "1, 4, 5, 6, 7".
- **STL-II**: The labels "positive" correspond to the classes "1, 4, 5, 6, 7", while the labels "negative" correspond to the classes "0, 2, 3, 8, 9".
- **ImageNet-I**: a subset of dog (P) vs non-dog (N) images sampled from ImageNet-1k (Hua et al., 2021; Engstrom et al., 2019);
- ImageNet-II: Imagewoof (P) vs ImageNette (N) two subsets from ImageNet-1k (Fastai, 2019);
- CIFAR-0: dog (P) vs cat (N), two semantically similar i.e. hard to distinguish classes of CIFAR-10.
- CIFAR-hard : airplane, cat vs. bird, dog.
- CIFAR-medium: airplane, cat, dog vs. bird
- CIFAR-easy : airplane, bird vs. cat, dog.

7.8.2. POSITIVE UNLABELED BASELINES

Next, we describe the PU baselines used in Table 2:

• Unbiased PU learning (UPU) (Du Plessis et al., 2014): This method is based on unbiased risk estimation and incorporates cost-sensitivity.

- Non-negative PU learning (NNPU) (Kiryo et al., 2017): This approach utilizes non-negative risk estimation and incorporates cost-sensitivity. Suggested settings: $\beta = 0$ and $\gamma = 1.0$.
- **nnPU w Mixup** (Zhang et al., 2017) : This cost-sensitive method combines the nnPU approach with the mixup technique. It performs separate mixing of positive instances and unlabeled ones.
- SELF-PU (Chen et al., 2020d): This cost-sensitive method incorporates a self-supervision scheme. Suggested settings: $\alpha = 10.0, \beta = 0.3, \gamma = \frac{1}{16}$, Pace1 = 0.2, and Pace2 = 0.3.
- Predictive Adversarial Networks (PAN) (Hu et al., 2021): This method is based on GANs and specifically designed for PU learning. Suggested settings: $\lambda = 1e 4$.
- Variational PU learning (VPU) (Chen et al., 2020a): This approach is based on the variational principle and is tailored for PU learning. The public code from net.9 was used for implementation. Suggested settings: $\alpha = 0.3$, $\beta \in \{1e 4, 3e 4, 1e 3, ..., 1, 3\}$.
- MIXPUL (Wei et al., 2020): This method combines consistency regularization with the mixup technique for PU learning. The implementation utilizes the public code from net.10. Suggested settings: $\alpha = 1.0$, $\beta = 1.0$, $\eta = 1.0$.
- Positive-Unlabeled Learning with effective Negative sample Selector PULNS (Luo et al., 2021): This approach incorporates reinforcement learning for sample selection. We implemented a custom Python code with a 3-layer MLP selector, as suggested by the paper. Suggested settings: $\alpha = 1.0$ and $\beta \in \{0.4, 0.6, 0.8, 1.0\}$.
- P^3 MIX-C/E (Li et al., 2022): Denotes the heuristic mixup based approach.

7.8.3. IMAGE AUGMENTATIONS FOR CONTRASTIVE TRAINING

We provide the details of transformations used to obtain the contrastive learning benchmarks in this paper for each datasets.

```
cifar_transform = transforms.Compose([
    transforms.RandomResizedCrop(input_shape),
    transforms.RandomHorizontalFlip(p=0.5),
    transforms.RandomApply([GaussianBlur([0.1, 2.0])], p=0.5),
    transforms.ColorJitter(0.4, 0.4, 0.4, 0.1)], p=0.8),
    transforms.RandomGrayscale(p=0.2),
    transforms.ToTensor(),
    transforms.Normalize(mean=self.mean, std=self.std)])
```

```
1 fmnist_transform = transforms.Compose([
2 transforms.RandomResizedCrop(input_shape),
3 transforms.RandomApply(
4 [transforms.ColorJitter(0.4, 0.4, 0.2, 0.1)], p=0.8),
5 transforms.ToTensor(),
6 transforms.Normalize(mean=self.mean, std=self.std)])
```

```
1 stl_transform = transforms.Compose([
2     transforms.RandomHorizontalFlip(),
3     transforms.RandomResizedCrop(size=96),
4     transforms.RandomApply(
5     [transforms.ColorJitter(0.5, 0.5, 0.5, 0.1)], p=0.8),
6     transforms.RandomGrayscale(p=0.2),
7     transforms.GaussianBlur(kernel_size=9),
8     transforms.ToTensor(),
9     transforms.Normalize((0.5,), (0.5,))])
```

i imagenet_transform = transforms.Compose([

```
2 transforms.RandomResizedCrop(224, interpolation=Image.BICUBIC),
```

```
3 transforms.RandomHorizontalFlip(p=0.5),
```

```
4 transforms.RandomApply(
```

```
5 [transforms.ColorJitter(0.4, 0.4, 0.2, 0.1)], p=0.8),
```

```
6 transforms.RandomGrayscale(p=0.2),
7 transforms.RandomApply([GaussianBlur([0.1, 2.0])], p=0.5),
8 Solarization(p=0.2),
9 transforms.ToTensor(),
10 transforms.Normalize(mean=self.mean, std=self.std)])
```

7.8.4. PyTorch Style Pseudo Codes

```
class SelfSupConLoss(nn.Module):
    .....
    Self Supervised Contrastive Loss
    .....
    def __init__(self, temperature: float = 0.5, reduction="mean"):
      super(SelfSupConLoss, self).__init__()
      self.temperature = temperature
      self.cross_entropy = nn.CrossEntropyLoss(reduction=reduction)
10
    def forward(self,
   z: torch.Tensor,
   z_aug: torch.Tensor,
   *kwargs) -> torch.Tensor:
13
14
15
      :param z: features
      :param z_aug: augmentations
16
      :return: loss value, scalar
17
      ....
18
19
      batch_size, _ = z.shape
20
      # project onto hypersphere
      z = nn.functional.normalize(z, dim=1)
22
      z_aug = nn.functional.normalize(z_aug, dim=1)
23
      # calculate similarities block-wise
25
      inner_pdt_00 = torch.einsum('nc,mc->nm', z, z) / self.temperature
26
      inner_pdt_01 = torch.einsum('nc,mc->nm', z, z_aug) / self.temperature
27
      inner_pdt_10 = torch.einsum("nc,mc->nm", z_aug, z) / self.temperature
28
      inner_pdt_11 = torch.einsum('nc,mc->nm', z_aug, z_aug) / self.temperature
29
30
      # remove similarities between same views of the same image
31
      diag_mask = torch.eye(batch_size, device=z.device, dtype=torch.bool)
32
      inner_pdt_00 = inner_pdt_00[~diag_mask].view(batch_size, -1)
33
      inner_pdt_11 = inner_pdt_11[~diag_mask].view(batch_size, -1)
34
34
36
      # concatenate blocks
      inner_pdt_0100 = torch.cat([inner_pdt_01, inner_pdt_00], dim=1)
37
38
      inner_pdt_1011 = torch.cat([inner_pdt_10, inner_pdt_11], dim=1)
      logits = torch.cat([inner_pdt_0100, inner_pdt_1011], dim=0)
39
40
41
      labels = torch.arange(batch_size, device=z.device, dtype=torch.long)
42
      labels = labels.repeat(2)
43
      loss = self.cross_entropy(logits, labels)
44
      return loss
44
```

class SupConLoss(nn.Module):
 """

```
3 Supervised Contrastive Loss
4 """
5 def __init__(self, temperature: float = 0.5, reduction="mean"):
6 super(SupConLoss, self).__init__()
7 self.temperature = temperature
8 self.reduction = reduction
9
```

```
def forward(
10
11
   self,
   z: torch.Tensor,
13
   z_aug: torch.Tensor,
   labels: torch.Tensor,
14
   *kwargs) -> torch.Tensor:
15
      ....
16
17
      :param z: features => bs * shape
18
19
      :param z_aug: augmentations => bs * shape
20
      :param labels: ground truth labels of size => bs
      :return: loss value => scalar
21
      ....
22
      batch_size, _ = z.shape
23
24
25
      # project onto hypersphere
      z = nn.functional.normalize(z, dim=1)
26
      z_aug = nn.functional.normalize(z_aug, dim=1)
28
      # calculate similarities block-wise
29
      inner_pdt_00 = torch.einsum('nc,mc->nm', z, z) / self.temperature
30
      inner_pdt_01 = torch.einsum('nc,mc->nm', z, z_aug) / self.temperature
31
      inner_pdt_10 = torch.einsum("nc,mc->nm", z_aug, z) / self.temperature
      inner_pdt_11 = torch.einsum('nc,mc->nm', z_aug, z_aug) / self.temperature
34
35
      # concatenate blocks
      inner_pdt_0001 = torch.cat([inner_pdt_00, inner_pdt_01], dim=1)
36
      inner_pdt_1011 = torch.cat([inner_pdt_10, inner_pdt_11], dim=1)
37
      inner_pdt_mtx = torch.cat([inner_pdt_0001, inner_pdt_1011], dim=0)
38
39
      max_inner_pdt, _ = torch.max(inner_pdt_mtx, dim=1, keepdim=True)
40
41
      inner_pdt_mtx = inner_pdt_mtx - max_inner_pdt.detach() # for numerical stability
42
43
      # compute negative log-likelihoods
      nll_mtx = torch.exp(inner_pdt_mtx)
44
      # mask out self contrast
4.
      diag_mask = torch.ones_like(inner_pdt_mtx, device=z.device, dtype=torch.bool).
46
      fill_diagonal_(0)
47
      nll_mtx = nll_mtx * diag_mask
      nll_mtx /= torch.sum(nll_mtx, dim=1, keepdim=True)
48
      nll_mtx[nll_mtx != 0] = - torch.log(nll_mtx[nll_mtx != 0])
49
50
51
      # mask out contributions from samples not from same class as i
      mask_label = torch.unsqueeze(labels, dim=-1)
52
53
      eq_mask = torch.eq(mask_label, torch.t(mask_label))
54
      eq_mask = torch.tile(eq_mask, (2, 2))
55
      similarity_scores = nll_mtx * eq_mask
56
      # compute the loss -by averaging over multiple positives
57
      loss = similarity_scores.sum(dim=1) / (eq_mask.sum(dim=1) - 1)
58
59
      if self.reduction == 'mean':
        loss = torch.mean(loss)
60
      return loss
61
```

```
1 class PUConLoss(nn.Module):
2 """
3 Positive Unlabeled Contrastive Loss
4 """
5
6 def __init__(self, temperature: float = 0.5):
7 super(PUConLoss, self).__init__()
8 # per sample unsup and sup loss : since reduction is None
9 self.sscl = SelfSupConLoss(temperature=temperature, reduction='none')
10 self.scl = SupConLoss(temperature=temperature, reduction='none')
```

```
11
    def forward(self,
   z: torch.Tensor,
13
   z_aug: torch.Tensor,
14
   labels: torch.Tensor,
15
   *kwargs) -> torch.Tensor:
16
      ....
17
18
          @param z: Anchor
          @param z_aug: Mirror
19
          Oparam labels: annotations
20
21
          ......
      # get per sample sup and unsup loss
      sup_loss = self.scl(z=z, z_aug=z_aug, labels=labels)
23
      unsup_loss = self.sscl(z=z, z_aug=z_aug)
25
26
      # label for M-viewed batch with M=2
      labels = labels.repeat(2).to(z.device)
27
29
      # get the indices of P and U samples in the multi-viewed batch
      p_ix = torch.where(labels == 1)[0]
30
31
      u_ix = torch.where(labels == 0)[0]
30
      # if no positive labeled it is simply SelfSupConLoss
33
      num\_labeled = len(p\_ix)
34
35
      if num_labeled == 0:
        return torch.mean(unsup_loss)
36
37
38
      # compute expected similarity
      # _____
39
40
      risk_p = sup_loss[p_ix]
      risk_u = unsup_loss[u_ix]
41
42
43
      loss = torch.cat([risk_p, risk_u], dim=0)
44
      return torch.mean(loss)
```

```
def puPL(x_PU, y_PU, num_clusters=2):
  .....
  puPL: Positive Unlabeled Pseudo Labeling
  .....
      p_ix = y_PU==1
      u_ix = y_PU == 0
      x_P = x_PU[p_ix]
      x_U = x_PU[u_ix]
      ## Initialize Cluster Centers ##
10
      # Compute the mean of x_P as the first centroid
      centroid_P = np.mean(x_P, axis=0)
      # Next, use K-means++ to choose the second center from x_U
      kmeans_pp = KMeans(n_clusters=1, init=np.array([centroid_2]))
14
15
      kmeans_pp.fit(x_U)
      centroid_N = kmeans_pp.cluster_centers_[0]
16
      # Initialize the centroids with the computed values
17
18
      centroids = np.array([centroid_N, centroid_P])
19
      ## Perform K-means iterations ##
20
      kmeans = KMeans(n_clusters=num_clusters, init=centroids)
      kmeans.fit(np.concatenate((x_U, x_P), axis=0))
22
23
      labels = kmeans.labels_
24
      data = np.concatenate((x_U, x_P), axis=0)
25
26
      return labels, data
```