# Adaptive Inference: Theoretical Limits and Unexplored Opportunities

Soheil Hor, Ying Qian, Mert Pilanci, Amin Arbabian Department of Electrical Engineering Stanford University Stanford, CA 94305 {soheilh,giany11,pilanci,arbabian}@stanford.edu

# Abstract

This paper introduces the first theoretical framework for quantifying the efficiency and performance gain opportunity size of adaptive inference algorithms. We provide new approximate and exact bounds for the achievable efficiency and performance gains, supported by empirical evidence demonstrating the potential for 10-100x efficiency improvements in both Computer Vision and Natural Language Processing tasks without incurring any performance penalties. Additionally, we offer insights on improving achievable efficiency gains through the optimal selection and design of adaptive inference state spaces.

# 1 Introduction

In recent years, neural networks have achieved human-level performance across various domains, ranging from image classification using vision transformers to intricate natural language processing tasks handled by Large Language Models. However, this notable improvement in performance comes with the caveat of training progressively larger models. The current high-performing vision transformers and large language models can only be effectively deployed on large cloud data-centers, leading to significant economical costs and environmental implications in terms of carbon footprint and energy consumption Anthony et al. (2020); McDonald et al. (2022); Desislavov et al. (2023).

As 80-90% of the current cloud workload constitutes of inference tasks McDonald et al. (2022); Freund (2019), and this percentage is projected to increase further as models achieve peak performance and maturity, the demand for efficient inference has transitioned from a mere consideration to an immediate necessity Samsi et al. (2023); Desislavov et al. (2023). This urgency is particularly heightened in non-cloud (edge) applications, where there is a demand for low latency execution of models on devices with limited memory, compute, and power resourcesXu et al. (2018); Li et al. (2019); Daghero et al. (2021).

The advent of network compression techniques, such as pruning and quantization Han et al. (2023), marked a significant stride in efficient inference. The initial achievements in this area paved the way for subsequent developments such as resource-aware neural architecture search, model distillation, and low-rank decomposition techniques, all aimed at enhancing the performance and efficiency of neural networks, either during training or as post-processing steps Xu & McAuley (2023); Li et al. (2023b). However, such efficiency advancements have reached a plateau, necessitating fundamentally new techniques that extend beyond the design space of conventional offline neural network optimization methods.

One such technique is adaptive inference, founded on the intuition that accurate inference for different instances naturally varies in difficulty. For simpler instances, a smaller neural network might perform as accurately as a larger one. Hence, an adaptive neural network (or an adaptive ensemble of networks)

capable of dynamically adjusting its size based on the difficulty of the input instance can prove to be more efficient and, in some cases, even more accurate than an equivalent "static" model.

Adaptive inference methods, as commonly explored in the literature, make use of networks with dynamically tunable size and complexity Han et al. (2021). Such networks are often adapted through techniques such as early exiting Laskaridis et al. (2021); Ilhan et al. (2023); Yang et al. (2020) or through adaptive selection and mixture of experts Meng et al. (2020); Li et al. (2023a); Jawahar & Mukherjee (2023); Chen et al. (2023). One illustrative examples in context of Computer Vision (CV) is AR-Net Meng et al. (2020), which showcases the use of a simple policy network during the inference phase to adaptively select between pre-trained classifiers with varying sizes and resolutions, achieving efficient video-based activity classification. Another example in context of Natural Language Processing (NLP) is a study by Rotem et al. (2023) comparing the performance and efficiency of both multi-model and early exiting approaches on large language models like BERT.

The relatively restricted adoption and application of adaptive inference comparing to static neural network compression methods can be attributed to the ad-hoc nature of existing methods, lacking a comprehensive framework for designing adaptive inference data pipelines or gaining insight into the potential and limitations of adaptive inference in specific tasks and applications.

This paper is the first to establish a theoretical foundation for analyzing adaptive inference methods and quantifying achievable efficiency and performance gains for general inference tasks. The proposed framework aims to bridge the gap between current ad-hoc methods and a more systematic approach to understanding and leveraging adaptive inference.

Our contributions encompass:

- A novel theoretical framework for the analysis of adaptive inference systems, achieved through the definition of conceptual adaptive Oracles.
- Introduction of both approximate and exact bounds on the performance and efficiency gains achievable by an adaptive agent. This marks the inception of new quantitative measures for adaptation potential.
- Empirical findings showcasing adaptation potential and limits of models, demonstrated in the realms of both Computer Vision (Image Classification) and Natural Language Processing (Natural Language Inference).
- Design considerations and recommendations for maximizing efficiency and performance gain potential of neural networks.
- Ground truth "adaptation labels" for optimal adaptive inference, presented for two datasets and four neural networks in the context of image classification on ImageNet and Common-Sense NLI on HellaSwag.

# 2 A General Framework for Adaptive Inference

As previously discussed, adaptive inference serves as a broad term applicable to a diverse range of systems, applications, and methodologies. Nevertheless, the majority of adaptive systems can be effectively abstracted at the highest level as a state machine. This abstraction enables the separation of considerations and constraints imposed by the "adaptation state space" of a system from the performance of a specific "agent" responsible for guiding the system transitions between states.

In this section, we begin by defining an adaptation state space within the context of a classification task. Subsequently, we present precise definitions and equations that explore the theoretical limits of performance and efficiency achievable by adaptive inference agents. This is achieved through the analysis and definition of ideal "Adaptive Oracle"s.

## 2.1 Adaptation State Space for Classification

In classification-based adaptive inference, we often see the adaptation state space defined either using an ensemble of backbone classifiers (like in AR-Net Meng et al. (2020), switching between different classifiers from EfficientNet family) or a single classifier with adaptable complexity (for instance, RA-Net Yang et al. (2020) allowing different setups within a single backbone network).

For simplicity, we conceptualize both scenarios by representing them as a discrete set of N backbone classifiers applied to a dataset X. These classifiers constitute a state space, defined as:

$$\{S_i\} \text{ for } i \in \{1, 2, 3, ..., N\}.$$
(1)

Suppose further that these classifiers are ranked based on the amount of resources they consume in an increasing order. In other words, let the set  $\{R_i\}$  represent the resource consumption of each classifier in  $\{S_i\}$ , then:

$$R_1 \le R_2 \le \dots \le R_N. \tag{2}$$

Then, let the set  $\{A_i\}$  represent the test accuracies of each classifier within the set  $\{S_i\}$ . Hence, for each classifier or state  $S_i$ , there exists a corresponding pair  $(R_i, A_i)$ , representing both the resource consumption and accuracy of that specific classifier. In practical systems, larger (and more resource-intensive) models are typically employed only if they deliver better or equal performance compared to smaller models. Consequently, we assume that the model accuracies follow an increasing order

$$A_1 \le A_2 \le \dots \le A_N. \tag{3}$$

Given the definition of the adaptation state space, an adaptive agent aims to identify an optimal strategy that maximizes performance (A) and minimizes resource consumption (R) by selecting the optimal state (S) for a given input x.

We establish the performance and efficiency bounds attainable by any adaptive agent through the concept of an "Adaptive Oracle," as defined in the subsequent section.

#### 2.2 Ideal Adaptive Agents: Adaptive Oracles

An adaptive Oracle is characterized as an agent possessing simultaneous knowledge of both resource consumption (R) and per-instance accuracy (correctness) across all models for each instance x. Consequently, it can select the model with the least resource consumption while still achieving the highest possible accuracy (allowed by the adaptation state space) for every classified instance.

It's important to clarify that, in this definition, the adaptive Oracle is not assumed to have any knowledge beyond what is provided within the defined adaptation space (such as the ground truth label for each instance). Consequently, it cannot in general ensure correct predictions (or 100% accuracy) for every instance. This stands in contrast to the more commonly used "label Oracle"s found in the literature.

As a conceptual example, consider a 2-state adaptation problem with two backbone classifiers of different sizes:

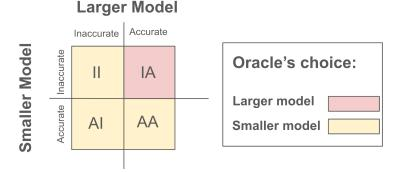


Figure 1: Confusion matrix for a conceptual 2-state classification task. Resource consumption of the Adaptive Oracle is only a function of the P(IA)

Consider a larger classifier characterized by  $S_L = (R_L, A_L)$  and a smaller model characterized by  $S_s = (R_s, A_s)$ . In Figure 1, there are only four cases to be considered based on the per-instance accuracy of each classifier. Given that opting for more resources (selecting a larger model) is justified only if it leads to a better relative accuracy, it can be argued that an adaptive Oracle would choose the larger model for a specific instance only when the smaller model is inaccurate, i.e., incorrect, while the larger model is accurate, i.e., correct, (as depicted in the IA case in Figure 1).

#### 2.2.1 General formulation

Building upon the insights from this straightforward 2-state scenario, we present the following general definition for an adaptive Oracle:

**Definition 2.1.** Given a state space  $\{S_i\}$ , its corresponding  $\{R_i\}$  and  $\{A_i\}$ , and a dataset X, the adaptive Oracle is defined as an adaptive agent that implements the following strategy:

$$R_{oracle}(x) = \begin{cases} \min_i(R_i) & s.t. \ Y_i(x) = Y_{GT}(x) \\ R_1 & O.W. \end{cases}$$

$$\tag{4}$$

for all  $x \in X$ ,

Where  $Y_i(x)$  is the predicted label from model *i* on instance *x*, and  $Y_{GT}(x)$  is the ground truth label of instance *x*. The expected resource consumption and accuracy achieved by such an Oracle are  $R_{oracle}$  and  $A_{oracle}$  calculated as<sup>1</sup>:

$$R_{oracle} = R_1(1 - P(e_1) + P(e_N)) + \sum_{i=2}^{N} R_i [P(e_{i-1}) - P(e_i)],$$
  
$$A_{oracle} = 1 - P(e_N),$$
 (5)

In which  $P(e_i)$  is the probability of event  $e_i$  defined as:

$$P_i = \{Y_1 \neq Y_{GT} \cap Y_2 \neq Y_{GT} \cap \cdots Y_{i-1} \neq Y_{GT} \cap Y_i \neq Y_{GT}\}$$

This can be interpreted as the event in which the *i* smallest models fail to classify an instance correctly. To get a better intuition on the equations above one can use the Bayes rule, and the fact that  $A_i = 1 - P(Y_i \neq Y_{GT})$ , to write each  $P(e_i)$  as:

$$P(e_i) = \begin{cases} \alpha_i (1 - A_i), & i > 1\\ (1 - A_1) & i = 1 \end{cases}$$
(6)

In which  $\alpha_i$  is defined for i > 1 and can be written as:

$$\alpha_i = P(Y_1 \neq Y_{GT} \cap Y_2 \neq Y_{GT} \cap \cdots Y_{i-1} \neq Y_{GT} | Y_i \neq Y_{GT}).$$

Intuitively, larger  $\alpha_i$  values (approaching 1) indicate states where the errors of larger models are inherently challenging to resolve using any of the smaller models. Conversely, a smaller  $\alpha_i$  represents the scenario in which an ensemble of smaller models are capable of resolving some or all of the classification errors of a larger model.

Using this definition Equation (5) can be reformulated as:

$$R_{oracle} = R_1 + (R_2 - R_1)(1 - A_1) + \sum_{i=3}^{N} [\alpha_{i-1}(R_i - R_{i-1})(1 - A_{i-1})] - \alpha_N(R_N - R_1)(1 - A_N)$$
  

$$A_{oracle} = 1 - \alpha_N [1 - A_N], \qquad (7)$$

The resource consumption and accuracy of an adaptive Oracle calculated using this equation can serve as an upper bound on the performance and efficiency achievable by any adaptive agent applied on the same adaptation state space. Calculating this upper bound however relies on knowledge about the backbone state space, characterized by  $R_i$ 's and  $A_i$ 's, along with the hidden term  $\alpha_i$ .

For pre-trained off-the-shelf backbone models,  $R_i$  and  $A_i$  values are typically readily available since they can be calculated separately for each classifier.

<sup>&</sup>lt;sup>1</sup>For a detailed proof of each equation please see the Appendix

On the other hand,  $\alpha_i$  captures the cross-dependencies among the entire set of backbone models, a detail often not reported for static off-the-shelf models. Obtaining an empirical estimate of  $\alpha_i$  while not impossible, necessitates access to both a representative validation set and a comprehensive set of candidate backbone models. This poses a challenge, especially when constructing an adaptive inference pipeline from scratch or when the backbone models undergo frequent retraining to uphold performance amidst real-world data distribution shifts.

Fortunately, for classifiers with similar structure that are trained using the same training set, variations of  $\alpha_i$ s between states can be relatively small (as shown in Figure 2). This allows for calculation of an approximate performance and efficiency bound for adaptive Oracles without the need for calculating  $\alpha_i$ s for the entire adaptation space. This is the motivation for the constant- $\alpha$  formulas investigated in the next section.

#### **2.2.2** Constant- $\alpha$ Approximation

As previously discussed,  $\alpha_i$  serves as a measure of the probability that a large model making a classification error leads to errors in all of the smaller models.

Intuitively, if the classifiers forming the adaptation state space were statistically independent, one would expect  $\alpha_i$  to quickly approach 0 as the number of states increases. This is because as the index *i* (and subsequently number of states included in calculation of  $\alpha_i$ ) increases, it becomes increasingly more likely that at least one of the smaller models predicts a label correctly by chance.

However, the expected decrease in the rate of  $\alpha_i$  is less pronounced when models forming the state space are not completely independent. In such cases, larger models are anticipated to correctly classify most, if not all, of the samples that are correctly classified by the smaller models. This tendency is commonly observed in backbone classifier families with similar network structures, as demonstrated in Figure 2.

Building on this intuition, one straightforward approach is to assume  $\alpha_i$  to be constant and independent of the state index ( $\alpha_i = \alpha$ ). In this scenario, Equation (7) can be modified as:

$$R_{oracle} = R_1 + (R_2 - R_1)(1 - A_1) + \alpha \left[ \sum_{i=3}^{N} [(R_i - R_{i-1})(1 - A_{i-1})] - (R_N - R_1)(1 - A_N) \right] A_{oracle} = 1 - \alpha [1 - A_N].$$
(8)

This equation reveals that under the constant- $\alpha$  assumption, the relationship between  $R_{oracle}$  and  $A_{oracle}$  is a line connecting a very optimistic operating point with  $A_{oracle} = 1$  and  $R_{oracle} = R_1 + (R_2 - R_1)(1 - A_1)$  (associated with  $\alpha = 0$ ) to a more realistic "conservative" bound with an accuracy of  $A_{oracle} = A_N$  corresponding to  $\alpha = 1$ .

For  $\alpha = 1$  we have:

$$R_{oracle} = R_1 + \sum_{i=2}^{N} (R_i - R_1)(A_i - A_{i-1}),$$
  

$$A_{oracle} = A_N.$$
(9)

This equation serves as a conservative estimate for the performance and efficiency gains achievable by an adaptive agent, requiring only knowledge about the  $R_i$  and  $A_i$  values for each state that are typically readily available for common well-known classifiers.

			Baseline State Space			Conservative Bound ( $\alpha = 1$ )		Optimistic Bound $(\alpha = \alpha_{min})$						
		Performance	Efficiency		Efficiency Gain			α	Performance Gain		Efficiency Gain			
			Baseline	Ba	seline		Opportunity		Estimate	Opportunity Opportuni		pportunity		
Context	Edge/Cloud	Model Family	$A_N$	R <sub>1</sub> (GFLOPs)	R <sub>N</sub> (GFLOPs)	R <sub>oracle</sub> (GFLOPs)	$\Delta R$ (GFLOPs)	$R_{ratio}$	$\alpha_{min}$	$A_{oracle}$	$\Delta A$	R <sub>oracle</sub> (GFLOPs)	$\Delta R$ (GFLOPs)	$R_{ratio}$
CV (ImageNet)	Edge	EfficientNet	83.95%	0.39	37.75	0.60	37.15	63.43x	0.58	90.67%	+6.72%	0.54	37.21	70.26x
	Cloud	ViT	88.60%	4.41	1,016.72	23.21	993.51	43.80x	0.52	94.00%	+5.66%	15.56	1,001.16	65.33x
(imagervet)	All	SOTA	90.88%	0.04	2,586.00	21.24	2,564.76	121.77x		-				
NLP (HellaSwag)	Edge	Pythia	67.08%	78.96	2,910.00	304.42	2,605.58	9.56x	0.88	71.13%	+4.05%	286.14	2,623.86	10.17x
	Cloud	Llama-2	83.79%	1,670.00	17,570.00	2,423.36	15,146.64	7.25x	0.90	85.43%	+1.64%	2,385.65	15,184.35	7.36x
	All	SOTA	90.96%	1.90	1,352,640.00	16,694.40	1,335,945.62	81.02x				-		

Table 1: Estimated Adaptation Opportunity Bounds

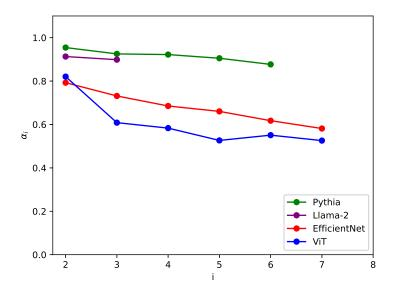


Figure 2: Empirical Measurements of  $\alpha_i$  for different tasks and models.  $\alpha_i$  remains relatively constant for models with similar architecture.

# 3 Experiments

In the preceding section, we introduced both exact and approximate bounds aimed at evaluating the achievable efficiency and performance gains of an adaptive agent. This section delves into the practical applications of these bounds on real-world off-the-shelf neural networks.

Our exploration of adaptation spaces focuses on two distinct inference tasks: image classification on ImageNet Russakovsky et al. (2015) and Natural Language Inference on HellaSwag Zellers et al. (2019). For each of these tasks, we assessed models tailored for efficiency-critical applications (e.g., image classification at the edge using Efficient-Net) as well as performance-critical applications (e.g., state-of-the-art Llama-2 LLM models deployed on the cloud). Within each state space formed by these models, we present the maximum accuracy achievable by an adaptive agent ( $A_{oracle}$ ) along with the minimum resource consumption required to attain such accuracy ( $R_{oracle}$ ).

The estimated  $R_{oracle}$  is then employed to derive two quantitative measures of efficiency gain:  $\Delta R = R_N - R_{oracle}$  and  $R_{ratio} = R_N/R_{oracle}$ , and  $(\Delta A = A_{oracle} - A_N)$  as a measure of performance gain as detailed in Table 1.

## 3.1 Image Classification Benchmark: ImageNet

ImageNet stands out as one of the most renowned and demanding datasets for image classification, featuring high-resolution images spanning 1000 classes of diverse objects. Off-the-shelf classifiers trained on ImageNet range from compact and efficient models tailored for resource-limited at-the-edge inference (such as Efficient-Net Tan & Le (2019)) to high-performance models typically deployed on the cloud e.g., Vision Transformers Dosovitskiy et al. (2020)).

In Figure 3(a), we present the Performance (Accuracy) versus Resource Consumption (GFLOPs) profiles for two of the prominent pre-trained classifiers on ImageNet, encompassing a broad spectrum of resource requirements and performance capabilities. Additionally, we have calculated the GFLOPs versus accuracy envelope of the state-of-the-art on ImageNet, serving as a proxy for the global adaptation potential of ImageNet (datapoints sourced from the papers with code leaderboard Paperswithcode (2024)).

Utilizing Equation (9), in conjunction with GFLOPs and accuracy metrics reported in literature for each model, we derived a conservative estimate of the achievable adaptation bounds for each model, as illustrated in Figure 3(a) and summarized in Table 1.

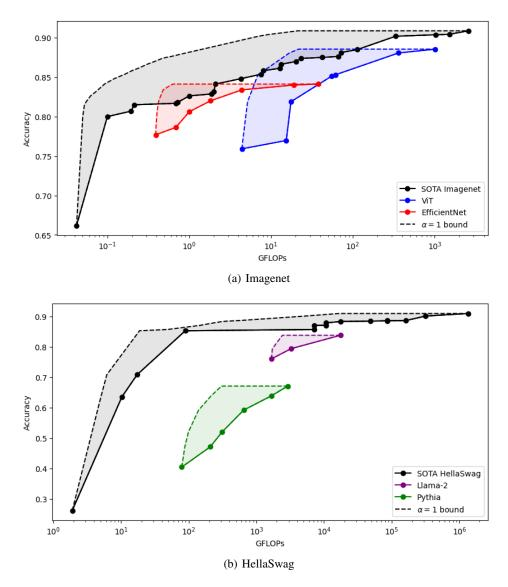


Figure 3: Benchmarks and corresponding  $\alpha = 1$  bounds. The shaded area shows the space of operation points achievable using adaptive inference techniques. The state of the art (SOTA) baseline is used as a proxy for the inherent efficiency versus performance trade-off of each task.

For ImageNet models with a large number of states (e.g., EfficientNet, ViT), even the conservative assumption of  $\alpha = 1$  suggest a substantial efficiency improvement potential, in orders of 43-63x. Moreover, the analysis indicates potential for efficiency gains exceeding 121x using the entire state-of-the-art envelope of ImageNet.

### 3.2 Natural Language Inference Benchmark: HellaSwag

HellaSwag serves as a widely adopted benchmark in the domain of Commonsense Natural Language Inference. Comprising over 10,000 sets of sentences, each with four potential endings, this dataset tasks language models with selecting the most probable conclusion for a given sentence. The dataset is crafted specifically to necessitate commonsense reasoning based on contextual cues in addition to the words within a sentence.

For this particular task, we chose a large language model (Llama-2 Touvron et al. (2023)), typically deployed on cloud infrastructure, alongside a more compact language model (Pythia Biderman et al. (2023)), crafted for deployment on resource-limited systems. Additionally, we incorporated the

GFLOPs vs Accuracy envelope for state-of-the-art models from the HuggingFace LLM leaderboard Hugginface (2024); Gao et al. (2023) as a representation of the overarching Resource Consumption vs Accuracy trade-offs associated with HellaSwag. The inference cost of each model (measured in GFLOPs) was computed assuming a batch size of 1 and a maximum sequence length of 128, utilizing Ye (2024) for calculations.

As depicted in Figure 3(b) and detailed in Table 1, state-of-the-art language models show great potential for substantial efficiency improvements through adaptive inference. Specifically, the smaller language model (Pythia) boasts a conservative bound of over 9x in achievable adaptation efficiency gains. Conversely, the larger language model demonstrates the potential for efficiency gains exceeding 7x, a noteworthy accomplishment given the considerable size and scale of such models, resulting in a relative resource consumption reduction of more than 15 TFLOPs. Notably, these accomplishments are surpassed only by the global adaptation potential of the state-of-the-art models on HellaSwag, indicating over 81x potential improvements in efficiency without sacrificing performance.

#### 3.3 Empirical (Exact) Adaptation Bounds

The  $\alpha = 1$  bounds discussed in the preceding section serve as a conservative estimate on the adaptation potential of various models and datasets. More accurate estimates of the efficiency and performance achievable by an adaptive agent can be obtained by considering the hidden dependencies between models ( $\alpha_i$ s) within a specific adaptation state space.

Figure 2 presents the experimentally determined  $\alpha_i$  values for four state spaces highlighted in the earlier sections showing that  $\alpha_i$  values are relatively constant for models with similar structures and training. This observation motivates obtaining a more accurate estimate of  $\alpha$  using the constant- $\alpha$  equations provided in previous sections (Equation (8)).

Table 1 showcases the minimum  $\alpha$  values measured for each of the four classifiers and their corresponding efficiency and performance gain opportunity bounds. It's crucial to highlight that, unlike the  $\alpha = 1$  bounds, which assumed that no accuracy gain are achievable through adaptation,  $constant - \alpha$  estimates can be employed to calculate both efficiency and performance gains. For instance, within the EfficientNet family of classifiers, usin  $\alpha = \alpha_{min}$  to get an optimistic estimate on the performance of an adaptive agent results in an estimated accuracy of 90.67%—over 6.72% more accurate comparing to the largest model in the state space.

The reported resource consumption values represent the minimum resources required to achieve the performance bounds, indicating that simultaneous improvements in efficiency and performance are attainable for all models based on the  $\alpha$  values. For example, the EfficientNet and ViT families (with smaller  $\alpha$  values) can achieve accuracy gains of over 5 - 6% while realizing efficiency gains of over 70x and 65x, respectively. On the other hand, tasks related to the HellaSwag dataset exhibit larger  $\alpha$  values, resulting in relatively smaller accuracy gains (4.05% and 1.64% for Pythia and LLama-2, respectively) but still showcasing efficiency gains of over 7-10x for both studied language models.

Figure 4 illustrates the comparison between the approximate bounds and empirical measurements of an ideal Oracle's efficiency and performance across the adaptation space. The visualization highlights that the proposed conservative and optimistic estimates can serve as accurate bounds on the actual operating points achievable by an adaptive Oracle (Opportunity Space), particularly for classifiers with larger  $\alpha$  values.

# 4 State Space Design Considerations

In the preceding section, we established the utility of Equation (9) as a measure of adaptation potential for off-the-shelf state spaces. In this section, we aim to provide intuitions and design guidelines for enhancing the adaptation potential of a given adaptation state space.

#### 4.1 Effect of State Dynamic Range

Equation (9) reveals a fundamental observation:  $R_{oracle}$  is always bounded below by  $R_1$ , while  $A_{oracle}$  is directly tied to  $A_N$ . Consequently, careful selection of the smallest and largest models in the adaptation space, defining the *state dynamic range*, is of great importance. Utilizing Equation (10) as a simplified form of Equation (9) for 2 states underscores that adapting with state spaces featuring

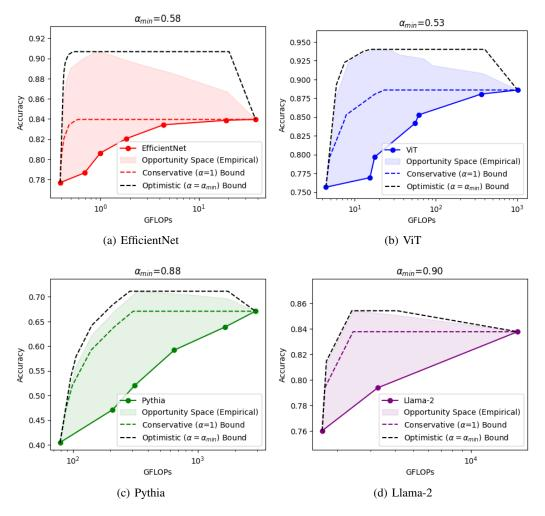


Figure 4: Proposed  $constant - \alpha$  bounds versus adaptation gain opportunity space empirically measured for an adaptive Oracle. The shaded area shows the space of operation points potentially achievable by an adaptive inference algorithm.

a broader dynamic range incurs higher efficiency costs but yields more substantial performance benefits.

$$A_{oracle} = A_N, R_{oracle} = R_1 + (A_N - A_1)(R_N - R_1).$$
(10)

## 4.1.1 Maximizing Efficiency: Optimum S<sub>1</sub>

Given the equation above, the instinctive choice might be to optimize  $S_1$  for maximum efficiency (rather than necessarily performance). However, there exists a minimum accuracy threshold for even the smallest state. A practical method to evaluate whether the accuracy of the smallest state justifies its resource consumption is to confirm that the corresponding  $R_{oracle}$  is lower than a scenario in which the smallest state provides a random guess on the target class without consuming any resources. Guided by this insight, a design criterion for the resource consumption of the smallest state  $(R_1)$  can be expressed as :

$$R_1 < \frac{A_1 - \frac{1}{C}}{(1 - A_N + A_1)} R_N \tag{11}$$

In which C is is number of classes in the classification task.

#### 4.1.2 Maximizing Performance: Optimum S<sub>N</sub>

Unlike  $S_1$ , the accuracy of the Oracle directly hinges on the accuracy of the most accurate state  $(S_N)$ . Hence, it is logical to craft the largest model in the adaptation space for performance, prioritizing it over efficiency.

As demonstrated in Section 3, attaining higher accuracy for most real-world models often incurs an exponential increase in resource consumption costs. Drawing from Equation (10), the efficiency of the Oracle can exhibit a strong correlation with  $R_N$ , particularly in state spaces with a larger dynamic range. This implies that the Oracle's resource consumption also grows exponentially relative to its performance. In the subsequent section, we illustrate that increasing the number of intermediate states (increasing state granularity) can alleviate this issue, particularly in scenarios where  $R_N$  is exceptionally large.

### 4.2 Effect of State Space Size and Granularity

Through a simple rearrangement of terms, Equation (9) can be expressed as:

$$R_{oracle} = R_1 + (A_N - A_1)(R_N - R_1) - \sum_{i=2}^{N} (A_i - A_{i-1})(R_N - R_i)$$
(12)

The first two terms in this equation represent  $R_{oracle}$  calculated using the state dynamic range. However, the third term  $\sum_{i=2}^{N} (A_i - A_{i-1})(R_N - R_i)$  is a positive sum that reduces  $R_{oracle}$  as each additional state is added, constantly improving the efficiency of the Oracle.

For real-world adaptive systems, expanding the number of states often accompanies increased complexity. Therefore, it is crucial to discern the minimum number of states that result in a sufficient adaptation gain. The following section provides an example demonstrating how Equation (12) can be applied to select a small but effective adaptation space.

#### 4.2.1 Optimum Choice of States

Upon revisiting Equation (12), it becomes evident that the efficiency gain resulting from iteratively growing a state space depends solely on the resource consumption of each state  $(R_i)$  at each step and its accuracy relative to the most similar states existing in the state space from the previous steps  $(A_i - A_{i-1})$ . Therefore, the utility of each state for all state space sizes can be calculated in polynomial time. Figure 5 illustrates the results obtained using such an algorithm to determine the optimal adaptation spaces of various sizes on the ImageNet SOTA.

Figure 5 is evidence that through an optimal design of the state space, a remarkably high adaptation potential can be achieved even within relatively small state spaces. The corresponding efficiency gains from optimally expanding the adaptation state space are highlighted in Figure 6. Notably, for ImageNet SOTA, it is possible to realize over a 100x efficiency gain (equivalent to 90% of the efficiency gain of the largest discrete state space) using only 7 states, and efficiency gains of over 80x using only 4 states.

#### 4.2.2 Optimum Number of States

The efficiency gain potential figures presented in the preceding sections imply that expanding the state space size exhibits diminishing returns in terms of efficiency gains. Nevertheless, given that Oracles with larger state spaces consistently outperform those with smaller state spaces, considering the concept of an Oracle with access to an infinite number of states  $(N \to \infty \text{ forming a continuous state space})$  becomes valuable in theoretically quantifying the achievable efficiency gains for a specific dataset or benchmark.

Let  $R_h = \lim_{N\to\infty} R_N$  and  $A_h$  be defined as accuracy of the largest state in the continuous adaptation space. The continuous reformulation of Equation (12) can be then derived as:

$$R_{oracle} = R_1 + A_h (R_h - R_1) - \int_{R_1}^{R_h} A(R) \, dR, \tag{13}$$

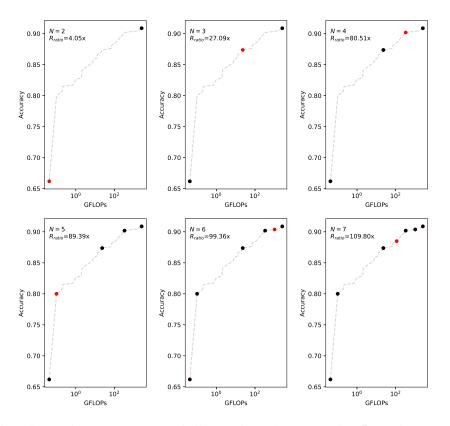


Figure 5: Optimum discrete state spaces of different size and corresponding  $R_{ratio}$  for the ImageNet SOTA. The red dot shows the state with the most utility relative to the immediately smaller state space.

where A(R) represents the curve depicting the relationship between accuracy and resource consumption in the continuous state space.

As an example, we utilized a continuous piece-wise linear approximation of the SOTA adaptation spaces for ImageNet and HellaSwag to estimate the  $\alpha = 1$  bound for continuous adaptation. As presented in Table 2, the gains achievable through continuous adaptation (160.94x and 122.18x for ImageNet and HellaSwag, respectively) significantly exceed the corresponding figures reported in Table 1 for a discrete adaptation space (121.77x and 81.02x respectively).

Table 2: Conservative ( $\alpha = 1$ ) bounds for efficiency gain achievable for each dataset assuming a continuous adaptation state space

Dataset	$A_{oracle}$	$R_{oracle}$ (GFLOPs)	$\Delta R$ (GFLOPs)	$R_{ratio}$
ImageNet	90.88%	16.07	2,569.93	160.94x
HellaSwag	90.96%	11,070.49	1,341,569.52	122.18x

# 5 Limitations and Future Work

The presented work has certain limitations, which will be explored in future research. This includes extending the proposed framework to tasks beyond classification, such as regression, and exploring more advanced models for  $\alpha_i$  (e.g., linear instead of constant- $\alpha$ ) to provide tighter bounds on adaptation potential.

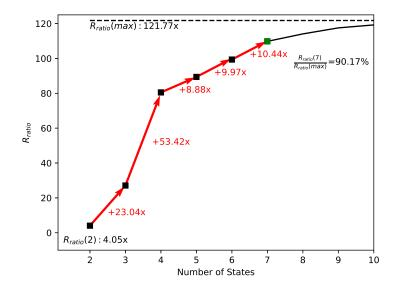


Figure 6: Efficiency gains achievable for discrete state spaces of different sizes. For the ImageNet SOTA it is possible to achieve 90% of the maximum efficiency gain (over 100x  $R_{ratio}$ ) utilizing only 7 states.

# 6 Conclusion

In this work we introduced a novel theoretical framework, quantifying the efficiency and performance gains achievable by adaptive inference methods.

Empirical results demonstrated a substantial efficiency gain opportunity, ranging from 40-70x for models like EfficientNet and ViT (ImageNet), and exceeding 7x (equivalent to a relative computation saving of over 15 TFLOPs) for large language models such as Llama-2. Theoretical estimates for datasets like ImageNet (CV) and HellaSwag (NLP) suggest the potential for achieving over 80-120x efficiency gain using adaptive inference techniques.

Furthermore, we provided insights and design considerations for further enhancing the efficiency gain opportunity by carefully designing the adaptation state space. Empirical results highlight that, for ImageNet, efficiency improvements on the order of 100x can be attained with adaptation space sizes of 7 or less. This paper establishes the theoretical foundation for effective, quantifiable, and systematic design of adaptive inference methods.

# References

- Anthony, L. F. W., Kanding, B., and Selvan, R. Carbontracker: Tracking and predicting the carbon footprint of training deep learning models. arXiv preprint arXiv:2007.03051, 2020.
- Biderman, S., Schoelkopf, H., Anthony, Q. G., Bradley, H., O'Brien, K., Hallahan, E., Khan, M. A., Purohit, S., Prashanth, U. S., Raff, E., et al. Pythia: A suite for analyzing large language models across training and scaling. In *International Conference on Machine Learning*, pp. 2397–2430. PMLR, 2023.
- Chen, T., Chen, X., Du, X., Rashwan, A., Yang, F., Chen, H., Wang, Z., and Li, Y. Adamv-moe: Adaptive multi-task vision mixture-of-experts. In *Proceedings of the IEEE/CVF International Conference on Computer Vision*, pp. 17346–17357, 2023.
- Daghero, F., Pagliari, D. J., and Poncino, M. Chapter eight energy-efficient deep learning inference on edge devices. In Kim, S. and Deka, G. C. (eds.), *Hardware Accelerator Systems for Artificial Intelligence and Machine Learning*, volume 122 of *Advances in Computers*, pp. 247–301. Elsevier, 2021. doi: https://doi.org/10.1016/bs.adcom.2020.07.002. URL https://www.sciencedirect. com/science/article/pii/S0065245820300553.
- Desislavov, R., Martínez-Plumed, F., and Hernández-Orallo, J. Trends in ai inference energy consumption: Beyond the performance-vs-parameter laws of deep learning. *Sustainable Computing: Informatics and Systems*, 38:100857, 2023.
- Dosovitskiy, A., Beyer, L., Kolesnikov, A., Weissenborn, D., Zhai, X., Unterthiner, T., Dehghani, M., Minderer, M., Heigold, G., Gelly, S., et al. An image is worth 16x16 words: Transformers for image recognition at scale. arXiv preprint arXiv:2010.11929, 2020.
- Freund, K. Google cloud doubles down on nvidia gpus for inference, 2019. URL https://www.forbes.com/sites/moorinsights/2019/05/09/google-cloud-doubles-down-on-nvidia-gpus-for-inference, 2019.
- Gao, L., Tow, J., Abbasi, B., Biderman, S., Black, S., DiPofi, A., Foster, C., Golding, L., Hsu, J., Le Noac'h, A., Li, H., McDonell, K., Muennighoff, N., Ociepa, C., Phang, J., Reynolds, L., Schoelkopf, H., Skowron, A., Sutawika, L., Tang, E., Thite, A., Wang, B., Wang, K., and Zou, A. A framework for few-shot language model evaluation, 12 2023. URL https://zenodo.org/records/10256836.
- Han, S., Liu, X., Mao, H., Pu, J., Pedram, A., Horowitz, M. A., and Dally, W. J. Retrospective: Eie: Efficient inference engine on sparse and compressed neural network. arXiv preprint arXiv:2306.09552, 2023.
- Han, Y., Huang, G., Song, S., Yang, L., Wang, H., and Wang, Y. Dynamic neural networks: A survey. *IEEE Transactions on Pattern Analysis and Machine Intelligence*, 44(11):7436–7456, 2021.
- Hugginface, 2024. URL https://HuggingFaceH4/open\_llm\_leaderboard. [Accessed 08-01-2024].
- Ilhan, F., Liu, L., Chow, K.-H., Wei, W., Wu, Y., Lee, M., Kompella, R., Latapie, H., and Liu, G. Eenet: Learning to early exit for adaptive inference. *arXiv preprint arXiv:2301.07099*, 2023.
- Jawahar, G. and Mukherjee, S. S. e. a. Automoe: Heterogeneous mixture-of-experts with adaptive computation for efficient neural machine translation. In *ACL 2023*, June 2023.
- Laskaridis, S., Kouris, A., and Lane, N. D. Adaptive inference through early-exit networks: Design, challenges and directions. In *Proceedings of the 5th International Workshop on Embedded and Mobile Deep Learning*, pp. 1–6, 2021.
- Li, E., Zeng, L., Zhou, Z., and Chen, X. Edge ai: On-demand accelerating deep neural network inference via edge computing. *IEEE Transactions on Wireless Communications*, 19(1):447–457, 2019.
- Li, J., Su, Q., Yang, Y., Jiang, Y., Wang, C., and Xu, H. Adaptive gating in mixture-of-experts based language models. *arXiv preprint arXiv:2310.07188*, 2023a.

- Li, Z., Li, H., and Meng, L. Model compression for deep neural networks: A survey. *Computers*, 12 (3):60, 2023b.
- McDonald, J., Li, B., Frey, N., Tiwari, D., Gadepally, V., and Samsi, S. Great power, great responsibility: Recommendations for reducing energy for training language models. *arXiv preprint arXiv:2205.09646*, 2022.
- Meng, Y., Lin, C.-C., Panda, R., Sattigeri, P., Karlinsky, L., Oliva, A., Saenko, K., and Feris, R. Ar-net: Adaptive frame resolution for efficient action recognition. In *Computer Vision–ECCV* 2020: 16th European Conference, Glasgow, UK, August 23–28, 2020, Proceedings, Part VII 16, pp. 86–104. Springer, 2020.
- Paperswithcode, 2024. URL https://paperswithcode.com/sota/ image-classification-on-imagenet. [Accessed 6-01-2024].
- Rotem, D., Hassid, M., Mamou, J., and Schwartz, R. Finding the sweet spot: Analysis and improvement of adaptive inference in low resource settings. *arXiv preprint arXiv:2306.02307*, 2023.
- Russakovsky, O., Deng, J., Su, H., Krause, J., Satheesh, S., Ma, S., Huang, Z., Karpathy, A., Khosla, A., Bernstein, M., Berg, A. C., and Fei-Fei, L. ImageNet Large Scale Visual Recognition Challenge. *International Journal of Computer Vision (IJCV)*, 115(3):211–252, 2015. doi: 10.1007/ s11263-015-0816-y.
- Samsi, S., Zhao, D., McDonald, J., Li, B., Michaleas, A., Jones, M., Bergeron, W., Kepner, J., Tiwari, D., and Gadepally, V. From words to watts: Benchmarking the energy costs of large language model inference. In 2023 IEEE High Performance Extreme Computing Conference (HPEC), pp. 1–9. IEEE, 2023.
- Tan, M. and Le, Q. Efficientnet: Rethinking model scaling for convolutional neural networks. In *International conference on machine learning*, pp. 6105–6114. PMLR, 2019.
- Touvron, H., Martin, L., Stone, K., Albert, P., Almahairi, A., Babaei, Y., Bashlykov, N., Batra, S., Bhargava, P., Bhosale, S., et al. Llama 2: Open foundation and fine-tuned chat models. *arXiv* preprint arXiv:2307.09288, 2023.
- Xu, C. and McAuley, J. A survey on model compression and acceleration for pretrained language models. In *Proceedings of the AAAI Conference on Artificial Intelligence*, pp. 10566–10575, 2023.
- Xu, X., Ding, Y., Hu, S. X., Niemier, M., Cong, J., Hu, Y., and Shi, Y. Scaling for edge inference of deep neural networks. *Nature Electronics*, 1(4):216–222, 2018.
- Yang, L., Han, Y., Chen, X., Song, S., Dai, J., and Huang, G. Resolution adaptive networks for efficient inference. In *Proceedings of the IEEE/CVF conference on computer vision and pattern recognition*, pp. 2369–2378, 2020.
- Ye, J. X., 2024. URL https://huggingface.co/spaces/MrYXJ/calculate-model-flops. [Accessed 08-01-2024].
- Zellers, R., Holtzman, A., Bisk, Y., Farhadi, A., and Choi, Y. Hellaswag: Can a machine really finish your sentence? *arXiv preprint arXiv:1905.07830*, 2019.

# **A** Appendix

### A.1 Assumptions

General assumptions (applied to all cases):

- 1. The adaptation state space  $\{S_i\}$  is defined for an ensemble of backbone classifiers.
- 2. The states  $S_i$ 's are ranked in an ascending order based on their resource consumption  $R_i$ .
- 3. Model accuracies are ranked in an non-decreasing sequence, i.e.  $A_i \leq A_j$  if j > i.
- 4. The adaptive Oracle has knowledge of both resource consumption (R) and accuracy (A) across all models for each instance x, but does not have any knowledge beyond what is provided within the defined adaptation space.

Conditional assumptions (applied only to certain situations):

- 1. For Equation (8) and the lower bound Equation (9), assume  $\alpha_i = P(Y_1 \neq Y_{GT} \cap Y_2 \neq Y_{GT} \cap \cdots Y_{i-1} \neq Y_{GT} | Y_i \neq Y_{GT})$  is constant across all *i*'s.
- 2. The constant  $\alpha_i$  assumption applies to all results in section 3 and section 4 as well.

#### A.2 Proofs

1. Proof of the general formula (5):

*Proof.* Intuitively, we can estimate the value of  $R_{oracle}$  using its expected value, which can be written as:

$$R_{oracle} = \sum_{i=1}^{N} R_i P(x_i) + R_1 P(x_f),$$
  

$$A_{oracle} = 1 - P(x_f),$$
(14)

where  $x_1, x_i$ 's, and  $x_f$  are defined as the following events:

$$\begin{aligned} x_1 &:= \{Y_1 = Y_{GT}\}, \\ x_i &:= \{Y_1 \neq Y_{GT} \cap Y_2 \neq Y_{GT} \cap \cdots Y_{i-1} \neq Y_{GT} \cap Y_i = Y_{GT}\}, \\ x_f &:= \{Y_1 \neq Y_{GT} \cap Y_2 \neq Y_{GT} \cap \cdots \cap Y_N \neq Y_{GT}\}. \end{aligned}$$

Then, since  $e_i = \{Y_1 \neq Y_{GT} \cap Y_2 \neq Y_{GT} \cap \cdots Y_{i-1} \neq Y_{GT} \cap Y_i \neq Y_{GT}\}$ , we see that for  $i = 2, 3, \cdots, N-1$ :

$$P(x_i) = P(e_{i-1}) - P(e_i).$$

Moreover, it's easy to see that  $P(x_1) = 1 - P(e_1)$ , and  $P(x_f) = P(e_N)$ . We can then reformulate the expected value formula in terms of  $P(e_i)$ 's to get the general formula:

$$R_{oracle} = \sum_{i=2}^{N} R_i [P(e_{i-1}) - P(e_i)] + R_1 (1 - P(e_1) + P(e_N)),$$
  

$$A_{oracle} = 1 - P(e_N).$$
(15)

2. Calculations for rewriting the general formula in terms of  $\alpha$  (proof of Equation (7)):

Proof. Given the general formula:

$$R_{oracle} = \sum_{i=2}^{N} R_i [P(e_{i-1}) - P(e_i)] + R_1 (1 - P(e_1) + P(e_N)),$$
  

$$A_{oracle} = 1 - P(e_N),$$
(16)

and Equation (6), we can do the following calculations:

$$\begin{split} R_{oracle} &= \sum_{i=2}^{N} R_i [P(e_{i-1}) - P(e_i)] + R_1 (1 - P(e_1) + P(e_N)) \\ &= \left( \sum_{i=2}^{N} R_i P(e_{i-1}) - R_i P(e_i) \right) + R_1 (1 - P(e_1) + P(e_N)) \\ &= R_2 P(e_1) + \sum_{i=3}^{N} (R_i - R_{i-1}) P(e_{i-1}) - R_N P(e_N) + R_1 (1 - P(e_1) + P(e_N)) \\ &= R_2 (1 - A_1) + \\ &\sum_{i=3}^{N} (R_i - R_{i-1}) \alpha_i (1 - A_i) - R_N \alpha_N (1 - A_N) + R_1 (1 - (1 - A_1) + \alpha_N (1 - A_N))) \\ &= R_1 - R_1 (1 - A_1) + R_1 \alpha_N (1 - A_N)) + R_2 (1 - A_1) - R_N \alpha_N (1 - A_N) + \\ &\sum_{i=3}^{N} (R_i - R_{i-1}) \alpha_i (1 - A_i) \\ &= R_1 + (R_2 - R_1) (1 - A_1) + \sum_{i=3}^{N} (R_i - R_{i-1}) \alpha_i (1 - A_i) - \alpha_N (R_N - R_1) (1 - A_N), \end{split}$$

which is what we have in Equation (7).

## 3. Proof of the criteria for choosing $R_1$ (Equation (11)):

*Proof.* Assume a regular state space  $\{S_i\}$  for a set of backbone classifiers. The adaptive Oracle's performance is estimated to be:

$$R_{oracle} = R_1 + \sum_{i=2}^{N} (R_i - R_1)(A_i - A_{i-1}),$$
$$A_{oracle} = A_N$$

according to (9) with the  $\alpha_i = 1$  assumption. Then, assume a special state space  $\{S'_i\}$  where all states are identical as in  $\{S_i\}$ , except that the first state  $S_1$  is replaced by  $S'_1$ , which is a random agent with:

$$R_1' = 0,$$
$$A_1' = \frac{1}{C},$$

where C is the number of classes in the classification task. Then, the Oracle's performance on this special state space is estimated to be:

$$R'_{oracle} = \sum_{i=3}^{N} (R_i)(A_i - A_{i-1}) + R_2(A_2 - \frac{1}{C}),$$
  
$$A'_{oracle} = A_N.$$

Note here that  $A_{oracle} = A'_{oracle}$ , so a specific choice of  $R_1$  only makes sense if  $R_{oracle} < R'_{oracle}$ , or if  $R_{oracle} - R'_{oracle} < 0$ . This then leads to the following computation:

$$\begin{split} R_{oracle} &- R'_{oracle} \\ &= R_1 + \sum_{i=2}^{N} (R_i - R_1)(A_i - A_{i-1}) - \sum_{i=3}^{N} (R_i)(A_i - A_{i-1}) - R_2(A_2 - \frac{1}{C}) \\ &= R_1 + \sum_{i=3}^{N} (R_i - R_1)(A_i - A_{i-1}) + (R_2 - R_1)(A_2 - A_1) - \sum_{i=3}^{N} (R_i)(A_i - A_{i-1}) - R_2(A_2 - \frac{1}{C}) \\ &= R_1 + \sum_{i=3}^{N} (R_i)(A_i - A_{i-1}) \\ &- \sum_{i=3}^{N} (R_1)(A_i - A_{i-1}) - \sum_{i=3}^{N} (R_i)(A_i - A_{i-1}) + (R_2 - R_1)(A_2 - A_1) - R_2(A_2 - \frac{1}{C}) \\ &= R_1 - \sum_{i=3}^{N} (R_1)(A_i - A_{i-1}) + R_2(A_2 - A_1) - R_2(A_2 - \frac{1}{C}) - R_1(A_2 - A_1) \\ &= R_1 - R_1(A_N - A_2) - R_1(A_2 - A_1) + R_2(A_2 - A_1) - R_2(A_2 - \frac{1}{C}) \\ &= R_1 - R_1(A_N - A_1) - R_2(A_1 - \frac{1}{C}) \\ &= R_1(1 - A_N + A_1) - R_2(A_1 - \frac{1}{C}) \end{split}$$

which gives  $R_{oracle} - R'_{oracle} < 0$  if and only if  $R_1 < \frac{(A_1 - \frac{1}{C})}{(1 - A_N + A_1)} R_2$ , as required in (11).

## A.3 Broader Societal Impact

As highlighted in the introduction, enhancing the efficiency of neural networks is imperative, given the economic and environmental costs associated with today's large-scale models. This study establishes the foundation for addressing these concerns by promoting more efficient model utilization during the inference phase. However, optimizing system efficiency may impact performance and robustness if not executed carefully. This motivates further research into calculating robustness bounds, in addition to the efficiency and performance bounds introduced in this paper.