Low-rank Attention Side-Tuning for Parameter-Efficient Fine-Tuning

Ningyuan Tang, Minghao Fu, Ke Zhu, Jianxin Wu* National Key Laboratory for Novel Software Technology School of Artificial Intelligence, Nanjing University, China

tangny@lamda.nju.edu.cn, fumh@lamda.nju.edu.cn, zhuk@lamda.nju.edu.cn, wujx2001@gmail.com

Abstract

In finetuning a large pretrained model to downstream tasks, parameter-efficient fine-tuning (PEFT) methods can effectively finetune pretrained models with few trainable parameters, but suffer from high GPU memory consumption and slow training speed. Because learnable parameters from these methods are entangled with the pretrained model, gradients related to the frozen pretrained model's parameters have to be computed and stored during finetuning. We propose Low-rank Attention Side-Tuning (LAST), which disentangles the trainable module from the pretrained model by freezing not only parameters but also outputs of the pretrained network. LAST trains a side-network composed of only low-rank self-attention modules. By viewing the pretrained model as a frozen feature extractor, the side-network takes intermediate output from the pretrained model and focus on learning task-specific knowledge. We also show that LAST can be highly parallel across multiple optimization objectives, making it very efficient in downstream task adaptation, for example, in finding optimal hyperparameters. LAST outperforms previous state-of-theart methods on VTAB-1K and other visual adaptation tasks with roughly only 30% of GPU memory footprint and 60% of training time compared to existing PEFT methods, but achieves significantly higher accuracy.

1. Introduction

Finetuning large pretrained models on downstream tasks has become a widely-used paradigm in both natural language processing and computer vision [7, 22, 23]. Thanks to knowledge or representation learned from the pretraining, finetuned models show good generalization ability on various downstream tasks. Compared to training a model from scratch, finetuning on a large pretrained model can both converge faster and achieve better performance.

Parameter-efficient fine-tuning (PEFT) methods [8, 10,

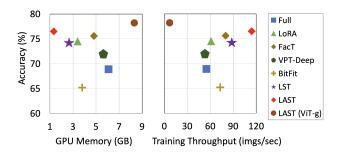


Figure 1. GPU memory footprint, accuracy, and training speed of different PEFT methods on the VTAB-1K [33] benchmark. GPU memory and training throughput are tested with batch size 32 on one NVIDIA TITAN-Xp GPU. The proposed LAST method outperforms other methods with significantly lower GPU memory usage and higher training speed. The pretrained model is ViT-B. With its advantages, our LAST can even finetune the *huge* ViT-g model [20] on *single* NVIDIA TITAN Xp GPU (which has only 12GB memory and was released in year 2017)!

11, 17, 26, 31] aim to finetune large pretrained models with only a small number of trainable parameters, either by freezing the entire pretrained model but add few learnable parameters, or by freezing most but a tiny subset of the pretrained model's parameters. The benefit of PEFT is obvious: the storage cost of finetuned models is significantly reduced, and fewer trainable parameters makes them easier to train. Meanwhile, models are less likely to overfit on downstream tasks. On many adaptation tasks, PEFT methods [11, 12, 18] can perform close to or even better than full model finetuning with less than 1% trainable parameter.

In spite of their successes in achieving high accuracy with few trainable parameters, drawbacks of PEFT methods are also clear: the finetuning process still endures *large GPU memory consumption* and *slow training speed*. The reason is that the computations of the frozen part and the learnable parameters are *entangled* together, such that gradients beyond the trainable parameters (*i.e.*, with respect to the big pretrained model) need to be computed and stored [25]. As shown in Figure 1, LoRA [11] uses nearly

^{*}J. Wu is the corresponding author.

half of the GPU memory and almost the same training time as those of the full model finetuning!

On the other hand, side-tuning methods, which fully separates the computations involving the pretrained model from a "side-network", does not need to cache any gradient for pretrained model [25, 34]. That is, in side-tuning, the pretrained network can be treated as a standalone feature extractor. Hence side-tuning naturally uses fewer GPU memory and trains faster than other PEFT methods. But, these methods are not as competitive as non-side-tuning PEFT methods in terms of both accuracy and parameter-efficiency (*i.e.*, requires more learnable parameters).

In this paper, we are in defense of side-tuning for parameter-efficient fine-tuning. We propose such an approach that is both more parameter-efficient and achieves finetuning accuracy even higher than state-of-the-art nonside-tuning methods. Our method keeps enjoying the benefits in small GPU memory and fast training. As Figure 1 shows, with *single outdated TITAN Xp* GPU, we can finetune the huge ViT-g model with batch size 32.

Our key finding is that for PEFT, if we use Transformer blocks as learnable modules in side-tuning, we do *not* need the large feed-forward network, while the self-attention module can have a *extremely low rank* (*e.g.*, 4 or 8). Hence, the proposed method is called LAST (Low-rank Attention Side-Tuning). Our contributions can be summarized as follows:

- We propose LAST, a side-tuning framework for PEFT, which exhibits virtues of both side-tuning and nonside-tuning PEFT methods, including small GPU memory footprint, fast training/finetuning, parameter-efficient, and achieves state-of-the-art PEFT accuracy.
- The key in the proposed LAST framework is the LSA (low-rank self-attention) module, which for the first time utilizes low-dimensional self-attention and throws away the huge feed-forward network for side-tuning. We also correct the LSA bias to make it work properly for PEFT.
- Furthermore, the proposed method enables us to finetune multiple LAST models with different sets of hyperparameters in parallel, which greatly facilitates hyperparameter searching in PEFT.

2. Related Works

In this section, we briefly review related prior works on parameter-efficient fine-tuning and side-tuning.

2.1. Parameter Efficient Fine-Tuning (PEFT)

PEFT is widely used in both NLP and computer vision, which aims to adapt a pretrained model to a downstream task by only modifying or adding very few trainable parameters.

Adapter [10] introduces a lightweight finetune method by inserting learnable MLP layers to Transformer blocks after each attention [28] and FFN layer. AdaptFormer [3] inserts MLP layers to FFN in a parallel form. VPT [12] does not insert parameters to the pretrained network, but adds task specific learnable prompt tokens to finetune on downstream tasks. There are two variants: VPT-Shallow and VPT-Deep. VPT-Shallow only inserts prompt tokens before the first block, while VPT-Deep inserts prompt tokens before each Transformer block. LoRA [11] proposes to finetune low-rank decomposition matrices of a dense layer instead of finetuning dense layers directly. Since the low-rank decomposition matrices can be merged into dense layers, LoRA does not change the model architecture and will not introduce additional inference latency. Existing PEFT methods, however, still consumes large chunks of GPU memory and is slow in the finetuning process, even though they only contain few learnable parameters.

2.2. Side-Tuning

Side-tuning is proposed in [34] to alleviate catastrophic forgetting in transfer learning. [34] keeps the backbone frozen and initializes a new side-network with two strategies: if the side-network has the same form as the backbone, the backbone parameters are directly copied to the side-network, otherwise the side-network is initialized by knowledge distillation [9] from the backbone. Both networks take images as input and only the side-network is trainable. Output of the side-tuning is the additive outcome of the backbone output and the side-network output.

Ladder Side-Tuning (LST) [25] takes inspiration from side-tuning, but they reduce the size of side block to achieve memory-efficient finetuning. LST adopts the T5 block [23] as its side-network block. Similar to side-tuning, LST initializes the side block by knowledge distillation. LST takes block-wise intermediate features from the frozen backbone and linearly project the features to match the dimensionality of the side-network. The projected intermediate features are added to the side-network to provide additional input. LST achieves memory-efficiency by freezing the backbone and reducing the size of the side-network. However, its parameter efficiency is relatively low (*i.e.*, requires more learnable parameters), and more importantly, its PEFT accuracy is lower than state-of-the-art non-side-tuning methods.

3. In Defense of Side-Tuning for PEFT

Before introducing the proposed LAST method for PEFT, we start by arguing that side-tuning is a desired framework for parameter-efficient fine-tuning with more details.

Side-tuning refers to a method to adapt a pretrained base model to some specific downstream tasks [34]. Given a pretrained network B and an input x, it produces B(x) as the representation for x. However, because B is not designed for the downstream task, a task-specific network (often much smaller than B) S will be trained, and the final representation will then be $\alpha B(x) + (1 - \alpha)S(x)$, where α is a hyperparameter that linearly combines pretrained and task-specific information.

In side-tuning, the pretrained model B and task-specific one S are *independent* of each other, meaning the training of S does not involve the network parameters in B, *nor its computation graph*. In other words, B can be viewed as a standalone feature extractor. This particular choice leads to many benefits [34], with a notable one being that sidetuning does not suffer from catastrophic forgetting. When there are multiple downstream tasks, this property is essential.

However, by requiring B and S to be independent, this specific form of side-tuning also highly restricts the representation power of S(x), because it has to learn the task-specific side-network S on its own. The LST method [25] proposes a ladder structure, where the pretrained network B will occasionally send its activations (features) as inputs to S, such that the training process of S can benefit from the pretrained representation.

As illustrated in Figure 2 (left), the arrows from the top branch (B) to the bottom branch (S) helps the learning of S. It is worth emphasizing that *there is no arrow from* S *pointing back to* B, hence, the forward computation of B(x) is *not* affected by S. Furthermore, there is *no* backward gradient computation in the pretrained model (B) branch. As will be discussed later, this fact helps save a lot of GPU memory consumption during training S. Instead of S(x), we use S(x, B(x)) to denote the side-network's representation.

Main-stream PEFT methods often add or modify a small subset of parameters to change B into B', but freeze all the pretrained model's parameters or its non-modified subset. By viewing these modified or added parameters or modules (such as the LoRA modules [11]) as a side-branch S, they affect the computation of later network blocks in B', because they amount to *add arrows from the bottom taskspecific branch* (S) to the top branch (B). In other words, the final representation will be B'(x) = f(B(x), S(x)), where f is a *highly non-linear* function that mixes the computations and representations of B and S. Hence, they may suffer from catastrophic forgetting if not properly handled. And, this strategy requires backward gradient computation in learning B/B'.

Hence, ideally we are in defense of the side-tuning strategy, where the final representation can be *linearly separated* into two parts: the standalone pretrained features B(x), and the task-specific part S(x, B(x)).

But, side-tuning (or LST) has not been the main-stream method for PEFT, probably due to the fact that this line of methods lead to *lower accuracy* and is *less parameterefficient* in downstream tasks. Next, we propose our sidetuning framework, which is not only parameter-efficient but also achieves significantly higher accuracy than existing methods in vision PEFT tasks.

4. LAST: Low-rank Attention Side-Tuning

Our key finding in achieving this goal is that in order to adapt a pretrained model B to a downstream task, the sidenetwork S only needs very low-rank self-attention if we adopt attention blocks in S, and that the feed-forward network (FFN) is not required. Accordingly, we name our method LAST, or Low-rank Attention Side-Tuning. The key component of LAST is a new low-rank self-attention (LSA) module (Figure 2, right).

As illustrated in Figure 2, LAST groups g blocks in the pretrained model B as a unit, and inserts an LSA block in the task specific side-network S along with each such unit. The LSA block takes two inputs: one from the previous LSA block, and the other from the base network B.

Formally, suppose the pretrained model B has N blocks. We first define a gap factor g where N is divisible by g. The base pretrained model B is divided into m = N/g groups, and hence there will be m LSA blocks in S, correspondingly. Note that B is completely frozen, and we adopt Vision Transformers as the pretrained model. We denote tokens after B's patch embedding layer as z_0 , and the tokens after (*i.e.*, the output of) the *i*-th group in B as z_i .

Corresponding to these groups in B, LSA blocks are inserted into S after z_0, z_1, \ldots, z_m , respectively, as shown in Figure 2. One LSA block consists of T LSA modules, with each containing layer normalization [1], our low-rank attention, and residual connections [2, 6, 30].

The computation in the *i*-th LSA block, $F_i(\cdot)$, can be defined as:

$$F_i(x) = f_i^T(f_i^{T-1}(\cdots f_i^1(x))), \qquad (1)$$

where $f_i^j(\cdot)$ $(1 \le j \le T)$ is an LSA module (proposed in Section 4.1). F_i takes two input: the output from both the previous LSA block's output u_{i-1} , and the intermediate features z_i from B:

$$h_i = u_{i-1} + z_i \,, \tag{2}$$

$$u_i = F_i(h_i) \,. \tag{3}$$

4.1. Low-rank Self-Attention

The proposed LSA module is based on standard ViTs [4], and we first briefly introduce the MHSA (multi-head selfattention) module in ViT.

For input tokens X, MHSA first projects X into the triplet of query, key, and value (Q, K, and V) by projections using learnable weights W_Q , W_K , and W_V , respectively:

$$(Q, K, V) = (XW_Q, XW_K, XW_V).$$
(4)

Note that all these tokens are d dimensional. These tokens are evenly split into n heads, e.g., Q is split into

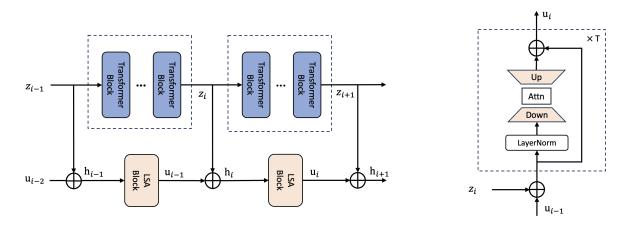


Figure 2. Overall architecture of the proposed LAST method. In the left, for a group of *g* Transformer blocks, we insert an LSA block in the side-network, whose details are in the right part of this figure. Note that there is *no* arrow from the LSA modules (bottom branch) back to the pretrained network (top branch), hence the pretrained network can be viewed as a *standalone feature extractor*.

 Q_1, Q_2, \ldots, Q_n , with d/n dimensions in each token in Q_i . Then, self-attention is carried out in the *i*-th head as:

head_i = Attention(
$$Q_i, K_i, V_i$$
) = softmax $\left(\frac{Q_i K_i^{\top}}{\sqrt{d/n}}\right) V_i$,
(5)

and these outputs are concatenated and projected again by learnable weights W_O :

$$MHSA(Q, K, V) = Concat(head_1, \cdots, head_n)W_O.$$
(6)

Note that in ViTs, one Transformer block contains not only MHSA, but also a very large feed-forward network (FFN).

However, when adapting a pretrained model to downstream tasks, it is often not optimal to finetune the entire network B, because the target domain is much simpler than the pretraining domain and the downstream training set is usually very small. By simply adding very few parameters [3] to B or modifying a tiny subset of parameters in B [32], parameter-efficient fine-tuning methods can not only achieve parameter-efficiency, but also generally obtain higher accuracy than full model finetuning.

In other words, the difference between the pretraining and the downstream task's representation seems pretty small. Inspired by these observations, we reasonably hypothesize that we *can throw away large FFN (cf. Appendix for details), and low-rank self-attention is sufficient* if we use Transformer-like architecture in the sidenetwork. Thus, we propose our low-rank self-attention (LSA) module, which have *very small dimensionality in the self-attention module.*

For input tokens, we first project the tokens (after layer normalization) into the Q, K, V triplet, but with very low dimensionality r (*i.e.*, $r \ll d$, *e.g.*, r = 16 when d = 768), which is illustrated as 'Down' in Figure 2. Then, the MHSA

operation is carried out on the low-dimensional projected tokens. Finally, the tokens are projected back to d dimensions (illustrated as 'Up' in Figure 2).

The LSA module is described in Algorithm 1. Note that since we have the 'Up' projection, W_O is not needed. In practice, we find that the dimensionality of each attention head (r/n) can be as small as 4 or even 2 while achieving high accuracy in PEFT tasks.

Al	Algorithm 1: The proposed LSA module						
1 I	nput: Input tokens X, down projection weights						
	A_Q, A_K, A_V , up projection weights B						
2 b	egin						
3	$X' \leftarrow \operatorname{LN}(X);$ // layer norm						
4	$Q, K, V \leftarrow X'A_Q, X'A_K, X'A_V;$ // 'Down'						
5	$X' \leftarrow \operatorname{MHSA}(Q, K, V);$ // attention						
6	$X' \leftarrow X'B;$ // `Up'						
7	Output: $X + X'$; // residual connection						

It is worth emphasizing that to the best of our knowledge, we are the *first* to find the utility of self-attention with very low dimensionality (*i.e.*, $r \ll d$) and its surprising effectiveness for downstream vision tasks.

4.2. Correcting the LSA Bias

Up to now, the final representation in our framework is u_m , *i.e.*, output of the final LSA block. As aforementioned, we want u_m to be the sum of two components: one from the pretrained network B (z_m in our notation), and another task-specific one from the side-network S.

Now consider any LSA module f_i^1 (*i.e.*, the first LSA module in the *i*-th LSA block). Its input $X = u_{i-1} + z_i$. According to Algorithm 1, its output is $X + X' = z_i + u_{i-1} + z_i$

X'. Note that both u_{i-1} and X' are task-specific, because their computations involve the side-network. Now it is clear that $f_i^1(X)$ can be decomposed as the sum of z_i (pretrained) and a task-dependent term. By induction, the output of F_i (composition of $f_i^1, f_i^2, \dots, f_i^T$) can be decomposed as the sum of z_i (pretrained) and a task-dependent term, too.

Again, by induction, it is easy to prove that the final representation, u_m , can be decomposed as the sum of the following two terms:

- 1. One pretrained term $z_0 + z_1 + \cdots + z_m$;
- 2. Another task-specific term from the side-network S.

The discrepancy is obvious: We want the pretrained term to be z_m , but $\sum_{i=0}^m z_i$ is erroneously provided by LSA. This bias in LSA is caused by the residual connection, which is essential and cannot be removed. Hence, we correct this bias by defining the final representation of LAST as

$$u_m - \sum_{i=0}^{m-1} z_i \,. \tag{7}$$

One final technical note is on the initialization of the LSA module. For LoRA [11], which also have 'Up' and 'Down' projections, the 'Down' projection is randomly initialized but the 'Up' projection is zero initialized, in order to make the initial network (with additional LoRA modules) remain the same as the pretrained backbone. This initialization strategy facilitates finetuning the entire model (backbone + LoRA modules). However, in LAST, since the pretrained network does not take part in back-propagation, we randomly initialize both these projections.

4.3. Advantages of LAST and Side-Tuning

The proposed LAST method has advantages in various aspects when compared to existing PEFT methods: much smaller GPU memory footprint, higher PEFT accuracy, and faster training.

GPU memory footprint and accuracy 4.3.1

When finetuning a pretrained model, three parts add up to the total memory usage: model parameters, input data, and computational graph cached for back propagation. GPU memory consumption of the first term depends on model size, second term on data size in a mini-batch, and the third term is proportion to the product of the previous two. Hence, the third term is often the dominant factor in memory consumption. Given a linear layer being the *i*-th layer with weights $W_i \in \mathbb{R}^{d \times d}$ and nonlinear activation function σ_i , [25] shows that the gradient for W_i with respect to the loss L is

$$\frac{\partial L}{\partial W_i} = \underbrace{\frac{\partial L}{\partial \mathbf{a}_{i+1}}}_{-} \underbrace{\frac{\partial \mathbf{a}_{i+1}}{\partial \mathbf{u}_i}}_{-} \underbrace{\frac{\partial \mathbf{u}_i}{\partial W_i}}_{-} \underbrace{\frac{\partial \mathbf{u}_i}{\partial W_i}}_{-}, \qquad (8)$$

where $\mathbf{u}_i = W_i \mathbf{a}_i$ and $\mathbf{a}_{i+1} = \sigma_i(\mathbf{u}_i)$. Similarly, this analysis can be extended to other layers like self-attention. Most parameter-efficient fine-tuning (PEFT) methods aim to reduce the number of trainable parameters, which indirectly decreases the total size of TERM C but cannot affect TERM B in Eq. 8.

As long as a PEFT method interweaves the computation of the pretrained network B (*i.e.*, when B is no longer a standalone feature extractor) and the side-network S, intermediate activation maps of B must be cached, which consumes huge chunks of GPU memory. On the other hand, side-tuning methods (including LST [25] and our LAST) do not need to cache them, which greatly reduces GPU memory footprint and enables usage of much larger pretrained models to increase PEFT accuracy.

Compared to LST [25], LAST is more parameterefficient, whose number of learnable parameters is only less than 1/3 of that in LST, which will be verified by our experiments in Section 5. More importantly, its finetuning accuracy is significantly higher than not only LST but stateof-the-art non-side-network methods (e.g., [18]), as will be shown by our experimental results, too. Note that non-sidenetwork methods require much higher GPU footprint during finetuning.

4.3.2 Faster training & parallel training

As aforementioned, the pretrained backbone B does not need any gradient back-propagation in our LAST, which greatly accelerates the training (finetuning) process. Furthermore, since our self-attention is very low-rank, the sidenetwork is a tiny one and the finetuning bottleneck is actually the forward-only computation of B. This makes LAST roughly 2 times faster in terms of finetuning speed when compared to other PEFT methods (cf. Fig. 1). Note that although LoRA has added few trainable parameters, its finetuning speed is only slightly faster than a full finetuning.

Moreover, the architecture of LAST is highly efficient for parallel training. Because the pretrained network B can be viewed as a standalone feature extractor, one can extract the tokens z_0, z_1, \ldots, z_m in one forward computation, after which the side-network S can be trained without the pretrained network B. Hence, many small different side-networks can be trained simultaneously, with different weights, hyperparameters and optimization objectives.

A common and very useful scenario for this type of parallel training is when one wants to search the optimal set of hyperparameters by finetuning many different sidenetworks with different hyperparameters and potential network structures simultaneously. In our experiments, we employed this parallel training scheme to find the optimal set of hyperparameters for LAST, and highly accelerates not only the final model finetuning with the chosen set of hyperparameters, but also the entire learning process.

5. Experiments

In this section, we evaluate the performance of LAST. We compare LAST with previous PEFT methods on various visual domains (VTAB-1K [33] and various FGVC datasets). After that we verify the scalability of LAST on pretrained models of different sizes (*e.g.*, ViT-B, ViT-L, ViT-g). Finally, ablation studies are conducted to further analyze the impact of different designs in LAST.

5.1. Implementation Details

We conducted most of our experiments on a ViT-B/16 pretrained with IN21k. In the main experiments, if not additionally mentioned, we set g = 2, T = 2 for ViT-B and ViT-L, and g = 4, T = 2 for ViT-g. For ViT-B and ViT-L, the hidden dimensionality of low-rank self-attention is set to r = 16, with 4 heads ($n_{head} = 4$) and each head's dimensionality is $r_{head} = 4$. For ViT-g, we set r = 32, $r_{head} = 4$ and $n_{head} = 8$. For a fair comparison, following the setting of [12], images were directly resized to 224×224 for VTAB-1K, and we performed a random resize crop with random horizontal flip for FGVC (fine-grained visual classification) datasets. For both VTAB-1K and FGVC datasets, we used the Adam optimizer [16] with batch size 32 and trained the model for 100 epochs. All experiments were conducted with PyTorch [21].

5.2. Experiments on VTAB-1K

Datasets. VTAB-1K [33] is a collection of visual adaptation tasks designed to assess the transferability of pretrained models. It encompasses 19 datasets that can be categorized into three groups: Natural, Specialized, and Structured. Natural datasets consist of images captured by conventional cameras, while Specialized datasets comprise images captured by specialized equipment. Structured datasets evaluate understanding of scene structure, such as object counting or depth estimation. Each dataset includes 800 training images and 200 validation images.

Baseline methods. First we compare our method with full finetuning and linear probing. In full finetuning, all parameters in the model are updated, and linear probing only learns the linear classification head. Second we compared our method with current state-of-the-art PEFT methods, including BitFit [32], VPT [12], COMPACTOR [14], LoRA [11], AdaptFormer [3] and FacT [13]. Third, we compared our method with LST [25], which is also based on side-tuning.

Main results. Results on VTAB-1K are shown in Table 1. Our LAST demonstrates a notable improvement with 0.9% higher average accuracy when compared to the previous state-of-the-art method FacT. LAST shows a balanced improvement across three task groups and achieves the top accuracy on 8 out of 19 datasets. Among the three task groups, LAST gains the greatest improvement on the structured datasets, with average accuracy equal to 62.3% (1.6% higher than the 60.7% of FacT).

Apart from the improvement on accuracy, LAST enjoys surprisingly low GPU memory consumption of only 1.33 GB, which is far less than other PEFT methods. Specifically, LAST saves over 75% and 60% GPU memory compared to full finetuning and other PEFT methods, respectively. In comparison to the side-tuning method LST (*which is already more memory efficient than other PEFT methods*), LAST only needs roughly half of the GPU memory usage during finetuning, but outperforms LST with a 2.2% advantage on average accuracy. Moreover, the number of trainable parameters in LAST is only 28% of that in LST, indicating that our LAST is much more parameter-efficient than LST, although both are in the side-tuning family.

Though LAST requires slightly more trainable parameters than other PEFT methods (*e.g.*, 0.66M vs. COM-PACTOR's 0.04M), we argue that in fact the relative ratio of trainable parameters to the pretrained ViT-B (0.66/85.8 = 0.77%) is still negligible, which does *not* hinder the deployment of LAST in real-world applications.

5.3. Experiments on FGVC Datasets

Datasets. Following [12], we further evaluate our method on five fine-grained visual classification (FGVC) datasets, including CUB-200-2011 [29], NABirds [27], Oxford Flowers [19], Stanford Dogs [15] and Stanford Cars [5].

Main results. Results on FGVC datasets are shown in Table 2. LAST shows top accuracy on 4 out of 5 datasets and achieves new state-of-the-art among previous PEFT counterparts. The result on FGVC datasets further prove the ability of LAST to finetune on various domains.

5.4. Experiments on Different Backbones

Settings. To further explore the scalability of LAST, we compared LAST to full finetuning, linear probing, LoRA and VPT on VTAB-1K with three backbones: ViT-B, ViT-L and ViT-g, which are of different scales. Among these models, ViT-B and ViT-L are pretrained on ImageNet21K [24], and ViT-g is pretrained on LVD-142M [20]. In this experiment, we restrict the finetuning process to a single NVIDIA GeForce RTX 3090 GPU with 24 GB memory, which means methods consuming more than 24 GB memory cannot be evaluated.

Main results. From the Results in Table 3, we observe that LAST consistently outperforms other methods on all three backbones. The accuracy of LAST keeps improving when larger and deeper models are employed as the pre-trained backbone *B*.

Most importantly, on the ViT-g backbone with 1167 M parameters, other PEFT methods run out of the memory

	Natural			5	Speci	alize	1	Structured														
	CIFAR-100	Caltech101	DTD	Flowers102	Pets	NHAS	Sun397	Patch Camelyon	EuroSAT	Resisc45	Retinopathy	Clevr/count	Clevr/distance	DMLab	KITTI/distance	dSprites/loc	dSprites/ori	SmallNORB/azi	SmallNORB/ele	GPU Mem (GB)	Params (M)	Mean Acc
Full finetuning	68.9	87.7	64.3	97.2	86.9	87.4	38.8	79.7	95.7	84.2	73.9	56.3	58.6	41.7	65.5	57.5	46.7	25.7	29.1	6.09	85.8	68.9
Linear probing	64.4	85.0	63.2	97.0	86.3	36.6	51.0	78.5	87.5	68.5	74.0	34.3	30.6	33.2	55.4	12.5	20.0	9.6	19.2	0.57	0.0	57.6
BitFit [32]	72.8	87.0	59.2	97.5	85.3	59.9	51.4	78.7	91.6	72.9	69.8	61.5	55.6	32.4	55.9	66.6	40.0	15.7	25.1	3.80	0.10	65.2
VPT [12]	78.8	90.8	65.8	98.0	88.3	78.1	49.6	81.8	96.1	83.4	68.4	68.5	60.0	46.5	72.8	73.6	47.9	32.9	37.8	5.63	0.56	72.0
COMPACTOR [14]	71.9	89.0	69.7	99.1	90.7	82.7	56.1	86.0	93.5	82.4	75.3	80.2	63.4	47.4	77.2	78.1	53.5	27.3	39.8	4.39	0.04	74.2
LST [25]	59.5	91.5	69.0	99.2	89.9	79.5	54.6	86.9	95.9	85.3	74.1	81.8	61.8	52.2	81.0	71.7	49.5	33.7	45.2	2.65	2.38	74.3
LoRA [11]	67.1	91.4	69.4	98.8	90.4	85.3	54.0	84.9	95.3	84.4	73.6	82.9	69.2	49.8	78.5	75.7	47.1	31.0	44.0	3.40	0.29	74.5
AdaptFormer [3]	70.8	91.2	70.5	99.1	90.9	86.6	54.8	83.0	95.8	84.4	76.3	81.9	64.3	49.3	80.3	76.3	45.7	31.7	41.1	4.11	0.16	74.7
FacT [13]	70.6	90.6	70.8	99.1	90.7	88.6	54.1	84.8	96.2	84.5	75.7	82.6	68.2	49.8	80.7	80.8	47.4	33.2	43.0	4.81	0.07	75.6
LAST (ours)	66.7	93.4	76.1	99.6	89.8	86.1	54.3	86.2	96.3	86.8	75.4	81.9	65.9	49.4	82.6	87.9	46.7	32.3	51.5	1.33	0.66	76.5

Table 1. Results on the VTAB-1K benchmark with ViT-B/16 pretrained on IN21k. "Params" denotes the number of trainable parameters. "GPU Mem" denotes the GPU Memory footprint when finetuning with batch size 32. "Mean Acc" is the group-wise average accuracy over three task groups.

Method	CUB-200	NABirds	Oxford Flowers	Stanford Dogs	Stanford Cars	Mean Acc
Full finetuning	87.3	82.7	98.8	89.4	84.5	88.5
Linear probing	85.3	75.9	97.9	86.2	51.3	79.3
Adapter [8]	87.1	84.3	98.5	89.8	68.6	85.7
VPT-Shallow [12]	86.7	78.8	98.4	90.7	68.7	84.6
VPT-Deep [12]	88.5	84.2	99.0	90.2	83.6	89.1
LAST (ours)	88.5	84.4	99.7	86.0	88.9	89.5

Table 2. Results on fine-grained visual classification tasks with ViT-B/16 backbone pretrained on IN21k.

limit (which is 24 GB). Apart from linear probing, only LST and our LAST can fine-tune under this setting. But LAST outperforms LST with 0.9% average accuracy gain and significant lower memory consumption. Our LAST only consumes 8.6 GB GPU memory, which is far lower than the 20.4 GB of LST, making finetune ViT-g model possible on a single NVIDIA TITAN Xp GPU (12 GB)!

5.5. Ablation Studies

We conduct ablation studies on VTAB-1K to investigate the impact of different design choices in LAST.

Varying gap factor g and stack factor T. In our LAST, the gap factor g affects the number of side blocks, and the stack factor T decides the number of layers per side block contains. A smaller g and a larger T means more parameters and greater memory usage. We empirically study how many side blocks and how many layers per block is enough for adaptation. The result in Table 4 shows that more parameters generally result in better accuracy. For T = 1,

using g = 1 leads to the best average accuracy of 76.2%. For T = 2, the peak accuracy is observed when g = 2, achieving an average accuracy of 76.8%.

The impact of head dimension r_{head} and head number n_{head} . To verify the low-rank hypothesis of residual sidetuning, we experiment on different head dimension r_{head} and number of heads n_{head} in side block attention with a fixed g = 3, T = 2. The results in Table 5 reveal several important findings. First, when the head dimension is fixed, we can almost always gain some improvement by increasing the number of heads. But, if we fix the number of heads, increasing the head dimension will not necessarily result in higher accuracy. For example, using $r_{head} = 256$ and $n_{head} = 1$ only leads to 75.8% average accuracy, which is significantly lower than the result of $r_{head} = 4$ and $n_{head} = 8$. On most downstream tasks, setting head dimension to 4 is already enough.

The impact of LSA bias correction. As discussed in Section 4.2, we have showed that it is important to correct the

	T	ViT-B (IN21K)		ViT-L (IN21K)		ViT-g (LVD-142M)			
	Params (M)	GPU Mem (G) Mean Acc	Params (M)	GPU Mem (G)	Mean Acc	Params (M)	GPU Mem (G)	Mean Acc	
Full	85.8	6.09	68.9	307	15.0	72.7	1167	-	-	
Linear	0	0.57	57.6	0	1.47	65.0	0	5.00	67.1	
LST [25]	2.38	2.65	74.3	8.17	5.16	74.3	30.26	20.41	77.3	
VPT [12]	0.56	5.63	72.0	1.23	9.34	74.5	-	-	-	
LoRA [11]	0.29	3.40	74.5	0.77	9.19	75.8	-	-	-	
LAST (ours)	0.66	1.33	76.5	1.63	3.35	76.9	4.13	8.63	78.2	

Table 3. Results on VTAB-1K with backbones of different sizes. ViT-B and ViT-L are pretrained on ImageNet-21k [24], and ViT-g is pretrained on LVD-142M [20]. "Params" denotes the number of trainable parameters. "GPU Mem" denotes the GPU Memory footprint when finetuning with batch size 32. "Mean Acc" is the group-wise average accuracy over three task groups of VTAB-1K. All experiments are restricted to an NVIDIA GeForce RTX 3090 GPU, and methods out of memory are marked with a hyphen ('-') in the table.

Gap Factor	#Layer/Block	Natural	Specialized	Structured	Mean
g = 1	T = 1 $T = 2$	81.2 81.1	86.4 86.5	61.0 61.9	76.2 76.5
g=2	T = 1 $T = 2$	81.0 81.0	86.2 86.5	60.7 62.9	76.0 76.8
g = 3	T = 1 $T = 2$	81.1 80.9	86.1 86.1	59.7 62.3	75.7 76.5
g = 4	T = 1 $T = 2$	80.9 80.9	85.7 86.0	59.0 61.7	75.2 76.2
g = 6	T = 1 $T = 2$	80.9 80.8	85.1 85.3	56.4 58.7	74.1 74.9

Table 4. Ablation results of network architecture on VTAB-1K with ViT-B/16. The gap factor g decides after how many Transformer blocks a side block is placed. #Layer/Block denotes the number of LSA modules in every side block.

$r_{\rm head}$	$n_{\rm head}$	Natural	Specialized	Structured	Mean
	4	80.1	85.6	60.1	75.3
2	8	80.5	85.9	60.7	75.7
	16	80.8	86.0	61.9	76.3
	4	80.8	85.8	61.3	76.0
4	8	80.9	86.0	62.3	76.4
	16	81.2	86.2	62.3	76.6
16	4	81.1	86.0	61.8	76.3
10	16	81.0	86.4	61.8	76.4
64	1	80.9	86.2	60.6	75.9
04	4	80.9	86.5	63.3	76.9
256	1	81.0	86.1	60.4	75.8

Table 5. Ablation on the number of heads and head dimension using VTAB-1K with ViT-B/16. $r_{\rm head}$ is the dimension of attention head. $n_{\rm head}$ is the number of attention heads.

bias in our LSA module. In Figure 3, we test the effective-

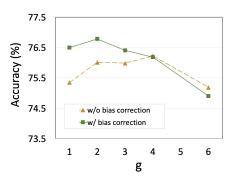


Figure 3. Effect of the bias correction in the LSA module. Y-axis represents the group-wise average accuracy on VTAB-1K.

ness of bias correction. We find that when the gap factor g is small (such that more intermediate features are added), bias correction can improve the performance by a large margin (*e.g.*, 1.2% improvement when g = 1). When g grows larger (g = 4, 6), leaving the intermediate feature not subtracted will not harm overall performance.

6. Conclusions and Future Work

We proposed an effective finetuning method LAST, which possesses merits of both PEFT and side-tuning. It significantly reduces memory usage and time consumption during finetuning and achieves superior accuracy over previous state-of-the-art PEFT methods. We showed that a side network based on low-rank attention can well learns taskspecific knowledge even if the backbone features are frozen. We believe this finding can inspire more efficient finetuning methods. We also proved that intermediate features added to the side-network should be corrected as to recover backbone representation. Given its small GPU memory footprint, fast training speed, parallel training capability, parameter-efficiency and high accuracy, LAST is an excellent choice for visual adaptation.

One limitation is that it is not convenient to transfer

LAST to other backbone networks. It is worthwhile extending LAST to other models (*e.g.*, ResNet, DenseNet) and other visual adaptation tasks (*e.g.*, object detection and image generation). It is also promising to apply LAST on large language models, although our GPU resources are limited to conduct those experiments.

References

- Jimmy Lei Ba, Jamie Ryan Kiros, and Geoffrey E Hinton. Layer normalization. *arXiv preprint arXiv:1607.06450*, 2016. 3
- [2] Alexei Baevski and Michael Auli. Adaptive input representations for neural language modeling. In *International Conference on Learning Representations*, pages 1–11, 2019. 3
- [3] Shoufa Chen, Chongjian Ge, Zhan Tong, Jiangliu Wang, Yibing Song, Jue Wang, and Ping Luo. Adaptformer: Adapting vision transformers for scalable visual recognition. In Advances in Neural Information Processing Systems, pages 16664–16678, 2022. 2, 4, 6, 7
- [4] Alexey Dosovitskiy, Lucas Beyer, Alexander Kolesnikov, Dirk Weissenborn, Xiaohua Zhai, Thomas Unterthiner, Mostafa Dehghani, Matthias Minderer, Georg Heigold, Sylvain Gelly, Jakob Uszkoreit, and Neil Houlsby. An image is worth 16x16 words: Transformers for image recognition at scale. In *International Conference on Learning Representations*, pages 1–21, 2021. 3
- [5] Timnit Gebru, Jonathan Krause, Yilun Wang, Duyun Chen, Jia Deng, and Li Fei-Fei. Fine-grained car detection for visual census estimation. In *Proceedings of the AAAI Conference on Artificial Intelligence*, 2017. 6
- [6] Kaiming He, Xiangyu Zhang, Shaoqing Ren, and Jian Sun. Deep residual learning for image recognition. In Proceedings of the IEEE Conference on Computer Vision and Pattern Recognition, pages 770–778, 2016. 3
- [7] Kaiming He, Xinlei Chen, Saining Xie, Yanghao Li, Piotr Dollár, and Ross Girshick. Masked autoencoders are scalable vision learners. In *Proceedings of the IEEE/CVF Conference on Computer Vision and Pattern Recognition*, pages 16000–16009, 2022. 1
- [8] Xuehai He, Chunyuan Li, Pengchuan Zhang, Jianwei Yang, and Xin Eric Wang. Parameter-efficient model adaptation for vision transformers. In *Proceedings of the AAAI Conference on Artificial Intelligence*, pages 817–825, 2023. 1, 7
- [9] Geoffrey Hinton, Oriol Vinyals, and Jeff Dean. Distilling the knowledge in a neural network. arXiv preprint arXiv:1503.02531, 2015. 2
- [10] Neil Houlsby, Andrei Giurgiu, Stanislaw Jastrzebski, Bruna Morrone, Quentin De Laroussilhe, Andrea Gesmundo, Mona Attariyan, and Sylvain Gelly. Parameter-efficient transfer learning for NLP. In *International Conference on Machine Learning*, pages 2790–2799, 2019. 1, 2
- [11] Edward J Hu, Yelong Shen, Phillip Wallis, Zeyuan Allen-Zhu, Yuanzhi Li, Shean Wang, Lu Wang, and Weizhu Chen. LoRA: Low-rank adaptation of large language models. In *International Conference on Learning Representation*, pages 1–13, 2022. 1, 2, 3, 5, 6, 7, 8

- [12] Menglin Jia, Luming Tang, Bor-Chun Chen, Claire Cardie, Serge Belongie, Bharath Hariharan, and Ser-Nam Lim. Visual Prompt Tuning. In *European Conference on Computer Vision*, pages 709–727. Springer, 2022. 1, 2, 6, 7, 8
- [13] Shibo Jie and Zhi-Hong Deng. FacT: Factor-tuning for lightweight adaptation on vision transformer. In *Proceedings of the AAAI Conference on Artificial Intelligence*, pages 1060–1068, 2023. 6, 7
- [14] Rabeeh Karimi Mahabadi, James Henderson, and Sebastian Ruder. Compacter: Efficient low-rank hypercomplex adapter layers. pages 1022–1035, 2021. 6, 7
- [15] Aditya Khosla, Nityananda Jayadevaprakash, Bangpeng Yao, and Fei-Fei Li. Novel dataset for fine-grained image categorization. In First Workshop on Fine-Grained Visual Categorization, IEEE Conference on Computer Vision and Pattern Recognition, 2011. 6
- [16] Diederik P Kingma and Jimmy Ba. Adam: A method for stochastic optimization. In *International Conference on Learning Representations*, pages 1–11, 2015. 6
- [17] Xiang Lisa Li and Percy Liang. Prefix-Tuning: Optimizing continuous prompts for generation. In *Proceedings of the* 59th Annual Meeting of the Association for Computational Linguistics, pages 4582–4597, 2021. 1
- [18] Dongze Lian, Daquan Zhou, Jiashi Feng, and Xinchao Wang. Scaling & amp; Shifting Your Features: A new baseline for efficient model tuning. In Advances in Neural Information Processing Systems, pages 109–123, 2022. 1, 5
- [19] Maria-Elena Nilsback and Andrew Zisserman. Automated flower classification over a large number of classes. In *Indian Conference on Computer Vision, Graphics & Image Processing*, pages 722–729, 2008. 6
- [20] Maxime Oquab, Timothée Darcet, Théo Moutakanni, Huy Vo, Marc Szafraniec, Vasil Khalidov, Pierre Fernandez, Daniel Haziza, Francisco Massa, Alaaeldin El-Nouby, et al. Dinov2: Learning robust visual features without supervision. arXiv preprint arXiv:2304.07193, 2023. 1, 6, 8
- [21] Adam Paszke, Sam Gross, Francisco Massa, Adam Lerer, James Bradbury, Gregory Chanan, Trevor Killeen, Zeming Lin, Natalia Gimelshein, Luca Antiga, Alban Desmaison, Andreas Kopf, Edward Yang, Zachary DeVito, Martin Raison, Alykhan Tejani, Sasank Chilamkurthy, Benoit Steiner, Lu Fang, Junjie Bai, and Soumith Chintala. PyTorch: An imperative style, high-performance deep learning library. In Advances in Neural Information Processing Systems, pages 8026–8037, 2019. 6
- [22] Alec Radford, Jong Wook Kim, Chris Hallacy, Aditya Ramesh, Gabriel Goh, Sandhini Agarwal, Girish Sastry, Amanda Askell, Pamela Mishkin, Jack Clark, et al. Learning transferable visual models from natural language supervision. In *Proceedings of the International Conference on Machine Learning*, pages 8748–8763, 2021. 1
- [23] Colin Raffel, Noam Shazeer, Adam Roberts, Katherine Lee, Sharan Narang, Michael Matena, Yanqi Zhou, Wei Li, and Peter J Liu. Exploring the limits of transfer learning with a unified text-to-text transformer. *The Journal of Machine Learning Research*, 21(140):1–67, 2020. 1, 2
- [24] Olga Russakovsky, Jia Deng, Hao Su, Jonathan Krause, Sanjeev Satheesh, Sean Ma, Zhiheng Huang, Andrej Karpathy,

Aditya Khosla, Michael Bernstein, Alexander C. Berg, and Li Fei-Fei. ImageNet large scale visual recognition challenge. *IJCV*, 115(3):211–252, 2015. 6, 8

- [25] Yi-Lin Sung, Jaemin Cho, and Mohit Bansal. LST: Ladder Side-Tuning for parameter and memory efficient transfer learning. In *Advances in Neural Information Processing Systems*, pages 12991–13005, 2022. 1, 2, 3, 5, 6, 7, 8
- [26] Yi-Lin Sung, Jaemin Cho, and Mohit Bansal. VL-Adapter: Parameter-efficient transfer learning for visionand-language tasks. In *Proceedings of the IEEE/CVF Conference on Computer Vision and Pattern Recognition*, pages 5227–5237, 2022. 1
- [27] Grant Van Horn, Steve Branson, Ryan Farrell, Scott Haber, Jessie Barry, Panos Ipeirotis, Pietro Perona, and Serge Belongie. Building a bird recognition app and large scale dataset with citizen scientists: The fine print in fine-grained dataset collection. In *IEEE Conference on Computer Vision* and Pattern Recognition, pages 595–604, 2015. 6
- [28] Ashish Vaswani, Noam Shazeer, Niki Parmar, Jakob Uszkoreit, Llion Jones, Aidan N Gomez, Łukasz Kaiser, and Illia Polosukhin. Attention is all you need. In Advances in Neural Information Processing Systems, pages 6000–6010, 2017. 2
- [29] Catherine Wah, Steve Branson, Peter Welinder, Pietro Perona, and Serge Belongie. The Caltech-UCSD Birds-200-2011 Dataset. Technical Report CNS-TR-2011-001, California Institute of Technology, 2011. 6
- [30] Qiang Wang, Bei Li, Tong Xiao, Jingbo Zhu, Changliang Li, Derek F Wong, and Lidia S Chao. Learning deep transformer models for machine translation. In *Proceedings of the 57th Annual Meeting of the Association for Computational Linguistics*, pages 1810–1822, 2019. 3
- [31] Dongshuo Yin, Yiran Yang, Zhechao Wang, Hongfeng Yu, Kaiwen Wei, and Xian Sun. 1% vs 100%: Parameterefficient low rank adapter for dense predictions. In Proceedings of the IEEE/CVF Conference on Computer Vision and Pattern Recognition, pages 20116–20126, 2023. 1
- [32] Elad Ben Zaken, Shauli Ravfogel, and Yoav Goldberg. Bit-Fit: Simple parameter-efficient fine-tuning for transformerbased masked language-models. In *Proceedings of the 60th Annual Meeting of the Association for Computational Linguistics*, pages 1–9, 2022. 4, 6, 7
- [33] Xiaohua Zhai, Joan Puigcerver, Alexander Kolesnikov, Pierre Ruyssen, Carlos Riquelme, Mario Lucic, Josip Djolonga, Andre Susano Pinto, Maxim Neumann, Alexey Dosovitskiy, et al. A large-scale study of representation learning with the visual task adaptation benchmark. *arXiv preprint arXiv:1910.04867*, 2019. 1, 6
- [34] Jeffrey O Zhang, Alexander Sax, Amir Zamir, Leonidas Guibas, and Jitendra Malik. Side-Tuning: a baseline for network adaptation via additive side networks. In *European Conference on Computer Vision*, pages 698–714. Springer, 2020. 2, 3

Low-rank Attention Side-Tuning for Parameter-Efficient Fine-Tuning

Supplementary Material

1. Ablations on FFN in LAST

To further explore the effectiveness of using only low-rank attention in LAST, we conduct ablation studies on using feed-forward network (FFN) in LAST, following default settings on VTAB-1K with ViT-B backbone. Like stardard ViTs, we use GELU non-linearity in FFN. Results are shown in Table 6. We can observe that replacing low-rank attention with FFN will cause dramatic drop of average accuracy no matter what hidden dimension we choose. On the other hand, adding an FFN after each attention module will not bring about noticeable improvement, the average accuracy may even drop slightly when h = 256. Meanwhile, the large FFN poses extra parameters and memory consumption to the side network, which can not be neglected.

These results empirically corroborate the design of using only low-rank attention in side network.

Attention	FFN	h	Mean Acc	Mem (GB)	Params (M)
			57.6	0.57	0
	\checkmark	64	72.1	1.19	1.32
	\checkmark	256	72.9	1.39	5.29
\checkmark			76.5	1.33	0.66
\checkmark	\checkmark	64	76.6	1.90	1.98
✓	\checkmark	256	76.3	2.08	5.95

Table 6. Ablation results on whether using FFN in side network, h decides the hidden dimension in FFN. "Mean acc" is groupwise average accuracy over three task groups of VTAB-1K. Using neither attention nor FFN in side network denotes linear probing. And using only attention denotes default LAST.

2. Effect of increasing stack factor *T*

In this part, we further test the performance of LAST when a larger stack factor T is adopted (*i.e.*, T > 2). We test different choices of T from 1 to 5 with the default setting on VTAB-1K using ViT-B as backbone. As shown in Figure 4, the overall accuracy gets higher when we increase T from 1 to 2. But in most cases (*i.e.*, g = 2, 3, 4), overall accuracy do not benefit from a larger T, and may even drop when T keeps increasing. The only exception is when g = 6, T = 3 leads to the best average accuracy of 75.4%, but this is still far below results from taking a smaller gap factor g. Therefore, selecting T = 2 is enough for LAST to work properly in most cases.

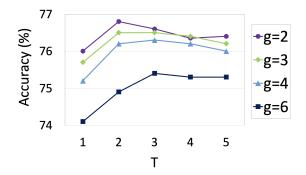


Figure 4. Effect of varying T in LAST. Y-axis represents the group-wise average accuracy on VTAB-1K.

Method	Training speed (ms/batch)	GPU mem (GB)
Full finetuning	582	6.09
Linear probing	205	0.57
LoRA [1]	525	3.40
FacT [3]	398	4.81
BitFit [6]	438	3.80
VPT-Deep [2]	603	5.63
LST [4]	364	2.65
LAST (ours)	281	1.33

Table 7. Traning speed and GPU memory usage comparison between different finetuning methods. Experiments are conducted on ViT-B with batch size 32, image size 224×224 and without mixed precision training on an NVIDIA TITAN-Xp GPU.

3. Training speed and GPU memory usage

We list the training speed and GPU memory usage during finetuning of multiple methods in detail. We use *torch.cuda.max_memory_allocated()* function to record peck memory usage during finetuning. Results are given in Table 7. LAST enjoys significantly faster training speed and smaller GPU memory usage compared to other finetuning methods.

4. Visualization on VTAB datasets

We also visualize the feature distribution from different finetuning methods via t-SNE [5] on VTAB datasets. We choose three downstream tasks from three task groups in VTAB-1K. Results are shown in Figure 5. LAST achieves better clustering results compared to linear probing, full finetuning and another PEFT method LoRA.

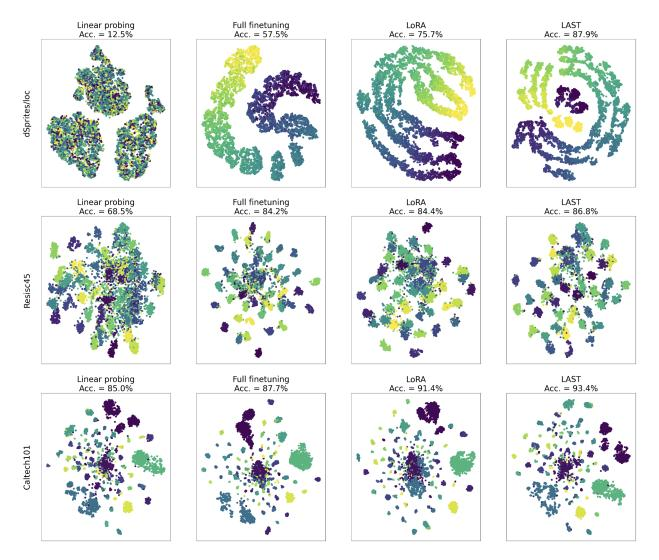


Figure 5. t-SNE Visualization of feataure distribution from four different finetuning methods: linear probing, full finetuning, LoRA and our LAST. "dSprites/loc" dataset comes from "Structured" group of VTAB-1K, "Resisc45" from "Specialized" group and "Caltech101" from "Natural" group. Dots of different colors belong to different categories. (Best viewed in color.)

References

- Edward J Hu, Yelong Shen, Phillip Wallis, Zeyuan Allen-Zhu, Yuanzhi Li, Shean Wang, Lu Wang, and Weizhu Chen. LoRA: Low-rank adaptation of large language models. In *International Conference on Learning Representation*, pages 1–13, 2022. 2
- [2] Menglin Jia, Luming Tang, Bor-Chun Chen, Claire Cardie, Serge Belongie, Bharath Hariharan, and Ser-Nam Lim. Visual Prompt Tuning. In *European Conference on Computer Vision*, pages 709–727. Springer, 2022. 2
- [3] Shibo Jie and Zhi-Hong Deng. FacT: Factor-tuning for lightweight adaptation on vision transformer. In *Proceed*ings of the AAAI Conference on Artificial Intelligence, pages 1060–1068, 2023. 2
- [4] Yi-Lin Sung, Jaemin Cho, and Mohit Bansal. LST: Lad-

der Side-Tuning for parameter and memory efficient transfer learning. In *Advances in Neural Information Processing Systems*, pages 12991–13005, 2022. 2

- [5] Laurens van der Maaten and Geoffrey Hinton. Visualizing data using t-sne. *Journal of Machine Learning Research*, 9 (86):2579–2605, 2008. 2
- [6] Elad Ben Zaken, Shauli Ravfogel, and Yoav Goldberg. BitFit: Simple parameter-efficient fine-tuning for transformer-based masked language-models. In *Proceedings of the 60th Annual Meeting of the Association for Computational Linguistics*, pages 1–9, 2022. 2