A Systematic Mapping Study of Digital Twins for Diagnosis in Transportation

Liliana M. Prikler^{1,*} and Franz Wotawa¹ ¹Graz University of Technology, Graz, Austria liliana.prikler@ist.tugraz.at, wotawa@ist.tugraz.at *corresponding author

Abstract—In recent years, digital twins have been proposed and implemented in various fields with potential applications ranging from prototyping to maintenance. Going forward, they are to enable numerous efficient and sustainable technologies, among them autonomous cars. However, despite a large body of research in many fields, academics have yet to agree on what exactly a digital twin is - and as a result, what its capabilities and limitations might be. To further our understanding, we explore the capabilities of digital twins concerning diagnosis in the field of transportation. We conduct a systematic mapping study including digital twins of vehicles and their components, as well as transportation infrastructure. We discovered that few papers on digital twins describe any diagnostic process. Furthermore, most existing approaches appear limited to system monitoring or fault detection. These findings suggest that we need more research for diagnostic reasoning utilizing digital twins.

Keywords–Digital twin, diagnosis, systematic mapping study

1. INTRODUCTION

Transportation – moving people or goods from one place to another – is an essential process of many human-engineered systems. For example, we construct machines such as bicycles, cars, or trains to move people or goods faster, whereas streets, roads, and rails provide clear paths and surfaces to move on¹. However, engineered systems may fail and potentially lead to harm and health risks for involved people. For example, when an incident such as a car crash occurs, it is all too plain to see that it did, and what happened at the point of contact is also often visible in the remains. However, even if the events leading up to the car crash are known, the question of whether someone could prevent it often sparks an entirely different debate.

The situation becomes even more critical when those systems gain autonomy. In contrast to ordinary cars, where a driver is able (and supposed to) intervene in case of a fault, no driver can take control of a fully autonomous vehicle without a steering wheel. Hence, the car itself needs to perform a fully automated diagnosis of any failure that might occur during operation – from detecting that a failure did indeed occur to finding its root cause and finally repairing the affected part

¹For the remainder of this paper, we only consider transportation via land routes using such vehicles.

or mitigating the failure. For mitigating a failure, a minimumrisk maneuver might be carried out². In the case of repair, the vehicle might use spare parts or other means of redundancy to restore proper system functionality for some duration.

In order to reason about the world around us – both diagnostically and more broadly – we rely on models that abstract complex behavior. However, due to simplification, these models are necessarily wrong, and sometimes (due to oversimplification) even harmfully wrong. The inferences we draw from such models can however only be as accurate as the models themselves. Therefore, it is believed that in order to only draw correct inferences, we need a model that fully replicates our subject of interest. This replica is the digital twin, and its behavior should mimic that of the subject, no matter which experiment is performed (cf. [1]).

This notion of a digital twin, while capturing the term's natural meaning, is however not a useful one. In practice, when researchers or engineers are tasked to create a digital twin, they inevitably apply their own judgment of "realistic enough". This judgment, in turn, may or may not be guided by metrics, such as how frequently we update the digital twin with actual measurements, how detailed it is, etc. (cf. [2], [3]). Thus, for any particular "digital twin", the questions of whether it is a truthful reflection of the physical world and, more importantly, whether it is useful for drawing inferences remain. To find out, one typically has to study its applications in context.

Given the importance of diagnosis for preventing harm in the case of autonomous systems and the need for models (or "digital twins") to carry out reasoning tasks, we are interested in obtaining the current state of the art in research in this intersection. It is worth noting that there exists already a sizable body of secondary literature on digital twins, including reviews (systematic or otherwise), surveys and gap analyses. These reviews cover manufacturing [4], maintenance [5], safety management [6], civil engineering [7]-[9], batteries and battery management systems [10]–[13], electric and autonomous vehicles [13]-[15], and transportation [16], [17] among others. However, we did not find any work that sufficiently discusses the issue of diagnosis among them. Therefore, we conduct a systematic mapping study of digital twins performing diagnosis on transport systems. In the study, we consider applications in vehicles and their components

²Stopping immediately in case of a failure can be dangerous, e.g., on the middle of a highway or after a curve in a tunnel. Hence, the car must be able to carry out a more sophisticated maneuver without inducing gratuitous risks.

©2023 IEEE. Personal use of this material is permitted. Permission from IEEE must be obtained for all other uses, in any current or future media, including reprinting/republishing this material for advertising or promotional purposes, creating new collective works, for resale or redistribution to servers or lists, or reuse of any copyrighted component of this work in other works. The published version of this paper is available under the DOI 10.1109/DSA59317.2023.00058.

and supporting infrastructure with a diagnosis more concretely aimed at monitoring these systems, detecting and localizing faults within them, or deriving potential mitigation or repair strategies. With respect to these definitions, we aim to answer the following research questions:

- RQ1: How many published research papers are available that discuss digital twins as a means of performing diagnosis in transportation systems?
- RQ2: What are the types of digital twins published so far?
- RQ3: How can trends and corresponding challenges be characterized?

We structure the rest of this paper as follows: In Section 2, we describe the methodology we used to conduct our mapping study. In Sections 3 to 5 we set out to answer the raised research questions. We start by listing the applications of digital twins in Section 3, then categorize them into different types in Section 4, and finally discuss trends and issues in Section 5. In Section 6 we conclude our findings.

2. Methodology

We conducted a systematic mapping study following the guidelines of Kitchenham and Charters [18] as outlined in the following paragraphs.

a) Search strategy: We searched ACM, IEEE, and Scopus for papers containing at least one of the keywords in each of the categories "digital twin", "diagnosis", and "transportation" within their titles, abstracts or keywords. The individual keywords were

digital twins "digital twin", "digital twins"

- **diagnosis** "diagnosis", "diagnostics", "monitoring", "repair", any pair of ("fault", "error", "anomaly") × ("detection", "localization", "isolation", "mitigation")
- transportation "automotive", "automobile", "bus", "car", "cars", "railway", "road", "traffic", "transit", "transport", "transportation", "vehicle", "vehicles"
- b) Study selection: Having received an initial set of candidates
- from the above searches, we applied the inclusion criteria
- IN1: title, keywords, or abstract refer to the application of digital twins to diagnosis (or similarly fault detection, etc.),
- IN2: full text available in English (translations allowed), and
- IN3: published in a peer-reviewed venue since January 1, 2012 or slated for publication as of July 15, 2022,
- and exclusion criteria
- EX1: paper already considered (i.e., a duplicate),
- EX2: none of the abstract, introduction, or conclusion connects the digital twin, diagnosis and a use case in transportation together³,
- EX3: said transportation is not facilitated through a vehicle,
- EX4: said vehicle does not travel via land routes, such as streets, roads, tracks, etc.
- to filter relevant papers.

We applied backward and forward snowballing as outlined by Wohlin [19] with a preference towards using COCI [20] and CROCI [21] to quickly retrieve DOIs whenever possible. We minimized the overhead incurred by potential rollbacks by annotating our bibliography entries with a list of entries citing them. These citation edges would then form a graph, wherein any included paper could be traced back to a paper within the initial set.

c) Data extraction: Having collected all the papers that we would consider relevant with reference to inclusion and exclusion criteria, we extracted both bibliographic metadata and actual information (listed in Table I) from them. In our extraction process, we would sometimes discover that two papers were describing the identical twin, potentially at different stages of implementation. In order not to skew our results, we merged these papers into a single record.

 TABLE I

 INFORMATION EXTRACTED PER PAPER. IF MULTIPLE PAPERS DESCRIBE

 THE SAME TWIN, THEN THEIR INFORMATION IS SHARED.

Key	Value
subject	What is being digitally twinned
model	What information is captured
purpose	For which end the digital twin is created
method	How a diagnosis is performed
storage	In which digital space the twin lives
lifecycle	When in the lifecycle of the subject, the digital
	twin is being used
step	Which diagnosis steps are performed
status	How close (roughly) this digital twin is to being
	realized
note	Additional notes

d) Data synthesis: We performed narrative and qualitative data synthesis. While some of our research questions are quantitative (e.g., concerning the number of papers published) or partially quantitative (e.g., trends and issues), the data found in the studies are overwhelmingly qualitative. As a result, we can report little more than the number of papers using similar approaches or having made similar findings in that regard.

e) Limitations: While we adhere to the principles outlined by Kitchenham and Charters [18], some choices were made at various steps in the study process that could significantly alter the results produced. We discuss these choices below.

Our search strategy only mentions "digital twin" and its plural as synonyms to digital twins, when in fact, synonyms such as "mirrored spaces" [1] or "as-is building information model" [8] do exist. We choose to follow a descriptive rather than prescriptive approach here; reporting what other researchers label as digital twin rather than what some wish to be labeled as such.

Our selection criteria specifically mention published articles and might thus be prone to publication bias, as well as biases introduced by the search engines used. We do somewhat address these biases by scanning conference proceedings, but

 $^{^{3}}$ We added this criterion, because some abstracts were vague enough to fit IN1, but the paper itself was actually unrelated. It compensates for the over-eagerness of the inclusion criteria after the full text has been obtained.

(w.r.t. Kitchenham and Charters [18]) lack the means to assess them otherwise.

While we did not perform any explicit study assessment, we will note the failure to provide any of the data in Table I as a potential lack. This lack should, however, not influence the results we report beyond debates about the proper denominator for our findings.

3. DIAGNOSTIC APPLICATIONS OF DIGITAL TWINS

Our search yielded 4 results from ACM, 50 results from IEEE, and 277 results from Scopus. We found 56 further candidates through snowballing - of which we included 34 - and 1 candidate through the scanning of proceedings.

We discarded 51 duplicates and 226 papers that did not fit our selection criteria. Remaining were 91 primary sources and 20 reviews. Of the primary papers, one did not provide any useful information w.r.t. Table I – thus, we effectively only reviewed 90 papers (88 post-merge).

In Figure 1 we give an overview of the number of papers by year. Note, that we report numbers only for papers published since 2017 – while we did indeed include papers published since 2012 in our search, few results in the range from 2012 to 2016 were yielded, none of which matched our selection criteria. Further note, that we only provide the post-merge count and that only papers within the same year have been merged.

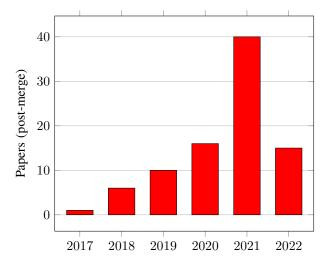


Figure 1. Number of papers (post-merge) by year. We shortened the time axis to the span 2017-2022, as no paper published before 2017 matched the inclusion criteria.

An overview of the subjects being digitally twinned is given in Table II. Each subject falls within one or more groups – typically just one, but there are some instances in which the boundaries are fluid, for example, the digital twin created in [22]. Similarly, researchers may digitally twin more than one subject for a given paper. For instance, they might create several digital twins for vehicles and pedestrians, which would result in a digital twin of a traffic scenario. In short, a single paper can fall into multiple groups by either of the above.

TABLE II SUMMARY OF DIGITAL TWIN SUBJECTS, ALSO CALLED "REAL TWINS" OR "PHYSICAL TWINS" IN LITERATURE.

Subject	Citations	
components		
batteries	[23] [24] [25] [26] [27] [28] [29]	
	[30] [31] [32] [33] [34] [35]	
brakes	[36] [37] [38], [39]	
wheels	[40] [22]	
other	[41] [42] [43] [22] [44] [45] [46]	
environment		
bridges	[47] [48] [49] [50] [51] [52] [53]	
	[54] [55] [56] [57] [58] [59] [60]	
railway	[61] [62] [22] [63] [64] [65] [66]	
	[67] [68]	
roads	[69] [70] [71] [72] [73] [74]	
traffic	[75] [76] [77] [78] [79] [80] [81]	
	[82] [59]	
other	[83] [84] [85], [86] [87] [88]	
people		
cyclists	[85], [86] [80]	
drivers	[89] [90] [91]	
human beings	[81]	
passengers	[92] [93]	
pedestrians	[90] [85], [86] [87] [80]	
vehicles		
automated guided	[94] [95]	
vehicles		
cars	[96] [78] [80]	
haulers	[97]	
trucks	[98]	
trains	[99]	
unspecified	[89] [70] [83] [92] [93] [90] [91]	
	[94] [95] [87] [100] [71] [101] [102]	
	[103] [104] [81] [82]	
networks	[105] [106]	

As we can see, most papers are interested in the "environment", comprising infrastructure from the more commonly considered bridges, railways and roads to the less frequent charging piles, bike stores and subway stations, which fall under "other", as well as the word "infrastructure" itself, "traffic" and the word "environment" itself, which also falls under "other". Vehicle components (batteries, brakes and wheels, as well as drive systems, motors, pantographs, powertrains, propulsion drives and transmissions under "other") are slightly less often digitally twinned than the vehicles (cars, trains, trucks, as well as "vehicle") themselves.⁴ The most petite group form people, which can be cyclists, drivers, passengers, pedestrians, or simply "human beings".

 $^{^4}$ We also count digital twins of vehicular networks as digital twins of vehicles, as they are built on top of some model for the vehicles themselves. One could alternatively assign them towards infrastructure.

Given this wide array of subjects, there is similarly a wide array of purposes – from estimating the state of charge or remaining useful life in a battery to provide early safety warnings between a group of bridges. For a proper analysis, we must therefore limit ourselves to each domain in turn.

Starting with infrastructure, we find a number of applications for bridges, as well as an early warning system for a bridge group described in [57]. While the wordings are indeed still very diverse, it becomes pretty clear that interest is mostly focused on various aspects of structural health monitoring, particularly under load. Key purposes are detecting structural damage [48], assessing or predicting the bridge's behaviour [47], [49], [53], [55], [60], predicting its remaining life [59], and enabling new maintenance paradigms such as preventive maintenance [52]. An interesting outlier is given in [54]. While their work is performed on a bridge, they are concerned about the flatness of the road on top.

 TABLE III

 Applications of digital twins in trains and railways.

purpose
decrease failure risk, pre-
dict destruction of electric
equipment
determine track load, calcu-
late structural stress
enable new maintenance
paradigms
monitor state of railway in-
frastructure and vehicle, en-
able prognostic health man-
agement
estimate stress change
predictive maintenance
enable safe train operations
forecast remaining useful
life, prescribe maintenance
plans
improve infrastructure man-
agement, ensure safety
integrate models into holis-
tic platform

On the topic of roads, structural health monitoring reappears as a purpose [72], combined with detecting pavement distress [73]. Finally, digital twins can also be applied in the planning stage [69] to determine road use and load, and during road construction, for instance, to monitor compaction quality. [74].

Table III lists applications of digital twins towards trains and railway infrastructure. Estimating stress in tracks [62] and turnouts [63] appear as focuses on their own, as does estimating the position and adhesion of wheels [40]. Researchers are also concerned about decreasing the risk of failure and operating trains safely [61], [65]. Further, digital twins are to serve new maintenance paradigms, such as predictive maintenance [64], [99].⁵ Within the context of railways, we also see that vehicle and infrastructure is sometimes hard to separate. As pointed out in [22], detected faults can have their origins in either the twinned component of the infrastructure it interacts with, and more work is needed to figure out which of the two is faulty.

In the domain of vehicle components, we find that digital twins of batteries have very well defined (and often abbreviated) common purposes. Particularly, those are estimation of state of charge [24], [26], [30], [31], [34], [35], state of health [26], [30], [35], state of power [35] remaining useful life [23], [28], voltage [31], or parameter and state estimation in general [32]. Battery digital twins are also used to evaluate [27] and decelerate [28] performance degradation as well as "fulfill[ing] services for different stakeholders" [25].

Concerning other components, we again find digital twins used for estimating remaining useful life and maintenance [36], [37], [41]. As with batteries, estimation of the current state and parameters is performed on powertrains [45] and supercapacitors [46]. In addition, however, we also see an application of digital twins towards diagnosing the internal faults of an automated brake system [38], [39].

Once humans are introduced as an entity to be twinned, the focus appears to shift towards predicting intentions. In the context of transportation, this often concerns intentions and behaviours of drivers [81], [89], [90]. However, digital twins have also been proposed towards predicting passenger flow in public transport [92], visualizing traffic [87], identifying and avoiding potential crashes [80], [90] and "enabling autonomous vehicles" [78], [102].

Some of the applications of human digital twins are found in the context of "smart" cities. Naturally, stakeholders such as public transport agencies [93] and bike rental services [85], [86] are interested in reliable and valuable data for improving their services. People also need to be surveilled as potential criminals or to aid insurance companies [102]. Sometimes, we may argue that this data is collected in the service of the public interest. However, whether public interests are served and whether this data collection can be justified needs to be critically evaluated - for a lengthier discussion, see Section 5. Table IV lists applications of digital twins towards vehicles, with trains (already mentioned in Table III) and human digital twins being excluded. Predicting failures and planning maintenance [98], as well as notifying drivers of failures that have occurred [100] are mentioned as potential use cases for digital twins. In electric vehicles, there is also some overlap between vehicle digital twins and battery digital twins, as the former are also used to estimate battery consumption [103] or evaluate the efficiency of charging policies [83]. As with human digital twins, surveillance of both legal and illegal behavior is a further use case for vehicle digital twins [71]. In autonomous vehicles, however, there are also efforts to create digital twins of other vehicles to monitor as traffic participants [78], [90],

⁵Errandonea, Beltrán, and Arrizabalaga [5] discuss the difference between predictive and preventive maintenance in greater detail.

TABLE IV Applications of vehicle digital twins (sans trains).

subject	purpose	
trucks [98]	predict failures, plan maintenance	
electric vehicle,	evaluate efficiency of charging	
charging piles [83]	policies	
software-	verify routing schemes	
defined vehicular		
networks [105]		
automated guided	reduce collisions between multi-	
vehicle, factory	ple vehicles	
floor [94]		
solar car [96]	estimate energy consumption	
automated guided ve-	ease development of robots, raise	
hicle [95]	alerts when robot and simulation	
	behaviour diverge	
autonomous	identify potential platooning	
haulers [97]	threats	
hybrid electric vehi-	notify drivers about failures	
cle [100]		
vehicles, road [71]	detect diversions, detect red light	
	running, detect illegal parking	
vehicular edge net-	detect suspicious objects and be-	
works [106]	haviour	
vehicles [101]	detect GNSS attacks	
agricultural	correct steering direction	
vehicle [107]		
electric vehicle [103]	predict energy consumption	
vehicles [104]	detect unsafe traffic events	
vehicles, traffic [82]	propose eco-routing strategies,	
	mitigate carbon emissions	

[91].

With some autonomous functions relying on vehicular networks for the transmission of reliable data, traffic in the physical space is, however not the only traffic to consider. In the context of vehicular networks, digital twins may be used to define efficient routing schemes [105], but there is also a need to watch out for attacks [101] and more generally evaluate the trustworthiness of other nodes within the network [106].

Some digital twins failed to match any of the previously mentioned categories by means of subject matching. These concern an "environment" or "traffic" itself, and are used to estimate traffic [84], estimating speed and volume of traffic [79], or detecting pedestrians [76], [77] and vehicles [77].

4. TYPES OF DIGITAL TWINS

While some classifications of digital twins exist, few of them make sense when trying to apply them towards diagnosis. The distinction between digital twin prototypes and instances as proposed by Grieves and Vickers [1] for instance, has little meaning in this context. While the diagnosis may be performed on prototypes to discover design flaws, most meaningful applications – specifically those at runtime – require instances. The distinction between digital model, shadow, and

twin introduced in [4] might for some be an improvement as it divides digital twins from somehow lesser technologies. For diagnosis, however, a digital shadow would already be sufficient. Furthermore, a digital twin without proper diagnosis should be considered harmful, as faults injected in one part of the twin – e.g. faulty sensor readings – would have severe implications for the digital twin itself, as well as other digital twins and systems relying on it.

Therefore, we must accept that a digital twin refers to a model or a collection of models researchers have labeled as such. One of the easiest categorizations is to split the twin back up into its constituent models. A summary of the models we found is given in Table V.

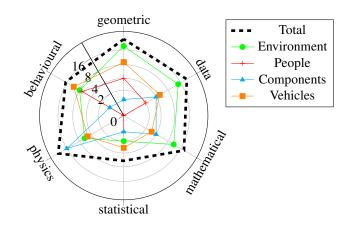


Figure 2. Models of digital twins split by application area.

We can draw apparent correlations between the context in which the digital twin is created and the models used for the purposes it serves. As seen in Figure 2, environmental models are mostly geometric (including many building information models), but mathematical models such as finite element models serve similar purposes. Physics models, including various models of batteries, are the most pronounced in components. Considering humans and vehicles, geometry – that is, where they are, how large they are, and where they move to - and behavior are the essential information. All of the above may also be available in data models, which are often used for machine learning or are themselves machine learning models.⁶ As digital twins consist of one or more models, diagnostic algorithms that can be applied to these individual models should be applicable to the digital twin. Though seemingly obvious, this conclusion need not necessarily hold, however. Constraints about real-time performance might make some algorithms infeasible. Algorithms that work well on small data sets but have lousy performance with high amounts of data also break down. To counter this drawback, surrogate models learned from the digital twin could be used in place of the actual twin [58]. However, even if those algorithms remained

⁶We distinguish between mathematical and physical and mathematical, statistical and data models based on seemingly arbitrary lines drawn from the model descriptions given by these papers. To us, it makes a qualitative difference whether a machine learning algorithm is fed "a bunch of data" or a finite-element model.

$\behavioural models \\ \behavioural models \\ \begin{tabular}{ c c c c c c c c c c c c c c c c c c c$	Model	Citations
other[23][89][83][93][108][90][91][61][97][100][106][65][88][81][82]geometric models[47][50][52][53]building information models[47][50][52][53]other[48][69][51][93](108][90][54][94][99][109][87][44][71][101][76][78][88][80]mathematical models[36][47]finite element models[36][47][49][50][55][62][56][99][57][66][59]other[41][43][38], [39]other[41][43][38], [39][96][110][63][104]statistical models[105]other[41][50][92][106][59]physics-based models[105][104]statistical models[105][104]statistical models[105][31]other[41][50][92][100][59][29][106][59]physics-based models[31][32][46][33][34][33][34][35]Doyle-Fuller-Newman models[31][34][35][29][04][23][45][36][37][83][40][28][56]<	behavioural models	
	agent-based models	[85], [86] [80]
	other	[23] [89] [83] [93]
		[108] [90] [91] [61]
[88] [81] [82] $geometric models$ building information models $[47] [50] [52] [53] [72]$ $[73] [74] [67]$ other $[48] [69] [51] [93]$ $[108] [90] [54] [94]$ $[99] [109] [87] [44]$ $[71] [101] [76] [78]$ $[88] [80]$ mathematical models $[36] [47] [49] [50] [52]$ $[55] [62] [56] [99] [57]$ $[66] [59]$ other $[41] [43] [38], [39] [96]$ $[110] [63] [104]$ statistical models $[105]$ other $[41] [50] [92] [106]$ $[59]$ physics-based models $[23] [24] [26] [29] [30]$ $[32] [46] [33] [34] [35]$ Doyle-Fuller-Newman models $[31] [32]$ lumped-element thermal models $[36] [37] [83] [40]$ $[36] [37] [83] [40]$ $[36] [37] [83] [40]$ $[36] [37] [83] [40]$ $[36] [37] [83] [40]$ $[36] [37] [83] [40]$ $[36] [44] [22] [58] [44]$ $[102] [64] [31] [77]$ $[88] [79] [67] [81] [68]$		
$\begin{array}{ c c c c c c c c c c c c c c c c c c c$		
$ \begin{array}{cccccccccccccccccccccccccccccccccccc$	geometric models	
$ \begin{array}{cccccccccccccccccccccccccccccccccccc$	building information models	[47] [50] [52] [53] [72]
$ \begin{bmatrix} 108 \\ 99 \\ 99 \\ 109 \\ 87 \\ 44 \\ 99 \\ 101 \\ 101 \\ 76 \\ 78 \\ 88 \\ 80 \end{bmatrix} $ $ \hline mathematical models \\ \hline 101 \\ 55 \\ 62 \\ 55 \\ 62 \\ 56 \\ 99 \\ 57 \\ 66 \\ 59 \\ \hline 110 \\ 63 \\ 104 \\ \hline 59 \\ \hline 110 \\ 63 \\ 104 \\ \hline 59 \\ \hline 110 \\ 63 \\ 104 \\ \hline 59 \\ \hline 110 \\ 63 \\ 104 \\ \hline 59 \\ \hline 110 \\ 63 \\ 104 \\ \hline 59 \\ \hline 110 \\ 63 \\ 104 \\ \hline 59 \\ \hline 110 \\ 63 \\ 104 \\ \hline 59 \\ \hline 110 \\ 63 \\ 104 \\ \hline 59 \\ \hline 110 \\ 63 \\ 104 \\ \hline 59 \\ \hline 110 \\ 63 \\ 104 \\ \hline 59 \\ \hline 110 \\ 63 \\ 104 \\ \hline 59 \\ \hline 110 \\ 63 \\ 104 \\ \hline 59 \\ \hline 110 \\ 63 \\ 104 \\ \hline 59 \\ \hline 110 \\ 63 \\ 104 \\ \hline 59 \\ \hline 105 \\ \hline 64 \\ 131 \\ 132 \\ \hline 102 \\ 64 \\ 131 \\ 77 \\ \hline 103 \\ 60 \\ 68 \\ \hline 64 \\ 64 \\ \hline 96 \\ 84 \\ 122 \\ 58 \\ 144 \\ 102 \\ 64 \\ 131 \\ 177 \\ \hline 88 \\ 79 \\ 67 \\ 81 \\ 79 \\ 67 \\ 81 \\ 167 \\ 81 \\ 102 \\ 64 \\ 131 \\ 177 \\ \hline 88 \\ 79 \\ 167 \\ 81 \\ 167 \\ 81 \\ 102 \\ 167 \\ 81 \\ 167 \\ 81 \\ 102 \\ 167 \\ 181 \\ 168 \\ \hline 81 \\ 102 \\ 167 \\ 181 \\ 168 \\ \hline 81 \\ 102 \\ 167 \\ 181 \\ 168 \\ \hline 81 \\ 102 \\ 167 \\ 181 \\ 168 \\ \hline 81 \\ 102 \\ 167 \\ 181 \\ 168 \\ \hline 81 \\ 102 \\ 167 \\ 181 \\ 168 \\ \hline 81 \\ 102 \\ 167 \\ 181 \\ 168 \\ \hline 81 \\ 102 \\ 167 \\ 181 \\ 168 \\ \hline 81 \\ 102 \\ 167 \\ 181 \\ 168 \\ \hline 81 \\ 102 \\ 167 \\ 181 \\ 168 \\ \hline 81 \\ 102 \\ 167 \\ 181 \\ 168 \\ \hline 81 \\ 102 \\ 167 \\ 181 \\ 168 \\ \hline 81 \\ 102 \\ 167 \\ 181 \\ 168 \\ \hline 81 \\ 102 \\ 167 \\ 181 \\ 168 \\ \hline 81 \\ 102 \\ 107 \\ 103 \\ 100$	-	[73] [74] [67]
	other	
$ \begin{bmatrix} 711 & [101] & [76] & [78] \\ \hline [88] & [80] \\ \hline \hline mathematical models \\ \hline finite element models \\ \hline [36] & [47] & [49] & [50] & [52] \\ \hline [55] & [62] & [56] & [99] & [57] \\ \hline [66] & [59] \\ \hline other \\ \hline [41] & [43] & [38], & [39] & [96] \\ \hline [110] & [63] & [104] \\ \hline statistical models \\ \hline hidden Markov models \\ \hline other \\ \hline [41] & [50] & [92] & [106] \\ \hline [59] \\ \hline physics-based models \\ \hline equivalent circuit models \\ \hline lumped-element thermal models \\ lumped-element thermal models \\ \hline other \\ \hline [32] & [46] & [33] & [34] & [35] \\ \hline other \\ \hline [36] & [37] & [83] & [40] \\ \hline [28] & [56] & [95] & [58] & [29] \\ \hline [107] & [103] & [60] & [68] \\ \hline other models \\ \hline data models \\ \hline lunct models \\ \hline lumped - lement \\ \hline lumped - lement thermal models \\ \hline other \\ \hline [36] & [37] & [83] & [40] \\ \hline [28] & [56] & [95] & [58] & [29] \\ \hline [107] & [103] & [60] & [68] \\ \hline other models \\ \hline lumped - lement \\ \hline lumped - lumpe$		
$ \begin{bmatrix} 711 & [101] & [76] & [78] \\ \hline [88] & [80] \\ \hline \hline mathematical models \\ \hline finite element models \\ \hline [36] & [47] & [49] & [50] & [52] \\ \hline [55] & [62] & [56] & [99] & [57] \\ \hline [66] & [59] \\ \hline other \\ \hline [41] & [43] & [38], & [39] & [96] \\ \hline [110] & [63] & [104] \\ \hline statistical models \\ \hline hidden Markov models \\ \hline other \\ \hline [41] & [50] & [92] & [106] \\ \hline [59] \\ \hline physics-based models \\ \hline equivalent circuit models \\ \hline lumped-element thermal models \\ lumped-element thermal models \\ \hline other \\ \hline [32] & [46] & [33] & [34] & [35] \\ \hline other \\ \hline [36] & [37] & [83] & [40] \\ \hline [28] & [56] & [95] & [58] & [29] \\ \hline [107] & [103] & [60] & [68] \\ \hline other models \\ \hline data models \\ \hline lunct models \\ \hline lumped - lement \\ \hline lumped - lement thermal models \\ \hline other \\ \hline [36] & [37] & [83] & [40] \\ \hline [28] & [56] & [95] & [58] & [29] \\ \hline [107] & [103] & [60] & [68] \\ \hline other models \\ \hline lumped - lement \\ \hline lumped - lumpe$		[99] [109] [87] [44]
[88] [80] $mathematical models$ finite element models $[36] [47] [49] [50] [52]$ $[55] [62] [56] [99] [57]$ $[66] [59]$ other $[41] [43] [38], [39] [96]$ $[110] [63] [104]$ $statistical models$ hidden Markov models $[105]$ other $[41] [50] [92] [106]$ $[59]$ $physics-based models$ equivalent circuit models $[23] [24] [26] [29] [30]$ $[32] [46] [33] [34] [35]$ Doyle-Fuller-Newman models $[31] [32]$ lumped-element thermal models mass-spring-damper models $[36] [37] [83] [40]$ $[28] [56] [95] [58] [29]$ $[107] [103] [60] [68]$ $other models$ $[98] [48] [92] [51]$ $[111] [27] [75] [54]$ $[96] [84] [22] [58] [44]$ $[102] [64] [31] [77]$ $[88] [79] [67] [81] [68]$		
mathematical models finite element models [36] [47] [49] [50] [52] [55] [62] [56] [99] [57] [66] [59] other [41] [43] [38], [39] [96] [110] [63] [104] statistical models [105] hidden Markov models [105] other [41] [50] [92] [106] statistical models [105] hidden Markov models [105] other [41] [50] [92] [106] guivalent circuit models [23] [24] [26] [29] [30] [32] [46] [33] [34] [35] [31] [32] poyle-Fuller-Newman models [31] [32] lumped-element thermal models [23] [45] mass-spring-damper models [70] other [36] [37] [83] [40] [28] [56] [95] [58] [29] [107] [103] [60] [68] other models [98] [48] [92] [51] [111] [27] [75] [54] [96] [84] [22] [58] [44] [102] [64] [31] [77] [88] [79] [67] [81] [68]		
$ \begin{array}{c} [55] \ [62] \ [56] \ [99] \ [57] \\ [66] \ [59] \\ [41] \ [43] \ [38], \ [39] \ [96] \\ [110] \ [63] \ [104] \end{array} \\ \hline \\ \hline \\ \hline \\ \hline \\ \hline \\ \hline \\ \\ \hline \\ \\ \hline \\ \hline \\ \hline \\ \\ \hline \\ \hline \\ \hline \\ \hline \\ \\ \hline \\ \hline \\ \hline \\ \hline \\ \\ \hline \hline \\ \hline \hline \\ \hline \\ \hline \\ \hline \hline \\ \hline \\ \hline \hline \hline \\ \hline \hline \hline \\ \hline \hline \\ \hline \hline \hline \\ \hline \hline \hline \\ \hline \hline \\ \hline \hline \hline \hline \\ \hline \hline \hline \\ \hline \hline \hline \\ \hline \hline $	mathematical models	
$ \begin{array}{c} [55] \ [62] \ [56] \ [99] \ [57] \\ [66] \ [59] \\ [41] \ [43] \ [38], \ [39] \ [96] \\ [110] \ [63] \ [104] \end{array} \\ \hline \\ \hline \\ \hline \\ \hline \\ \hline \\ \hline \\ \\ \hline \\ \\ \hline \\ \hline \\ \hline \\ \\ \hline \\ \hline \\ \hline \\ \hline \\ \\ \hline \\ \hline \\ \hline \\ \hline \\ \\ \hline \hline \\ \hline \hline \\ \hline \\ \hline \\ \hline \hline \\ \hline \\ \hline \hline \hline \\ \hline \hline \hline \\ \hline \hline \\ \hline \hline \hline \\ \hline \hline \hline \\ \hline \hline \\ \hline \hline \hline \hline \\ \hline \hline \hline \\ \hline \hline \hline \\ \hline \hline $	finite element models	[36] [47] [49] [50] [52]
$\begin{array}{cccccccccccccccccccccccccccccccccccc$		
other [41] [43] [38], [39] [96] [110] [63] [104] statistical models [105] other hidden Markov models [105] [59] other [41] [50] [92] [106] [59] physics-based models [23] [24] [26] [29] [30] [32] [46] [33] [34] [35] equivalent circuit models [23] [24] [26] [29] [30] [32] [46] [33] [34] [35] Doyle-Fuller-Newman models [31] [32] lumped-element thermal models [23] [45] mass-spring-damper models [70] other [36] [37] [83] [40] [28] [56] [95] [58] [29] [107] [103] [60] [68] other models [98] [48] [92] [51] [111] [27] [75] [54] [96] [84] [22] [58] [44] [102] [64] [31] [77] [88] [79] [67] [81] [68]		
	other	
statistical models hidden Markov models [105] other [41] [50] [92] [106] [59] physics-based models [23] [24] [26] [29] [30] equivalent circuit models [23] [24] [26] [29] [30] Doyle-Fuller-Newman models [31] [32] [46] [33] [34] [35] Doyle-Fuller-Newman models [31] [32] [45] [23] [45] mass-spring-damper models [70] [36] [37] [83] [40] other [36] [37] [83] [40] [28] [56] [95] [58] [29] [107] [103] [60] [68] [68] [68] [68] [68] [66] [64] [21] [51] [111] [27] [75] [54] [96] [84] [22] [58] [44] [102] [64] [31] [77] [88] [79] [67]		
other [41] [50] [92] [106] [59] physics-based models [59] equivalent circuit models [23] [24] [26] [29] [30] [32] [46] [33] [34] [35] Doyle-Fuller-Newman models [31] [32] lumped-element thermal models [31] [32] other [36] [37] [83] [40] [28] [56] [95] [58] [29] [107] [103] [60] [68] other models [98] [48] [92] [51] [111] [27] [75] [54] [96] [84] [22] [58] [44] [102] [64] [31] [77] [88] [79] [67] [81] [68]	statistical models	
[59] physics-based models equivalent circuit models [23] [24] [26] [29] [30] [32] [46] [33] [34] [35] Doyle-Fuller-Newman models lumped-element thermal models [23] [45] mass-spring-damper models other [36] [37] [83] [40] [28] [56] [95] [58] [29] [107] [103] [60] [68] other models [98] [48] [92] [51] [111] [27] [75] [54] [96] [84] [22] [58] [44] [102] [64] [31] [77] [88] [79] [67] [81] [68]	hidden Markov models	[105]
physics-based models equivalent circuit models [23] [24] [26] [29] [30] [32] [46] [33] [34] [35] Doyle-Fuller-Newman models [31] [32] lumped-element thermal models [23] [45] mass-spring-damper models [70] other [36] [37] [83] [40] [28] [56] [95] [58] [29] [107] [103] [60] [68] other models [98] [48] [92] [51] [111] [27] [75] [54] [96] [84] [22] [58] [44] [102] [64] [31] [77] [88] [79] [67] [81] [68]	other	[41] [50] [92] [106]
equivalent circuit models [23] [24] [26] [29] [30] [32] [46] [33] [34] [35] Doyle-Fuller-Newman models [31] [32] lumped-element thermal models [23] [45] mass-spring-damper models [70] other [36] [37] [83] [40] [28] [56] [95] [58] [29] [107] [103] [60] [68] other models [98] [48] [92] [51] [111] [27] [75] [54] [96] [84] [22] [58] [44] [102] [64] [31] [77] [88] [79] [67] [81] [68]		[59]
[32] [46] [33] [34] [35] Doyle-Fuller-Newman models lumped-element thermal models mass-spring-damper models other [36] [37] [83] [40] [28] [56] [95] [58] [29] [107] [103] [60] [68] other models data models [98] [48] [92] [51] [111] [27] [75] [54] [96] [84] [22] [58] [44] [102] [64] [31] [77] [88] [79] [67] [81] [68]	physics-based models	
Doyle-Fuller-Newman models [31] [32] lumped-element thermal models [23] [45] mass-spring-damper models [70] other [36] [37] [83] [40] [28] [56] [95] [58] [29] [107] [103] [60] [68] other models [98] [48] [92] [51] data models [98] [48] [92] [51] [111] [27] [75] [54] [96] [84] [22] [58] [44] [102] [64] [31] [77] [88] [79] [67] [81] [68]	equivalent circuit models	[23] [24] [26] [29] [30]
lumped-element thermal models [23] [45] mass-spring-damper models [70] other [36] [37] [83] [40] [28] [56] [95] [58] [29] [107] [103] [60] [68] other models [98] [48] [92] [51] data models [98] [48] [92] [51] [111] [27] [75] [54] [96] [84] [22] [58] [44] [102] [64] [31] [77] [88] [79] [67] [81] [68]		[32] [46] [33] [34] [35]
mass-spring-damper models [70] other [36] [37] [83] [40] [28] [56] [95] [58] [29] [107] [103] [60] [68] other models [98] [48] [92] [51] data models [98] [48] [92] [51] [111] [27] [75] [54] [96] [84] [22] [58] [44] [102] [64] [31] [77] [88] [79] [67] [81] [68]	Doyle-Fuller-Newman models	[31] [32]
other [36] [37] [83] [40] [28] [56] [95] [58] [29] [107] [103] [60] [68] other models [98] [48] [92] [51] [111] [27] [75] [54] [96] [84] [22] [58] [44] [102] [64] [31] [77] [88] [79] [67] [81] [68]	lumped-element thermal models	[23] [45]
[28] [56] [95] [58] [29] [107] [103] [60] [68] other models [111] [27] [75] [54] [96] [84] [22] [58] [44] [102] [64] [31] [77] [88] [79] [67] [81] [68]	mass-spring-damper models	[70]
[107] [103] [60] [68] <i>other models</i> data models [98] [48] [92] [51] [111] [27] [75] [54] [96] [84] [22] [58] [44] [102] [64] [31] [77] [88] [79] [67] [81] [68]	other	[36] [37] [83] [40]
other models [98] [48] [92] [51] data models [98] [48] [92] [51] [111] [27] [75] [54] [96] [84] [22] [58] [44] [102] [64] [31] [77] [88] [79] [67] [81] [68]		[28] [56] [95] [58] [29]
data models [98] [48] [92] [51] [111] [27] [75] [54] [96] [84] [22] [58] [44] [102] [64] [31] [77] [88] [79] [67] [81] [68]		[107] [103] [60] [68]
[111] [27] [75] [54] [96] [84] [22] [58] [44] [102] [64] [31] [77] [88] [79] [67] [81] [68]		
[96] [84] [22] [58] [44] [102] [64] [31] [77] [88] [79] [67] [81] [68]	data models	
[102] [64] [31] [77] [88] [79] [67] [81] [68]		
[88] [79] [67] [81] [68]		[96] [84] [22] [58] [44]
		[102] [64] [31] [77]
structural models [41] [94] [99]		
	structural models	[41] [94] [99]

 TABLE V

 Summary of models serving as a basis for a digital twin.

applicable without learning surrogate models, it would not be an achievement of the digital twin. To be useful, digital twins would have to power new applications in diagnosis that were previously unheard of or thought infeasible.⁷

Two key points are essential for these applications: the diagnostic use and the diagnosis methods. The diagnostic use roughly describes the capabilities of a digital twin. Is it used for monitoring? Can it detect faults? Can it tell us where those faults lie? Do we have to resort to expert knowledge to fix those faults, or does the digital twin offer solutions?⁸ The diagnosis methods, on the other hand, are the algorithms employed to make the digital twin application arrive at a given conclusion.

Table VI shows the correlation of models and methods with diagnostic use. Regarding models, we see that mathematical and behavioral models are more closely associated with fault detection than mere monitoring. Both of them also score high in fault localization. For fault mitigation, there is no clear "winner". While geometric and data models are tied for first place, and behavioral and statistical models for second respectively, only statistical methods are well-represented concerning their total diagnostic use.

Regarding methods, machine learning peaks in monitoring and fault detection, but due to it being the single most used technology, it is also the mainly used mitigation method. It serves no purpose in the localization of faults, though, which is most often done through simulations or visualizations. Signal processing is most often used for monitoring but might also have applications for fault detection. All other methods are minor in occurrence.

Figure 3 summarizes the methods used for performing diagnosis on digital twins. The most significant chunk is unsurprisingly taken by artificial intelligence with a large focus on machine learning systems. Besides umbrella terms such as machine learning, deep learning, or reinforcement learning, specific techniques such as support vector machines, neural networks (including long short-term memory), nearest neighbor, and decision trees all fall under this category. On the broader scale of artificial intelligence, rule-based systems are also mentioned.

Closely related to artificial intelligence are numerical analysis methods. While traditional methods such as interpolation and approximation are used, heavy emphasis is placed on optimization techniques such as Gauss-Newton or Kalman filters. These are primarily used to diagnose components, which might be in part due to the size of the components making such techniques feasible or due to excessive size of machine learning models. Another application area for machine learning is signal processing, to which we counted face and object detection, image processing, "signal processing" itself, as well as particle filters. Particularly for face and object detection and more general image recognition, neural networks such as YOLO are used, which we counted towards both. Unlike numerical analysis, there is no clearly pronounced peak for signal processing.

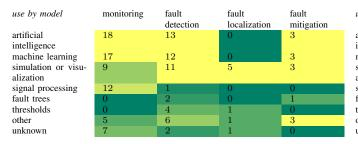
While advertised as a main feature of digital twins if going by Grieves and Vickers [1], simulation and visualization appear significantly less often as means for diagnosis. One potential explanation would be that visualizations "only" serve the purpose of informing humans, whereas machines could more

 $^{^{7}}$ Failing that, they should, at the very least, improve the efficiency of existing methods to offset the additional costs of creating and maintaining the digital twin.

⁸If the digital twin does provide solutions, we might further inquire how well we could reason about those, and so on.

TABLE VI

CORRELATION OF DIGITAL TWIN MODELS AND DIAGNOSIS METHODS WITH DIAGNOSTIC USE. NOTE THAT A SINGLE MODEL OR TECHNIQUE MIGHT BE APPLIED FOR MULTIPLE PURPOSES, FOR EXAMPLE, BOTH FAULT DETECTION AND LOCALIZATION. THE CAVEATS FROM FIGURE 3 ALSO APPLY.



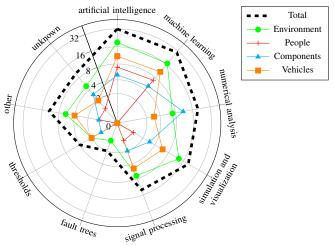
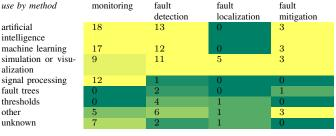


Figure 3. Methods used to perform diagnosis on digital twins. Note that "artificial intelligence" subsumes machine learning, but also contains other forms of artificial intelligence (for example, rule-based systems). Some machine learning models additionally count towards signal processing by their usage.

easily work with data in non-image form. Another reason could be that simulations are often intermediate steps – for fault detection, one would have to then interpret the simulation results by applying human or artificial intelligence.

Other methods are only minor in occurrence and thus more susceptible to noise than proper analysis.

Having established the models we wish to create, the diagnosis steps we want to perform, and the methods to achieve them, we still need to store all relevant data. Sadly, information regarding this storage is often lacking: storage remains unknown for 37 out of 88 papers (post-merge) even with liberal interpretations. When data storage is mentioned or alluded to, nebulous entities such as the cloud (33), fog (1) and network edge (12) have precedence over on-device (7) or database (7) storage. Note that a single digital twin might be spread across multiple locations. This spread does not just refer to how cloud servers spread storage across the globe but also to the copying of data between the network edge and cloud when regarding them as singular entities. Of the twelve edge-based digital



twins, nine have their data backed up in the cloud. Blockchainbased digital twins (3) are at the time of writing still a note in some margin, but given the hype blockchain experiences as the technology itself, one can expect more in the future.

5. TRENDS AND ISSUES

While conducting this systematic mapping study, we noticed three major trends concerning digital twins for diagnosis in transportation.

Firstly, there is a strong relationship between digital twins and artificial intelligence, in particular machine learning and its building blocks, as well as some other technologies. The reliance of digital twins on artificial intelligence (more narrowly machine learning) has also been observed by others [10], [12], [17], along with data science [10] or big data [12], [17], cloud computing [12] and the Internet of things [10]. With the applications of digital twins currently mostly being limited to monitoring it is difficult to say whether these technologies serve the purpose of creating a digital twin or whether the digital twin serves the justification of their use. A more indepth discussion of the role of artificial intelligence, machine learning and big data are given in [112].

Secondly, a fair number of digital twins are created in hope that they help improve the current climate crisis. A rough sketch of how this could be done is given by Grieves and Vickers [1]: instead of wasting resources in fruitless attempts at completing some task, with adequate information, we can perform the task wasting fewer resources. While this assumption is likely to hold in terms of financial resources, more work needs to be done to demonstrate it in environmental terms. In particular, as computational power, storage, and bandwidth increase, so too are energy consumption, and related emissions increased and therefore need to be taken into account. This particularly concerns the intersection of digital twins with other supposedly environment-friendly technologies such as electric cars. While indeed the electrification of cars is necessary to curb emissions and digital twins may well aid in the reuse of their batteries, we can not hope for an ever-increasing fleet of electric and autonomous cars to be a good strategy towards long-term sustainability.

Thirdly, digital twins raise some issues regarding privacy and security, some of which have already been pointed out in prior work [5], [7], [14], [17]. Few papers discuss these issues,

and those that do contain a wide variety of statements from claims that edge computing or blockchain provide necessary levels of security or privacy [84], [89], [102] over other potential solutions within their specific application [93] to delegations towards future work [28], [76], [105] and mere acknowledgments [49], [81], [85].

Overall, the state of information security among digital twins is not a satisfactory one. Even the offered solutions shy away from mentioning concerns they don't address. For example, [84] claims that not storing media footage addresses privacy concerns, but malicious software or hardware within the very same devices could store or transmit said data and benign software still transmits metadata that might find their way into exploits. Similarly, [93] uses "properly configured views" for "authorized applications", but at the same time permits the cloud platform to derive whatever analytics it deems fit.

Wang et al. [81] contextualize cybersecurity and privacy risks by opposing public and private cloud platforms. They define a private cloud platform as one consisting of resources used exclusively by one business or organization and a public cloud platform as one that lacks this exclusivity. This paints a misleading picture in which private cloud platforms only operate on data internal to that organization (and thus personal), whereas public platforms can mix and match data from many organizations, thus making it as good as public. In practice, it is first of all questionable whether that data is, in fact, internal to the organization or taken from people who are not offered any meaningful choice of consent. Further, these cloud platforms serve primarily the (mostly financial) interests of those willing to host them. As of the time of writing, none of the platforms that have the capabilities of hosting a digital twin are under public control or serve the public interest, let alone both.

6. CONCLUSION

We conducted a systematic mapping study of digital twins for diagnosis in transportation. We found that (at least) 90 papers have been published discussing digital twins as a means of performing diagnosis in transportation systems (RQ1).

We mapped these digital twins to different types (RQ2) according to their underlying models, diagnostic use and diagnosis methods. Most papers suggested using artificial intelligence for diagnosis, which typically meant artificial intelligence based on machine learning. As for diagnostic use, most digital twins served only monitoring or fault detection, with little research on localization or mitigation. Future work could aid in closing this gap.

Besides trends related to artificial intelligence, we noticed the climate impact of transport systems as an issue digital twins aim to aid in solving, as well as new challenges regarding privacy and security (RQ3).

ACKNOWLEDGMENT

This paper is part of the AI4CSM project that has received funding within the ECSEL JU in collaboration with the European Union's H2020 Framework Programme (H2020/2014-2020) and National Authorities, under grant agreement No.101007326. The work was partially funded by the Austrian Federal Ministry of Climate Action, Environment, Energy, Mobility, Innovation and Technology (BMK) under the program "ICT of the Future" project 877587.

REFERENCES

- M. Grieves and J. Vickers, "Digital twin: Mitigating unpredictable, undesirable emergent behavior in complex systems," in *Transdisciplinary Perspectives on Complex Systems: New Findings and Approaches*, F.-J. Kahlen, S. Flumerfelt, and A. Alves, Eds. Springer International Publishing, 2017, pp. 85–113, ISBN: 978-3-319-38756-7. DOI: 10.1007/978-3-319-38756-7_4.
- [2] D. Jones, C. Snider, A. Nassehi, J. Yon, and B. Hicks, "Characterising the digital twin: A systematic literature review," *CIRP Journal of Manufacturing Science and Technology*, vol. 29, pp. 36–52, 2020, ISSN: 1755-5817. DOI: 10.1016/j.cirpj.2020.02.002.
- [3] E. VanDerHorn and S. Mahadevan, "Digital twin: Generalization, characterization and implementation," *Decision Support Systems*, vol. 145, p. 113 524, 2021, ISSN: 0167-9236. DOI: 10.1016/j.dss.2021.113524.
- [4] W. Kritzinger, M. Karner, G. Traar, J. Henjes, and W. Sihn, "Digital twin in manufacturing: A categorical literature review and classification," *IFAC-PapersOnLine*, vol. 51, no. 11, pp. 1016–1022, 2018, 16th IFAC Symposium on Information Control Problems in Manufacturing INCOM 2018, ISSN: 2405-8963. DOI: 10.1016/j.ifacol.2018.08.474.
- [5] I. Errandonea, S. Beltrán, and S. Arrizabalaga, "Digital twin for maintenance: A literature review," *Computers in Industry*, vol. 123, p. 103 316, 2020, ISSN: 0166-3615. DOI: 10.1016/j.compind.2020.103316.
- [6] G. P. Agnusdei, V. Elia, and M. G. Gnoni, "Is digital twin technology supporting safety management? a bibliometric and systematic review," *Applied Sciences*, vol. 11, no. 6, p. 2767, Mar. 2021. DOI: 10.3390/app11062767.
- [7] Y. Gao, S. Qian, Z. Li, P. Wang, F. Wang, and Q. He, "Digital twin and its application in transportation infrastructure," in 2021 IEEE 1st International Conference on Digital Twins and Parallel Intelligence (DTPI), Jul. 2021, pp. 298–301. DOI: 10.1109/DTPI52967.2021.9540108.
- [8] F. Jiang, L. Ma, T. Broyd, and K. Chen, "Digital twin and its implementations in the civil engineering sector," *Automation in Construction*, vol. 130, p. 103 838, 2021, ISSN: 0926-5805. DOI: 10.1016/j.autcon.2021.103838.
- [9] M. Bado, D. Tonelli, F. Poli, D. Zonta, and J. Casas, "Digital twin for civil engineering systems: An exploratory review for distributed sensing updating," *Sensors*, vol. 22, no. 9, 2022. DOI: 10.3390/s22093168.
- [10] B. Wu, W. Widanage, S. Yang, and X. Liu, "Battery digital twins: Perspectives on the fusion of models, data and artificial intelligence for smart battery management systems," *Energy and AI*, vol. 1, 2020. DOI: 10.1016/j.egyai.2020.100016.
- [11] N. Panwar, S. Singh, A. Garg, A. Gupta, and L. Gao, "Recent advancements in battery management system for li-ion batteries of electric vehicles: Future role of digital twin, cyber-physical systems, battery swapping technology, and nondestructive testing," *Energy Technology*, vol. 9, no. 8, 2021. DOI: 10.1002/ente.202000984.
- [12] W. Wang, J. Wang, J. Tian, J. Lu, and R. Xiong, "Application of digital twin in smart battery management systems," *Chinese Journal of Mechanical Engineering*, vol. 34, no. 1, p. 57, Jun. 2021, ISSN: 2192-8258. DOI: 10.1186/s10033-021-00577-0.

- [13] Vandana, A. Garg, and B. K. Panigrahi, "Multi-dimensional digital twin of energy storage system for electric vehicles: A brief review," *Energy Storage*, vol. 3, no. 6, Apr. 2021. DOI: 10.1002/est2.242.
- [14] G. Bhatti, H. Mohan, and R. Raja Singh, "Towards the future of smart electric vehicles: Digital twin technology," *Renewable and Sustainable Energy Reviews*, vol. 141, 2021. DOI: 10.1016/j.rser.2021.110801.
- [15] A. Niaz, M. U. Shoukat, Y. Jia, S. Khan, F. Niaz, and M. U. Raza, "Autonomous driving test method based on digital twin: A survey," in 2021 International Conference on Computing, Electronic and Electrical Engineering (ICE Cube), IEEE, Oct. 2021. DOI: 10.1109/icecube53880.2021.9628341.
- [16] W. A. Ali, M. Roccotelli, and M. P. Fanti, "Digital twin in intelligent transportation systems: A review," in 2022 8th International Conference on Control, Decision and Information Technologies (CoDIT), vol. 1, May 2022, pp. 576–581. DOI: 10.1109/CoDIT55151.2022.9804017.
- [17] C. Qian, X. Liu, C. Ripley, M. Qian, F. Liang, and W. Yu, "Digital twin—cyber replica of physical things: Architecture, applications and future research directions," *Future Internet*, vol. 14, no. 2, 2022. DOI: 10.3390/fi14020064.
- [18] B. Kitchenham and S. Charters, "Guidelines for performing systematic literature reviews in software engineering," Keele University and University of Durham, Technical report, 2007, EBSE-2007-01.
- [19] C. Wohlin, "Guidelines for snowballing in systematic literature studies and a replication in software engineering," in *Proceedings of the 18th International Conference on Evaluation and Assessment in Software Engineering*, ser. EASE '14, London, England, United Kingdom: Association for Computing Machinery, 2014, ISBN: 9781450324762. DOI: 10.1145/2601248.2601268.
- [20] I. Heibi, S. Peroni, and D. Shotton, "Software review: Coci, the opencitations index of crossref open doi-to-doi citations," *Scientometrics*, vol. 121, no. 2, pp. 1213–1228, Nov. 2019, ISSN: 1588-2861. DOI: 10.1007/s11192-019-03217-6.
- [21] I. Heibi, S. Peroni, and D. Shotton, Crowdsourcing open citations with croci – an analysis of the current status of open citations, and a proposal, 2019. DOI: 10.48550/ARXIV.1902.02534.
- [22] I. Errandonea, J. Goya, U. Alvarado, S. Beltron, and S. Arrizabalaga, "Iot approach for intelligent data acquisition for enabling digital twins in the railway sector," in *Proceedings 2021 International Symposium on Computer Science and Intelligent Controls, ISCSIC 2021*, Institute of Electrical and Electronics Engineers Inc., 2021, pp. 164–168. DOI: 10.1109/ISCSIC54682.2021.00039.
- [23] M. Baumann, S. Rohr, and M. Lienkamp, "Cloud-connected battery management for decision making on second-life of electric vehicle batteries," in 2018 Thirteenth International Conference on Ecological Vehicles and Renewable Energies (EVER), IEEE, Apr. 2018. DOI: 10.1109/ever.2018.8362355.
- [24] R. Ramachandran, B. Subathra, and S. Srinivasan, "Recursive estimation of battery pack parameters in electric vehicles," in 2018 IEEE International Conference on Computational Intelligence and Computing Research (ICCIC), Dec. 2018, pp. 1–7. DOI: 10.1109/ICCIC.2018.8782329.
- [25] L. Merkle, A. S. Segura, J. T. Grummel, and M. Lienkamp, "Architecture of a digital twin for enabling digital services for battery systems," in 2019 IEEE International Conference on Industrial Cyber Physical Systems (ICPS), IEEE, May 2019. DOI: 10.1109/icphys.2019.8780347.
- [26] W. Li, M. Rentemeister, J. Badeda, D. Jöst, D. Schulte, and D. Uwe Sauer, "Digital twin for battery systems: Cloud battery management system with online state-ofcharge and state-of-health estimation," *Journal of Energy*

Storage, vol. 30, p. 101 557, 2020, ISSN: 2352-152X. DOI: 10.1016/j.est.2020.101557.

- [27] X. Qu, Y. Song, D. Liu, X. Cui, and Y. Peng, "Lithiumion battery performance degradation evaluation in dynamic operating conditions based on a digital twin model," *Microelectronics Reliability*, vol. 114, p. 113 857, 2020, 31st European Symposium on Reliability of Electron Devices, Failure Physics and Analysis, ESREF 2020, ISSN: 0026-2714. DOI: 10.1016/j.microrel.2020.113857.
- [28] S. Anandavel, W. Li, A. Garg, and L. Gao, "Application of digital twins to the product lifecycle management of battery packs of electric vehicles," *IET Collaborative Intelligent Manufacturing*, vol. 3, no. 4, pp. 356–366, 2021. DOI: 10.1049/cim2.12028.
- [29] F. Kortmann *et al.*, "Concept of a cloud state modeling system for lead-acid batteries: Theory and prototyping," in 2021 International Conference on Electronics, Information, and Communication (ICEIC), Jan. 2021, pp. 1–4. DOI: 10.1109/ICEIC51217.2021.9369785.
- [30] L. Merkle, M. Pöthig, and F. Schmid, "Estimate e-golf battery state using diagnostic data and a digital twin," *Batteries*, vol. 7, no. 1, pp. 1–22, 2021. DOI: 10.3390/batteries7010015.
- [31] A. Sancarlos, M. Cameron, A. Abel, E. Cueto, J.-L. Duval, and F. Chinesta, "From rom of electrochemistry to ai-based battery digital and hybrid twin," *Archives of Computational Methods in Engineering*, vol. 28, no. 3, pp. 979–1015, May 2021, ISSN: 1886-1784. DOI: 10.1007/s11831-020-09404-6.
- [32] S. Singh, M. Weeber, and K. P. Birke, "Implementation of battery digital twin: Approach, functionalities and benefits," *Batteries*, vol. 7, no. 4, 2021, ISSN: 2313-0105. DOI: 10.3390/batteries7040078.
- [33] M. Olteanu and D. Petreus, "Battery digital twins," in 2022 45th International Spring Seminar on Electronics Technology (ISSE), May 2022, pp. 1–5. DOI: 10.1109/ISSE54558.2022.9812769.
- [34] H. Tang, Y. Wu, Y. Cai, F. Wang, Z. Lin, and Y. Pei, "Design of power lithium battery management system based on digital twin," *Journal of Energy Storage*, vol. 47, 2022. DOI: 10.1016/j.est.2021.103679.
- [35] Y. Wang, R. Xu, C. Zhou, X. Kang, and Z. Chen, "Digital twin and cloud-side-end collaboration for intelligent battery management system," *Journal of Manufacturing Systems*, vol. 62, pp. 124–134, 2022, ISSN: 0278-6125. DOI: 10.1016/j.jmsy.2021.11.006.
- [36] R. Magargle *et al.*, "A simulation-based digital twin for model-driven health monitoring and predictive maintenance of an automotive braking system," in *Proceedings of the 12th International Modelica Conference, Prague, Czech Republic, May 15-17, 2017, J. Kofránek and F. Casella, Eds.,* ser. Linköping Electronic Conference Proceedings, vol. 132, Linköping University Electronic Press, 2017, 132:003. DOI: 10.3384/ecp1713235.
- [37] P. Rajesh, N. Manikandan, C. Ramshankar, T. Vishwanathan, and C. Sathishkumar, "Digital twin of an automotive brake pad for predictive maintenance," in *Proceedia Computer Science*, vol. 165, Elsevier B.V., 2019, pp. 18–24. DOI: 10.1016/j.procs.2020.01.061.
- [38] V. Dygalo, A. Keller, and S. Evtiukov, "Monitoring of vehicles' active safety systems in operation," in *Transportation Research Procedia*, vol. 50, Elsevier B.V., 2020, pp. 113–120. DOI: 10.1016/j.trpro.2020.10.014.
- [39] V. Dygalo and A. Keller, "Real-time diagnostic complex of automated car active safety system unit," in *IOP Conference Series: Materials Science and Engineering*, vol. 819, Institute of Physics Publishing, 2020. DOI: 10.1088/1757-899X/819/1/012039.

- [40] A. Heckmann, C. Schwarz, A. Keck, and T. Bünte, "Nonlinear observer design for guidance and traction of railway vehicles," *Lecture Notes in Mechanical Engineering*, pp. 639– 648, 2020. DOI: 10.1007/978-3-030-38077-9_75.
- [41] V. Algin, M. Ishin, and S. Paddubka, "Models and approaches in design and diagnostics of vehicles planetary transmissions," in *IOP Conference Series: Materials Science and Engineering*, vol. 393, Institute of Physics Publishing, 2018. DOI: 10.1088/1757-899X/393/1/012042.
- [42] A. Rassõlkin, T. Vaimann, A. Kallaste, and V. Kuts, "Digital twin for propulsion drive of autonomous electric vehicle," in 2019 IEEE 60th International Scientific Conference on Power and Electrical Engineering of Riga Technical University (RTUCON), Oct. 2019, pp. 1–4. DOI: 10.1109/RTUCON48111.2019.8982326.
- [43] S. Venkatesan, K. Manickavasagam, N. Tengenkai, and N. Vijayalakshmi, "Health monitoring and prognosis of electric vehicle motor using intelligent-digital twin," *IET Electric Power Applications*, vol. 13, no. 9, pp. 1328–1335, 2019. DOI: 10.1049/iet-epa.2018.5732.
- [44] V. Kuts, A. Rassõlkin, S. Jegorov, and V. Rjabtšikov, "Ros middle-layer integration into unity3d as an interface option for propulsion drive simulations of autonomous vehicles," *Proceedings of the Estonian Academy of Sciences*, vol. 70, no. 4, pp. 392–398, 2021. DOI: 10.3176/proc.2021.4.04.
- [45] B. Rodríguez, E. Sanjurjo, M. Tranchero, C. Romano, and F. Gonzalez, "Thermal parameter and state estimation for digital twins of e-powertrain components," *IEEE Access*, vol. 9, pp. 97384–97400, 2021. DOI: 10.1109/ACCESS.2021.3094312.
- [46] Y. Yang et al., "Supercapacitor digital twin management system based on cloud environment," in 2021 IEEE 23rd Int Conf on High Performance Computing & Communications; 7th Int Conf on Data Science & Systems; 19th Int Conf on Smart City; 7th Int Conf on Dependability in Sensor, Cloud & Big Data Systems æ Application (HPCC/DSS/SmartCity/DependSys), 2021, pp. 1014-1021. Dec. DOI: 10.1109/HPCC-DSS-SmartCity-DependSys53884.2021.00160.
- [47] N. Dang, H. Kang, S. Lon, and C. Shim, "3d digital twin models for bridge maintenance," Aug. 2018.
- [48] E. Forstner, P. Furtner, and A. Karlusch, "Automated infrastructure inspection based on digital twins and machine learning," in *Structural Health Monitoring 2019: Enabling Intelligent Life-Cycle Health Management for Industry Internet of Things (IIOT) - Proceedings of the 12th International Workshop on Structural Health Monitoring*, vol. 2, DEStech Publications Inc., 2019, pp. 2103–2110. DOI: 10.12783/shm2019/32345.
- [49] C. Shim, H. Kang, and N. Dang, "Digital twin models for maintenance of cable-supported bridges," in *International Conference on Smart Infrastructure and Construction 2019, ICSIC 2019: Driving Data-Informed Decision-Making*, ICE Publishing, 2019, pp. 737–742. DOI: 10.1680/icsic.64669.737.
- [50] C. Ye et al., "A digital twin of bridges for structural health monitoring," in Structural Health Monitoring 2019: Enabling Intelligent Life-Cycle Health Management for Industry Internet of Things (IIOT) - Proceedings of the 12th International Workshop on Structural Health Monitoring, vol. 1, DEStech Publications Inc., 2019, pp. 1619–1626. DOI: 10.12783/shm2019/32287.
- [51] T. Bittencourt, M. Futai, A. da Conceição Neto, and D. Ribeiro, "Digital transformation of bridges inspection, monitoring and maintenance processes," in *Bridge Maintenance*, *Safety, Management, Life-Cycle Sustainability and Inno*vations - Proceedings of the 10th International Confer-

ence on Bridge Maintenance, Safety and Management, IAB-MAS 2020, CRC Press/Balkema, 2021, pp. 11–30. DOI: 10.1201/9780429279119-2.

- [52] N. Dang and C. Shim, "Bridge assessment for psc girder bridge using digital twins model," in *CIGOS 2019, Inno*vation for Sustainable Infrastructure, C. Ha-Minh, D. V. Dao, F. Benboudjema, S. Derrible, D. V. K. Huynh, and A. M. Tang, Eds., Singapore: Springer Singapore, 2020, pp. 1241–1246, ISBN: 978-981-15-0802-8. DOI: 10.1007/978-981-15-0802-8_199.
- [53] N.-S. Dang, G.-T. Rho, and C.-S. Shim, "A master digital model for suspension bridges," *Applied Sciences*, vol. 10, no. 21, 2020, ISSN: 2076-3417. DOI: 10.3390/app10217666.
- [54] H. Sofia, E. Anas, and O. Faïz, "Mobile mapping, machine learning and digital twin for road infrastructure monitoring and maintenance: Case study of mohammed vi bridge in morocco," in 2020 IEEE International conference of Moroccan Geomatics (Morgeo), May 2020, pp. 1–6. DOI: 10.1109/Morgeo49228.2020.9121882.
- [55] S. Ye, X. Lai, I. Bartoli, and A. Aktan, "Technology for condition and performance evaluation of highway bridges," *Journal of Civil Structural Health Monitoring*, vol. 10, no. 4, pp. 573–594, 2020. DOI: 10.1007/s13349-020-00403-6.
- [56] M. Bhouri, "Model-order-reduction approach for structural health monitoring of large deployed structures with localized operational excitations," in *Proceedings of the ASME Design Engineering Technical Conference*, vol. 10, American Society of Mechanical Engineers (ASME), 2021. DOI: 10.1115/DETC2021-70375.
- [57] D. Dan, Y. Ying, and L. Ge, "Digital twin system of bridges group based on machine vision fusion monitoring of bridge traffic load," *IEEE Transactions on Intelligent Transportation Systems*, pp. 1–16, 2021, ISSN: 1558-0016. DOI: 10.1109/TITS.2021.3130025.
- [58] J.-S. Kang, K. Chung, and E. J. Hong, "Multimedia knowledge-based bridge health monitoring using digital twin," *Multimedia Tools and Applications*, vol. 80, no. 26, pp. 34609–34624, Nov. 2021, ISSN: 1573-7721. DOI: 10.1007/s11042-021-10649-x.
- [59] S. Yu, D. Li, and J. Ou, "Digital twin-based structure health hybrid monitoring and fatigue evaluation of orthotropic steel deck in cable-stayed bridge," *Structural Control and Health Monitoring*, vol. 29, no. 8, 2022. DOI: 10.1002/stc.2976.
- [60] H. Zhao, C. Tan, E. J. OBrien, B. Zhang, N. Uddin, and H. Guo, "Developing digital twins to characterize bridge behavior using measurements taken under random traffic," *Journal of Bridge Engineering*, vol. 27, no. 1, p. 04 021 101, 2022. DOI: 10.1061/(ASCE)BE.1943-5592.0001814.
- [61] M. Ahmadi, H. J. Kaleybar, M. Brenna, F. Castelli-Dezza, and M. S. Carmeli, "Adapting digital twin technology in electric railway power systems," in 2021 12th Power Electronics, Drive Systems, and Technologies Conference (PEDSTC), Feb. 2021, pp. 1–6. DOI: 10.1109/PEDSTC52094.2021.9405876.
- [62] A. Avsievich, V. Avsievich, N. Avsievich, D. Ovchinnikov, and A. Ivaschenko, "Railway track stress-strain analysis using high-precision accelerometers," *Applied Sciences (Switzerland)*, vol. 11, no. 24, 2021. DOI: 10.3390/app112411908.
- [63] A. Kampczyk and K. Dybeł, "The fundamental approach of the digital twin application in railway turnouts with innovative monitoring of weather conditions," *Sensors*, vol. 21, no. 17, 2021. DOI: 10.3390/s21175757.
- [64] R. Sahal, S. H. Alsamhi, K. N. Brown, D. O'Shea, C. McCarthy, and M. Guizani, "Blockchain-empowered digital twins collaboration: Smart transportation use case," *Machines*, vol. 9, no. 9, 2021, ISSN: 2075-1702. DOI: 10.3390/machines9090193.

- [65] S. Zhang, H. Dong, U. Maschek, and H. Song, "A digitaltwin-assisted fault diagnosis of railway point machine," in 2021 IEEE 1st International Conference on Digital Twins and Parallel Intelligence (DTPI), Jul. 2021, pp. 430–433. DOI: 10.1109/DTPI52967.2021.9540118.
- [66] A. Bondoc, M. Tayefeh, and A. Barari, "Employing live digital twin in prognostic and health management: Identifying location of the sensors," in *IFAC*-*PapersOnLine*, vol. 55, Elsevier B.V., 2022, pp. 138–143. DOI: 10.1016/j.ifacol.2022.04.183.
- [67] R. Jiang, W. Wang, Y. Xie, and X. Yin, "Research and design of infrastructure monitoring platform of intelligent high speed railway," in 2022 IEEE 6th Information Technology and Mechatronics Engineering Conference (ITOEC), vol. 6, Mar. 2022, pp. 2096–2099. DOI: 10.1109/ITOEC53115.2022.9734553.
- [68] S. Zhou *et al.*, "A conceptual model-based digital twin platform for holistic large-scale railway infrastructure systems," in *Procedia CIRP*, vol. 109, Elsevier B.V., 2022, pp. 362–367. DOI: 10.1016/j.procir.2022.05.263.
- [69] T. Machl, A. Donaubauer, and T. Kolbe, "Planning agricultural core road networks based on a digital twin of the cultivated landscape," *Journal of Digital Landscape Architecture*, vol. 2019, no. 4, pp. 316–327, 2019. DOI: 10.14627/537663034.
- [70] F. Naets, J. Geysen, and W. Desmet, "An approach for combined vertical vehicle model and road profile identification from heterogeneous fleet data," in 2019 IEEE International Conference on Connected Vehicles and Expo (ICCVE), Nov. 2019, pp. 1–5. DOI: 10.1109/ICCVE45908.2019.8965110.
- [71] L. Li, Z. Hu, and X. Yang, "Intelligent analysis of abnormal vehicle behavior based on a digital twin," *Journal* of Shanghai Jiaotong University (Science), vol. 26, no. 5, pp. 587–597, 2021. DOI: 10.1007/s12204-021-2348-7.
- [72] S. Meža, A. Mauko Pranjić, R. Vezočnik, I. Osmokrović, and S. Lenart, "Digital twins and road construction using secondary raw materials," *Journal of Advanced Transportation*, vol. 2021, 2021. DOI: 10.1155/2021/8833058.
- [73] F. D'Amico, L. Ciampoli, A. Di Benedetto, L. Bertolini, and A. Napolitano, "Integrating non-destructive surveys into a preliminary bim-oriented digital model for possible future application in road pavements management," *Infrastructures*, vol. 7, no. 1, 2022. DOI: 10.3390/INFRASTRUCTURES7010010.
- [74] T. Han, T. Ma, Z. Fang, Y. Zhang, and C. Han, "A bim-iot and intelligent compaction integrated framework for advanced road compaction quality monitoring and management," *Computers and Electrical Engineering*, vol. 100, 2022. DOI: 10.1016/j.compeleceng.2022.107981.
- [75] B. Radenkovic, M. Despotovic-Zrakic, Z. Bogdanovic, D. Barac, A. Labus, and T. Naumovic, "A distributed iot system for modelling dynamics in smart environments," in *Proceedings 2020 International Conference Engineering Technologies and Computer Science, EnT 2020*, Institute of Electrical and Electronics Engineers Inc., 2020, pp. 47–53. DOI: 10.1109/EnT48576.2020.00015.
- [76] V. Tihanyi *et al.*, "Towards cooperative perception services for its: Digital twin in the automotive edge cloud," *Energies*, vol. 14, no. 18, 2021. DOI: 10.3390/en14185930.
- [77] T. Wild, V. Braun, and H. Viswanathan, "Joint design of communication and sensing for beyond 5g and 6g systems," *IEEE Access*, vol. 9, pp. 30845–30857, 2021, ISSN: 2169-3536. DOI: 10.1109/ACCESS.2021.3059488.
- [78] H. Yun and D. Park, "Virtualization of self-driving algorithms by interoperating embedded controllers on a game engine for a digital twining autonomous vehicle," *Elec-*

tronics, vol. 10, no. 17, 2021, ISSN: 2079-9292. DOI: 10.3390/electronics10172102.

- [79] C. Hu *et al.*, "Digital twin-assisted real-time traffic data prediction method for 5g-enabled internet of vehicles," *IEEE Transactions on Industrial Informatics*, vol. 18, no. 4, pp. 2811–2819, Apr. 2022, ISSN: 1941-0050. DOI: 10.1109/TII.2021.3083596.
- [80] Y. Ma, Y. Zheng, Y. Wong, S. Easa, and J. Cheng, "A virtual procedure for real-time monitoring of intervisibility between conflicting agents at intersections using point cloud and trajectory data," *Transportation Research Part C: Emerging Technologies*, vol. 134, 2022. DOI: 10.1016/j.trc.2021.103486.
- [81] Z. Wang *et al.*, "Mobility digital twin: Concept, architecture, case study, and future challenges," *IEEE Internet* of *Things Journal*, pp. 1–1, 2022, ISSN: 2327-4662. DOI: 10.1109/JIOT.2022.3156028.
- [82] Z. Xu, T. Jiang, and N. Zheng, "Developing and analyzing eco-driving strategies for on-road emission reduction in urban transport systems a vr-enabled digital-twin approach," *Chemosphere*, vol. 305, 2022. DOI: 10.1016/j.chemosphere.2022.135372.
- [83] T. Zhang, X. Liu, Z. Luo, F. Dong, and Y. Jiang, "Time series behavior modeling with digital twin for internet of vehicles," *EURASIP Journal on Wireless Communications and Networking*, vol. 2019, no. 1, Dec. 2019. DOI: 10.1186/s13638-019-1589-8.
- [84] A. Broekman, P. Gräbe, and W. Steyn, "Real-time traffic quantization using a mini edge artificial intelligence platform," *Transportation Engineering*, vol. 4, 2021. DOI: 10.1016/j.treng.2021.100068.
- [85] T. Clemen et al., "Multi-agent systems and digital twins for smarter cities," in *Proceedings of the 2021 ACM SIGSIM Conference on Principles of Advanced Discrete Simulation*, ser. SIGSIM-PADS '21, New York, NY, USA: Association for Computing Machinery, 2021, pp. 45–55, ISBN: 9781450382960. DOI: 10.1145/3437959.3459254.
- [86] U. Lenfers *et al.*, "Improving model predictions—integration of real-time sensor data into a running simulation of an agentbased model," *Sustainability (Switzerland)*, vol. 13, no. 13, 2021. DOI: 10.3390/su13137000.
- [87] Y. Guo, K. Zou, S. Chen, F. Yuan, and F. Yu, "3d digital twin of intelligent transportation system based on road-side sensing," *Journal of Physics: Conference Series*, vol. 2083, no. 3, p. 032 022, Nov. 2021. DOI: 10.1088/1742-6596/2083/3/032022.
- [88] H. Zheng, "Research and analysis on the application of digital twin technology in urban rail transit," in 2021 IEEE Asia-Pacific Conference on Image Processing, Electronics and Computers (IPEC), Apr. 2021, pp. 1067–1070. DOI: 10.1109/IPEC51340.2021.9421186.
- [89] S. Kumar, R. Madhumathi, P. Chelliah, L. Tao, and S. Wang, "A novel digital twin-centric approach for driver intention prediction and traffic congestion avoidance," *Journal of Reliable Intelligent Environments*, vol. 4, no. 4, pp. 199–209, 2018. DOI: 10.1007/s40860-018-0069-y.
- [90] Y. Liu, Z. Wang, K. Han, Z. Shou, P. Tiwari, and J. H. L. Hansen, "Sensor fusion of camera and cloud digital twin information for intelligent vehicles," in 2020 IEEE Intelligent Vehicles Symposium (IV), IEEE, Oct. 2020. DOI: 10.1109/iv47402.2020.9304643.
- [91] Z. Wang et al., "A digital twin paradigm: Vehicleto-cloud based advanced driver assistance systems," in 2020 IEEE 91st Vehicular Technology Conference (VTC2020-Spring), May 2020, pp. 1–6. DOI: 10.1109/VTC2020-Spring48590.2020.9128938.

- [92] A. Amrani *et al.*, "Architecture of a public transport supervision system using hybridization models based on real and predictive data," in *Proceedings - Euromicro Conference on Digital System Design, DSD 2020*, Institute of Electrical and Electronics Engineers Inc., 2020, pp. 440–446. DOI: 10.1109/DSD51259.2020.00076.
- [93] C. Campolo, G. Genovese, A. Molinaro, and B. Pizzimenti, "Digital twins at the edge to track mobility for maas applications," in 2020 IEEE/ACM 24th International Symposium on Distributed Simulation and Real Time Applications (DS-RT), Sep. 2020, pp. 1–6. DOI: 10.1109/DS-RT50469.2020.9213699.
- [94] M. Azangoo, A. Taherkordi, J. O. Blech, and V. Vyatkin, "Digital twin-assisted controlling of agvs in flexible manufacturing environments," in 2021 IEEE 30th International Symposium on Industrial Electronics (ISIE), Jun. 2021, pp. 1–7. DOI: 10.1109/ISIE45552.2021.9576361.
- [95] J. Braun, J. Lima, P. Costa, and A. Moreira, "Robot@factory lite competition: A digital twin approach for the agv," in *Proceedings of the 11th International Conference on Simulation and Modeling Methodologies, Technologies and Applications, SIMULTECH 2021*, SciTePress, 2021, pp. 311–318. DOI: 10.5220/0010550203110318.
- [96] L. Bai, Y. Zhang, H. Wei, J. Dong, and W. Tian, "Digital twin modeling of a solar car based on the hybrid model method with data-driven and mechanistic," *Applied Sciences (Switzerland)*, vol. 11, no. 14, 2021. DOI: 10.3390/app11146399.
- [97] M. Javed, F. Muram, S. Punnekkat, and H. Hansson, "Safe and secure platooning of automated guided vehicles in industry 4.0," *Journal of Systems Architecture*, vol. 121, 2021. DOI: 10.1016/j.sysarc.2021.102309.
- [98] K. Shubenkova, A. Valiev, E. Mukhametdinov, V. Shepelev, S. Tsiulin, and K. Reinau, "Possibility of digital twins technology for improving efficiency of the branded service system," in *Proceedings - 2018 Global Smart Industry Conference, GloSIC 2018*, Institute of Electrical and Electronics Engineers Inc., 2018. DOI: 10.1109/GloSIC.2018.8570075.
- [99] A. Bustos, H. Rubio, E. Soriano-Heras, and C. Castejon, "Methodology for the integration of a high-speed train in maintenance 4.0," *Journal of Computational Design and Engineering*, vol. 8, no. 6, pp. 1605–1621, 2021. DOI: 10.1093/jcde/qwab064.
- [100] N. Khaled, "Streamlined process for cloud based diagnostics using amazon web services," in *SAE Technical Papers*, SAE International, 2021. DOI: 10.4271/2021-01-0159.
- [101] H. Liu, J. Tu, J. Liu, Z. Zhao, and R. Zhou, "Generative adversarial scheme based gnss spoofing detection for digital twin vehicular networks," in *Wireless Algorithms, Systems, and Applications*, Z. Liu, F. Wu, and S. K. Das, Eds., Cham: Springer International Publishing, 2021, pp. 367–374, ISBN: 978-3-030-86137-7.
- [102] O. E. Marai, T. Taleb, and J. Song, "Roads infrastructure digital twin: A step toward smarter cities realization," *IEEE Network*, vol. 35, no. 2, pp. 136–143, Mar. 2021, ISSN: 1558-156X. DOI: 10.1109/MNET.011.2000398.
- [103] Z. Zhang, Y. Zou, T. Zhou, X. Zhang, and Z. Xu, "Energy consumption prediction of electric vehicles based on digital twin technology," *World Electric Vehicle Journal*, vol. 12, no. 4, 2021. DOI: 10.3390/wevj12040160.
- [104] Z. Lv, D. Chen, and M. S. Hossain, "Traffic safety detection system by digital twins and virtual reality technology," in 2022 IEEE International Instrumentation and Measurement Technology Conference (I2MTC), May 2022, pp. 1–6. DOI: 10.1109/I2MTC48687.2022.9806677.
- [105] L. Zhao, G. Han, Z. Li, and L. Shu, "Intelligent digital twin-based software-defined vehicular networks," *IEEE*

Network, vol. 34, no. 5, pp. 178–184, Sep. 2020. DOI: 10.1109/mnet.011.1900587.

- [106] J. Liu, S. Zhang, H. Liu, and Y. Zhang, "Distributed collaborative anomaly detection for trusted digital twin vehicular edge networks," *Lecture Notes in Computer Science (including subseries Lecture Notes in Artificial Intelligence and Lecture Notes in Bioinformatics)*, vol. 12938 LNCS, pp. 378–389, 2021. DOI: 10.1007/978-3-030-86130-8_30.
- [107] J. Woodcock, C. Gomes, H. Macedo, and P. Larsen, "Uncertainty quantification and runtime monitoring using environment-aware digital twins," *Lecture Notes in Computer Science (including subseries Lecture Notes in Artificial Intelligence and Lecture Notes in Bioinformatics*), vol. 12479 LNCS, pp. 72–87, 2021. DOI: 10.1007/978-3-030-83723-5_6.
- [108] M. Javed, F. Muram, A. Fattouh, and S. Punnekkat, "Enforcing geofences for managing automated transportation risks in production sites," *Communications in Computer and Information Science*, vol. 1279 CCIS, pp. 113–126, 2020. DOI: 10.1007/978-3-030-58462-7_10.
- [109] S. Congress and A. Puppala, "Digital twinning approach for transportation infrastructure asset management using uav data," in *International Conference on Transportation and Development 2021: Transportation Operations, Technologies, and Safety - Selected Papers from the International Conference on Transportation and Development 2021, American Society of Civil Engineers (ASCE), 2021, pp. 321–331. DOI: 10.1061/9780784483534.028.*
- [110] O. Cherepov, A. Antropov, V. Karmatskiy, A. Arkhipov, and V. Lapshin, "Methodology for estimating the resource of the friction vibration damper of a freight car trolley," in *Journal* of Physics: Conference Series, vol. 2094, IOP Publishing Ltd, 2021. DOI: 10.1088/1742-6596/2094/5/052064.
- [111] W. Booyse, D. N. Wilke, and S. Heyns, "Deep digital twins for detection, diagnostics and prognostics," *Mechanical Systems and Signal Processing*, vol. 140, p. 106 612, 2020, ISSN: 0888-3270. DOI: 10.1016/j.ymssp.2019.106612.
- [112] M. M. Rathore, S. A. Shah, D. Shukla, E. Bentafat, and S. Bakiras, "The role of ai, machine learning, and big data in digital twinning: A systematic literature review, challenges, and opportunities," *IEEE Access*, vol. 9, pp. 32 030–32 052, 2021, ISSN: 2169-3536. DOI: 10.1109/ACCESS.2021.3060863.