UCVC: A Unified Contextual Video Compression Framework with Joint P-frame and B-frame Coding

Jiayu Yang¹, Wei Jiang¹, Yongqi Zhai^{1,2}, Chunhui Yang¹, Ronggang Wang^{1,2,3}

¹School of Electronic and Computer Engineering, Peking University, China ²Peng Cheng Laboratory, China ³Migu Culture Technology Co., Ltd, China jiayuyang@pku.edu.cn,rgwang@pkusz.edu.cn

Abstract

This paper presents a learned video compression method in response to video compression track of the 6th Challenge on Learned Image Compression (CLIC), at DCC 2024. Specifically, we propose a unified contextual video compression framework (UCVC) for joint Pframe and B-frame coding. Each non-intra frame refers to two neighboring decoded frames, which can be either both from the past for P-frame compression, or one from the past and one from the future for B-frame compression. In training stage, the model parameters are jointly optimized with both P-frames and B-frames. Benefiting from the designs, the framework can support both P-frame and B-frame coding and achieve comparable compression efficiency with that specifically designed for P-frame or B-frame. As for challenge submission, we report the optimal compression efficiency by selecting appropriate frame types for each test sequence. Our team name is PKUSZ-LVC.

1 Introduction

Learned video compression has developed rapidly and demonstrated competitive compression efficiency compared with traditional video coding standards such as H.264 [1], H.265 [2] and H.266 [3]. Different from traditional methods that need handcrafted design of coding tools and can hardly be jointly optimized, learned methods [4, 5, 6, 7, 8, 9, 10, 11, 12, 13] can be end-to-end optimized with rate-distortion loss function to improve overall compression efficiency.

Existing learned video compression works have designed efficient compression framework to improve compression efficiency, which can be roughly divided into two categories according to application scenarios, i.e., P-frame compression works for low latency scenario and B-frame compression works for high efficiency scenario. A frame that only takes past frames as references is named as predictive (P) frame while the one that takes both past frames and future frames as references is named as bidirectional predictive (B) frame, whose reference structures are shown in Fig. 1. The

This work is financially supported by National Natural Science Foundation of China U21B2012 and 62072013, Shenzhen Science and Technology Program-Shenzhen Cultivation of Excellent Scientific and Technological Innovation Talents project(Grant No. RCJC20200714114435057), Shenzhen Science and Technology Program-Shenzhen Hong Kong joint funding project (Grant No. SGDX20211123144400001), this work is also financially supported for Outstanding Talents Training Fund in Shenzhen. Corresponding author: Ronggang Wang.

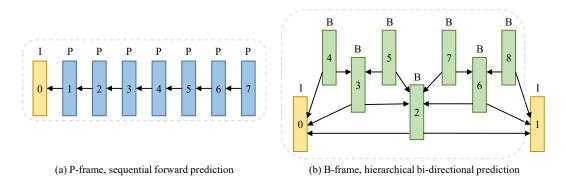


Figure 1: Comparison on reference structure of P-frame (left) and B-frame (right). The dashed line represents a GoP of size 8 and the numbers indicate encoding order count.

former has the advantage of low latency due to the sequential prediction, while the latter tends to achieve higher compression efficiency by referring future information. For P-frame compression, the pionnering work DVC [4] proposed to employ optical flow as motion representations and reduce temporal redundancy in pixel domain. Later work FVC [5] improved prediction performance by performing inter prediction in high-dimentional feature domain to explore the potential of richer reference contexts. Recently, DCVC series [6, 7, 8, 9] extended residual coding to conditional coding by replacing the subtraction operation with neural networks to better utilize the predicted contexts and achieved the state-of-the-art compression efficiency. For B-frame compression, Wu et al. [10] first proposed to perform compression by bi-directional interpolation. Later work [11] transmitted bi-directional motions and blending coefficients to improve bi-directional prediction efficiency. LHBDC [12] further explored the potential of hierarchical bi-directional reference structure. Recently, LHBDC was improved with multi-scale conditional coding and reported the state-of-the-art compression efficiency on B-frame compression [13].

Though great progress has been made, existing methods only support either Pframe or B-frame coding, which cannot flexibly choose different frame types to meet the requirements of different application scenarios. Besides, compared with compressing all sequences with a specific frame type, performing frame type selection in different motion scenarios can achieve better compression efficiency.

In response to video compression track of the 6th Challenge on Learned Image Compression (CLIC) at DCC 2024, we propose a unified contextual video compression framework (UCVC) that supports both P-frame and B-frame coding. Benefiting from the flexibility, we report the optimal compression efficiency by selecting appropriate frame type for each sequence. In our design, each non-intra frame employs two neighboring decoded frames as references, which can be either both from the past for P-frame compression, or one from the past and one from the future for B-frame compression. Besides, we propose to optimize the network parameters with both P-frames and B-frames in training stage. In this way, the framework can adapt to different frame types and achieve comparable efficiency on both two frame types with that specifically optimized with P-frames or B-frames. Benefiting from the above design, the framework can flexibly switch to P-frame or B-frame compression.

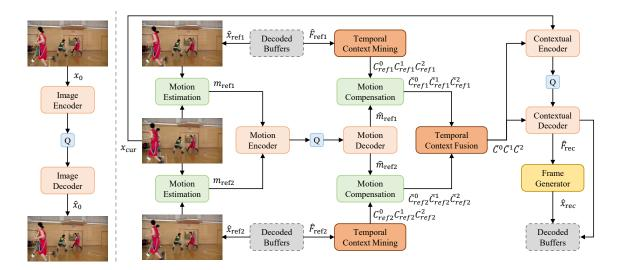


Figure 2: Overview of our learned video compression framework. The first frame in each GoP is compressed as I-frame (left), while the others are compressed as P-frames or B-frames (right). Given current frame x_{cur} at time step t, the two reference frames \hat{x}_{ref1} and \hat{x}_{ref2} are either both from the past, e.g., \hat{x}_{t-1} and \hat{x}_{t-2} , for P-frame compression, or one from the past and one from the future, e.g., \hat{x}_{t-1} and \hat{x}_{t+1} , for B-frame compression.

2 Method

2.1 Compression Framework

The compression framework follows conditional-coding based methods [7], which consists of image compression module, motion estimation module, motion compression module, motion compensation module, temporal context mining module, temporal context fusion module, contextual compression module and frame generator module. The image, motion and contextual compression modules share the same network architectures but the parameters are independent. Specifically, we introduce *cheng2020_anchor* [14] that consists of stacked convolutional layers and residual blocks as the encoder and decoder backbones. Besides, we use scaling factors before quantization [15] to perform variable bitrate compression. For entropy model, we enable the mean-scale hyperprior in [16] and disable autoregressive prior due to its complexity.

An overview of the framework is shown in Fig. 2. Each video sequence is divided into groups of pictures (GoP) and compressed separately. The first frame in each GoP is compressed with the image compression module as Intra (I) frame, while the others are compressed with motion and contextual compression module as either forward Predictive (P) frames or bi-directional predictive (B) frames. Both P-frames and B-frames refers to two reference frames \hat{x}_{ref1} and \hat{x}_{ref2} . For P-frame compression, the two reference frames are exactly the recent two decoded frames. For B-frame compression, the two reference frames are two nearest available frames in the hierarchical reference structure. Given current frame x_{cur} , we leverage SpyNet [17] to learn optical flow m_{ref1} , m_{ref2} from two reference frames as motion information and compress the motions with motion compression module. Then the temporal context

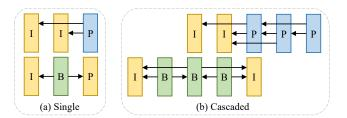


Figure 3: GoP structure in training stage, where each training sample contains both P-frames and B-frames.

mining module learns multi-scale temporal contexts C_{ref1}^l , C_{ref2}^l from the propogated features \hat{F}_{ref1} and \hat{F}_{ref2} , where three levels are used as that in DCVC-TCM. The extracted contexts are motion compensated with decoded optical flows \hat{m}_{ref1} , \hat{m}_{ref2} by a *warp* operation and fused by concatenation along channel dimension. Finally, the fused contexts \bar{C}^l are re-filled in the contextual encoder-decoder, entropy model (omitted in Fig. 2 for simplicity) and frame generator to reconstruct feature \hat{F}_{rec} and frame \hat{x}_{rec} . The details of temporal context mining and re-filling operations can be found in DCVC-TCM [7].

2.2 Joint Training strategy

To support both P-frame and B-frame coding, the framework should be jointly trained with both two types of frames. Specifically, each training sample contains an even number of frames, half of which are P-frames and the other half are B-frames. In this way, the framework can adapt to different frame types and achieve comparable compression efficiency with that specifically trained with one frame type.

The training strategy is shown in Fig. 3, which contains two stages, i.e., Single and Cascaded. Following DCVC-TCM, we first use one frame for warming up and then extend to multiple frames to alleviate temporal error propagation. In Single stage, the frames with index 0 and 2 are compressed as I-frame, which are then used as reference frames to compress the intermediate B-frame with index 1. Similarly, the frames with index 0 and 1 are compressed as I-frame to be referred by the subsequent P-frame with index 2. Then the network parameters can be optimized with both P-frame and B-frame. In Cascaded stage, the frames with index 0 and 4 are compressed as I-frames to be referred by the intermediate B-frames with index $\{1,2,3\}$. The frames with index 2 and 3 are compressed as I-frames, which are then used as reference frames to compress the subsequent P-frames with index $\{4,5,6\}$. The loss function is defined as rate-distortion loss:

$$Loss = R + \lambda D, \tag{1}$$

where $R(\cdot)$ denotes estimated entropy of encoded latents, including the side information from hyperprior, and $D(\cdot)$ represents MSE loss or MS-SSIM loss.

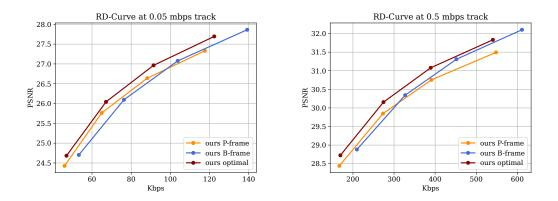


Figure 4: RD-Curve in terms of PSNR on CLIC validation set at 0.05 mbps and 0.5 mbps. Results of different frame types are reported, where *optimal* represents selecting the frame type that achieves better compression efficiency for each sequence.

3 Experiments

3.1 Datasets

We use the Vimeo-90k [18] training split for training. For each video sequence, we randomly crop the frames into patches with size of 256×256 . Batch size is 8.

We report the results on CLIC validation set following the required test conditions, i.e., 0.05 mbps and 0.5 mbps averaged on all sequences. Besides, to compare with existing learned methods, we evaluate the performance of our method on several widely used benchmark datasets, including HEVC test sequences (Class B, C, D, E) [2], UVG dataset [19] and MCL-JCV dataset [20]. The HEVC test sequences contain 16 videos with different resolutions from 416×240 to 1920×1080 . The UVG dataset includes seven 1080P sequences at 120 fps. And MCL-JCV dataset contains 30 videos in 1080P with diverse contents including animations.

3.2 Implementation Details

Our framework is implemented with PyTorch based on CompressAI [21] and DCVC-TCM [7]. In training stage, we set λ groups of loss function as {0.004, 0.01, 0.02, 0.04} for PSNR models. When optimizing for MS-SSIM, we fine-tune the PSNR-optimized model with distortion loss defined as 1 – MSSSIM, where λ groups are {2, 6, 12, 20}. For challenge submission, we optimize the model for PSNR with λ groups as one tenth and one percent of the regular scheme to meet the requirement of target bit rate constraint. We follow traditional compression methods and allocate more bits to I-frame by setting lambda groups of I-frame to be 5 times larger than that of P-frame and B-frame. The model is trained with AdamW optimizer [22] with default hyperparameter settings. Learning rate is initialized to $1e^{-4}$ for 500k iterations, in which *Cascaded* stage accounts for 400k. After that, we drop the learning rate to $1e^{-5}$ for additional 100k iterations. For image, motion and contextual compression modules, we set the channel number of convolutional layers as 192, 128 and 128.

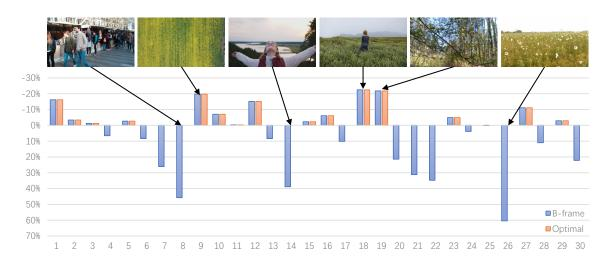


Figure 5: BD-Rate comparison in terms of PSNR on CLIC validation dataset at 0.05 mbps track. We set P-frame as anchor and report the result of B-frame and optimal frame type. The horizontal coordinates indicate the sequence index. We present video contents of several sequences, in which sequences 9, 18, 19 with slow and simple motion achieve bit rate savings on B-frame compression while sequences 8, 14, 26 with large motion, occlusion and camera motion suffer bit rate increments. By combining the optimal results of P-frame and B-frame coding, the framework can achieve better compression efficiency.

3.3 Evaluation Results on CLIC Validation Dataset

We report the rate-distortion performance of our framework on CLIC validation set by RD curves, in which Kbps and PSNR are averaged on all sequences. The GoP Size is set as 32 and all frames are compressed. The results of different frame types are summarized in Fig. 4, where optimal denotes combining the optimal results of Pframe and B-frame. Besides, we present the per-sequence BD-Rate [23] at 0.05 mbps track in Fig. 5 for better illustration. We set P-frame as anchor and report the result of B-frame and optimal frame type. The negative number of BD-Rate denotes bitrate savings and positive number means bitrate increments. It is shown that compressing B-frame brings efficiency loss on sequences 4, 6, 7, 8, 13, 14, 17, 20, 21, 22, 24, 25, 26, 28 and 30. As for the other sequences, B-frame compression improves the performance. The results demonstrate that sequences with large and complicated motions suffer performance loss on B-frame compression, while sequences with slow and simple motions can benefit from B-frame compression. The reason is that in the hierarchical bi-directional prediction structure of B-frame compression, the current frame may have a large frame count interval from the reference frames, which reduces prediction performance in large and complicated motion scenes due to the low content similarity. As for slow and simple motion scenes, bi-directional prediction improves prediction performance due to the high content similarity. By selecting appropriate frame types for each sequence, the optimal compression efficiency can be achieved. Note that an additional flag that indicates frame type needs to be transmitted to decoder side to reconstruct the sequence properly.

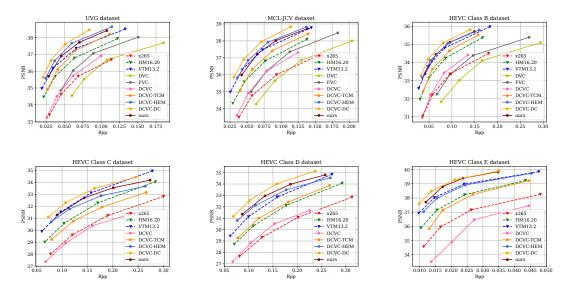


Figure 6: Rate-distortion performance in terms of PSNR compared with traditional standards and recent learned methods on benchmark datasets.

	VTM	x265	HM	DCVC	DCVC-TCM	DCVC-HEM	DCVC-DC	ours
UVG_1080P	0.0	157.1	35.7	120.5	16.7	-18.1	-30.0	-9.0
MCL-JCV	0.0	146.1	43.2	93.4	30.5	-6.8	-20.1	1.5
HEVC B	0.0	149.0	41.0	109.1	28.0	-5.2	-17.4	-2.8
HEVC C	0.0	112.7	39.7	136.2	60.8	15.2	-9.7	6.3
HEVC D	0.0	105.6	36.2	87.1	27.8	-8.9	-29.2	-15.8
HEVC E	0.0	166.9	50.3	258.9	64.2	7.2	-26.0	-19.7
Average	0.0	139.6	41.0	134.2	38.0	-2.8	-22.1	-6.6

Table 1: BD-Rate comparison on PSNR with VTM as anchor.

3.4 Evaluation Results on Benchmark Datasets

Following the settings of DCVC-TCM, we set GoP size as 32 and encode 96 frames for all test sequences. We report the optimal results of our method by selecting appropriate frame type between P-frame and B-frame for each sequence, where P-frame achieves better compression efficiency on sequences with large and complicated motions while B-frame performs better on sequences with slow and simple motions. For comparison with traditional methods, we evaluate the compression efficiency of the test model implementation of HEVC and VVC, referred to as HM and VTM, and open source library implementation of HEVC, referred to as x265. For x265, we test the implementation of FFmpeg under *veryslow* preset. For reference software, we test *encoder_lowdelay_main.cfg* configuration of HM-16.20 and *encoder_lowdelay_vtm.cfg* configuration of VTM-13.2. The test sequences are converted from YUV420 to YUV444 for traditional codecs, then the distortion are measured in RGB444 space. For comparison with existing learned methods, we test the representative methods DVC [4], FVC [5], DCVC [6], DCVC-TCM [7], DCVC-HEM [8] and DCVC-DC [9].

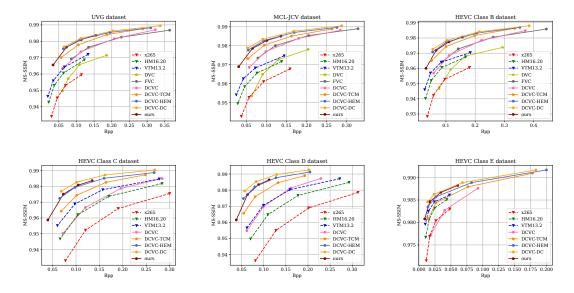


Figure 7: Rate-distortion performance in terms of MS-SSIM compared with traditional standards and recent learned methods on benchmark datasets.

	DCVC-TCM	DCVC	DCVC-HEM	DCVC-DC	ours
UVG_1080P	0.0	43.7	-18.3	-24.1	-20.8
MCL-JCV	0.0	32.8	-22.2	-30.1	-19.3
HEVC Class B	0.0	59.0	-19.3	-26.5	-17.7
HEVC Class C	0.0	56.6	-25.4	-38.6	-30.1
HEVC Class D	0.0	53.9	-27.9	-40.6	-25.6
HEVC Class E	0.0	60.0	-24.6	-39.0	-38.0
Average	0.0	51.0	-23.0	-33.2	-25.3

Table 2: BD-Rate comparison on MS-SSIM with DCVC-TCM as anchor.

We present rate-distortion performance on PSNR and MS-SSIM by RD curves and BD-Rate. Bit per pixel (Bpp) and PSNR of RD curves are averaged on all sequences within each testing dataset. And BD-Rate is calculated on average Bpp and PSNR. In terms of PSNR, the results on benchmark datasets are summarized in Fig. 6 and Table 1. We use VTM as anchor to calculate BD-Rate. It is shown that our method outperforms traditional methods x265, HM, learned method DCVC-TCM, and achieves comparable performance with VTM, DCVC-HEM. Specifically, our method with *optimal* setting presents 6.6% bit rate savings over VTM averaged on all test datasets. In terms of MS-SSIM, the results are shown in Fig. 7 and Table 2. Due to the misalignment of bit rate between traditional methods and learned methods, we switch to DCVC-TCM as anchor to calculate BD-Rate. The results show that our method outperforms DCVC, DCVC-TCM and is comparable with DCVC-HEM. As for comparison with traditional methods, it can be concluded from RD curves that learned methods outperform traditional methods under most test conditions, since learned methods can be optimized by metric-oriented distortion loss.

4 Conclusion

In this paper, we present a unified contextual video compression (UCVC) with joint Pframe and B-frame coding in response to video compression track of the 6th Challenge on Learned Image Compression (CLIC) at DCC 2024. Our framework takes two decoded frames as references, where the frames can be either both from the past for P-frame compression or one from the past and one from the future for B-frame compression. Based on the flexibility, we report the optimal compression efficiency by selecting appropriate frame type for each sequence.

References

- Thomas Wiegand, Gary J Sullivan, Gisle Bjontegaard, and Ajay Luthra, "Overview of the h. 264/avc video coding standard," *IEEE Transactions on circuits and systems* for video technology, vol. 13, no. 7, pp. 560–576, 2003.
- [2] Gary J Sullivan, Jens-Rainer Ohm, Woo-Jin Han, and Thomas Wiegand, "Overview of the high efficiency video coding (hevc) standard," *IEEE Transactions on circuits* and systems for video technology, vol. 22, no. 12, pp. 1649–1668, 2012.
- [3] Benjamin Bross, Ye-Kui Wang, Yan Ye, Shan Liu, Jianle Chen, Gary J Sullivan, and Jens-Rainer Ohm, "Overview of the versatile video coding (vvc) standard and its applications," *IEEE Transactions on Circuits and Systems for Video Technology*, vol. 31, no. 10, pp. 3736–3764, 2021.
- [4] Guo Lu, Wanli Ouyang, Dong Xu, Xiaoyun Zhang, Chunlei Cai, and Zhiyong Gao, "Dvc: An end-to-end deep video compression framework," in *Proceedings of the IEEE/CVF Conference on Computer Vision and Pattern Recognition*, 2019, pp. 11006–11015.
- [5] Zhihao Hu, Guo Lu, and Dong Xu, "Fvc: A new framework towards deep video compression in feature space," in *Proceedings of the IEEE/CVF Conference on Computer* Vision and Pattern Recognition, 2021, pp. 1502–1511.
- [6] Jiahao Li, Bin Li, and Yan Lu, "Deep contextual video compression," Advances in Neural Information Processing Systems, vol. 34, 2021.
- [7] Xihua Sheng, Jiahao Li, Bin Li, Li Li, Dong Liu, and Yan Lu, "Temporal context mining for learned video compression," *IEEE Transactions on Multimedia*, 2022.
- [8] Jiahao Li, Bin Li, and Yan Lu, "Hybrid spatial-temporal entropy modelling for neural video compression," in *Proceedings of the 30th ACM International Conference on Multimedia*, 2022, pp. 1503–1511.
- [9] Jiahao Li, Bin Li, and Yan Lu, "Neural video compression with diverse contexts," in Proceedings of the IEEE/CVF Conference on Computer Vision and Pattern Recognition, 2023, pp. 22616–22626.
- [10] Chao-Yuan Wu, Nayan Singhal, and Philipp Krahenbuhl, "Video compression through image interpolation," in *Proceedings of the European conference on computer vision* (ECCV), 2018, pp. 416–431.
- [11] Abdelaziz Djelouah, Joaquim Campos, Simone Schaub-Meyer, and Christopher Schroers, "Neural inter-frame compression for video coding," in *Proceedings of the IEEE/CVF International Conference on Computer Vision*, 2019, pp. 6421–6429.
- [12] M Akın Yılmaz and A Murat Tekalp, "End-to-end rate-distortion optimized learned hierarchical bi-directional video compression," *IEEE Transactions on Image Processing*, vol. 31, pp. 974–983, 2021.
- [13] M Akın Yılmaz, O Ugur Ulas, and A Murat Tekalp, "Multi-scale deformable alignment and content-adaptive inference for flexible-rate bi-directional video compression," 2023.

- [14] Zhengxue Cheng, Heming Sun, Masaru Takeuchi, and Jiro Katto, "Learned image compression with discretized gaussian mixture likelihoods and attention modules," in *Proceedings of the IEEE Conference on Computer Vision and Pattern Recognition* (CVPR), 2020.
- [15] Ze Cui, Jing Wang, Shangyin Gao, Tiansheng Guo, Yihui Feng, and Bo Bai, "Asymmetric gained deep image compression with continuous rate adaptation," in *Proceedings of the IEEE/CVF Conference on Computer Vision and Pattern Recognition (CVPR)*, June 2021, pp. 10532–10541.
- [16] David Minnen, Johannes Ballé, and George D Toderici, "Joint autoregressive and hierarchical priors for learned image compression," Advances in neural information processing systems, vol. 31, 2018.
- [17] Anurag Ranjan and Michael J Black, "Optical flow estimation using a spatial pyramid network," in *Proceedings of the IEEE conference on computer vision and pattern* recognition, 2017, pp. 4161–4170.
- [18] Tianfan Xue, Baian Chen, Jiajun Wu, Donglai Wei, and William T Freeman, "Video enhancement with task-oriented flow," *International Journal of Computer Vision*, vol. 127, no. 8, pp. 1106–1125, 2019.
- [19] Alexandre Mercat, Marko Viitanen, and Jarno Vanne, "Uvg dataset: 50/120fps 4k sequences for video codec analysis and development," in *Proceedings of the 11th ACM Multimedia Systems Conference*, 2020, pp. 297–302.
- [20] Haiqiang Wang, Weihao Gan, Sudeng Hu, Joe Yuchieh Lin, Lina Jin, Longguang Song, Ping Wang, Ioannis Katsavounidis, Anne Aaron, and C-C Jay Kuo, "Mcl-jcv: a jnd-based h. 264/avc video quality assessment dataset," in 2016 IEEE international conference on image processing (ICIP). IEEE, 2016, pp. 1509–1513.
- [21] Jean Bégaint, Fabien Racapé, Simon Feltman, and Akshay Pushparaja, "Compressai: a pytorch library and evaluation platform for end-to-end compression research," arXiv preprint arXiv:2011.03029, 2020.
- [22] Ilya Loshchilov and Frank Hutter, "Decoupled weight decay regularization," in International Conference on Learning Representations, 2018.
- [23] Gisle Bjontegaard, "Calculation of average psnr differences between rd-curves," VCEG-M33, 2001.