LLM-Detector: Improving AI-Generated Chinese Text Detection with Open-Source LLM Instruction Tuning

Rongsheng Wang¹ Haoming Chen¹ Ruizhe Zhou¹ Han Ma¹ Yaofei Duan¹ Yanlan Kang² Songhua Yang³ Baoyu Fan¹ Tao Tan¹

Abstract

ChatGPT and other general large language models (LLMs) have achieved remarkable success, but they have also raised concerns about the misuse of AI-generated texts. Existing AI-generated text detection models, such as based on BERT and RoBERTa, are prone to in-domain over-fitting, leading to poor out-of-domain (OOD) detection performance. In this paper, we first collected Chinese text responses generated by human experts and 9 types of LLMs, for which to multiple domains questions, and further created a dataset that mixed human-written sentences and sentences polished by LLMs. We then proposed LLM-Detector, a novel method for both document-level and sentence-level text detection through Instruction Tuning of LLMs. Our method leverages the wealth of knowledge LLMs acquire during pretraining, enabling them to detect the text they generate. Instruction tuning aligns the model's responses with the user's expected text detection tasks. Experimental results show that previous methods struggle with sentence-level AIgenerated text detection and OOD detection. In contrast, our proposed method not only significantly outperforms baseline methods in both sentence-level and document-level text detection but also demonstrates strong generalization capabilities. Furthermore, since LLM-Detector is trained based on open-source LLMs, it is easy to customize for deployment.

1. Introduction

Large language models (LLMs), such as ChatGPT, represent a significant milestone in the field of natural language processing (NLP). LLMs have been pre-trained on extensive text corpora, enabling them to generate texts that are contextually relevant and fluent. (Brown et al., 2020) However, the impressive capabilities of generative language models in text generation have also led to rising concerns about their possible misuse in various areas, including phishing, dissemination of misinformation, and academic dishonesty. Unfortunately, when human classifying AI-generated and human-written texts, human only slightly better than random guessing (Gehrmann et al., 2019). Therefore, our goal is to develop an automated system to classify AI-generated texts with the aim of mitigating its potential for misuse.

There has been some previous effort in detecting AIgenerated texts. First, Guo et al. (Guo et al., 2023b) finetuned RoBERTa to detect whether a certain text (English and Chinese) is generated by ChatGPT or written by human. However, the study conducted demonstrates that a limitation of supervised models is the potential occurrence of overfitting in-domain data, resulting in poor detection performance out-of-domain (OOD) (Chakraborty et al., 2023). The second is zero-shot classifier, DetectGPT (Mitchell et al., 2023), works under the assumption that AI-generated texts variations typically have lower model probability than the original, while human-written could go either way. As current zero-shot classifiers require input documents, with considerable length (exceeding 100 tokens) for the classifier to effectively capture contextual features of the text, for which in terms of classifying short sentences, their performances are relatively poor. Kirchenbauer et al. (Kirchenbauer et al., 2023) demonstrated how to incorporate a watermark using only the logarithmic credentials of each step to mark AIgenerated texts. While watermark-based detectors are an intriguing area of research, adding watermarks may affect the readability of the texts, and the removal of watermarks is also a challenge we need to address. Another noteworthy issue that previous work has focused on is to distinguish whether an entire document is generated by AI. However, users often use language models to modify portions of texts rather than fully trusting the model to generate an entire document. Therefore, it is also important to explore fine-grained (e.g. sentence-level) detection of AI-generated texts.

Before the era of LLMs, models needed to learn task-

¹Macao Polytechnic University ²Fudan University ³Wuhan University. Correspondence to: Tao Tan <taotan@mpu.edu.mo>.

specific knowledge and the alignment between task inputs and desired outputs. This is why training on negative samples could sometimes be beneficial, as it provided the model with supplementary knowledge and boundaries for the taskspecific information (Li et al., 2023b). In the era of LLMs, models no longer need to learn task-specific knowledge and alignment between task inputs and desired outputs, as most of the required knowledge has already been learned during pre-training. Instruction tuning can facilitate the alignment between the model and the expected user task responses. We introduce LLM-Detector, a powerful method to address the challenges of text detection. Specifically, in documentlevel AI-generated text detection, we label the dataset and use it for Instruction Tuning of LLMs. In sentence-level AI-generated text detection, we label each sentence in the dataset and use it for Instruction Tuning. We also investigate the impact of instruction tuning on text detection performance using text generated by a specific LLM and the influence of different Chinese and English language models on detection performance. Experimental results show that existing methods like Fast-DetectGPT (Bao et al., 2023), MPU (TEXTS), GLTR (Gehrmann et al., 2019) are not effective in sentence-level AI-generated text detection. Our proposed LLM-Detector achieves promising results in both sentence and document-level AI-generated text detection challenges and exhibits excellent generalization on OOD datasets. Our contributions are summarized as follows:

- To promote research in the field of AI-generated Chinese text detection based on Instruction Tuning for LLMs, particularly to delve into the discrepancies between humans and LLMs, we have compiled 151.7k responses to the same directive questions from human experts. These directive questions span across various domains, including open domains, computer science, finance, medicine, law, psychology, journalism, etc. This dataset contains document-level and sentence-level text annotations and can be used to analyze the characteristic differences in language and style between humans and LLMs, holding significant value for guiding the future development of LLMs in Chinese text detection.
- We proposed LLM-Detector, a text detection model that can determine whether text is generated by humans or AI. The model significantly improves the limitations of previous technology in text detection. Specifically, in in-domain detection, LLM-Detector has an accuracy rate of up to 98.52%, far surpassing statisticalbased detectors (such as GLTR's 77.06% and Fast-DetectGPT's 59.55%) and supervised classifiers (such as RoBERTa's 89.93%). In OOD detection, its accuracy rate is 96.70%, while other detectors' performance significantly decreases. Our experiments indicate that

using training data consistent with the target language is crucial for improving the model's performance on specific language text detection tasks. Furthermore, since LLM-Detector is trained based on open-source LLMs, it is easy to customize for deployment.

We conducted sentence-level text detection experiments using a dataset that mixed sentences generated by human experts and AI. The experimental results indicate that existing methods (such as Sent-RoBERTa and Sniffer) face difficulties in solving the problem of sentence-level AI-generated text detection. Our proposed LLM-Detector, however, achieved encouraging results in document-level and cross-domain text detection challenges and demonstrated outstanding generalization capabilities in sentence-level text detection.

2. Related Work

LLMs have been pre-trained on extensive text corpora, enabling them to generate contextually relevant and fluent texts. However, this also increases the difficulty of detecting AI-generated texts. The existing methods for detecting generated texts can be broadly categorized into two types: blackbox and white-box detection (Tang et al., 2023), contingent upon the level of access to the model that is suspected to have generated the target texts.

2.1. Black-Box Detection

For black-box detection, classifiers are restricted to APIlevel access to LLMs (only available for the text). To develop a proficient detector, black-box methods are typically designed to first extract and select features based on text samples. Originating from both human and AI-generated texts, the black-box detection method would train a classification model leveraging relevant features, for which heavily relies on the large amount of text data and detectors.

Datasets. Recently, a growing body of research has concentrated on amassing responses generated by LLMs and comparing them to human-written texts spanning a wide range of domains. (Guo et al., 2023b) collected the HC3 (Human ChatGPT Comparison Corpus) Chinese dataset, which consists of nearly 40K questions and their corresponding answers from human experts and ChatGPT, which has a wide range of domains coverage (open-domain, computer science, finance, medicine, law, and psychology). (Wang et al., 2023) collected the M4 (Multi-generator, Multi-domain, and Multi-lingual Black-Box Machine-Generated Text Detection) dataset, which consists of questions and their corresponding answers from human experts and LLMs, covering a wide range of languages (English, Chinese, Russian, Arabic, Indonesian and Urdu). Overall, Previous work has not established a comprehensive Chinese text detection dataset

that encompasses diverse Chinese text data with different parameter types from LLMs and human expert responses.

Detectors. Existing black-box detectors can be grouped into two main categories: supervised classifiers and zeroshot classifiers. Logistic regression with GLTR (Gehrmann et al., 2019) features and an end-to-end RoBerta (Guo et al., 2023b) classifier, to detect whether a certain text (English and Chinese) is generated by ChatGPT or humans across several domains. However, the study conducted demonstrates that a limitation of supervised models is the potential occurrence of overfitting within the domain, resulting in poor detection performance OOD (OOD) (Chakraborty et al., 2023). To address the limitations of supervised classifiers, zero-shot classifiers, using a pre-trained language model directly without fine-tuning, are immune to domain-specific degradation. Zero-shot classifiers such as GPT-Zero¹, DetectGPT (Mitchell et al., 2023) and Fast-DetectGPT (Bao et al., 2023) have been developed. These methods utilize checks on perplexity and burstiness in the text to determine whether it is artificially generated or authored by a human. The current zero-shot classifiers require input documents of considerable length (exceeding 100 tokens) for the classifier to effectively capture contextual features of the text. In terms of classifying short sentences, their performance is relatively poor.

2.2. White-Box Detection

White-box detection require fully access to LLMs, thereby enabling control over the generation behavior of the model or embedding watermark within the generated texts. This enables the tracking and detection of AI-generated texts within white-box settings.

White-Box detection involves using statistical boundaries between linguistic patterns found in human-written and AIgenerated text as proxies. These boundaries are determined based on *n*-gram frequencies (Badaskar et al., 2008), entropy (Lavergne et al., 2008), and perplexity (Beresneva, 2016). One limitation of these statistics-based methods is the assumption, which assumes access to the model's prediction distributions. This constraint hinders broader applications, especially for models behind APIs.

Inspired by copyright protection watermarks in the image and video fields, as proposed by (Kirchenbauer et al., 2023), partitions the model's vocabulary into whitelist and black list tokens when predicting the next token given a prompt. During text generation, the goal is to produce whitelist tokens as much as possible, effectively creating a strong watermark. The third-parties can determine if the text is machine-generated by analyzing the frequency of whitelist tokens within the text. While watermarking methods offer robustness and interpretability, they can compromise the quality of the generated text and may not be highly practical in certain scenarios.

3. Methodology

3.1. Overview of LLM-Detector

The structure of our proposed Chinese text detection model, LLM-Detector, is shown in Figure 1. In the training stage, we constructed a response dataset based on HC3 seed questions, which consists of responses generated by human experts and multiple LLMs, including their source labels (AI or human) and more granular sentence-level annotations. These sentence-level annotations include mixed texts written by humans and polished by AI. Subsequently, we adapted a foundational LLM to LLM-Detector through instruction tuning, fine-tuning it on response samples from human experts and multiple LLMs to elicit the model's Chinese text detection capabilities. In the evaluation stage, we input the corresponding instruction text into the LLM-Detector for detection based on the joint responses generated by M4 seed problems from LLMs and human experts. The diverse of the LLM-Detector's Chinese text detection dataset provides better guidance for the foundational LLM in modeling the connection between user instructions and appropriate responses, thereby enhancing the text detection capabilities of the instruction-tuned LLM.

The organization of the second part of this document is as follows: Section 3.2 provides a detailed description of the process of building Chinese text detection data by humans and multiple LLMs; Section 3.3 explains the design of LLM-Detector; and finally, Section 3.4 introduces the in-domain and OOD datasets we created. Section 3.5 provides an overview of all datasets used in this work and compares the differences between human-written and AI-generated text.

3.2. Generating detection data with different LLMs

3.2.1. GENERATION OF DOCUMENT-LEVEL DATA

HC3 (Guo et al., 2023a) is the first human-ChatGPT comparison corpus which contains 12, 853 questions from WebText Q&A, Baike Q&A, Medical Dialog, Chinese Corpus, Legal Q&A, etc.

Specifically, We further utilized the 12,853 sub-questions from HC3, allowing 9 different LLMs (including ChatGPT, GPT-4, etc.) to generate responses, which we labeled as "AI". All LLMs used are displayed in Figure 1. Finally, we combined the original human expert responses from HC3 with the newly generated responses to create a training dataset. According to the experimental design, we filter texts with a length of less than 10 as the final training set. An example of the generated document-level detection data

¹https://gptzero.me/

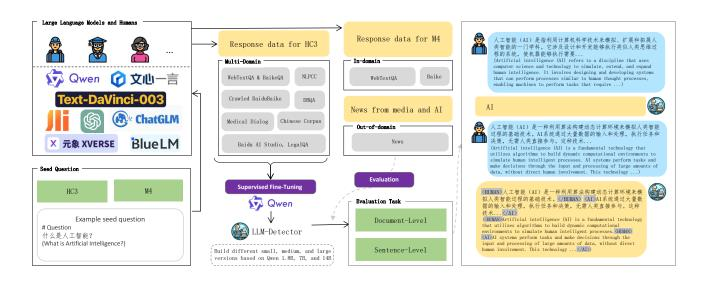


Figure 1. LLM-Detector Framework. First, HC3 and M4 seed questions are used to prompt responses from human experts and multiple LLMs, where the responses to HC3's multi-domain seed questions will be employed to train the LLM-Detector. Second, the responses generated using M4 seed questions from the same domain as HC3 are utilized to test the in-domain capabilities of the LLM-Detector, while an additionally constructed News dataset is used to test the LLM-Detector's OOD capabilities.

can be found in Appendix A.1.

3.2.2. GENERATION OF SENTENCE-LEVEL DATA

To construct the sentence-level dataset, we sampled 5,589 human responses from the dataset provided by HC3 as the data source. Then we collect longer sentence lengths from the data source and use regular expressions to break sentences. In addition, we randomly selected several sentences whose number could be in [1, len_of_the_sents-1] to ensure that the text contains at least one human sentence and input them into a large language model for polishing. The specific process of generating sentence-level data is detailed in the AppendixA.2.

3.3. Design of LLM-Detector

Specifically, given an instruction dataset V of instruction pairs x = (INSTRUCTION, OUTPUT) with $x \in V$, each instruction x is generated by either human experts or LLMs, and is labeled as x_r according to its source. The text detection dataset R is ultimately formed, which includes instruction pairs with their corresponding source labels (Human or AI), represented as $R = \{(x, x_r) \mid x \in V\}$. During the coach instruction tuning process, each $(x, x_r) \in R$ is leveraged to construct an instruction pair x_c , leading to an instruction dataset $C = \{x_c \mid x \in V\}$.

Table 1 illustrates how the INSTRUCTION of x_c guides LLM to detect the text source of x (the original instruction pair), with the OUTPUT of x_c being x_r , which is the label for the text source. When constructing the INSTRUCTION compo-

nent, we designed a concise and clear detection instruction that explicitly indicates LLM should learn the text detection task based on the text source label and the instruction text. To prevent the distraction that might arise from lengthy instructions, we deliberately did not create an exhaustive instruction to cover all criteria, allowing LLM to better focus on the relationship between the input instruction text pairs and their corresponding text source labels.

Table 1. Illustration of the format for the instruction pairs x_c in coach instruction tuning. x represents the instruction text, while x_r denotes the label for the text source.

Instruction: Categorize the texts into one of the 2 classes: human or AI. **Input**[x]**Output**: $[x_r]$

Given an LLM with parameters θ as the initial model for coach instruction tuning, training the model on the constructed instruction dataset C results in the adaptation of the LLM's parameters from θ to θ_c , denoted as LLM-Detector. Specifically, θ_c is obtained by maximizing the probability of predicting the next tokens in the OUTPUT component of x_c , conditioned on the INSTRUCTION of $x_c \in C$, which is formulated as follows:

$$\theta_c = \arg\max_{\theta} \sum_{x_c \in C} \log P(\text{OUTPUT} | \text{INSTRUCTION}; \theta, x_c).$$
(1)

3.4. Human experts and LLMs constructing test set

To evaluate the detection ability of our method, we construct an in-domain test set and an OOD test set.

3.4.1. Generation of Document-Level In-Domain Data

M4 (Wang et al., 2023) is a large-scale benchmark that is multigenerator, multi-domain, and multi-lingual corpus for machine-generated text detection. The domains of M4 include Wikipedia, WikiHow, Reddit, arXiv, RuATD, Baike. We sampled Chinese language questions from M4 and generated responses using nine different LLMs (including Chat-GPT, GPT-4, etc.). All LLMs used are displayed in Figure 1. Finally, we combined the original human expert responses from M4 with the newly generated responses to create a test dataset. Similar to building a training set, we also filter sentences with a length of less than 10 as the final in-domain test set.

Because the sources of HC3 and M4 contain the same public corpus as their sources like the large scale Chinese corpus for NLP (Xu, 2019), we use M4 as the in-domain test set to evaluate the performance of our method.

3.4.2. Generation of Document-Level Out-of-Domain Data

News Broadcast Text² is the text version of News Broadcast which is crawled through the public data of the CCTV network. Besides, we generated news in some fields through ChatGPT, such as sports and science.

In this process, we use the temperature 0.7, set the top_p to 1, and adopt the max_tokens as 4096, others are the default. The prompt that we give to ChatGPT can be found in the appendix A.3.

3.5. Dataset Overview

In order to address the challenges mentioned above, we first constructed a multi-domain dataset for Chinese text detection, which includes responses from different LLMs and human experts. These responses were generated by **9 types of LLMs**, including ChatGPT, GPT-4, etc. The data sources cover **7 main domains**, including web Q&A, encyclopedias, Baidu-Baike, medical dialogues, etc., for which with **151.7k** data samples, each recorded according to its generation source. For the 151.7k data mentioned above, we used 118.1k data samples for Instruction Tuning LLMs, and 29.7k data samples were used to evaluate the detection performance in the in-domain. The remaining data samples were from news data of different domains than the previous training and evaluation datasets, used to evaluate the model's

5

OOD detection performance. Again, we built a sentencelevel AI-generated Chinese text detection dataset, which includes both human-written sentences and AI-generated sentences, more likely to appear in real AI-assisted writing. This dataset contains a total of **7.1k** data samples, as shown in Appendix A.4, Appendix A.5 and Table 2. We do a linguistic and semantic analysis for our dataset as shown in Appendix A.6.

Table 2. Size of document-level Training Set and Test Set. Data Source Total Human 21,681 Train Set AI 96,453 Human 3.000 In-Domain Test Set AI 26,750 Human 2,000 Out-of-Domain Test Set AI 1,915 151,799 Total -

In the training set, human sentences account for around 18.4%, while AI sentences account for about 81.6%. The dataset is mainly based on sentences generated by AI because we mainly want the model to learn the features of AI sentences. However, the model also needs human sentences as a comparison to learn the different features of the two generation mechanisms for improving the detection ability of the model.

4. Experiments

4.1. Tasks

Previous work has mostly focused on document-level AIgenerated text detection (Mitchell et al., 2023; Guo et al., 2023b), and many of these efforts are difficult to extend to sentence-level AI-generated text detection. Additionally, previous methods often exhibit limitations on OOD (Chakraborty et al., 2023) datasets. To address this, we have defined a variety of tasks to test the performance of the LLM-Detector. This includes in-domain text detection, OOD text detection, and sentence-level text detection. The specific descriptions of the three tasks can be found in appendix B.1.

4.2. Baselines

For zero-shot classifiers, we mainly compare our proposed LLM-Detector with Fast-DetectGPT (Bao et al., 2023), GLTR (Gehrmann et al., 2019), PPL (Guo et al., 2023b), ChatGPT and GPT-4. For the supervised classifier, we also conducted fine-tuning training on Bert (Devlin et al., 2018), RoBerta (Liu et al., 2019), MPU (TEXTS), LLaMA2 (Touvron et al., 2023), and Mixtral (Jiang et al., 2023) using our own dataset. And we compared it with LLM-Detector. A

²https://cn.govopendata.com/xinwenlianbo/

detailed description of these previous methods can be found in the appendix B.2.

4.3. Experimental Settings

Computational resources and parameter settings. Our model is built upon Qwen (Bai et al., 2023), a Chinese large language model with parameter sizes of 1.8 billion, 7 billion, and 13 billion. Based on Qwen LLM with different parameters, we trained Small, Medium, and Large LLM-Detectors to distinguish the impact of model parameters on accuracy. The training process utilizes 4 A100 (80G) GPUs with parallelization, incorporating quantized low-rank adaptation (QLoRA) (Dettmers et al., 2023). This methodology is implemented through transformers and PEFT libraries. To manage training costs, we employ fp16 precision with ZeRO-2 (Rajbhandari et al., 2021), a gradient accumulation strategy. During the entire training process, the learning rate is 5e-5, the training epochs are 3.0, and the LoRA Rank is 8. At the end of the entire training process, the best model was saved for evaluation. For the training of BERT, RoBERTa, and MPU, the learning rate is 1e-3 and the training epochs are 50.0.

Metrics. We utilize accuracy (ACC) to assess the performance of models in classifying text, distinguishing between human-written and AI-generated content. For sentence-level evaluation, we utilize metrics include precision (P.), recall (R.), and Macro-F1. Precision and recall individually represent the "accuracy" and "coverage" of each category. The Macro-F1 Score serves as an effective combination of these two indicators, providing a comprehensive measure of overall performance. A detailed description of these previous methods can be found in the Appendix B.3.

4.4. Main Results

The experimental results are shown in Table 3. Generally, after fine-tuning with LLM-Detector, models of various sizes can achieve significantly better performance. This demonstrates the effectiveness and broad applicability of instruction tuning for large models in enhancing LLM text detection. In addition, we have the following observations.

On the in-domain dataset, classifiers based on supervised learning typically outperform zero-shot and statistical-based classifiers. Furthermore, classifiers trained on large language models surpass those based on smaller parameter models such as BERT and RoBERTa. This confirms the inherent advantage of large-scale parameters in model performance. On the other hand, there is a positive correlation between the scale of the model and its detection performance. For instance, the LLM-Detector-Large model outperforms the LLM-Detector-Medium and LLM-Detector-Small models in terms of accuracy. The LLaMA-13B model has higher accuracy than the LLaMA-7B model. *Table 3.* Experimental results of different detection models on the in-domain dataset. "finetuned" indicates models that have been trained on the same dataset. Bold text indicates the model with the best performance on the in-domain dataset.

Model	Accuracy					
Statistical-based Classifier						
Fast-DetectGPT	59.55%					
GLTR	77.06%					
PPL	10.26%					
Zero-Shot Classif	Zero-Shot Classifier					
ChatGPT	81.46%					
GPT-4	37.41%					
Supervised Classi	Supervised Classifier					
BERT-finetuned	76.50%					
RoBERTa-finetuned	89.93%					
BERT-MPU	75.95%					
RoBERTa-MPU	89.93%					
LLaMA-2-7B-finetuned	83.65%					
LLaMA-2-13B-finetuned	96.53%					
Mistral-7B-finetuned	97.98%					
LLM-Detector-Small	97.84%					
LLM-Detector-Medium	98.35%					
LLM-Detector-Large	98.52%					

When fine-tuning large language models for text detection tasks, Chinese LLMs trained on Chinese data significantly outperform those trained on English data. This phenomenon indicates that using training data consistent with the target language is crucial for improving the performance of models on specific language tasks. For instance, when finetuned with Chinese LLMs (such as Qwen), the resulting LLM-Detector typically achieves higher accuracy than its counterparts based on English LLMs (such as Mistral and LLaMA).

We investigate the performance of various detection models on out-of-distribution (OOD) datasets, The results are shown in Table 4. The experimental results indicate that among the statistical classifier models, the Fast-DetectGPT model achieves the highest accuracy, reaching 94.48%. In the supervised classifier models, the LLaMA-2-13B-finetuned model has the highest accuracy, achieving 93.19%. Among all models, the LLM-Detector-Large model demonstrates the most impressive performance, with an accuracy of 96.70%. These results suggest that for the detection of OOD datasets, the LLM-Detector-Large model is a choice with high accuracy and effectiveness.

We implement Sniffer and Sent-RoBERTa based on sentence-level detection tasks, as well as our LLM-Detector. Sniffer (Li et al., 2023a) is a powerful model that can detect and trace the origins of AI-generated texts. To perform sentence-level detection, we train a sentence-level Sniffer following the structure and training process of the origiTable 4. Experimental results of different detection models on the OOD dataset. "finetuned" indicates models that have been trained on the same dataset. Bold text and blue background indicates the model with the best performance on the OOD dataset.

Model	Accuracy				
Statistical-based Classifier					
Fast-DetectGPT	94.48%				
GLTR	78.60%				
PPL	51.09%				
Supervised Classifier					
BERT-finetuned	48.39%				
RoBERTa-finetuned	48.95%				
BERT-MPU	23.07%				
RoBERTa-MPU	48.95%				
LLaMA-2-7B-finetuned	87.05%				
LLaMA-2-13B-finetuned	93.19%				
Mistral-7B-finetuned	92.73%				
LLM-Detector-Small	90.22%				
LLM-Detector-Medium	93.57%				
LLM-Detector-Large	96.70%				

nal Sniffer, but using a single sentence as input instead of an entire document. RoBERTa (Liu et al., 2019) is built on the Transformer encoder and can handle both sentence classification tasks and sequence labeling tasks. We train a sentence-level RoBERTa for detection using a method based on sentence classification. The results in Table 5 clearly show that our LLM-Detector outperforms the other two methods, demonstrating its effectiveness. In contrast, Sent-RoBERTa's performance is noticeably inferior, highlighting the challenge of adapting document-level detection methods for sentence-level detection.

Table 5. Performance comparison of different LLMs based on different dataset sources.

Model	Р.	R.	Macro-F1
Sniffer Sent-RoBERTa	65.0% 37.30%	64.24% 42.15%	62.51% 39.11%
LLM-Detector-Small	71.36%	72.62%	73.5%

4.5. Usability Analysis

Robustness on Short Texts. Zero-shot detectors, due to their statistical properties, are expected to perform worse on shorter texts, and similarly, supervised learning detectors will also face the same issue. We sampled texts with lengths ranging from 10 to 50 from the in-domain dataset to evaluate different detectors. As shown in Table 6, the LLM-Detector and text detectors trained based on LLMs (such as Mistral and LLaMA) do not exhibit a significant decrease in accuracy with shorter text lengths; that is, the detection accuracy does not typically decrease due to the brevity of the text. In contrast, supervised detectors see a substantial decrease in detection accuracy on short texts. We speculate that this is because supervised detectors are unable to effectively capture the characteristics of humanand AI-generated texts in contexts where there is insufficient context. Statistical-based detectors also experience a decrease in accuracy when detecting short texts.

Table 6. Accuracy of different detectors on Short Texts."finetuned" indicates models that have been trained on the same dataset. Bold text and blue background indicates the model with the best performance on the short texts.

Model	Accuracy					
Statistical-based Classifier						
Fast-DetectGPT	72.78%					
GLTR	65.36%					
PPL	57.03%					
Zero-Shot Classif	Zero-Shot Classifier					
ChatGPT	67.26%					
GPT-4	57.16%					
Supervised Classi	fier					
BERT-finetuned	42.02%					
RoBERTa-finetuned	43.25%					
BERT-MPU	37.88%					
RoBERTa-MPU	43.25%					
LLaMA-2-7B-finetuned	96.38%					
LLaMA-2-13B-finetuned	97.94%					
Mistral-7B-finetuned	98.87%					
LLM-Detector-Small	97.80%					
LLM-Detector-Medium	98.80%					
LLM-Detector-Large	99.20%					

We further investigated the impact of text length on Fast-DetectGPT and RoBERTa, as shown in the Appendix B.4. We continued to sample texts of lengths 100, 150, and 200 from the in-domain dataset for detection. As the text length increased gradually, both Fast-DetectGPT (a statistical detector) and RoBERTa (a supervised detector) saw improvements in accuracy. After the text length exceeded 100 characters, the accuracy of Fast-DetectGPT rapidly rose to 94.3%. When the text length exceeded 200 characters, the accuracy of RoBERTa rapidly increased to 83.8%.

Robustness in Mixed Text Detection. In further research, we explored the impact of mixed text on the performance of LLM-Detector, and the results are shown in Figure 2. We found that when the proportion of mixed text reaches 50%-60%, the detection accuracy drops sharply. This is because, as the proportion of mixed text increases, the characteristics of the original text may be weakened. For LLM-Detector, this may mean that the signals used to judge the authenticity

of the text become weaker, while noise increases, leading to a decline in model performance. Overall, LLM-Detector exhibits a certain robustness in mixed text detection and is able to resist the influence of mixed text to a certain extent.

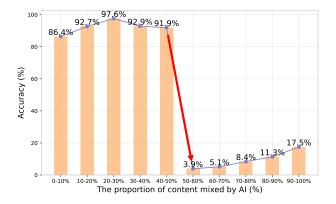


Figure 2. The accuracy performance increases with the proportion of AI-generated content.

Are instruction-tuned LLMs better at detecting text they themselves have generated? To evaluate the detection performance of different LLMs on content they have generated themselves, we fine-tuned the LLMs on responses generated by three different LLMs and human-written texts. The results are shown in the appendix B.5. A notable trend is that LLMs tend to perform best on text detection with texts they have generated. For instance, the ChatGLM2-6B model achieves the highest accuracy (99.91%) on the dataset it generated, which is significantly higher than any other model tested against the same dataset. Similarly, the Qwen-14B model also has a high accuracy of 96.18% on its generated dataset. However, an interesting anomaly arises with the BlueLM-7B model. The Owen-7B model outperforms the BlueLM-7B on its own dataset, with an accuracy of 97.8% compared to 97.1% for the BlueLM-7B. While this could suggest a potential issue with the BlueLM-7B model's training, it is also worth noting that the difference is very small (only 0.7%), which could fall within the margin of error.

The impact of text generated by LLMs of different scales on the accuracy of text detection. We used the LLM-Detector to perform text detection on texts generated by LLMs of different parameter sizes. We found that the texts produced by LLMs of varying scales had no significant impact on the accuracy of text detection by LLM-Detector, indicating that detectors trained on LLMs demonstrate better robustness and generalization, as shown in the appendix B.6. Specifically, the three differently sized detectors—Small, Medium, and Large showed a small range of fluctuation in detection accuracy for texts generated by LLMs of different scales, with the gap between the highest and lowest accuracy not exceeding 5%.

5. Conclusion

In this paper, we have designed a simple yet effective method to detect text generated by AI. Our proposed method is based on the intuition that LLM has learned a wealth of knowledge during the pre-training, which enables LLM to autonomously detect the text it generates. Instruction tuning can facilitate the alignment between the model and the user's expected text detection task responses. Compared to previous methods, our method can accomplish AI-generated text detection at both the document and sentence levels and maintain good performance on OOD data. Therefore, our method possesses superior generalization ability and practicality. We conducted experiments on the three proposed datasets, which cover responses generated by different LLMs, including in-domain and OOD data, and provide more fine-grained sentence-level annotations. The experimental results demonstrate that our method can effectively identify texts generated by LLMs. Moreover, our method shows strong robustness against biases in mixed AI texts, short texts, and OOD texts.

Impact Statements

The proposed AI text detection method offers advancements in content moderation and information security by identifying AI-generated text, ensuring authenticity and reliability. However, it faces challenges such as potential false positives and negatives, and biases inherent in pre-trained LLMs. As AI models evolve, there is a need for ongoing research to enhance the method's robustness and address these limitations, ensuring its effectiveness and ethical application in various domains.

References

- Badaskar, S., Agarwal, S., and Arora, S. Identifying real or fake articles: Towards better language modeling. In *Proceedings of the Third International Joint Conference on Natural Language Processing: Volume-II*, 2008.
- Bai, J., Bai, S., Chu, Y., Cui, Z., Dang, K., Deng, X., Fan, Y., Ge, W., Han, Y., Huang, F., et al. Qwen technical report. arXiv preprint arXiv:2309.16609, 2023.
- Bao, G., Zhao, Y., Teng, Z., Yang, L., and Zhang, Y. Fast-detectgpt: Efficient zero-shot detection of machinegenerated text via conditional probability curvature. arXiv preprint arXiv:2310.05130, 2023.
- Beresneva, D. Computer-generated text detection using machine learning: A systematic review. In *Natural Language Processing and Information Systems: 21st International*

Conference on Applications of Natural Language to Information Systems, NLDB 2016, Salford, UK, June 22-24, 2016, Proceedings 21, pp. 421–426. Springer, 2016.

- Brown, T., Mann, B., Ryder, N., Subbiah, M., Kaplan, J. D., Dhariwal, P., Neelakantan, A., Shyam, P., Sastry, G., Askell, A., et al. Language models are few-shot learners. *Advances in neural information processing systems*, 33: 1877–1901, 2020.
- Chakraborty, S., Bedi, A., Zhu, S., An, B., Manocha, D., and Huang, F. On the possibilities of ai-generated text detection (arxiv: 2304.04736). arxiv, 2023.
- Dettmers, T., Pagnoni, A., Holtzman, A., and Zettlemoyer, L. Qlora: Efficient finetuning of quantized llms. arXiv preprint arXiv:2305.14314, 2023.
- Devlin, J., Chang, M.-W., Lee, K., and Toutanova, K. Bert: Pre-training of deep bidirectional transformers for language understanding. arXiv preprint arXiv:1810.04805, 2018.
- Gehrmann, S., Strobelt, H., and Rush, A. M. Gltr: Statistical detection and visualization of generated text. *arXiv preprint arXiv:1906.04043*, 2019.
- Guo, B., Zhang, X., Wang, Z., Jiang, M., Nie, J., Ding, Y., Yue, J., and Wu, Y. How close is chatgpt to human experts? comparison corpus, evaluation, and detection. *arXiv preprint arxiv:2301.07597*, 2023a.
- Guo, B., Zhang, X., Wang, Z., Jiang, M., Nie, J., Ding, Y., Yue, J., and Wu, Y. How close is chatgpt to human experts? comparison corpus, evaluation, and detection. *arXiv preprint arXiv:2301.07597*, 2023b.
- Holtzman, A., Buys, J., Du, L., Forbes, M., and Choi, Y. The curious case of neural text degeneration. arXiv preprint arXiv:1904.09751, 2019.
- Jiang, A. Q., Sablayrolles, A., Mensch, A., Bamford, C., Chaplot, D. S., Casas, D. d. I., Bressand, F., Lengyel, G., Lample, G., Saulnier, L., et al. Mistral 7b. arXiv preprint arXiv:2310.06825, 2023.
- Kirchenbauer, J., Geiping, J., Wen, Y., Katz, J., Miers, I., and Goldstein, T. A watermark for large language models. *arXiv preprint arXiv:2301.10226*, 2023.
- Langley, P. Crafting papers on machine learning. In Langley, P. (ed.), Proceedings of the 17th International Conference on Machine Learning (ICML 2000), pp. 1207–1216, Stanford, CA, 2000. Morgan Kaufmann.
- Lavergne, T., Urvoy, T., and Yvon, F. Detecting fake content with relative entropy scoring. *Pan*, 8(27-31):4, 2008.

- Li, L., Wang, P., Ren, K., Sun, T., and Qiu, X. Origin tracing and detecting of llms. arXiv preprint arXiv:2304.14072, 2023a.
- Li, M., Zhang, Y., Li, Z., Chen, J., Chen, L., Cheng, N., Wang, J., Zhou, T., and Xiao, J. From quantity to quality: Boosting llm performance with self-guided data selection for instruction tuning. *arXiv preprint arXiv:2308.12032*, 2023b.
- Liu, Y., Ott, M., Goyal, N., Du, J., Joshi, M., Chen, D., Levy, O., Lewis, M., Zettlemoyer, L., and Stoyanov, V. Roberta: A robustly optimized bert pretraining approach. *arXiv preprint arXiv:1907.11692*, 2019.
- Mitchell, E., Lee, Y., Khazatsky, A., Manning, C. D., and Finn, C. Detectgpt: Zero-shot machine-generated text detection using probability curvature. *arXiv preprint arXiv:2301.11305*, 2023.
- Rajbhandari, S., Ruwase, O., Rasley, J., Smith, S., and He, Y. Zero-infinity: Breaking the gpu memory wall for extreme scale deep learning. In *Proceedings of the International Conference for High Performance Computing*, *Networking, Storage and Analysis*, pp. 1–14, 2021.
- Tang, R., Chuang, Y.-N., and Hu, X. The science of detecting llm-generated texts. arXiv preprint arXiv:2303.07205, 2023.
- TEXTS, A.-G. Multiscale positive-unlabeled detection of ai-generated texts.
- Touvron, H., Martin, L., Stone, K., Albert, P., Almahairi, A., Babaei, Y., Bashlykov, N., Batra, S., Bhargava, P., Bhosale, S., et al. Llama 2: Open foundation and finetuned chat models. arXiv preprint arXiv:2307.09288, 2023.
- Wang, Y., Mansurov, J., Ivanov, P., Su, J., Shelmanov, A., Tsvigun, A., Whitehouse, C., Afzal, O. M., Mahmoud, T., Aji, A. F., et al. M4: Multi-generator, multi-domain, and multi-lingual black-box machine-generated text detection. arXiv preprint arXiv:2305.14902, 2023.
- Xu, B. Nlp chinese corpus: Large scale chinese corpus for nlp, September 2019. URL https://doi.org/10. 5281/zenodo.3402023.

A. Details of Dataset

A.1. Example of document-level data organization

Instruction is the response generated by human experts or different LLMs. Output is the label of the data source as shown in Table 7.

Table 7. The example of the document-level data.

Instruction:

Categorize the texts into one of the two classes: human or AI.

Input:

单间80多,如果住的天数多70多。里面有一个单独的卫生间,是隔出来的那种。其他的不是很清楚。另 外德强那边有一个新开的巧克力时钟旅馆,听干净的,价格和相约谷差不多。你可以去看看。便宜点的 还有恒久附近的,50多,但是没有单独的卫生间。都有电脑可以上网的。学校附近的小宾馆旅社很多学 校里面也有非常多基本60-80左右

(Translation: The single rooms are over 80, if you stay for more days it's around 70. There's a separate toilet inside, the kind that's partitioned off. I'm not very clear about the others. By the way, there's a newly opened Chocolate Clock Hotel over at Deqiang's place, it's said to be clean, and the price is about the same as Xiangyue Valley. You can go take a look. There are also cheaper ones near Hengjiu, over 50, but they don't have a separate toilet. All of them have computers with internet access. There are many small hotels and guesthouses near the school, and there are also many inside the school, with prices ranging from about 60-80.) **Output:** Human

A.2. Example of sentence-level data organization

The data source is the response written by human experts. If the sentence number of one piece of data is 7, we randomly select [L1, L3, L4, L7] as the sentence to be polished and hand it over to ChatGPT (3.5-turbo) for polishing. To construct the AI-generated data, we adopt the ChatGPT to generate the sentences. We design a prompt to make the model understand the task and improve the performance. The polishing prompt that we provide to ChatGPT is shown in Table 8.

Table 8. The prompt for using ChatGPT to polish sentence-level data.

Prompt 请润色下述内容,不要做任何解释,直接输出润色结果: (Translation: Please polish the following content without any explanation, and output the polishing results directly:)

After obtaining the polished [P1, P3, P4, P7], splice them back together to form the paragraphs [P1, L2, P3, P4, L5, L6, P7] that blend AI and Human. Using the same method, we sampled 1,504 samples from M4 for sentence-level data construction. Ultimately, we used the HC3 sentence-level data as the training set and M4 as the test set. An example is shown in Table 9. For sentence-level, the size of the train set is 5,589 and the size of the test set is 1,504.

A.3. The prompt for constructing the OOD dataset

The prompt that we give to ChatGPT as shown in Table 10.

A.4. Details of the document-level dataset

There are three datasets for the document-level. Firstly, we collect data from HC3 and construct the train set including 21,681 Human-generated data and 96,453 AI-generated data. Second, we collect data from M4 and construct the in-domain test set including 3000 Human-generated data and 26,750 AI-generated data. Finally, we collect data from News Broadcast and construct the out-of-domain test set including 2000 Human-generated data and 1915 AI-generated data. The details of

Table 9. The example of the sentence-level data.

Instruction:

Categorize the texts into one of the 2 classes: human or AI.

Input:

"单间80多,如果住的天数多70多。里面有一个单独的卫生间,是隔出来的那种。其他的不是很清楚。另 外德强那边有一个新开的巧克力时钟旅馆,听干净的,价格和相约谷差不多。你可以去看看。便宜点的 还有恒久附近的,50多,但是没有单独的卫生间。都有电脑可以上网的。学校附近的小宾馆旅社很多学 校里面也有非常多基本60-80左右

(Translation: The single rooms are over 80, if you stay for more days it's around 70. There's a separate toilet inside, the kind that's partitioned off. I'm not very clear about the others. By the way, there's a newly opened Chocolate Clock Hotel over at Deqiang's place, it's said to be clean, and the price is about the same as Xiangyue Valley. You can go take a look. There are also cheaper ones near Hengjiu, over 50, but they don't have a separate toilet. All of them have computers with internet access. There are many small hotels and guesthouses near the school, and there are also many inside the school, with prices ranging from about 60-80.)"

Output: <HUMAN >单间80多, </HUMAN ><HUMAN >如果住的天数多70多。</HUMAN ><AI >里 面有一个独立的卫生间, </AI ><AI >是隔出来的那种。</AI ><AI >其他方面有些不太清楚。</AI ><AI >另外, </AI ><AI >在德强那里有一家新开的巧克力时光旅馆, </AI ><AI >听说环境很干 净, </AI ><AI >价格和相约谷差不多。</AI ><AI >你可以去看看。</AI ></AI ><AI >师说环境很干 宜的房间, </AI ><AI >大约50多元, </AI ><AI >但是没有独立的卫生间。</AI ><HUMAN >都有电 脑可以上网的。</HUMAN ><HUMAN >学校附近的小宾馆旅社很多学校里面也有非常多基本60-80左 右</HUMAN >

Table 10. The prompt for constructing the OOD dataset.

Prompt

你是一个新闻编辑,用户给你一个新闻类别,请在用户指定类别要求下写一个100字到700字的新闻稿。 新闻类别包括:政治新闻 经济新闻 社会新闻 科技新闻 文化艺术新闻 娱乐新闻 环境新闻... (Translation: You are a news editor, and the user provides you with a news category. Write a news article of 100 to 700 words based on the specified category. The news classes include Political News, Economic News, Social News, Technology News, Cultural and Arts News, Entertainment News, and Environmental News, ...)

the training set, in-domain test set, and OOD test set can be counted as shown in Table 11.

A.5. Dataset Source Parse Analysis

To explore and analyze our train set, in-domain test set, and out-of-domain test set, we do a dataset source parse analysis. The three datasets can be grouped by Haman and AI. Each grouped data can also be grouped again by its data source and can be plotted by the count of each part as shown in Figure 3.

A.6. Detailed analysis of the dataset

In Figures 4 and 5, we observe the distribution of part-of-speech tags in both training and test datasets, comparing humanwritten texts to those generated by AI. These figures highlight that while there is a general alignment in the linguistic structure of both sources, notable distinctions emerge in specific categories. In the training set (Figure 4), human texts exhibit a marginally higher usage of verbs and nouns, whereas AI-generated texts have a slightly increased use of pronouns and adverbs. This trend is also evident in the test set (Figure 5), particularly with a marked increase in adverbs in AI texts, indicating a potential linguistic preference of the AI. Both figures corroborate that conjunctions and modal verbs are utilized with comparable frequency by humans and AI, suggesting a shared understanding of sentence construction and modality. The data encapsulated in these figures imply that while AI can closely emulate human part-of-speech patterns, distinct

No.	Train Set / Test Set	Data Label	Data Source	Count	Total		
1		Human Human		21681	21681		
2			ChatGPT	17376			
3			ChatGLM2-6b	12850			
4	Train Set AI		XVERSE-13b	12833	06452		
5		ΔŢ	Qwen-14b	12823			
6		AI	GPT-4	12796	96453		
7			BlueLM-7b	12702			
8			Baichuan2-53b	12659			
9			ERNIE-Bot-3.5	2414			
10	In-Domain Test Set	Human	Human	3000	3000		
11			ChatGPT	3000			
12			ChatGLM2-6B	3000			
13			XVERSE-13b	2998			
14			Qwen-14b	2997			
15		AI	GPT-4	2987	26750		
16			BlueLM-7b	2980			
17			Davinci003	2975			
18			ERNIE-Bot-3.5	2972			
19			Baichuan2-53b	2841			
20	Out-of-Domain Test Set	Human	News	2000	2000		
21	Out-oi-Domain Test Set	AI	ChatGPT	1915	1915		
22	Total	-	-	-	151799		

Table 11. Document-Level Training and Test Sets with Different Data Sizes from Various Sources.

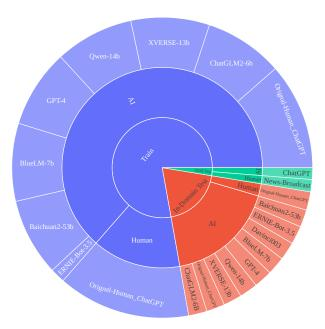


Figure 3. Dataset Source Parse Analysis. The source of the response data in the training set, in-domain test set, and OOD test set.

differences in usage can be pivotal in differentiating between human and AI-generated content.

In Figure 6, the sentiment distribution across the training and test datasets for human-written and AI-generated texts is depicted. The bar charts compare the proportion of neutral, positive, and negative sentiments expressed in both datasets, with orange bars representing human-produced content and purple bars for AI-generated material. In the training set, a substantial majority of AI-generated texts are classified as neutral (86%), while human texts show a slightly lower neutral sentiment proportion (61%). Conversely, human texts exhibit a significantly higher inclination towards negative sentiments (34%) compared to AI (11%), with positive sentiments being minimal in both but slightly higher in AI (5% compared to 3% in human texts). A similar pattern is observable in the test set, where AI texts are predominantly neutral (83%), but human texts are less so (65%). The negative sentiment in human texts (25%) is more than double that in AI texts (12%), with

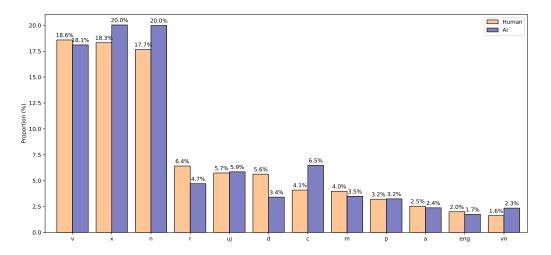


Figure 4. Part-of-Speech Comparison on Train Set.

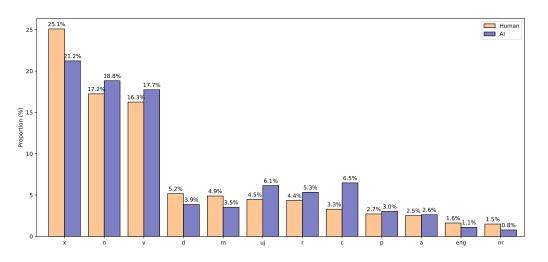


Figure 5. Part-of-Speech Comparison on Test Set.

positive sentiment remaining low for both. These charts suggest that AI-generated texts may tend toward neutral sentiment, while human authors express a broader emotional range, particularly negative sentiments. This pattern across both training and test sets highlights a key difference in the emotional tone between human and AI writing.

Our training set includes 119,475 neutral sentences which occupy 80.8% of the dataset, 22,658 negative sentences which occupy 15.3% of the dataset, and 5,751 positive sentences which occupy 3.9% of the dataset.

B. Details of the Experiment

B.1. Details of Tasks

In-domain Detection. In-domain detection refers to the ability of the AI-generated text detector to accurately identify AI-generated text within the same domain or topic on which it was trained. To further evaluate the AI-generated text detector's performance in in-domain detection, we also experimented with different text lengths and evaluated its performance on fine-tuned LLMs with varying parameters. This allowed us to gain a better understanding of the AI-generated text detector's robustness and generalizability in in-domain text detection tasks.

Out-of-domain Detection. OOD detection refers to the ability of the AI-generated text detector to accurately identify AI-generated text from domains or topics different from those on which it was trained.

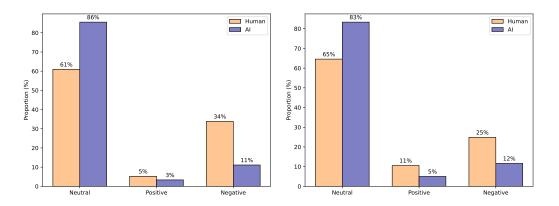


Figure 6. Sentiment Distribution: (Left) Distribution in the Training Set, (Right) Distribution in the Test Set.

Sentence-level Detection. Sentence-level detection refers to the ability of an AI-generated text detector to accurately recognize AI-generated text at the sentence level (rather than at the document level). This is a more challenging task because the context provided by the entire document is not available, and the AI-generated text detector must rely solely on the content of a single sentence.

B.2. Details of Baselines

To fully test the effectiveness of our proposed method, we compared it with AI-generated text detection methods based on statistical information and supervised learning methods. Additionally, we selected two advanced LLMs that have shown excellent performance in English.

- Fast-DetectGPT (Bao et al., 2023) is a method for zero-shot detection of AI-generated text. This method uses conditional probability curvature as an indicator and detects whether text is machine-generated by sampling and evaluating the differences in word selection probabilities. Compared to DetectGPT (Mitchell et al., 2023), this method has increased detection speed by two orders of magnitude, while accuracy has improved by approximately 75%.
- GLTR (Gehrmann et al., 2019) studied three types of features of an input text. Their major assumption is that to generate fluent and natural-looking text, most decoding strategies sample high probabilities tokens from the head of the distribution.
- Perplexity (PPL) (Guo et al., 2023b) is a metric for evaluating the performance of language models. It measures the exponent of the negative average logarithmic likelihood of a given text under the language model. A lower PPL indicates that the language model is more confident in its predictions and is thus considered a better model. We use GPT-2 to calculate the PPL of human- and AI-generated content to distinguish who generated the text.
- MPU (TEXTS) proposes a multi-scale positive-unlabeled AI text detection method, which models AI text detection as a partial positive-unlabeled problem, utilizes length-based multi-scale PU loss, and introduces a text multi-scaling module. MPU significantly improves the detection performance of short texts and enhances long text detection. It has been implemented based on two methods: BERT and RoBERTa, referred to as BERT-MPU and RoBERTa-MPU, respectively.
- LLaMA-2 (Touvron et al., 2023) is a language model trained on approximately 2T tokens. It has demonstrated exceptional performance across multiple benchmark tests and has been widely used in LLM research. We adopt LLaMA-2-7B and LLaMA-2-13B as the base model for instruction tuning.
- Mistral-7B (Jiang et al., 2023) is a language model designed for superior performance and efficiency. It employs mechanisms such as grouped-query attention and sliding window attention to surpass other language models on various benchmarks.

In addition to the comparison methods mentioned above, we trained BERT (Devlin et al., 2018) and RoBERTa (Liu et al., 2019) text classification models based on the same data for text detection. At the same time, we conducted Zero-shot text detection based on ChatGPT and GPT-4.

For classifying using ChatGPT and GPT-4 with Zero-shot, we conduct three predictions and take the average result. We adopted a method similar to that proposed by (Holtzman et al., 2019) for open-text generation. Specifically, we used temperature sampling with a temperature is 0.7, top_p is 1.0, and max_tokens is 2048, while keeping other settings at their defaults. The prompts for ChatGPT and GPT-4 are as follows.

1 Determine whether this passage is generated by AI or written by human. Do not respond 2 with anything other than AI and Human. You are only allowed to answer AI or Human.

B.3. Details of Metrics

Commonly used concepts in evaluation metrics are expressed as follows:

- True Positive (TP): the number of positive classes predicted to be positive classes.
- True Negative (TN): the number of negative classes predicted as negative classes.
- False Positive (FP): the number of negative classes predicted as positive classes, which is the number of detection errors.
- False Negative (FN): the number of positive classes predicted as negative classes, which is the number of missed detections.

Precision is defined as

$$Precision = \frac{TP}{TP + FP} \tag{2}$$

Recall is defined as

$$Recall = \frac{TP}{TP + FN} \tag{3}$$

Macro-F1 is defined as

$$\text{Macro-F1} = \frac{1}{N} \sum_{i=1}^{N} \frac{2 \times P_i \times R_i}{P_i + R_i}$$
(4)

N represents the number of classes (In our task, it is two classes: Human and AI). P_i and R_i are the precision and recall for the *i*-th class, respectively. TP_i , FP_i , and FN_i are the number of true positives, false positives, and false negatives for the *i*-th class, respectively. The Macro-F1 Score is calculated by taking the sum of the F1 Scores for each class and dividing by the total number of classes.

B.4. The impact of text length on Fast-DetectGPT and RoBERTa

We further investigated the impact of text length on Fast-DetectGPT and RoBERTa, as shown in Figure 7. We continued to sample texts of lengths 100, 150, and 200 from the in-domain dataset for detection. As the text length increased gradually, both Fast-DetectGPT (a statistical detector) and RoBERTa (a supervised detector) saw improvements in accuracy. After the text length exceeded 100 characters, the accuracy of Fast-DetectGPT rapidly rose to 94.3%. When the text length exceeded 200 characters, the accuracy of RoBERTa rapidly increased to 83.8%.

To evaluate the detection performance of different LLMs on content they have generated themselves, we fine-tuned the LLMs on responses generated by three different LLMs and human-written texts. The results are shown in the Figure 12. A notable trend is that LLMs tend to perform best on text detection with texts they have generated. For instance, the ChatGLM2-6B model achieves the highest accuracy (99.91%) on the dataset it generated, which is significantly higher than any other model tested against the same dataset. Similarly, the Qwen-14B model also has a high accuracy of 96.18% on its generated dataset. However, an interesting anomaly arises with the BlueLM-7B model. The Qwen-7B model outperforms the BlueLM-7B on its own dataset, with an accuracy of 97.8% compared to 97.1% for the BlueLM-7B. While this could

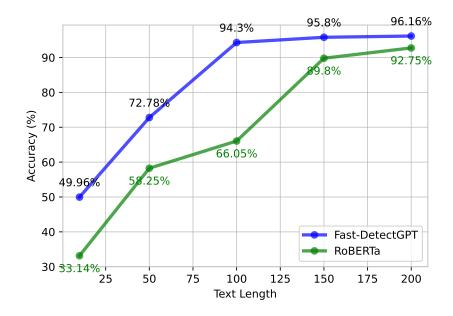


Figure 7. As the length of the text increases, the accuracy performance of Fast-DetectGPT and RoBERTa.

suggest a potential issue with the BlueLM-7B model's training, it is also worth noting that the difference is very small (only 0.7%), which could fall within the margin of error.

B.5. Are instruction-tuned LLMs better at detecting text they themselves have generated

Table 12. Performance comparison of different LLMs based on different dataset sources. Bold text and blue background indicates the
model with the best performance.

Data Generation Source	Model	Accuracy
ChatGLM2-6B	ChatGLM2-6B	99.91%
ChatGLM2-6B	XVERSE-7B	94.60%
ChatGLM2-6B	Baichuan2-7B	98.87%
ChatGLM2-6B	Qwen-7B	96.63%
ChatGLM2-6B	Mistral-7B	96.87%
ChatGLM2-6B	LLaMA-2-7B	97.14%
Qwen-14B	Qwen-14B	96.18%
Qwen-14B	Baichuan2-13B	95.92%
Qwen-14B	LLaMA-2-13B	94.43%
Qwen-14B	XVERSE-13B	91.19%
BlueLM-7B	BlueLM-7B	97.10%
BlueLM-7B	XVERSE-7B	92.51%
BlueLM-7B	Baichuan2-7B	95.09%
BlueLM-7B	LLaMA-2-7B	96.63%
BlueLM-7B	Mistral-7B	94.44%
BlueLM-7B	Qwen-7B	97.80%

B.6. The impact of text generated by LLMs of different scales on the accuracy of text detection

We used the LLM-Detector to perform text detection on texts generated by LLMs of different parameter sizes. We found that the texts produced by LLMs of varying scales had no significant impact on the accuracy of text detection by LLM-

Detector, indicating that detectors trained on LLMs demonstrate better robustness and generalization, as shown in Figure 13. Specifically, the three differently sized detectors—Small, Medium, and Large showed a small range of fluctuation in detection accuracy for texts generated by LLMs of different scales, with the gap between the highest and lowest accuracy not exceeding 5%.

Table 13. Performance comparison of different LLMs based on different dataset sources. The darker the color, the better the performance.

	Gradually increasing model size range $ ightarrow$							
Model	ChatGLM2-6B	BlueLM-7B	XVERSE-13B	Qwen-14B	Baichuan2-53B	ERNIE-Bot	ChatGPT	GPT-4
LLM-Detector-Small	98.48%	98.85%	97.54%	95.60%	97.20%	96.79%	96.51%	97.82%
LLM-Detector-Medium	95.41%	95.89%	95.84%	99.33%	96.83%	96.49%	95.81%	94.48%
LLM-Detector-Large	93.28%	98.11%	99.44%	98.15%	96.99%	99.23%	99.64%	95.25%