# ReAGent: A Model-agnostic Feature Attribution Method for Generative Language Models

Zhixue Zhao, Boxuan Shan

Department of Computer Science, University of Sheffield {zhixue.zhao, bshan3}@sheffield.ac.uk

#### Abstract

Feature attribution methods (FAs), such as gradients and attention, are widely employed approaches to derive the importance of all input features to the model predictions. Existing work in natural language processing has mostly focused on developing and testing FAs for encoder-only language models (LMs) in classification tasks. However, it is unknown if it is faithful to use these FAs for decoder-only models on text generation, due to the inherent differences between model architectures and task settings respectively. Moreover, previous work has demonstrated that there is no 'one-wins-all' FA across models and tasks. This makes the selection of a FA computationally expensive for large LMs since input importance derivation often requires multiple forward and backward passes including gradient computations that might be prohibitive even with access to large compute. To address these issues, we present a model-agnostic FA for generative LMs called Recursive Attribution Generator (ReAGent). Our method updates the token importance distribution in a recursive manner. For each update, we compute the difference in the probability distribution over the vocabulary for predicting the next token between using the original input and using a modified version where a part of the input is replaced with RoBERTa predictions. Our intuition is that replacing an important token in the context should have resulted in a larger change in the model's confidence in predicting the token than replacing an unimportant token. Our method can be universally applied to any generative LM without accessing internal model weights or additional training and fine-tuning, as most other FAs require. We extensively compare the faithfulness of ReAGent with seven popular FAs across six decoderonly LMs of various sizes. The results show that our method consistently provides more faithful token importance distributions.

#### 1 Introduction

Feature attribution (FA) techniques are popular post-hoc methods to provide explanations for model predictions. FAs generate token-level importance scores to highlight the contribution of each token to a prediction (Denil, Demiraj, and De Freitas 2014; Li et al. 2015; Jain et al. 2020; Kersten et al. 2021). The top-k important tokens are typically con-

Copyright © 2024, Association for the Advancement of Artificial Intelligence (www.aaai.org). All rights reserved.

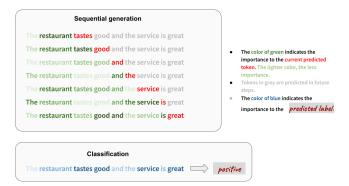


Figure 1: Input importance distributions for a generative task (top) and a classification task (bottom) using a toy FA.

sidered as the prediction rationale (Zaidan, Eisner, and Piatko 2007; Kindermans et al. 2016; Sundararajan, Taly, and Yan 2017; DeYoung et al. 2020). The quality of a rationale is often evaluated using faithfulness metrics which measure to what extent the rationale accurately reflects the decision mechanisms of the model (DeYoung et al. 2020; Jacovi and Goldberg 2020; Ding and Koehn 2021; Zhao and Aletras 2023).<sup>2</sup>

The faithfulness of FAs is well-studied in the context of text classification tasks, particularly with encoder-only language models (LMs), e.g. BERT-based models (Ding and Koehn 2021; Zhou, Ribeiro, and Shah 2022; Zhao et al. 2022; Attanasio et al. 2023). A range of FAs has been developed and evaluated in such a context, e.g. propagation-based methods that rely on forward-backward passes to the model for computing importance (Kindermans et al. 2020), attention-based methods that use attention weights as an indication of importance (Serrano and Smith 2019; Jain et al. 2020; Abnar and Zuidema 2020), and occlusion-based methods that probe the model behavior with corrupted input (Lei, Barzilay, and Jaakkola 2016; Bastings, Aziz, and Titov 2019; Bashier, Kim, and Goebel 2020).

However, it is non-trivial and not guaranteed to be faithful

<sup>&</sup>lt;sup>1</sup>Our code: https://github.com/casszhao/ReAGent

<sup>&</sup>lt;sup>2</sup>Plausibility is another aspect of rationale quality, measuring how understandable it is to humans (Jacovi and Goldberg 2020) and it is out of the scope of our study.

to apply these FAs on decoder-only LMs for text generation directly, due to the inherent differences between encoder and decoder-only models and task settings respectively, e.g. different attention mechanisms. Moreover, FAs should produce an attribution distribution per token position for decoderonly LMs in generation tasks, while only a single attribution distribution needs to be computed for fine-tuned encoderonly models. Figure 1 shows the difference in complexity of applying a toy FA on a decoder and encoder-only LM respectively. Previous work has demonstrated that there is no 'one-wins-all' FA across models and tasks (Atanasova et al. 2020). Therefore, a separate comparison of various FAs is required for each task and model. However, this is computationally expensive for large LMs (e.g. some FAs may additionally require forward-backward passes). In some cases, FAs might not even be applicable to black-box models that are available only through an API that might provide access to the predictive likelihood but not the internal weights, e.g. the OpenAI API.<sup>3</sup>

Vafa et al. (2021) proposed using a greedy search to find the shortest subset of the input as the rationale for generation tasks. However, their method only highlights important tokens in a binary manner, i.e. important or not. More importantly, this method requires model fine-tuning which is prohibitive for large LMs and it might not truly reflect the original models' inner reasoning process but the new finetuned one.

To address these challenges, we propose Recursive Attribution Generator (ReAGent), a FA for decoder-only LMs that computes the input importance distribution for each token position recursively by replacing tokens from the original input with tokens predicted by RoBERTa where the rest are masked. Our intuition is that replacing important tokens should result in larger predictive likelihood differences. We make the following contributions:

- ReAGent does not require accessing the model internally and can be easily applied to any generative LM;
- We empirically show that ReAGent is consistently more faithful than seven popular FAs by conducting a comprehensive suite of experiments, covering three tasks and six LMs of varying sizes from two different model families;
- Our method does not need to retain any gradients for computing input importance but only relies on forward passes (Bach et al. 2015; Lundberg and Lee 2017; Selvaraju et al. 2017; Ancona et al. 2018). This minimizes the memory footprint and compute required.

## 2 Related Work

# 2.1 Post-hoc FAs

Post-hoc explanation methods such as FA techniques are applied retrospectively by seeking to extract explanations after the model makes a prediction. Most FAs have been proposed in the context of classification tasks, where a sequence input  $x_1, \ldots, x_{t-1}$  is associated with a true label y and a predicted label  $\hat{y}$ . The underlying goal is to identify which parts of the

input contribute more toward the prediction  $\hat{y}$  (Lei, Barzilay, and Jaakkola 2016). Figure 1 (bottom) shows an example. Most FAs generally fall into propagation, attention, and occlusion-based categories.

Propagation-based (i.e. gradient-based) methods derive the importance for each token by computing gradients with respect to the input (Denil, Demiraj, and De Freitas 2014). Building upon this, the input token vector is multiplied by the gradient (Input x Gradient) (Denil, Demiraj, and De Freitas 2014), while Integrated Gradients compares the input with a null baseline input when computing the gradients with respect to the input (Sundararajan, Taly, and Yan 2017). Other propagation-based FAs include Layer-wise Relevance Propagation (Bach et al. 2015), GradientSHAP (Lundberg and Lee 2017), and DeepLIFT (Selvaraju et al. 2017; Ancona et al. 2018). Nielsen et al. (2022) offer a comprehensive overview of different propagation-based FAs.

Attention-based FAs are applied to models that include an attention mechanism to weigh the input tokens. The assumption is that the attention weights represent the importance of each token. These FAs include scaling the attention weights by their gradients, taking the attention scores from the last layer, and recursively computing the attention in each layer (Serrano and Smith 2019; Jain et al. 2020; Abnar and Zuidema 2020).

Occlusion-based methods measure the difference in model prediction between using the original input and a corrupted version of the input by gradually removing tokens (Lei, Barzilay, and Jaakkola 2016; Nguyen 2018; Bastings, Aziz, and Titov 2019; Bashier, Kim, and Goebel 2020) The underlying idea is that removing important tokens will lead the model to flip its prediction or a significant drop in the prediction confidence.

Another line of work has focused on learning feature attributions with a modified model or a separate explainer model (Ribeiro, Singh, and Guestrin 2016; Lundberg and Lee 2017; Kindermans et al. 2019; Bashier, Kim, and Goebel 2020; Kokhlikyan et al. 2021; Hase, Xie, and Bansal 2021). For example, LIME trains a linear classifier that approximates the model behavior in the neighborhood of a given input. SHAP (SHapley Additive exPlanations) learns the predictive probability of using different combinations of tokens and then computes the marginal contribution of each token towards the target prediction (Lundberg and Lee 2017).

The methods above have specific model dependencies (e.g. attention) or require specific training or fine-tuning, which makes it difficult to apply them to decoder-only models for generation tasks directly.

### 2.2 FAs for Generative Models

In text generation tasks, the model (often decoder-only) needs n forward passes to generate a sequence of n tokens. As shown in Figure 1, a different token importance distribution is computed for each predicted token.

Vafa et al. (2021) propose a greedy search approach to find a minimum subset of the input that maximizes the probability of the target token which is considered as the rationale for generative LMs. Their method identifies if a token

<sup>&</sup>lt;sup>3</sup>https://platform.openai.com/docs/api-reference/introduction

belongs to the rationale or not, i.e. binary prediction, rather than an importance distribution. This makes it hard to evaluate if such a rationale is more faithful than others. Furthermore, this method requires fine-tuning the original model to support blank positions (i.e. removed tokens) which is rather challenging and computationally inefficient for large LMs. Cífka and Liutkus (2023) estimate the importance of each token by exploring how different lengths of their lefthand side context impact the predictive probability of the target token. They describe the estimated importance output as "differential importance scores", and point out that a higher score should not be interpreted as the token is more important for the prediction, but it should be considered as how much "new information" the token adds to the context that the other tokens have not covered yet.

To the best of our knowledge, no previous work has proposed a model-agnostic FA for generative LMs.

### **3** Preliminaries

#### 3.1 Generative Language Modeling

In generative language modeling, the input is a sequence of tokens,  $\mathbf{X} = [x_1, \dots, x_{t-1}]$ , i.e. the initial input (often called a prompt). The goal is to learn a model  $f_{\theta}$ that approximates the probability  $p_{\theta}$  of the token sequence  $x_1, \dots, x_{t-1}$ . Here, we assume that  $f_{\theta}$  is a specific pretrained generative LM, such as GPT (Brown et al. 2020), for predicting the probability of the next token  $x_t$  conditioned to the context  $x_1, \dots, x_{t-1}$  and parameterized by  $\theta$ :

$$p_{\theta}(x_1, \dots, x_{t-1}) = f_{\theta}(x_1) \prod_{t=2}^{T} f_{\theta}(x_t \mid x_1, \dots, x_{t-1})$$
(1)

#### **3.2 Input Importance for Generative LMs**

Assuming an underlying model  $f_{\theta}$ , we want to compute the input importance distribution for each predicted token  $\hat{x} \subset X$  given the input tokens  $X = x_1, \ldots, x_{t-1}$ .

A FA method  $e_t$  applied on position t produces an importance distribution  $S_t = s_1, \ldots, s_{t-1}$  for a target token  $x_t$ :

$$e_t(f, \theta, x_1, \dots, x_{t-1}, x_t) \to S_t, t \in \{1, \dots, n\}$$
 (2)

We assume that a higher  $s_i$  denotes higher importance. e is applied n times for generating importance distributions for n tokens. For a model agnostic  $e_t$ , access to model parameters  $\theta$  is not required.

# 4 Recursive Attribution Generator (ReAGent)

Our aim is to compute the input importance distribution per predicted token by being (1) model-agnostic (i.e. we should not rely on an attention mechanism); and (2) able to support black-box LMs with no access to their weights and architecture details (i.e. we should not rely on backward passes for computing gradients).

Inspired by occlusion-based FA methods (Zeiler and Fergus 2014; Nguyen 2018), we assume that replacing more important tokens in the input context  $x_1, \ldots, x_{t-1}$  will result in larger drops in the predictive likelihood of the target token  $x_t$ . Therefore, we propose ReAGent, a new method that iteratively replaces tokens from the context  $x_1, \ldots, x_{t-1}$  to compute token importance.

The overall process (shown in Algorithm 1) consists of: (1) initializing importance scores randomly (Step 1); (2) starting an iteration loop for *updating importance scores* (Steps 3 to 6) till meeting the *stopping condition* (Step 2).

Algorithm 1: Recursive Attribution Generator				
<b>Input</b> : LM $f$ , context $x_1, \ldots, x_{t-1}$ , target token $x_t$				
<b>Output:</b> $S_t = \{s_1,, s_{t-1}\}$				
1: Randomly initialize importance scores $S_t$				
2: while !StoppingCondition $(S_t, x_t)$ do				
3: $\mathcal{R} \leftarrow \text{randomly select tokens } \mathcal{R} \in x_1, \dots, x_{t-1}$				
4: $\hat{x}_1, \ldots, \hat{x}_{t-1} \leftarrow$ replace $\mathcal{R}$ on $x_1, \ldots, x_{t-1}$ with tokens				
predicted by RoBERTa				
5: $\Delta p \leftarrow p(x_t   x_1, \dots, x_{t-1}) - p(x_t   \hat{x}_{1\dots t-1})$				
6: update importance scores $s_1, \ldots, s_{t-1}$ by $\Delta p$ and $\mathcal{R}$				
7: end while				
8: return $S_t$				

#### 4.1 Computing Importance Scores

To compute the importance of the context tokens  $x_1, \ldots, x_{t-1}$ , we repeat the following steps until a stopping condition is met.

Step 3: Context tokens to be replaced We first randomly choose a set of tokens  $\mathcal{R}$  (r% of the entire sequence, r = 30) from  $x_1, \ldots, x_{t-1}$  to be replaced.

Step 4: Replacement tokens A replacing function C replaces each token in X with the token predicted by RoBERTa.<sup>4</sup> A new sequence is generated for the occlusion of X later.

$$C(\mathbf{X}) = [\hat{x}_1, \hat{x}_2, \dots \hat{x}_{t-1}] \\ \sim U(\mathcal{X}^{(g)}([x_1, x_2, \dots, x_{t-1}]))$$
(3)

Steps 5 & 6: Updating importance scores The importance distribution  $S_t$  is computed based on the selection of tokens,  $\mathcal{R}$ , and the predictive difference,  $\Delta p$  in Eq. 6, after  $\mathcal{R}$  replaced by  $C(\mathbf{X})$  as following:

$$p_t^{(o)} = p(x_t | \boldsymbol{X}) \tag{4}$$

$$p_t^{(r)} = p(x_t | (\boldsymbol{M}(\boldsymbol{X}, \overline{\mathcal{R}}) + \boldsymbol{M}(\boldsymbol{C}(\boldsymbol{X}), \mathcal{R})))$$
(5)

$$\Delta p_t = p_t^{(o)} - p_t^{(r)} \tag{6}$$

$$\Delta \boldsymbol{S}_{t} = \boldsymbol{M}(\Delta p_{t} \cdot \mathbb{1}^{|\boldsymbol{X}|}, \mathcal{R}) + \boldsymbol{M}(-\Delta p_{t} \cdot \mathbb{1}^{|\boldsymbol{X}|}, \overline{\mathcal{R}})$$
(7)

$$\mathbf{S}_{t}^{(l)} = \mathbf{S}_{n-1}^{(l)} + \operatorname{logit}\left(\frac{\Delta \mathbf{S}_{t} + 1}{2}\right)$$
(8)

$$\boldsymbol{S}_t = \operatorname{softmax}(\boldsymbol{S}_t^{(l)}) \tag{9}$$

where  $p_t^{(o)}$  and  $p_t^{(r)}$  are predictive probabilities for target  $x_t$ when using the original sequence and the sequence with replaced tokens, respectively.  $M(X, \mathcal{R})$  is a masking function that results in token replacements only for  $x_i$  selected in step 3. Finally,  $S_t$  is obtained by adding  $\Delta S_t$  with  $S_{t-1}$ in logistic scale.

<sup>&</sup>lt;sup>4</sup>We also test another two methods providing tokens to replace. However, they empirically perform poorly. We include the results of these two methods in Section A in the Appendix.

### 4.2 Step 2: Stopping Condition

A stopping condition is set up for the iterative updating process. When prompting the model with top-n (default 70%) unimportant tokens replaced with RoBERTa predictions, if the top-k (default set to 3) predicted candidate tokens (by the model to explain) contain the target token  $x_t$ , the iterative process stops.

### **5** Experimental Setup

#### 5.1 Datasets

Dataset	Length	#Data	Prompt Example
LongRA	36	37–149	"When my flight landed in Japan, I converted my currency and slowly fell asleep. (I had a terrifying dream about my grand- mother, but that's a story for another time). I was staying in the capital"
TellMeWhy	50	200	"Joe ripped his backpack. He needed a new one. He went to Of- fice Depot. They had only one in stock. Joe was able to nab it just in time. Why did He need a new one?"
WikiBio	35	238	"Rudy Fernandez (1941–2008) was a labor leader and civil rights activist from the United States. He was born in San Anto- nio, Texas, and was the son of Mexican immigrants."

Table 1: Summary of Tasks. Note that different models have different LongRA data as we only keep ones that have the same predictions with and without distractors (sentences in parenthesis). Length refers to the average token count of input sequences.

We experiment with three generic text generation datasets for prompting LMs with different contextual levels, following recent related work (Vafa et al. 2021; Lal et al. 2021; Gehrmann et al. 2021; Manakul, Liusie, and Gales 2023).

- Long-Range Agreement (LongRA) is designed by Vafa et al. (2021) to allure the model to predict a specific word. The dataset uses template sentences based on word pairs from Mikolov et al. (2013) such that the two words, e.g. *Japan* and *Tokyo* in Table 1, are semantically or syntactically-related. The input includes one word from a pair and aims to prompt the model to predict the other word in the pair. A distractor sentence that contains no pertinent information about the word pair is also inserted, e.g. in () in Table 1. Following Vafa et al. (2021), we only keep examples where the prediction is the same both with and without the distractor.
- **TellMeWhy** is a generation task for answering whyquestions in narratives. The input contains a short narrative and a question concerning why characters in a narrative perform certain actions (Lal et al. 2021). We randomly sample 200 examples.
- **WikiBio** is a dataset of Wikipedia biographies. We take the first two sentences as a prompt similar to Manakul, Liusie, and Gales (2023). The model is expected to continue generating the biography. This task is intuitively more open than the two tasks above.

#### 5.2 Models

We test six large LMs, three models from the GPT (Radford et al. 2019; Brown et al. 2020; Wang 2021; Wang and Komatsuzaki 2021) and three from the OPT family (Zhang et al. 2022). We choose our models to span from hundreds of millions to a few billions of parameters (354M, 1.5B and 6B parameters for GPT; and 350M, 1.3B, and 6.7B parameters for OPT), as we want to explore how the model size affects the faithfulness of each FA. All models used are publicly available.  $^{5}$ 

### 5.3 Feature Attribution Methods

For comparison, we test seven widely-used FAs (Atanasova et al. 2020; Vafa et al. 2021):

- **Input X Gradient:** embedding gradients multiplied by the embeddings (Denil, Demiraj, and De Freitas 2014).
- **Integrated Gradients:** Integrate overall gradients using a linear interpolation between a baseline input (all zero embeddings) and the original input (Sundararajan, Taly, and Yan 2017).
- **Gradient Shap:** Compute the gradient with respect to randomly selected points between the inputs and a base-line distribution (Lundberg and Lee 2017).
- Attention: It is computed averaged attentions across all layers and heads (Jain et al. 2020).
- Last Attention: The last-layer attention weights averaged across heads (Jain et al. 2020).
- Attention rollout: Recursively computing the token attention in each layer, e.g. computing the attention from all positions in layer  $l_i$  to all positions in layer  $l_j$ , where j < i (Abnar and Zuidema 2020).
- LIME: For each input, train a linear surrogate model using data points randomly sampled locally around the prediction (Ribeiro, Singh, and Guestrin 2016).
- **Random** Following Chrysostomou and Aletras (2022), we take a random attribution baseline (i.e. randomly assigning importance scores) as a yardstick to have a comparable analysis across data.

We exclude FAs that demand additional model modifications, e.g. greedy search (Vafa et al. 2021).<sup>6</sup>

### 5.4 Faithfulness Evaluation

For evaluation, we use normalized Soft-Sufficiency (Soft-NS) and comprehensiveness (Soft-NC) that measure the faithfulness of the full importance distribution proposed by Zhao and Aletras (2023). The metrics are defined as follows:

Soft-S(**X**, 
$$x_t$$
, **X**') = 1 - max(0,  $p(\hat{y}|\mathbf{X}) - p(\hat{y}|\mathbf{X}'))$   
Soft-NS(**X**,  $\hat{y}$ , **X**') =  $\frac{\text{Soft-S}(\mathbf{X}, \hat{y}, \mathbf{X}') - S(\mathbf{X}, \hat{y}, 0)}{1 - S(\mathbf{X}, \hat{y}, 0)}$   
Soft-C(**X**,  $\hat{y}$ , **X**') = max(0,  $p(\hat{y}|\mathbf{X}) - p(\hat{y}|\mathbf{X}'))$   
Soft-NC(**X**,  $\hat{y}$ , **X**') =  $\frac{\text{Soft-C}(\mathbf{X}, \hat{y}, \mathbf{X}')}{1 - S(\mathbf{X}, \hat{y}, 0)}$ 
(10)

<sup>5</sup>We use checkpoints from the Huggingface library for each model with the following identifiers: gpt2-medium, gpt2-xl, EleutherAI/gpt-j-6b, facebook/opt-350m, facebook/opt-1.3b, KoboldAI/OPT-6.7B-Erebus.

<sup>6</sup>We provide a comparison with the greedy search on GPT2– 354M in the Appendix. Due to the expensive fine-tuning, we do not apply it to other models. where  $\mathbf{X}'$  is obtained by using  $q = 1 - s_i$  in Eq. 11 for each token vector  $\mathbf{x}'_i$ . Given a token vector  $\mathbf{x}_i$  from the input  $\mathbf{X}$  and its FA score  $s_i$ , the input is soft-perturbed as follows:

$$\mathbf{x}'_{\mathbf{i}} = \mathbf{x}_{\mathbf{i}} \odot \mathbf{e}_{\mathbf{i}}, \ \mathbf{e}_{\mathbf{i}} \sim \operatorname{Ber}(q)$$
 (11)

where Ber a Bernoulli distribution and e a binary mask vector of size n. Ber is parameterized with probability q:

$$q = \begin{cases} s, & \text{if retaining elements} \\ 1-s, & \text{if removing elements} \end{cases}$$
(12)

#### Adapting Soft-NS & NC for Generative LMs

Soft-NS and Soft-NC have been proposed for evaluating FAs in the context of encoder-only models. To evaluate FAs on generation tasks, there is one issue to address when adapting Soft-NS and Soft-NC to generative tasks and models: the lack of predictive likelihood of the predicted label. Naturally, we can treat each token as a label. However, in empirical experiments, we find that the high dimension of the output leads to high sensitivity of the predictive probability of the specific token. In other words,  $p(\hat{y}|\mathbf{X}) - p(\hat{y}|\mathcal{R})$  and  $p(\hat{y}|\mathbf{X}) - p(\hat{y}|\mathbf{X}_{\backslash \mathcal{R}})$  often approximate to  $p(y|\hat{\mathbf{X}})$ . Rescaling is a potential but hassle solution due to the fact that different inputs might need different scaling.

Therefore, we propose to measure the Hellinger distance between prediction distributions over the vocabulary to assess the changes in model predictions. Essentially, we replace  $p(\hat{y}|\mathbf{X}) - p(\hat{y}|\mathbf{X}')$  in Eq. 10 with the Hellinger distance. Considering two discrete probability distributions  $P_{X,t} = [p_{1,t}, \dots, p_{v,t}]$  and  $P_{X',t} = [p'_{1,t}, \dots, p'_{v,t}]$ , the Hellinger distance is formally defined as:

$$\Delta P_{X',t} = H(P_{X,t}, P_{X',t})$$
  
=  $\frac{1}{\sqrt{2}} \sqrt{\sum_{i=1}^{v} \left(\sqrt{p_{i,t}} - \sqrt{p'_{i,t}}\right)^2}$  (13)

where  $P_{X,t}$  is the probability distribution over the entire vocabulary (of size v) when prompting the model with the full-text, X.  $P_{X',t}$  is for prompting the model with soft-perturbed text. For a given sequence input  $X = x_1, \ldots, x_{t-1}$  and a model of vocabulary size v, at time step t, the model generates a distribution  $P_{X,t}$  for the next token  $x_t$ . The final Soft-NS and Soft-NC at step t for text generation are formulated as:

Soft-NS(
$$\mathbf{X}, x_t, \mathcal{R}$$
) =  $\frac{\max(0, \Delta P_{0,t} - \Delta P_{X',t})}{\Delta P_{0,t}}$  (14)

Soft-NC(
$$\mathbf{X}, x_t, \mathcal{R}$$
) =  $\frac{\Delta \mathbf{P}_{\mathbf{X}' \setminus \mathcal{R}}, t}{\Delta \mathbf{P}_{0,t}}$  (15)

where  $\Delta P_{0,t}$  is Hellinger distance between a zero input's probability distribution and full-text input's probability distribution.  $\mathbf{X'}_{\backslash \mathcal{R}}, t$  is the case of "if removing elements" described in Eq. 12.

Cífka and Liutkus (2023) adopt KL divergence to measure the impact on the model probability distribution when using different lengths of left-hand context. Noted by Cífka and Liutkus (2023), this metric in their study is not related to the marginal effect of each token on the model prediction (Bastings and Filippova 2020; Pham et al. 2022), but rather to measure how much "new information" the token adding to the input that other tokens have not covered.<sup>7</sup>

We evaluate the **token-level faithfulness** on the dataset LongRA and the **sequence-level faithfulness** on TellMe-Why and WikiBio. Specifically, on LongRA, we evaluate Soft-NS/NC on the target word (from the word pair) for a token-level faithfulness. On TellMeWhy and WikiBio, we evaluate Soft-NS/NC for every five tokens<sup>8</sup> from the sequential prediction, and take the average as the sequence-level faithfulness.

#### 5.5 Implementation Details

Our method has four hyperparameters: ratio of replaced tokens r for updating, validating tolerance k and rationale size n for the stopping condition. We empirically find the faithfulness of our method is not sensitive to the hyperparameters of the following ranges: replacing ratio  $r \in (0.1, 0.3)$ , validating tolerance  $k \in (3, 5)$ , and rationale size  $n \in (5, 8)$ . A faithfulness comparison of different hyperparameters using GPT2–354M and further discussion is presented in Table 6 in Section 6.4. We recommend practitioners use validating tolerance k = 3, replacing ratio r = 0.1, and replacing ratio 0.3, which is the fastest combination, and its faithfulness is not necessarily decreased.

Our method relies on the random selection of to-bereplaced tokens. To handle the stochasticity and the potential coverage issues, we perform three separate runs with different random seeds to obtain three importance distributions. We average distributions that stop before a maximum of 1,000 steps (loops in Algorithm 1).

We use pre-trained generative LMs from the Huggingface library (Wolf et al. 2020). We do not fine-tune any model and always use vanilla settings. Experiments are run on a single NVIDIA A100 GPU with 80GB memory (HBM2e). We use a Dell PowerEdge XE8545 machine with CUDA parallelism.

#### 6 Results

#### 6.1 Overall Faithfulness

Figure 2 shows results on token-level faithfulness. Figure 3 shows sequence-level faithfulness. All Soft-NS/NC are presented as the log of scores divided by the random baseline. Accordingly, FAs with Soft-NS/NC below zero are less faithful than the random baseline, i.e. unfaithful. Exhaustive

<sup>8</sup>That is, evaluating on a stride size of five tokens. The purpose is to save computing. In our code, it is a changeable hyperparameter.

<sup>&</sup>lt;sup>7</sup>Several metrics of measuring the distance for discrete distributions exist, such as the Bhattacharyya distance, the Hellinger distance, and Kullback-Leibler divergence (Lebret and Collobert 2014; Grave, Obozinski, and Bach 2014; Weeds, Weir, and Mc-Carthy 2004; Ó Séaghdha and Copestake 2008). We use Hellinger distance for its simplicity and symmetry property (as it is a true distance) (Lebret and Collobert 2014). Also, its range is [0, 1], considering the  $p(\hat{y}|\mathbf{X}) - p(\hat{y}|\mathcal{R})$  range [-1, 1].

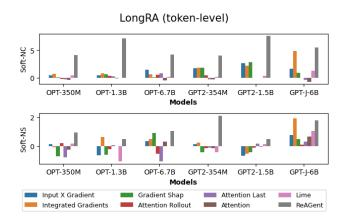


Figure 2: Token-level faithfulness on LongRA. Values that are close to zero indicate its faithfulness is on par with the random baseline.

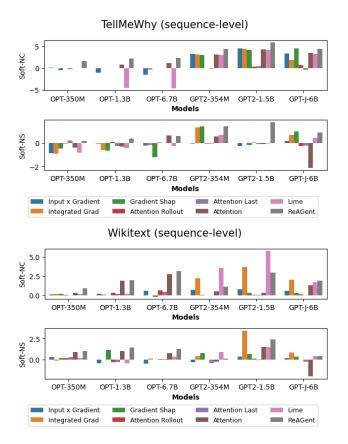


Figure 3: Sequence-level faithfulness, i.e. Soft-NS and Soft-NC, on the two datasets: WikiBio and TellMeWhy. Values that are close to zero indicate its faithfulness is on par with the random baseline.

results with significant tests can be found in Table 8 in the Appendix B.

Overall, no single FA outperforms the others consistently across metrics, datasets, and models. ReAGent outperforms

	Soft-NC			Soft-NS			
	LongRA	TellMeWhy	WikiBio	LongRA	TellMeWhy	WikiBio	
Attention	-0.28	2.161	1.176	0.099	-0.3	0.302	
Attention Last	0.048	0.07	0.092	-0.222	-0.102	-0.151	
Attention Rollout	0.209	0.047	0.211	-0.099	-0.085	-0.023	
Gradient Shap	1.101	1.892	0.108	-0.116	-0.029	0.51	
Input X Gradient	1.423	1.463	0.49	0.03	-0.22	-0.081	
Integrated Gradients	1.865	1.536	1.384	0.451	0.045	0.765	
Lime	0.412	0.249	1.906	-0.012	-0.091	0.461	
ReAGent	5.402	4.504	1.982	1.136	1.024	1.087	

Table 2: Soft-NS and Soft-NC averaged over tasks. The best FA on the model (column) is highlighted in bold.

the other FAs in more than half of evaluation cases. For example, on LongRA (Figure 2), ReAGent always achieves the highest Soft-NC across models, and on WikiBio, ReAGent consistently outperforms the rest of the FAs on all OPT models. Further, ReAGent is the only FA that consistently outperforms the random baseline. Therefore, we suggest that the faithfulness of a FA varies across generative models and generation tasks. Compared with popular FAs, our FA is more faithful as it shows faithfulness consistency, and it outperforms the other FAs across tasks and models overall.

Between tasks, ReAGent shows a more apparent advantage over other FAs on the token-level task, LongRA. ReAGent consistently outperforms the others on LongRA except for being on par with the best, integrated gradients, on Soft-NS on OPT-1.3B and GPT-J-6B. Between models, we observe that FAs tend to have comparable faithfulness performance on models from the same model family than nonfamily models. For example, on WikiBio, Integrated gradient always has higher Soft-NS and Soft-NC on GPT family than on OPT family. Similarly, Lime is consistently on par with the random baseline on OPT models but is the top-two highest on GPT models. We further investigate these in later sections.

#### 6.2 Faithfulness across Tasks and Models

We average Soft-NS/NC over tasks (Table 2) and models (Table 3) respectively. Overall, ReAGent outperforms the other FAs in 17 column-wise comparisons out of 18 in total in the two tables. On the only one exceptional, ReAGent is on par with the corresponding best, i.e. 1.008 to 1.147 (Soft-NS, GPT-J-6B).

**Tasks** As shown in Figure 2, ReAGent is the most faithful FA in terms of both Soft-NS and Soft-NC across task-wise comparison. Particularly, for the token-level task, LongRA, ReAGent overwhelmingly outperforms the second-highest, i.e. 5.402 to 1.865 (Integrated Gradients). In task LongRA, intuitively, the model takes more hints from the indicator token in the input, e.g. "Tennessee" to "Nashville". Between TellyMeWhy and WikiBio, ReAGent exhibits greater advantages on TellyMeWhy, where the prompts provide richer contextual information. We conduct a qualitative analysis of the importance distributions by each FA and observe that ReAGent more effectively captures the hint token within the context of the input prompt, examples from GPT2–1.5B are shown in Figure 4 and Table 4.

Soft-NC	OPT-350M	OPT-1.3B	OPT-6.7B	GPT2-354M	GPT2-1.5B	GPT-J-6B
Attention	0.011	0.865	1.167	1.142	1.542	1.387
Attention Last	-0.161	0.163	0.431	-0.114	0.204	-0.104
Attention Rollout	-0.059	0.241	0.457	0.192	0.138	-0.034
Gradient Shap	-0.051	0.222	-0.022	1.645	2.449	1.959
Input x Gradient	0.243	-0.12	0.188	1.939	2.64	1.86
Integrated Gradients	0.323	0.328	0.129	2.408	3.442	2.94
Lime	0.221	-1.431	-1.48	2.269	3.47	2.086
ReAGent	2.187	3.753	5.247	3.202	5.471	3.916
Soft-NS	OPT-350M	OPT-1.3B	OPT-6.7B	GPT2-354M	GPT2-1.5B	GPT-J-6B
Attention	0.068	0.233	0.581	0.039	0.448	-1.168
Attention Last	-0.085	-0.173	-0.397	-0.21	-0.005	-0.079
Attention Rollout	0.089	-0.151	-0.214	-0.077	0.006	-0.068
Attention Rollout Gradient Shap	0.089 -0.334					
		-0.151	-0.214	-0.077	0.006	-0.068
Gradient Shap	-0.334	-0.151 -0.035	-0.214 -0.107	-0.077 0.586	0.006 0.026	-0.068 0.593
Gradient Shap Input x Gradient	-0.334 -0.149	-0.151 -0.035 -0.371	-0.214 -0.107 -0.133	-0.077 0.586 -0.079	0.006 0.026 -0.181	-0.068 0.593 0.371

Table 3: Soft-NS and Soft-NC averaged over models. The best FA on the model (column) is highlighted in bold.

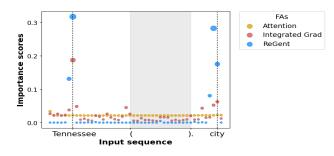


Figure 4: Importance distribution over the input: "As soon as I arrived in Tennessee, I checked into my hotel, and watched a movie before falling asleep. (I had a great call with my husband, although I wish it were longer). I was staying in my favorite city, ". The sentence in () is the distractor. The model predicts "Nashville" regardless of whether the input includes the distractor or not.

Figure 4 shows the importance distribution given by the best (ReAGent), the second-best (Integrated gradients), and the worst (Attention) FAs on LongRA. For this example, ReAGent is able to better catch the importance of *"Tennessee"* and *"city"* than Integrated Gradients and Attention. Although Integrated gradients, the second-best FA, recognizes the importance of *"Tennessee"*, it fails to ignore the contribution of the distractor sentence as ReAGent does.

Dataset	Full Output	FA	Input
WikiBio	developed by Nintendo for	ReAGent	Super Mario Land is a side sc rolling platform video game developed by
	the Nintendo Entertainment System.	Lime	Super Mario Land is a side sc rolling platform video game developed by
TellMeWhy	He <u>went</u> to see his old college.	ReAGent	Jay took a trip to his old college Jay is an alumni He visited his friends He went and got drunk He had a good time Why did He go? He
		Lime	Jay took a trip to his old college Jay is an alumni He visited his friends He went and got drunk He had a good time Why did He go? He

Table 4: Importance distribution is given by ReAGent and Lime, for Model GPT2–1.5B.

Likely, we see the WikiBio example in Table 4, ReAgent more emphasizes the importance of "Super Mario" than Lime when predicting "Nintendo".

We conclude that for tasks provided with contextualized information and expecting specific predictions, ReAGent is more faithful than the other FAs. It is capable to pick up the link between the hint in the input and the predictions that the model utilizes to make the specific prediction.

**Models** As shown in Figure 2, between OPT and GPT family, ReAGent shows greater advantages on OPT models than on GPT models, i.e. ReAGent consistently outperforms other FAs on OPT models on both metrics while only achieving the top-two consistently on GPT models. This indicates the possible difference in inner operation between model families and the similarity within model families.

### 6.3 Evaluation on Long-Range Agreement with Greedy Search

Following Vafa et al. (2021), we conduct a Long-Range Agreement evaluation of rationales given by each FA and the greedy search method (i.e. greedy rationalization (Vafa et al. 2021)). The greedy search aims to discover the smallest subset of input tokens that would predict the same output as the full sequence (Vafa et al. 2021). Therefore, rationales given by the greedy search are in various lengths, i.e. each input has its own rationales in different lengths. We reproduce their experiment and apply the input-specific rationale length by greedy search to extract the rationale for each FA, and then evaluate the Ante ratio and No.D ratio of rationales. We acknowledge the potential bias that the setup of the rationale length is biased towards the greedy search due to the limitation of the greedy search itself. Specifically, greedy search only provides binary rationales, i.e. a token is a rationale or not, rather than an importance distribution. Further, for a given output, two selected rationales by greedy search will be taken as equally important. We only experiment with GPT2–354M as greedy search requires further fine-tuning.

Table 5 shows the Ante ratio and No.D ratio of each FA when using varying lengths of rationales by greedy search, on dataset LongRA. For both metrics, the higher, the better the rationales are, according to the faithfulness definition (the smallest subset for predicting the same output as the full sequence) by Vafa et al. (2021). As shown in the table, although the setup of rationale length favours greedy search by nature, Attention Rollout outperforms greedy search on No.D and Gradient Shap is on par with Greedy Search on Ante.

### 6.4 Impact of Hyper-Parameters

All of our experiments do not involve training or fine-tuning any language models. Gradient-based FAs and Lime are built upon Inseq library (Sarti et al. 2023). All reported results of ReAGent in the main body are with a replacing ratio of 30%, max step of 3000, three runs, and top five unimportant tokens for stopping conditions.

To examine the sensitivity of hyper-parameters of ReAGent, we experiment on GPT2–354M with different set-

	Ante Ratio	No.D Ratio
Gradient Shap	1	0.592
Input x Gradient	0.471	0.471
Integrated Gradients	0.987	0.503
Attention Rollout	0.357	0.930
Attention Last	0.898	0.745
Attention	0.936	0.707
Greedy Search	1	0.667
ReAGent	0.930	0.710

Table 5: FAs faithfulness on long-range agreement with templates analogies. "Ratio" refers to the approximation ratio of each method's rationale length to the exhaustive search minimum. "Ante" refers to the percentage of rationales that contain the true antecedent. "No D" refers to the percentage of rationales that do not contain any tokens from the distractor.

tings of these hyperparameters. The result shows that our method is always more faithful than the random baseline (above zero), as shown in Table 6.

Replacing Ratio r	Max Step <b>m</b>	Runs	Soft-NS	Soft-NC
0.1	5000	5	1.910	1.623
0.1	5000	3	2.089	3.009
0.1	3000	5	1.752	2.170
0.3	3000	3	1.752	2.170
0.3	3000	5	2.09	4.009
0.3	3000	3	2.406	1.481
0.3	5000	3	2.039	1.639

Table 6: Soft-NS and Soft-NC of ReAGent on LongRA, with different hyperparameters.

# 7 Conclusion

We proposed ReAGent, a model-agnostic feature attribution method for text generation tasks. Our method does not require fine-tuning, any model modification, or accessing the internal weights. We conducted extensive experiments across six decoder-only models of two model families in different sizes. The results demonstrate that our method is consistently more faithful than other commonly-used FAs.

In future work, we plan to evaluate our method on different generative models, e.g. encoder-decoder and diffusion models, and different text generation tasks, e.g. translation and summarization.

### **A** Replacement tokens

ReAGent measures the predictive likelihood changes after top-k important tokens are perturbed. The perturbation operation replaces these top-k tokens with RoBERTa predicted tokens. We also experimented with replacing them with random tokens from the vocabulary ( $\hat{x}_i = U(\mathcal{V})$ , where  $\mathcal{V}$  is the vocabulary and  $i \in [0, t]$ ), noted as "Random", and replacing them with random tokens of the same POS, noted as "POS".

Model	Token replacing method	Steps	Steps std	Soft-NS	Soft-NC
	RoBERTa	244	633	2.358	2.269
GPT2 354M	Random	4041	1645	1.95	5.578
	POS	2154	1142	1.35	2.028
	RoBERTa	239	701	1.215	5.105
GPT2 1.5B	Random	4379	1345	1.344	8.173
	POS	2434	928	0.039	3.419
	RoBERTa	364	972	1.593	2.739
GPT-J 6B	Random	3126	2328	0.943	6.908
	POS	2105	1285	1.758	3.217
	RoBERTa	108	106	1.483	3.141
OPT 350M	Random	3776	1686	1.527	3.947
	POS	1554	1132	2.055	1.723
	RoBERTa	265	379	0.812	4.657
OPT 1.3B	Random	4291	1362	1.141	7.511
	POS	2642	827	0.865	3.308
	RoBERTa	259	391	0.876	7.486
OPT 6.7B	Random	4878	522	0.884	9.426
	POS	2810	534	1.825	4.725

Table 7: Soft-NS and Soft-NC results of different token replacing methods. As other Soft-NS and Soft-NC results presented in the paper, results are presented as the log of scores divided by the random baseline. Maximum steps are set to 3000.

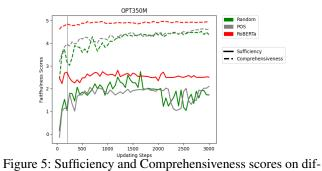


Figure 5: Sufficiency and Comprehensiveness scores on different updating steps.

When replacing top-k with random tokens or tokens of the same POS, we found it often takes thousands of steps to meet the stopping condition, as shown by the average "Steps" in Table 7.<sup>9</sup> Figure 5 shows the faithfulness scores at different steps (evaluating per 50 steps). We see that using RoBERTa predicted tokens to replace, both sufficiency and comprehensiveness coverage much earlier than Random and POS replacements, as shown in the black vertical line in Figure 5. On the other hand, replacing top-k important tokens with random tokens or tokens of the same POS does not bring consistently higher faithfulness.

# **B** Full Faithfulness Results

<sup>&</sup>lt;sup>9</sup>In experiments, we set up a maximum updating steps of 5000.

		Lon	gRA	TellMeWhy		Wikitext	
Model	FAs	Soft-NS	Soft-NC	Soft-NS	Soft-NC	Soft-NS	Soft-NC
GPT2-354M	Input x Gradient	0.145	1.793	-0.062	3.3	-0.32*	0.725
GPT2-354M	Integrated Gradients	0.266	1.827	1.293*	3.152	0.411*	2.244
GPT2-354M	Gradient Shap	-0.419	1.867	1.405	3.046	0.773*	0.023*
GPT2-354M	Attention Rollout	-0.125*	0.487*	-0.07*	0.069*	-0.035*	0.02*
GPT2-354M	Attention Last	-0.098*	-0.281*	-0.054*	-0.036*	-0.477*	-0.027*
GPT2-354M	Attention	-0.137*	-0.226*	0.53*	3.141	-0.275*	0.511
GPT2-354M	Lime	-0.404	0.168	0.67*	3.057	0.865	3.581
GPT2-354M	ReAGent	2.09	4.009	1.404	4.483	0.081	1.113
GPT2-1.5B	Input x Gradient	-0.648	2.64	-0.256*	4.529	0.363*	0.752*
GPT2-1.5B	Integrated Gradients	-0.513*	2.165	-0.011*	4.443	3.437	3.72
GPT2-1.5B	Gradient Shap	-0.398*	2.823	-0.183*	4.186	0.66*	0.339*
GPT2-1.5B	Attention Rollout	-0.08	-0.008*	0.015*	0.348*	0.083*	0.073*
GPT2-1.5B	Attention Last	0.17*	0.052*	-0.093*	0.533*	-0.091*	0.029*
GPT2–1.5B	Attention	-0.034*	0.046*	-0.099*	4.285	1.479*	0.295*
GPT2–1.5B	Lime	0.131*	0.366	-0.041*	4.257	1.477	5.787
GPT2–1.5B	ReAGent	0.492	7.556	1.735	5.927	2.378	2.931
GPT-J-6B	Input x Gradient	0.784	1.652	0.173*	3.366	0.157*	0.56
GPT-J-6B	Integrated Gradients	1.923	4.885	0.68*	1.89*	0.838	2.045
GPT-J-6B	Gradient Shap	0.497	0.948	0.08	4.592	0.838	0.337
GPT-J-6B	Attention Rollout	0.114*	0.948	-0.27*	4.392 0.694*	-0.039*	0.337
	Attention Last					-0.039*	
GPT-J-6B	Attention	0.303*	-0.35* -0.671*	-0.225*	-0.337*		-0.014*
GPT-J-6B		0.68	-0.071* 1.264	-2.128	3.544	-2.056	1.288
GPT-J-6B	Lime Do A Cont	1.04 1.764		0.398	3.278	0.404	1.717 1.885
GPT-J-6B	ReAGent		5.477	0.875	4.386	0.384	0.131*
OPT-350M	Input x Gradient	0.152*	0.49	-0.879*	0.11	0.281*	
OPT-350M	Integrated Gradients	-0.067*	0.79	-0.915*	0.019*	-0.17*	0.161*
OPT-350M	Gradient Shap	-0.681*	0.151	-0.481	-0.474	0.16*	0.169*
OPT-350M	Attention Rollout	0.211*	-0.192*	-0.076*	-0.015*	0.134*	0.032*
OPT-350M	Attention Last	-0.739*	-0.295*	0.209	-0.152*	0.275*	-0.037*
OPT-350M	Attention	-0.248*	-0.313*	-0.412*	0.033	0.864	0.312
OPT-350M	Lime	0.197*	0.491	-0.834*	-0.029*	0.156*	0.202*
OPT-350M	ReAGent	0.932	4.074	0.147	1.6	0.999	0.887
OPT-1.3B	Input x Gradient	-0.617	0.497	-0.065*	-1.049*	-0.43*	0.193
OPT-1.3B	Integrated Gradients	0.618	0.858	-0.603*	0*	-0.022*	0.127*
OPT-1.3B	Gradient Shap	-0.588*	0.696	-0.647*	0.002*	1.132	-0.034*
OPT-1.3B	Attention Rollout	-0.193*	0.353	0.064*	0.035	-0.324*	0.333
OPT-1.3B	Attention Last	0.082*	0.321*	-0.256*	-0.008*	-0.345*	0.176
OPT-1.3B	Attention	0.008*	-0.092*	-0.331*	0.8	1.024	1.888
OPT-1.3B	Lime	-1.032*	0.014	-0.452*	-4.489*	-0.462*	0.183*
OPT-1.3B	ReAGent	0.497	7.104	0.365	2.208	1.413	1.947
OPT-6.7B	Input x Gradient	0.365*	1.466	-0.229	-1.478	-0.536	0.576
OPT-6.7B	Integrated Gradients	0.481*	0.667	-0.175*	-0.289*	0.096*	0.011*
OPT-6.7B	Gradient Shap	0.896	0.122*	-1.214	-0.002*	-0.003*	-0.186*
OPT-6.7B	Attention Rollout	-0.523*	0.6	0.009*	0.02	0.045*	0.681
OPT-6.7B	Attention Last	-1.048	0.839	-0.022*	0.074	0.024*	0.424
OPT-6.7B	Attention	0.327*	-0.426*	0.641	1.166	0.775	2.76
OPT-6.7B	Lime	-0.006*	0.17*	-0.288*	-4.578*	0.323*	-0.033*
OPT-6.7B	ReAGent	1.039	4.188	0.574	2.36	1.264	3.13

Table 8: Full Soft-NS and Soft-NC results of different FAs on different Models. For consistency and comparison across data and models, results are presented as the log of scores divided by the random baseline. Asterisk (\*) denotes the case where its p-value is greater than .05 in the Wilcoxon signed-rank Test, i.e. the score, Soft-NS or Soft-NC, is not significantly different from the random baseline.

### Acknowledgments

We thank Professor Nikolaos Aletras and Dr George Chrysostomou for their helpful comments, thoughts, and

discussions. We acknowledge IT Services at The University of Sheffield for the provision of services for High Performance Computing.

### References

Abnar, S.; and Zuidema, W. 2020. Quantifying Attention Flow in Transformers. In *Proceedings of the 58th Annual Meeting of the Association for Computational Linguistics*, 4190–4197. Online: Association for Computational Linguistics.

Ancona, M.; Ceolini, E.; Öztireli, C.; and Gross, M. 2018. Towards better understanding of gradient-based attribution methods for Deep Neural Networks. In 6th International Conference on Learning Representations (ICLR), 1711.06104, 0–0. Arxiv-Computer Science.

Atanasova, P.; Simonsen, J. G.; Lioma, C.; and Augenstein, I. 2020. A Diagnostic Study of Explainability Techniques for Text Classification. In *Proceedings of the 2020 Conference on Empirical Methods in Natural Language Processing (EMNLP)*, 3256–3274. Online: Association for Computational Linguistics.

Attanasio, G.; Pastor, E.; Di Bonaventura, C.; and Nozza, D. 2023. ferret: a Framework for Benchmarking Explainers on Transformers. In *Proceedings of the 17th Conference of the European Chapter of the Association for Computational Linguistics: System Demonstrations*, 256–266. Dubrovnik, Croatia: Association for Computational Linguistics.

Bach, S.; Binder, A.; Montavon, G.; Klauschen, F.; Müller, K.-R.; and Samek, W. 2015. On pixel-wise explanations for non-linear classifier decisions by layer-wise relevance propagation. *PloS one*, 10(7): e0130140.

Bashier, H. K.; Kim, M.-Y.; and Goebel, R. 2020. RANCC: Rationalizing Neural Networks via Concept Clustering. In *Proceedings of the 28th International Conference on Computational Linguistics*, 3214–3224. Barcelona, Spain (Online): International Committee on Computational Linguistics.

Bastings, J.; Aziz, W.; and Titov, I. 2019. Interpretable Neural Predictions with Differentiable Binary Variables. In *Proceedings of the 57th Annual Meeting of the Association for Computational Linguistics*, 2963–2977. Florence, Italy: Association for Computational Linguistics.

Bastings, J.; and Filippova, K. 2020. The elephant in the interpretability room: Why use attention as explanation when we have saliency methods? In *Proceedings of the Third BlackboxNLP Workshop on Analyzing and Interpreting Neural Networks for NLP*, 149–155. Online: Association for Computational Linguistics.

Brown, T.; Mann, B.; Ryder, N.; Subbiah, M.; Kaplan, J. D.; Dhariwal, P.; Neelakantan, A.; Shyam, P.; Sastry, G.; Askell, A.; et al. 2020. Language models are few-shot learners. *Advances in neural information processing systems*, 33: 1877– 1901.

Chrysostomou, G.; and Aletras, N. 2022. Flexible instancespecific rationalization of nlp models. In *Proceedings of the AAAI Conference on Artificial Intelligence*, volume 36, 10545–10553.

Cífka, O.; and Liutkus, A. 2023. Black-box language model explanation by context length probing. In *Proceedings of the* 

61st Annual Meeting of the Association for Computational Linguistics (Volume 2: Short Papers), 1067–1079. Toronto, Canada: Association for Computational Linguistics.

Denil, M.; Demiraj, A.; and De Freitas, N. 2014. Extraction of salient sentences from labelled documents. *arXiv preprint arXiv:1412.6815*.

DeYoung, J.; Jain, S.; Rajani, N. F.; Lehman, E.; Xiong, C.; Socher, R.; and Wallace, B. C. 2020. ERASER: A Benchmark to Evaluate Rationalized NLP Models. In *Proceedings of the 58th Annual Meeting of the Association for Computational Linguistics*, 4443–4458. Online: Association for Computational Linguistics.

Ding, S.; and Koehn, P. 2021. Evaluating Saliency Methods for Neural Language Models. In *Proceedings of the* 2021 Conference of the North American Chapter of the Association for Computational Linguistics: Human Language Technologies, 5034–5052. Online: Association for Computational Linguistics.

Gehrmann, S.; Adewumi, T.; Aggarwal, K.; Ammanamanchi, P. S.; Anuoluwapo, A.; Bosselut, A.; Chandu, K. R.; Clinciu, M.; Das, D.; Dhole, K. D.; et al. 2021. The gem benchmark: Natural language generation, its evaluation and metrics. *arXiv preprint arXiv:2102.01672*.

Grave, É.; Obozinski, G.; and Bach, F. 2014. A Markovian approach to distributional semantics with application to semantic compositionality. In *Proceedings of COLING 2014, the 25th International Conference on Computational Linguistics: Technical Papers*, 1447–1456. Dublin, Ireland: Dublin City University and Association for Computational Linguistics.

Hase, P.; Xie, H.; and Bansal, M. 2021. The out-ofdistribution problem in explainability and search methods for feature importance explanations. *Advances in neural information processing systems*, 34: 3650–3666.

Jacovi, A.; and Goldberg, Y. 2020. Towards Faithfully Interpretable NLP Systems: How Should We Define and Evaluate Faithfulness? In *Proceedings of the 58th Annual Meeting of the Association for Computational Linguistics*, 4198–4205. Online: Association for Computational Linguistics.

Jain, S.; Wiegreffe, S.; Pinter, Y.; and Wallace, B. C. 2020. Learning to Faithfully Rationalize by Construction. In *Proceedings of the 58th Annual Meeting of the Association for Computational Linguistics*, 4459–4473. Online: Association for Computational Linguistics.

Kersten, T.; Wong, H. M.; Jumelet, J.; and Hupkes, D. 2021. Attention vs non-attention for a Shapley-based explanation method. In *Proceedings of Deep Learning Inside Out (Dee-LIO): The 2nd Workshop on Knowledge Extraction and Integration for Deep Learning Architectures*, 129–139. Online: Association for Computational Linguistics.

Kindermans, P.-J.; Hooker, S.; Adebayo, J.; Alber, M.; Schütt, K. T.; Dähne, S.; Erhan, D.; and Kim, B. 2019. The (un) reliability of saliency methods. *Explainable AI: Interpreting, explaining and visualizing deep learning*, 267–280.

Kindermans, P.-J.; Schütt, K.; Müller, K.-R.; and Dähne, S. 2016. Investigating the influence of noise and distrac-

tors on the interpretation of neural networks. *arXiv preprint* arXiv:1611.07270.

Kokhlikyan, N.; Miglani, V.; Alsallakh, B.; Martin, M.; and Reblitz-Richardson, O. 2021. Investigating sanity checks for saliency maps with image and text classification. *arXiv* preprint arXiv:2106.07475.

Lal, Y. K.; Chambers, N.; Mooney, R.; and Balasubramanian, N. 2021. TellMeWhy: A Dataset for Answering Why-Questions in Narratives. In *Findings of the Association for Computational Linguistics: ACL-IJCNLP 2021*, 596–610. Online: Association for Computational Linguistics.

Lebret, R.; and Collobert, R. 2014. Word Embeddings through Hellinger PCA. In *Proceedings of the 14th Conference of the European Chapter of the Association for Computational Linguistics*, 482–490. Gothenburg, Sweden: Association for Computational Linguistics.

Lei, T.; Barzilay, R.; and Jaakkola, T. 2016. Rationalizing Neural Predictions. In *Proceedings of the 2016 Conference on Empirical Methods in Natural Language Processing*, 107–117. Austin, Texas: Association for Computational Linguistics.

Li, J.; Chen, X.; Hovy, E.; and Jurafsky, D. 2015. Visualizing and understanding neural models in NLP. *arXiv preprint arXiv:1506.01066*.

Lundberg, S. M.; and Lee, S.-I. 2017. A unified approach to interpreting model predictions. *Advances in neural information processing systems*, 30.

Manakul, P.; Liusie, A.; and Gales, M. J. 2023. Selfcheckgpt: Zero-resource black-box hallucination detection for generative large language models. *arXiv preprint arXiv:2303.08896.* 

Mikolov, T.; Chen, K.; Corrado, G.; and Dean, J. 2013. Efficient estimation of word representations in vector space. *arXiv preprint arXiv:1301.3781*.

Nguyen, D. 2018. Comparing Automatic and Human Evaluation of Local Explanations for Text Classification. In *Proceedings of the 2018 Conference of the North American Chapter of the Association for Computational Linguistics: Human Language Technologies, Volume 1 (Long Papers)*, 1069–1078. New Orleans, Louisiana: Association for Computational Linguistics.

Nielsen, I. E.; Dera, D.; Rasool, G.; Ramachandran, R. P.; and Bouaynaya, N. C. 2022. Robust Explainability: A tutorial on gradient-based attribution methods for deep neural networks. *IEEE Signal Processing Magazine*, 39(4): 73–84.

Ó Séaghdha, D.; and Copestake, A. 2008. Semantic Classification with Distributional Kernels. In *Proceedings of the* 22nd International Conference on Computational Linguistics (Coling 2008), 649–656. Manchester, UK: Coling 2008 Organizing Committee.

Pham, T.; Bui, T.; Mai, L.; and Nguyen, A. 2022. Double Trouble: How to not Explain a Text Classifier's Decisions Using Counterfactuals Synthesized by Masked Language Models? In *Proceedings of the 2nd Conference of the Asia-Pacific Chapter of the Association for Computational Linguistics and the 12th International Joint Conference on* 

*Natural Language Processing (Volume 1: Long Papers)*, 12–31. Online only: Association for Computational Linguistics.

Radford, A.; Wu, J.; Child, R.; Luan, D.; Amodei, D.; Sutskever, I.; et al. 2019. Language models are unsupervised multitask learners. *OpenAI blog*, 1(8): 9.

Ribeiro, M. T.; Singh, S.; and Guestrin, C. 2016. "Why should i trust you?" Explaining the predictions of any classifier. In *Proceedings of the 22nd ACM SIGKDD international conference on knowledge discovery and data mining*, 1135–1144.

Sarti, G.; Feldhus, N.; Sickert, L.; and van der Wal, O. 2023. Inseq: An Interpretability Toolkit for Sequence Generation Models. In *Proceedings of the 61st Annual Meeting of the Association for Computational Linguistics (Volume 3: System Demonstrations)*, 421–435. Toronto, Canada: Association for Computational Linguistics.

Selvaraju, R. R.; Cogswell, M.; Das, A.; Vedantam, R.; Parikh, D.; and Batra, D. 2017. Grad-cam: Visual explanations from deep networks via gradient-based localization. In *Proceedings of the IEEE international conference on computer vision*, 618–626.

Serrano, S.; and Smith, N. A. 2019. Is Attention Interpretable? In *Proceedings of the 57th Annual Meeting of the Association for Computational Linguistics*, 2931–2951. Florence, Italy: Association for Computational Linguistics.

Sundararajan, M.; Taly, A.; and Yan, Q. 2017. Axiomatic attribution for deep networks. In *International conference on machine learning*, 3319–3328. PMLR.

Vafa, K.; Deng, Y.; Blei, D.; and Rush, A. 2021. Rationales for Sequential Predictions. In *Proceedings of the 2021 Conference on Empirical Methods in Natural Language Processing*, 10314–10332. Online and Punta Cana, Dominican Republic: Association for Computational Linguistics.

Wang, B. 2021. Mesh-Transformer-JAX: Model-Parallel Implementation of Transformer Language Model with JAX. https://github.com/kingoflolz/mesh-transformer-jax.

Wang, B.; and Komatsuzaki, A. 2021. GPT-J-6B: A 6 Billion Parameter Autoregressive Language Model. https: //github.com/kingoflolz/mesh-transformer-jax.

Weeds, J.; Weir, D.; and McCarthy, D. 2004. Characterising Measures of Lexical Distributional Similarity. In *COLING 2004: Proceedings of the 20th International Conference on Computational Linguistics*, 1015–1021. Geneva, Switzerland: COLING.

Wolf, T.; Debut, L.; Sanh, V.; Chaumond, J.; Delangue, C.; Moi, A.; Cistac, P.; Rault, T.; Louf, R.; Funtowicz, M.; Davison, J.; Shleifer, S.; von Platen, P.; Ma, C.; Jernite, Y.; Plu, J.; Xu, C.; Le Scao, T.; Gugger, S.; Drame, M.; Lhoest, Q.; and Rush, A. 2020. Transformers: State-of-the-Art Natural Language Processing. In *Proceedings of the 2020 Conference on Empirical Methods in Natural Language Processing: System Demonstrations*, 38–45. Online: Association for Computational Linguistics.

Zaidan, O.; Eisner, J.; and Piatko, C. 2007. Using "Annotator Rationales" to Improve Machine Learning for Text Categorization. In *Human Language Technologies 2007: The*  Conference of the North American Chapter of the Association for Computational Linguistics; Proceedings of the Main Conference, 260–267. Rochester, New York: Association for Computational Linguistics.

Zeiler, M. D.; and Fergus, R. 2014. Visualizing and understanding convolutional networks. In *Computer Vision– ECCV 2014: 13th European Conference, Zurich, Switzerland, September 6-12, 2014, Proceedings, Part I 13*, 818– 833. Springer.

Zhang, S.; Roller, S.; Goyal, N.; Artetxe, M.; Chen, M.; Chen, S.; Dewan, C.; Diab, M.; Li, X.; Lin, X. V.; Mihaylov, T.; Ott, M.; Shleifer, S.; Shuster, K.; Simig, D.; Koura, P. S.; Sridhar, A.; Wang, T.; and Zettlemoyer, L. 2022. OPT: Open Pre-trained Transformer Language Models. arXiv:2205.01068.

Zhao, Z.; and Aletras, N. 2023. Incorporating Attribution Importance for Improving Faithfulness Metrics. In *Proceedings of the 61st Annual Meeting of the Association for Computational Linguistics (Volume 1: Long Papers)*, 4732–4745. Toronto, Canada: Association for Computational Linguistics.

Zhao, Z.; Chrysostomou, G.; Bontcheva, K.; and Aletras, N. 2022. On the Impact of Temporal Concept Drift on Model Explanations. In *Findings of the Association for Computational Linguistics: EMNLP 2022*, 4039–4054. Abu Dhabi, United Arab Emirates: Association for Computational Linguistics.

Zhou, Y.; Ribeiro, M. T.; and Shah, J. 2022. ExSum: From Local Explanations to Model Understanding. In *Proceedings of the 2022 Conference of the North American Chapter of the Association for Computational Linguistics: Human Language Technologies*, 5359–5378. Seattle, United States: Association for Computational Linguistics.