MEIA: Towards Realistic Multimodal Interaction and Manipulation for Embodied Robots

Yang Liu^1 , Xinshuai $Song^1$, Kaixuan $Jiang^1$, Weixing $Chen^1$, $Jingzhou\ Luo^1$, Guanbin Li^1 and $Liang\ Lin^1$

¹Sun Yat-sen University liuy856@mail.sysu.edu.cn, songxsh@mail2.sysu.edu.cn, jiangkx3@mail2.sysu.edu.cn, chen867820261@gmail.com, luojzh5@mail2.sysu.edu.cn, liguanbin@mail.sysu.edu.cn, linliang@ieee.org

Abstract

With the surge in the development of large language models, embodied intelligence has attracted increasing attention. Nevertheless, prior works on embodied intelligence typically encode scene or historical memory in an unimodal manner, either visual or linguistic, which complicates the alignment of the model's action planning with embodied control. To overcome this limitation, we introduce the Multimodal Embodied Interactive Agent (MEIA), capable of translating high-level tasks expressed in natural language into a sequence of executable actions. Specifically, we propose a novel Multimodal Environment Memory (MEM) module, facilitating the integration of embodied control with large models through the visual-language memory of scenes. This capability enables MEIA to generate executable action plans based on diverse requirements and the robot's capabilities. Furthermore, we construct an embodied question answering dataset based on a dynamic virtual cafe environment with the help of the large language model. In this virtual environment, we conduct several experiments, utilizing multiple large models through zero-shot learning, and carefully design scenarios for various situations. The experimental results showcase the promising performance of our MEIA in various embodied interactive tasks.

1 Introduction

Picture yourself entering a coffee shop staffed by robots. Upon recognizing your arrival and that of your friends, a robot approaches, greets you, and guides you to suitable seats based on the group size. Subsequently, it proceeds to the bar, takes your coffee and dessert orders, and then prepares your order. Meanwhile, you request the robot to adjust the environment by lowering the curtains and decreasing the air conditioning due to the rising outside temperature and warmth inside the cafe. Additionally, it is able to respond to questions you asked based on the environment. This scenario illustrates the agent's responsibilities in vision-and-language navigation, instruction decomposition and planning, as depicted in Fig.1. These tasks demand diverse ca-

pabilities, including visual recognition [Liu et al., 2018c; Liu et al., 2023d; Yan et al., 2023], target navigation [Liu et al., 2022b], language comprehension [Liu et al., 2023c; Wei et al., 2023], commonsense reasoning [Liu et al., 2023b; Chen et al., 2023], task planning [Zhu et al., 2022; Wang et al., 2023a; Lin et al., 2023], and object manipulation [Tang et al., 2023]. Termed embodied AI, it stands as a prominent research focus in the realms of artificial intelligence and robotics. Unlike conventional AI learning from datasets comprised mainly of internet-curated images [Liu et al., 2016; Liu et al., 2019; Xu et al., 2022], videos [Liu et al., 2022a; Liu et al., 2021; Liu et al., 2018a; Liu et al., 2018b], or text [Liu et al., 2023e], embodied AI involves learning from selfcentered data, akin to human experiences [Duan et al., 2022]. Agents must collect vital visual information and engage with the physical world based on real-time observations in embodied AI tasks.

In recent years, large language models (LLMs) and vision language models (VLMs) have received widespread attention. Leveraging massive training data on the web, LLMs such as GPT-4 [OpenAI, 2023a], PaLM [Chowdhery et al., 2023], and LLaMA [Touvron et al., 2023] have demonstrated powerful capabilities in tasks like dialogue and reasoning. However, the challenge arises when LLMs attempt simple planning and reasoning in the physical world as the lack of physical grounding. Some works [Driess et al., 2023; Singh et al., 2023; Song et al., 2023] attempt to integrate visual information into LLMs, utilizing LLMs to execute embodied tasks and resulting in good performance. Other works [Hu et al., 2023] choose to employ VLMs for embodied tasks, which can accomplish tasks by directly integrating observation images of the environment into reasoning and planning processes, showing impressive performance in zero-shot scene understanding and reasoning. However, several issues remain: 1) how to better store environmental information to provide richer content for large models, and 2) whether LLMs and VLMs can work collaboratively to solve embodied tasks.

To address the above challenges, we propose a novel embodied model MEIA based on LLMs and VLMs, which excels in performing a variety of embodied AI tasks such as embodied question answering and embodied control in a physical environment. Our MEIA comprises three essential modules that work collaboratively, including i) vision module utilized to generate environmental language memory and environmental language m




Figure 1: We propose MEIA, a model that decomposes high-level language instructions into a series of executable actions.

ronmental image memory based on the surroundings, ii) control module used to dialogue with guests and perform embodied operations such as seating guidance and cleaning up, iii) large model responsible for reasoning and action planning. Since a good environmental memory storage method aids agents in remembering the environment and making correct decisions to facilitate task completion, we propose a novel Multi-modal Environmental Memory (MEM) module incorporating object descriptions and floor plan of the environment. To further enhance the accuracy and feasibility of model output, we meticulously designed prompts to guide the LLMs and VLMs. In addition, we also build an embodied question answering dataset with a thousand pieces of data based on the simulator provided by Dataa Robotics, which provides a cafe scene that is close to reality and achieves abundant human-machine interaction design. We evaluate our MEIA in the simulator and on the dataset we constructed. The contributions can be summarized as follows:

- We introduce an embodied model MEIA that seamlessly integrates large language models and vision language models. Our MEIA can translate high-level tasks into executable action sequences.
- We propose a Multi-modal Environment Memory (MEM) module that equips the MEIA with more detailed embodied knowledge, enhancing the understanding of the physical environment and experience.
- We utilize a large language model to effectively generate data with high quality, constructing an embodied question answering dataset.
- Our MEIA exhibits robust zero-shot learning capabilities and is capable of completing the embodied task with good performance.

2 Related Work

2.1 Vision Language Model

The VLMs excel in simultaneous comprehension of both images and text, which can be used in tasks such as caption generation, visual question answering and commonsense reasoning. Like UNITER [Chen et al., 2020] and BLIP [Li et al., 2022], previous works mostly rely on neural networks such as visual transformer (ViT) and recurrent neural network (RNN), to construct vision language models. These models utilize self-attention mechanisms to establish alignment between text and images. Inspired by the success of large language models, there has been a growing interest in constructing large-scale vision language models. Some works [Li et al., 2023; Dai et al., 2023; Liu et al., 2023a] combine pretrained LLMs with visual reasoning, leveraging visual models. In this work, we select GPT-4-Vision as our vision language model due to its superior performance.

2.2 Memory of Environment

The retention of environmental observations is crucial in embodied tasks, as the absence of grounding in the physical environment might lead to inaccurate responses and unfeasible planning for LLMs and VLMs. LLM-Planner [Song et al., 2023], VELMA [Schumann et al., 2023], NavGPT [Zhou et al., 2023] and LLM-Grounder [Yang et al., 2023] take the textual descriptions of visual observations as input or attach them to prompts. However, pure text environmental memory will lose a great deal of detail because of the constraints of text description. Some works focus on storing environmental information through graphs constructed in various forms, such as 2D top-down maps [Min et al., 2021; Inoue and Ohashi, 2022], 3D voxel maps [Tan et al., 20235], Murray and Cakmak, 2022], 3D maps [Hong et al., 2023b],

etc. Inspired by these works, we introduce a novel memory module: the Multi-modal Environmental Memory (MEM), including object IDs and coordinates as environmental language memory and visual observation pictures as environmental image memory.

2.3 Embodied AI Tasks

In embodied AI, agents learn through interactions with environments from an egocentric perception similar to humans [Duan et al., 2022]. Embodied AI tasks mainly encompass visual exploration and navigation, embodied planning, embodied control, and embodied question answering. As the most intricate task, embodied question answering [Das et al., 2018] requires the agent to answer questions related to the physical world based on information obtained from visual exploration and navigation. Additionally, the agent needs to interact with the environment through embodied planning and embodied control to obtain more information. Unlike existing works [Driess et al., 2023; Singh et al., 2023; Hu et al., 2023; Ding et al., 2023; Yaoxian et al., 2023] that utilize either LLMs or VLMs to solve these tasks, we seamlessly integrate both LLMs and VLMs. We leverage LLMs to understand customers' needs, and decompose and plan tasks expressed in language. Simultaneously, VLMs aid in achieving environmental space understanding, location navigation, robot motion control, and embodied question answering.

3 Simulation Configuration

Our MEIA is performed in the simulator provided by *Dataa Robotics*, which is built on the UE5 and provides a cafe human-computer interaction scene with rich details. In this section, we introduce the configuration of the scene and robot.

3.1 Scene Configuration

In terms of scene configuration, the simulator offers a cafe environment designed to closely emulate reality. Distinguishing itself from other simulators like Habitat [Savva et al., 2019], it uses high-resolution models as well as precise materials and textures, ensuring an accurate representation of object dynamics and mechanical behavior through a sophisticated physics engine and making the appearance and physical characteristics of objects in the simulator environment very close to the real world. In addition, the simulator provides a robot control system and object interaction to achieve a rich human-machine interaction design.

The various objects in the simulator provide strong support for robot navigation and operation training. In the cafe scene, there are a total of 13 categories of nearly 800 objects, including interactive objects such as coffee machines, kettles, floor scrubbers, air conditioners, light switches, etc. Additionally, 73 categories of objects can be added. The cafe scene can be seen in Fig.1.

3.2 Robot Configuration

The robot in the simulation environment are designed based on *Dataa Robotics' Ginger humanoid robot intelligent agent*. It has a feature-rich environment interaction interface and supports robot joint control, chassis speed control, and multiple sensor simulations.

The visual capabilities of the robot include:

- · Head, chest, and waist cameras capture RGB images,
- · Head, chest, and waist cameras capture depth images,
- Head camera captures segmentation images.

The control capabilities of the robot include:

- Precise control of 21 joints in the robot's torso and arms, and 10 joints in its hands.
- Precise movement to specified coordinates.
- Joint movement control (IK control) to specified coordinates.
- The ability to grasp, suction, and release cylindrical objects.

In addition, the robot can display the content of the conversation. It can also perform complex interactive operations such as turning on/off lights, moving tables and chairs, pushing carts, using vacuum cleaners, using coffee machines, and operating air conditioning control panels, as shown in Fig.1.

4 MEIA: An Agent for Multimodal Embodied Interaction and Control

The structure of MEIA is shown in Fig.2. MEIA consists of three modules: the vision module, the control module, and the large model. The multimodal memory obtained by the vision module is the core of MEIA. It serves as a bridge between the control module and the large model, enabling the large model to generate highly executable action sequences for diverse needs and hand them over to the control module for execution. The details of MEIA is as follows.

4.1 Multimodal Environment Memory

The embodied control and the large model cannot be directly interacted due to the domain gap. The integration of embodied control and the large model has always been the focus of embodied AI. Previous works [Song et al., 2023; Zhou et al., 2023] usually implement memory of scenes or historical trajectories in a single-modal form of visual or natural language modality, making the plans given by the large model difficult to execute by embodied agents. Recently, some works attempt to delineate the scope of action plans generated by large models to achieve the executability of the plans [Wake et al., 2023a]. To address this issue, we propose the multimodal environment memory (MEM) module (Fig.2), which stores the names and coordinates of key items in the scene recorded in natural language and the two-dimensional plan of the environment as memory, serving as a guidance for the large model to achieve highly executable action plans under diverse needs. The details of the construction of MEM are as follows.

Environmental Language Memory. The visual interface of the robot can obtain different modalities of images, including RGB images, depth images, and segmentation images. Segmentation images set the pixels corresponding to different key items in the scene to their ID values to achieve item segmentation. We use the K-Means algorithm to calculate the

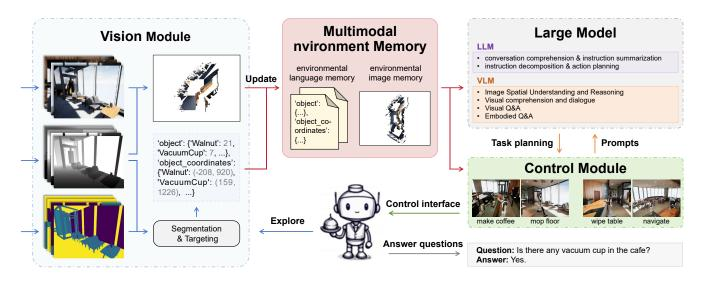


Figure 2: The structure diagram of MEIA. MEIA is implemented through three functional modules: the vision module, the control module, and the large model. The multimodal environmental memory generated by the vision module will serve as a bridge between the control module and the large model, enabling them to work collaboratively to complete tasks, and achieving efficient integration of large model perception, memory, and embodied control.

Algorithm 1 Center positioning algorithm

Input: Pixel coordinate set list C, threshold ζ

Output: Pixel coordinate center c

- 1: Initialize **K-Means** algorithm cls, set number of cluster centers $n_clusters = 2$.
- 2: Calculate cluster centers cluster = clf. fit(C)
- 3: Calculate the distance between cluster centers $d = \sqrt{\sum_{i=1}^{2} (cluster_0[i] - cluster_1[i])^2}.$ 4: if $d > \zeta$ then
- c = cluster[0].5:
- 6: else
- c = (cluster[0] + cluster[1])/2.
- 8: **end if**

pixel coordinates of the key items. The algorithm is shown in Algorithm 1.

After obtaining the pixel coordinates, we calculate the camera coordinates. With camera intrinsic parameters denoted as f_x, f_y, c_x, c_y , and given object pixel coordinates (i, j) along with the corresponding object depth at that pixel, represented by depth, the calculation proceeds as follows:

$$\begin{cases} x_c = \frac{(i - c_x)}{f_x} * depth \\ y_c = \frac{(j - c_y)}{f_y} * depth \\ z_c = depth \end{cases}$$
 (1)

Given the camera coordinates (x_c, y_c, z_c) , for the camera extrinsic parameters, we have a rotation matrix R and a translation vector T:

$$(x_q, y_q, z_q) = R * [x_c, y_c, z_c] + T$$
 (2)

When obtaining the coordinates (x_q, y_q, z_q) of the ginger coordinate system, it should be noted that the ginger coordinate system is opposite to the x-axis of the world coordinate system. Additionally, it has Euler angles θ_g and a translation

The rotation matrix R_q is obtained by calculating the Euler angles:

$$R_x = \begin{bmatrix} 1 & 0 & 0 \\ 0 & \cos\alpha & -\sin\alpha \\ 0 & \sin\alpha & \cos\alpha \end{bmatrix}$$
 (3)

$$R_{y} = \begin{bmatrix} \cos\beta & 0 & \sin\beta \\ 0 & 1 & 0 \\ -\sin\beta & 0 & \cos\beta \end{bmatrix}$$
 (4)

$$R_z = \begin{bmatrix} \cos\gamma & -\sin\gamma & 0\\ \sin\gamma & \cos\gamma & 0\\ 0 & 0 & 1 \end{bmatrix} \tag{5}$$

$$R_q = R_z * R_u * R_x \tag{6}$$

Finally, the world coordinates are obtained:

$$(x_w, y_w, z_w) = R_q * [x_q, -y_q, z_q] + T_q$$
 (7)

Environmental Image Memory. The environmental image memory is an environmental plane map obtained by further projecting the 3D point cloud image constructed by the robot using the visual information gathered during the exploration process.

The robot obtains environmental visual information by calling the RGBD camera to capture RGB images and depth images. For the RGB image and depth image corresponding to the same viewing angle, with the help of Open3D, an open-source library that supports rapid processing of 3D data, a three-dimensional point cloud with color information is constructed based on the internal parameter information of the camera. However, directly superimposing 3D point clouds obtained from multiple sets of RGBD images will

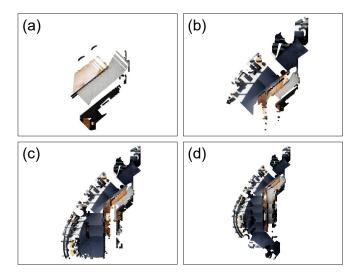


Figure 3: Construction process of an environmental floor plan.

cause all point cloud information to overlap and block each other. Therefore, fusing the 3D point clouds obtained from each set of images also requires calculations similar to the world coordinates of the objects, applying rotation and translation operations based on the camera's posture.

Additionally, outliers in the point cloud are identified and removed based on statistical analysis. For each point in the point cloud, we select the closest n points and calculate their average distance from the point. Simultaneously, we calculate the global average distance dis_g and global standard deviation std_g , which represent the average distance from each point in the point cloud to any other point and the standard deviation of these distances, respectively. If a point's average distance is greater than $dis_g + std_r * std_g$, it is considered an outlier, where std_r specifies the multiple of the standard deviation.

Although the 3D point cloud contains richer and more accurate information than 2D images, processing and analyzing three-dimensional images directly can be challenging for large models. As a result, we project the 3D point cloud onto the plane where the floor is located. The environmental plane map can to some extent display the exploration status of the current environment, providing an overall understanding of the cafe's environment and determining whether the environment has been fully explored. As the exploration progresses, the 3D point cloud is enriched and the environmental plane map contains more information, as shown in Fig.3.

By combining object IDs and coordinates with environmental plane map, we obtain multimodal environment memory. The MEM is designed as the global memory so that the robot can update multimodal memory when it calls the visual interface, to achieve flexible response for complex environment.

4.2 Embodied Control

Embodied control is the fundamental ability of robots to complete tasks, and its design is determined jointly by the robot control module and task requirements. We encapsulate the robot's capabilities and design flexible control interfaces:

- Move to target: specify the name of the item and move to the item based on environmental memory.
- Produce and grab milk: generate a glass of milk on the bar table, recognize and guide by the vision module to grab the milk.
- Make coffee: operate the coffee machine to make coffee.
- Pour water: operate the kettle to pour water.
- · Grab bread: grab bread from the cabinet.
- Control air conditioning: control the air conditioning according to visual feedback, guided by VLM.
- Mop the floor: use a mop to mop the floor.
- Wipe the table: wipe the table with a towel.
- Control curtains: control the curtains to open or close.
- Control lighting: control the lighting to turn on or off.
- Straighten the chair: straighten the misplaced chair.

Our design for embodied control capability is versatile, allowing the robot to possess a range of abilities. It is not restricted to a single type of skill but is equipped to successfully accomplish a variety of tasks in complex scenarios. Our embodied control module not only provides "tools" for the large model but also integrates multimodal environmental memory to execute the action sequence planned by the large model to complete the task.

4.3 Embodied Question Answering

Dataset. We construct a new dataset based on the simulator. First, different scenarios are constructed using the GPT-4 Turbo, with several reference examples provided. Under the guidance of prompt, the GPT-4 Turbo randomly combines the objext IDs and the location coordinates within the allowed range to produce an output. According to the output, the generation function is further called to generate corresponding items in the environment, achieving the effect of random environment construction. Next, for different types of questions, templates are designed to facilitate the largescale generation of questions. The templates are shown in Table 1. Then, based on the randomly constructed environment, prompt is used to instruct the GPT-4 Turbo to generate questions and corresponding answers, which are combined with the scenes and question types as a piece of data in the dataset. For each scenario, three question-answer pairs are generated for each template. The dataset contains 70 generated scenes, with a total of 1050 pieces of data, all recorded in a json file. Ultimately, we conduct manual inspection and correction of the data, and ensure data balance by controlling the distribution of answers in the dataset.

Embodied Question Answering. Questions, multimodal environment memories, and newly explored information serve as inputs to the multimodal large language model GPT-4 Turbo with vision. Upon reaching a location, the robot observes the environment from four directions (front, rear, left, and right) to gather new information. Acknowledging that the

type	template		
location	What is the item on the same table as the $\langle obj \rangle$?		
location	Are the $< obj1 >$ and the $< obj2 >$ on the same table?		
comparing	Is the $\langle obj1 \rangle$ closer to the $\langle obj2 \rangle$ than to the $\langle obj3 \rangle$?		
existence	Is there any $\langle obj \rangle$ in the cafe?		
existence	Is there anything in the cafe that I can use to $<$ do something $>$?		

Table 1: Question Templates

plans generated by the model may not always be feasible, previously unsuccessful plans are also fed back into the model to prevent the repetition of similar invalid plans. Prompted by the designed queries, GPT-4 Turbo with vision first assesses whether the existing information is adequate for providing an accurate answer to the question. In cases of insufficiency, the model devises action plans to direct the robot in moving and interacting to acquire new observations. Then, it generates output based on the new input, thereby creating a closed loop. If the existing information is sufficient, the model synthesizes the available information to answer the question, concluding the closed loop.

4.4 Large Model

Large model is the command center of MEIA. As shown in Fig.2, we comprehensively utilize LLMs and VLMs, combining different large models for various tasks to fully leverage the strengths of each model.

LLM. For LLM, we use **GPT-3.5 Turbo** and **GPT-4 Turbo**. GPT-3.5 Turbo is used to summarize and generate natural language instructions for the conversation between the robot and the guest, as this task is relatively easy. On the other hand, GPT-4 Turbo is employed for the intricate task of decomposing and planning instructions, demanding robust comprehension, planning, and reasoning abilities from the LLM.

VLM. GPT-4 Turbo with vision has superior capability in both visual and language understanding compared to open-source models. In our experiments, it can form spatial understanding of complex images and offer independent judgments, thereby generating content of high quality. Therefore, we use GPT-4 Turbo with vision to implement guest seating guidance task (visual language navigation), spatial-aware dialogue interaction task (understanding the space inside the cafe and completing dialogue requirements), and control guidance task (determining which action to execute). Furthermore, we also use the model for autonomous decision-making to solve embodied question answering problems, as mentioned in Section 4.3.

Inspired by the spirit of Chain-of-Thought (CoT) [Yao et al., 2022] and In-Context Learning (ICL) [Dong et al., 2022], we design specific prompts to make different large models provide accurate and appropriate solutions for different situations. The detailed prompt design can be seen in the appendix. By assigning different sub-tasks to different large models, the large models can decompose and plan various tasks based on the control module's capabilities and multimodal environmental memory, enabling the robot to interact with guests like humans and meet their requirements.

Model	Visual question answering	Spatial understanding and reasoning
miniGPT4 [Zhu et al., 2023]	44%	8%
CogVLM [Wang et al., 2023b]	52%	38%
CogAgent [Hong et al., 2023a]	46%	32%
GPT4-V [OpenAI, 2023b]	98%	94%

Table 2: Sub-task Evaluation.

5 Experimental Results

We design a plot pipeline for our solution based on reality, systematically evaluating and comparing various models for different tasks. Additionally, we also test the performance of the model on the embodied question answering dataset we construct. The details are outlined below.

5.1 Experimental Settings

According to the real interaction between the waiter and the customer in a cafe, we design a closed-loop plot pipeline.

In the closed-loop plot pipeline, the robot's tasks are divided into three parts:

Environmental Exploration: The robot explores the environment and forms an initial multimodal environmental memory.

Human-Robot Interaction: The robot chooses an appropriate location to wait for guests, interacts with the guests, answers their questions, and understands their needs.

Task Understanding and Execution: The robot comprehends the guests' requirements, forms an action plan accordingly, and executes tasks to fulfill the guests' needs. During this period, the robot agent may encounter abnormal prompts (such as garbage on the ground), and it needs to solve the abnormal situation. We illustrate three tasks in Fig.4.

Once the customer's needs are all fulfilled, the agent transitions back to the Human-Robot Interaction task again. In addition, we use GPT-3.5 to randomly sample from executable subtasks and generate colloquial instructions to simulate authentic human-machine interaction scenarios, serving as evaluation cases to assess the performance of different models.

5.2 Results and Comparison

We add state-of-the-art models and methods [Zhu et al., 2023; Wang et al., 2023b; Huang et al., 2022; Wake et al., 2023b] to our experimental comparisons. The outputs of large models are obtained through zero-shot learning via prompt engineering. Specific experimental details can be found in the appendix we submitted.

Metrics. We use **Executable Success Rate (ESR)** to judge the performance of the models, which formulated as:

$$ESR = \frac{n_e}{N} \tag{8}$$

Where the n_e is the number of successful executions and N is the total number of tasks. When the output or plan given by the model can be successfully executed and complete the task in the simulator, it is counted as a success. Besides, we use **Success Rate Weighted by Step Length (SSL)** to measure









Complete Orders: The agent obtains the customers' orders by conducting a conversation with them. Here we take yogurt as an example. The agent first navigates to where the yogurt is placed, and then grabs the yogurt. Next, the agent brings the yogurt to the customers.









Adjust Temperature: After receiving instructions for a lower temperature in the cafe, the agent navigates to the location of the air conditioning controller. The agent then looks down to identify the controller and presses the correct button.









Straighten Chairs: Recognizing that the chair is arranged in a cluttered manner, the agent approaches to the incorrectly placed chair and straightens it.

Figure 4: Task execution. We present three tasks, each of which has a brief description of the implementation process.

the accuracy and efficiency of the plans given by different models and methods:

$$SSL = \frac{1}{N} \sum_{i=1}^{N} s_i * \frac{l_c}{\max(l_a, l_p)}$$
 (9)

where N is the total number of tasks, s_i is the success rate of planning execution, l_g is the length of the grounding planning, l_p is the length of the planning generated by large models, and l_c is the length of the correct step in the planning.

Sub-task Evaluation

The design of sub-task evaluation is based on the abilities required by robot agent in experimental plots, including visual question answering, and spatial understanding and reasoning. We use the latest large visual language models, miniGPT4 [Zhu *et al.*, 2023], CogVLM [Wang *et al.*, 2023b] and CogAgent [Hong *et al.*, 2023a] for the sub-task evaluation. For each task, we evaluate each model 50 times.

Visual question answering. For the visual question answering scenario, we select the scene that the robot needs to identify the air conditioner controller and select the correct control button according to the instructions.

Spatial understanding and reasoning. We select visual navigation tasks to assess the spatial understanding and reasoning ability. The robot needs to select the appropriate location in the image based on the scene and customer requirements. The evaluation results are shown in Table 2.

MiniGPT-4 has strong language capabilities. It can effectively understand the content of the prompt and provide outputs that are basically in line with the format. Nevertheless,

its visual capability is limited, posing challenges in comprehending low-resolution and intricate images, thereby hindering effective task completion. CogVLM's visual ability is relatively prominent. While it can effectively identify various targets on complex images and have an appropriate understanding of them, its grasp of prompts is insufficient, leading to difficulties in generating the required responses. CogAgent, built on the CogVLM design, shows no significant difference in accuracy compared to CogVLM in our evaluations. However, CogAgent's answers are quite stronger in terms of executability than CogVLM. The performance of GPT4-V is significantly better than these open-source models, and it maintains extremely high performance in various tasks. This will also be the basis for our subsequent experiments.

Instruction Planning Evaluation

To compare MEIA with existing methods, we design an instruction planning evaluation. We use GPT3.5 to sample events and tasks in the cafe scenario and generate natural language instructions that include a certain number of sub-tasks, which are used as evaluation cases. To compare the effect of the number of sub-tasks in instructions on the model planning performance, we divide the generated instructions into two types: long instructions containing 3 to 5 sub-tasks and short instructions containing 2 to 3 sub-tasks. We generate 20 samples for each task and conduct experiments in the simulator to evaluate the models' ESR and SSL metrics. The instruction generation prompt and some of the evaluation examples and results can be found in the appendix.

We evaluate the recent models Language-Planner [Huang

	Task					
Model	Short instructions			Long instructions		
Model	ESR(a)	ESR(b)	SSL	ESR(a)	ESR(b)	SSL
Language-Planner [Huang et al., 2022]	40%	71.67%	33.92%	25%	64.67%	43.61%
Robot-Prompt [Wake et al., 2023b]	55%	78.33%	71.80%	40%	80.25%	73.59%
MEIA w/o MEM	50%	70.00%	64.12%	15%	56.33%	47.13%
MEIA w/o Large Model*	70%	79.16%	77.17%	55%	84.58%	78.51%
MEIA	95%	97.50%	97.00%	85%	94.17%	92.82%

Table 3: The result for instruction planning evaluation. ESR(a) is the ESR for instruction and ESR(b) is the ESR for sub-tasks in instruction. For MEIA w/o Large Model, We replaced GPT4 with GPT3.5.

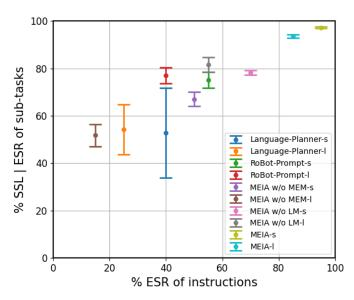


Figure 5: The result for instruction planning evaluation. -s for short instructions and -l for long instructions.

et al., 2022] and Robot-Prompt [Wake et al., 2023b]. Language-Planner uses LLM for planning, adding the most relevant example from the example set along with the corresponding actions and the task to be completed as prompt, while Robot-Prompt uses the method of CoT to form highperformance action planning through multi-round dialogue and user feedback. We make appropriate adjustments to the Language-Planner and Robot-Prompt based on the simulator environment, robot capabilities, and task requirements. The hyperparameter CUTOFF for Language-Planner is set to 0.6, and the number of examples is set to 10. We format the 3D environment of the cafe according to the requirements of Robot-Prompt. For more experimental results on hyperparameters and text format descriptions of the cafe environment, please refer to the appendix. The evaluation is conducted using samples generated by GPT3.5, as shown in Table 3.

As shown in Table 3, MEIA's performance far exceeds that of Language-Planner and Robot-Prompt. We attribute it to our multimodal environment memory. Multimodal environment memory enables the model to have a more logical understanding of the environment, thereby ensuring the order and coherence of planning. This is reflected in the fact that the difference between MEIA's ESR of instructions and that of other models is much greater than the difference in their ESRs of sub-tasks. The impact of instruction length on model

performance is mainly reflected in the completion rate of instructions, and has little effect on the completion rate of subtasks and the accuracy of planning. Even with the increase of instructions, the model's planning tends to be more stable, which leads to a slight increase in success rate. As shown in Fig.5, the differences between ESR of instructions and SSL reflect the precision of model planning. Due to Language-Planner generating plans based on the similarity of examples and actions, its planning often results in confusion and redundancy, leading to particularly low SSL. Robot-Prompt lacks logical understanding of actions, causing it to occasionally lose key actions, resulting in a decrease in SSL.

Full Pipeline Evaluation

We evaluate the full plot pipeline. Since each evaluation contains more than ten sub-tasks, existing models or methods alone cannot complete the pipeline we design. Therefore, we conduct experiments with MEIA using large models such as GPT3.5, GPT4, and GPT4-V. The process of task execution can be seen in Fig.6. In multi-round experiments(for 20 rounds), MEIA's ESR reaches 95%. This means that MEIA has extremely high accuracy and executability in planning.

We also study cases of failure. In one such case, the model makes a mistake in responding to "the table is dirty" by neglecting the initial step of "taking a towel" and directly going to the table, which reflects the large model's insufficient understanding of the relation between embodied control ability and real-world scenarios.

Ablation Study

We conduct an ablation study on Multimodal Environment Memory(MEM) and Large Model of MEIA to validate their effectiveness. We conduct experiments using the same settings as in the instruction planning evaluation, and the results can be seen in Table 3 and Fig.5.

We find that when we change the large model from GPT4 to GPT3.5, the performance of the model consistently decreases, reflecting the importance of the large model on instruction planning. When we eliminate the multimodal environmental memory, the model's performance exhibits a more pronounced decline. Particularly concerning the ESR of instructions, it shows a greater regression compared to downgrading the large model. At the same time, the gap between the ESR of subtask and SSL has also widened significantly, reflecting a decrease in the precision of planning. We attribute it to the lack of multimodal environmental memory. The absence of multimodal environmental memory compels the large model to place more emphasis on the content of instructions. However, the precision of the instruction descrip-



Figure 6: **Full Pipeline Evaluation.** In (a) the agent explores the environment and constructs multimodal environmental memory. In (b) and (c), the agent waits for the customers and guides them to suitable seats. In (d) the agent conducts a conversation with customers and summarizes the conversation content to extract their needs. In (e) and (f) the agent plans and executes a sequence of actions to complete the order. In (g) and (h), the agent fulfills other tasks according to the instructions like cleaning the floors and wiping the table.

tion cannot support the robot to successfully execute tasks, which affects the task execution success rate of the robot.

5.3 Embodied Question Answering Evaluation

In addition, we also evaluate the model on the embodied question answering task.

We randomly select 6 scenes from the dataset, with a total of 90 questions, and conduct experiments on the model in the form of single-round question answering and multi-round question answering. In the single-round question answering task, the robot starts with an empty environment memory when receiving a question and explores from scratch each time. In the multi-round question answering task, the environmental information explored to answer previous questions is available for generating answers to the current question. Each set of question-answer pairs for each scene is considered as one testing round.

The experimental results are shown in the Table 4. Metrics used to evaluate the performance of the model include average accuracy, average exploration count, average unreachable planning count, and average path length. The average accuracy(ACC) measures the proportion of correct answers among multiple questions. The average exploration count(EC) counts the number of times the robot moves to the next exploration position planned by the model, excluding the initial exploration conducted by the robot at the starting position. The average unreachable planning count(UPC) tallies the number of positions in the environment that the model plans for the robot but are inaccessible. The average path length(PL) measures the total distance in centimeters that the robot navigates in the environment from receiving the question to generating the answer.

According to Table 4, it can be observed that in the multiround question answering task, the model achieves better results in terms of average exploration count, average unreachable planning count, and average path length while maintaining comparable or even improved average accuracy compared to the single-round question answering task. Particularly, the

	ACC	EC	UPC	PL
single-round	70%	22	3.5	4769.9
multi-round	72%	19.3	1	3800.7

Table 4: Comparison of results between single-round Q&A and multiple-rounds Q&A.

average unreachable planning count is reduced by more than 70%. This result suggests the effectiveness of environment memory and historical collision information in the model's planning process. By leveraging the environment memory and historical collision information obtained through exploration, the model can better understand the overall environment, plan action, and expedite the exploration of the required environmental information for answering questions.

Ablation Study

In order to further verify the effectiveness of the memory module, we present the results of the ablation experiment on the embodied question answering task. We test four models respectively: MEIA, MEIA without multimodal environment memory(MEM), MEIA without environmental language memory(ELM), and MEIA without environmental image memory(EIM). For each model, we calculate the average accuracy for different types of problems. The result is shown in Table 5.

	location	comparing	existence	total
MEIA w/o MEM	38.9%	50.0%	77.8%	56.7%
MEIA w/o ELM	41.7%	50.0%	77.8%	57.8%
MEIA w/o EIM	50.0%	55.6%	80.6%	63.3%
MEIA	55.6%	66.7%	86.1%	70.0%

Table 5: Comparison of average accuracy for different types of questions in the ablation experiment.

Obviously, MEIA performs the best among the four models. The absence of either environmental language mem-

ory or environmental image memory has an impact on the model's performance. Furthermore, adding environmental image memory without environmental language memory does not significantly improve the model's performance.

It can also be observed from the result that the models perform the worst on location-type questions, followed by comparing-type questions. To some extent, it reflects the limited spatial reasoning ability of MEIA, and there is room for improvement in its overall performance.

6 Conclusion

In this work, we propose the MEIA for accomplishing embodied tasks and build an embodied question answering dataset with a thousand pieces of data. In the physical environment, the agent gathers egocentric environmental information, executes embodied control and completes embodied tasks. We innovatively introduce multi-modal memory to store global memory and update it in real time, thereby integrating embodied control with large models. Experiments indicate that MEIA demonstrates the promising ability to solve various embodied tasks.

References

- [Chen et al., 2020] Yen-Chun Chen, Linjie Li, Licheng Yu, Ahmed El Kholy, Faisal Ahmed, Zhe Gan, Yu Cheng, and Jingjing Liu. Uniter: Universal image-text representation learning. In *European conference on computer vision*, pages 104–120. Springer, 2020.
- [Chen et al., 2023] Weixing Chen, Yang Liu, Ce Wang, Guanbin Li, Jiarui Zhu, and Liang Lin. Visual-linguistic causal intervention for radiology report generation. arXiv preprint arXiv:2303.09117, 2023.
- [Chowdhery et al., 2023] Aakanksha Chowdhery, Sharan Narang, Jacob Devlin, Maarten Bosma, Gaurav Mishra, Adam Roberts, Paul Barham, Hyung Won Chung, Charles Sutton, Sebastian Gehrmann, et al. Palm: Scaling language modeling with pathways. *Journal of Machine Learning Research*, 24(240):1–113, 2023.
- [Dai et al., 2023] Wenliang Dai, Junnan Li, Dongxu Li, Anthony Meng Huat Tiong, Junqi Zhao, Weisheng Wang, Boyang Li, Pascale Fung, and Steven Hoi. Instructblip: Towards general-purpose vision-language models with instruction tuning, 2023.
- [Das et al., 2018] Abhishek Das, Samyak Datta, Georgia Gkioxari, Stefan Lee, Devi Parikh, and Dhruv Batra. Embodied question answering. In *Proceedings of the IEEE conference on computer vision and pattern recognition*, pages 1–10, 2018.
- [Ding et al., 2023] Yan Ding, Xiaohan Zhang, Chris Paxton, and Shiqi Zhang. Leveraging commonsense knowledge from large language models for task and motion planning. In RSS 2023 Workshop on Learning for Task and Motion Planning, 2023.
- [Dong et al., 2022] Qingxiu Dong, Lei Li, Damai Dai, Ce Zheng, Zhiyong Wu, Baobao Chang, Xu Sun, Jingjing

- Xu, Lei Li, and Zhifang Sui. A survey for in-context learning. *arXiv:2301.00234*, Dec 2022.
- [Driess *et al.*, 2023] Danny Driess, Fei Xia, Mehdi SM Sajjadi, Corey Lynch, Aakanksha Chowdhery, Brian Ichter, Ayzaan Wahid, Jonathan Tompson, Quan Vuong, Tianhe Yu, et al. Palm-e: An embodied multimodal language model. *arXiv preprint arXiv:2303.03378*, 2023.
- [Duan et al., 2022] Jiafei Duan, Samson Yu, Hui Li Tan, Hongyuan Zhu, and Cheston Tan. A survey of embodied ai: From simulators to research tasks. *IEEE Transactions on Emerging Topics in Computational Intelligence*, 6(2):230–244, 2022.
- [Hong et al., 2023a] Wenyi Hong, Weihan Wang, Qingsong Lv, Jiazheng Xu, Wenmeng Yu, Junhui Ji, Yan Wang, Zihan Wang, Yuxiao Dong, Ming Ding, and Jie Tang. Cogagent: A visual language model for gui agents. arXiv:2312.08914, Dec 2023.
- [Hong et al., 2023b] Yining Hong, Haoyu Zhen, Peihao Chen, Shuhong Zheng, Yilun Du, Zhenfang Chen, and Chuang Gan. 3d-llm: Injecting the 3d world into large language models. arXiv preprint arXiv:2307.12981, 2023.
- [Hu et al., 2023] Yingdong Hu, Fanqi Lin, Tong Zhang, Li Yi, and Yang Gao. Look before you leap: Unveiling the power of gpt-4v in robotic vision-language planning. arXiv preprint arXiv:2311.17842, 2023.
- [Huang *et al.*, 2022] Wenlong Huang, Pieter Abbeel, Deepak Pathak, and Igor Mordatch. Language models as zero-shot planners: Extracting actionable knowledge for embodied agents. *arXiv:2201.07207*, 2022.
- [Inoue and Ohashi, 2022] Yuki Inoue and Hiroki Ohashi. Prompter: Utilizing large language model prompting for a data efficient embodied instruction following. *arXiv* preprint arXiv:2211.03267, 2022.
- [Li et al., 2022] Junnan Li, Dongxu Li, Caiming Xiong, and Steven Hoi. Blip: Bootstrapping language-image pretraining for unified vision-language understanding and generation. In *International Conference on Machine Learning*, pages 12888–12900. PMLR, 2022.
- [Li *et al.*, 2023] Junnan Li, Dongxu Li, Silvio Savarese, and Steven Hoi. Blip-2: Bootstrapping language-image pretraining with frozen image encoders and large language models. *arXiv preprint arXiv:2301.12597*, 2023.
- [Lin et al., 2023] Junfan Lin, Yuying Zhu, Lingbo Liu, Yang Liu, Guanbin Li, and Liang Lin. Denselight: Efficient control for large-scale traffic signals with dense feedback. In Edith Elkind, editor, Proceedings of the Thirty-Second International Joint Conference on Artificial Intelligence, IJCAI-23, pages 6058–6066. International Joint Conferences on Artificial Intelligence Organization, 8 2023. AI for Good.
- [Liu et al., 2016] Yang Liu, Jing Li, Zhao Yang Lu, Tao Yang, and ZiJian Liu. Combining multiple features for cross-domain face sketch recognition. In *Biometric Recognition: 11th Chinese Conference, CCBR 2016, Chengdu, China, October 14-16, 2016, Proceedings 11*, pages 139–146. Springer, 2016.

- [Liu et al., 2018a] Yang Liu, Zhaoyang Lu, Jing Li, and Tao Yang. Hierarchically learned view-invariant representations for cross-view action recognition. *IEEE Transactions on Circuits and Systems for Video Technology*, 29(8):2416–2430, 2018.
- [Liu et al., 2018b] Yang Liu, Zhaoyang Lu, Jing Li, Tao Yang, and Chao Yao. Global temporal representation based cnns for infrared action recognition. *IEEE Signal Processing Letters*, 25(6):848–852, 2018.
- [Liu *et al.*, 2018c] Yang Liu, Zhaoyang Lu, Jing Li, Chao Yao, and Yanzi Deng. Transferable feature representation for visible-to-infrared cross-dataset human action recognition. *Complexity*, 2018:1–20, 2018.
- [Liu et al., 2019] Yang Liu, Zhaoyang Lu, Jing Li, Tao Yang, and Chao Yao. Deep image-to-video adaptation and fusion networks for action recognition. *IEEE Transactions on Image Processing*, 29:3168–3182, 2019.
- [Liu et al., 2021] Yang Liu, Keze Wang, Guanbin Li, and Liang Lin. Semantics-aware adaptive knowledge distillation for sensor-to-vision action recognition. *IEEE Transactions on Image Processing*, 30:5573–5588, 2021.
- [Liu et al., 2022a] Yang Liu, Keze Wang, Lingbo Liu, Haoyuan Lan, and Liang Lin. Tcgl: Temporal contrastive graph for self-supervised video representation learning. IEEE Transactions on Image Processing, 31:1978–1993, 2022.
- [Liu et al., 2022b] Yang Liu, Yu-Shen Wei, Hong Yan, Guan-Bin Li, and Liang Lin. Causal reasoning meets visual representation learning: A prospective study. *Machine Intelligence Research*, 19(6):485–511, 2022.
- [Liu *et al.*, 2023a] Haotian Liu, Chunyuan Li, Qingyang Wu, and Yong Jae Lee. Visual instruction tuning. *arXiv* preprint arXiv:2304.08485, 2023.
- [Liu et al., 2023b] Yang Liu, Weixing Chen, Guanbin Li, and Liang Lin. Causalvlr: A toolbox and benchmark for visual-linguistic causal reasoning. arXiv preprint arXiv:2306.17462, 2023.
- [Liu et al., 2023c] Yang Liu, Guanbin Li, and Liang Lin. Cross-modal causal relational reasoning for event-level visual question answering. *IEEE Transactions on Pattern Analysis and Machine Intelligence*, 2023.
- [Liu et al., 2023d] Yang Liu, Ying Tan, and Haoyuan Lan. Self-supervised contrastive learning for audio-visual action recognition. In 2023 IEEE International Conference on Image Processing (ICIP), pages 1000–1004. IEEE, 2023.
- [Liu et al., 2023e] Yang Liu, Ying Tan, Jingzhou Luo, and Weixing Chen. Vcd: Visual causality discovery for cross-modal question reasoning. In *Chinese Conference on Pattern Recognition and Computer Vision (PRCV)*, pages 309–322. Springer, 2023.
- [Min et al., 2021] So Yeon Min, Devendra Singh Chaplot, Pradeep Ravikumar, Yonatan Bisk, and Ruslan Salakhutdinov. Film: Following instructions in language with modular methods. arXiv preprint arXiv:2110.07342, 2021.

- [Murray and Cakmak, 2022] Michael Murray and Maya Cakmak. Following natural language instructions for household tasks with landmark guided search and reinforced pose adjustment. *IEEE Robotics and Automation Letters*, 7(3):6870–6877, 2022.
- [OpenAI, 2023a] OpenAI. Gpt-4 technical report, 2023.
- [OpenAI, 2023b] OpenAI. Gpt-4v(ision) system card, 2023.
- [Savva et al., 2019] Manolis Savva, Abhishek Kadian, Oleksandr Maksymets, Yili Zhao, Erik Wijmans, Bhavana Jain, Julian Straub, Jia Liu, Vladlen Koltun, Jitendra Malik, Devi Parikh, and Dhruv Batra. Habitat: A platform for embodied ai research. In 2019 IEEE/CVF International Conference on Computer Vision (ICCV), Oct 2019.
- [Schumann et al., 2023] Raphael Schumann, Wanrong Zhu, Weixi Feng, Tsu-Jui Fu, Stefan Riezler, and William Yang Wang. Velma: Verbalization embodiment of llm agents for vision and language navigation in street view. arXiv preprint arXiv:2307.06082, 2023.
- [Singh et al., 2023] Ishika Singh, Valts Blukis, Arsalan Mousavian, Ankit Goyal, Danfei Xu, Jonathan Tremblay, Dieter Fox, Jesse Thomason, and Animesh Garg. Progprompt: Generating situated robot task plans using large language models. In 2023 IEEE International Conference on Robotics and Automation (ICRA), pages 11523–11530. IEEE, 2023.
- [Song et al., 2023] Chan Hee Song, Jiaman Wu, Clayton Washington, Brian M Sadler, Wei-Lun Chao, and Yu Su. Llm-planner: Few-shot grounded planning for embodied agents with large language models. In *Proceedings of the IEEE/CVF International Conference on Computer Vision*, pages 2998–3009, 2023.
- [Tan et al., 2023] Sinan Tan, Mengmeng Ge, Di Guo, Huaping Liu, and Fuchun Sun. Knowledge-based embodied question answering. *IEEE Transactions on Pattern Analysis and Machine Intelligence*, 2023.
- [Tang et al., 2023] Ziyi Tang, Ruilin Wang, Weixing Chen, Keze Wang, Yang Liu, Tianshui Chen, and Liang Lin. Towards causalgpt: A multi-agent approach for faithful knowledge reasoning via promoting causal consistency in llms. arXiv preprint arXiv:2308.11914, 2023.
- [Touvron et al., 2023] Hugo Touvron, Thibaut Lavril, Gautier Izacard, Xavier Martinet, Marie-Anne Lachaux, Timothée Lacroix, Baptiste Rozière, Naman Goyal, Eric Hambro, Faisal Azhar, et al. Llama: Open and efficient foundation language models. arXiv preprint arXiv:2302.13971, 2023.
- [Wake et al., 2023a] Naoki Wake, Atsushi Kanehira, Kazuhiro Sasabuchi, Jun Takamatsu, and Katsushi Ikeuchi. Chatgpt empowered long-step robot control in various environments: A case application. arXiv preprint arXiv:2304.03893v6, Apr 2023.
- [Wake et al., 2023b] Naoki Wake, Atsushi Kanehira, Kazuhiro Sasabuchi, Jun Takamatsu, and Katsushi Ikeuchi. Chatgpt empowered long-step robot control in various environments: A case application. *IEEE Access*, 11:95060–95078, 2023.

- [Wang et al., 2023a] Kuo Wang, LingBo Liu, Yang Liu, GuanBin Li, Fan Zhou, and Liang Lin. Urban regional function guided traffic flow prediction. *Information Sci*ences, 634:308–320, 2023.
- [Wang et al., 2023b] Weihan Wang, Qingsong Lv, Wenmeng Yu, Wenyi Hong, Ji Qi, Yan Wang, Junhui Ji, Zhuoyi Yang, Lei Zhao, Xixuan Song, et al. Cogvlm: Visual expert for pretrained language models. arXiv preprint arXiv:2311.03079, 2023.
- [Wei et al., 2023] Yushen Wei, Yang Liu, Hong Yan, Guanbin Li, and Liang Lin. Visual causal scene refinement for video question answering. MM '23, page 377–386, New York, NY, USA, 2023. Association for Computing Machinery.
- [Xu et al., 2022] Xiaoqian Xu, Pengxu Wei, Weikai Chen, Yang Liu, Mingzhi Mao, Liang Lin, and Guanbin Li. Dual adversarial adaptation for cross-device real-world image super-resolution. In *Proceedings of the IEEE/CVF Conference on Computer Vision and Pattern Recognition*, pages 5667–5676, 2022.
- [Yan et al., 2023] Hong Yan, Yang Liu, Yushen Wei, Zhen Li, Guanbin Li, and Liang Lin. Skeletonmae: graph-based masked autoencoder for skeleton sequence pre-training. In Proceedings of the IEEE/CVF International Conference on Computer Vision, pages 5606–5618, 2023.
- [Yang et al., 2023] Jianing Yang, Xuweiyi Chen, Shengyi Qian, Nikhil Madaan, Madhavan Iyengar, David F Fouhey, and Joyce Chai. Llm-grounder: Open-vocabulary 3d visual grounding with large language model as an agent. arXiv preprint arXiv:2309.12311, 2023.
- [Yao *et al.*, 2022] Shunyu Yao, Jeffrey Zhao, Dian Yu, Nan Du, Izhak Shafran, Karthik Narasimhan, and Yuan Cao. React: Synergizing reasoning and acting in language models. *arXiv:2210.03629*, Oct 2022.
- [Yaoxian et al., 2023] Song Yaoxian, Sun Penglei, Liu Haoyu, Li Zhixu, Song Wei, Xiao Yanghua, and Zhou Xiaofang. Scene-driven multimodal knowledge graph construction for embodied ai. arXiv preprint arXiv:2311.03783, 2023.
- [Zhou et al., 2023] Gengze Zhou, Yicong Hong, and Qi Wu. Navgpt: Explicit reasoning in vision-and-language navigation with large language models. arXiv preprint arXiv:2305.16986, 2023.
- [Zhu et al., 2022] Yuying Zhu, Yang Zhang, Lingbo Liu, Yang Liu, Guanbin Li, Mingzhi Mao, and Liang Lin. Hybrid-order representation learning for electricity theft detection. *IEEE Transactions on Industrial Informatics*, 19(2):1248–1259, 2022.
- [Zhu et al., 2023] Deyao Zhu, Jun Chen, Xiaoqian Shen, Xiang Li, and Mohamed Elhoseiny. Minigpt-4: Enhancing vision-language understanding with advanced large language models. arXiv preprint arXiv:2304.10592, 2023.